OUSING NOW

New Brunswick

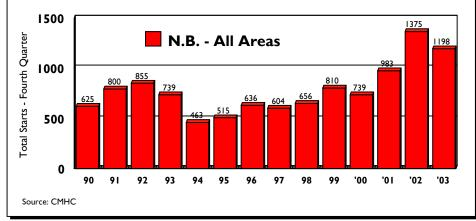
YOUR LINK TO THE HOUSING MARKET

New Home Market Strong

2003 Banner Year for Residential Construction in New Brunswick

- Residential construction activity in the fourth quarter reached 1,198 units, a near-13 per cent decline when compared to the previous year. Despite the drop, housing starts in the fourth quarter remained strong in historical terms.
- In fact, 1,198 units represents the second-best fourth quarter for new home construction since 1975, when builders started a high of 1,807 units.
- The drop in new home construction in the fourth quarter was due to a decline in housing starts in both urban and rural areas of the province.
- In urban areas, housing starts reached 792 units in the fourth quarter, a near-17 per cent drop when compared to 2002. However, this represents the second-best fourth quarter since 1975. In rural areas, housing starts declined slightly, dropping from 426 units in the fourth quarter of 2002 to 406 units in 2003. This represents the secondbest fourth quarter in rural areas since 1989.
- ✓ Despite the slowdown in housing starts in the fourth quarter, 2,630 units were still under construction in New Brunswick at the end of December, a near-18 per cent increase when compared to 2002.

Fourth Quarter Housing Starts Remained Strong in Historical Terms



VOLUME 6, EDITION 4 Fourth quarter 2003

Canada Mortgage and Housing Corporation

IN THIS ISSUE

- 2003: Banner year for residential construction in New Brunswick
- Fewer single-family homes started in southern New Brunswick
- 2 Record year for the resale market
- 2 2003: starts on the upswing in all areas

STATISTICAL TABLES:

- 3 Activity summary by area New Brunswick
- Starts by intended market for Fredericton, Moncton and Saint John

 $\ensuremath{\mathsf{MLS}}\xspace^{\ensuremath{\mathsf{\$}}}$ is a registered certification mark of the Canadian Real Estate Association



HOME TO CANADIANS

FREDERICTON MONCTON SAINT JOHN Housing Market Overview

Fewer single-family homes started in southern New Brunswick

- 2003 fourth quarter single starts in urban centres of the province did not match 2002 levels due to a decline in activity in both Fredericton and Moncton. The slowdown in residential construction was particularly significant in Moncton, where single starts dropped to 370 units, compared to a high of 571 units in the fourth quarter of 2002. In Fredericton, single starts came only 17 units short of 2002 levels, with 229 units.
- $\sqrt{100}$ In Saint John, single starts in the fourth quarter exceeded last year's levels. As a result, total annual single starts reached 405 units, a near-20 per cent increase when compared to the 338 units started in 2002.

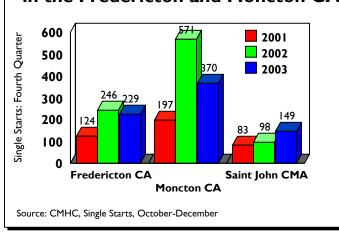
Record year for the resale market

- Fourth quarter MLS[®] sales were particularly strong in all regions of the province. As a result, MLS[®] sales reached a record high in Fredericton, Moncton and Saint John. Strong consumer confidence, positive net migration and near 50-year low interest rates are all key factors in stimulating the resale market in New Brunswick.
- √ The average sale price also rose to a record high in all three larger urban areas. Strong demand and low mortgage rates have caused a 9.5, 4.6 and 2.8 per cent increase in the average MLS[®] sales price in Fredericton, Moncton and Saint John, respectively. Rising new listings in these three regions will also continue to stimulate MLS[®] sales in 2004.

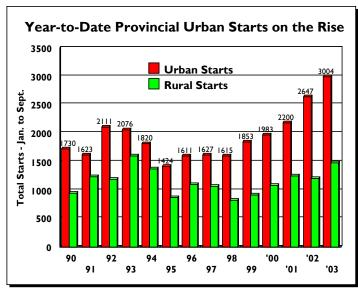
2003 starts on the upswing in all areas

- Thanks to a solid second half, provincial housing starts reached 4,489 units in 2003, a 16 per cent increase when compared to 2002 and the best year for residential construction in New Brunswick since 1976.
- ✓ A rise in residential activity in both urban and rural areas contributed to the new home market's phenomenal performance in 2003. With 3,004 units, urban starts reached a 28-year high and exceeded 2002 levels by more than 13 per cent. Besides employment growth and low mortgage rates, the urbanization and aging phenomena also contributed to the rise in urban starts. With 1,485 units, rural starts also had a strong year in historical terms, exceeding the 2002 levels by 22 per cent.

Fourth Quarter Single Starts Down in the Fredericton and Moncton CAs







Housing Now, Fourth Quarter 2003

| | | | | | | TABLE | 1 | | | | | | | | | |
|--------------------------|--------|----------------|-------|-------|--------------|-------------|-------|----------------|-------|-------|--------------|--------------------|-------|-------------------|-------|--|
| ACTIVITY SUMMARY BY AREA | | | | | | | | | | | | | | | | |
| New Brunswick | | | | | | | | | | | | | | | | |
| | Starts | | | | | Completions | | | | | | Under Construction | | | | |
| | | Fourth Quarter | | | Year-to-Date | | | Fourth Quarter | | | Year-to-Date | | | As at December 31 | | |
| Area | 2003 | 2002 | % chg | 2003 | 2002 | % chg | 2003 | 2002 | % chg | 2003 | 2002 | % chg | 2003 | 2002 | % chg | |
| Bathurst CA | 24 | 17 | 41.2 | 57 | 45 | 26.7 | 13 | 10 | 30.0 | 45 | 37 | 21.6 | 33 | 21 | 57.1 | |
| Campbellton CA | 3 | I | | 14 | П | 27.3 | 7 | 4 | 75.0 | 14 | 8 | 75.0 | 4 | 4 | 0.0 | |
| Edmundston CA | 13 | 7 | 85.7 | 58 | 46 | 26.1 | 17 | 20 | -15.0 | 59 | 33 | 78.8 | 23 | 24 | -4.2 | |
| Fredericton CA | 229 | 246 | -6.9 | 822 | 548 | 50.0 | 335 | 89 | | 717 | 650 | 10.3 | 357 | 243 | 46.9 | |
| Miramichi CA | 4 | 9 | -55.6 | 38 | 50 | -24.0 | 15 | 18 | -16.7 | 48 | 35 | 37.1 | 12 | 22 | -45.5 | |
| Moncton CA | 370 | 571 | -35.2 | 1,435 | 1,550 | -7.4 | 335 | 308 | 8.8 | 1,048 | 1,145 | -8.5 | 1,341 | 95 I | 41.0 | |
| Saint John CMA | 149 | 98 | 52.0 | 580 | 397 | 46.I | 206 | 124 | 66.1 | 468 | 401 | 16.7 | 237 | 129 | 83.7 | |
| TOTAL URBAN AREAS | 792 | 949 | -16.5 | 3,004 | 2,647 | 13.5 | 928 | 573 | 62.0 | 2,399 | 2,309 | 3.9 | 2,007 | 1,394 | 44.0 | |
| TOTAL OTHER AREAS | 406 | 426 | -4.7 | 1,485 | 1,215 | 22.2 | 659 | 341 | 93.3 | 1,676 | 870 | 92.6 | 623 | 838 | -25.7 | |
| | 1,198 | 1,375 | -12.9 | 4,489 | 3,862 | 16.2 | 1,587 | 914 | 73.6 | 4,075 | 3,179 | 28.2 | 2,630 | 2,232 | 17.8 | |

Source: CMHC

Your Link to the Housing Market

NEED MORE DETAILED INFORMATION?

Market Analysis Products and Services are designed to suit your needs. CMHC is the source for expert analysis and comprehensive data on housing. If you are in the housing industry, it is critical that you understand the trends and factors behind New Brunswick's housing markets. There is no substitute for the thorough, concise analysis of housing market developments that you get with CMHC's market data and analysis. Contact CMHC's Senior Market Analyst for New Brunswick:

BEN CHAMPOUX

Tel.: (506) 851-2742 Fax: (506) 851-6188 E-mail: bchampou@cmhc-schl.gc.ca Website: http://www.cmhc-schl.gc.ca

| | | | | | | SLE 2 | | | | | | | |
|--------------------------------------|----------|------|----------|-----------|--------|--------------------------------|------------|----------|-------|-----------|----------|--|--|
| | | | STA | | | | | ΈΕ | | | | | |
| - <i>i</i> | | | | | n / Mo | ncton / Saint John | | | | | | | |
| Area/ | . | | _ | Apartment | | Area/ | . . | _ | _ | Apartment | 1 | | |
| Period | Single | Semi | Row | & other | Total | Period | Single | Semi | Row | & other | Tota | | |
| | • | | | | | | | | | | | | |
| redericton C | | | 40 | | 1.4.4 | Grand Bay-Westfield | | | | | | | |
| Oct Dec. 2003 | 52 | 8 | 40 | 46 | 146 | Oct Dec. 2003 | 4 | 0 | 0 | 0 | 4 | | |
| Dct Dec. 2002 | 41 | 0 | 0 | 6 | 47 | Oct Dec. 2002 | 8 | 0 | 0 | 0 | 8 | | |
| an Dec. 2003 | 130 | 18 | 44 | 187 | 379 | Jan Dec. 2003 | 16 | 0 | 0 | 0 | 16 | | |
| ın Dec. 2002 | 165 | 17 | 4 | 104 | 290 | Jan Dec. 2002 | 22 | 0 | 0 | 0 | 22 | | |
| | | | | | | | | | | | | | |
| otal Frederic | | 0 | 6 | | 122 | Quispamsis Town | | | | | | | |
| Oct Dec. 2003 | 127 | 0 | 0 | 6 | 133 | Oct Dec. 2003 | 47 | 4 | 6 | 2 | 59 | | |
| Dct Dec. 2002 | 126 | 2 | 4 | 0 | 132 | Oct Dec. 2002 | 27 | 0 | 6 | 2 | 35 | | |
| an Dec. 2003 | 419 | 17 | 4 | 108 | 548 | Jan Dec. 2003 | 160 | 4 | 12 | 6 | 182 | | |
| in Dec. 2002 | 277 | 7 | 4 | 4 | 302 | Jan Dec. 2002 | 151 | 4 | 6 | 2 | 163 | | |
| Anneton City | | | | | | Bothesay Tow | | | | | | | |
| 1oncton City Oct Dec. 2003 | 80 | 20 | 0 | 37 | 237 | Rothesay Tow Oct Dec. 2003 | 15 | 0 | 0 | 0 | 15 | | |
| Oct Dec. 2003 Oct Dec. 2002 | 99 | 10 | 0 | 137 | 217 | Oct Dec. 2003 Oct Dec. 2002 | 6 | 2 | 4 | 0 | 12 | | |
| in Dec. 2002 | 293 | 50 | 0 | 577 | 920 | an Dec. 2002 | 50 | 2 | 3 | 0 | 55 | | |
| an Dec. 2003 an Dec. 2002 | 216 | 20 | 0 | 324 | 560 | Jan Dec. 2003 Jan Dec. 2002 | 25 | 2 | 7 | 0 | 34 | | |
| an Dec. 2002 | 210 | 20 | U | 324 | 300 | Jan Dec. 2002 | 25 | 2 | , | 0 | <u> </u> | | |
| Dieppe City | | | | | | Saint John Cit | v | | | | | | |
| Dct Dec. 2003 | 38 | 16 | 14 | 0 | 68 | Oct Dec. 2003 | 26 | 8 | 6 | 0 | 40 | | |
| Oct Dec. 2003 | 38 | 10 | 0 | 55 | 103 | Oct Dec. 2002 | 19 | U U | 0 | 0 | 20 | | |
| an Dec. 2002 | 184 | 30 | 18 | 64 | 296 | lan Dec. 2003 | 90 | 18 | 17 | 109 | 234 | | |
| an Dec. 2003 | 227 | 36 | 0 | 83 | 346 | Jan Dec. 2002 | 92 | 17 | 21 | 0 | 130 | | |
| | / | | <u> </u> | | 510 | | 72 | ., | | . | | | |
| liverview Tov | vn | | | | | Saint John - O | ther ou | tlying a | ireas | | | | |
| Oct Dec. 2003 | 20 | 0 | 0 | 0 | 20 | Oct Dec. 2003 | 37 | 0 | 0 | 0 | 37 | | |
| Oct Dec. 2002 | 20 | 0 | 0 | 0 | 20 | Oct Dec. 2002 | 18 | 0 | 0 | 0 | 18 | | |
| an Dec. 2003 | 61 | 10 | 0 | 38 | 109 | Jan Dec. 2003 | 89 | 0 | 4 | 0 | 93 | | |
| an Dec. 2002 | 93 | 22 | 9 | 8 | 132 | Jan Dec. 2002 | 48 | 0 | 0 | 0 | 48 | | |
| | - | | | | | | - | - | | | | | |
| otal Monctor | n CA | | | | | Total Saint Jol | nn CMA | | | | | | |
| oct Dec. 2003 | 304 | 52 | 18 | 161 | 535 | Oct Dec. 2003 | 129 | 12 | 12 | 2 | 155 | | |
| Oct Dec. 2002 | 191 | 30 | 0 | 200 | 421 | Oct Dec. 2002 | 78 | 3 | 10 | 2 | 93 | | |
| n Dec. 2003 | 586 | 112 | 22 | 345 | 1,065 | Jan Dec. 2003 | 405 | 24 | 36 | 115 | 580 | | |
| in Dec. 2002 | 755 | 110 | 9 | 676 | 1,550 | Jan Dec. 2002 | 338 | 23 | 34 | 2 | 397 | | |

Simonds Parish, Lepreau Parish, Petersville Parish, Hampton Town, Hampton Parish and Upham Parish.

Housing Now is published four times a year for the New Brunswick market. Annual subscriptions to Housing Now for New Brunswick are \$55 plus applicable taxes. This publication is also available in French. For more information, or to subscribe, contact Cynthia Way at the Atlantic Business Centre at (902) 426-4708.

Ce document est disponible en français. Veuillez communiquer avec Cynthia Way au Centre d'affaires de l'Atlantique au (902) 426-4708.

Order no. 2086

© 2003 Canada Mortgage and Housing Corporation.All rights reserved. No portion of this publication may be reproduced, stored in a retrieval system or transmitted in any form or by any means, mechanical, electronic, photocopying, recording or otherwise without the prior written permission of Canada Mortgage and Housing Corporation. Without limiting the generality of the foregoing, no portion of this publication may be translated from English into any other language without the prior written permission of Canada Mortgage and Housing Corporation. The information, analyses and opinions contained in this publication are based on various sources believed reliable, but their accuracy cannot be guaranteed. The information, analyses and opinions shall not be taken as representations for which Canada Mortgage and Housing Corporation or any of its employees shall incur responsibilities.