Figure 1: Proportion of Other Aboriginal, Non-status Indian and non-Aboriginal Population with Selected Characteristics

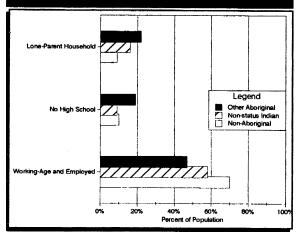
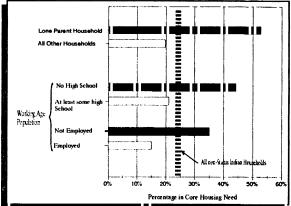


Figure 2: Level of Non-status Indian Core Housing Need by Selected Characteristics



Socio-demographic and Labour Force Influences on Core Housing Need

In terms of the socio-demographic and labour force characteristics that influence the likelihood of falling into core housing need, non-status Indian households and their members usually lie between non-Aboriginal and other Aboriginal households. For example:

- 18% of non-status Indian households include a lone-parent in contrast to 22% of other Aboriginal and 10% of non-Aboriginal households (see Figure 1). Lone-parent households are much more likely than other households to fall into core housing need. Fifty-three percent of non-status Indian households which include lone parents as members are in core housing need in contrast to 19% of those that do not. Non-status Indian lone parents in core housing need are largely women with low incomes who rent in urban areas. They primarily experience affordability problems.
- 12% of non-status Indian households are extended households in contrast to 17% of other Aboriginal and 4% of non-Aboriginal households. Aboriginal extended households are often formed by kin and persons from the same band or community who crowd together in order to afford shelter. The proportion of non-status Indian households that are crowded and in core need is half that (5%) of other Aboriginal people (10%). Still, non-status Indians are more than three times more likely to be in core housing need and crowded than non-Aboriginal households.
- 58% of working age non-status Indian adults are participating in the labour force compared to 70% of non-Aboriginal and the 47% of other Aboriginal adults. In particular, Figure 2 shows that core housing need levels are low among those who have found jobs—15% in contrast to 35% of those without employment.

In one key characteristic, non-status Indian adults closely resemble other Aboriginal adults. They are young—70% of non-status Indian adults are between the ages of 15 and 39 compared to 51% of non-Aboriginal Canadian adults. As in the Canadian population as a whole, a higher proportion of these younger adults have low incomes, rent their accommodations, and are in core housing need.

In another key characteristic they very closely resemble other Canadians. Non-status Indians tend to be relatively well educated—only 9% of working age adults have less than a high school education, in contrast to 10% of other Canadians and 19% of other Aboriginal people. Figure 2 shows that working-age non-status Indians with no high school are more than twice as likely to be in core housing need than those with high school or better.

It is thus not surprising that when income characteristics are examined, non-status Indian households again lie "in-between". In 1990, the average income of non-status Indian households was 90% that of non-Aboriginal households—but 118% that of other Aboriginal households.

Twenty-six percent were below Statistic Canada's Low-income Cutoffs, higher than the 19% of non-Aboriginal households but considerably lower than the 37% of other Aboriginal households. The economic circumstances of non-status Indians influence the proportion of households which can afford to own their homes. Non-status Indian households are more likely to own their dwellings than are other Aboriginal households (51% in contrast to 42%), but are still much less likely to own than non-Aboriginal households (67%).

Yet, non-status Indian people are not a homogeneous group. Especially large differences exist between younger and older working-age adults. A significant proportion of older working-age adults (50 to 64 years of age) are drawn from those who gave up their Indian status in order to pursue professional degrees or post-secondary schooling. In comparison with both other Aboriginal and non-Aboriginal people of the same age, a higher proportion remain in the labour force and a higher percentage of those employed are in better paying managerial and professional occupations. As a result, the average income of older working-age adults is very similar to that of other Canadian adults and the level of core housing need is low (20%) in comparison with other Aboriginal people.

Non-status Indian adults between the ages of 15 and 49 are also more likely than other Aboriginal people of the same age to have at least some post-secondary training, to be employed, and to work in better paying jobs. However, these differences are much less pronounced than they are for their older working-age counterparts. Moreover, much smaller proportions have these characteristics than non-Aboriginal adults in the same age group. In particular, young non-status Indian adults are much less likely than young non-Aboriginal adults to participate in the labour force largely because of a combination of barriers facing a high proportion (26%) with disabilities and a very high proportion (20%) who attend school full time.

The level of non-status
Indian housing need is below that

Aboriginal
people in
every region
of the country

Geographical Variations in the Incidence of Housing NeeU

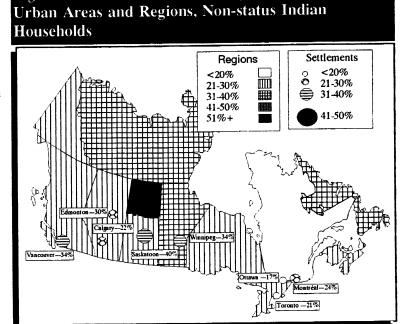
Overall, in every major region of the country, the proportion of non-status Indian households in core housing need is below that of other Aboriginal peoples—varying from a low of 19% in Qu\$bec to just over 39% in Saskatchewan.

Figure 3: Levels of Core Housing Need by Selected

The geographical distribution of non-status Indian households is very different from that of other Aboriginal people. A large majority live in Ontario and British Columbia/Yukon where, for the most part, housing conditions tend to be better for Aboriginal people. Reflecting the high proportion of the non-status population who reside in highly urbanized areas where housing costs tend to be higher, non-status Indian households that are in core housing need predominantly fall below the affordability standard.

In some pockets, however, core housing need is particularly high for non-status Indians. These pockets are located where core housing need is also very high for other Aboriginal households:

• the northern and remote areas of Labrador (36%) and northern Saskatchewan (64%) where a large proportion fall below adequacy standards; and



the urban areas of Winnipeg (34%), Saskatoon (40%), Edmonton (30%) and Vancouver (34%) where almost all are below the affordability standard.

Vancouver is the only pocket that is home to a substantial part of the non-status Indian population. It claims one in nine of all non-status Indian core need households.

Conclusion

Non-status North American Indians are more likely to be in core housing need than non-Aboriginal people for many of the same reasons as other Aboriginal people. Adults tend to be young, many have a disability, and many are women raising a family alone. At the same time, a much smaller proportion of non-status Indians are in core housing need than are other Aboriginal people because most reside in parts of the country where housing conditions are generally better, they tend to be better educated and a larger proportion have well-paying jobs.

This issue of Research and Development Highlights has been produced as part of a concerted research program that aims to better understand Aboriginal housing conditions in Canada today. This work draws on comprehensive studies of Aboriginal peoples and their housing conditions

across the country. For further information about the contents of this highlight, contact John Recent Research and Development Highlights Engeland, Research Division, at (613) 748-2799, or e-mail: jengelan@cmhc.e-mail.com

CMHC carries out and finances a broad range of research on the social, economic and technical aspects on housing. This issue of CMHC Research and Development Highlights is one of a series intended to inform you briefly about the nature and scope of these activities.

For more information on CMHC housing research or to order any of our publications, contact:

The Canadian Housing Information Centre Canada Mortgage and Housing Corporation Building CI-200 700 Montreal Road Ottawa,)ntario KiA 0P7 1-800-668-2642

- Issue 28 The Long-Term Housing Outlook: Household Growth, 1991-2016
- Issue 29 Energy Performance Contracting and the Residential Sector
- Issue 30 The Integrated Community: A Study of Alternative Land Development Standards
- Issue 31 The Housing and Socio-Economic Conditions of Lone-Parent Families—1991 Census Profile
- Issue 32 The Housing and Socio-Economic Conditions of Young-Couple Families—1991 Census Profile
- Issue 33 The Housing and Socio-Economic Conditions of Immigrant Families—1991 Census Profile
- Issue 34 Housing Need among Off-reserve Aboriginal Lone Parents in Canada
- Issue 35 Housing Need among the Inuit in Canada,
- Issue 36 Housing Need among the Metis in Canada,
- Issue 37 Housing Need among Off-reserve Status Indian Households in Canada, 1991

The corporation assumes no liability for any damage, injury or expense that may occur as a result of this publication.