OUSING NOW

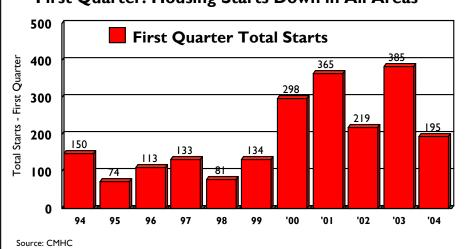
New Brunswick

# YOUR LINK TO THE HOUSING MARKET

# New Home Market Down

## Residential construction off to a slow start despite strong demand

- $\sqrt{}$ Residential construction activity in the first quarter did not maintain the torrid pace set in 2003 despite strong demand. The decline in housing starts was mainly due to severe winter conditions.
- $\sqrt{}$ Total housing starts in the first guarter reached 195 units at the provincial level, a 49 per cent drop when compared to last year. This represents the weakest first quarter for new home construction since 1999, when builders had started 134 units over that period.
- $\sqrt{}$ Housing starts were down in the first quarter due to a decline of activity in both urban and rural areas.
- $\sqrt{}$ In urban areas, housing starts reached 139 units, a 43 per cent decline when compared to last year and the worst first quarter since 1999 (when housing starts had reached 82 units). In rural areas, housing starts declined significantly, dropping from 140 units in the first guarter last year to 56 units in 2004. This represents the weakest first quarter in rural areas since 1999.
- In the first quarter of 2004, 1,587 housing units were completed in New Brunswick, a 56 per cent increase when compared to 2003. The significant rise in new housing units completed in the first quarter explains in part the fewer starts.



### VOLUME 7, EDITION 1 FIRST QUARTER 2004

Canada Mortgage and Housing Corporation

#### THIS IN ISSUE

- Residential Construction Off to 1 a Slow Start Despite Strong Demand
- 2 New Single-family Homes Remain Strong in Greater Moncton
- 2 MLS<sup>®</sup> sales to Set Another **Record Year**

### STATISTICAL TABLES:

- 3 Activity Summary by Area New Brunswick
- Starts by Intended Market for Fredericton, Moncton and Saint John

MLS® is a registered certification mark of the Canadian Real Estate Association



HOME TO CANADIANS Canada

## First Quarter: Housing Starts Down in All Areas

# FREDERICTON MONCTON SAINT JOHN **Housing Market Overview**

40

30

20

10

0

**Fredericton CA** 

Source: CMHC, Single Starts, January-March

## **New Single-family Homes Remain Strong in Greater Moncton**

- $\sqrt{}$ First guarter single-detached starts increased in the Greater Moncton area. That region continues to benefit from attractive labour market conditions. In fact, employment in the first guarter was ahead of last year's level by more than 3,000 jobs. Solid employment growth in the service sector in particular, combined with a near record low unemployment, has forced employers in Moncton to recruit from outside the region to fill up new bilingual positions. This is generating in-migration, and fuelling housing demand.
- Λ In Saint John and Fredericton, single starts in the first quarter did not match last year's levels, but activity is expected to bounce back in the next quarters.

### MLS<sup>®</sup> Sales to Set Another Record Year

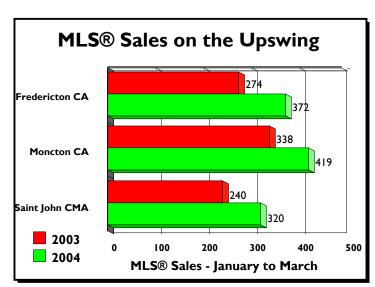
- $\sqrt{}$ Economic and employment growth, intra-migration patterns and near 50-year low interest rates are all key factors stimulating the resale market in New Brunswick. Provincial MLS<sup>®</sup> sales were particularly strong in the first quarter in all three larger urban areas.
- $\sqrt{}$ First quarter MLS® sales have increased by 24, 36 and 33 per cent in Moncton, Fredericton and Saint John, respectively, setting a new record high for a first quarter in all three larger urban centres, This represents a clear indication that housing demand remains strong despite the decline in new home construction.
- Λ Strong demand and low mortgage rates have caused a substantial rise in the average MLS® sales price. A 13 and 21 per cent increase in the average MLS<sup>®</sup> sales price in Moncton and Saint John respectively is noteworthy. Potential homebuyers will continue to take advantage of low interest rates to buy larger, more expensive homes throughout 2004.
- Λ Active listings remain relatively abundant in all three larger urban centres, considering the current record sales' levels. In Greater Moncton, active listings at the end of March were 30 per cent ahead of last year's levels. Seniors and empty-nesters are taking advantage of an increased demand for their existing homes to make capital gains and move in to a smaller, lower maintenance unit, or to build their dream home. This explains in part the recent surge in higher end apartment and expensive single starts.

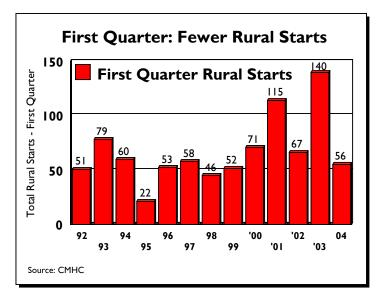
First Quarter Single Starts Down in Fredericton and Saint John Single Starts: First Quarter 70 2002 2003 60 2004 50

Moncton CA

28

Saint John CMA





#### Housing Now, First Quarter 2004

						TABLE	1								
ACTIVITY SUMMARY BY AREA															
New Brunswick															
		Starts					Completions						Under Construction		
	F	irst Qua	arter	Year-to-Date			First Quarter			Year-to-Date			As at March 31		
Area	2004	2003	% chg	2004	2003	% chg	2004	2003	% chg	2004	2003	% chg	2004	2003	% chg
Bathurst CA	0	3		0	3		13	9	44.4	13	9	44.4	20	15	33.3
Campbellton CA	0	4		0	4		2	0		2	0		2	8	-75.0
Edmundston CA	0	5		0	5		7	18	-61.1	7	18	-61.1	16	П	45.5
Fredericton CA	51	69	-26.1	51	69	-26.1	257	121	112.4	257	121	112.4	151	191	-20.9
Miramichi CA	0	2		0	2		8	13	-38.5	8	13	-38.5	4	П	-63.6
Moncton CA	60	117	-48.7	60	117	-48.7	907	420	116.0	907	420	116.0	495	648	-23.6
Saint John CMA	28	45	-37.8	28	45	-37.8	96	70	37.1	96	70	37.1	169	102	65.7
TOTAL URBAN AREAS	139	245	-43.3	139	245	-43.3	1290	651	98.2	1290	651	98.2	857	986	-13.1
TOTAL OTHER AREAS	56	140	-60.0	56	140	-60.0	297	369	-19.5	297	369	-19.5	380	589	-35.5
TOTAL NEW BRUNSWICK	195	385	-49.4	195	385	-49.4	1587	1020	55.6	1587	1020	55.6	1237	1575	-21.5

Source: CMHC

Your Link to the Housing Market

## **NEED MORE DETAILED INFORMATION?**

Market Analysis Products and Services are designed to suit your needs. CMHC is the source for expert analysis and comprehensive data on housing. If you are in the housing industry, it is critical that you understand the trends and factors behind New Brunswick's housing markets. There is no substitute for the thorough, concise analysis of housing market developments that you get with CMHC's market data and analysis. Contact CMHC's Senior Market Analyst for New Brunswick:

#### **BEN CHAMPOUX**

Tel.: (506) 851-2742 Fax: (506) 851-6188 E-mail: bchampou@cmhc-schl.gc.ca Web site: http://www.cmhc-schl.gc.ca

TABLE 2 STARTS BY AREA AND DWELLING TYPE Fredericton / Moncton / Saint John											
Area/	Apartment					Area/	Apartment				
Period	Single	Semi	Row	& other	Total	Period	Single	Semi	Row	& other	Total
Fredericton C	ity					Grand Bay-We	estfield				
Jan March 2004	20	0	0	0	20	Jan March 2004	0	0	0	0	0
Jan March 2003	19	6	0	2	27	Jan March 2003	0	0	0	0	0
Jan March 2004	20	0	0	0	20	Jan March 2004	0	0	0	0	0
Jan March 2003	19	6	0	2	27	Jan March 2003	0	0	0	0	0
Total Frederic	ton					Quispamsis To	wn				
Jan March 2004	51	0	0	0	51	Jan March 2004	11	0	0	0	11
Jan March 2003	61	6	0	2	69	Jan March 2003	23	0	0	0	23
Jan March 2004	51	0	0	0	51	Jan March 2004	11	0	0	0	11
Jan March 2003	61	6	0	2	69	Jan March 2003	23	0	0	0	23
			î								
Moncton City						Rothesay Tow	n				
Jan March 2004	21	0	0	3	24	Jan March 2004	3	0	0	0	3
Jan March 2003	21	6	0	55	82	Jan March 2003	10	0	0	0	10
Jan March 2004	21	0	0	3	24	Jan March 2004	3	0	0	0	3
Jan March 2003	21	6	0	55	82	Jan March 2003	10	0	0	0	10
Dieppe City						Saint John City	y				
Jan March 2004	18	0	0	0	18	Jan March 2004	9	0	0	0	9
Jan March 2003	12	0	4	0	16	Jan March 2003	5	0	0	0	5
Jan March 2004	18	0	0	0	18	Jan March 2004	9	0	0	0	9
<u>an March 2003</u>	12	0	4	0	16	an March 2003	5	0	0	0	5
<b>Riverview Tow</b>						Saint John - Ot					
Jan March 2004	7	0	0	0	7	Jan March 2004	5	0	0	0	5
Jan March 2003	3	0	0	0	3	Jan March 2003	3	0	4	0	7
Jan March 2004	7	0	0	0	7	Jan March 2004	5	0	0	0	5
Jan March 2003	3	0	0	0	3	Jan March 2003	3	0	4	0	7
			_								
Total Monctor						Total Saint Joh					
Jan March 2004	55	2	0	3	60	Jan March 2004	28	0	0	0	28
Jan March 2003	52	6	4	55	117	Jan March 2003	41	0	4	0	45
Jan March 2004	55	2	0	3	60	Jan March 2004	28	0	0	0	28
Jan March 2003	52	6	4	55	117	Jan March 2003	41	0	4	0	45

Note: Other outlying areas include Greenwich Parish, Kingston Parish, Musquash Parish, St. Martins Parish, St. Martins Village, Simonds Parish, Lepreau Parish, Petersville Parish, Hampton Town, Hampton Parish and Upham Parish.

Housing Now is published 4 times a year for the New Brunswick market. Annual subscriptions to the Housing Now for New Brunswick are \$55.00 plus applicable taxes. This publication is also available in French. For more information, or to subscribe, contact Cynthia Way at the Atlantic Business Centre at (902) 426-4708.

Ce document est disponible en français. Veuillez communiquer avec Cynthia Way au Centre d'affaires de l'Atlantique au (902) 426-4708.

Order no. 2086

© 2004 Canada Mortgage and Housing Corporation. All rights reserved. No portion of this publication may be reproduced, stored in a retrieval system or transmitted in any form or by any means, mechanical, electronic, photocopying, recording or otherwise

Mortgage and Housing Corporation.Without limiting the generality of the foregoing, no portion of this publication may be translated from English into any other language without the prior written permission of Canada Mortgage and Housing Corporation.The publication are based on various sources believed reliable, but their accuracy cannot be guaranteed. The information, analyses and opinions shall not be taken as representations for which Canada Mortgage and Housing Corporation or any of its employees shall incur responsibilities.