



FEDERAL GOVERNMENT EMPLOYMENT SEPTEMBER - 1954

Memorandum


Published by Authority of
The Right Honourable C. D. Howe, Minister of Trade and Commerce

DOMINION BUREAU OF STATISTICS

Public Finance and Transportation Division

Government Employment and Pavroll Section

8505-502 **15-12-54** Price \$1.00 per year



Federal Government Employment

September, 1954

Table 1 - Summary of Departmental Branches and Services

		1954	•	1953
		August	September	September
			(Numbers)	
1.	Classified	139,696	140,142	131,714
2.	Exempt			
3.	Prevailing Rate	25,636	25,383	23,692
4.	Casual	17,367	15,868	14,955
5.	Ships' Crews	2,473	2,418	2,050
6.	Sub-Total	45,476	43,669	40,697
7.	Total (Ex. Enterprises)	185,172	183,811	172,411
			(Earnings-Dollars)	
1.	Classified	35,912,345 (1)	35,866,683 (4)	31,381,574 (7)
2.	Exempt			
3.	Prevailing Rate	5,035,273	5,257,570	4,874,808
4.	Casual	3,241,668	2,939,514	2,701,864
5.	Ships' Crews	602,802	592,651	475,811
6.	Sub-Total	8,879,743 (2)	8,789,735 (5)	8,052,483 (8)
7.	Total (Ex. Enterprises)	44,792,088 (3)	44,656,418 (6)	39,434,057 (9)

 ⁽²⁾ In addition overtime payments of \$346,513.
 (3) In addition overtime payments of \$445,753.

These statistics, except for government enterprises and the Federal District Commission, are prepared from information supplied through the offices of the Treasury Board. Data for government enterprises and the Federal District Commission are based on returns made by these agencies to the Employment Statistics Section of the Bureau. For further information relating to these statistics, reference should be made to the "Explanatory Memorandum", which is published separately.

⁽⁴⁾ In addition overtime payments of \$ 92,384.

⁽⁵⁾ In addition overtime payments of \$274,142.

⁽⁶⁾ In addition overtime payments of \$366,526.

⁽⁷⁾ In addition overtime payments of \$157,668.
(8) In addition overtime payments of \$207,569.

⁽⁹⁾ In addition overtime payments of \$365,237.

Table 2 - Federal Government Enterprises - Employment
September, 1954

The employment reported below is the total for all of the economic or propprietary undertakings of the Federal Government. Accordingly, this employment should not be construed as being part of the administrative services of government the data for which are presented in the other tables.

Figures are the aggregate of the numbers employed and the salaries and wages paid for the month indicated for the government enterprises as listed below.

		(Numbers)	
	1954	1954	1953
	August	September	September
	149,196	148,099	156,061
		(Earnings - Dollars)	
	1954	1954	1953
	August	September	September
Revised	39,960,630*	40,313,017	41,777,157

Atomic Energy of Canada, Ltd.,

Bank of Canada

Canadian Arsenals, Ltd.

Canadian broadcasting Corp.

Canadian Commercial Corp.

Canadian National Railways

Canadian Wational (West Indies) Steamships, Ltd.

Canadian Overseas Telecommunication

Canadian Wheat Board

Central Mortgage and Housing Corp.

Crown Assets Disposal Corp.

Defence Construction, Ltd.

Eldorado Mining and Refining, Ltd.

Export Credits Insurance Corp.

Hudson Bay Railway

Industrial Development Bank

National Harbours Board

Northern Transportation Co., Ltd.

Northwest Territories Power Comm.

Polymer Corporation, Ltd.

Prince Edward Island Car Ferry

Trans-Canada Air Lines

Table 3 - Numbers of Classified and Exempt Employees

		Classified	ian die	Exempt		Total
Department, Branch or Service		OIASSIIIEG	Prevailing Rate	Casual	Ships' Crews	and Exempt
		No.	No.	No.	No.	No.
1. A	Agriculture					
2.	General Services	181	2	1		184
3.	Science Service	1,471	69	267		1,807
4.	Experimental Farms Service	941	717	772		2,430
5.	Production Service	1,625	55	58		1,738
6.	Marketing Service	995	3	13		1,011
7.	Rehabilitation Services -					
	P.F.A.A., P.F.R.A. and M.M.R.A.	522	435	881		1,838
8.	Agricultural Prices Support Act	19				19
9.	Total	5,754	1,281	1,992		9,027
	Auditor General's Office	73.74	2,102	-3//-		7,5,
	General Services	120				139
1.		139				1
2.	Statutory					
3.	Total	140				140
4. (Chief Electoral Officer, The Office of					
5.	General Services	17				17
6.	Statutory	1				1
7.	Total	18				18
	Citizenship and Immigration					
9.	General Services	96				96
0.	Citizenship	100				100
l.	Immigration Branch	1,640	56	361		2,057
2.	Indian Affairs Branch	2,040	,,,	102		-,0,1
3.	General Services	609				609
4.	Schools - Day and Residential	813		153		966
5.	National Gallery of Canada	30		-//		30
6.	Total	3,288	56	514		3,858
	Civil Service Commission	593		724		593
	Defence Production	1,449				1,449
, .	External Affairs	665				665
0.	General Services			438		837
1.	Representation Abroad International Joint Commission	399 20		4,0		20
2.				120		
5.	Total	1,084		438		1,522
	Finance	***				500
7.	General Services	508				508
8.	Comptroller of the Treasury	4,103				4,103
, .	Administration of Various Acts	-,				
0.	Tariff Board	16				16
1.	Royal Canadian Mint	220				220
2.	Other	154				154
~ ~	Halifax Relief Commission	6	7	4		17
4.	Canadian Farm Loan Board	133		19		152
5.	Total	5,140	7	23		5,170
6.	Fisheries					
7.	General Services	831	642	134	274	1,881
8.	Fisheries Research Board	446	5	46	20	517

September, 1954

Table 3 - Numbers of Classified and Exempt Employees (Cont'd.)

		03		Exempt		Total Classified
Depa	rtment, Branch or Service	Classified	Prevailing Rate	Casual	Ships' Crews	and Exempt
Panh	eries (Concluded)	No.	No.	No.	No.	No.
49. 50. 51.	International Commissions Newfoundland Bait Service Newfoundland Fisheries Board	59 25 3	6	2 35	13	61 79 3
52.	Total	1,364	653	217	307	2,541
53. 54. 55.	Governor General and Lieutenant- Governors General Services Statutory	13 11				13
56.	Total	24				24
57.	Insurance	95				95
	Justice					77
58. 59. 60. 61.	General Services Administration of Courts Statutory Commissioner of Penitentiaries, The	198 50 317				198 50 317
(2	Office of Total	1,721				1,721
63.		2,286				2,286
64. 65. 66. 67.	Labour General Services Annuities Act Vocational Training Co-ordination Unemployment Insurance Act	444 178 8 7,020	7	3 5 504		454 183 8 7,524
69.	Total	7,650	7	512		8,169
70. 71. 72. 73.	Legislation Senate House of Commons Library of Parliament Total	90 394 26		5 32 37		95 394 58 547
75. 76. 77. 78. 79. 80. 81.	Mines and Technical Surveys General Services Mines Branch Geological Survey of Canada Surveys and Mapping Branch Dominion Coal Board International Boundary Commission	337 471 414 955 22 10	10 106 5 4	(1) (2) (3)	46	347 577 419 1,005 22
82.	Total	2,209	125		46	2,380
83. 84. 85. 86. 87.	National Defence Administration and Inspection Services Navy Army Air	3,136 5,847 12,308 7,583	3,150 6,542 4,355	1,242 3,481 2,059	491	3,136 10,730 22,331 13,997
88.	Defence Research and Development War Museum	2,076	287	231		2,594
-/-	Total	30,955	14,334	7,013	491	52,793

(1) Excludes field parties of the Dominion Observatories which reported one Casual employee for the

period January to March inclusive.

(2) Excludes field parties which reported one Casual employee for the period January to March inclusive.

(3) Excludes field parties which reported 93 Casuals and 114 Ships! Crews for the period January to March inclusive.

Table 3 - Numbers of Classified and Exempt Employees (Cont'd.)

		Classified		Exempt		Total Classified
Depar	Department, Branch or Service		Prevailing Rate	Casual	Ships' Crews	and Exempt
		No.	No.	No.	No.	No.
91.	National Film Board	538		20		558
92.	National Health and Welfare General Services	378	59			437
94.	National Health Branch					0.00
95.	Immigration Medical Services	288	62	206		350
96.	Indian and Eskimo Health Services Other	797	764	376		1,937
97. 98.	Welfare Branch	575 865	33			865
	Total		918	2074		
99.		2,903	918	376	-	4,197
100.	National Research Council and Atomic Energy Control Board	2,437		33		2,470
101. 102. 103.	Mational Revenue Customs and Excise Divisions Taxation Division Income Tax Appeal Board	7,178 6,229				7,178 6,229
105.	Administration Expenses	11				11
106.	Statutory	3				3
107.	Total	13,421				13,421
108.	Northern Affairs and National					
2000	Resources					
109.	General Services	116				116
110.	National Parks Branch	500	1,220	242		1,962
111.	Engineering and Water Resources					
	Branch	248	36	82		366
112.	Northern Administration and Lands					
	Branch	248	21	1		270
113.	Forestry Branch	359	121	15		495
114.	Canadian Government Travel Bureau National Battlefields Commission (4)	80				80
116.	Total	1,551	1,398	340		3,289
117.	Post Office					
118.	General Services	300				300
119.	Operations	20,308 (5))			20,308 (5
120.	Transportation	82				82
121.	Financial Services	432				432
122.	Total	21,122				21,122
123.	Privy Council					
124.	Privy Council Office	100				100
125.	Federal District Commission	41	459			500
126.	Total	141	459			600
(%)	Not yet reporting.					

⁽⁴⁾ Not yet reporting.

⁽⁵⁾ Includes only Post Offices with Revenues in Excess of \$20,000 per annum, which are staffed with Civil Service Personnel. Post Office employees, including 1,318 Semi-staff Postmasters who are certified Civil Servants, paid from Postal Revenues during September numbered 11,777 Postmasters, 14,015 Full-time Assistants and 964 Part-time Assistants of Semi-staff Post Offices, Revenue Post Offices and Sub-Post Offices.

Table 3 - Numbers of Classified and Exempt Employees (Concld)

Rate Casual Shipe Sand Frews Shipe Sand Frews Shipe Sand Frews Shipe	D	A sub draugh an Sauria	12 16: - 4		Exempt		Total Classified
127. Public Archives and National Library 22 22 22 22 23 23 23 2	before the states of believe		Classified		Casual		and
Public Archives	127.		No.	No.	No.	No.	No.
Total	128. 129.	Public Archives					
131. Public Finting and Stationery 463 892 1,355 322. Public Works 319 319 319 334. Architectural Branch 3,352 2,496 154 6,002 335. Engineering Branch 638 19 2,343 467 3,467 346. Total 4,309 2,515 2,497 467 9,788 328. Royal Canadian Mounted Police 927 4,771 462 5,233 329. Other 4,771 462 5,233 340. Total 5,698 462 6,160 341. Secretary of State 581 581 420. Office of the Gustodian 52 52 341. Trade and Commerce 3,669 1,369 342. Board of Grain Commissioners 841 841 347. Canadian Government Elevators 164 27 191 348. Total 3,345 290 3,535 349. Transport 4,967 218 247 1,068 3,500 340. Architectures 1,967 218 247 1,068 3,500 351. Air Services 1,568 440 314 39 1,861 352. Air Services 1,568 440 314 39 1,861 353. Air Services 1,568 440 314 39 1,861 354. Air Services 1,568 440 314 39 1,861 355. Air Services 1,568 440 314 39 1,861 352. Air Services 1,568 440 314 39 1,861 353. Air Services 1,568 440 314 39 1,861 354. Air Services 1,567 24 185 1,966 355. Air Services 1,568 440 344 39 1,861 356. Retecrological Division 1,344 46 6 1,396 357. Catal and Arritime Commissioners 368 479 352 2,630 358. Air Transport Commissioners 368 479 352 2,630 358. Air Transport Gommissioners 368 479 352 2,630 358. Air Transport Gommissioners 368 470 3,500 358. Air Transport Gommissioners 368 470 3,500 358. Air Transport Gommissioners 368 470 3,500 359. Board of Transport Gommissioners 368 470 3,500 369. Fotal Services 2,619 4,700 4,700 360. Fotal Services 3,619 4,700 4,700 4,700 360. Fotal Services 3,619 4,700 4,700 4,700 360. Fotal Services 3,619 4,700 4,700 360. Fotal Services 4,28 4,28 360. Fotal Services 4,28	130.	Total	86				86
132. Public works General Services 319 3	131.	Public Printing and Stationery	463	892			1,355
1334		Public Works					
34. Architectural Branch 3,352 2,496 154 6,002			319				319
135. Engineering granch 638 19 2,343 467 3,467 9,788 136.	134.			2,496	154		
137. Royal Canadian Mounted Police General Services 927 4,771 4,62 5,233 140. Total 5,698 4,62 6,160 141. Secretary of State 581 581 581 142. Office of the Gustodian 52 52 143. Trade and Commerce 6,145 6,160 144. General Services 971 263 1,234 145. Dominion Bureau of Statistics 1,369 1,369 146. Board of Grain Commissioners 841 27 191 147. Canadian Government Elevators 164 27 191 148. Total 3,345 290 3,635 149. Transport 6,160 4,40 314 39 1,861 150. General Services 1,967 218 247 1,068 3,500 151. Canal Services 1,967 218 247 1,068 3,500 152. Marine Services 1,967 218 247 1,068 3,500 153. Air Services 1,757 24 185 1,966 154. Administration 62 62 62 155. Reteorological Bivision 1,344 46 6 1,396 157. Civil Aviation Bivision 1,799 479 352 2,630 158. Air Transport Board 53 53 159. Board of Transport Commissioners 168 168 160. Statutory 4 4 161. Statutory 4 4 162. Canadian Raritime Commission 27 27 163. Total 8,767 1,207 1,104 1,107 12,185 164. Veterans' Affairs 60 60 168. General Services 2,619 7,993 1,531 9,524 169. Statutory 14 14 168. General Services 428 428 169. Statutory 14 14 160. Canadian Pension Commission 168 168. General Services 428 428 169. Statutory 14 14 160. Canadian Pension Commission 1,115 1,115 171. Total 12,169 1,531 13,700 171. Total 12,169 1,531 13,700 172. Total 12,169 1,531 13,700 173. Total 12,169 1,531 13,700 174. Total 12,169 1,531 13,700 175. Total 12,169 1,531 13,7	135.	Engineering Branch				467	
138. General Services 927 927 927 139. 139. Other 4,771 462 5,233 140. Total 5,698 462 6,160 141. Secretary of State 581 581 142. Office of the Gustodian 52 52 143. Trade and Commerce General Services 971 263 1,234 145. Dominion Bureau of Statistics 1,369 1,369 146. Eoard of Grain Genmissioners 841 27 191 147. Canadian Government Elevators 164 27 191 148. Total 3,345 290 3,635 149. Transport	136.	Total	4,309	2,515	2,497	467	
139. Other	137.	Royal Canadian Mounted Police					
140. Total 5,698 462 6,160 141. Secretary of State 581 581 142. Office of the Custodian 52 52 143. Trade and Commerce 144. General Services 971 263 1,234 145. Dominon Bureau of Statistics 1,369 1,369 146. Board of Grain Commissioners 841 841 147. Canadian Government Elevators 164 27 191 148. Total 3,345 290 3,635 149. Transport General Services 518 518 151. Canal Services 1,068 4,40 314 39 1,861 152. Marine Services 1,967 218 247 1,068 3,500 153. Air Services 1,967 218 247 1,068 3,500 154. Administration 62 62 155. Tolecommunications 1,757 24 185 1,966 156. Meteorological Division 1,344 46 6 6 1,396 157. Civil Aviation Division 1,799 479 352 2,630 158. Air Transport Board 53 53 159. Board of Transport Commissioners 168 68 69 161. Statutory 4 4 4 162. Canadian Naritime Commission 27 27 163. Total 8,767 1,207 1,104 1,107 12,185 164. Veterans' Affairs 2,619 2,619 165. General Services 2,619 2,619 166. Freatment Services 2,619 2,619 167. Gunadian Pension Commission 428 428 168. General Services 428 428 169. Statutory 14 14 170. Veterans' Land Act 1,115 1,3700 171. Total 12,169 1,531 13,700	138.	General Services					
141. Secretary of State	139.	Other	4,771		462		5,233
142. Office of the Custodian 52 52 143. Trade and Commerce General Services 971 263 1,369 146. Board of Grain Commissioners 841 841 147. Canadian Government Elevators 164 27 191 148. Total 3,345 290 3,635 149. Transport 150. General Services 518 518 151. Canal Services 1,668 440 314 39 1,861 152. Marine Services 1,967 218 247 1,068 3,500 153. Air Services 1,967 218 247 1,068 3,500 154. Administration 62 62 155. Administration 62 62 156. Meteorological Division 1,757 24 185 1,966 157. Civil Aviation Division 1,799 479 352 2,630 158. Air Transport Board 53 53 159. Board of Transport Commissioners General Services 168 168 159. Board of Transport Commissioners General Services 2,619 160. Canadian Maritime Commission 27 27 161. Total 12,169 1,531 13,700	140.	Total	5,698		462		6,160
143. Trade and Commerce 144. General Services 971 263 1,234 145. Dominion Sureau of Statistics 1,369 1,369 146. Board of Grain Commissioners 84.1 84.1 147. Canadian Government Elevators 164 27 191 148. Total 3,345 290 3,635 149. Transport General Services 518 529 3,635 149. Marine Services 1,068 440 314 39 1,861 150. Marine Services 1,967 218 247 1,068 3,500 151. Air Services 1,967 218 247 1,068 3,500 152. Marine Services 1,757 24 185 1,966 153. Air Services 1,757 24 185 1,966 154. Administration 62 62 62 155. Telecommunications 1,757 24 185 1,966 157. Givil Aviation Division 1,799 479 352 2,630 158. Air Transport Soard 53 53 159. Board of Transport Commissioners 168 168 169. Statutory 4 4 4 161. Statutory 5 4 4 162. General Services 2,619 2,619 163. Total 8,767 1,207 1,104 1,107 12,185 164. Veterans' Affairs 2,619 7,993 1,531 9,524 167. General Services 428 428 168. General Services 428 428 169. Statutory 14 14 170. Veterans' Land Act 1,115 1,115 171. Total 12,169 1,531 13,700 171. Total 12,169 1,531 13,700	141.	Secretary of State	581				581
	142.	Office of the Custodian	52				52
1,369 1,369 1,369 1,369 1,369 1,369 1,369 1,369 1,46. Board of Grain Commissioners 841 841 147. Canadian Government Elevators 164 27 191 191 148. Total 3,345 290 3,635 149. Transport General Services 1,068 440 314 39 1,861 151. Canal Services 1,967 218 247 1,068 3,500 153. Air Services 1,967 218 247 1,068 3,500 153. Air Services 1,757 24 185 1,966 155. Telecommunications 1,757 24 185 1,966 156. Meteorological Division 1,344 46 6 1,396 157. Civil Aviation Division 1,799 479 352 2,630 159. Board of Transport Gommissioners 168 169 16	143.	Trade and Commerce					
146. Board of Grain Commissioners 841 27 191 147. Canadian Government Elevators 164 27 191 148. Total 3,345 290 3,635 149. Transport 150. General Services 518 518 151. Canal Services 1,068 440 314 39 1,861 152. Marine Services 1,967 218 247 1,068 3,500 153. Air Services 1,967 218 247 1,068 3,500 153. Administration 62 62 155. Telecommunications 1,757 24 185 1,966 156. Meteorological Division 1,344 46 6 6 1,396 157. Civil Aviation Division 1,799 479 352 2,630 158. Air Transport Board 53 53 159. Board of Transport Commissioners 368 168 160. General Services 168 168 161. Statutory 4 4 162. Canadian Maritime Commission 27 27 163. Total 8,767 1,207 1,104 1,107 12,185 164. Veterans' Affairs 2,619 7,993 1,531 9,524 166. General Services 2,619 7,993 1,531 9,524 167. Canadian Pension Commission 3,993 1,531 9,524 168. Statutory 14 14 170. Veterans' Land Act 1,115 1,115 171. Total 12,169 1,531 13,700 171. Total 12,169 1,531 13,700 172. Total 12,169 1,531 13,700 173. Total 12,169 1,531 13,700 174. Total 12,169 1,531 13,700 175. Total 12,169 1,531 13,700 176. Total 12,169 1,531 13,700 177. Total 12,169 1,531 13,700 178. Total 12,169 1,531 13,700 178. Total 12,169 1,531 13,700 178. Total 12,169 1,531 13,700 179. Total 12,169 1,531 13,700 170. Total 12,169 1,531 1,531 13,700 170. Total 12,169 1,531 13,700 170. Total 12,169 1,531 13,700 170. Total 12,169	144.	General Services	971		263		1,234
147. Canadian Government Elevators 164 27 191 148. Total 3,345 290 3,635 149. Transport General Services 518 518 151. Canal Services 1,068 440 314 39 1,861 152. Marine Services 1,967 218 247 1,068 3,500 153. Air Services 1,757 24 185 1,966 154. Administration 62 62 155. Telecommunications 1,757 24 185 1,966 156. Meteorological Division 1,344 46 6 1,396 157. Civil Aviation Division 1,799 479 352 2,630 158. Air Transport Board 53 53 159. Board of Transport Commissioners 53 53 159. Board of Transport Commissioners 660. Statutory 4 4 161. Statutory 4 4 4 162. Canadian Maritime Commission 27 27 163. Total 8,767 1,207 1,104 1,107 12,185 164. Veterans' Affairs 2,619 165. General Services 7,993 1,531 9,524 166. General Services 7,993 1,531 9,524 167. Canadian Pension Commission 428 428 168. Statutory 14 14 169. Canadian Pension Commission 428 428 169. Statutory 14 14 170. Veterans' Land Act 1,115 1,115 171. Total 12,169 1,531 13,700 172. Total 12,169 1,531 13,700 173. Total 12,169 1,531 13,700 174. Total 12,169 1,531 13,700 175. Total 12,169 1,531 13,700 176. Total 12,169 1,531 13,700 177. Total 12,169 1,531 13,700 178. Total 12,169 1,531 13,700 178. Total 12,169 1,531 13,700 178. Total 12,169 1,531 13,700 179. Total 12,169 1,531 13,700 170. Total 12,169 1,531	145.		1,369				
Transport Signature Sign	146.				200		
Transport General Services 518	147.	Ganadian Government Elevators					
150. General Services	148.	Total	3,345		290		3,635
151. Canal Services 1,068 440 314 39 1,861 152. Marine Services 1,967 218 247 1,068 3,500 153. Air Services	149.						# P - 4
1,967 218 247 1,068 3,500 1,53				1.10	271	20	
Air Services Administration Administ							
154. Administration			1,967	218	241	1,068	3,500
1,757			62				62
156. Meteorological Division 1,344 46 6 1,396 157. Civil Aviation Division 1,799 479 352 2,630 158. Air Transport Board 53 53 159. Board of Transport Commissioners 160. General Services 168 168 161. Statutory 4 4 162. Canadian Maritime Commission 27 27 163. Total 8,767 1,207 1,104 1,107 12,185 164. Veterans' Affairs 2,619 2,619 165. General Services 2,619 2,619 166. Greatment Services 7,993 1,531 9,524 167. Canadian Pension Commission 428 428 169. Statutory 14 14 170. Veterans' Land Act 1,115 1,115 171. Total 12,169 1,531 13,700 172. Total 12,169 1,531 13,700 173. Total 12,169 1,531 13,700 174. Total 12,169 1,531 13,700 175. Total 12,169 1,531 13,700 176. Total 12,169 1,531 13,700 176. Total 12,169 1,531 13,700 176. Total 12,169 1,531 13,700 177. Total 12,169 1,531 13,700 178. Total 12,169 1,531 13,700 179. Total 12,169 1,531 13,700 179. Total 12,169 1,531 13,700 170. Total 1,104 1,107 1,207 1,104 1,107 12,185 170. Total 12,169 1,531 13,700 170. Total 12,169 1,531 13,700 170. Total 1,104 1,107 1,207 1,104 1,107 12,185 170. Total 1,104 1,107 1,207 1,104 1,107 1,207 1,104 1,107 1,207 1,104 1,107 1,207 1,104 1,107 1,207 1,104 1,107 1,207 1,104 1,107 1,207 1,104 1,107 1,207 1,104 1,107 1,207 1,104 1,107 1,207 1,207 1,207 1,207 1,207 1,207 1,207 1,207				21.	185		
157. Givil Aviation Division 1,799 479 352 2,630 158. Air Transport Board 53 53 159. Board of Transport Commissioners 160. General Services 168 168 161. Statutory 4 4 4 4 4 4 4 4 4 4 4 4 4 4 4 4 4 4 4							
158. Air Transport Board 53 53 53 159. Board of Transport Commissioners 160. General Services 168 168 168 161. Statutory 4 4 4 162. Canadian Maritime Commission 27 27 27 163. Total 8,767 1,207 1,104 1,107 12,185 164. Veterans' Affairs 2,619 2,619 165. General Services 2,619 2,619 166. Freatment Services 7,993 1,531 9,524 167. Ganadian Pension Commission 428 428 428 169. Statutory 14 14 14 170. Veterans' Land Act 1,115 1,115 171. Total 12,169 1,531 13,700							
Board of Transport Commissioners 168							
161. Statutory 162. Canadian Maritime Commission 27 27 27 27 27 27 27 2	159.						
162. Canadian Maritime Commission 27 27 163. Total 8,767 1,207 1,104 1,107 12,185 164. Veterans' Affairs 2,619 2,619 2,619 66. Freatment Services 7,993 1,531 9,524 167. Canadian Pension Commission 168. General Services 428 428 428 169. Statutory 14 14 14 170. Veterans' Land Act 1,115 1,115 171. Total 12,169 1,531 13,700	160.	General Services	168				168
163. Total 8,767 1,207 1,104 1,107 12,185 164. Veterans' Affairs 165. General Services 2,619 2,619 166. Freatment Services 7,993 1,531 9,524 167. Ganadian Pension Commission 168. General Services 428 428 169. Statutory 14 14 170. Veterans' Land Act 1,115 1,115 171. Total 12,169 1,531 13,700	161.		4				4
164. Veterans' Affairs 165. General Services 2,619 2,619 166. Freatment Services 7,993 1,531 9,524 167. Canadian Pension Commission 168. General Services 428 428 169. Statutory 14 14 170. Veterans' Land Act 1,115 1,115	162.						
165. General Services 2,619 166. Freatment Services 7,993 167. Canadian Pension Commission 168. General Services 428 169. Statutory 14 170. Veterans' Land Act 1,115 171. Total 12,169 1,531 13,700			8,767	1,207	1,104	1,107	12,185
166. Freatment Services 7,993 1,531 9,524 167. Canadian Pension Commission 428 428 168. General Services 428 428 169. Statutory 14 14 170. Veterans' Land Act 1,115 1,115 171. Total 12,169 1,531 13,700							
167. Canadian Pension Commission 168. General Services 428 428 169. Statutory 14 14 170. Veterans' Land Act 1,115 1,115 171. Total 12,169 1,531 13,700				2 502			
168. General Services 428 428 169. Statutory 14 14 170. Veterans' Land Act 1,115 1,115 171. Total 12,169 1,531 13,700			7,993	1,531			9,524
169. Statutory 14 14 14 170. Veterans' Land Act 1,115 1,115 1,115 171. Total 12,169 1,531 13,700			1.00				100
170. Veterans' Land Act 1,115 171. Total 12,169 1,531 13,700							
171. Total 12,169 1,531 13,700							
				1 521			
172. TOTAL (Excluding Enterprises) 140,142 25,383 15,868 2,418 183,811	1/10	TOPST	12,109	1,5001			13,700
	172.	TOTAL (Excluding Enterprises)	140,142	25,383	15,868	2,418	183,811

September, 1954

Table 4 - Earnings of Classified and Exempt Employees

				Exempt		Total Classified
Depa	rtment, Branch or Service	Classified	Prevailing Rate	Casual	Ships' Crews	and Exempt
		S	\$		\$	4
1.	Agriculture	1.4.053	2 010	3.00		50 220
2.	General Services	48,971	1,048	100		50,119
3.	Science Service	468,023	14,103	25,489		507,615
40	Experimental Farms Service	302,381	151,561	111,297		565,239
5.	Production Service	504,419	11,860	8,565		524,844 295,349
7.	Marketing Service Rehabilitation Services -	293,851	404	1,074		2773347
1 .	P.F.A.A., P.F.R.A. and M.M.R.A.	168,041	84,963	101,611		354,615
8.	Agricultural Prices Support Act	6,720	-4,703	202,022		6,720
9.	Total	1,792,406	263,939	248,156		2,304,501(1
	Auditor Generals' Office:	1,172,400	20,3757	240,270		~,504,502(2
10.	General Services	51,487				51,487
12.	Statutory	1,667				1,667
.3.	Total	53,154				53,154
14.	Chief Electoral Officer, The Office of:					
15.	General Services	5,479				5,479
16.	Statutory	1,000				1,000
L7.	Total	6,479				6,479
18.	Citizenship and Immigration:					
9.	General Services	27,657				27,657
20.	Citizenship	25,840				25,840
21.	Immigration Branch	440,458	6,965	37,747		485,170
22.	Indian Affairs Branch					
23.	General Services	153,210				153,210
24.	Schools - Day and Residential	168,427		17,528		185,955
25.	National Gallery of Canada	9,084				9,084
26.	Total	824,676	6,965	55,275		886,916(1
27.	Civil Service Commission	163,877				163,877
28.	Defence Production	405,426				405,426
29.	External Affairs					
30.	General Services	188,528				188,528
31.	Representation Abroad	150,641		58,471		209,112
32.	International Joint Commission	8,100				8,100
35.	Total	347,269		58,471		405,740
36.	Finance					
37.	General Services	137,798				137,798
38.	Comptroller of the Treasury	968,118				968,118
39.	Administration of Various Acts					
40.	Tariff Board	7,617				7,617
41.	Royal Canadian Mint	63,872				63,872
42.	Other	37,312				37,312
43.	Halifax Relief Commission	1,089	1,945	723		3,757
44.	Canadian Farm Loan Board	38,462		1,398		39,860
45.	Total	1,254,268	1,945	2,121		1,258,334(1
46.	Fisheries					
47.	General Services	237,026	150,571	18,708		472,141
48.	Fisheries Research Board	120,521	920	4,434	3,870	129,745
49.	International Commissions	17,940	05/	56		17,996
50.	Newfoundland Bait Service	5,480	936	1,654	2,491	10,561
(1)	See Table 5.					

Table 4 - Earnings of Classified and Exempt Employees (Cont'd.)

1	the state of the s	(1) = = = 1 (1)		Total		
Department, Branch or Service		Classified	Prevailing Rate	Casual	Ships' Crews	and Exempt
		Ú.	\$	\$	10	*
Fish	eries (Concluded) Newfoundland Fisheries Board	1,708				1,708
52.	Total	382,675	152,427	24,852	72,197	632,151
		202,017	1/29421	24,072	1~9171	0)2,1)1
3.	Governors General and Lieutenant-					
54.	General Services	3,951				3,951
55.	Statutory	11,839				11,839
56.	Total	15,790		11 11 11-1		15,790
7.	Insurance	32,259				32,259
8.	Justice					
59.	General Services	70,920				70,920
0.	Administration of Courts	15,645		12		15,645
1.	Statutory	304,124				304,124
2.	Commissioner of Penitentiaries, The Office of	115 420				115 (30
2	Total	445,619				445,619
3.		836,308				836,308
5.	Labour General Services	131,056	1,095	156		122 200
ó.	Annuities Act	38,494	1,075	690		132,307 39,184
7.	Vocational Training Co-ordination	3,004		0,0		3,004
8.	Unemployment Insurance Act	1,672,273		65,797		1,738,070
9.	Total	1,844,827	1,095	66,643		1,912,565(1
0.	Legislation					
1.	Senate	25,468		1,118		26,586
2.	House of Commons	101,761				101,761
73.	Library of Parliament	9,929		7,170		17,099
4.	Total	137,158		8,288		145,446
5. 1	lines and Technical Surveys					
6.	General Services	101,444	1,935	(2)		103,379
7.	Mines dranch	166,739	25,089	100		191,828
8.	Geological Survey of Canada	124,694	957	(3)	71 #00	125,651
79.	Surveys and Mapping Branch Dominion Coal Board	274,211	352	(4)	14,529	289,092
30.	International Boundary Commission	7,290 3,135				7,290
2.	Total	677,513	28,333		14,529	720,375
13.	National Defence		3,777			1-01217
4.	Administration and Inspection					
	Services	793,588				793,588
5.	Navy	1,293,351	818,568	371,352	112,621	2,595,892
6.	Army	2,557,029	1,514,754	777,800		4,849,583
7.	Air	1,600,504	896,401	451,112		2,948,017
8.	Defence Research and Development	621,591	98,104	99,726		819,471
9.	War Museum	1,536	2 205 405	2 (05 555	220 /00	1,530
0.	Total	6,867,599	3,327,827	1,699,990	112,621	12,008,037(1
1.	National Film Board	174,693		3,372		178,065

⁽¹⁾ See Table 5.

⁽²⁾ Excludes field parties of the Dominion Observatories which reported Casual earnings of \$713 for the period January to March inclusive.

⁽³⁾ Excludes field parties which reported Casual earnings of \$69 for the period January to March inclusive.

⁽⁴⁾ Excludes field parties which reported earnings for Casuals of \$54,991 and Ships! Crews of \$46,395 for the period January to March inclusive.

Table 4 - Marnings of Classified and Exempt Employees (Cont'd.)

Decree	Marie and Same	(2) a a mi 62 - 2		Exempt		Total Classified
vetati	tment, Franch or Service	Classified	Prevailing Rate	Casual	Ships' Crews	and Exempt
92.	National Health and Welfare	2	i.	\$	¥	3
93.	General Services National Health Branch	96,084	7,961			104,045
95.	Immigration Medical Services	89,485	6,947			96,432
96.	Indian and Eskimo Health Services	212,975	61,327	44,959		319,261
197.	Other	182,326	6,743			189,069
98.	Welfare Branch	188,894	-,,,,,			188,894
99.	Total	769,764	82,978	44,959		897,701
100.	National Research Council and					
	Atomic Energy Control Board	757,942		6,793		764,735
101.	National Revenue					
102.	Customs and Excise Divisions	2,064,660				2,064,660
103.	Taxation Division	1,646,775				1,646,775
104.	Income Tax Appeal Board					
105.	Administration Expenses	3,592				3,592
106.	Statutory	3,033				3,033
107.	Total	3,718,060				3,718,060(1
108.	Northern Affairs and National					
109.	General Services	33,889				33,889
110.	National Parks Branch	112,701	249,573	40,435		402,709
111.	Engineering and Water Resources					
	Branch	83,921	8,135	18,268		110,324
112.	Northern Administration and Lands	50.001	0.00/	03.0		
113.	Branch	70,824	2,876	210		73,910
114.	Forestry Branch Canadian Government Travel Bureau	109,476	22,878	1,894		134,248
115.	National Sattlefields Commission (5)	10,440				18,443
116.	Total	429,254	283,462	60,807		773,523(1
117.	Post Office					
118.	General Services	82,605				82,605
119.	Operations	5,016,778(6)			5,016,778(6
120.	Transportation	25,443				25,443
121.	Financial Services	106,018				106,018
122.	Total	5,230,844				5,230,844(1
123.	Privy Council	00 000				00.000
124.	Privy Council Office Federal District Commission	29,839	86,469			29,839
126.	Total	16,881				103,350
		46,720	86,469			133,189
127.	Public Archives and National Library					
128.	Public Archives	20,277				20,277
129.	National Library	6,060				6,060
130.	Total	26,337				26,337
131.	Public Frinting and Stationery	115,298	232,508			347,806
(1)	See 'Cable 5		7-17-0			241,000

⁽¹⁾ See Table 5.

Not yet reporting.
 Includes only Post Offices with revenues in excess of \$20,000 per annum, which are staffed with Civil Service personnel. In addition for Post Offices with revenues of less than \$20,000 per annum, the Post Office Department reported payment of \$4,558,181 from Postal Revenues for the third quarter of 1954.


Table 4 - Marnings of Classified and Exempt Employees (Concl'd)


Department, Branch or Service				Exempt		
		Classified	Prevailing Rate	Casual	Ships! Crews	Classified and Exempt
		₩	\$	\$	0	\$
132. 133. 134. 135.	Public Works General Services Architectural Branch Engineering Branch	90,298 678,834 207,286	320,295 4,605	29,754 301,501	115,659	90,298 1,028,883 629,051
136.	Total	976,418	324,900	331,255	115,659	1,748,232(1)
137. 138. 139.	Royal Canadian Mounted Police General Services Other	175,338 1,417,541		100,893		175,338 1,518,434
140.	Total	1,592,879		100,893		1,693,772
141.	Secretary of State	177,199				177,199
142.	Office of the Custodian	18,111				18,111
143. 144. 145. 146.	Trade and Commerce General Services Dominion Dureau of Statistics Board of Grain Commissioners Canadian Government Elevators	311,224 334,521 230,705 40,870		40,54 1 6,397		351,765 334,521 230,705 47,267
148.	Total	917,320		46,938		964,258
149. 150. 151. 152.	Transport General Services Canal Services Marine Services	147,185 258,926 308,608	116,396 50,391	53,239 20,942	9,890 267,755	147,185 438,451 647,696
153. 154. 155. 156. 157. 158.	Air Services Administration Telecommunications Meteorological Division Civil Aviation Division Air Transport Board	16,150 489,792 370,262 497,603 17,634	4,894 10,651 99,193	31,927 1,165 73,428		16,150 526,613 382,078 670,224 17,634
159. 160. 161. 162.	Board of Transport Commissioners General Services Statutory Canadian Maritime Commission	61,878 4,425 9,297				61,878 4,425 9,297
163.	Total	2,181,760	281,525	180,701	277,645	2,921,631(1)
164. 165. 166.	Veterans' Affairs General Services Treatment Services Canadian Pension Commission	683,602 1,926,139	183,197			683,602 2,109,336
168. 169. 170.	General Services Statutory Veterans' Land Act	137,504 10,833 334,322				137,504 10,833 334,322
171.	Total	3,092,400	183,197			3,275,597
172.	TOTAL (Excluding Enterprises)	35,866,683	5,257,570	2,939,514	592,651	44,656,418(1)

⁽¹⁾ See Table 5.

Table 5 - Particulars of Over-Time Payments Reported on a Departmental Basis Only and not Included in Table 4

Line	Department	Amount - Dollars				
No.	Dopas directo	Classified	Exempt	Total		
		\$	\$	\$		
9	Agriculture	6,530		6,530		
26	Citizenship and Immigration	13,885	510	14,395		
45	Finance	429		429		
69	labour		83	83		
90	National Defence	823	233,457	234,280		
107	National Revenue (Customs and Excise)	36,720		36,720		
116	Northern Affairs and National Resources	2,750	6,509	9,259		
122	Post Office	20,328		20,328		
136	Public Works	6,614	5,868	12,482		
163	Transport	4,305	27,715	32,020		
	Total	92,384	274,142	366,526		





STATISTICS CANADA LIBRARY
BIBLIOTHÉQUE STATISTIQUE CANADA
1010543690