72 004



FEDERAL GOVERNMENT EMPLOYMENT APRIL, 1958

Memorandum

Published by Authority of
The Honourable Gordon Churchill, Minister of Trade and Commerce

DOMINION BUREAU OF STATISTICS

Public Finance and Transportation Division Government Employment and Payrolls Section

8505-502-48

Price \$1.00 per year





TABLE OF CONTENTS

	Page No
INTRODUCTION	3
PART A - AGENCY AND PROPRIETARY CORPORATIONS AND OTHER QUASI- INDEPENDENT GOVERNMENT BODIES:	
Table 1 - Agency and Proprietary Corporations and Other Quasi- Independent Government Bodies	3
PART B - DEPARTMENTAL ERANCHES, SERVICES AND CORPORATIONS:	
Table 2 - Summary of Departmental Branches, Services and Corporations	3
Table 3 - Departmental Branches, Services and Corporations - Classified by Function - Persons Employed at End of Month	6
Table 4 - Departmental Branches, Services and Corporations - Classified by Function - Regular Earnings Paid During Month (Excluding Overtime)	8
Table 5 - Departmental Branches, Services and Corporations - Administrative Classification - Persons employed at End of Month	10
Table 6 - Departmental Branches, Services and Corporations - Administrative Classification - Regular Earnings Paid During Month (Excluding Overtime)	14
Table 7 - Departmental Branches, Services and Corporations - Administrative Classification - Overtime Payments Reported	18
PART C - EXPLANATORY NOTES	19
Glossary of terms used	26



APRIL, 1958

INTRODUCTION

An explanation of how the statistics for: (1) Agency and Proprietary Corporations and Other Quasi-Independent Government Bodies, and; (2) Departmental Branches, Services and Corporations are collected and maintained, is given, together with other background detail, in Part C - Explanatory Notes commencing on page 19. Data on Agency and Proprietary Corporations and Other Quasi-Independent Government Bodies is presented in Part A Table 1. That for Departmental Branches, Services and Corporations is summarized in Part B Table 2, presented on a functional classification basis in Tables 3 and 4; and on an administrative basis in Tables 5 and 6. Overtime payments are reported in Table 7 for staffs included in Part B. The classification by function is explained in detail on pages 22 to 25. The administrative classification is based upon the departmental establishment as presented in the official Estimates of Canada, thus permitting the analyst to follow the growth and changes in employment of each department. This process, of course, must always take into consideration changes in departmental organization which occur from time to time.

PART A - AGENCY AND PROPRIETARY CORPORATIONS AND OTHER QUASI-INDEPENDENT GOVERNMENT BODIES

Table 1 summarizes the record of employment of these organizations for the months shown.

Table 1

	Number	Earnings
April, 1958	135,802	\$45,443,000
March, 1958	136,146	\$43,967,000
April, 1957	146,228*	\$44,915,000*

^{*} Revised.


PART B - DEPARTMENTAL BRANCHES, SERVICES AND CORPORATIONS

Salaried employees were fewer in number in National Defence (Army, Navy and Air) and in the Department of Transport. A seasonal increase of staff in the Experimental Farms Branch of Agriculture was the principal reason for the higher numbers of prevailing rate employees. Transport which had employed a number of casuals for brush clearing work in March released these in April thus occasioning the decline in casual staff.

Table 2. - Summary of Departmental Branches, Services and Corporations

	Salaried	Prevailing Rate	Ships' Officers and Crews	Total	Casuals and Others
	Per	sons Employed at I	End of Month		
April, 1958 March, 1958 April, 1957	152,944 153,759 148,404*	25,096 24,520 24,580*	2,384 2,274 2,435	180,424 180,553 175,419*	14,313 14,837 10,741*
	Regular Earnin	gs Paid During Mon	th (Excluding C	vertime)	٧.
April, 1958 March, 1958 April, 1957	\$47,105,216 \$47,039,672 \$42,053,659*	\$5,917,744 \$5,709,615 \$5,391,630*	\$631,281 \$597,198 \$611,045	\$53,654,241 \$53,346,485 \$48,056,334*	\$2,947,923 × \$3,084,016 \$2,069,983*
		Overtime Payments	Reported		
April, 1958 March, 1958 April, 1957	\$ 674,513 \$ 286,566 \$ 193,202	\$ 289,611 \$ 306,107 \$ 290,039	\$ 56,228 \$ 42,309 \$ 19,437	\$ 1,020,352 \$ 634,982 \$ 502,678	\$ 100,317 \$ 110,637 \$ 60,466

^{*} Revised.



Beginning with this month, employees for the following services are included. They represent a total of 80 employees earning \$16,298 for the month of April 1958:


	Department and Service	Nature of Employment Reported
1.	Finance - Administration of Various Acts: Tariff Board	casual
2.	Finance - Contingencies and Miscellaneous: Cost of Telephone Service at Ottawa for all departments	casual
3.	Fisheries - General Services: Industrial Development Service	prevailing rate, casual
4.	Governor General and Lieutenant-Governor - Office of the Secretary to the Governor General	casual
5.	Labour - General Administration: Economics and Research	casual
6.	Labour - Special Service	casual
7.	National Revenue - Customs and Excise Divisions	prevailing rate, ships' officers and crews
8.	National Revenue - Taxation Division	prevailing rate
9.	Privy Council - Special: Emergency Defence Measures	salaried
10.	Public Printing and Stationery	casua1
11.	Trade and Commerce - Exhibitions: Brussels Universal and International Exhibition 1958	salaried
12.	Trade and Commerce - Board of Grain Commissioners: Inspection and Weighing of Grain	prevailing rate, casual

Following is an outline of principal changes resulting from the Estimates for the fiscal year April 1, 1958 to March 31, 1959. Changes within a service (services as outlined for each department in Tables 5 and 6) are not detailed. The changes listed below do not represent the creation of new services.

- 1. Supervision of Race Track Betting

 was under Administration Service, Agriculture
 is now under Production Service, Agriculture
- National Gallery of Canada
 <u>was</u> under Citizenship and Immigration
 <u>is now</u> listed separately from above Department
- 3. Passport Office Administration
 was under External Affairs as a separate service
 is now combined with Departmental Administration, External Affairs
- 4. War Museum

 was under National Defence
 is now combined with National Museum of Canada, Northern Affairs and National Resources.




The Estimates for the year 1958-59 record a new service entitled "Special" in the Privy Council. This service will include:

- (1) Royal Commission on Energy Policies
- (2) Royal Commission on Price Spreads in Food Products
- (3) Emergency Defence Measures

COMPARABILITY BETWEEN NUMBERS AND EARNINGS

The user of these statistics is advised to avoid making direct comparisons between the numbers of persons reported and the earnings reported, the reason for this being that numbers relate to the last day of the month wherever possible and otherwise to the final pay period of the month. Since in certain categories, especially casual employment, a very considerable fluctuation in numbers employed may occur during any month, it may be seen that a comparison between the earnings of all persons employed during the month and the numbers on strength at the end of the month would in many cases not be valid.



April, 1958

TABLE 3. Departmental Branches, Services and Corporations — Classified by Function


Persons Employed at End of Month

Function	Salaried	Prevailing Rate	Ships' Officers and Crews	Total	Casuals and Others
	No.	No.	No.	No.	No.
DEFENCE SERVICES	34,814	14,975	555	50,344	5,971
VETERANS' PENSIONS AND OTHER BENEFITS	11,844	1,663		13,507	
GENERAL GOVERNMENT:					
Executive and Administrative	26 575	3,059	6	29,640	495
Legislative	26,575	3,037		615	423
Research, Planning and Statistics	1,584	-	-	1,584	41
Total general government	28,774	3,059	6	31,839	536
PROTECTION OF PERSONS AND PROPERTY:					
Law Enforcement	1552/			155	
Corrections	1,919			1,919	2
Police Protection	6,976	-		6,976	_
Other	932	-	-	932	-
Total protection of persons and property	9,982			9,982	2
TRANSPORTATION AND COMMUNICATIONS:					
Airways	2,631	308		2,939	597
Highways, Roads and Bridges	194	48		242	67
Railways	153			153	ede
Telephone, Telegraph and Wireless	1,914	17	-2/	1,931	115
Waterways	3,168	645	1,4773/	5,290	1,197
Other	466		-	466	-
Total transportation and communications	8,526	1,018	1,477	11,021	1,976
HEALTH:					
General	344	4	-	348	-
Public Health	653	41	12	706	4
Medical, Dental and Allied Services	44	7		51	1
Hospital Care	977	665	**	1,642	226
Total health	2,018	717	12	2,747	231
SOCIAL WELFARE:					
Aid to Aged Persons	18			18	
Family Allowances	834		_	834	-
Labour	368			368	4
National Employment Services	7,321	3		7,324	2,459
Other Social Welfare	687	-		687	-
Total social welfare	9,228	3		9,231	2,463

^{1/} Excludes the Governor General and 10 Lieutenant - Governors.

2/ Excludes Judges. The Estimates for the fiscal year 1958-59 list 332 such positions.

^{3/} Excludes a total of 542 persons who were employed for varying periods during April to December, 1957.



April 1958


TABLE 3. Departmental Branches, Services and Corporations - Classified by Function

Persons Employed at End of Month - Concl'd.

Function	Salaried	Prevailing Rate	Ships' Clficers and Crews	Total	Casuals and Others
	No.	No.	No.	No.	No.
RECREATIONAL AND CULTURAL SERVICES:					
Archives, Art Galleries, Museums and Libraries	248	5		253	24
Parks, Beaches and other Recreational Areas	475	1,649	_	2,124	865
Other	691		_	691	34
Other				0.060	000
Total recreational and cultural services	1,414	1,654	-	3,068	923
EDUCATION:					
Indian and Eskimo Schools and Schools in N.W.T	1,292			1,292	145
Universities, Colleges and Other Schools	9	-		9	
				. 201	215
Total education	1,301	vie vie		1,301	145
NATURAL RESOURCES AND PRIMARY INDUSTRIES:	ens ki			451	
Fish and Game	1,579	55	334	1,963	92
Forests	737	113		850	19
Lands: Settlement and Agriculture	6,756	1,447	-	8,203	349
Minerals and Mines	970	65	***	1,035	$\frac{1}{2}$
Water Resources	192	. 10	_	202	2
Other	1,176	104	-	1,280	293
Total natural resources and primary industries	11,410	1,794	334	13,538	755
TRADE AND INDUSTRIAL DEVELOPMENT	958		-	958	46
PUBLIC SERVICE AND TRADING ENTERPRISES	164			164	39
OTHER:					
Civil Defence	133	33	40.	166	-
Other:					
International Cooperation and Assistance	125	-	_	125	38 38
Immigration and Citizenship	2,702	112		2,814	38
External Affairs	1,748	-	-	1,749	122
Bullion and Coinage	1914/	-	-	191	-
Post Office	23,5844/	25	-	23,609	556
Other	4,028	43	-	4,071	510
Total other	32,511	213		32,724	1,226
GRAND TOTAL	152,944	25,096	2,384	180,424	14,313

^{1/} Excludes a total of 153 persons who were employed for varying periods during April to December, 1957.
2/ Excludes a total of 540 persons who were employed for varying periods during April to December, 1957.

^{3/} Excludes a total of 20 persons who were employed for varying periods during April to December, 1957.
4/ In addition, Post Office employees paid from Postal Revenues during April, 1958, numbered: 11,333
Postmasters, 1,492 Full-time Assistants and 1,567 Part-time Assistants of Semi-staff Post Offices, Revenue Post Offices and Sub-Post Offices.




April, 1958

TABLE 4. Departmental Branches, Services and Corporations - Classified by Function Regular Earnings Paid During Month (Excluding Overtime)

Function	Salaried	Prevailing Rate	Ships' Officers and Crews	Total	Casuals and Others
	\$	\$	\$	S	\$
DEFENCE SERVICES	9,675,590	3,889,048	149,690	13,714,328	1.480,523
VETERANS' PENSIONS AND OTHER BENEFITS	3,469,748	233,803		3,703,551	-
GENERAL GOVERNMENT:		Lette M			
Executive and Administrative	8,340,927	626,704	1,652	8,969,283	93,383
Legislative	194,9371/		_	194,937	
Research, Planning and Statistics	483,071		-	483,071	3,994
Total general government	9.018,935	626,704	1,652	9,647,291	97,377
PROTECTION OF PERSONS AND PROPERTY:					
	60, 1832/			60,183	
Law Enforcement	650,001			650,001	370
Police Protection	2,247,717	-		2,247,717	
Other	351,938			351,938	-
Total protection of persons and property	3,309,839	-	-	3,309,839	370
TRANSPORTATION AND COMMUNICATIONS:					
	927,989	78,559		1,006,548	117,579
Airways	92,032	9,901		101,933	16,371
Highways, Roads and Bridges	77,231	-,,,,,,,,,,,,,,,,,,,,,,,,,,,,,,,,,,,,,,		77,231	10,371
Telephone, Telegraph and Wireless	658, 216	5,251		663,467	21,841
Waterways	915,334	182,197	389,2483/	1,486,779	219,606
Other	156,548			156,548	
Total transportation and communications	2,827,350	275,908	389,248	3,492,506	375,397
HEALTH:	107,897	794		108,691	95
General	258,553	8,428	3,400	270,381	494
Public Health	11,523	760	3,400	12,283	96
Medical, Dental and Allied Services	21/ 217	121,978		436,295	38,501
nospital Care	31,32	2-1,770		430,233	30,301
Total health	692,290	131,960	3,400	827,650	39, 186
SOCIAL WELFARE:					
Aid to Aged Persons	6,713	-		6,713	-
Family Allowances	213,965		-	213,965	-
Labour	133,671	-		133,671	268
National Employment Services	2,063,763	857	-	2,064,620	379,363
Other Social Welfare	240,879		-	240,879	
Total social welfare	2,658,991	857		2,659,848	379,631

 $[\]frac{1}{2}$ / Excludes salaries of the Governor General and 10 Lieutenant-Governors amounting to \$139,667 annually Excludes salaries of Judges.

Excludes \$527,881 earned by field parties during April to December, 1957.



April, 1958

TABLE 4. Departmental Branches, Services and Corporations - Classified by Function Regular Earnings Paid During Month (Excluding Overtime) - Concl'd.

Function	Salaried	Prevailing Rate	Ships' Officers and Crews	Total	Casuals and Others
	\$	\$	S	\$	\$
RECREATIONAL AND CULTURAL SERVICES:					
Archives, Art Galleries, Museums and Libraries	86,698.	1,095		87,793	4,106
Parks, Beaches and other Recreational Areas	137,106	362,041		499,147	149,495
	281,610	302,041	-	281,610	
Other	201,010		-	201,010	10,875
Total recreational and cultural services	505,414	363,136	-	868,550	164,476
EDUCATION:					
Indian and Eskimo Schools and Schools in N.W.T	450,294	-	-	450, 294	24,555
Universities, Colleges and Other Schools	3,767		-	3,767	
Total education	454,061			454,061	24,555
tordi educarian	737,002			434,001	24,333
NATURAL RESOURCES AND PRIMARY INDUSTRIES:					
	555,155	9,389	87,291	651,835	13,866
Fish and Game	281,224	22,854	07,291		
Forests	2,486,193		•	304,078	2,062
Lands: Settlement and Agriculture		273,464		2,759,657	68,529
Minerals and Mines	415,576	17,930	-	433,506	120
Water Resources	79,878	1,964	-	81,842	
Other	428,263	23,527	-	451,790	40,680
Total natural resources and primary industries	4,246,289	349,128	87,291	4,682,708	125,257
TRADE AND INDUSTRIAL DEVELOPMENT	312,820			312,820	14,208
PUBLIC SERVICE AND TRADING ENTERPRISES	49,849			49,849	9,965
OTHER:					
Civil Defence	48,458	6,085		54,543	102
Other:					
International Cooperation and Assistance	56,657			56,657	3
Immigration and Citizenship	836,113	18,192		854,305	5,077
External Affairs	535,940	10,174		535,940	6,375
Bullion and Coinage	66,826				0,3/3
Post Office	6,819,4694	10,703	-	66,826	51 767
Other	1,520,577	12,220		6,830,172 1,532,797	51,767 173,657
Total other	9,884,040	47,200		9,931,240	236,978
GRAND TOTAL	47,105,216	5,917,7445/		53,654,241	2,947,923

^{1/} Excludes \$108,500 earned by field parties during April to December, 1957.

In addition, retroactive payments reported amounted to \$98,727 for Prevailing Rate and \$14,714 for Casuals and Others.



^{2/} Excludes \$295,623 earned by field parties during April to December, 1957.

^{3/} Excludes \$21,225 earned by field parties during April to December, 1957.
4/ In addition, Post Offices paid employees \$5,288,767 from Postal Revenues for the second quarter of 1958.
5/ In addition, retroactive payments reported amounted to \$98,727 for Prevailing Rate and \$14,714 for





TABLE 5. Departmental Branches, Services and Corporations — Administrative Classification

Persons Employed at End of Month

Department, Branch or Service	Salaried	Prevailing Rate	Ships' Officers and Crews	Total	Casuals and Others
AGRICULTURE:	No.	No.	No.	No.	No.
	211	,		200	
Administration Service	211	4	-	215	-
Science Service	1,399	54	-	1,453	32
Experimental Farms Service	1,218	1,133	-	2,351	101
Production Service	9961	2	-	1,957	121
Special	602	156	-	758	153
Total	6,285	1,447		7,732	309
ATOMIC ENERGY - Atomic Energy Control Board	6	-	-	6	
AUDITOR GENERAL'S OFFICE	133		_	133	
CHIEF ELECTORAL OFFICER, OFFICE OF THE	67	-		67	
CITIZENSHIP AND IMMIGRATION:		12.64			
Departmental Administration	124	1		125	
Citizenship	155		_	155	
Immigration Branch	2,103	70	-	2,173	24
Indian Affairs Branch	1,824	40	60	1,824	145
Total	4,206	71	-	4,277	169
CIVIL SERVICE COMMISSION	639	-		639	4
DEFENCE PRODUCTION	1,415	_	_	1,415	
EXTERNAL AFFAIRS:					
Departmental Administration	864			864	
Representation Abroad1/	912	The state of		912	122
International Joint Commission	16	100 g III -	-	16	66
Total	1,792		-	1,792	122
FINANCE:					
General Administration	4,548			4,548	275
Administration of Various Acts	416			416	
Contingencies and Miscellaneous	18	_		18	2
Special	6	-	-	6	
Total	4,988	- 4 5 -		4,988	277
FISHERIES:					
General Services	155	3		158	11
Field Services	832	50	279	1,161	55
Special	30	-	13	43	-
Fisheries Research Board of Canada	487	2	42	531	16
Total	1,504	55	334	1,893	82

^{1/} Includes "North Atlantic Treaty Organization" and "Terminable Services".



April, 1958 TABLE 5. Departmental Branches, Services and Corporations - Administrative Classification Persons Employed at End of Month - Cont'd.

Department, Branch or Service	Salaried	Prevailing Rate	Ships' Officers and Crews	Total	Casuals and Others
	No.	No.	No.	No.	No.
GOVERNOR GENERAL AND LIEUTENANT- GOVERNORS: 1/					
Office of the Secretary to the Governor General	12	-	-	12	
INSURANCE	87	-	de	87	
JUSTICE:					
Department	2712/	-	-	271	
Office of the Commissioner of Penitentiaries	1,919	~	-	1,919	
Total	2,190	-		2,190	
ABOUR:					
General Administration	538	-	100	538	1
Special Services	22	7	-	29	
Vocational Training Co-ordination	9	-	-	9	
Government Employees Compensation	21	-	-	21	
Unemployment Insurance Commission	7,321	3	-	7,324	2,45
Total	7,911	10		7,921	2,47
LEGISLATION:					
The Senate	94	-	-	94	
House of Commons	377	-		377	
Library of Parliament	65	-	-	65	
Total	536	-	ton	536	
MINES AND TECHNICAL SURVEYS:					
Administration Services	182	2	- 2	184	
Surveys and Mapping Branch	865	1	503/	916	
Geological Survey of Canada	314	2	-	316	
Mines Branch	476	61	_	537	
Geographical Branch	42	-	to to	42	
Dominion Observatories	98	3	-	101	
General		-	-	-	
Dominion Coal Board	17			17	
Total	1,994	69	503/	2,113	
NATIONAL DEFENCE:			THEY WA		
Defence Services:					
Departmental Administration	626	15	-	641	
Inspection Services	1,406	58	-	1,464	
Navy	6,774	4,072	555	11,401	1.23
Army	12,799	5,557	***	13.356	2,39
Air ,	9,363	4,984	-	14,347	2,16
Defence Research and Development	2,429	289		2,713	17
Total	33,397	14,975	555	48,927	5,97
NATIONAL FILM BOARD	691			691	3

Excludes field parties - a total of 5 persons were employed for varying period during

 $[\]frac{1}{2}$ / Excludes the Governor General and 10 Lieutenant Governors. $\frac{1}{2}$ / Excludes Judges. The Estimates for the fiscal year 1953-59 list 332 such positions. $\frac{1}{2}$ / Excludes field parties - a total of 542 persons were employed for varying periods during April to December, 1957.

^{4/} Excludes field parties - a total of 555 persons were employed for varying periods during April to December, 1957.

^{5/} Excludes field parties - a total of 153 persons were employed for varying periods during April to December, 1957.




TABLE 5. Departmental Branches, Services and Corporations - Administrative Classification

Persons Employed at End of Month - Cont'd.

Department, Branch or Service	Salaried	Prevailing Rate	Ships' Officers and Crews	Total	Casuals and Others
	No.	No.	No.	No.	No.
NATIONAL GALLERY OF CANADA	58		-	58	20
NATIONAL HEALTH AND WELFARE:				-0.17	
Departmental Administration	301	4	-	305	
National Health Branch	2,094	747	12	2,353	245
Welfare Branch	857	-	-	857	
Civil Defence	133	33	-	166	-
Total	3,385	794	12	4,181	245
NATIONAL RESEARCH COUNCIL	2,314	-	-	2.314	493
NATIONAL REVENUE:	- 15				
Customs and Excise Divisions	7,717	7	6	7,730	-
Taxation Division	7,500	1	-	7,501	-
Income Tax Appeal Board	13	-	-	13	40
Total	15,230	3	ő	15,244	-
NORTHERN AFFAIRS AND NATIONAL RESOURCES:					
Departmental Administration	146	-	-	145	-
Northern Research Co-ordination Centre	7	-	-	7	-
National Parks Branch	539	1,649	-	2,138	875
Water Resources Branch	173	10	-	183	2
Northern Administration and Lands Branch	449	103		551	293
Forestry Branch	334	113	-	64	2
National Museum of Canada	63	-	-	90	-
Total	1,300	1,376	-	3,676	1,137
POST OFFICE:					
Departmental Administration	289		_	289	-
Operations	22,8031/	25	-	22,328	5 5 6
Transportation	98	-	•	98	-
Financial Services	394	-	-	394	-
Total	23,584	25	-	23,609	556
PRIVY COUNCIL:					
Privy Council Office	82	-	-	82	•
Prime Minister's Residence	1	-	-	1	-
Special	25	11.417	-	25	-
Total	108		-	108	
PUBLIC ARCHIVES AND NATIONAL LIBRARY:					
Public Archives National Library	94 33	4	_	98	2
Total	127	4		131	2
PUBLIC PRINTING AND STATIONERY	571	1,114	-	1,685	

^{1/} In addition, Post Office employees paid from Postal Revenues during April, 1958, numbered: 11,333
Postmasters, 1,492 Full-time Assistants and 1,567 Part-time Assistants of Semi-staff Post Offices,
Revenue Post Offices and Sub-Post Offices.





TABLE 5. Departmental Branches, Services and Corporations — Administrative Classification

Persons Employed at End of Month — Concl'd.

Department, Branch or Service	Salaried	Prevailing Rate	Ships' Officers and Crews	Total	Casuals and Others
	No.	No.	No.	No.	No.
PUBLIC WORKS:		- A D - 1			
General Administration	1,258	-	-	1,258	1
Public Buildings Construction and Services	3,877	1,937	-	5,814	213
Harbours and Rivers Engineering Services	31	12	191	284	577
Development Engineering Services	108	48	-	156	67
Total	5,324	1,997	191	7,512	858
ROYAL CANADIAN MOUNTED POLICE	6,976	_		6,976	
SECRETARY OF STATE:	4,71,71				
General Services	409			409	
Patent and Copyright Office	267	-	-	267	-
Total	676	-	-	676	
TRADE AND COMMERCE:					
General Administration	850			850	
Exhibitions	46			46	46
Standards Branch	374			374	_
Dominion Bureau of Statistics	1,558	_	-	1,558	41
Board of Grain Commissioners	1,034			1,034	83
Special	38		-	38	-
Total	3,900			3,900	170
TRANSPORT:					
Departmental Administration	466			466	
The St.Lawrence River Joint Board of Engineers -					
Canadian Section	11	_	-	11	
Canal Services	1,064	419	41	1,524	408
Marine Services	1,481	214	1,195	2,890	212
Railway and Steamship Services	6	-	-	6	
Air Services	5,936	365		6,301	717
Air Transport Board	54		-	54	-
Board of Transport Commissioners for Canada	153	-	-	153	
Canadian Maritime Commission	23	-	-	23	
Total	9,194	998	1,236	11,428	1,337
VETERANS AFFAIRS:				Was I	
Departmental Administration	596	2	_	598	
District Services	637	124		761	
Veterans' Welfare Services	730			730	
Treatment Services	8,177	1,537	- 1	9.714	40
Prosthetic Services	211			211	
Veterans' Bureau	130			130	
War Veterans' Allowance Board	25	-		25	
Veterans' Insurance	18	_	-	18	
Canadian Pension Commission	405			405	
Soldier Settlement and Veterans' Land Act	915	-	-	915	
Total	11,844	1,663		13,507	
GRAND TOTAL	152,944	25,096	2,384	180,424	14,313



April. 1958

TABLE 6. Departmental Branches, Services and Corporations — Administrative Classification

Regular Earnings Paid During Month (Excluding Overtime)

Department, Branch or Service	Salaried	Prevailing Rate	Ships' Officers and Crews	Total	Casuals and Others
	\$	3	\$	3	\$
AGRICULTURE:					
Administration Service	70,517	1,214		71,731	
Science Service	550, 179	10,421		560,600	3,295
Experimental Farms Service	451,688	204,378		656,566	
Production Service	687,896	20,540		708,436	37,509
Marketing Service	356,150	280		356,430	230
Special	229,953	36,131	-	266,084	18,710
Total	2,346,383	273,464	440	2,619,847	59,744
ATOMIC ENERGY - Atomic Energy Control Board	Y 2,533			2,533	
AUDITOR GENERAL'S OFFICE	62,728			62,728	
CHIEF ELECTORAL OFFICER, OFFICE OF THE	19,000		_	19,000	
CITIZENSHIP AND IMMIGRATION:					
Departmental Administration	41,081	250		41,331	
Citizenship	49,868			49,868	311
Immigration Branch	636,371	12,560		648,931	1,464
Indian Affairs Branch	636,130	-		636,130	24,555
Total	1,363,450	12,810	-	1,376,260	26,019
CIVIL SERVICE COMMISSION	228,238	-	BE HER	228,238	571
DEFENCE PRODUCTION	500,279			500,279	
EXTERNAL AFFAIRS:					
Departmental Administration	308,815			308,815	
Representation Abroad 1/	240,019		-	240,019	6,375
International Joint Commission	8,003			8,003	
Total	556,837	-	-	556,837	6,375
FINANCE:					
General Administration	1,287,270	_		1,287,270	42,207
Administration of Various Acts	135,218			135,218	, , , , ,
Contingencies and Miscellaneous	4,127	-		4,127	130
Special	2,324		~	2,324	
Total	1,428,939	-		1,428,939	42,337
FISHERIES:					
General Services	57,026	447		57,473	1,810
Field Services	273,697	8,500	72,654	354,851	8,70
Special	9,691	_	3,438	13,129	458
Fisheries Research Board of Canada	184,674	442	11,199	196,315	2,126
Total	525,088	9,389	87,291	621,768	13,099

^{1/} Includes "North Atlantic Treaty Organization" and "Terminable Services".




TABLE 6. Departmental Branches, Services and Corporations - Administrative Classification Regular Earnings Paid During Month (Excluding Overtime) - Cont'd.

Department, Branch or Service	Salaried	Prevailing Rate	Ships' Officers and Crews	Total	Casuals and Others
	\$	\$	\$	\$	\$
GOVERNOR GENERAL AND LIEUTENANT- GOVERNORS: 1/					
Office of the Secretary to the Governor General	4,075	_	_	4,075	- 10 -t
NSURANCE	37,852		~	37,852	
USTICE:					
Department	106,8402/	-	-	106,840	
Office of the Commissioner of Penitentiaries	650,001	-	-	650,001	370
Total	756,841	-	_	756,841	370
ABOUR:					
General Administration	179,566	_		179,566	935
Special Services	6,366	1,250	_	7,616	-
Vocational Training Co-ordination	3,767		-	3,767	-
Government Employees Compensation	6,782	-	-	6,782	
Unemployment Insurance Commission	2,063,763	857	400	2,064,620	379,363
Total	2,260,244	2,107	_	2,262,351	380,298
EGISLATION:					
The Senate	30,487		-	30,487	ALL THE
House of Commons	119,430	for	-	119,430	-
Library of Parliament	21,945	-	040	21,945	me
Total	171,862	-	-	171,862	-1-1
MINES AND TECHNICAL SURVEYS:					
Administration Services	67,016	502	_	67,518	_
Surveys and Mapping Branch	324,289	195	16,9693/	341,453	4/
Geological Survey of Canada	135,653	528	_	136,181	5/
Mines Branch	213,513	16,900	-	230,413	
Geographical Branch	15,040	-	-	15,040	6/
Dominion Observatories	43,353	735	-	44,088	_
General		_		_	50.00
Dominion Coal Board	6,957	-	-	6,957 V	-
Total	805,821	18,860	16,969	841,650	-
RATIONAL DEFENCE:					
Defence Services:					
Departmental Administration	206,285	3,646	-	209,931	
Inspection Services	457,698	12,958	-	470,656	
Navy	1,882,451	1,114,788	149,690	3,146,929	352,568
Army	3,305,668	1,504,058	-	4,809,726	506,846
Air	2,407,479	1,165,360	-	3,572,839	583,346
Defence Research and Development	915,132	88,238	-	1,003,370	37,763
Total	9,174,713	3,889,048	149,690	13,213,451	1,480,523
ATTIONAL FILM BOARD	281,610	100		281,610	10,875

^{1/} Excludes salaries of the Governor General and 10 Lieutenant-Governors amounting to \$139,667 annually.

^{2/} Excludes salaries of Judges.

Excludes field parties earning \$527,881 during April to December, 1957.

4/ Excludes field parties earning \$315,072 during April to December, 1957.

5/ Excludes field parties earning \$108,500 during April to December, 1957.

6/ Excludes field parties earning \$1,776 during April to December. 1957.




TABLE 6. Departmental Branches, Services and Corporations -- Administrative Classification
Regular Earnings Paid During Month (Excluding Overtime) -- Cont'd.

Department, Branch or Service	Salaried	Prevailing Rate	Ships' Officers and Crews	Total	Casuals and Others
	\$	\$	\$	\$	\$
NATIONAL GALLERY OF CANADA	20,240	F. F. F. J	-	20,240	3,502
NATIONAL HEALTH AND WELFARE:					
Departmental Administration	87,562	794		88,356	95
National Health Branch	733,686	135,298	3,400	872,384	42,704
Welfare Branch	223,552		mps	223,552	-
Civil Defence	48,458	6,085		54,543	102
Tatal	1,093,258	142,177	3,400	1,238,835	42,901
NATIONAL RESEARCH COUNCIL	933,498	-		933,498 /	171,903
NATIONAL REVENUE:					
Customs and Excise Divisions	2,665,796	1,793	1,652	2,669,241	-
Taxation Division	2,465,380	269	-	2,465,649	-
Income Tax Appeal Board	6,232	-	-	6,232	-
Total	5,137,408	2,062	1,652	5,141,122	
NORTHERN AFFAIRS AND NATIONAL RESOURCES:					
Departmental Administration	49,792	-	_	49,792	-
Northern Research Co-ordination Centre	3,044		-	3,044	_
National Parks Branch	162,588	362,041		524,629	150,262
Water Resources Branch	72,316	1,964	- 1	74,280	120
Northern Administration and Lands Branch	159,300	23,332		182,641	40,680
Forestry Branch	132,041	22,854	***	154,895	1,928
National Museum of Canada	25,266	180	-	25,446	198
Canadian Government Travel Bureau	24,593		-	24,593	
Total	628,949	410,371	_	1,039,320	193,188
POST OFFICE:					
Departmental Administration	99,054	-	-	99,054	-
Operations	6,567,4071/	10,703		6,578,110	51,767
Transportation	37,224	-		37,224	
Financial Services	115,783	-		115,783	***
Total	6,819,468	10,703		6,830,171	51,767
PRIVY COUNCIL:			100-31		
Privy Council Office	31,493	-	-	31,493	
Prime Minister's Residence	405	- 1 - 1 - 1 -		405	
Special	6,920		-	6,920.	
Total	38,818	-		38,818	
PUBLIC ARCHIVES AND NATIONAL LIBRARY:			4		
Public Archives	31,420	915		32,335	406
National Library	9,773		-	9,773	
Total	41,193	915	-	42,108	406
PUBLIC PRINTING AND STATIONERY	166,765	351,807	_	518,572	

^{1/} In addition, Post Offices paid employees \$5,288,767 from Postal Revenues for the second quarter of 1958.




TABLE 6. Departmental Branches, Services and Corporations - Administrative Classification
Regular Earnings Paid During Month (Excluding Overtime) - Conclid.

Department, Branch or Service	Salaried	Prevailing Rate	Ships' Officers and Crews	Total	Casuals and Others
PUBLIC WORKS:	\$	\$	\$	\$	\$
	100 201			/00 201	70
General Administration	498,391	272 925	-	498,391	78
Public Buildings Construction and Services	915,220	272,835	26 702	1,188,055	50,397
Harbours and Rivers Engineering Services	25,012	2,805	36,797	64,614	70,399
Development Engineering Services	36,743	9,901	~	46,644	16,371
Totel	1,475,366	285,541	36,797	1,797,704	137,245
ROYAL CANADIAN MOUNTED POLICE	2,247,717	7	-	2,247,717	142
SECRETARY OF STATE:					
General Services	156,153	-	_	156,153	
Patent and Copyright Office	92,402	-		92,402	-
Total	248,555			248,555	
TRADE AND COMMERCE:					
General Administration	285,637			285,637	
Exhibitions	15,443			15,443	14,208
Standards Branch	139,947		-	139,947	
Dominion Bureau of Statistics	475,282		_	475,282	3,994
Board of Grain Commissioners	336,378		_	336,378	18,884
Special	13,743	-	ma	13,743	-
Total	1,266,430	-		1,266,430	37,086
TRANSPORT:					
Departmental Administration	156,548	_		156,548	_
The St. Lawrence River Joint Board of Engineers -					
Canadian Section	7,321	-	-	7,321	_
Canal Services	314,952	128,196	11,156	454,304	120,991
Marine Services	339,305	51,196	324,326	714,827	28,216
Railway and Steamship Services	1,980	-	_	1,980	-
Air Services	2,063,161	95,295	-	2,158,456	140,507
Air Transport Board	20,939	64	-	20,939	-
Board of Transport Commissioners for Canada	77,231	-	-	77,231	-
Canadian Maritime Commission	9,873		-	9,873	-
Total	2,991,310	274,687	335,482	3,601,479	289,714
VETERANS AFFAIRS:					
Departmental Administration	168,308	458	-	168,766	
District Services	188,248	32,165		220,413	-
Veterans' Welfare Services	253,668		-	253,668	-
Treatment Services	2,248,464	201,180	ma	2,449,644	
Prosthetic Services	67,990		_	67,990	-
Veterans' Bureau	45,753	-		45,753	_
War Veterans' Allowance Board	10,607			10,607	-
Veterans' Insurance	5,632		-	5,632	
Canadian Pension Commission	156,836	-		156,836	
Soldier Settlement and Veterans' Land Act	324,242			324,242 1	-
Total	3,469,748	233,803	-	3,703,551	-
GRAND TOTAL	47,105,216	5,917,7441/	631,281	53,654,241	2,947,9231

^{1/} In addition, retroactive payments reported amounted to \$98,727 for Prevailing Rate and \$14,714 for Casuals and Others.





TABLE 7. Departmental Branches, Services and Corporations — Administrative Classification
Overtime Payments Reported

Department	Salaried	Prevailing Rate	Ships' Officers and Crews	Total	Casuals and Others
	S	\$	\$	S	\$
Agriculture	-	2,731	-	2,731	1,615
Citizenship and Immigration	4,765	1,755		έ,520	
Civil Service Commission	365	-		365	-
Finance	5,791	-	-	5,791	40
Fisheries	-	4,330	1,890	6,270	~
Labour	246,828	77	-	246,903	9,211
Mines and Technical Surveys	253	902	1/	1,158	
National Defence	110,316	231,975	14,143	356,434	52,055
National Health and Welfare	558	1,783	dess	2,341	153
National Revenue	34,130	273	47	34,450	-
Northern Affairs and National Resources	-	4,481	_	4,481	1,063
Post Office	96,018	-	_	96,018	
Public Printing and Stationery	551	13,754	-	14,305	
Public Works	3,897	1,996	344	6,237	3,330
Royal Canadian Mounted Police	781	-	-	781	-
Trade and Commerce	169	-1	-	169	1,197
Transport	165,118	25,494	39,814	230,426	31,693
Veterans Affairs	4,970	_	_	4,970	00
Total	674,513	289,611	56,228	1,020,352	100,317

^{1/} Excludes overtime payments of \$58,931 paid to field parties during April to December, 1957.



PART C

EXPLANATORY NOTES

The present statistics are the result of a monthly survey of Government of Canada employment published since April, 1952. During its period of publication this monthly report has had three different titles. In the period April, 1952 to August, 1953 it was known as "Government of Canada Employment and Payrolls". In the period September, 1953 to March, 1954 the report was known as "Federal Government Employment and Payrolls" and since April, 1954 the name of the publication has been "Federal Government Employment". The monthly statistical series replaces one formerly issued annually under several different titles the first of which was "Statistics of the Civil Service of Canada". This report was issued annually for the fiscal years ended March 31, 1925 to 1931. Combined reports with the above title were issued for the fiscal years ended 1932 to 1934; 1935 and 1936; and 1937 to 1939. The title of the report was changed to "Summary Statistics of the Civil Service of Canada". Reports under this title were issued in a combined form for the fiscal years ended 1940 to 1942 and for each of the fiscal years ended 1943 to 1948. The title was again changed to "Summary Statistics, Federal Civil Service Employment and Payrolls" for the year ended March 31, 1949. For the years ended March 31, 1950, 1951 and 1952 three reports were issued entitled "Federal Civil Service Employment and Payrolls".

These statistics are presented in a form which is intended to facilitate, among other uses, direct comparisons between (a) numbers employed as presented in this publication and (b) the number of positions established for each administrative branch of government.

The report is split into two main portions. Part A is composed of one table which presents the statistics of agency and proprietary corporations, and those of other quasi-independent government bodies. These bodies are listed in a later part of this text. Part B consists of tables 2 to 7 which present statistics relating to departmental branches, services and corporations as listed in Schedules A and B of the Financial Administration Act plus a few which are not listed therein. Data regarding departmental branches, services and corporations is summarized in table 2. Statistics regarding these bodies is presented on the basis of a classification by function in tables 3 and 4 and administratively in tables 5 and 6 while table 7 details overtime payments by department. In all the tables in Part B totals shown exclude "casuals and others" which are presented separately.


The statistics relate only to civilian employees and members of the Royal Canadian Mounted Police Force (which being a semi-military organization are not considered as being civilians). Members of the Armed Services are excluded. Deputy Ministers are included in the staffs of Departmental Services but Ministers of the Crown and the Solicitor-General are excluded. For Boards, Commissions and other Agencies those members or officers serving on a full-time basis, and whose salaries are fixed accordingly, are included, whereas directors or board members, who are paid on a per diem basis, or who receive a nominal honourarium for their services are excluded.

A description of the sources of data and the bases upon which the information is submitted and prepared for use in these statistics is contained in the following outline.

PART A

AGENCY AND PROPRIETARY CORPORATIONS AND OTHER QUASI-INDEPENDENT GOVERNMENT BODIES (TABLE I)

Statistics for this group are collected in two ways: (1) directly from the organizations; (2) through the Employment Section of the Dominion Bureau of Statistics. The statistics reported do not afford a presentation by class, i.e., salaried, casuals and others, etc., hence composite figures are published. In most cases, employees reported represent the staff strength during the final pay period of the month. Earnings reported include more than regular salaries and wages as some elements of overtime, bonus, etc., are present. Organizations included in Table 1 are listed by type as follows:



20 Atomic P

Agency Corporations

Atomic Energy of Canada Ltd. Canadian Arsenals Ltd. Canadian Commercial Corp. Canadian Patents and Development Ltd. Crown Assets Disposal Corp.

Defence Construction (1951) Ltd. Federal District Commission National Battlefields Commission National Harbours Board Northern Canada Power Commission

Proprietary Corporations

Canadian Broadcasting Corp.
Canadian Farm Loan Board
Canadian National Railways
Canadian National (West Indies)
Steamships Ltd.
Canadian Overseas Telecommunication Corp.
Central Mortgage and Housing Corp.

Eldorado Aviation Ltd.
Eldorado Mining and Refining Ltd.
Export Credits Insurance Corp.
Northern Transportation Company Ltd.
Polymer Corporation Ltd.
St. Lawrence Seaway Authority
Trans-Canada Air Lines

Other Quasi-Independent Government Bodies

Bank of Canada Canadian Wheat Board Hudson Bay Railway Industrial Development Bank

Northern Ontario Pipe Line Crown Corp.
Office of the Custodian
Prince Edward Island Car Ferry
and Terminals

The above agency and Proprietary Corporations are listed in the Financial Administration Act under Schedules C and D respectively. See the Glossary on page 26 for the definition of these two types of corporations. The Quasi-Independent Government Bodies though not listed and defined in the Financial Administration Act are nevertheless organizations of the Crown.

PART B

DEPARTMENTAL BRANCHES, SERVICES AND CORPORATIONS (TABLES 2 TO 7 INCL.)


Salaried Employees (Formerly Entitled "Classified Employees")

The use of the term "salaried" in the present report is intended to end confusion which has resulted from the former use of the term "classified". "Classified" is understood by many persons using these statistics to relate only to employees who are certified under the Civil Service Act, whereas the coverage as presented in this report includes many salaried employees whose positions are exempt from the Civil Service Act. "Salaried" as used in this report means all persons paid on the basis of a stated annual salary rate, with the exception of the group of government employees which are known as "ships' officers". The latter group are excluded because of their special treatment under the Financial Administration Act. Statistics on "Salaried" employees are given in Tables 2 to 6. These persons are employed in departmental branches, services and corporations which are subject to the regulation of the Treasury Board. For a complete definition see the Glossary on page 26.

The basic data is recorded in two ways: (1) by employee; (2) by group of employees.

(1) By employee:

Individual position records are maintained for the majority of salaried positions in the departmental branches, services and corporations of the Government of Canada (the remainder will be treated under "(2) by group of employees"). The position record cards contain data on the occupants of these positions. The records are amended monthly on the basis of documents received authorizing changes concerning positions and/or their occupants - thus affording a count of employees as at the last day of the month. Because of an unavoidable time lag in the routing of position and personnel changes through normal channels, it is not always possible to include all changes applicable to any month in statistics for that month. The count of employees for any given month, therefore, will not always represent the exact staff strength at the end of the month. Regular earnings being based on



annual salary rates will not necessarily equal the actual amounts paid in salaries for any given month. However, these factors are not considered to be of such significance as to seriously affect the usefulness of the statistics.

These individual records maintained for departmental branches, services and corporations include: (a) the regular governmental services and departments, and; (b) boards, commissions and agencies. The latter group covers the following:

Agricultural Prices Support Board
Air Transport Board
Board of Grain Commissioners
Board of Transport Commissioners
Canadian Government Elevators
Canadian Maritime Commission
Canadian Pension Commission
Civil Service Commission
Dominion Coal Board
Fisheries Prices Support Board

Income Tax Appeal Board
International Boundary Commission
International Joint Commission
National Gallery of Canada
Newfoundland Fish Board
Office of the Commissioner of Penitentiaries
Soldier Settlement and Veterans' Land Act
Tariff Board
Unemployment Insurance Commission
War Veterans' Allowance Board

(2) By group of employees:


Statistics pertaining to the remainder of salaried employees in departmental branches, services and corporations (for which no individual position records are maintained) are collected by means of forms or statements. The total staff strength at the end of the month is reported. Regular earnings (which excludes overtime, bonuses and other extra benefits) represents the total earned during each month by all persons employed in that month including those who are off-strength at the end of the month. The following are collected in this manner:

Atomic Energy Control Board Defence Research Board Fisheries Research Board Citizenship and Immigration: Indian Affairs Branch (Teachers only) Legislation: The Senate House of Commons Library of Parliament National Film Board National Research Council Post Office: employees paid from Postal Revenues Royal Canadian Mounted Police Royal Commission on Canada's Economic Prospects Royal Commission on Energy Policies Royal Commission on Newfoundland Royal Commission on Price Spreads in Food Products

All salaried "locally-engaged" employees in foreign countries are also reported on forms. See the Glossary on page 27 for definition.

Non-Salaried Employees (Prevailing Rates, Ships' Officers, Ships' Crews, Casuals and Others)

Individual position records, such as those maintained for the majority of "salaried" positions, are not kept for the non-salaried staff. The Dominion Bureau of Statistics obtains data on these employees by means of summary reports based on payroll and other records. Since these reports are prepared on the basis of pay period they represent the actual amounts paid out to employees during each month. The ships' officers are included in the group of non-salaried positions even though they are in fact salaried employees. This latter group has been recorded separately from the salaried employee group owing to their special treatment under the provisions of the Financial Administration Act.



CLASSIFICATION BY FUNCTION

The statistics of departmental branches, services and corporations are classified in tables 3 and 4 by function. The purpose of providing a classification by function is to supply a means of studying the operations of governments without the complication which results from differences in administrative establishment which occur from time to time in each government and between governments. This analysis is useful in three ways. First it permits a detailed study of employment by the Government of Canada according to the main purposes or functions. Since these functions are not subject to periodic changes which alter the administrative structure of the government it is possible to develop a statistical series which, with minor exceptions, is consistent over an extended period of time. Second, since differences in administrative establishment are eliminated it is possible to make meaningful comparisons between federal government expenditures on employment and similar expenditures by other levels of government. Third, an analysis of the relationship between expenditures on employment and total expenditures can be made with regard to each function. The use of percentages will facilitate comparisons especially between levels of government.

The classification by function reflects the purpose served by the expenditure, and employment statistics presented on this basis have been classified in accordance with concepts evolved by the Public Finance Section of the Dominion Bureau of Statistics for the presentation of financial statistics. The following listing shows how the administrative detail has been applied to the various functions and will serve to indicate clearly the meaning of each function.

Function

Departmental Branches, Services and Corporations

Defence Services

Defence Production Department National Defence Department Privy Council:

Emergency Defence Measures

Veterans' Pensions and Other Benefits

Veterans Affairs Department

General Government

Auditor General's Office
Civil Service Commission
Finance Department:
General Administration
Administration of Various Acts:
Superannuation and Retirement Acts-Administration
Contingencies and Miscellaneous
Special:
Expenses of the Royal Commission on Canada's Economic Prospects

Expenses of a Royal Commission on Newfoundland

Governor General and Lieutenant-Governors

Labour Department:

Government Employees Compensation

Legislation:

The Senate

House of Commons

Library of Parliament

National Health and Welfare Department:

National Health Branch:

Civil Service Health

National Revenue Department (except Income Tax Appeal Board)

Office of the Chief Electoral Officer

Privy Council (except Emergency Defence Measures)

Public Printing and Stationery Department

Public Works Department:

General Administration:


Administrative Branch

Property and Building Management Branch

Building Construction Branch

Public Buildings Construction and Services:

Maintenance and Operation of Public Buildings and Grounds



Function

Departmental Branches, Services and Corporations

General Government - (Concluded)

Development Engineering Services:
Testing Laboratories
Secretary of State Department:
Departmental Administration
Bureau for Translations
Trade and Commerce Department:
Dominion Bureau of Statistics
Transport Department:
Railway and Steamship Services

Protection of Persons and Property

Agriculture Department: Production Service: Supervision of Race Track Betting Finance Department: Administration of Various Acts: Inspector General of Banks' Office Tariff Board Insurance Department Justice Department (except Remission Service) Mines and Technical Surveys Department: Administration Services: Explosives Act National Revenue Department: Income Tax Appeal Board Public Works Department: Public Buildings Construction and Services: Fire Prevention Royal Canadian Mounted Police Secretary of State Department (except (a) Departmental Administration and (b) Bureau for Translations)

Transportation and Communications

Surveys and Mapping Branch:
Canadian Hydrographic Service
Public Works Department:
General Administration:
Harbours and Rivers Engineering Branch
Development Engineering Branch
Harbours and Rivers Engineering Services
Development Engineering Services:
Roads and Bridges

Mines and Technical Surveys Department:

Trade and Commerce Department:

Standards Branch

Transport Department (except (a) St. Lawrence River Joint Board of Engineers, (b) Railway and Steamship Services and (c) Meteorological Division)

Health


National Health and Welfare Department:
Departmental Administration
National Health Branch (except (a) Immigration Medical Services and
(b) Civil Service Health)

Social Welfare

Citizenship and Immigration Department:

Indian Affairs Branch (except (a) Welfare and Economic Development of
Indians - Fur Conservation and (b) Education)

Justice Department:
Remission Service
Labour Department:
General Administration (except Annuities Act)
Unemployment Insurance Commission
National Health and Welfare Department:
Welfare Branch



Function

Departmental Branches, Services and Corporations

Recreational and Cultural Services

National Film Board
National Gallery of Canada
Northern Affairs and National Resources Department:
National Parks Branch (except Canadian Wildlife Service)
National Museum of Canada
Public Archives and National Library

Education

Citizenship and Immigration Department:
Indian Affairs Branch:
Education - Administration, Operation and Maintenance
Labour Department:
Vocational Training Co-ordination
Northern Affairs and National Resources Department:
Northern Administration and Lands Branch:

Natural Resources and Primary Industries

Agriculture Department (Except Supervision of Race Track Betting) Citizenship and Immigration Department:

Indian Affairs Branch:

Teachers

Welfare and Economic Development of Indians - Fur Conservation Finance Department:

Administration of Various Acts:

Farm Improvement Loans Act, the Veterans' Business and Professional Loans Act, the Fisheries Improvement Loans Act, and the Prairie Grain Producers' Interim Financing Act-Administration

Fisheries Department

Mines and Technical Surveys Department:

Administration Services (except Explosives Act)

Surveys and Mapping Branch (except (a) International Boundary
Commission and (b) Canadian Hydrographic
Service)

Geological Survey of Canada

Mines Branch

Geographical Branch

General (i.e. Polar Continental Shelf Project)

Dominion Coal Board

Northern Affairs and National Resources Department:

Departmental Administration

Northern Research Co-ordination Centre

National Parks Branch:

Canadian Wildlife Service

Water Resources Branch

Northern Administration and Lands Branch (except Teachers) (1)

Forestry Branch

Trade and Commerce Department:

Board of Grain Commissioners (except Canadian Government Elevators)

Trade and Industrial Development

Northern Affairs and National Resources Department:

Canadian Government Travel Bureau

Trade and Commerce Department:


General Administration (except International Trade Relations Branch)
Exhibitions

Public Service and Trading Enterprises

Trade and Commerce Department: Canadian Government Elevators

Civil Defence

National Health and Welfare Department; Civil Defence



Function

Departmental Branches, Services and Corporations

Other

Atomic Energy Control Board
Citizenship and Immigration Department:
Departmental Administration
Citizenship
Immigration Branch
External Affairs Department
Finance Department:
Administration of Various Acts:
Royal Canadian Mint
Labour Department:
General Administration:
Annuities Act

Special Services (i.e., Special Services Branch including promotion for combatting seasonal unemployment, organization of workers for farming and related industry, movement of workers from outside Canada to work on farms and other essential fields where labor is scarce) (2)

Mines and Technical Surveys Department:
Surveys and Mapping Branch:
International Boundary Commission
Dominion Observatories
National Health and Welfare Department:
National Health Branch:
Immigration Medical Services (3)

National Research Council
Post Office Department
Trade and Commerce Department:

Trade and Commerce Department: General Administration:

International Trade Relations Branch Special (i.e. International Economic and Technical Co-operation)


Transport Department:
St. Lawrence River Joint Board of Engineers
Meteorological Division

Notes: In the three cases listed below employees perform services which apply to more than one function. Since it is not possible to make a split by activities the staff and earnings have been assigned to the function which represented the greatest portion of employment. The other functions performed are indicated below:

- (1) Northwest Territories and Other Field Services of Northern Administration and Lands Branch also applicable to function "Education".
- (2) Also applicable to function "Social Welfare".
- (3) Also applicable to function "Health".

COMPARABILITY WITH FORMER SURVEY


The statistical series produced on an annual basis for the years 1925 to 1952 was intended to include the number of permanent and temporary employees in the general administrative government services (this broadly speaking, included those coming under the Civil Service Act). In addition, the earnings of certain classes of employees referred to as "non-enumerated" classes were shown in the publication. The survey did not include a count of these "non-enumerated" classes. Since there was a distinct variation in the interpretation by departments of what constituted these groups there resulted differences between departments in the coverage of employees and earnings included in the annual series. The



monthly series which commenced in April, 1952 includes employees not formerly counted in the tabulations as well as a number of government services not previously included, and consequently the statistics should not be compared with the former annual series.

GLOSSARY OF PRINCIPAL TERMS USED

- 1. Department: Also known as departmental services, departments are the named divisions of the Government of Canada as defined in the Financial Administration Act.
- 2. Crown Corporations: A Crown Corporation is a corporation which is ultimately accountable, through a Minister, to Parliament for the conduct of its affairs, and includes the corporations named in the Financial Administration Act as departmental corporations, agency corporations and proprietary corporations.
- 3. Departmental Corporation: A Crown Corporation which is a servant or agent of Her Majesty in right of Canada and is responsible for administrative, supervisory, or regulatory services of a governmental nature.
- 4. Agency Corporation: A Crown Corporation which is an agent of Her Majesty in right of Canada and is responsible for the management of trading or service operations on a quasi-commercial basis, or for the management of procurement, construction or disposal activities on behalf of Her Majesty in right of Canada.
- 5. Proprietary Corporation: A Crown Corporation which (1) is responsible for the management of lending or financial operations, or for the management of commercial and industrial operations involving the production of or dealing in goods and the supplying of services to the public, and (2) is ordinarily required to conduct its operations without appropriations from the Federal Treasury.
- 6. Salaried employee: An employee who is paid on the basis of an annual salary rate and occupies a salaried position authorized by the Treasury Board or the Privy Council. These employees and positions may be of a continuing, term, seasonal, sessional, or part time nature. The positions are specified together with appropriate funds, in the Estimates of Canada and supplementary authorizing documents.
- 7. Prevailing rate employee: An employee employed in the Public Service of Canada whose remuneration is based on the rate of pay prevailing in the area where he is employed for the class of work he does. His rate of pay may also be on rates prevailing in any area in Canada for work comparable to that which he does. The rates may be hourly, daily, weekly or monthly. These employees are governed by the Financial Administration Act Prevailing Rate Employees General Regulations. They are occupants of positions authorized by the Treasury Board. The positions, together with appropriate funds, are listed in the Estimates of Canada and supplementary authorizing documents.
- 8. Ships' officer: A person employed in the Public Service for duty on a ship that is the property of or chartered by or on behalf of Her Majesty as a master, mate or marine engineer who is duly certified under the Canadian Shipping Act or in a position designated by the Treasury Board as that of a ship's officer. Excluded are members of the Armed Forces and the Royal Canadian Mounted Police. An annual rate of pay is determined by the Treasury Board after consultation with the Department of Labour. These employees are governed by the Financial Administration Act Ships' Officer's Regulations. They are occupants of positions established by the Treasury Board and these positions, together with appropriate funds, are listed in the Estimates of Canada.
- 9. Ships' crew employee: A person employed in the Public Service for duty on a ship that is the property of or chartered by or on behalf of Her Majesty as an unlicensed crew member. Excluded are members of the Armed Forces and the Royal Canadian Mounted Police. A monthly rate of pay is determined by the Treasury Board after consultation with the Department of Labour. These employees are governed by the Financial Administration Act Ships' Crews Regulations. They are occupants of positions established by the Treasury Board and these positions, together with appropriate funds, are listed in the Estimates of Canada.



- 10. Casual and other employee: All employees is Departments and Departmental corporations of the Government of Canada who are not defined as Salaried, Prevailing Rate, Ships' Officers or Ships' Crews employees.
- 11. Locally-Engaged employees: These are persons, usually citizens of foreign countries, employed by the Government of Canada to perform duties in their country. Their salary is stated in the currency of the country where they are employed. Salaried locally-engaged employees are those persons occupying positions: (1) in classes having the suffix U.K. i.e., Clerk 2(UK), Stenographer 1(UK), etc.; (2) as Assistants. Some locally-engaged employees are employed on a casual basis and are paid from the vote "Casuals and Others". The term "locally-engaged" excludes Canadian employees posted abroad.

DATE DUE			

STATISTICS CANADA LIBRARY BIBLIOTHEQUE STATISTIQUE CANADA 1010465694