

INDEX

| General Summary | 1-6 |
|--|-----|
| Canadian Grain in Store by Elevators | 77 |
| Canadian Grain in Store by Grades | 8 |
| Comparative Statement of Grain in Store | |
| Receipts and Shipments of Canadian Grain | 10 |
| U. S. Grain in Store, Receipts and Shipments | 11 |
| Stocks, Receipts and Shipments of the Country Elevators in the Western Division | 12 |
| Receipts, Shipments and Quantities in Store at Interior Terminal Elevators | 13 |
| Stocks, Receipts and Shipments of the Pacific Elevators and Vancouver Prices | 14 |
| Daily and Weekly Average Prices at Fort William and Port Arthur and Toronto for the week ending February 23, 1935 | 15 |

DEPARTMENT OF TRADE AND COMMERCE DOMINION BUREAU OF STATISTICS - CANADA AGRICULTURAL BRANCH

(Issued March 1, 1935)

| Dominion Statistician: | R. | H. Coats, LL.D., F.R.S.C., F.S.S. (Hon.) |
|---------------------------------------|----|--|
| Chief, Agricultural Branch: | T. | W. Grindley, Ph. D. |
| Assistant Chief, Agricultural Branch: | ₩. | Dougan. |

WHEAT STOCKS IN STORE

Canadian wheat in store for the week ending February 22, 1935 shows a decrease of 3,478,672 bushels as compared with the previous week and an increase of 10,922,546 bushels when compared with the same week in 1934. The visible supply was reported as 241,051,083 bushels as compared with a revised figure of 244,529,755 bushels for the previous week and 230,128,537 bushels for the corresponding week in 1934.

Canadian wheat in the United States amounted to 21,901,837 bushels a decrease of 1,523,031 bushels from the previous week when 23,424,868 bushels were reported. The Canadian wheat in store in the United States is located at the following ports; Buffalo 12,172,322; New York 832,047; Erie 1,998,000; Albany 4,139,000; Duluth 1,644,468; Chicago 786,000; Milwaukee (afloat) 283,000; and New Orleans 47,000 bushels. Decreases are shown in all the United States port stocks except Chicago, the largest reductions have **taken** place at Buffalo, New York and New Orleans. For the corresponding week a year ago, the wheat stocks amounted to 7,583,745 bushels, located as follows: Buffalo 3,414,137; New York 2,994,111; Boston 849,121; Philadelphia 211,000; Newport News 111,000 and Duluth 4,376 bushels.

United States wheat in Canada was shown as 1,048,912 bushels as compared with 2,248,845 bushels last year.

PRIMARY MOVEMENT

Wheat marketings in the Prairie Provinces for the week ending February 15, 1935 amounted to 2,305,774 bushels, an increase of 560,678 bushels over the previous week when 1,745,096 bushels were marketed. During the corresponding period a year ago the receipts were 2,823,624 bushels. For the twenty-nine weeks ending February 15, 1935 and February 16, 1934; 182,135,701 bushels and 176,945,178 bushels respectively were received from the farms. This is an increase of 5,190,523 bushels over the same period a year ago. By provinces the receipts for the week ending February 15, 1935 were as follows, figures within brackets being those for the week ending February 16, 1934: Manitoba 121,722 (138,110); Saskatchewan 819,922 (1,198,733); Alberta 1,364,130 (1,486,781) bushels.

Marketings of wheat in the three Prairie Provinces to February 15, 1935 as compared with the same period in 1934 were as follows, figures within brackets being those for 1934: Manitoba 27,150,336 (23,594,229); Saskatchewan 80,388,457 (87,799,136); Alberta 74,596,908 (65,551,813) bushels.


OVERSEAS EXPORT CLEARANCES

During the week ending February 22, 1935 the export clearances of wheat amounted to 2,768,741 bushels as compared with 1,207,504 bushels for the previous week, an increase of 1,561,237, and an increase of 147,868 bushels compared with the same week in 1934. It will be noted that Halifax shipped 771,876 bushels during the week ending February 22, which is the largest shipments on record in the past six years.

Clearances by ports for the weeks ending February 22, 1935 and February 23, 1934 were as follows (in bushels):

| | Week ending February 22, 1935 | Week ending February 23, 1934 |
|---|---|---|
| Mentreal West Saint John Halifax United States Ports Vancouver - New Westminster Prince Rupert | (x) 40 207,877 771,876 408,000 981,471 399,477 | 263,944 33,075 515,000 1,808,854 |
| TOTAL | 2,768,741 | 2,620,873 |

(x) Shipped by rail to Maritime ports for export overseas.



The following table shows the export clearances of Canadian wheat by ports, since the commencement of the present crop year, along with comparative figures for the same period in 1933-34 (in bushels):


| | 1934-35 | 1933-34 | |
|---|--|---|--|
| Montreal Quebec Sorel Halifax West Saint John United States Ports Churchill Vancouver-New Westminster Prince Rupert | 18,694,951 1,762,051 2,806,891 1,630,463 2,622,910 14,062,000 4,049,877 26,836,801 1,316,369 | 31,927,674 8,491,665 5,287,684 1,035,124 3,268,740 15,480,000 2,707,891 29,778,299 | |
| TOTAL | 73,782,313 | 97,977,077 | |

- 14 -

.

6

.- 1



International Trade

| Week | | North | | | | | |
|-------------|---------|---------|-----------|--------------|--------|---------|----------|
| Ending | | America | Argentina | Australia | Russia | Other | Total |
| | | | | and Bushels) | | | |
| August | 6 | 4,168 | 3,760 | 2,024 | - | 488 | 10,440 |
| | 13 | 3,960 | 6,144 | 816 | - | 800 | 11,720 |
| | 20 | 4,488 | 3,496 | 2,192 | - | 488 | 10,664 |
| | 27 | 4,864 | 3,432 | 3,112 | 192 | 656 | 12,256 |
| September | 4 | 3,664 | 2,880 | 1,144 | 256 | 520 | 8,464 |
| | 10 | 3,056 | 4,552 | 1,336 | 448 | 816 | 10,208 |
| | 17 | 4,672 | 4,224 | 1,192 | - | 944 | 11,032 |
| | 24 | 3,936 | 3,216 | 1,472 | 168 | 648 | 9,440 |
| October | 1 | 3,256 | 3,768 | 2,872 | - | 968 | 10,864 |
| | 9 | 4,616 | 4,456 | 1,720 | 464 | 952 | 12,208 |
| | 15 | 3,128 | 4,272 | 2,808 | 256 | 1, 344 | 11,808 |
| | 22 | 4,352 | 2,800 | 1,232 | 112 | 1,168 | 9,664 |
| | 29 | 3,920 | 1,568 | 2,256 | 320 | 1,352 | 9,416 |
| November | 5 | 3,400 | 1,960 | 3,224 | - | 992 | 9,576 |
| | 12 | 4,232 | 4,200 | 2,808 | - | 1,128 | 12,368 |
| | 19 | 3,176 | 3,976 | 1,200 | 280 | 1,752 | 10, 384 |
| | 26 | 3,360 | 3,832 | 2,256 | - | 864 | 10, 312 |
| December | 3 | 4,008 | 3,064 | 1,728 | 128 | 1,296 | 10,224 |
| | 10 | 2,696 | 3,592 | 1,240 | 96 | 1,720 | 9,344 |
| | 17 | 1,768 | 1,552 | 1,904 | - | 1,456 | 6,680 |
| | 24 | 1,968 | 2,072 | 2,536 | - | 1,152 | 7,728 |
| | 31 | 2,208 | 1,520 | 1,944 | - | 1,328 | 7,000 |
| January | 7 | 1,392 | 2,944 | 2,200 | - | 1,384 | 7,920 |
| | 14 | 2,168 | 4,256 | 2,176 | - | 1,448 | 10,048 |
| | 21 | 2,240 | 3,264 | 3,176 | - | 808 | 9,488 |
| | 28 | 2,424 | 4,120 | 3,160 | - | 1,032 | 10,736 |
| Februar y | 4 | 2,600 | 5,080 | 2, 344 | - | 600 | 10,624 |
| | 11 | 2,792 | 4,808 | 2,824 | - | 872 | 11,296 |
| | 18 | 2,003 | 4,508 | 2,272 | - | 1,320 | 10,103 |
| | 25 _ | 3, 371 | 4,075 | 2,431 | - | 944 | 10,821 |
| TOTAL | | 97,886 | 107, 391 | 63,599 | 2,720 | 31,240 | 302,836 |
| Comparative | | | | | | | |
| Correspondi | ng week | 4,304 | 4,024 | 2,592 | - | 816 | 11,736 |
| Total to Da | te | 134,744 | 65,552 | 53,648 | 25,776 | 30, 584 | 310, 304 |

The following table shows world shipments of wheat and wheat flour for the first thirty weeks of the present crop year. (Broomhall's revised figures)

World shipments for the week ending February 25, 1935 amounted to 10,821,000 bushels compared with shipments of 10,103,000 bushels for the previous week and 11,736,000 for the corresponding week last year. During the past week North American and Australian shipments showed increases of 768,000 and 159,000 bushels respectively, while shipments from the Argentine decreased 433,000 bushels.

During the first thirty weeks of the present crop year world shipments amounted to 303 million bushels compared with 310 million bushels for the corresponding weeks last year. North American shipments were lower than last year while Australian shipments were slightly higher. Since August 1, 1934 the Argentine has cleared 107 million bushels of wheat compared with 66 million bushels for the same period in 1933-34.


Weekly Average Shipments

The following table shows weekly average shipments of wheat for the first thirty weeks of the present crop year along with comparative figures for 1934-34 and 1932-33.

North

| | America | Argentina (Million | <u>Australia</u> Bushels) | Russia | Other | Total |
|-------------------------------|------------|-----------------------|------------------------------|--------|-------|-------|
| 1932-33 | 6.4 | 1.7 | 2.9 | .6 | •7 | 12.2 |
| 1932-33 1933-34 1934-35 | 4.5 3.3 | 2.2 3.6 | 1.8 2.1 | .9 | 1.0 | 10.3 |

As shown by the above table, world shipments of wheat have averaged 10.1 million bushels per week during the first thirty weeks of the crop year as compared with 10.3 and 12.2 million bushels per week during the corresponding period in 1933-34 and 1932-33. North American shipments have averaged 3.3 million bushels per week compared with 4.5 and 6.4 million bushels per week during the first thirty weeks of 1933-34 and 1932-33. Argentine shipments have averaged 3.3 million bushels per week as compared with 2.2 million bushels during the same period last year.



CANADIAN GRAIN STATISTICS .- WEEK ENDING FEBRUARY 22, 1935.

Returns received as to stocks of grain in store for the week ending February 22, 1935 show a net decrease of 3,729,009 bushels compared with the revised figures of the previous week. Stocks in store were as follows:- wheat 241,051,083, oats 15,335,434, barley 11,767,215, flaxseed 413,367 and rye 3,894,203 bushels, a total of 272,461,302 bushels. Decreases were noted in wheat of 3,478,672, barley 415,142 and rye 13,799 bushels, while oats and flaxseed increased 173,469 and 5,135 bushels respectively. At a comparable date last year stocks in store were as follows:- wheat 230,128,537, oats 18,863,082, barley 10,961,823, flaxseed 592,602 and rye 4,050,822 bushels, a total of 264,596,866 bushels.

~ 3 ~

WESTERN COUNTRY ELEVATORS:- Grain in store shows a net increase of 144,326 bushels. Increases are noted in oats of 170,036 and flaxseed 3,226 bushels while decreases are shown in wheat of 12,336, barley 12,284 and rye 4,316 bushels.

The following table shows the quantities of grain in store at the Country Elevators in each of the Pratrie Provinces on February 15, 1935 with comparison for the previous week and the same period 1934.

| | MANITOBA | SASKATCHEWAN | ALBERTA | TOTAL |
|--------------------|-------------------|------------------------|--------------|--------------|
| | | | nels | |
| Wheat | 10,146,510 | 51,477,864 | 36,992,694 | 98,617,068 |
| Oats | 483,600 | 3,753,835 | 3,337,258 | 7,579,693 |
| Barley | 641,227 | 999,687 | 709,753 | 2,350,667 |
| Flaxseed | 31, 385 | 175,112 | 27,093 | 233,590 |
| Fye | 136,332 | 342,857 | 184,804 | 663,993 |
| TOTAL | 11,444,054 | 56,749,355 | 41,251,602 | 109,445,011 |
| Previous week | 11,423,602 | 56,624,293 | 41, 190, 450 | 109,238,345 |
| Same period 1934 | 12,761,413 | 62,487,907 | 43,810,183 | 119,059,503 |
| The manaimte and a | bismanta at the A | and the Till and a set | for the star | 11. 11. 17.1 |

The receipts and shipments at the Country Elevators for the week ending February 15, 1935 compared with the previous week and the same period 1934 were as follows:-

| | | RECEI | PTS | S | HIPMENT | S |
|----------|-----------|-------------|---------------|-----------|--------------|---------------|
| | Previous | Week ending | Week ending | Previous | Week ending | Week ending |
| | week | Feb.15,1935 | Feb. 16, 1934 | week | Feb. 15,1935 | Feb. 16, 1934 |
| Wheat | 1,710,552 | 2,234,890 | 2,726,650 | 1,914,810 | 1,948,094 | 2,747,875 |
| Oats | 540,439 | 696,433 | 1,254,436 | 498,779 | 672,582 | 899,431 |
| Barley | 112,713 | 115, 304 | 295,068 | 167,230 | 196, 545 | 353,173 |
| Flaxseed | 3, 529 | 2,409 | 2,615 | 5,490 | 10,861 | 1,260 |
| Rye | 2,415 | 2,253 | 10,944 | 16,714 | 17,641 | 11,700 |
| TOTAL | 2,309,648 | 3,051,289 | 4.289.713 | 2,603,023 | 2,845,723 | 4,013,439 |

Platform Loadings shown by Prairie Provinces for the period ending February 14,1935 were as follows:-

| | WHEAT | OTHER GRAIN | TOTAL |
|---------------------------------|---------|-------------------------|----------|
| Manitoba | 4,606 | <u>Bushels</u> 1,800 | 6.406 |
| Saskatchewan | 4,412 | 2,000 | 6,412 |
| Alberta | 61.866 | 11,200 | 73,066 |
| TOTAL | 70, 884 | 15,000 | 85,884 |
| Period ending February 14, 1934 | 96,974 | 98,497 | 195, 471 |
| +Incraase -Decrease | -26,090 | -83,497 | -109,587 |


INTERIOR PUBLIC AND SEMI-PUBLIC TERMINALS. - Stocks for the week show a net decrease of 141,205 bushels. Wheat decreased 166,507 bushels while increases are shown in oats of 7,598, barley 16,452 and flaxseed 1,252 bushels.

<u>VANCOUVER - NEW WESTMINSTER ELEVATORS</u>. - Grain stocks at these elevators show a net decrease of 2,192 bushels. Decreases are noted in wheat of 62,801, barley 50,477 and rye 1,108 bushels while oats increased 112,194 bushels.

PRINCE RUPERT ELEVATOR -- Grain stocks show a decrease of 385,770 bushels composed of wheat 385,683 and oats 87 bushels.

VICTORIA AND CHURCHILL ELEVATORS .- Grain stocks remain unchanged.

PUBLIC AND PRIVATE (FORT WILLIAM AND PORT ARTHUR). Grain in store shows a net increase of 499,953 bushels. Increases are noted in wheat of 465,930, oats 18,288 and barley 16,324 bushels while flaxseed decreased 589 bushels.



- 4 --

Stocks in Store at the Head of the Lakes compared with the same week last year were as follows :-

| were as follows!- | | | | |
|--|---|--|--|--|
| | Week ending | Week ending | + | Increase |
| | February 22, 1935 | February 23, 19 | 934 - | Decrease |
| Wheat | 59, 393, 868 | 67,989,692 | - | 8,595,824 |
| Oats | 2,568,239 | 4,988,326 | - | 2,420,087 |
| Barley | 3,411,953 | 4,785,952 | - | 1, 373,999 |
| Flaxseed | 153, 381 | 344, 373 | - | 190,992 |
| Rye | 2,567,334 | 2,162,674 | + | 404,660 |
| TOTAL | 68,094,775 | 80,271,017 | - | 12,176,242 |
| The receipts (in | cluding transfers) at | the Head of the | | |
| February 15, 1935 wit | | | | |
| | Week ending | Week ending | | Increase |
| | February 22, 1935 | February 23, 19 | 34 - | Decrease |
| Wheat | 466,407 | 944,904 | | 478,497 |
| Oats | 49,578 | 95,010 | | 45,432 |
| Bar ley | 20,459 | 42,023 | - | 21,564 |
| Flaxseed | 617 | 1,275 | - | 658 |
| Rye | - | 10,058 | - | 10,058 |
| TOTAL | 537,061 | 1,093,270 | | 556,209 |
| | res showing receipts | | | |
| Vancouver-New Westmin | ster, Prince Rupert, | Victoria and Chu: | rchill for th | e period August 1, |
| 1935 to Rehmany 22 | 1935 compared with th | e same period la | st vear. | |
| LJJ) UU LUULUUL LUUL | | | | |
| 1))) 00 20010ay c=, | FORT WILLIAM | & PORT ARTHUR | VANCOUVER-NE | W WESTMINSTER |
| 1))) 00 2001dag 24, | FORT WILLIAM Receipts | & PORT ARTHUR Shipments | VANCOUVER-NE Receipts | Shipments |
| Wheat | FORT WILLIAM Receipts 88,549,875 | & PORT ARTHUR Shipments 88,532,674 | VANCOUVER-NE Receipts 30,212,772 | Shipments 26,248,599 |
| | FORT WILLIAM <u>Receipts</u> 88,549,875 5,957,150 | & PORT ARTHUR <u>Shipments</u> 88,532,674 7,370,019 | VAN COUVER-NE Receipts 30,212,772 3,489,309 | Shipments 26,248,599 3,287,525 |
| Wheat | FORT WILLIAM Receipts 88,549,875 5,957,150 9,084,018 | & PORT ARTHUR <u>Shipments</u> 88,532,674 7,370,019 9,499,992 | VANCOUVER-NE Receipts 30,212,772 3,489,309 874,485 | Shipments 26,248,599 |
| Wheat Oats Barley Flaxseed | FORT WILLIAM <u>Receipts</u> 88,549,875 5,957,150 9,084,018 89,989 | & PORT ARTHUR <u>Shipments</u> 88,532,674 7,370,019 9,499,992 268,001 | VAN COUVER-NE <u>Receipts</u> 30,212,772 3,489,309 874,485 437 | Shipments 26,248,599 3,287,525 |
| Wheat Oats Barley Flaxseed Rye | FORT WILLIAM <u>Receipts</u> 88,549,875 5,957,150 9,084,018 89,989 757,697 | & PORT ARTHUR <u>Shipments</u> 88,532,674 7,370,019 9,499,992 268,001 595,274 | VAN COUVER-NE <u>Receipts</u> 30,212,772 3,489,309 874,485 437 2,399 | Shipments 26,248,599 3,287,525 636,749 |
| Wheat Oats Barley Flaxseed Rye TOTAL | FORT WILLIAM <u>Receipts</u> 88,549,875 5,957,150 9,084,018 89,989 <u>757,697</u> 104,438,729 | & PORT ARTHUR <u>Shipments</u> 88,532,674 7,370,019 9,499,992 268,001 <u>595,274</u> 106,265,960 | VAN COUVER-NE <u>Receipts</u> 30,212,772 3,489,309 874,485 437 2,399 34,579,402 | Shipments 26,248,599 3,287,525 636,749 |
| Wheat Oats Barley Flaxseed Rye TOTAL Same period last year | FORT WILLIAM <u>Receipts</u> 88,549,875 5,957,150 9,084,018 89,989 757.697 104,438,729 100,807,840 | & PORT ARTHUR <u>Shipments</u> 88,532,674 7,370,019 9,499,992 268,001 <u>595,274</u> 106,265,960 94,004,843 | VANCOUVER-NE <u>Receipts</u> 30,212,772 3,489,309 874,485 437 2,399 34,579,402 32,247,807 | Shipments 26,248,599 3,287,525 636,749 30,172,873 31,236,447 |
| Wheat Oats Barley Flaxseed Rye TOTAL | FORT WILLIAM <u>Receipts</u> 88,549,875 5,957,150 9,084,018 89,989 757,697 104,438,729 100,807,840 + 3,630,889 | & PORT ARTHUR <u>Shipments</u> 88,532,674 7,370,019 9,499,992 268,001 <u>595,274</u> 106,265,960 94,004,843 +12,261,117 | VAN COUVER-NE <u>Receipts</u> 30,212,772 3,489,309 874,485 437 2,399 34,579,402 32,247,807 +2,331,595 | Shipments 26,248,599 3,287,525 636,749 |
| Wheat Oats Barley Flaxseed Rye TOTAL Same period last year | FORT WILLIAM <u>Receipts</u> 88,549,875 5,957,150 9,084,018 89,989 757.697 104,438,729 100,807,840 | & PORT ARTHUR <u>Shipments</u> 88,532,674 7,370,019 9,499,992 268,001 <u>595,274</u> 106,265,960 94,004,843 +12,261,117 | VAN COUVER-NE <u>Receipts</u> 30,212,772 3,489,309 874,485 437 2,399 34,579,402 32,247,807 +2,331,595 | Shipments 26,248,599 3,287,525 636,749 30,172,873 31,236,447 |
| Wheat Oats Barley Flaxseed Rye TOTAL Same period last year | FORT WILLIAM <u>Receipts</u> 88,549,875 5,957,150 9,084,018 89,989 757.697 104,438,729 100,807,840 + 3,630,889 <u>PRINCE</u> <u>Receipts</u> | & PORT ARTHUR <u>Shipments</u> 88,532,674 7,370,019 9,499,992 268,001 595,274 106,265,960 94,004,843 +12,261,117 <u>RUPERT</u> <u>Shipments</u> | VAN COUVER-NE <u>Receipts</u> 30,212,772 3,489,309 874,485 437 2,399 34,579,402 32,247,807 +2,331,595 <u>VICT</u> <u>Receipts</u> | Shipments 26,248,599 3,287,525 636,749 |
| Wheat Oats Barley Flaxseed Rye TOTAL Same period last year +Increase - Decrease | FORT WILLIAM <u>Receipts</u> 88,549,875 5,957,150 9,084,018 89,989 757.697 104,438,729 100,807,840 + 3,630,889 <u>PRINCE</u> <u>Receipts</u> 758,212 | & PORT ARTHUR <u>Shipments</u> 88,532,674 7,370,019 9,499,992 268,001 595,274 106,265,960 94,004,843 +12,261,117 <u>RUPERT</u> <u>Shipments</u> 1,316,687 | VAN COUVER-NE <u>Receipts</u> 30,212,772 3,489,309 874,485 437 2,399 34,579,402 32,247,807 +2,331,595 <u>VICT</u> <u>Receipts</u> 1,527 | Shipments 26,248,599 3,287,525 636,749 30,172,873 31,236,447 -1,063,574 ORIA Shipments 3,724 |
| Wheat Oats Bar ley Flaxseed Rye TOTAL Same period last year +Increase - Decrease TOTAL Same period last year | FORT WILLIAM <u>Receipts</u> 88,549,875 5,957,150 9,084,018 89,989 757,697 104,438,729 100,807,840 + 3,630,889 <u>PRINCE</u> <u>Receipts</u> 758,212 1,091,804 | & PORT ARTHUR <u>Shipments</u> 88,532,674 7,370,019 9,499,992 268,001 595,274 106,265,960 94,004,843 +12,261,117 <u>RUPERT</u> <u>Shipments</u> 1,316,687 2,100 | VANCOUVER-NE <u>Receipts</u> 30,212,772 3,489,309 874,485 437 2,399 34,579,402 32,247,807 +2,6331,595 <u>VICT</u> <u>Receipts</u> 1,527 934,052 | <u>Shipments</u> 26,248,599 3,287,525 636,749 30,172,873 31,236,447 -1,063,574 <u>Shipments</u> 3,724 167 |
| Wheat Oats Barley Flaxseed Rye TOTAL Same period last year +Increase - Decrease | FORT WILLIAM Receipts 88,549,875 5,957,150 9,084,018 89,989 757,697 104,438,729 100,807,840 + 3,630,889 <u>PRINCE</u> <u>Receipts</u> 758,212 1,091,804 -333,592 | & PORT ARTHUR <u>Shipments</u> 88,532,674 7,370,019 9,499,992 268,001 595,274 106,265,960 94,004,843 +12,261,117 <u>RUPERT</u> <u>Shipments</u> 1,316,687 2,100 +1,314,587 | VAN COUVER-NE <u>Receipts</u> 30,212,772 3,489,309 874,485 437 2,399 34,579,402 32,247,807 +2,331,595 <u>VICT</u> <u>Receipts</u> 1,527 | Shipments 26,248,599 3,287,525 636,749 30,172,873 31,236,447 -1,063,574 ORIA Shipments 3,724 |
| Wheat Oats Bar ley Flaxseed Rye TOTAL Same period last year +Increase - Decrease TOTAL Same period last year | FORT WILLIAM <u>Receipts</u> 88,549,875 5,957,150 9,084,018 89,989 757.697 104,438,729 100,807,840 + 3,630,889 <u>PRINCE</u> <u>Receipts</u> 758,212 1,091,804 -333,592 <u>C H U</u> | & PORT ARTHUR <u>Shipments</u> 88,532,674 7,370,019 9,499,992 268,001 595,274 106,265,960 94,004,843 +12,261,117 <u>RUPERT</u> <u>Shipments</u> 1,316,687 2,100 +1,314,587 J R C H I L L | VANCOUVER-NE <u>Receipts</u> 30,212,772 3,489,309 874,485 437 2.399 34,579,402 32,247,807 +2,331,595 <u>VICT</u> <u>Receipts</u> 1,527 934,052 -932,525 | <u>Shipments</u> 26,248,599 3,287,525 636,749 30,172,873 31,236,447 -1,063,574 <u>Shipments</u> 3,724 167 |
| Wheat Oats Barley Flaxseed Rye TOTAL Same period last year +Increase - Decrease TOTAL Same period last year +Increase - Decrease | FORT WILLIAM <u>Receipts</u> 88,549,875 5,957,150 9,084,018 89,989 757.697 104,438,729 100,807,840 + 3,630,889 <u>PRINCE</u> <u>Receipts</u> 758,212 1;091,804 -333,592 <u>C H U</u> <u>Receipts</u> | & PORT ARTHUR <u>Shipments</u> 88,532,674 7,370,019 9,499,992 268,001 595,274 106,265,960 94,004,843 +12,261,117 <u>RUPERT</u> <u>Shipments</u> 1,316,687 2,100 +1,314,587 J R C H I L L <u>Shipment</u> | VAN COUVER-NE <u>Receipts</u> 30,212,772 3,489,309 874,485 437 2,399 34,579,402 32,247,807 +2,331,595 <u>VICT</u> <u>Receipts</u> 1,527 934,052 -932,525 <u>8</u> | <u>Shipments</u> 26,248,599 3,287,525 636,749 30,172,873 31,236,447 -1,063,574 <u>Shipments</u> 3,724 167 |
| Wheat Oats Bar ley Flaxseed Rye TOTAL Same period last year +Increase - Decrease TOTAL Same period last year | FORT WILLIAM <u>Receipts</u> 88,549,875 5,957,150 9,084,018 89,989 <u>757.697</u> 104,438,729 100,807,840 + 3,630,889 <u>PRINCE</u> <u>Receipts</u> 758,212 1,091,804 <u>-333,592</u> <u>C H U</u> <u>Receipts</u> 3,967,593 | & PORT ARTHUR <u>Shipments</u> 88,532,674 7,370,019 9,499,992 268,001 595,274 106,265,960 94,004,843 +12,261,117 <u>RUPERT</u> <u>Shipments</u> 1,316,687 2,100 +1,314,587 J R C H I L L | VAN COUVER-NE <u>Receipts</u> 30,212,772 3,489,309 874,485 437 2,399 34,579,402 32,247,807 +2,331,595 <u>VICT</u> <u>Receipts</u> 1,527 934,052 -932,525 <u>S</u> | <u>Shipments</u> 26,248,599 3,287,525 636,749 30,172,873 31,236,447 -1,063,574 <u>Shipments</u> 3,724 167 |

tIncrease -Decrease +1,216,198 +1.346,062

INTERIOR PRIVATE AND MILL ELEVATORS:- Grain stocks this week show a net decrease of
16,171 bushels. Decreases are noted in oats of 29,214, barley 1,547 and rye 15 bushels
while wheat and flaxseed increased 13,359 and 1,246 bushels respectively.


Stocks in Store at the Country, Interior, Private and Mill, Head of the Lakes, Victoria, Vancouver-New Westminster, Prince Rupert and Churchill compared with the same week last year were as follows:-

| | Week ending | Week ending | + Increase |
|----------|---------------|---------------|----------------|
| | Feb. 22, 1935 | Feb. 23, 1934 | - Decrease |
| Wheat | 182, 814, 514 | 196,783,407 | - 13,968,893 |
| Oats | 12,646,122 | 16,039,434 | - 3,393,312 |
| Barley | 8,115,742 | 10,130,696 | - 2,014,954 |
| Flaxseed | 408,895 | 601, 339 | - 192,444 |
| Rye | 3,290,007 | 3,066,496 | + 223,511 |
| TOTAL | 207,275,280 | 226,621,372 | - 19, 346, 092 |

EASTERN ELEVATORS_LAKE PORTS:- Grain in Store shows a decrease of 961,414 bushels, made up as follows:- wheat 883,572, oats 58,255, barley 11,227 and rye 8,360 bushels.

EASTERN ELEVATORS - SEABOARD PORTS (CANADIAN GRAIN) :- Grain stocks show a decrease of 1,028,453 bushels, composed of wheat 924,031, oats 47,091 and barley 57,331 bushels.

| The receipts of | the above by cl | | s were as follow TOTAL | | |
|--|-----------------|----------------------------|---------------------------|--------------------|--|
| | | Rail | Vessel | Rail | |
| Georgian Bay Ports Lower Lake Ports | - | 4,000 | - | 9.684 | |
| St. Lawrence Ports Seaboard Ports | 42,139 | 108,62 2 165,870 | 42,139 | 108,814 188,600 | |
| TOTAL | 42,139 | 278,492 | 42,139 | 307,098 | |



- 5 -

Shipments overseas of Canadian grain from Seaboard ports were as follows :-

| | | United Kingdom | Other Countries |
|------------------------|-----------|----------------|-----------------|
| | | <u>Bu</u> s | hels |
| West Saint John C.P.R. | Wheat | 207,877 | - |
| | Oats | 9,978 | 4,694 |
| | Barley | 16,651 | - |
| | Buckwheat | - | 27,039 |
| Halifax, N.S. | Wheat | 771,876 | - |

EASTERN ELEVATORS:- United States grain stocks were 3,968,123 bushels lower than at a comparable date last year. Decreases were noted in wheat of 1,179,731, oats 231,076 and corn 2,557,316 bushels.

The quantities by classes of ports with increases and decreases :-

| | Week ending February 22, 1935 | Week ending February 23, 1934 | + Increase - Decrease |
|--|----------------------------------|-------------------------------------|---|
| At Georgian Bay Ports At Lower Lake Ports At St. Lawrence Ports At Seaboard Ports | 6,135,061 464,903 57,392 | 6,406,235 2,781,154 1,438,090 | - 271,174 - 2,316,251 - 1,380,698 |
| TOTAL | 6,657,356 | 10,625,479 | - 3,968,123 |

U. S. LAKE PORTS:- Grain in store shows a decrease of 1,252,957 bushels made up of wheat 937,905 and balley 315,052 bushels.

U. S. ATLANTIC SEABOARD PORTS :- Wheat stocks this week decreased 585,126 bushels.

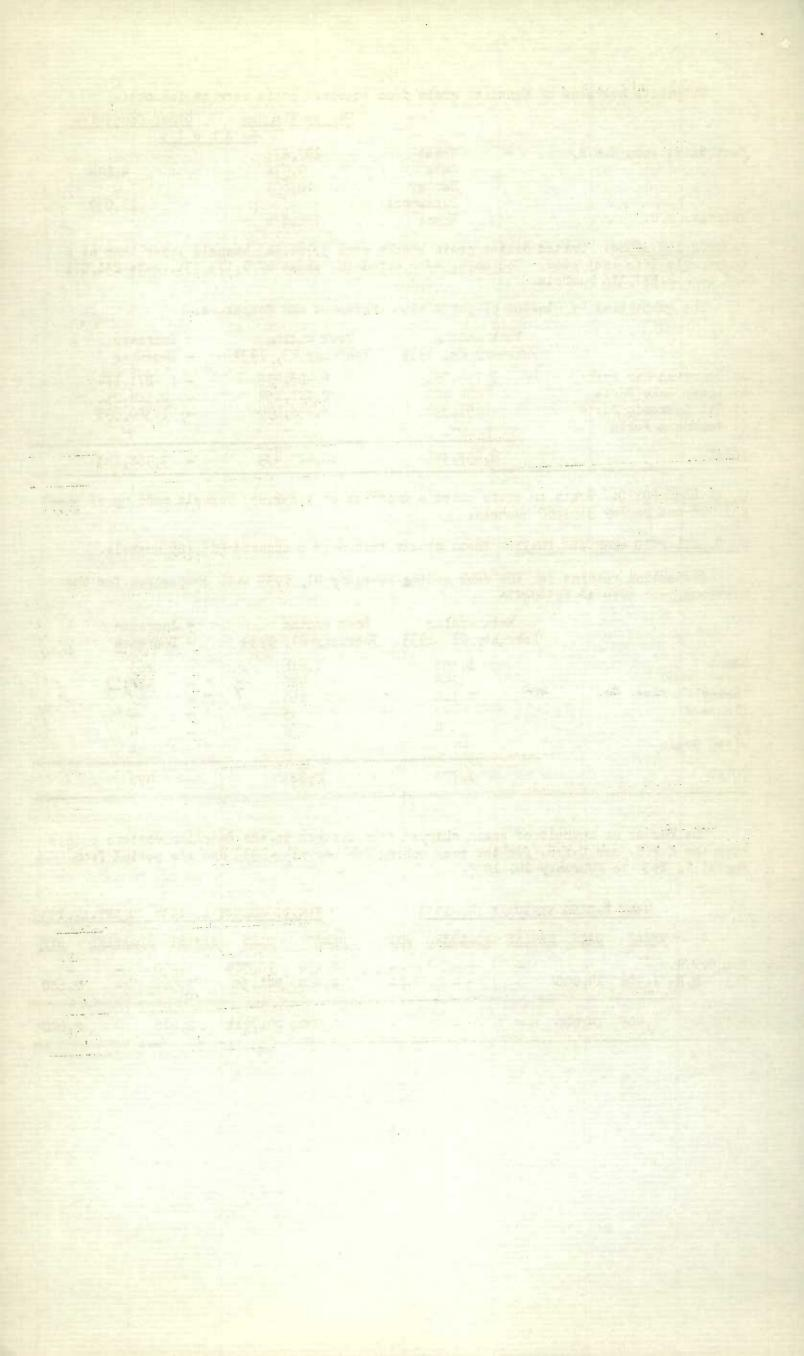
Inspection returns for the week ending February 21, 1935 with comparison for the previous year were as follows:-

| | Week ending February 21, 1935 | Week ending February 21, 1934 | + Increase - Decrease | |
|---|----------------------------------|------------------------------------|---|--|
| Wheat Cats Barley Flaxseed Rye Mixed Grain | 1,353 248 112 7 4 | 1,616 426 169 3 8 1 | $ \begin{array}{rrrrrrrrrrrrrrrrrrrrrrrrrrrrrrrrrrrr$ | |
| TOTAL | 1,724 | 2,223 | - 499 | |

The number of bushels of grain shipped from western to the Canadian eastern points over the C.P.R. and C.N.R. for the week ending February 14, 1935 and the period from August 1, 1934 to February 14, 1935.

| WEEK ENDING FEBRUARY 14, 1935 | | | | | | PERI | OD AUGUS | r 1, 193 ¹ | 4 TO FEB. | 14, 1935 |
|-------------------------------|-------|--------|--------|----------|-----|----------------|-------------------|-----------------------|------------|----------|
| | WHEAT | OATS | BARLEY | FLAXSEED | RYE | WHEAT | OATS | BARLEY | FLAXSEED | RYE |
| Via C.P.R Via C.N.R | | 14,000 |) | - | 1 1 | 2,170 2,860 | 10,525 241,386 | 1,250 1,361 | 0 - 6 - | 2,680 |
| TOTAL: | 1,406 | 14,000 |) – | - | - | 5,030 | 251,911 | 2,616 | 5 - | 2,680 |

~ 5 ~



| STOCKS OF GRAIN AT DIFFERENT EI | LEVATORS DU | RING THE WE | EK ENDING FE | BRUARY 22, | 1935. |
|--|------------------------------------|-------------|------------------|-----------------------------------|-----------------------------------|
| | TIEAT | OATS | BARLEY Bushel | FLAXSEED s | RYE |
| Interior Pte. & Mill Elevs.+ Interior Pub. & Semi-Pub. Terms. | | | | 236,816 19,138 3,876 156 | 659,677 7,162 164 51,339 |
| | 535,579 2,389,404 59,393,868 | 2,568,239 | - 3,411,953 | 157 791 | |
| Eastern Elevators - Lake Ports | 25,925,822 | 1,368,828 | 862,963 | 153, 381 | 2,567,334 358,332 250,195 |

U. S. Lake Ports U. S. Atlantic Seaboard Ports 16, 383, 790 5, 018, 047 - 1,533,243 241,051,083 15,335,434 11,767,215 244,529,755 15,161,965 12,182,357 230,128,537 18,863,082 10,961,823 TOTAL 413,367 Frevious week 408,232 Same week previous year 592,602

+ Estimated.

> Quantity of Screenings received, shipped and in Store at undermentioned elevators during the week ending February 22, 1935.

3,894,203

3,908,002 4,050,822

| | Amount : Feb. 15 | | Amount by Ve | Received | Amoun Shipp | - | Amount Feb. 22 | in Store , 1935. |
|--------------------|---------------------|-------|-----------------|----------|----------------|------|-------------------|---------------------|
| | Tons | Liba. | Tous | Lbs. | Tons | Lbs. | Tons | Lbs. |
| Owen Sound | 1,475 | 418 | - | - | 60 | 1 | 1,415 | 418 |
| Goderich Elev. Co. | 416 | ** | - | - | 7 | - | 409 | - |
| Toronto | 145 | 320 | | - | 30 | - | 115 | 320 |
| Tracott | 290 | 560 | | | | - | 290 | 320 560 |
| Montreal | 1,107 | 1,270 | - | | - | - | 1,107 | 1,270 |
| Dominion Elev. Co. | 1,266 | 1,620 | | - | - | - | 1,266 | 1,620 |
| TOTAL | 4,701 | 188 | | - | 97 | - | 4,604 | 188 |


DULUTH .- Receipts of Canadian bonded grain at Duluth by Rail for the week ending February 23, 1935 were nil. For the period from August 1, 1934 to date rail receipts amounted to wheat 110,620, cats 194,873 and rye 3,179 bushels.

Receipts by water for the week ending February 23, 1935 were nil. Receipts by water from August 1, 1934 to date amounted to wheat 6, 306,019, oats 858,257, barley 1,633,847 and rye 49,906 bushels.

Rail shipments for the week ending February 23, 1935 amounted to wheat 69,906 and barley 52,769 bushels duty paid. Rail shipments from August 1, 1934 to date amounted to wheat 1, 325,067 cats 322,276, and barley 994,755 bushels.

Lake shipments for the week ending February 23, 1935 were nil. Lake shipments from August 1, 1934 to date amounted to wheat 49,562 bushels.


~ 5 m



| Link Outro Status Taxases Frag Status Born taka 101501/k J01501/k J01501/k J01501/k J01501/k J01501/k J01701/k | CANADI | AN GRAIN I | N STORE-FEE | RUARY 22, 1 | .935. | | |
|---|--|--|---|---|--|--|--|
| Selfinit COULTRY SURVAGES Envirtain 10:5512 10:135 | A Table II, as not use an | VARAC | OATS | BARLEY | FLAXSE | ED RYE | TOTAL |
| Even toha Eleven 11,200,200 500,200,200 500,200,200,200,200,200,200,200,200,200, | | | B | lushel. | S | | |
| Sauka cheman Disku cheman< | ARE THE EXAMPLE OF THE INTERNATION OF A RECOMMENDATION OF A DAMAGE AND A | | hannes | C. C. | | | |
| Alberta accord convey 11375 341175 7174750 27387 13126 1177865 2011, 2012, 2013 2014 2014 112 2014 2014 2014 2014 2014 | | | | | | | |
| Schlag Hassend County (Marks, 1980) Schlag (1) Schlag (2) Schlag (2) <thschlag (2)<="" th=""> <thschlag (2)<="" th=""> Schlag (2)<</thschlag></thschlag> | | | | | | | |
| 2 Jane Jol and Ant Ann All I Laws 504456 1157550 1913 7162 697400. Culary One Sent Bleve. 375512 91669 140000 Education Can. Gevt. Bleve. 375512 917660 14000 Education Can. Gevt. Bleve. 375512 917660 14000 Education Can. Cont. Bleve. 179513 - 13314 164 47146 Education Can. Cont. Bleve. 179510 66004 156 2565 1301 1257604 Variable Education Education Control C | | and a service of the service of the second second | | | | | |
| Cullary Ca. Govt. Elev. 956.18 9/169 74/200 753 - 753 7450 753 Exandance Case. Bovt. Elev. 976.18 9/169 74/200 753 - 753 Elevate Case Case. Dov. 2109.00 1200.000 100.000 100.000 000 000 000 000 0 | ATTURE CR PRIVATE AND ATT. E.P. | S LOUREGO | 119700 | | states to supply of right strates of filling | | |
| Ennanken Can, Gent, Eleve, 1755/20 27/260 7523 6/7503 Hause Can Con. Gent, Eleve, 17647, 100,553 - 133/4 104 47,945 Mouse Can Con. Gent, Eleve, 17647, 100,553 - 133/4 104 47,945 Mouse Can Con. Gent, Eleve, 17647, 61/319 Mir/366 3876 104 47,945 Mouse Can Con. Cont. Streve, 1769,0 6602 152 2542 - 20655 Mouse Manager Manager Mir/376 61/319 Mir/366 3876 104 47,945 Mouse Paratran Figure - 5,9450 Mouse Paratran Figure - 5,9556 Mouse Figure - 5,9556 Mouse Figure - 5,9556 Mouse Mouse Mouse - 5,9556 Mouse Mouse Mouse - 5,9556 Mouse Mouse Mouse - 5,9556 Mouse Concertain Mouse - 5,9556 Mouse Mouse Mouse - 5,9557 Mouse Mouse Mouse - 5,9557 Mouse Mouse Mouse Mouse - 5,9557 Mouse Mouse Mouse Mouse - 5,9557 Mouse Mouse Mouse - 5,9557 Mouse Mouse Mouse Mouse - 5,9557 Mouse Mouse Mouse Mouse - 5,9557 Mouse Mouse Mouse Mouse - 135513 Mouse Mouse Mouse - 136700 Mouse Mouse | | | sectors a reserve to a sector | Contraction of the second s | the second se | in the second | In the same of the second seco |
| Istaticize Condort. 20eve. 449903 | | | | P. P. | - | | |
| Heurs Can Cont. Marc. 37741. 10:553 - 1334 104 47:465 endoteon Can Cont. Park. 10793 0 6602 152 2542 - 23655 120074 A 107. PEB AND SEL-PUS. 17:14243 1131 317456 3275 144 257604 27:152754 2017504 257604 27:152754 2017504 257604 27:152754 27:1527504 27:1527550 27:1527504 27:1527550 27:1527504 27:1527504 27:15 | | | DEICON | 19=3 | - | | Ulisties |
| Sambarkon, Carl Gart, Flove, 1709:30 (16)2 170 (16)2 Prospectively and the second seco | | | 101553 | | | | |
| Cheman Diff. Pub. And StatePUB. Controls State State State State State State State State State State State State State State State State State State Stat | | | | | 2542 | | |
| Understrate Linguista Control | | | | | CONTRACTOR AND A REAL PROPERTY AND ADDRESS OF THE OWNER ADDRESS OF THE O | 164 | |
| Ministry of the service is an end of the service | | dature dates in 2007 per training of all the Direction region | | | | station advances who is a supply space support | |
| Spinson Spinson Spinson Spinson Spinson Spinson Spinson Spinson Spinson Spinson Spinson Spinson Spinson Spinson Spinson Spinson Spinson Spinson Spinson Spinson Spinson Spinson Spinson Spinson Spinson Spinson Spinson Spinson Spinson Spinson Spinson Spinson Spinson Spinson Spinson Spinson Spinson Spinson Spinson Spinson Spinson Spinson Spinson Spinson | | | 6-5 | | and a subscription of the second s | | 927435 |
| Chindiana 13890-0 1 | | 535579 | der b | | - | B-r | 535579 |
| Private Terminals 2017 54766 1133 - 56996 1011er Divesti 2568339 3413953 153361 256731 160219775 Mayrani Allwards 3576215 - - - 177626 Dart Medical 3576215 - - - 3755833 Mallend Aserdeen 3755953 - - - 3755833 Mallend Simcoe 35602863 178111 60136 - - 2361010 Mallend Simcoe 35602863 178111 60136 - - 2361010 Mallend Simcoe 35602863 178111 60136 - - - - 66113 Gutesteh Blev, & Transit 459051 122960 72321 - - - 95175 Gutesteh Blev, & Transit 459013 24600 5650 - 2713583 Jardia 35000 311375 - - 495175 - - 495175 | Provide a state of the state of | | | | | - | 2389404 |
| Pinter Storage Afleat 10(4):22 | | | | | 153381 | 2567334 | |
| CYPALLIT, TWA A PT. ARTHUR Separate Separate <thseparate< th=""> Sepa</thseparate<> | | | 38786 | 1133 | - | | 65936 |
| FAYTREN ILVAICES Ext Section 1 Ext Section 1 1 1 1 1 1 1 1 1 1 1 1 1 1 | Winter Storage Afleat | managements where a second state provides | OFÉGORO | 710000 | | 05(77-1) | |
| Date Medical 377562.5 - - - - 377562.5 Midland Aberdwen 377562.5 - - - 377562.5 Midland Aberdwen 377562.5 - - - 377562.5 Midland Simcoe 3502865.0 31180 - - - 2561010 Midland Simcoe 3502865.1 17811.1 60086 - - 4047650 Midland Simcoe 3502865.1 17811.1 60086 - - 4047650 Midland Simcoe Afritas 120960 25311 - - 661733 Coderich Wester Gan. Zhr. Mill< Afloat | | 59333665 | 25682.59 | 5413.953 | -55581 | 200/254 | 65094775 |
| Tiffin 3755523 - - - - 3755523 Midland Aserdsen 375554 - - - 475553 Midland Simcoe 35052650 31180 - - - 2361010 Midland Simcoe 35052650 175111 60186 - - 4047450 Collingwood 662133 - - - - 662133 Cens Sound 1039542 228377 711941 - 28098 1367738 Codestich West, Can.Fir. Hill Afloat 35515 - - - - 355255 Serma Afloat 359050 84535 - - - 445356 Fort Colborne Maple Leaf 91817 277344 42227 445356 1289512 1289512 1289512 1289512 1289512 1289512 1289512 1289512 1289512 1289512 1289512 1289512 129515 1289512 129512 1289512 1295125 1289512 1295125 1289512 1295125 1289512 1295125 1289512 129512 | The second se | 3576255 | | | | | 576006 |
| Midland Aceddeen 3750/34 60015 - - - 43650 Midland Simcce 5007865 178111 60186 - - 404/160 Nidland Simcce 5007865 178111 60186 - - 404/160 Nidland Simcce 5007865 178111 60186 - - - 662133 Collingwood 652133 - - - - 662133 Constact Niew, & Trensit 4/9405 125950 22357 - - - 198175 Gudarian Kest, Can, Fir, Mill 195175 - - - - 198175 Gudarian Kest, Can, Fir, Mill 195175 - - - 35235 Garnak Afloat 350000 31358 - - - 445358 Ford Colborne Maple Leaf 918184 27344 42227 - - - - 445358 Ford Colborne Maple Leaf 918306 51723 23350 - - - 61902 Ford Colborne Maple Leaf 918906 | | | - | | 0-3 | | |
| Midland 250820 31180 | | | 60615 | | - | - | |
| Hidland Simces 5607863 178111 60186 - + 4047260 Hidland Simces Afloat 16733 - - - 162733 Gullingwood 662133 - - - - 662133 Gwen Sound 1039563 228357 71341 - 28098 175773 Gudariah West. Can. Fir. Mill 195175 - - - 195175 Gudariah West. Can. Fir. Mill 195175 - - - 195175 Gudariah West. Can. Fir. Mill 195175 - - - 195175 Gudariah West. Can. Fir. Mill 195175 - - - 445255 Gernia Afleat 355000 38353 - - 44538 Fort Oblorne Maple Leaf 918151 273644 42827 - 14593179 Foronta Afleat 918905 54723 293350 1042613179 - - 65902 Kontoreal 918905 54723 293350 1042613179 - - - - - - - - </td <td></td> <td></td> <td></td> <td></td> <td>-</td> <td>1.000</td> <td></td> | | | | | - | 1.000 | |
| Hidland Simcse Afloat 163733 - - - 161733 Collingwood 662133 - - - 662133 Coden Sound 1057552 228357 71341 - 28098 1357738 Coderich Elev. & Trensit 479805 128960 72321 - 614076 Coderich Western Can. Elev. Mill 195175 - - 35255 - - 35255 Serma Afleat 359000 84353 - - 449165 - - 273953 Fort Colborne Maple Leaf 918134 277344 42827 - 145935 120760 Fort Colborne Maple Leaf 918306 54732 23350 - 1489838 Percuto Witsey 210354 279281 - 1508777 Argester Richardson No. 1 33511 34014 3777 - 61902 Zingston Richardson No. 1 33511 34014 3777 - 61902 Zingston Richardson No. 1 33511 34014 3777 - 61902 | | | | 60186 | - | | |
| Callingwood 662133 | | | - | | - | | |
| Owen Sound 1039532 228357 71340 - 28098 1367778 Codestich Elev. & Transit 479405 120960 72321 - - 601076 Goderich Western Can. Fir. Mill 193175 - - - 395725 Dernia 256143 24000 50560 - - 727383 Dernia 256143 24000 50560 - - 443358 Port Colbone Maple Leaf 918514 272444 42527 - - 1489383 Coronto 918905 54723 293350 - - 1489383 Coronto 918905 54723 293350 - 104226 1371205 Singaton Richardson No. 1 33511 24014 377 - - 509237 Teresott 1.7713 9051 20000 - - - 508737 Vingaton Blev. Co. 1604787 - - - - - - - </td <td></td> <td></td> <td>-</td> <td></td> <td>-</td> <td>-</td> <td></td> | | | - | | - | - | |
| Bodevich Westenn Gar. Fir. Mill 193175 | Owen Sound | 1.039532 | 228357 | 71341 | - | 28098 | |
| Godarich Wett.Can Flr.Hill Afloat 359215 | | | 128960 | 32311 | | - | |
| barnia 255.1433 24000 53550 - - 273983 Barnia Afloat 35900 34353 - - 443353 Fort Golborne, D.G. G1631 50461 - - 444355 Fort Golborne Maple Leaf 918151 273244 42227 - 45935 1280750 Fort Golborne Maple Leaf 419362 - - - 1489813 Geronts 411825 210354 279921 179619 108173 Margston Richardson No. 1 33511 24014 377 - - 63962 Mingston Richardson No. 1 33511 24014 377 - - 1503737 Tresorts 174133 9051 20005 - - - - 55132 Town Margston Richardson No. 1 137473 9051 200055 744799 - - - - - - - - - - - - - - | | | ~~*3 | 1941 | | - | |
| Barma Afleat 35000 34353 - | | at 3852.5 | coolicoo | (-0 | 140 | | |
| Fort Colborne, D.G. 61681 50461 - 494 667805 Fort Colborne Maple Leaf Afloat 149818 277844 42827 - 149935 1280760 Fort Colborne Maple Leaf Afloat 149818 918905 54723 29350 - 1489818 Coronto 11825 210354 27921 - 179619 1081739 Torcents Afloat 918905 54723 29350 - 04226 1371205 Kingston Mick. Richardson No. 1 53511 24014 377 - - 6902 Kingston Mick. Richardson No. 1 137123 9091 20000 - - 1503737 Freeoott 137123 9091 20000 - - 1503737 Jonninon Elevison Kills 645213 - - - 015213 Jonninon Elevison C.F.R. 154627 - - - 015213 Jonninon Levison C.F.R. 154623 - - - - 192737 Worth Amer.Flove. Ltd. Sorel 1814023 - 41174 - 1855657 - | | | | 53650 | | | |
| Port Colborne Maple Leaf 918151 273844 42827 - 45935 1280760 Port Colborne Maple Leaf Afloat 1459618 - - - 1489318 Coronto 111825 210354 27921 - 179519 1081719 Poronte Afloat 918906 54723 293350 - 104226 1371205 Ringston Richardson No. 1 33511 24014 377 - - 6.992 Ringston Richardson No. 1 33511 24014 377 - - 6.992 Ringston Richardson No. 1 33511 24014 377 - - 6.992 Remotit 1.77433 9051 25000 - - 75439 Montreal 6.15213 - - - 6.15213 - - 6.15213 Jominon Elevator Co. 2491000 185916 95837 - - 55255 North Amer.Flevs. Ind. Sorel 1814053 - - 19737 - 125025 Coront Amer.Flevs. Ind. Sorel 1814053 - | | | | p- 5 | |)(5)(| 440000 |
| Fort Colberne Maple Leaf Afloat 1499818 | | 010094 | | 12857 | | | 1290760 |
| Percento Uligato 210354 279921 179619 1081719 Moreate Afleat 918966 54723 23350 104226 1371205 Mingston Richardson No. 1 33511 34044 377 - - 6962 Mingston Elever Co. 1668787 - - - - - 1508737 Freescott 137123 9051 27009 - - 1508737 Montreal 137123 9051 252522 1365825 566953 - 75832 23095 7.342793 Ogitvie Plour Mills 615213 - - - - 012213 Derivin Mack Elever. Lid. Sorel 1814025 - 41174 - 1857557 Ouebee Hor. Commrs. 1066176 391739 28301 - 1486716 West Saint John, C.P.R. 1254412 1862 41663 - 17142 17142 Saint John - - - 17142 17142 17142< | | | | | | | |
| Porente Afloat 918905 54723 293350 104226 1371205 Kingston Richardson No. 1 33511 34014 377 - - 6/902 Kingston Richardson No. 1 33511 34014 377 - - 6/902 Kingston Richardson No. 1 33511 34014 377 - - 6/902 Kingston Richardson No. 1 33511 34014 377 - - 1503737 Freesott 137123 9051 20000 - - 1503737 Montroal 5518001 434391 1057554 - 23053 7342799 Ogilvire Plour Mills 615213 - - - 015213 Dominion Elevator Co. 299100 185916 95837 - - 015213 Dominion Elevator Co. 299100 185916 95837 - - 197937 Weit Saint John, C.P.R. 154412 1862 41653 - - 19737 Weit Saint John, Elev. Sbb. FORTS 10*0787 1179662 1250643 250195 | | | 210354 | | | 179619 | |
| Kingston Richardson No. 1 33511 34014 377 - - 6/902 Kingston Blev. Co. 1606787 - - - 1505777 Frescott 17743 9071 20000 - 75189 Mant RASTERN ELEVS. LAKE PORTS 25225622 1365823 562963 358332 2519345 Mantroal 5518001 434191 1057554 - 233055 7342799 Optimic Blovator Co. 249100 185916 95837 - - 532853 North Amer. Eleve. Ltd. Sorel 1814083 - 41174 - 1855257 Obece Khr. Commrs. 1.066176 391739 28301 - 1425(16 West Saint John, C.P.R. 154412 1862 41663 - - 19737 West Saint John, Hbr. Comm. 442783 166954 4069 - - 1426(16 Ordel Rast. SLEV. SBD. FORTS 10010767 117962 1250958 250951 13163642 Ordel Rast. SLEV. SBD. FORTS 10010267 117962 1250958 250951 51636422 <td></td> <td></td> <td></td> <td></td> <td></td> <td></td> <td></td> | | | | | | | |
| Freesott 177/33 9051 20000 - 75/89 TUTAL RASTREN ELEVS.LAKE PORTS 25/25/25/2 13/65/25/2 35/63/2 25/1945 Montroal 551001 43/4131 105/75/4 - 23/053 73/42799 Ogilvie Flour Mills 615213 - - 63/213 - - 63/213 Deminion Elevator Co. 240100 185916 95837 - - 53/2557 Oxford Mark Flows 1.06/176 391739 28301 - - 14/26716 West Saint John, C.P.R. 1.51412 1.862 41663 - - 17/142 1/142 Saint John HD.F.R. 1.51412 1.862 41663 - - 17/142 1/142 Saint John - - - 17/142 1/142 1/142 1/142 Saint John - - - - - 17/142 1/142 Saint John - - - - - - 18/2502 1/26/252 1/25/26/3 1/25/25/38/4202 | | | | | 110 | - 8-1 | |
| TYPAN BASTREN BLEVS.LAKE FORTS 25325322 1365825 862963 | Kingston Elev. Co. | | | | | - | |
| Montreal 5618001 434191 1057554 - 233053 7342799 Ogilvie Flour Mills 615213 | | 177438 | | | 7 -0 | and i | and the set of the set |
| Ogilvie Flour Mills 615213 - - 615213 Leminich Elevator Co. 249100 185916 95837 - - 530853 North Amer.Flevs. Ltd. Sorel 1814083 - 41174 - 1855257 Ousbee Hor. Commrs. 1066176 391739 28301 - - 14857257 Ousbee Hor. Commrs. 1056176 391739 28301 - - 14857257 West Saint John, C.F.R. 15412 1862 41663 - - 19737 West Saint John, EBr. Comm. 449119 - - - 17142 17142 Saint John - - - - 17142 17142 17142 Saint John - - - - 17142 17142 Saint John - - - - - 611806 TOTAL RAST. STEV. SBD. FORTS 1067637 1179662 1250373 - 250195 13365432 Othego 765000 - 140246 15336434 10233372 4133673894202 | THE I MARK & FORT AND ADDRESS OF ADDRESS ADDRES | | | | | the designation of the state of the set of t | 26515945 |
| Lominion Elevator Co. 240100 185916 95837 - - 530853 North Amer.Eleva. Ltd. Sorel 1814083 - 41174 - - 1855257 Ouebee Hor. Commrs. 1066176 391739 28301 - - 1485716 West Saint John, C.P.R. 154412 1862 41653 - - 197377 West Saint John, C.P.R. 154412 1862 41653 - - 197377 West Saint John, C.P.R. 154412 1862 41653 - - 197377 West Saint John - - - 17142 17142 17142 Halifar 441783 165954 4069 - - 611806 TOTAL RAST. STEV. SBD. FORTS 10407687 1179662 1253073 - 250195 13.65842 With CUMMITAR IN CEMADA 219149246 15336434 10233972 413367 3894203 249025222 With Cummitar IN CEMADA 219149246 15336434 10233972 413367 3894203 2496366 West Mathe 1 | | | | | | 233053 | |
| North Amer.Elevs. Ltd. Sorel 1814083 - 41174 - 1855257 Ousbee Hor. Commrs. 1066176 391739 28301 - 1486716 West Saint John, C.P.R. 154412 1862 41663 - 197337 West Saint John, C.P.R. 154412 1862 41663 - 197337 West Saint John, C.P.R. 149119 - - 17142 17142 17142 Saint John - - 17142 17142 17142 17142 17142 Falifar 441783 165954 4069 - 611806 TOTAL CHANTLY IN CAMADA 21010767 1170652 1250098 - 250195 13402842 Chicego 786000 - - - 785000 - - 785000 Tallath 110446 - 145218 - - 1249666 Unith Afloat 546047 - - - 785000 Huffaloat 198000 - - - - - Wifschies Afloat | - | | | | B .* | - | |
| Ouebec Hor. Commrs. 1066176 391739 28301 | | | 192312 | | | | |
| West Saint John, C.F.R. 154412 1862 41663 - - 197937 West Saint John, Hbr. Comm. 449119 - - - 449119 Saint John 442783 165954 4069 - - 611306 TOPAT RAST. ELEV. SED. FORTS 1000787 1179662 1250098 - 250195 1340842 TOPAT RAST. ELEV. SED. FORTS 1000787 1179662 1250098 - 250195 1340842 TOPAT RAST. ELEV. SED. FORTS 1000787 1179662 1250098 - 250195 1340842 TOPAT RAST. ELEV. SED. FORTS 1000787 1179662 1250098 - 250195 1340842 TOPAT RAST. ELEV. SED. FORTS 1000787 1179662 1250098 - 250195 1340842 Total GUANTICT IN CAMADA 21919926 1535434 1023372 4133057 394203 2490232 249023 249023 249023 249023 249023 249023 249023 249023 249023 249023 249023 249023 249023 249023 249023 249023 249023 | | | 303730 | | | ** | |
| West Saint John, Hor. Comm. 449119 - - 17142 17142 Saint John - - 17142 17142 17142 Falifar 442783 165954 4069 - 611306 FOPAI RIST. ELEV. SED. FORTS 1000787 1179662 1250098 - 250195 13105842 FOFAL CUANTINT IN CEMADA 210149246 15336434 1023372 413367 3894203 249026222 FOFAL CUANTINT IN CEMADA 210149246 15336434 1023372 413367 3894203 249026222 FOFAL CUANTINT IN CEMADA 210149246 15336434 1023372 413367 3894203 249026222 FofAL CUANTINT IN CEMADA 210149246 15336434 1023372 413367 3894203 249026222 Chicego 786000 - - 1249666 - 1249666 Fulth 1104465 - 145218 - 1249666 Fulth 1104465 - 142000 - - 6610288 Fulfalo Afloat 5786947 - - - 551 | | | | | | - | |
| Saint John | | | | - | 0 1 | | 149119 |
| Halifar Hu1783 165954 4069 - 611806 POMAL PAST. ELEV. SBD. FORTS 10007387 1179662 1250098 250195 13405842 TOTAL QUANTITY IN CAMADA 219149246 15735434 10233972 413367 3894203 249026222 Chicego 786000 - - - 786000 - - 786000 Chicego 786000 - 104460 - 145218 - 1249686 Unlath 1104460 - 120000 - 6610283 Fulfelo 6385375 - 224913 - 6610283 Fulfelo 1938000 - - - 1998000 Maifende 1938000 - - - 1998000 Maifende 10883790 1573243 - 18417033 <tr< td=""><td></td><td></td><td>-</td><td></td><td>-</td><td>17142</td><td></td></tr<> | | | - | | - | 17142 | |
| TOTAL QUANTITY IN CAMADA 219149246 1535434 10233712 413367 2894203 249026222 Chicego 786000 100467 145218 1249686 Uulath Afloat 540000 120000 660000 Buffalo 6385375 224913 6610288 Fuffalo Afloat 5786947 5785947 Buffalo Afloat 5786947 5785947 Buffalo Afloat 5786947 998000 Kilwaubzee Afloat 283000 692000 Kilwaubzee Afloat 283000 692000 Manitowas 352112 35112 35112 TOTAL U.S. LAXE PORTS 15883790 1573243 18417053 Towas 690077 12000 18417053 690047 New York 690077 1429000 1439000 1439000 New York Afloat 1429000 1439000 1439000 1439000 New Orleans 47000 1439000 1439000 147000 Wew Orleans 14000 140000 1439000 147000 <td< td=""><td></td><td></td><td>1.65954</td><td>And in case of the second s</td><td></td><td>•</td><td></td></td<> | | | 1.65954 | And in case of the second s | | • | |
| Chicago 786000 - - 785000 Taluth 110446" - 145218 - 1249686 Wolath Afleat 540000 - 120000 - 660000 Buffalo 6385375 224913 - 6610288 Huffalo Afleat 5786947 - - 5786947 Brie 1998000 - - - 5786947 Rrie 1998000 - - - 5786947 Manitowas - - - - - 575000 Manitowas - - - - - 55112 Total U.S. LAXE PORTS 1588 1990 - 153243 - - 18417033 Total U.S. LAXE PORTS 1588 1990 - 1533243 - - 18417033 Total U.S. ATTANTIC SPD. PORTS 5018047 - - - 4139000 Potal U.S. ATTANTIC SPD. PORTS 5018047 - - 5018047 | | | | manager restor of an abusided of the set (1) (4) are experiment. | | | |
| 110446 110446 145218 1249686 101044 540000 120000 660000 Huffelo 6385375 224913 6610288 Huffelo 6385375 224913 6610288 Huffelo 198000 - - 998000 Huffelo 198000 - - - 998000 Maifeloat 5786947 - - - 998000 Maifeloat 578000 - - - 998000 Maifeloat 283000 - - - 998000 Maifeloat 283000 - - - 975000 Maifewabee Afloat 283000 - - 975000 Maifewabee Afloat 283000 - - 975000 Maifewabee Afloat 1988000 - - - 975000 Maifewabee 198000 - - - 18417033 Mew York Afloat 142000 - - - 4139000 New Orleem | TOTAL QUANTITY IN CEMADA | | 15335434 | 10233972 | 41.3367 | 3894203 | |
| Unluth Afloat 540000 120000 - 660000 Fuffalo 6385375 224913 - 6610288 Fuffalo Afloat 5786947 - - 5786947 Fulfalo Afloat 5786947 - - 5786947 Fulfalo Afloat 5786947 - - 5786947 Fulfalo Afloat 283000 - - - 1998000 Manitores Afloat 283000 - - - 975000 Manitoras - - 35112 - - 35112 FOFALULS. LATE PORTS 15883790 - 1533243 - 18417033 Fork 69007 - - - 690047 - - 142000 New York Afloat 142000 - - - 4139000 Few Orleans 47000 - - - 47000 - 47000 Town Orleans 47000 - - 5018047 - 5018047 -< | 5.0 | | - | | ** | | |
| Huffelo 6385375 224913 6610288 Huffelo 5786947 - 5786947 Brie 1998000 - - 5786947 Brie 1998000 - - - 5786947 Brie 1998000 - - - 1998000 Manitowas - - - 975000 Manitowas - - 35112 - 35112 FOFALUS. LAXE PORTS 15883790 - 1573243 - 18417033 Fow York 690047 - - - 690047 New York Afloat 142000 - - - 4139000 Albeny 4139000 - - - 4139000 Few Orleans 47000 - - - 47000 POLALUS. ATTANTIC SED. PORTS 5018047 - - 5018047 | | | - | | A-13- | | |
| Huffalo Afloat 5786947 - - 5786947 Rrie 1998000 - - - 1998000 Wilgeninge Afloat 283000 - 692000 - 975000 Waltewas - 35112 - 35112 - 35112 107AL U.S. LATE PORTS 15883790 - 1533243 - 18417033 106 York 690047 - - 690047 - 690047 New York Afloat 142000 - - 4139000 - - 4139000 New Orleans 4139000 - - - 47000 - 47000 POTAL U.S. ATTANTIC SED. PORTS 5018047 - - 5018047 - 5018047 | | - | ~ | | - | 6.842 | |
| Brie 1998000 - - 1998000 Wilkwarkee Afloat 283000 692000 - 975000 Warkte vas 35112 - 35112 - 35112 10FAL U.S. LAKE PORTS 15883790 - 1573243 - 18417053 Tee York 690047 - - - 690047 New York Afloat 142000 - - - 4139000 Albany 4139000 - - - 4139000 New Orleans 47000 - - - 47000 Total U.S. ATEANTIC SED. PORTS 5018047 - - 5018047 | | | \$14." | 224913 | 1.0 | 6+6 | |
| Milwardizes Afloat 283000 692000 975000 Manitowad 35112 - 35112 - 35112 TOFAL U.S. LAXE PORTS 15883790 - 1573243 - 18417033 Tew York 690007 - - - 690047 New York Afloat 142000 - - - 690047 New York Afloat 142000 - - - 4139000 Albany 4139000 - - - 4139000 Few Orleans 47000 - - - 47000 Total U.S. ATTANTIC SED. PORTS 5018047 - - 5018047 | | | | ~ | | | |
| Manifordad 35112 35112 FOTAL U.S. LATE PORTS 15883790 1573243 18417033 For Nork 690047 690047 690047 New York Afloat 142000 - - 690047 New York Afloat 142000 - - - 690047 New York Afloat 142000 - - - 4139000 Albany 4139000 - - - 4139000 Few Orleans 47000 - - - 47000 TOTAL U.S. ATLANTIC SRU. PORTS 5018047 - - 5018047 | | | | 692000 | | (19) | |
| LOFAL U.S. LAXE PORTS 15883790 1573243 18417053 New York 690047 690047 690047 New York Afleat 142000 142000 142000 Albany 4139000 - - 4139000 Few Orleans 47000 - - 47000 TOTAL U.S. ATLANTIC SED. PORTS 5018047 - - 5018047 | | 2.000.0 | | - | | 2.4 | |
| Tew York 6900/7 New York Afleat 142000 Albany 4139000 New Orleans 47000 YOTAL U.S. ATLANTIC SED. PORTS 5018047 | | 1.588 3790 | To a subscription of the state | is shall as a provide all the state of a first the state of the | the second s | | |
| New York Afleat 142000 - - 142000 Albany 4139000 - - - 4139000 New Orleans 47000 - - - 4139000 New Orleans 47000 - - - 4139000 New Orleans 5018047 - - - 5018047 | deale give brief and the fact of the fact of the second that a second the sec | 6900%7 | and the second sec | an ang a ang agan a sa in a an ar faran s ang | - | | 690047 |
| Albeny 4139000 4139000 New Orleans 47000 47000 POTAL U.S. ATLANTIC SRU. PORTS 5018047 5018047 | | 142000 | | - | r +8 | | |
| TOTAL U.S. ATLANTIC SND. PORTS 5018047 | Albany | | | - | - | - | |
| | | an announcement and an | 177 | a sold | 1-1 | 1.1 | |
| TOTAD QUANTITY IN STURE 241031063 15355434 11(6(215 41335(3894203 2(2461302 | | the same address of the plant of the last of the same and the same a | | 127/2015 | | 7001007 | |
| | TOTAL QUANTITI AN STURE | 241031005 | .1.)))))+)+ | 17/0/272 | 10001 | 1094203 | 211.401308 |


13 7 ~

- Estimated. A included C.P.R. Elevators, North Transcons. ...7.




Grades of Canadian Grain in Store at Public, Semi-Public and Private Elevators (Head of the Lakes), Interior, Public and Semi-Public, Elevators, Vancouver-New Westminster, Churchill and Victoria Terminal and Eastern Elevators for the week ending February 22,1935.

| CIACLE CHARTER CARE TE C. | | | | | | |
|--|--|--|---|---------------------------------------|---|-------------------------|
| & I Ser | rt William Port Arthur ni-Public i Private | Interior Public and Semi-Public Terminals | Vancouver New West- minster Victoria Elevators, | Eastern Elevators Lake Ports | Eastern Elevators Seaboard Ports | Total |
| WHEAT | | | ushels | | | |
| No. 1 Hard No. 1 Northern | 2,215,881 29,357,305 | 425,048 ² 348,715 | 1,689.520 3,325,802 | 493,252 | 486,293 | 5,309,994 56,425,670 |
| | | | | | | 32,587,949 |
| No. 2 Northern | 21,078,079 | 374,774 | 3,835,009 | 2,267,474 | 5,032,613, | |
| No. 3 Northern | 1,248,298 | 9,462 | 566.571 | 846,584 | 232,437 | 2,903,352 |
| Nc. 4 Northern | 1,220,765 | 11,675 | 771:786 | 771,548 | 117,698 | 2,893,472 |
| No. 5 Wheat | 706,304 | 40,537 | 698, 384 | 981,070 | 419,074 | 2,845,369 |
| No. 6 Wheat | 540, 446 | 355, 318 | 134,390 | 276,916 | 27,726 | 1,334,796 |
| Feed | 32.256 | | 61,236 | - | | 93,492 |
| No. 1 C.W. Durum | 865,351 | | - | 163,992 | 0.03,083 | 1,232,426 |
| No. 2 C.W. Durum | 213,208 | | 1 | 3,068 | - | 216,276 |
| | | - | |),000 | | |
| No. 3 C.W. Durum | 97,925 | - | - | | 7,378 | 105, 303 |
| No. 4 C.W. Durum | 13,455 | - | - | - | - | 13,455 |
| Other Durum | 124,054 | - | - | - | - | 124,054 |
| Other | 1,654,524 | 151,141 | 1,146,543 | 269,122 | 340,533 | 3,561,863 |
| Private Elevators | 26,017 | - | - | | 8+2 | 26,017 |
| TOTAL | 59, 393, 868 | 1 716 670 | 12 229 241 | 25,925,822 | 10.407 887 | 109 673 488 |
| OATS | ,,,,,,,,,,,,,,,,,,,,,,,,,,,,,,,,,,,,,,, | 211201010 | | -),)-),0-2 | | |
| No. 2 C. W. | 819,269 | 195,048 | 58,696 | 230,188 | 40,245 | 1,343,446 |
| | | | | | | |
| No. 3 C. W. | 130,674 | 42,807 | 97,835 | 319,012 | 326,038 | 916,366 |
| Ex. No. 1 Feed | 305:354 | 53,876 | 216,583 | 96,957 | 76,896 | 749.666 |
| No. 1 Feed | 766,978 | 10,794 | 173, 252 | 605, 586 | 430, 314 | 1,926,924 |
| No. 2 Feed | 183,678 | 793 | 14,457 | 26,120 | 165,013 | 390,061 |
| No. 3 Feed | 116,720 | - | - | - | | 116,720 |
| Private Elevators | 38,786 | - | - | | - | 38,786 |
| Other | 265,780 | 307,996 | 113,611 | 90,965 | 141,156 | 920, 508 |
| TOTAL | 2,568.239 | 611.314 | 674,434 | 1, 368, 828 | 1,179,662 | 6.402,477 |
| NEW GRADE BARLEY | E. 700. E 17 | OLL JUT | 011,171 | 2,)00,000 | = <u></u> | 0110-111 |
| | 110 600 | | | | | 118,692 |
| 3 Ex. C.W. 6 Row | 118,692 | - | | - | | 14,621 |
| 3 Ex. C.W. Trebi | 14,621 | - | - | - | - | |
| 3 Ex. C.W. 2 Row | 16,036 | - | | | - | 16,036 |
| 3 C.W. | 2,127,267 | 976 | 30,073 | 515, 389 | 740,065 | 3,413,770 |
| 4 C.W. | 191,875 | 760 | 72,988 | 53,092 | 175,925 | 494,640 |
| 5 C. W. | 261,292 | 2,824 | 44,511 | 10,000 | 124,791 | 443,418 |
| 6 C. W. | 204,111 | 5,340 | 54,692 | | - | 264,143 |
| Private Elevators | 1,133 | - | - | - | - | 1,133 |
| Ûther | 476,926 | 338,086 | 45.005 | 284,482 | 228, 317 | 1, 372, 816 |
| TOTAL | 3,411,953 | 347,986 | 247.269 | 862,963 | 1,269.098 | 6,139,269 |
| PT TRAFFIC AND ADDRESS OF TAXABLE PARTY. | <u></u> | 511,500 | | | -1 -1 -1 | |
| FLAXSEED | | | | | | דונו שדר |
| No. 1 C.W. | 134,571 | 3,876 | - | | | 138,447 |
| No. 2 C.W. | 5,447 | - | 105 | - | - | 5,552 |
| No. 3 C.W. | 5,388 | - | - | | ** | .388 |
| No. 4 C.W. | 1,496 | - | - | - | - | 1,496 |
| Other | 6,479 | - | 51 | 60 | 81 | 6,530 |
| | 153,381 | 3,876 | 156 | _ | | 157,141.3 |
| TOTAL | 20000 |),010 | | | | |
| RYB | 11 050 | |)175 | | | 12,285 |
| No. 1 C.W. | 11,850 | - | 435 | 700 016 | 148,264 | 2,897,749 |
| No. 2 C.W. | 2,370,565 | | 50,904 | 328,016 | | |
| No. 3 C.W. | 122,363 | 164 | - | 28,098 | 98,890 | 249,515 |
| No. 4 C.W. | 18,899 | - | | - | Lat | 18,899 |
| Ergoty | 9,186 | - | - | - | 644 | 9,186 |
| Other | 34,471 | - | - | 2,218 | 3,041 | 39,730 |
| - | and the second sec | - (). | C1 770 | | 250,195 | 3,227,364 |
| FOTAL | 2,567,334 | 164 | 51,339 | 358, 332 | 57002733 | J:221, JU- |
| TOTAL QUANTITY | | | | | 27.206 040 | 105 (00 01) |
| IN STORE | 68,094,775 | 2,680,010 | 13:202:439 | 28,515,945 | 13,106,842 | 129:000,011 |
| | | | And the second se | | | |



| | ~ g ~ | | |
|---|--|--|----------------------------------|
| CANADIAN GRAIN IN STORE - | An other states and a support of the second state of the second states and the second st | and the set of the set | |
| | WHEAT | OTHER GRAIN | IATOT |
| February 22, 1935. | | Bushels | |
| Country Elevators ~ Manitoba | 10,156,124 | 1,285,262 | 11,441,386 |
| Saskatchewan | 51, 590, 016 | 5,3.0,070 | 56 920,085 |
| Alberta. | 76,358,592 | 4,369,273 | 43.227.855 |
| TOTAL | 98.604.732 | 10,934,605 | 109.589.337 |
| Interior Private and Mill | 6,948,560 | 2,965,348 | 9,914,408 |
| Interior Public and Semi-Public Terms | | 963, 340 | 3, 577, 1493 |
| Vancouver - New Westminster | 11, 301, 806 | 973,198 | 12,275,004 |
| Victoria Prince Rupert | 927,435 535,579 | | 927,435 535,579 |
| Churchill | 2,389,404 | | 2,389,404 |
| Fort William and Port Arthur | 59:393,868 | 8,700,907 | 63,094,775 |
| Eastern Elevators - Lake Ports | 25,925, 322 | 2,590,123 | 28,515,945 |
| Hastern Elevators - Seaboard Ports | 10,407,887 | 2,698,955 | 13,106,842 |
| U. S. Lake Ports | 16,383,790 | 1,533,243 | 18,417,033 |
| U. S. Atlattic Seabcard Ports | 5.018.047 | | 5.018.047 |
| 10°AT | 241,051,053 | 31 410,219 | 272,451,302 |
| February 23, 1934. Country Elevators - Manitoba | 10,439,778 | 2,359,308 | 12,849,036 |
| Saskatchewan | 56,089,111 | 6,177,157 | 62,266,268 |
| Alberta | 39,015,650 | 4, 302, 453 | 47, 518, 103 |
| TOTAL | 105, 594, 539 | 12,835,918 | 11.8,431,457 |
| Interior Terminal | 2,458,611 | 719,128 | 2,177,739 |
| Vancouver - New Westminster | 10,539,138 | 752,896 | 11,292,034 |
| Victoria | 932,474 | | 932,474 |
| Prince Rupert | 1,092,150 | L:27, | 1,092,571 |
| Churchill Fort William and Port Arthur | 2,475,779 67,989,692 | 1.2, 281, 325 | 2,475,779 80,271,017 |
| interior Private and Mill | 6,034,637 | 3,214,425 | 9,249,065 |
| Mastern Elevators - Lake Ports | 17.874.285 | 3,200,7145 | 21,075,030 |
| Fastern Flevators - Seaboard Ports | 8,553,487 | 1, 375, 110 | 9,928,627 |
| U. S. Jake Ports | 3,418,513 | (n.) | 3,418,513 |
| U. S. Atlantic Seaboard Ports | 14, 165, 232 | 85,328 | 4,250,560 |
| TCIAI, | 230, 123, 537 | 34,468,329 | 2614,596,866 |
| February 24. 1933. Country Elevators Manitoba | 9,470,866 | 1,910,131 | 11,380,997 |
| Saskatchewan | 64,570,200 | 4,475,331 | 69,045.531 |
| Alberta | 36,790,674 | 3,129,210 | 39-919, 584 |
| TOTAL | 110,831,740 | 9,514,672 | <u>39.919,884</u> 120,346,412 |
| Interior Terminal | 3,199,298 | 91,441 | 3,290,739 |
| Vancouver - New Westminster | 8,372,930 | 1,413,451 | 9,785,333. |
| Victoria Prince Disput | 591,928 | 1,712 | 593,640 301,695 |
| Prince Rupert Churchill | 301,695 | | 2,430,283 |
| Fort William and Port Arthur | 62, 549, 280 | 4.717.771 | 67, 267, 051 |
| Interior Private and Nill | 5, 21.8, 036 | 1,800,341 | 7,018,427 |
| Eastern Elevators - Lake Ports | 16,107,393 | 1,895,215 | 18,002,008 |
| Eastern Elevators - Seaboard Ports | 6,723,512 | 2,651,648 | 9,375,160 |
| U. S. Lake Ports | 6,703,850 | 549 | 6,703,399 |
| U. S. Atlantic Seaboard Ports | 1,982,072 | 544,217 22,631,017 | 2,525,289 |
| February 26, 1932. | <u></u> | | L-11,010,00. |
| Country Elevators- Manitoba | 6,707,117 | 2,218,188 | 8,925,305 |
| Saskatchewan | 43,196,809 | 4,910,517 | 48,107,326 |
| Alberta | 33,282,860 | 4,655,447 | 37,938,303 |
| TOTAL | 83,186,786 | 11,784,148 | 94,970,954 |
| Interior Terminal | 1,329,246 | 908,617 | 2,237,863 |
| Vanceuver Victoria | \$55,535 | 992,610 | 12,290,010 \$55,535 |
| Prince Rupert | 1,110,389 | 104 | 1,110,493 |
| Fort William and Port Arthur | 51, 597, 185 | 13,648,453 | 65,245,638 |
| Interior Private and Mill | 5,539,582 | 2,426,132 | 8,965,724 |
| Eastern Elevators - Lake Ports | 9,805,963 | 1,902,440 | 11,708,403 |
| Bastern Elevators - Seaboard Ports | 5,469,354 | 4,602,491 | 10,071,845 |
| U. S. Lake Ports U. S. Atlantic Feeboard Ports | 11,689,588 3,238,852 | 3,073,323 | 14,762,911 3,340,381 |
| OF NE STORATE R SECOND C SOLES | J. C. 30 0 0 0 5 2 | | J1 JTV 8 35- |
| TOTAL | 186, 119, 880 | 39,439,794 | 225, 559, 674 |
| a for the second report which is the strangeneous of the second device in the second device in the second | | | |


~ 9 m



| RECE | NIPTS AND SHIP IN THE | | RAIN BY CLA NG FEBETARY | | AT ORS | |
|---|-----------------------------|---|-----------------------------------|-----------------|-----------------|---------------------------------|
| | WHEAT | OATS | BARLEY Bushe | FLAXSEED 1 s | RYE | TOTAL |
| Receipts - Rail Shipments - Rail | 2,234,890 | 696,433 | ORS. WESTER 115,304 196,545 | | 2,253 17,641 | 3,051,289 2,845,723 |
| | INTERIOR | PUBLIC ANT | SENI-PUBLI | C TERMINALS | | |
| Receipts - Rail Shipments - Rail | 5,681 172,188 | 20,817 12,372 | 16,452 | 1,255 3 | - | 44,205 184,563 |
| | VANCOU | VER - NEW | WESTMINSTER | ELEVATORS | | |
| Receipts - Rail Shipments - Vessel Rail | 922,955 981,471 1,100 | 115,912 147 | 2,042 65,866 1,666 | - | 392 | 1,059,679 1,047,484 2,766 |
| | | PRINCE BU | PERT ELEVAT | OR | | |
| Receipts - Rail Shipments - Vessel | 13:793 399,477 | | 66 66 | - | 1 | 13,793 399,477 |
| PUBLIC AL | D PRIVATE TEP | MINAL ELEV | ATCRS FORT | WILLIAM AND | PORT ARTHU | R |
| Receipts - Rail Shipments - Rail | 466,407 1,841 | | 20,459 | 617 1,206 | - | 537,061 37,538 |
| | TUTE | PIOR PRIVA | TE AND MILL | ELEVATORS# | | |
| Receipts - Rail Shipments - Rail | 671,670 | 135,717 190,613 | | 3,286 6,429 | - 98 | 897,650 1,013,403 |
| | EASTE | RN ELEVATO | RS - GEORGI | AN BAY PORTS | | |
| Receipts - Vessel | and day propriet of the | are the second that the species second of | Nil | | | |
| Shipments - Rail Local and Mill | 598,200 115,167 | 20,704 13,375 | 7,491 | - | 1,747 | 618,904 137,780 |
| | | LOWER J | AKE PORTS | | | |
| Receipts - Mail | 4,000 | 1,832 | 3,802 | _ | - | 9,684 |
| Shipments - Rail Local and Mill | 105, 541, 68, 659 | 10,848 | 1,468 6,069 | - | 6,613 | 124,473 89,936 |
| | | ST. LAWREN | ICE PORTS | | | |
| Receipts - Rail | 108,622 | 192 | | _ | - | 108,814 |
| Shipments - Rail Local and Mill | 133,641 | 46.331 | 49,013 | - | - | 133,641 222,611 |
| | | STABO. | RD PORTS | | | |
| | 10 220 | | | | 10 | 42,139 |
| Receipts - Vessel Rail | 42,139 165,870 | 14,397 | 8,333 | - | - | 188,600 |
| Shipments - Vessel Local and Mill | 979:153 | 14,572 676 | 16,651 | Ξ | - | 1,011,076 676 |
| | | TOTAL EAS | TERN ELEVATO | DRS | | |
| Receipts - Vessel | 42,139 | 1.00 | - | - | - | 42,139 |
| Rail Shipments - Vessel | 979,753 | 16,471 14,672 | 12,135 16,651 | - | - | 307,098 1,011,076 |
| Rail Local andVill | 837,385 311,093 | 31,552 | 1,468 | - | 6,613 1,747 | 877,018 451,003 |
| # Week ending Febru | | 12022- | 0010 | | | |

~ <u>10</u> ~

Week ending February 15, 1935.



STOCKS OF UNITED STATES GRAIN IN CANADA AT FEBRUARY 22, 1935.

| | WHEAT | | BARLEY 1 s h e | | CORN | TOTAL |
|---------------------------|-----------|---------|-------------------|-----|-----------|-----------|
| Depot Harbour | | 34,076 | - | | 1,238,436 | 1,272,512 |
| Midland Aberdeen | - | 47,491 | - | - | 109,604 | 157.095 |
| Midland Grain | - | - | _ | - | 401,452 | 401, 452 |
| Collingwood Terminal | - | _ | | - | 1,273,450 | 1,273,450 |
| Collingwood C.N.R. | | ~ | _ | - | 84,505 | 84,505 |
| Owen Sound, G.L. | 200,292 | | - | - | 1,023,477 | 1,223,769 |
| Goderich Elev. Co. | 848.618 | - | - | | 756, 383 | 1,605,001 |
| Sarnia | - | - | - | | 117,277 | 117,277 |
| Port Colborne, D.G. | - | | - | - | 262,949 | 262,949 |
| Port Colborne Maple Leaf | - | - | - | - | 1,604 | 1,604 |
| Toronto | - | - | - | - | 200,350 | 200,350 |
| Montreal Harbour Commrs. | | | | | | |
| Nos. 1, 2 and B. | 5 | - | - | 366 | 57,024 | 57,392 |
| TOTAL | 1.048.912 | 81,567 | | 366 | 5,526,511 | 6,657,356 |
| Same period previous year | | 312,643 | - | 366 | 8,083,827 | |

RECEIPTS AND SHIPMENTS OF UNITED STATES GRAIN IN CANADA FEBRUARY 22, 1935.

| | RECE | IPTS | SHIPM | ENTS |
|------|-------|-----------|-----------|-----------------|
| | Water | Rail | Water | Rail |
| | | GEORG IAN | BAY PORTS | |
| Oats | - | - | - | 4,000 |
| Corn | - | ener | | 4,000 30,276 |
| | | LOWER L | AKE PORTS | |
| Corn | - | | - | 15,086 |


STOCKS OF FOREIGN CORN IN CANADA AT FEBRUARY 22, 1935.

| | ARGENTINE CORN | SOUTH AFRICAN CORN | TOTAL CORN |
|--------------------------------|---------------------------|-----------------------------------|---------------------------|
| Port Colborne, M.L. Toronto | \$ 8,169 53,182 | 100,265 34,223 | 188,434 87,405 |
| Kingston, J.R. Prescott | - | 7,15 2 9,075 628,399 | 7,152 9,075 628,399 |
| Montreal Dominion Elev. Co. | - | 1,999 7,001 | 1,999 |
| Sorel Quebec Saint John | | 392, 197 215, 365 | 392,197 215,365 |
| Halifax | | 1,028,863 | 1,028,863 |
| TOTAL Same period previous | 141,351 year 1,384,577 | 2,424,539 84,368 | 2,565,890 1,468,945 |

RECEIPTS AND SHIPMENTS OF FOREIGN CORN IN CANADA FOR THE WEEK ENDING FEBRUARY 22, 1935.

| | ARGENTIN | IE CORN | SOUTH AFRICAN CORN | | |
|--------------------|---------------|-------------------|--------------------|-----------|--|
| | Receipts | Shipments Bush | Receipts els | Shipments | |
| Lower Lake Ports | - | 6,014 | - | 3,591 | |
| St. Lawrence Ports | STATE COMPANY | | - | 11,200 | |
| Seaboard Ports | - | - | - | 33,100 | |

- 11 -



| STOCKS, | RECEIPTS | AND | SHIPM | ENTS | OF THE | COUNTRY | ELEVA' | FORS | IN | THE | WESTERN | |
|---------|----------|--------|-------|------|--------|---------|--------|------|----|-----|---------|--|
| | DIVISI | I NO I | N THE | WEEK | ENDING | FEBRUAR | RY 15, | 1935 | 5. | | | |

| | WHEAT | OATS BARLEY FLAXSEED RYE TOTAL Bushels |
|--|---------------------------------------|--|
| MANITOBA | | |
| In Store, previous week Receipts TOTAL | 10,090,490 117,116 10,207,606 | 509,550653,65631,362138,54411,423,60216,49337,36723105171,104526,043691,02331,385138,64911,594,706 |
| Shipments In Store | 61,096 10,146,510 | 37,44349,874-2,317150,730488,600641,22731,385136,33211,444,054 |
| SASKATCHEWAN | | |
| In Store, previous week Receipts TOTAL | 51,316,128 815,510 52,131,638 | 3,725,5181,045,162184,124353,36156,624,293256,83929,3891,8471,4781,105,0633,982,3571,074,551185,971354,83957,729,356 |
| Shipments In Store | 653,794 51,477,864 | 229,522 74,864 10,859 11,982 981,021 3,753,835 999,687 175,112 342,857 56,749,355 |
| ALBERTA | | |
| In Store, previous week Receipts TOTAL | 36,923,632 1,302,264 38,225,896 | 3,319,774733,01226,556187,47641,190,450423,10148,5485396701,775,1223,742,875781,56027,095188,14642,965,572 |
| Shipments In Store | 1,233,204 36,992,694 | 405,61771,80723,3421,713,9723,337,258709,75327,093184,80441,251,602 |

TOTAL RECEIPTS AT COUNTRY ELEVATORS AND PLATFORM LOADINGS# IN THE PERIOD AUGUST 1, 1934 TO FEBRUARY 15, 1935.

| | WHEAT | OTHER GRAIN Bushels | TOTAL |
|-------------------------|-------------|------------------------|-------------|
| Manitoba | 27,150,336 | 9,677,404 | 36,827,740 |
| Saskatchewan | 80,388,457 | 14,670,20 8 | 95,058,665 |
| Alberta | 74,596,908 | 13,756,409 | 88,353,317 |
| Total 1934 - 1935 | 182,135,701 | 38,104,021 | 220,239,722 |
| Same period 1933 - 1934 | 176,945,178 | 34,288,372 | 211,233,550 |


Platform Loadings to February 14, 1935.

en 2° e Contrary Barrows (Contrary Contrary Contrary) (Contrary Transform) Contrary Barrows (Contrary Contrary) (Contrary Contrary Contrary)

| | | | ine series of the series of th |
|--|--|--------------|--|
| | | | |
| | | | |
| | | | |
| | | | |
| | | | and the second second |
| | | | |
| | | | |
| | | | Mangaran Seren (1997) an an Allin an Anna an A |
| | | | |
| | | | |
| 1997 - 199 1997 - 199 | eren dir soorned. Seriese en dege der | | |
| | · · · · · · · · · · · · · · · · · · · | | |
| 1.1.1.1.1.1 | | 8 | |
| | | | |
| | | | Ender. |
| | - 1. Files 54 | - A Pres | $ \begin{array}{c} \left\{ g_{2}^{2} - \mu^{2} e^{i \theta_{1}} + \mu^{2} e^{i \theta_{2}} \right\} \\ \left\{ g_{2}^{2} - \mu^{2} \left\{ \xi_{2}^{2} + e^{i \theta_{2}} \right\} \right\} \end{array} $ |
| service is at an even of the second of the s | | a fit marked | |

- 13 -INTERIOR TERMINAL ELEVATORS

| | WHEAT | OATS | BARLEY Bushe | FLAXSEED 1 s | RYE | TOTAL |
|------------------------------------|--------------------|-------------------|-------------------|-----------------|-----|--------------------------|
| ALGARY | 100 | | | | | |
| n Store, previous week leceipts | 400,963 | 101,536 | 323,852 16,452 | - | - | 826.351 18.459 |
| TOTAL | 400,963 | 103, 543 | 340, 304 | - | - | 844,810 |
| hipments - Rail in Store | 14,645 386,318 | 7,074 96,469 | 340, 304 | 1 | - | 21,719 823,091 |
| DMONTON | | | | | | |
| n Store, previous week | 477,684 | 315,714 16,884 | 7,523 | - | - | 800,921 20,060 |
| eceipts TOTAL | 3,176 480,860 | 332,598 | 7,523 | - | - | 820,981 |
| hipments - Rail n Store | 142,338 338,522 | 5,298 327,260 | 7,523 | - | 1 | 147,636 673,305 |
| ETHBRIDGE | | | | | | |
| a Store, previous week | 447,476 | - | Nil | - | ** | 447,476 |
| eceipts TOTAL | 447,476 | - | NIL | - | - | 447.476 |
| Shipments - Rail In Store | 1,993 445,483 | 1 | - | : | - | 1,993 445,483 |
| 100SE JAW | | 1 | | | | |
| In Store, previous week | 381,062 | 101,553 | - Nil | 1.334 | 164 | 484,113 |
| leceipts TOTAL | 381,062 | 101, 553 | - | 1,334 | 164 | 484,113 |
| Shipments - Rail In Store | 5, 645 375, 417 | 101,553 | 1 | 1,334 | 164 | 5 ,645 478,468 |
| SASKATOON | - | | | | | |
| In Store, previous week | 175,992 | 84,913 1,966 | 159 | 1,290 1,255 | - | 262,354 |
| Receipts TOTAL | 2,505 | 86,879 | 159 | 2,545 | - | 268,080 |
| Shipments - Rail In Store | 7,567 170,930 | 86,032 | 159 | 2,542 | - | 7,567 259,663 |
| CHURCHILL | | PUBLIC | TERMINAL | | | |
| In Store, previous week | 2,389,404 | - | - Nil | - | - | 2,389,404 |
| Receipts TOTAL | 2,389,404 | - 1 | N11 - | - | | 2,389,404 |
| Shipments- Vessel In Store | 2,389,404 | _ | Nil- | - | - | 2,389,404 |




STOCKS, RECEIPTS AND SHIPMENTS OF THE PACIFIC COAST ELEVATORS IN THE WEEK ENDING FEBRUARY 22, 1935.

| | | WHEAT | OATS | BARLEY Bushel | | RYE | TOTAL | | |
|---|------|-------------------------------------|-------------------------------|------------------------------|----------|-------------|---------------------------------------|--|--|
| VANCOUVER - NEW WESTMINSTER | | | | | | | | | |
| In Store, previous Receipts TOTAL | week | 11,364,607 922,955 12,287,562 | 562,240 115,912 678,152 | 297,746 20,420 318,166 | | 392 | 12,277,196 1,059,679 13,336,875 | | |
| Shipments - Vessel Rail In Store | | 981,471 1,100 11,301,806 | 147 674,434 | 65,866 1,666 247,269 | - 156 | - 51,339 | 1,047,484 2,766 12,275,004 | | |
| PRINCE RUPERT | | | | | | | | | |
| In Store, previous Receipts TOTAL | week | 921,262 13,793 935,055 | 87 - 87 | | | | 921,349 13,793 935,132 | | |
| Shipments - Vessel In Store | | 399,477 535,579 | - | Ę | - | - | 3 99,477 535, 5 79 | | |
| VICTORIA | | | | | | | | | |
| In Store, previous Receipts | week | 927,435 | - | - Nil | - | | 927,435 | | |
| TOTAL | | 927,435 | - | | - | - | 927,435 | | |
| Shipments - Vessel In Store | | 927,435 | - | Nil - | - | - | 927, 435 | | |

DAILY AND WEEKLY AVERAGE PRICES OF WHEAT IN THE WESTERN DIVISION IN THE WEEK ENDING FEBRUARY 23, 1935.

| | Feb. | Feb. | Feb. | Feb. | Feb. | Feb. | Weekly |
|----------------|-------------|------|------|------|------|------|-------------|
| | 18 | 19 | 20 | 21 | 22 | 23 | Average |
| | ¢ | ¢ | ¢ | ¢ | ¢ | ¢ | ¢ |
| No. 1 Hard | 80 5 | 80.5 | 79.9 | 80.1 | 80.1 | 80 | 80.2 |
| No. 1 Northern | 80 | 80 | 79.3 | 79.6 | 79.6 | 79.5 | 79.7 |
| No. 2 Northern | 71,7 | 71.7 | 71.1 | 71.3 | 71.3 | 71.2 | 71.4 |
| No. 3 Northern | 70 | 70 | 69.3 | 69.3 | 69.3 | 69.2 | 69.5 |
| No. 4 Northern | 68 | 68 | 67.3 | 67.6 | 67.6 | 67.2 | 67.5 |
| No. 5 | 62.7 | 62.7 | 62.1 | 62.3 | 62.3 | 62.2 | 62.4 |
| No. 6 | 57.5 | 57.5 | 56.9 | 57.1 | 57.1 | 57 | 57.2 |
| Feed | 57.5 | 57.5 | 56.9 | 57.1 | 57.1 | 57 | 57.2 |
| Track | 80.2 | 50.2 | 79.6 | 79.9 | 79.9 | 79.7 | 79.9 |

(Basis Vancouver, B. C.)



DAILY AND WEEKLY AVERAGE PRICES OF GRAIN Week ending February 23, 1935. WESTERN DIVISION

(Basis Fort William and Port Arthur)

| (E | lasis Fort | William | and Port | Arthur) | | | |
|------------------------------|----------------|----------------|----------------|---------------|----------------|----------------|---------------|
| | Feb. | Feb. | Feb. | Feb. | Eeb. | Feb. | Weekly |
| | 18 | 19 | 20 | 21 | 22 | 23 | Average |
| | \$ ¢ | \$ ¢ | \$ ¢ | \$ ¢ | \$ ¢ | \$ ¢ | \$ ¢ |
| WHEAT | - | | | | | | - |
| No. 1 Man. Hard | . 807 | .807 | . 801 | . 803 | .803 | .802 | . 804 |
| No. 1 Man. Northern | .802 | . 802 | • 797 | . 80 | .801 | .80 | . 80 |
| No. 2 Man. Northern | .772 | • 773 | .767 | .77 | .771 | •77 | .771 |
| No. 3 Man. Northern | .727 | .727 | .721 | .723 | . 723 | .722 | .724 |
| No. 4 Man. Northern | •69 •615 | .69 | .609 | .611 | . 616 | .615 | .613 |
| No. 5 No. 6 | .605 | .605 | .609 | .611 | .611 | .61 | .609 |
| Feed | • 595 | • 595 | • 599 | .601 | .601 | .60 | • 599 |
| Rejected No. 1 Northern | .695 | .695 | .689 | .691 | .691 | .69 | . 692 |
| No. 2 Northern | .675 | .675 | .659 | .671 | .671 | .67 | .672 |
| No. 3 Northern | .65 | .65 | .643 | . 646 | . 646 | .645 | .647 |
| Tough No. 1 Hard | .777 | .777 | .771 | .775 | .776 | •775 | .775 |
| No. 1 Northern | •777 | •777 | .772 | . 775 | • 7,76 | • 7,75 | . 775 |
| No. 2 Northern | • 745 | .746 | .74 | .742 | .743 | .742 | • 743 |
| No. 3 Northern | . 697 | . 697 | .691 | . 693 | . 693 | .692 | . 694 |
| Smutty No. 1 Hard | •735 | •735 | .729 | . 731 | . 731 | • 73 | .732 |
| No. 1 Northern | • 735 | • 735 | .729 | .731 | .731 | • 73 | .732 |
| No. 2 Northern | .70 | .70 | .693 | .696 .666 | • 696 • 666 | .695 .665 | •697 •667 |
| No. 3 Northern | .67 .905 | .67 .905 | .899 | .901 | .901 | .90 | .902 |
| Durum No. 1 No. 2 | .905 | .905 | .849 | . 851 | .901 | .90 | .852 |
| No. 3 | •795 | .795 | .789 | . 791 | .791 | .79 | .792 |
| A. R. W. No. 1 | .725 | . 725 | .719 | .721 | . 721 | .72 | .722 |
| No. 2 | . 705 | .705 | .699 | .701 | .701 | .70 | .702 |
| No. 3 | .685 | .685 | .679 | .681 | .681 | .68 | .682 |
| OATS | her | 1.07 | hor | 100 | 107 | 107 | har |
| No. 2 C. W. | .427 | .427 | .425 | .422 | .423 | .423 | .425 |
| No. 3 C. W. | .362 | . 362 | • 36 | · 357 | • 359 • 353 | · 359 | • 36 • 355 |
| Ex. No. 1 Feed No. 1 Feed | • 357 • 342 | • 357 • 342 | • 355 • 34 | .352 | • 339 | • 353 • 339 | • 355 |
| No. 2 Feed | .332 | .332 | .33 | .327 | .329 | .329 | •33 |
| No. 3 Feed | . 302 | . 302 | . 30 | .297 | . 299 | .299 | .30 |
| BARLEY (NEW GRADE) | .). | | | | | | |
| 2 Row | .565 | .562 | . 556 | - 553 | . 553 | .549 | .556 |
| 6 Row | . 825 | . 822 | .816 | . 813 | .813 | .809 | .816 |
| Trebi | .486 | .483 | .477 | .476 | .476 | .471 | .478 |
| No. 3 C. W. | .486 | . 483 | .477 | .476 | .476 | .471 | .478 |
| No. 4 C. W. | .44 | .437 | .431 | .429 | .429 | .423 | .432 |
| No. 5 C. W. | .425 | .422 | .416 | .413 | .413 | .409 | .416 |
| No. 6 C. W. | .415 | .412 | .406 | .403 | .403 | • 399 | .406 |
| RYE No. 1 C. W. | . 527 | . 523 | . 519 | . 516 | .517 | . 513 | .519 |
| No. 2 C. W. | .527 | . 523 | . 519 | .516 | .517 | .513 | .519 |
| No. 3 C. W. | .487 | .482 | .477 | .475 | .475 | .471 | . 478 |
| Rejected No. 2 C. W. | .447 | .442 | .437 | -435 | .435 | .431 | .438 |
| No. 4 C. W. | .437 | . 432 | .427 | .425 | .425 | .421 | .428 |
| Rejected for Ergot | .437 | .432 | .427 | .425 | .425 | .421 | .428 |
| FLAXSEED | | - 10- | | - 10 | 2 102 | | i lioli |
| No. 1 C. W. | 1.43 | 1.425 | 1.417 | 1.42 | 1.425 | 1. 386 | 1.424 |
| No. 2 C. W. | 1.39 1.25 | 1.385 | 1.377 1.237 | 1.24 | 1.245 | 1.246 | 1.244 |
| No. 3 C. W. No. 4 C. W. | 1.25 | 1.245 | 1.237 | 1.24 | 1.245 | 1.246 | 1.244 |
| | | | TARIO - | | - | | |
| Wheat, good Milling | .92 | .92 | .92 | .92 | ·92 ·34 | ·92 ·34 | .92 |
| Oats | • 34- | • 34- | • 34- | .34 | | • 34 | . 34- |
| | • 37 | • 37 | • 37 | | • 37 | • 37 | - 37 |
| Malting Barley | • 70- | . 70- | . 70- | • 70-• 711 | • 70-• 71 | .70- | • 70 |
| Intonio Com | .74 | • 74 | .74 | .74 | . 74 | .74 | .74 |
| Ontario Corn | .68 | . 68 | .00- | .68 | .68 | .68 | .68 |
| Bre | .00 | .00 | . 52- | .52- | .52- | .52- | . 52- |
| Rye | .57 | • 57 | • 57 | .57 | • 57 | • 57 | • 57 |
| Barley | .46- | .46- | .46- | .46- | .46- | .46- | .46- |
| ar cha = "g | .48 | ,48 | ,48 | .48 | .48 | 48 | .48 |
| Buckwheat | .43- | | - 43 | .43- | .43- | .43- | .43- |
| | .44 | . 44 | .44 | .44 | .44 | .44 | . 44 |
| F.O.B. Shipping Point | | ~ | 15 | | | | |
| | | | | | | | |

