

CANADA

DEPARTMENT OF TRADE AND COMMERCE

DOMINION BUREAU OF STATISTICS

.. AGRICULTURAL BRANCH

Vol. 18

No. 49

CANADIAN GRAIN STATISTICS

Week ending

JULY 8, 1938

[Records for Western Inspection Division supplied by Board of Grain Commissioners for Canada]

Published by Authority of the HON. W.D. Euler, M.P.,
Minister of Trade and Commerce.

OTTAWA

1938

I N D E X

Goneral Summary	1 -	6a
Canadian Grain in Store by Elevators	7	
Canadian Grain in Storo by Grades	8	
Comparative Statement of Grain in Store	9	
Receipts and Shipmonts of Canadian Grain	10	
United States Grain in Store, Receipts and Shipments	11 -	12
Receipts, Shipments and Quantities in Store at Interior Terminal Elevators	12	(0)
Receipts, Shipments and Quantities in Store at Country Elevators, Western Division and Platform Loadings	13	
Receipts, Shipments and Quantitios in Store at Pacific Elevators, and Vancouver Prices	14	
Daily and Weekly Average Prices of Grain at Fort William and Toronto for the week ending July 9, 1938	15	
Receipts and Shipments at Fort William and Port Arthur, June, 1938	16	
Inspections, Eastern Division, Juno 1938	17 -	18
Inspections, Wostern Division, June 1938 19 -	20 -	21
Receipts and Shipments of Canadian Grain at Country Elevators and Platform Loadings also in Interior, Vancouver-New Westminster and Churchill Elevators, month of June 1938	3 - 2	4 - 25
Exports of Grain by Canadian Ports of exit, June 1938	26	
Exports of Grain by Canadian Ports and Flaxseed by Ports of exit, June 1938	27	
Exports of Bran, Oatmeal and Rolled Oats and Corn by Canadian Ports of exit. June 1938	28	

DEPARTMENT OF TRADE AND COMMERCE DOMINION BUREAU OF STATISTICS - CANADA AGRICULTURAL BRANCH

(Issued July 14, 1938)

Dominion Statistician:

Chief, Agricultural Branch:

Assistant Chief, Agricultural Branch:

R. H. Coats, LL.D., F.R.S.C., F.S.S. (Hon.)

T. W. Grindley, Ph.D.

W. Dougan.

WHEAT STOCKS IN STORE

Canadian wheat in store for the week ending July 8, 1938 decreased 1,443,527 bushels as compared with the previous week and decreased 16,137,607 bushels when compared with the corresponding week in 1937. The amount in store was reported as 24,462,579 bushels compared with 25,906,106 bushels for the previous week and 40,600,186 bushels for the week ending July 9, 1937. The stocks of 24,462,579 bushels include 10,043,719 bushels of Durum wheat.

CANADIAN WHEAT IN THE UNITED STATES

Canadian wheat in the United States amounted to 566,000 bushels, a decrease of 275,000 bushels from the previous week when 841,000 bushels were reported. Canadian wheat is located at the following ports: Buffalo 230,000; New York 62,000; Erie 278,000 and Albany 271,000 bushels. Decreases are shown in the stocks at Buffalo of 59,000; Erie 4,000; New York 48,000 and Albany 164,000 bushels.

For the same week a year ago, Canadian wheat in the United States amounted to 5,006,614 bushels distributed as follows: Duluth 554,614; Chicago 7,000; Buffalo 930,000; Albany 1,005,000; New York 2,403,000 and Erie Canal 107,000 bushels.

United States wheat in Canada amounted to 572,635 bushels for the above week while for the corresponding week last year 59,140 bushels of United States grain were in store.

CANADIAN WHEAT IN CANADA

The wheat stocks in the elevators in Canada for the week ending July 8, 1938 were 23,896,579 bushels compared with 25,043,383 bushels for the previous week and 40,600,186 bushels for the corresponding week last year.

Stocks of wheat in Canadian elevators are located as follows: Western Country Elevators 3,858,000; Interior Terminals 1,781,479; Vancouver-New Westminster 501,653; Churchill 11,820; Fort William and Port Arthur 7,905,777; Eastern Elevators, Lake and Seaboard Ports 5,276,904 and 2,224,621 bushels respectively.

Decreases are shown in the stocks from those of the previous week at the following elevators: Western Country Elevators 709,000; Interior Public and Semi-Public Elevators 300; Vancouver-New Westminster 131,000; Eastern Elevators, Lake and Seaboard Ports 701,784 and 378,129 bushels respectively. Increases took place at the following elevators: Interior Private and Mill 232,000 and Fort William and Port Arthur 252,463 bushels.

Wheat in rail transit amounted to 1,836,993 bushels and the amount in transit on the Lakes was 499,332 bushels for the week ending July 8, 1938 compared with 3,275,884 and 646,226 bushels respectively for the same period last year.

PRIMARY MOVEMENT

Wheat marketings in the Prairie Provinces for the week ending July 8, 1938 amounted to 931,830 bushels, an increase of 234,459 bushels over the previous week when 697,371 bushels were marketed. During the corresponding week a year ago, the receipts were 978,991 bushels. By provinces, the receipts for the week ending July 8, 1938 were as follows; figures within brackets being those for 1937: Manitoba 159,555 (99,802); Saskatchewan 323,219 (446,167); Alberta 449,056 (433,022) bushels. Marketings in the three Prairie Provinces for the forty-nine weeks from August 1, 1937 to July 8, 1938 as compared with the same period in 1937 were as follows, figures within brackets being those for 1937: Manitoba 37,891,224 (20,447,094); Saskatchewan 27,055,454 (90,430,670); Alberta 58,457,776 (52,916,629) bushels. For the forty-nine weeks ending July 8, 1938 and July 9, 1937, 123,404,454 and 163,414,342 bushels respectively were received from the farms.

The control of the co all forms the state and other are and it is an an and The server of a primary conjunction of the server of the s There were the part absence of the second se The Company of the Co The Date of The Line of the Communication of the Co honor of services of the servi

OVERSEAS EXPORT CLEARANCES AND IMPORTS OF WHEAT INTO THE UNITED STATES

During the week ending July 8, 1938 the overseas export clearances of wheat amounted to 1,486,499 bushels while imports into the United States for consumption and milling in bond were 19,000 bushels. The total is 1,505,499 bushels as compared with 1,042,315 bushels for the previous week, a decrease of 463,184 bushels, and when compared with the same period in 1937, a decrease of 388,410 bushels.

Clearances by ports for the weeks ending July 8, 1938 and July 9, 1937 and imports into the United States for consumption and milling in bond were as follows (in bushels):-

Overseas Clearances	Week ending July 8, 1938	Week ending July 9, 1937
Montreal Sorel	1,319,152	1,487,789
Vancouver-New Westminster United States Ports	114,667 52,680	25,000 119,120
TOTAL	1,486,499	1,631,709
Imports into the United States		
For consumption and milling in bond for re-export	19,000	262,000
Total Overseas Clearances and		
United States Imports	1,505,499	1,893,909

The following table shows the export clearances of Canadian wheat by ports from August 1, 1937 to July 8, 1938 along with comparative figures for the same period in 1936-37 and imports into the United States for consumption and milling in bond (in bushels):

Overseas Clearances	1937:-38	1936-37
Montreal	34,112,896	45,548,347
Sorel	3,290,062	14,328,389
Three Rivers	922,297	6,637,299
Quebec	496,087	2,482,572
Saint John, N.B.	8,712,712	8,375,898
Halifax	159,968	1,855,471
Fort William and Port Arthur	114,375	571,371
Churchill	603,982	4,293,501
Vancouver-New Westminster	9,620,979	31,896,453
Prince Rupert	910,939	562,613
United States Ports	13,499,222	23,080,122
TOTAL	* 72,443,519	139,632,036
Imports into the United States		
For consumption and milling in bond		
for re-export	2,193,387	42,660,397
Total Overseas Clearances and		

*Includes 11,266,118 bushels Durum wheat cleared from Canadian and United States Atlantic Seaboard Ports.

United States Imports to Date

74,636,903

182,292,433

The accumulated totals of imports of wheat into the United States for consumption and milling in bond are adjusted at the end of the month, due to the fact that the United States Department of Domestic and Foreign Commerce revises their weekly figures on a monthly basis.



- 2 -

INTERNATIONAL TRADE

The following table shows the world shipments of wheat and wheat flour for the first forty-nine weeks of the present crop year. (Broomhall's figures).

Week	North	Angentine	Australia	Russia	Danuha	India	Other	Total
ending	America	Argentina	Australia	Russia	Danube	India	Other	TOTAL
			(Thousand					
Aug. 7, 1937	2,512	888	1,808	184	688	680	280	7,040
14	2,560	880	1,472	-	880	336	416	6,544
21	4,072	856	920	88	1,192	352	192	7,672
28	2,848	968	1,440	456	1,712	248	160	7,832
Sept. 4	2,160	992	840	768	960	928	56	6,704
11	2,128	888	944	1,680	1,264	456	112	7,472
. 18	2,904	560	376	1,280	1,984	64	24	7,19
25	3,024	408	1,184	1,416	2,056	472	416	8,97
Oct. 2	3,312	1,144	704	1,768	1,728	200	400	9,25
9	4,048	1,216	904	_		552	184	11,58
				2,504	2,176			_
16	4,400	368	2,016	1,896	1,952	88	200	10,92
23	3,568	1,072	1,104	1,480	2,352	424	80	10,08
30	4,704	256	1,712	3,632	1,408	216	-	11, 92
Nov. 6	4,888	216	1,760	3,600	872	296	24	11,65
13	5,368	-	1,896	2,120	2,664	48	48	12,14
20	5,360	1,016	936	1,832	1,624	544	24	11,33
27	5,304	128	968	1,680	1,056	-	16	9,15
Dec. 4	6,360	368	2,872	960	1,600	168	-	12,32
11	3,592	408	1,472	1,240	1,496	4 80	16	8,70
18	4,128	1,072	2,064	1,128	504	120	16	9,03
25	4,816	1,912	2,192	320	608	360	8	10,21
Jan. 1, 1938	3,080	1,112	3,168	-	928	160	_	8,44
8	3,568	1,056	808	1,616	808	100		7,85
15	4,096	1,656	3,592	288	552	192		10,37
				760	672	176	24	10,43
22	3,832	2,504	2,464			110		
29	3,608	2,192	3,184	464	1,248	-	24	10,720
Peb. 5	3,704	3,016	2,176	456	1,440	200	7.04	10,99
12	3,864	2,216	3,464	296	784	96	184	10,90
19	4,352	3,480	3,448	-	768	440	232	12,28
26	3,600	3,304	3,888	128	1,064	296	264	12,54
March 5	3,320	2,576	3,040	80	1,016	112	336	10,48
12	2,408	2,216	4,528	232	768	-	424	10,57
19	3,624	1,968	3,856	816	1,088	80	256	11,68
26	3,392	1,248	2,416	696	1,032	288	192	9,26
April 2	2,416	1,680	4,184	272	800	128	208	9,68
9	1,456	1,032	4,520	1,440	864	104	224	9,64
16	2,488	1,888	6,016	736	848	-	144	12,12
23	2,336	1,824	3,992	376	888	264	128	9,80
30	4,104	1,384	5,480	904	520	88	128	12,60
May 7	3,816	1,480	3,784	200	488	144	88	10,000
14	3,664	1,016	5,256	240	296	120	-	10,59
21	3,224	1,328	2,872	88	496			8,00
	_	712		248	296	72		9,12
28	5,104		2,696				-	
fune 4	3,904	1,424	2,032	160	408	360	-	8,28
11	5,312	1,088	4,368	480	288	312		11,84
18	3,616	2,176	1,440	232	544	544	-	8,55
25	2,096	952	2,544	280	480	640	-	6,99
July 2	2,670	1,598	3,035	464	904	1,200	496	10,36
9	3,809	2,688	3,257	824	344	992	264	12,17
COTALS	178,551*	66,430	125,092	42,808	51,408	13,600	6,288	484,17
1936-37								
9th week	1,440	1,408	2,056	-	1,064	1,008	264	7,24
OTALS	202,616	160,664	103,648	88	78,752	14,608	17,232	577,60

*The totals shown here include 32,000 bushels not shown in the weekly figures, but included in Broomhall's revised totals.

World shipments for the week ending July 9, 1938 amounted to 12,178,000 bushels, as compared with shipments of 10,367,000 bushels for the previous week and 7,240,000 bushels for the corresponding week last year. During the first forty-nine weeks of the present crop year world shipments amounted to 484.2 million bushels as compared with 577.6 million bushels for the corresponding weeks last year. North American shipments amounted to 178.6 million bushels as compared with 202.6 million bushels in 1936-37.

		W.	EEKLY AVERAGE	SHIPMENTS	5			
	N. America	Argentina	Australia	Russia	Danube	India	Other	Total
			(Million B	ushels)				
1936-37	4.1	3.3	2.1	-	1.6	0.3	0.4	11.8
1937-38	3.6	1.4	2.5	0.9	1.1	0.3	0.1	9.9
			- 2 -					

TORIC SET VIEW NE LO . 0. • 8 971.1 #31 · Aze. de , A

- 3 -

CANADIAN GRAIN STATISTICS FOR WEEK ENDING JULY 8, 1938

Returns received of stocks of grain in store for the week ending July 8, 1938 decreased 2,626,606 bushels compared with the previous week and decreased 7,475,971 bushels when compared with the corresponding week a year ago.

Grain stocks were: - wheat 24,462,579; oats 3,351,304; barley 4,011,466; flaxseed 397,261; and rye 1,001,605 bushels. The total amount was 33,124,215 bushels.

At a comparable date last year grain in store was:- wheat 40,600,186; oats 3,528,356; barley 4,047,212; flaxseed 539,429 and rye 251,104 bushels.

WESTERN COUNTRY ELEVATORS:-

Grain stocks show a decrease of 1,601,000 bushels in these elevators for the past week. The amounts of the decreases were: - wheat 709,000; oats 375,000; barley 470,000; flaxseed 22,000 and rye 25,000 bushels respectively.

INTERIOR PRIVATE AND MILL:-

Grain in store showed a net increase of 198,000 bushels. Increases were noted in wheat of 232,000 bushels; flaxseod 5,000 bushels and oats 40,000 bushels, while the amount of barley decreased 79,000 bushels.

INTERIOR PUBLIC AND SEMI-PUBLIC ELEVATORS:-

Grain stocks showed a decrease of 310 bushels in these elevators. Wheat decreased 300 bushels and oats 10 bushels while the amount of barley remained unchanged.

VANCOUVER-NEW WESTMINSTER:-

Decreases were also noted in these elevators of 149,271 bushels and were: - wheat 131,000; oats 12,001; barley 6,247 and rye 23 bushels, while the amount of flaxseed was the same.

CHURCHILL ELEVATOR:-

The amount of wheat in this elevator remained unchanged.

FORT WILLIAM AND PORT ARTHUR:-

Grain in store showed a net increase of 194,824 bushels. Increases in wheat were 252,463 bushels; barley 17,006 and rye 7,844 bushels, while decreases were noted in oats of 39,039 and flaxseed 43,450 bushels.

IN TRANSIT - LAKES:
Grain in transit on the lakes decreased 415,761 bushels for the past week. Decreases were shown for wheat of 200,851 bushels; barley 255,897 and rye 77,500 bushels. Increases occurred in the amounts of oats and flaxseed and were 82,241 and 36,246 bushels.

IN TRANSIT - RAIL:
Stocks in rail-transit showed an increase of 753,436 bushels composed of wheat 468,074; oats 138,975; barley 108,945; flaxseed 22,122 and rye 15,320 bushels.

EASTERN ELEVATORS - LAKE PORTS:-

Grain stocks showed a decrease of 505,008 bushels for the past week. Wheat decreased 505,008 bushels while increases were shown for the following: - oats 3,575; barley 101,879; flaxseed 13,871 and rye 77,451 bushels.

EASTERN ELEVATORS - SEABOARD PORTS:
A net decrease of 826,516 bushels was shown in these stocks and were: wheat 378,129; oats 97,913; barley 321,618; flaxsood 15,999 and rye 12,857 bushels.

THE 45 MAY PURE THE THEORY OF THE STORY CONTINUES.

The same and the same section of the same sect

ALSON AND AND AND ADDRESS OF THE PARTY OF TH

CHARLEST THE RESIDENCE OF THE PARTY OF THE P

STREET, STATE OF THE PARTY OF T

Total Annual Control of the Control

CONTRACTOR OF THE PARTY OF THE

Alegan Sam, pill and the state of the state

tors the contract of the contr

Stocks in Store at the Head of the Lakes compared with the same week last year were as follows:-

	Week ending	Week ending	+ Increase
	July 8, 1938	July 9, 1937	- Decrease
Wheat	7,905,777	7,069,140	+ 836,637
Oats	323,957	340,805	- 16,848
Barley	729,798	1,527,359	- 797,561
Flaxseed	109,975	272,541	- 162,566
Rye	702,752	95,851	+ 606,901

The receipts (including transfers) at the Head of the Lakes for the period ending July 8, 1938 with comparative figures for the same week last year were as follows:-

	Week ending July 8, 1938	Week ending July 9, 1937	+ Increase
Wheat	572,130	885,910	- 313,730
Oats	128,829	116,323	+ 12,606
Barley	207,295	51,713	+ 155,582
Flaxseed	7,057	15,537	~ 8,480
Rye	13,783	24,386	- 10,603
10,0	10,100	24,000	- 10,000

Preliminary figures showing receipts and shipments at the Head of the Lakes also Vancouver-New Westminster, Churchill and Prince Rupert for the period August 1, 1937 to July 8, 1938 compared with the same period last year:-

	FORT WILLIAM & PORT ARTHUR		HUR VANCOUVER-NEW WESTMINS	
	Receipts	Shipments	Receipts	Shipments
Wheat	80,879,502	80,525,418	7,455,864	10,415,236
Oats	5,905,187	6,699,175	1,646,616	1,764,585
Barley	16,107,767	16,349,068	2,402,876	2,196,433
Flaxseed	149,752	345,501	967	904
Rye	1,260,696	651,976	47,328	36,914
TOTAL	104,302,904	104,571,138	11,553,651	14,414,072
Same period last year	150,017,416	172,352,750	30,032,781	35,192,307
+Increase -Decrease	-45,714,512	-67,781,612	-18,479,130	-10,778,235

	PRINCE RUPERT		CHU	RCHILL
	Receipts	Shipments	Receipts	Shipments
Wheat	pus	910,939	proj	603,982
Same period last year	447,669	562,646	2,430,846	4,293,501
+Increase -Decrease	-447,669	+358,293	-2,430,846	-3,689,519

Stocks in Store in the Western Division compared with the same week last year were as follows:-

	Week ending	Week ending	+ Increase
	July 8, 1938	July 9, 1937	- Decrease
Wheat	14,058,729	21,827,752	- 7,769,023
Oats	2,340,569	2,464,896	- 124,327
Barley	2,651,752	2,848,739	- 196,987
Flaxseed	197,017	393,144	- 196,127
Rye	830,622	179,886	+ 650,736

Platform Loadings shown by Prairie Provinces for the period ending June 30, 1938 were as follows:-

WHEAT 26.855	OTHER GRAIN 25.580	TOTAL 52,435
3,500	1,700	5,200
27,489	8,500	35,989
57,844	35,780	93,624
26,043	5,469	31,512
	26,855 3,500 27,489 57,844	26,855 25,580 3,500 1,700 27,489 8,500 57,844 35,780

- 5 -

Shipments Overseas of Canadian Grain from St. Lawrence Ports were as follows:-

		United Kingdom	Other Countries
		Bushel	S
Montreal, Quebec	Wheat	1,319,031	
	Oats	138,264	
	Barley	466,586	
	Rye	12,857	
Montreal (Ogilvie), Quebec	Wheat		120

EASTERN ELEVATORS: United States grain stocks were 8,055,302 bushels higher than at a comparable date last year. Increases were noted in wheat of 513,495, cats 611,144, barley 309,075, rye 17,140 and corn 6,604,348 bushels.

Number of cars inspected in the Western Division for the week ending June 30,1938 with comparison for the previous year were as follows:-

	Week ending June 30, 1938	Week ending June 30, 1937		Increase Decrease
Wheat	921	1,008	-	87
Oats	156	138	+	18
Barley	173	32	+	141
Flaxseed	9	26	-	17
Rye	9	21	-	12
Mixed Grain	2	2		-
Corn	2		+	2
TOTAL	1,272	1,227	+	45

The number of bushels of grain shipped from the Western to the Eastern points over the C.P.R. and C.N.R. for the week ending July 7, 1938 and the period from August 1, 1937 to July 7, 1938:-

	WEEK :	ENDING J	ULY 7, 193	8	PERIOD A	UG. 1, 193	7 TO JULY 7,	1938
	WHEAT	OATS	BARLEY	FLAX	WHEAT	OATS	BARLEY	FLAX
Via C.P.R. Via C.N.R.			n o	t re	eported	1		

TOTAL

DULUTH:- Receipts of Canadian bonded grain at Duluth by rail for the week ending July 2, 1938 were nil. For the period August 1, 1937 to date, rail receipts amounted to barley 23,208 bushels.

Receipts by water for the week ending July 2, 1938 were nil. For the period from August 1, 1937 to date, receipts by water amounted to barley 424,433 bushels.

Rail shipments for the week ending July 2, 1938 were nil. For the period from August 1, 1937 to date, rail shipments amounted to wheat 104,442 and barley 613,154 bushels.

Lake shipments for the week ending July 2, 1938 were nil. For the period from August 1, 1937 to date, lake shipments amounted to wheat 369,848 bushels.

Alternative from the second se

STUDIES HOUSE TO SEE STUDIES

The right through the control for the real extension of the control of the contro

proper and the second of the second s

contract the second of the contract of the second of the s

1 × 1 × 1 × 2 × 1 × 2 × 1

The sale of the sa

The second secon

STOCKS OF	GRAIN	IN	DIFFERENT	ELEVATORS	DURING	THE	WEEK	END ING	JULY	8,	1938
-----------	-------	----	-----------	-----------	--------	-----	------	---------	------	----	------

Spirituring and the Control of the C		DURUM WHEAT	WHEAT	OATS B u s	BARLEY h e l		RYE
	te & Mill Elevs.		1263000 82000	1420000 535000	1007000	60000 27000	105000
Interior Pub. Vancouver-New Churchill	& Semi-Pub. Term Westminster	11479 501653 11820	Pb/1 Pb/1 C-72	2513 59099		42	11870
Fort William & In Transit Lake		3106033 415785	4799744 83547		729798	109975	702752
In Transit Rai		1836993	45	405206	297399	34073	21473
Eastern Elevs.	-Lake Ports -St. Lawrence Po	2541460 erts 1404637	2735444 797345	32161 395073		13871 2115	86563 42947
Eastern Elevs.	-Seaboard Ports	973	22639	100		m	-
U. S. Lake Por- U. S. Atlantic	ts Seaboard Ports	191000 115000	254000 6000	Date P3	\$P7 678	-	20000
TOTAL		14413860	10043719		4011466		1001605
Previous week Same week previ	icus year	15647818 4060	10258288 0186	3610476 3528 35 6		301471 539429	1016370 251104
AT	THE UNDERMENTION Amount	in Store Am	DURING THE	ived .	DING JULY Amount	8, 1938 Amount i	
Security (Security 1995) and the security of t	anners of allegacity regularity to the California and makes a seminarity and		by vessel	ander all transfer of the Same and the Same		July 8,	
	Tons	Lbs. Tons	in replacement of residence in distinct times in	Tons	Ibsa	Tons	Lbs.
Goderich Elev.	416 Co, 638	1150 4	ou ea	67 1.32	22	349 506	1150 1488
Dominion Elev.		14432	£5.8	32	992	454	490
TOTAL	1542	120	ga,ninamietumeta-ak-a-taimiet room ar a rina Staj	231	992	1310	1128
LAKE S	HIPMENTS FROM HE	all of the Lake	S FOR THE	PERIOD E	NDING JULY	Y 7 ₃ 1938	
	CANADIAN				OTHE	R	
	LOWER LAKE	ST. LAWRENCE	BUI	PFALO	U.S.A	A.	EUROPE
	PORTS	PORTS	u s h	e 1 s	PORTS	5	DIRECT
Wheat	34500	167702	marrier I data attenza dendi anno Peter Alex Mills, sengio que dell'	C1			_
Oats	63947	104344		`ae	6.3		-
Barley Flaxseed	24972	45213 25213		6m	944		=
Rye		n	i	1			
TOTAL Period	123419	342472	gang fala a Mahaga selikus stores diga sel ve gazaren d	613	COS		•
July 7, 1937	511135	96087	410	0000		- Ot - S	642
		NTS FROM THE H				RIOD	
Wheat	15331720	4206802	300)669	27133	39	
Oats	489778	1169613 1017711			11500	0	-
Barley Flaxseed	2951590 123142	25213		-	11200		
Rye	226984	123417	20	0000	**		-
TOTAL Period	19103214	6542756	320)669 <mark></mark>	38633	39	-
July 7, 1937	21625882	7610838	2334	406	216542	22	163793

NUMBER OF CARS OF GRAIN UNLOADED AT FORT WILLIAM AND PORT ARTHUR OVER THE C.P.R. and C.N.R. FOR THE MONTH OF JUNE, AND THE ELEVEN MONTHS ENDING JUNE 1938

	MONT	H OF JUNE 19	38	ELEVEN MONTHS ENDING JUNE 1938			
	C.P.R.	C.N.R.	TOTAL	C.P.R.	C.N.R.	TOTAL	
Wheat Oats Barley Flaxseed Rye	755½ 82 222 6½ 17	$\begin{array}{c} 802 \\ 85\frac{1}{22} \\ 234 \\ 7\frac{1}{2} \\ 11 \end{array}$	1,557½ 167½ 456 14 28	29,880 1,308 4,984 58 642	$ \begin{array}{c} 26,536\frac{1}{2} \\ 1,602 \\ 4,804\frac{1}{2} \\ 75 \\ 262\frac{1}{2} \end{array} $	56,416 2,910 9,825 133 905	
TOTAL	1,083	1,140	2,223	36,873½	33,280½	70,190	

NUMBER OF CARS OF GRAIN UNLOADED AT VANCOUVER, B.C., OVER THE DIFFERENT RAILROADS FOR THE MONTH OF JUNE 1938, AND THE ELEVEN MONTHS ENDING JUNE 1938

	MONTH OF JUNE 1938				ELEVEN MONTHS ENDING JUNE 1938				938
	C.P.R.	C.N.R.	G.N.R.	TOTAL	C.P.R.	C.N.R.	P.G.E.	G.N.R,	TOTAL
Wheat	11	1	F 3	12	2,877	2,074	1	548	4,952
Oats	7	8	èva	15	3143	417	140	las	732
Barley	32	11	sens.	43	6533	770=	tima	4+R.	1,424
Rye	-	-	रेला	04	31	55	64	540	362
Mixed Grain	-	-	n	-	61	2	-	84	81
U.S.A. Wheat	pea	See .	4	4	E 0	716	\$40	151	151~
U.S.A. Corn	-	-	~4	-	00	Lo.	twe	48	48
m om a r	F.0	00		C) A	g 000]	g 0001	7	100	7 7 7 7
TOTAL	50	20	4	74	5,882±	3,2692	T	199	7,352

Number of cars inspected in the Western Division for the week ending July 7, 1938 with comparison for the previous year were as follows:

	Week ending July 7, 1938	Week ending July 7, 1937		crease
Wheat	856	1,333	346	477
Oats	182	178	+	4
Barley	1700	64	+	106
Flaxseed	21	51	1.4	30
Rye	16	35	GR	19
Mixed Grain	9	10	to a	1
Corn	1		+.	1
Screenings	dert	1	140	1
	Special and the second	The specific terms of the second seco		d to group of the state of the state that
TOTAL	1,255	1,672	Leg	41.7

CANADIAN GRAIN IN STORE - JULY 8, 1938


	WHEAT	DURUM WHEAT	OATS B u s	BARLEY h e 1	FLAX- SEED	RYE
WESTERN COUNTRY ELEVATORS						
Manitoba	535000	1160000	395000	375000	22000	63000
Saskatchewan	800000	103000	395000		35000	24000
Alberta	1260000	-	630000	270000	3000	18000
TOTAL WESTERN COUNTRY ELEVATORS	2595000	1263000	1420000	815000	60000	105000
INTERIOR PRIVATE AND MILL	1688000	82000	535000	1007000	27000	11000
INTERIOR PUBLIC & SEMI-PUBLIC	11479	eta .	2513	783	-	_
VANCOUVER-NEW WESTMINSTER	501653	_	59099	99171	42	11870
CHURCHILL	11820	-	-	-	-	_
Semi-Public Terminals	3105904	4799744	310611	726175	109975	702752
Private Terminals	129	-	13346	3623	109975	102132
TOTAL FT. WM. & PT. ARTHUR	3106033	4799744	323957	729798	109975	702752
IN TRANSIT LAKES	415785	83547	178290	198479	50185	-
IN TRANSIT RAIL	1836993	-	405206	297399	34073	21473
EASTERN ELEVATORS				2022		
Port McNicoll	500000	-	-	1210	alea .	-
Midland Simcoe	592097	612522			-	-
Collingwood	1507	1133189	-	75750	_	
Owen Sound	56612	7450		15180		_
Goderich Elev. & Transit	55289	3796	-	7300	-	**
Goderich W. C. F. M.	117894		-	-	100	
Sarnia	967345	522117	400	67175	-	7745
Port Colborne, D. G.	146771	1361	de	44995	-	-
Port Colborne, M. L.	184611	14983	4061	21592	-	9112
foronto	414691	361098	27700	76788	13871	-
Kingston, J. Richardson	-	1046	-	882	-	-
Kingston Elevator Co.	4643	75882	-	179766	-	-
Prescott	64	2000	-	1972	-	_
TOTAL EAST. ELEVS. LAKE PORTS	2541460	2735444	32161	416860	13871	86563
Montreal	952484	484111	259564	294520	2115	28814
Ogilvie Flour Mills	426962	**		-	-	-
Dominion Elevs. Co.	1852	31438	41320	30695	-	14133
North Amer. Ltd. Sorel	-	29024	-		-	-
Chree Rivers	-	239772	8452	108989	-	-
Quebec	23339	13000	85742	12772	-	-
West Saint John, C.P.R.	-	22639	**	-	-	-
COTAL EAST. ELEVS. SBD. PORTS	1404637	819984	395078	446976	2115	42947
TOTAL QUANTITY IN CANADA	14112860	9783719	3351304	4011466	297261	981605
Buffalo	171000	440	ine in the second		-	
drie drie	-	254000	-	-	40.	-
Erie Canal Afloat	20000	-	-	-	040	20000
COTAL U. S. LAKE PORTS	191000	254000	in.		-	20000
New York	8000	6000			LINE	-
Albany	107000	-	-	-	-	1
TOTAL U. S. ATLANTIC SBD. PORTS	115000	6000		_	-	_
CALLE OF SECTION OF SE						

DOM: N	S. Salvino		

				311		AVIOLAN CONTRACTOR OF THE PROPERTY OF THE PROP
		A Port				
			00.01	of Contract		
				0.024		
					FEBLOZ	
						- Vice-record or manufacture and a second or second
				p		V. Distance
			Taring's	The second		LENGTH OF BUILDING BOTH
			High			
				٠		
			0.30.77.5	P50/05P		minus cas a sec 24 dece
	m800E		Lanax.	THE STREET	- Decorate	
			\$16887-1T	**1.7766	PERIL .	
	A 1 100					Formal III and the second of t
	-				4	
						en e
			11 +			
						Column at the a second to
	14					THE RESERVE TO SERVE THE PROPERTY OF THE PERSON NAMED IN COLUMN TWO IN COLUMN TO SERVE THE PERSON NAMED IN COLUMN TO SERVE THE PERSON NAME
						A LANGUETTE CONTRACTOR
THE PARTY OF				38652		10. A partonal area
					The second	I A MARKET AND PROPERTY AND ADDRESS AND AD
						A STATE OF THE PARTY OF THE PARTY OF
			*			
					Territoria.	
			ia.38	2410145	200000000000000000000000000000000000000	grand man awar man dares
			181.88			graph and agram . was daffer
			181.35 89.6060	2415371	PERSONAL PROPERTY.	Start Day . WENT . Bas 19407
		1068611 1068613			ASSER	
		1068e11	anenen	1050035	ATASHR BROKE	THE MET STREET
		nseres		##1507E	Janeilla Branca Babil	THE MET STREET
		modern:	anden.	######################################	25 AS AR 80 934 = 888 3	And of the control of
	8171	ingkert ingkert ingkert	areasn .	#105075 105001 10505 20005 81005	ATASHR BRITALII BBB I	THE STATE OF
		modern:	anden.	APPROPE I GENETA PERSONAL PERS	25 AS AR 80 934 = 888 3	TOTAL TOTAL STATE OF THE STATE
	8171	ingkert ingkert ingkert	areasn .	#105075 105001 10505 20005 81005	ATASHR BRITALII BBB I	THE STATE STATES
	ALITS .	ingkert ingkert ingkert	areasn .	APPROPE I GENETA PERSONAL PERS	ASASAR BRIGALII BABII	THE REPORT OF THE PARTY OF THE
	ALITS .	ingkert ingkert ingkert	areasn .	APPROPE I GENETA PERSONAL PERS	ATASHR BRITALII BBB I	TOTAL TOTAL STATE OF THE STATE
	ALITS .	ADEAGS ADEAGS ADEAGS ADEAGS ADEAGS	anden meggi	#10000 10000 10000 20000 20000 20000 20000 10000 10000	ASASAR BRIGALII BABII	THE REPORT OF THE PARTY OF THE
	atra atra	ncesos ncesos neesos escar i neces	areasn merik Estas mygges	APPROVE LEGAL APPROVE	SEASTR ENGRALE BOB!	THE RESERVE AND LABOR TO SERVE A
	atra atra	ADEAGS ADEAGS ADEAGS ADEAGS ADEAGS	anden meggi	#10000 10000 10000 20000 20000 20000 20000 10000 10000	PERSONAL PROPERTY OF THE PERSONAL PROPERTY OF	THE REPORT OF THE PARTY OF THE
	atra atra	ncesos ncesos neesos escar i neces	areasn merik Estas mygges	ANTEGERS STORES STOR	PERSONAL PROPERTY OF THE PERSONAL PROPERTY OF	THE SECTION OF STREET
	atra atra	ncesos ncesos neesos escar i neces	areasn merik Estas mygges	ANTENNE SELECT ALDES SELECT SELECT ALCOHOL	PERSONAL PROPERTY OF THE PERSONAL PROPERTY OF	TRUE SECTIONS AND THE PROPERTY OF THE PERSON NAMED OF THE PERSON N
	atra atra	ncesos ncesos neesos escar i neces	areasn merik Estas mygges	ANTEGERS STORES STOR	PARTIES OF THE PARTIE	TIENT ACTIONS AND ACTION OF THE PROPERTY OF TH
	atra atra	ncesos ncesos neesos escar i neces	areasn merik Estas mygges	ANTENNE SELECT ALDES SELECT SELECT ALCOHOL	PERSONAL PROPERTY OF THE PERSONAL PROPERTY OF	TITLE STREET TEAT INTO
	atri atri	ncesos ncesos neesos escar i neces	areasn merik Estas mygges	ANTENNE SELECT ALDES SELECT SELECT ALCOHOL	CONTRACTOR CONTRA	
	atri atri	ncesos ncesos neesos escar i neces	areasn merik Estas mygges	ANTENNE SELECT ALDES SELECT SELECT ALCOHOL	PARTIES OF THE PARTIE	TIENT ACTIONS AND ACTION OF THE PROPERTY OF TH
	atti atti	MORELLA MORELL	areasn merik Estas mygges	ANTENNE LEGAL ANTENNE ANTEN	CONTRACTOR CONTRA	
	atti atti	MORELLA MORELL	areasn merik Estas mygges	ANTENNE LEGAL ANTENNE ANTEN	CONTRACTOR CONTRA	
	atti atti	MORELLA MORELL	areasn merik Estas mygges	ANTENNAME OF THE PROPERTY OF T	PERSONAL SERVICE SERVI	THE STATE OF
	atti atti	Market A	areasn merik Estas mygges	ANTENNAME OF THE PROPERTY OF T	PROPERTY OF THE PROPERTY OF TH	THE STATE OF
		ADDRESS OF THE PARTY OF THE PAR	aneten merik sanda myodesi	ANTERNAL STATE OF THE STATE OF	POPER CONTRACTOR CONTR	
	atti atti	Market A	areasn merik Estas mygges	ANTENNAME OF THE PROPERTY OF T	PERSONAL SERVICE SERVI	THE STATE OF
		ADDRESS OF THE PARTY OF THE PAR	aneten merik sanda myodesi	ANTERNAL STATE OF THE STATE OF	POPER CONTRACTOR CONTR	
			aneden myggest	ANTERNAL STATE OF THE STATE OF	PROPERTY CONTRACTOR CO	

Grades of Canadian Grain in Store at Public, Semi-Public and Private (Head of the Lakes), Interior Public and Semi-Public, Vancouver-New Westminster and Eastern Elevators for the week ending July 8, 1938.

	& Pt. Arthur Semi-Public	Interior Public and Semi-Public Terminals		Eastern Elevators Lake Ports	Eastern Elevators St. Lawrence Ports	Eastern Elevators Maritime Ports
		Bus	h e l s			
WHEAT						
No. 1 Hard	4,697	894	0.05	-	321	-
No. 1 Northern	507,200	4,621	87,500	352,436	692,320	-
No. 2 Northern	297,426	4,393	66,048	569,111	282,611	-
Old No. 2 Norther	n	-	-	-	223	-
No. 3 Northern	338,581	. 28	34,460	1,200,955	227,222	-
No. 4 Northern	40,544	912	165,032	49,067	82,813	Pre
No. 4 Special	958,319	692	-	9,195	1,142	100
No. 5 Wheat	26,803		1,425	12,440	2,708	d-el.
No. 5 Special	25,879	\$00	PN	11,365	4,464	-
No. 6 Wheat	46,759	ando	pri	24,275	31,511	104
No. 6 Special	9,397	100	-	30,209	2,498	-
Feed	32,404		16,774	35,111	36,338	9 ma
No. 1 C.W. Garnet			-	-	54	-
No. 2 C.W. Garnet			-		-	-
No. 1 C.W. Durum	456,482			-	51,002	
No. 2 C.W. Durum	3,043,914			2,494,731	508,336	22,639
No. 3 C.W. Durum	1,071,059		604	240,713	216,934	-
No. 4 C.W. Durum	94,253			**	***	to 9
Other Durum	134,036		-	Alter	21,073	
Other	71,755		130,414	247,295	40,466	
TOTAL	7,905,777	the same and the s	501,653	5,276,904	2,201,982	22,639
OATS		to the Committee of the	001,000	0,2,0,001	232013000	223000
No. 2 C.W.	29,591	2,513	1,652	41	3,923	
No. 3 C.W.	99,861		2,981	4,061	153,293	
	17,265		2 9 3 O I	±,001	100,200	
Ex. No. 1 Feed	115,760		E 520	27 700	11 661	
No. 1 Feed			5,522	27,700	44,664	
No. 2 Feed	42,105		2,074		1,887	144
No. 3 Feed	8,638		1.0 970	4.00	9,751	-
Other	20,717	0 618	46,870	400	181,560	7=
TOTAL	323,957	2,513	59,099	32,161	395,078	
BARLEY	420 127			202 464	01 010	
3 Ex. C.W. 6 Row	420,123	4.0	-	292,464	81,910	
3 C.W. 6 Row	6 550	e-3	• •	**		-
3 Ex. C.W. 2 Row	6,550		-	**	94.5	_
3 C.W. 2 Row	220 000	7.0	70 000	05 707	705 507	-
3 C.W.	220,988		38,820	95,393	305,503	_
4 C.W.	27,534		14,761	e-t	953	- Tue
5 C.W.	12,698		3,795	-	5,594	-
6 C.W.	9,648	725	7,789	**	3,328	
Feed	40 057	40	74 000	20.007	40 200	
Other	42,257		34,006	29,003	49,688	
TOTAL FLAXSEED	729,798	783	99,171	416,860	446,976	-
	75 500		0.0		0 335	
No. 1 C.W.	75,509	Add	28 9	70 007	2,115	
No. 2 C.W.	23,147	~		13,871	-	-
No. 3 C.W.	5,691	-	4	700	-	-
No. 4 C.W.	1,201				de	•••
Other	4,127		1 42	17 077	0 176	49
TOTAL	109,975	timb are an interfering an abbet-about arms of incompany at the		13,871	2,115	plan .
RYE			0.0			
No. 1 C.W.	002 053	~	26	0.0.5.00		-
No. 2 C.W.	631,951	6-	344	86,563	28,814	-
No. 3 C.W.	56,921	14	plex	Pd	14,133	40
No. 4 C.W.	5,412	-	***		M	-
Ergoty	100	110	140	17,0		
Other	8,368		11,500	et so	14	-
TOTAL	702,752		11,870	86,563	42,947	-
TOTAL WUANTITY	9,772,259	14,775	671,835	5,826,359	3,089,098	22,639
IN STORE	0 116 3609	T#3110	01T 000	0,020,003	0,000,000	F F 9 003



CANADIAN GRAIN IN STORE - COMPARATIVE STATEMENT, 1936-1938

	WHEAT (Bus	shels) OTHER GRAIN
July 8, 1938		
Country Elevators - Manitoba	1,695,000	855,000
Saskatchewan	903,000	624,000
Alberta	1,260,000	921,000
TOTAL	3,858,000	2,400,000
Interior Private and Mill	1,770,000	1,580,000
Interior Public and Semi-Public Terminals	11,479	3,296
Vancouver-New Westminster	501,653	170, 182
Churchill	11,820	-
Fort William and Port Arthur	7,905,777	1,866,482
In Transit Lakes	499,332	426,954
In Transit Rail	1,836,993	758,151
Eastern Elevators - Lake Ports	5,276,904	549,455
Eastern Elevators - Sbd. Ports	2,224,621	887,116
U. S. Lake Ports	445,000	20,000
U. S. Atlantic Sbd. Ports	121,000	24
TOTAL	24,462,579	8,661,636
July 9, 1937		
Country Elevators - Manitoba	747,000	251,000
Saskatchewan	2,690,000	883,000
Alberta	1,850,000	349,000
TOTAL	5,287,000	1,483,000
Interior Private and Mill	4,375,000	1,989,000
Interior Public and Semi-Public Terminals	34,540	67,956
Vancouver-New Westminster	3,536,509	120,153
Prince Rupert	910,994	-
Churchill	614,569	ved .
Fort William and Port Arthur	7,069,140	2,226,556
In Transit Lakes	646,226	140,810
In Transit Rail	3,275,884	718,303
Eastern Elevators - Lake Ports	3,631,521	376,339
Eastern Elevators - Sbd. Ports	6,212,189	655,345
U. S. Lake Ports	1,598,614	588,639
U. S. Atlantic Sbd. Ports	3,408,000	-
TOTAL	40,600,186	8,366,101
July 10, 1936		
Country Elevators - Manitoba	1,966,611	957,777
Saskatchewan	22,115,458	3,347,250
Alberta	11,722,747	1,231,135
TOTAL	35,804,816	5,536,162
Interior Private and Mill	6,065,080	2,686,294
Interior Public and Semi-Public Terminals	1,415,909	604,721
Jancouver-New Westminster	9,618,716	315,677
Prince Rupert	1,027,676	
Churchill	2,280,823	010
Fort William and Port Arthur	30,198,898	4,065,258
In Transit Lakes In Transit Rail	1,592,569	948,116
Eastern Elevators - Lake Ports	18,854,613	1,760,938
Lastern Elevators - Sbd. Ports	14,573,817	874,385
J. S. Lake Ports	12,555,251 11,338,741	1,696,117
J. S. Atlantic Sbd. Ports	5,576,770	269,000 158,373
COTAL	140,703,679	18,916,051
	The state of the s	

		HATTER AND ALL SANT BLICK STATE OF THE STATE
		The second secon
		Level and a standard of the
	Hard Market Committee of the Committee o	
		The second secon
The sandy was a second		

RECEIPTS AND SHIPMENTS OF GRAIN BY CLASSES OF ELEVATORS

IN THE WEEK ENDING JULY 8, 1938

		DURUM			FLAX-	
	WHEAT	WHEAT	OATS	BARLEY	SEED	RYE
Books and the second se			Bu	s h e 1	S	


RECEIPTS

Country Elevators* Int. Private & Mill Vancouver-New Westmi Fort William & Port	nster	599,003 468,308 3,471 403,312	98,368 15,689 - 168,818	260,568 68,668 1,566 128,829	158,846 21,685 22,696 207,295	3,807 3,952 7,057	1,713 37 13,783
Eastern Elevators -	ni onai	100,015	100,010	150,023	201,200	1,001	10,700
Georgian Bay Ports	Vessel Rail			enc enc	154,707	ne ne	77,451
Lower Lake Ports	Vessel Rail	289;		24,325	83,217	13,871	-
St. Lawrence Ports	Vessel Rail	692, 291,		54,580	183,526	der der	-

SHIPMENTS

	526,036	135,226	286,982	132,269	3,932	6,386
Elevs.*	375,518	14,057	115,366	161,944	_	464
. Terms.	300	-	10	-	-	-
inster						
Vessel	114,667	-	735	28,312	-	-
Rail	27,933	676	12,056	-	-	46
Arthur						
Vessel	262,743	59,947	170,090	188,053	48,962	
Rail	397	1,418			-	-
Vessel	209.	400	-	95,340		-
Rail	271,	041	14.253		-	
Vessel	285.	777	-	_	41	-
Rail			10,501	33.160	-	
Vessel					-	12,857
Rail			14,226	38,557	15.999	
	vessel Rail Vessel Rail Vessel Rail Vessel Rail Vessel Rail Vessel Rail Vessel	Elevs.* 375,518 b. Terms. 300 inster Vessel 114,667 Rail 27,933 Arthur Vessel 262,743 Rail 397 Vessel 209, Rail 271, Vessel 285, Rail 124, Vessel 1,319,	Elevs.* 375,518 14,057 o. Terms. 300 — inster Vessel 114,667 — Rail 27,933 — Arthur Vessel 262,743 59,947 Rail 397 1,418 Vessel 209,400 Rail 271,041 Vessel 285,777 Rail 124,673 Vessel 1,319,151	Elevs.* 375,518 14,057 115,366 b. Terms. 300 - 10 inster Vessel 114,667 - 735 Rail 27,933 - 12,056 Arthur Vessel 262,743 59,947 170,090 Rail 397 1,418 11,868 Vessel 209,400 - 14,253 Vessel 285,777 - 124,673 10,501 Vessel 1,319,151 138,264	Elevs.* 375,518 14,057 115,366 161,944 b. Terms. 300 - 10 - inster Vessel 114,667 - 735 28,312 Rail 27,933 - 12,056 1,934 Arthur Vessel 262,743 59,947 170,090 188,053 Rail 397 1,418 11,868 2,700 Vessel 209,400 - 95,340 Rail 271,041 14,253 7,524 Vessel 285,777 Rail 124,673 10,501 33,160 Vessel 1,319,151 138,264 466,586	Elevs.* 375,518 14,057 115,366 161,944 4,743 D. Terms. 300 - 10

*Week ending July 1, 1938.



STOCKS OF UNITED STATES GRAIN IN CANADA JULY 8, 1938

	WHEAT	OATS B	BARLEY u s h	RYE e l s	CORN	SOYA BEANS
Midland Aberdeen		27,272	_	1 1 6	167,301	-
Midland Simcoe	-	63,962	-		67,948	-
Owen Sound	-	1,505	-	-	1,497,067	
Goderich W. C. F. M.	108,355	-	-	-	-	-
Sarnia	-	7,156	-	-	488	-
Port Colborne, D. G.	-	29,806	-	-	209,470	-
Port Colborne, M. L.	120,615	27,624	-	-	81,403	-
Toronto		21,163	-	-	165,823	15,000
Kingston, J. Richardson	-	_	-	-	3,060	
Kingston Elevator Co.	-	-	42,371	-	1,076,002	
Montreal	212,838	242,192		101,064		-
Dominion Elevator Co.	-	105,605		-	7,778	-
Sorel	60,297	-	814	-	1,945,855	-
Three Rivers	70,530	16,670	910	-	418,071	-
Quebec		49,485	c/mp	-	71,605	-
Halifax	-	18,704	-	-	10],121	-
TOTAL	572,635	611,144	309,075	101,064	6,605,503	15,000
Same period last year	59,140	-	-	83,824	1,155	M

RECEIPTS AND SHIPMENTS OF UNITED STATES GRAIN IN CANADA JULY 8, 1938

	RECE Water	IPTS Rail		SHIP1 Water	MENTS Rail
Wheat Oats	60,496 63,962	:	GEORGIAN BAY PORTS To Can. Flour Mills " Can. Dom. Points " U. S. Points " New England		21,070 45,681 26,000 3,389
Corn	328,801		" Can. Dom. Points " U. S. Points " New England " Sorel		29,000 79,636 2,500 346,704
Wheat	115,586		LOWER LAKE PORTS To Can. Dom. Points " Can. Flour Mills " Sorel " Three Rivers	99,895 15,691	25,000 138,699
Oats	-	-	" Can. Dom. Points " Can. Flour Mills	-	17,818
Barley Rye Corn	143,781 49,922 1,509,243		" Sorel " Sorel " Can. Dom. Points " Can. Flour Mills " Montreal " Sorel	101,410 49,922 - 474,813 770,349	49,407
Wheat Oats	203,196 -	:	ST. LAWRENCE PORTS To Other Countries " Can. Dom. Points " U. S. Seaboard " Other Countries	196 <u>.</u> 459 - - 588	48,132 1,426
Barley Rye Corn	180,919 49,793 1,830,052	34,934 338,993	"Other Countries "Other Countries "Can. Dom. Points "Other Countries	36,160 99,286 - 3,165,045	12,236
Oats Corn			MARITIME PORTS To Can. Dom. Points " Can. Dom. Points		1,000

	AT LONG		
The later of			

	ARGENTINE CORN	SOUTH AFRICAN CORN ushels	ARGENTINE FLAXSEED
Goderich Elevator Company	_	13,600	
Goderich W. C. F. M.		8,000	-
Port Colborne, M. L.	6,138	7,352	-
Montreal	26,305	220,218	700
Dominion Elevator Company	104,340	64,747	-
Sorel		13,500	
Three Rivers		8,889	32,522
Quebec	-	58,936	-
Halifax		5,267	- 1
TOTAL	136,783	400,509	33,222
Same period last year	3,129,821	413,400	51,031

RECEIPTS AND SHIPMENTS OF FOREIGN GRAIN IN CANADA JULY 8, 1938

	RECEI	PTS		SHIP	MENTS
	Water	Rail	GEORGIAN BAY PORTS	Water	Rail
Afr. Corn	- 1		To Can. Dom. Points LOWER LAKE PORTS		2,000
Afr. Corn		-	To Can. Flour Mills	~	4,238
Arg. Corn	~	-	" Can. Flour Mills ST. LAWRENCE PORTS	~	428
Afr. Corn			To Can. Dom. Points " Can. Flour Mills " U. S. Seaboard	:	34,455 1,000 2,500

STOCKS IN STORE, RECEIPTS AND SHIPMENTS AT THE CANADIAN GOVERNMENT INTERIOR TERMINAL ELEVATORS, DURING THE WEEK ENDING JULY 8, 1938

	WHEAT	OATS B u	BARLEY s h e l s	FLAXSEED	RYE
STOCKS IN STORE Calgary Edmonton Lethbridge	213 6,572 4,694	2,513	783		-
TOTAL	11,479	2,513	783	- 1	-
RECEIPTS Calgary Edmonton Lethbridge					nn nn nn
TOTAL	on .			-	-
SHIPMENTS Calgary Edmonton Lethbridge	300	10 -			
TOTAL	300	10	-	•	-

		* J. A.			
	O N-D-10				
and a major has a	Carlotte Control Control Control	E TT THE			
= - 0					
				W I I I	
	-37-5				
- 7	500 St				
	THE REAL PROPERTY.				
100,00	100,000				
	604,211			THE PERSON NAMED IN	
	THE PARTY AND ADDRESS OF			311111	
1,000					HELD THE
100					my sile
			4	#	AND PROPERTY.
		NEW ALL AND ADDRESS OF THE PARTY OF THE PART			- 1
1000					
	*	77.15			
	THE RESIDENCE OF THE RE				A LONDON
		Action in the Carlot			
	omno Live Branch	Action in the Colored	ATT / TELEP		
		Action in the Colored			
	omno Live Branch	Action in the Colored			
	omno Live Branch	Action in the Colored			
	omno Live Branch	Action in the Colored			
	omno Live Branch	Action in the Colored			
	omno Live Branch	Action in the Colored			
	omno Live Branch	Action in the Colored			
	omno Live Branch	Action in the Colored			
	omno Live Branch	Action in the Colored			
	omno Live Branch	Action in the Colored			
	omno Live Branch	Action in the Colored			
	omno Live Branch	Action in the Colored			
		Action in the Colored			
	omno Live Branch	Action in the Colored			
		Action in the Colored			
		Action in the Colored			
		Action in the Colored			
		Action in the Colored			
		Action in the Colored			
		Action in the Colored			
		Action in the Colored			
		Action in the Colored			
		Action in the Colored			
		Action in the Colored			
		Action in the Colored			
		Action in the Colored			
		Action in the Colored			
		Action in the Colored			

STOCKS, RECEIPTS AND SHIPMENTS OF THE COUNTRY ELEVATORS IN THE WESTERN DIVISION IN THE WEEK ENDING JUNE 30, 1938

	WHEAT	DURUM WHEAT	OATS B u s h	BARLEY e 1 s	FLAXSEED	RYE
COUNTRY ELEVATORS						
STOCKS IN STORE						
Manitoba Saskatchewan Alberta	600,000 1,200,000 1,490,000	1,180,000 97,000	480,000 520,000 795,000	720,000 225,000 340,000	25,000 52,000 5,000	73,000 30,000 27,000
TOTAL	3,290,000	1,277,000	1,795,000	1,285,000	82,000	130,000
Total- a week ago a year ago		1,316,000 7,000	1,835,000 1,370,000	1,260,000	82,000 124,000	131,000
RECEIPTS DURING WEE	K					
Manitoba Saskatchewan Alberta	65,616 256,578 276,809	94,199 4,169	80,226 60,781 119,561	87,953 23,265 47,628	147 3,519 141	1,118 381 214
TOTAL	599,003	98,368	260,568	158,846	3,807	1,713
Total - a week ago a year ago		106,786 7,931	305,638 162,254	199,826 33,577	5,879 9,843	2,425 12,777
SHIPMENTS DURING WE	EK	оннять в почень водней почень в почень	SONAL PROPERTY SEASON AND AND AND AND AND AND AND AND AND AN	n sen stellenstellerstellen dem sommen tillgestelskildstelle åre		
Manitoba Saskatchewan Alberta	51,321 202,727 271,988	131,741 3,485	63,208 115,967 109,807	61,097 30,717 40,455	153 3,622 157	4,218 1,490 678
TOTAL	526,036	135,226	286,982	132,269	3,932	6,386
Total - a week ago a year ago	856,535 1,49	160 ₃ 481 1 ₃ 169	347,570 369,647	215,444 85,457	13,577 41,239	12,887 23,870
TOTAL RECI		NTRY ELEVATOR AUGUST 1, 19			· IN THE	urrettere gegger i står fless de en kruuppenene.
			WHEA	l Bushe		GRAIN
Vanitoba Saskatchewan Alberta			37,731,669 26,732,238 58,008,720	5	9,2	67,924 72,546 00,658
Total - 1937 - 1938 Same period 1936 - 1	1937		122,472,624 162,435,35			41,128 86,151

^{*}Platform loadings to June 21, 1938.

A STREET,

STOCKS, RECEIPTS AND SHIPMENTS OF THE PACIFIC COAST ELEVATORS IN THE WEEK ENDING JULY 8, 1938

	WHEAT	OATS B u	BARLEY s h e l	FLAXSEED	RYE
STOCKS IN STORE					
Vancouver-New Westminster Churchill	501,653 11,820	59,099	99,171	42	11,870
RECEIPTS DURING WEEK					
Vancouver-New Westminster	3,471	1,566	22,696		-
SHIPMENTS DURING WEEK					
Vancouver-New Westminster Vessel	114,667	735	28,312	Tents.	
Rail	27,933	12,056	1,934	-	46

DAILY QUOTATIONS AND WEEKLY AVERAGES OF CASH WHEAT BY GRADES IN CENTS AND EIGHTHS OF A CENT PER BUSHEL

IN THE WEEK ENDING JULY 9, 1938

(Basis Vancouver, B.C.)

	July 4 \$ \$ \$	July 5 \$ ¢	July 6 \$ ¢	July 7 \$ \$	July 8 \$ \$	July 9 · \$ ¢	Weekly Average \$ \$
No. 1 Hard	.95/4	.93/3	. 94	.91/7	.93	.93/2	.93/4
lo. 1 Northern	.95/4	.93/3	.94	.91/7	.93	.93/2	.93/4
lo. 2 Northern	.91/4	.89/3	.90	.87/7	. 89	.89/2	.89/4
lo. 3 Northern	. 85/4	.83/3	. 84	.81/7	. 84	.84/2	.83/6
lo. 4 Northern	.78/4	.76/3	. 77	.74/7	. 77	.77/2	.76/6
10. 5	.66/4	. 64/3	. 65	.61/7	. 65	.65/2	.64/5
No. 6	.60/4	.58/3	.59	.56/7	.59	.59/2	.58/6
reed	.53/4	.51/3	.52	.49/7	.52	.52/2	.51/6
To. 1 Garnet	.80/4	.78/3	.79	.76/7	.79	.79/2	.78/5
No. 2 Garnet	.78/4	.76/3	.77	.74/7	.77	.77/2	.76/6

THE WALL WANTED TO THE REAL PROPERTY OF THE PARTY OF THE

Wings 20 To and the Control of the C

Charles of the contract of the

DAILY QUOTATIONS AND WEEKLY AVERAGES OF CASH GRAIN BY GRADES ON WINNIPEG AND TORONTO MARKETS Week ending July 9, 1938

	W	eek endin	g July 9,	1938			
	July	July	July	July	July	July	Weekly
			6				Average
	\$ ¢		黄星				\$ \$
		(Basis F	ort Willia	am and Po	rt Arthu	r)	
WHEAT							
No. 1 Man. Northern	1.00/4	.98/3	.98/4	.96/3	.98/1	.98/3	.98/3
No. 2 Man. Northern	.98/4	.95/3	.95	.92/7	.95	.95/4	.95/3
No. 3 Man. Northern	.96/4	.93/3	.90/4	.88/7	.91	.91/2	.91/7
No. 4 Man. Northern	.90/4	.88/3	.89	.82/7	. 84	.83/2	.86/3
No. 5	.68/4	.66/6	.68/2	.66/7	.68	.66/7	.67/4
No. 6	.62/4	.60/6	.62/2	.60/7	. 62	.60/7	.61/4
Feed	.60/4	.58/6	.60/2	.58/7	.60	.58/7	.59/4
No. 1 Garnet	.94/5	.92/4	.93/1	.90/7	.93	.93/2	.92/7
No. 2 Garnet	.91/6	,89/5	.90/2	.87/7	.90	.90/2	.39/7
No. 4 Special	.84/4	.82/3	. 83	.75/7	.77	.76/3	.79/6
No. 5 Special	.65/4	.63/6	.65/2	. 63/7	. 65	.63/7	.64/6
No. 6 Special	.61/4	,59/6	.61/2	.59/7	.61	.59/7	.60/4
Rejected No. 1 Northern	.87/4	.85/3	.86	.83/7	.86	.86/2	.85/6
No. 2 Northern	.85/4	.83/3	. 84	.81/7	. 84	.84/2	.83/6 .79/6
No. 3 Northern	.81/4	.79/3	.80	.77/7	.80	.80/2	.95/4
Tough No. 1 Northern	.97/4	.95/3	.95/4	.93/3	.96/1	.95/3	.92/3
No. 2 Northern No. 3 Northern	.95/4	.90/3	.87/4	.85/7	.88	.88/2	.88/9
Smutty No. 1 Northern	.93/4	.89/3	.90	.87/7	.90	.90/2	.89/6
No. 2 Northern	.87/4	.85/3	.86	.83/7	.86	.86/2	.85/6
No. 3 Northern	.81/4	.79/3	. 80	.77/7	.80	.80/2	.79/6
Durum No. 1	. 68	.67/2	.68/6	.68/7	.70	.68/7	.68/5
No. 2	.66/4	.65/6	.67/2	.66/3	.68	.67/3	. 66/7
No. 3	. 65	. 64/2	.65/6	.64/7	. 67	. 65/3	.65/3
OATS							
No. 2 C.W.	.44/1	.44	.45/6	.44/1	.45/2	.44/3	.44/5
No. 3 C.W.	.41/3	.41/2	.43	.41/3	.42/4	.41/5	.41/7
Ex. No. 1 Feed	.41/3	.41/2	.43	.41/3	.42/4	.41/5	.41/7
No. 1 Feed	.40/7	.40/6	.42/4	.40/7	.42	.41/1	.41/3
No. 2 Feed	.38/5	.38/4	.40/2	.38/5	.40/2	.39/3	.39/2
No. 3 Feed	.35/1	.35	.36/6	.35/1	.37/2	.36/3	.35/6
BARLEY	/-	/ .	1- 1-	/.	/.	10/0	10/0
6 Row	.49/7	.48/2	.49/3	.49/4	.49/4	.48/6	.48/6
2 Row	.49/7	.48/2	.49/3	.49/4	.49/4	.48/6	.48/6
No. 3 C.W.	.48/7	.47/2	48/5	.48/6	.48/6	.48	.48/3
No. 4 C.W.	.46/3	.44/6	.44/7	.46	.46	.44/2	.44/6
No. 5 C.W.	.44/3	.42/6	.43/7	.44	.44	.43/2	.43/6
RYE	• 11/0	0 220/0	. 20/ /		* T T	• 10/2	• 10/ 0
No. 2 C.W.	.47/6	.48/1	.50/3	.49	.50/1	.48/5	.48/7
No. 3 C.W.	.43/6	.44/1	.46/3	.45	.46/1	.44/5	.44/7
Rejected No. 2 C.W.	.37/6	.38/1	.40/3	.39	.40/1	.38/5	.38/7
No. 4 C.W.	.36/6	.37/1	.39/3	,38	.39/1	.37/5	.37/7
Ergoty	.35/6	.36/1	.38/3	.37	.38/1	.36/5	.36/7
FLAXSEED		,		,	,		,
No. 1 C.W.	1.43/2	1.42/4	1.43/4	1.43/4	1.43/4	1.43/4	1.43/2
No. 2 C.W.	1.39/2	1,38/4	1.39/4	1.39/4	1.39/4	1.39/4	1.39/2
No. 3 C.W.	1.28/2	1.27/4	1.28/4	1.28/4	1.28/4	1.28/4	1.28/2
No. 4 C.W.	1.13/2	1.12/4	1.13/4	1.13/4	1.13/4	1.13/4	1.13/2
		T CI A PILIO	O - TORON	TO			
Wheat, good milling .73	- 74 73-	74 73-	74 73-	74 73-	74 73	74 73	74
Oats .38	40 .38-	.40 .38-	40 .38-	40 .38-	.40	.38	40
	50 .48-						/648/6
	50 .48-						/648/6
	78 .75-						/576/5
	54 .52-						/652/6
	-						-
Milling Oats .38	340 .38-	.40 .58-	.40 .38-	.40 .38-	.40		40
American No. 2	86 8	6 .8	6 .8	6 .8	6		.86
Yellow Corn							

	43.22					
		1 50.				
				- 57		
						Throm D. T. C.
131						
		A.				
	100 ac					
		41.3				
						Linkson Street
						ATTICLE TO A STATE OF THE STATE
	-					
		-				
				A THE		
			1044			
						Calculation of the

SECTIONS AND SHIPLETON OF POOR TILL II TO DOOR OF SHIPLETON OF THE PROPERTY OF

			SHIFMENTS AT I	DURUM							CANADIA	N MIXED	U.S.A.
			WHEAT	WHEAT	OATS	BARLEY	FLAXSEED		CORN	CORN	CORN	GRAIN	CORN
				and the second second			h e	<u>l</u> s				Lb.	
						JIPTS							
August	1937		4,587,365	2,005,925	131,416	2,455,086	3,058	508,009	-	-	-	51,600	-
September	1937		15,807,940	12,261,984	1,438,682	7,210,073	11,858	363,328	-	-	-	535,200	_
October	1937		14,807,838	1,250,588	458,789	892,518	20,947	110,345	-	29,810	-	207,570	400
November	1937		9,854,733	530,203	1,433,737	1,403,959	30,935	77,936		10,000	-	560,702	_
December	1937		1,244,175	147,672	243,613	365,482	14,752	10,802		-	Name .	196,720	1
January	1938		951,153	132,805	143,835	139,133	1,985	5,778	_	_	2,712	36,590	_
Tebruary	1938		1,046,908	127,801	98,791	219,665	311	2,927	-	-	4,249	271,310	_
march	1938		1,303,407	552,259	163,124	530,449	652	33,557	-	-	3,399	196,110	-
April	1938		4,486,477	640,106	378,428	692,066	8,451	40,856	-	-	2,297	115,110	-
lay	1938		5,791,172	907,479	999,553		38,112	65,694	-	-	13,054	1,016,060	
June	1938		1,409,949	636,896	315,697	723,058	12,627	31,964	-	-	15,476	598,540	
ll months	ending June 1938			19,193,718		15,959,655	143,688	1,251,196		39,810	41,187	3,785,512	10,000
ll months	ending June 1937			99,046	3.662.611	18,301,445	914,258	2,133,591	69,833	37,010	41,101		10,000
			• •		SHI	PMENTS	/, -/-	-1-33,77-	07,000			6,632,570	
ugust	1937	Lake	4,486,410	224,528	305,693		26,303	123,619	_				
		Rail	5,749	7,633	93,010	27,525	-	-	3,747		-	20 700	
eptember	1937	Lake	11,776,699	3,451,126	765,586	3,465,658	_	46,909	3,141	-	_	30,700	-
_		Rail	9,719	6,094	177,595	19,491	-	-			-	37,730	-
ctober	1937	Lake	14,553,522	3,608,404	779,984	3,764,431	59,979		4,249	-	-	243,600	-
		Rail	10,810	2,081	189,759	17,885	27,717	32,158	2 52 8	0 580			-
lovember	1937	Lake	14,849,615	2,926,065	665,593	2,951,305			3,518	9,570	_	2,200	
		Rail	28,360	13,202	187,753	18,366	85,436	21,943	-	0 (00	-		
ecember	1937	Lake	2,037,388	148,138	134,883		1,500	3,274	-	9,602	-	274,810	-
	-/31	Rail	500,259			267,424	7 087	70 500	_	- / - 0		-	104
anuary	1938	Lake	100,237	82,735	271,339 n	40,554	1,071	12,572	-	3,618	-	107,860	-
		Rail	471,401	34,836	287,936	37,172	2,635	2,102	_	6,231	0 770	00 000	
ebruary	1938	Lake	,,,,,,,,,,,,,,,,,,,,,,,,,,,,,,,,,,,,,,,	5.,050	n i	31,1-12	2,03)	2,102	_	0,231	2,712	99,900	
	- 60	Rail	577,166	43,614	316,370	29,520	~	2,078	-	1 011	1 160	205 670	
arch	1938	Lake	711,200	73,014	n i	1		2,010	_	1,011	4,160	205,610	_
	, 0	Rail	438,640	18,999	435,999	_	E 078	20 612		e 265	2 205	121 (00	
pril	1938	Lake	3,980,701	1,298,113	199,674	29,935 811,040	5,018	20,642	***	5,763	3,385	131,620	-
	, , , , -	Rail	59,158				75 470	57,625	-	2 000	0.005	F0 000	_
ay	1938	Lake		5,500	225,928	26,088	15,418	3,643	-	3,998	2,297	70,230	_
-	-/30	Rail	7,096,505	2,671,943	704,671	1,894,485	82,037	118,795	_	-	-	0 = 0 (0	-
une	1938		3,640	8,343	114,774	5,942	72.830	7,332	~	-	12,918	87,260	-
	-/30	Lake	3,935,148	926,730	599,084	1,313,782	13,719	193,984	-	4**		-	
months	ending Tune 1079	Rail	18,233	6,278	84,950	7,114	3,598	5,300	_	-	15,408	88,850	4,196
T monetis	ending June 1938	Lake Rail	62,715,988	15,255,047	4,155,168	16,043,226	267,474	595,033		20 500	40 000	2 240 /40	-
1 months	ending June 1937	Lake	62,715,988 2,123,135 136,44	6.219	9 500 576	259,592	267,474 29,240 536,669	595,033 56,943 3,391,531	11,514	39,793	40,880	1,342,640 255,400	4,196
	0 /3!	Rail	~ 3 ~ 1 .	68,532	2,249,835	162,412	176,050	ファンノー・ノント	56,061	4,197	-	2,963,700	_



INSPECTIONS - EASTERN DIVISION

June, 1938 and 1937

Month	of June
1938	1937
Bus	hels
AN GRAIN	
5,000	38,000
1,763	14,250
3,750	-
1,700	-
4,000	9,000
2,000	1,000
18,213	62,250
99,730	-
100,000	-
110,651	-
-	101,010
110,651	101,010
3.00 005	
,169,005	
467,197	_
070 000	
,636,202	-
IN GRAIN	
99,730	-
100,000	100
110,651	-
,636,202	-
,946,583	_
.,010,000	
nto.	
oted of M	[ontwoo]
Good at M	onereal.
	od at M


.

INSPECTIONS - EASTERN DIVISION
11 months ending June 1938 and 1937

Marine in Marine (1) of Allerton and Allerto		nths June	a anna h- mill mill a faraillíocht a deir ann agus a dheanta aigeadh aige an dheanta aigeadh aige	ll mor	ths June
CANADIAN GRAIN	1938	1937		1938	1937
WHITE WINTER WHEAT			BUCKWHEAT		
No. 2	45,000		No, 2	**	1,250
No. 3	1,100		No. 3		48,050
No. 4	1,000		No. 4	0.000	1,250
Tough No. 2	10,000		Tough No. 2	9,900	
Rejected	60-1	13,000	Tough No. 3	36,127	6,893
Spring & Winter	6-6	1,000	Tough No. 4	6,950	- 070
RED WINTER	17 000	17 000	Damp No. 2	57,193	5,030
No. 2	13,000		Damp No. 3	147,458	25,425
Tough No. 2	1,000	646	Damp No. 4	12,110	16,000
MIXED WINTER	1 000		Damp Musty Heating	1,200	9 4 9 1
No. 1	1,000		Domp Rejected Musty	3,200	2,481
No. 2		307,000	Rejected	1,250	1,250
Tough No. 2	48,000	-	Rejected Damp No. 2 TOTAL	1,255 276,643	107,629
No. 3	123,225 49,156		CURN	270,010	107,023
Tough No. 3 No. 4	17,528		No. 1 Yellow	1,000	
Tough No. 4	21,506		No. 2 Yellow	25,000	89,250
Rejected	15,000		No. 3 Yellow	1,000	17,000
Rejected No. 3	1,000		No. 2 Mixed	3,000	4,000
Rejected No. 4	2,314		Damo No. 2	45,000	=
Tough Rejected	3,000		Damp No. 3	21,000	204
Damp No. 4	1,000		Tough No. 2	19,000	
Damp Rejected	4,000		Tough No. 2 Mixed	1,000	-
TOTAL	879,229	524,000	Rejected		2,000
OATS			TOTAL	116,000	112,250
No. 2	11,000	94,700	FEAS AND BEANS (Bags)	16,655	the state of the s
No. 3		146,000	RECAPITULATION OF CAN	ADIAN GRAIN	_{ar} gleintembagdyn oftensystems förvadli, vättgrugg
No. 4		30,330	Wheat	879,229	524,000
Tough No. 2	-	12,726	Oart s	286,980	524,997
Tough No. 3	-	160,126	Barley	259,362	809,145
Tough No. 4	7,833	56,774	Rye	36,131	3,000
Tough Rejected		5,600	Buckwheat	276,643	107,639
Tough Rejected Musty	3,500		Corn	116,000	112,250
Tough Rejected Musty Heat			Mixed Grain		15,200
Tough Rejected Mixed Heat			TCTAL	1,905,595	2,096,221
Rejected	98,386				
Rejected Musty	12,786		ATCICIO TEAD STOLEN		
Rejected Mildew	3,200	2,632	AKERICAN GRAIN		
Tough Sample TOTAL		524,997	2 Red Winter	137,063	
BARLEY	200,500	ONTINO	2 Hard Winter	208,000	_
No. 3	70.250	211,450	TOTAL	345,063	-
No. 3 Ex.		580,563	OATS	020,000	
No. 4	88,700		No. 1	1,764	_
Tough No. 3	2,550		No. 3	23,004	**
Tough No. 4	14,300		No. 4	9,000	de.
Tough No. 3 Ex.	_	1,500	TOTAL	33,768	nago nalido nalido nel trons de mandre nalido nagio nass
Tough Rejected	3,250	bred	BARLEY	The state of the s	AND THE PERSON NAMED IN COLUMN TWO IS NOT THE PERSON NAMED IN COLUMN TWO IS
Tough Rejected Musty	4,882		No. 2	9,990	-
Damp No. 3	***	1,400	ivo. 3	100,000	-
Damp No. 4	-	1,182	TOTAL	109,990	ent.
Damp Rejected Musty	-	1,500	RYE	Total St. 1 No. of St. 100.	
Damp Rejected Heated		1,300	No. 2	366,825	-
Rejected	28,950		No. 2 Western	299,104	101,010
Rejected Musty Heating	1,250	**	TOTAL	665,929	101,010
Rejected Musty	6,480	้ะถือ 1/15	CORN	0 000 000	
TOTAL	259,562	809,145	No. 2 Yellow	9,279,002	
RYE	32,831	3,000	No. 3 Yellow No. 2 Mixed	162,739	
No. 2	1,000	~	TOTAL	1,832,629	
No. 3	2,300		RECAPITULATION OF AME	11,274,370 RICAN GRAIN	
Tough No. 2 TOTAL	36,131	3,000	Wheat	345,063	
MIXED GRAIN	OO TOL	- Marketin or Therefore	Oats	33,768	**
Barley & Oats	6,200	4-10	Barley	109,990	-
Oats & Barley	43,550	12,200	Rye	665,929	101,010
Oats & Wheat	1,500	3,000	Corn	11,274,370	-
TOTAL	51,250	15,200	TOTAL	12,429,120	101,010
	and the contract of the contra	SALES OF THE PROPERTY OF THE PROPERTY OF THE PARTY OF THE	 (a) patricular site is the site of the observation of the	and the state of t	Market Street, Market Street, Springer



	Month of June 1938	11 months ending June 1938	11 months ending June 1937
WELLAT			
1 Man. Hard	2	98	1,591
1 Man, Northern	670	14,220	54,145
2 Man, Northern	626	15,460	23,285
3 Man, Morthern	555	21,785	19,868
4 Man. Northern	80	3,620	2,373
Number 5	13	608	825
Number 6	4	133	559
Feed	6	160	285
Smutty	8	186	791
Tough	74	3,526	4,042
Damp	1	158	34
Rejected	9	165	279 33
Sample No. 4 Special	1 15	11 761	232
No. 5 Special	3	369	184
No. 6 Special	2	169	167
SUB-TOTAL	2,069	61,429	108,693
No. 1 Carnet	65	1,833	937
No. 2 Garne's	18	1,436	2,532
Smutty Garnet		4	6
Tough Garnet	-	28	143
Rejected Garnet	1	17	13
SUB-TOTAL .	84	3,318	3,631
No. 1 Amber Durum	10	434	2,169
No. 2 Amber Durum	392	7,636	3,825
No. 3 Amber Durum	84	4,459	904
No. 4 Amber Durum	7	317	142
No. 5 Amber Durum	_	18	30
No. 6 Amber Durum	-	4	22
Rejected Amber Durum	9	302	139
Smutty Amber Durum	3	20	60
Tough Amber Durum	-	76	29
Damp Amber Durum	-	20	1
Special Amber Durum Broken	-	61	641
Sample Amber Durum and Ragweed	941	1	3
SUB-TOTAL	505	13,348	7,324
No. 1 White Spring	-	NO.	3
No. 2 White Spring	-	5	14
No. 3 White Spring	-	10	10
Tough White Spring	-	2	-
Ng. 1 Mixed Wheat	2	11	7
No. 2 Mixed Wheat	-	3	5
Nô. 3 Mixed Wheat	-	14	27
No. 4 Mixed Wheat	- 40	19	6
No. 5 Mixed Wheat		2	20
No. 6 Mixed Wheat Smutty Mixed Wheat			1 2
Tough Mixed Wheat	_	3	۵
Rejected Mixed Wheat		2	_
Sample Mixed Wheat	44		
No. 1 A. R. W.	-	35	16
No. 2 A. W.	2	42	22
No. 3 A. W.	040	32	18
Damp A. W.		1	
Smutty A. W.	_	19	7
Tough A. W.		5	10
Rejected A. W.		All of the second	1
SUB-TO!AL	and the second		
CARS	4	206	170
BUSHELS	4 2,662	206 78 , 301	170 119,818
Alver eliminating special grad	2,662 3,498,534	78,301	119,818 176,333,754
the number of cars and percentages	2,662 3,498,534 des such as Dur	78,301 112,223,342 rums, Garnets, White Spi grading No. 3 Northern	119,818 176,333,754 rings and Winters or higher are
	2,662 3,498,534 des such as Dur of inspections No. of Cars	78,301 112,223,342 rums, Garnets, White Spi grading No. 3 Northern % of Inspections	119,818 176,333,754 rings and Winters or higher are
the number of cars and percentages shown as follows:- June 1938	2,662 3,498,534 les such as Dur of inspections No. of Cars 1,853	78,301 112,223,342 rums, Garnets, White Sping grading No. 3 Northern % of Inspections 89.56	119,818 176,333,754 rings and Winters or higher are
the number of cars and percentages shown as follows:-	2,662 3,498,534 des such as Dur of inspections No. of Cars	78,301 112,223,342 rums, Garnets, White Spi grading No. 3 Northern % of Inspections	119,818 176,333,754 rings and Winters or higher are



INSPECTIONS - WESTERN DIVISION, MONTH OF JUNE 1938 and 1937

	INSPECTIONS - WEST	ERN DIVISION, M	ONTH OF JUNE 1936 RIG	
		Month of	ll months ending	11 months ending
		June 1938	June 1938	June 1937
OATS No. 1 C.		-		4
No. 2 C.		27	1,144	3,030
No. 3 C.		128	2,978	3,326
	. 1 Feed	12	474	748
No. 1 Fe	ed	182	3,464	2,915
No. 2 Fe	ed	38	504	718
No. 3 Fe	ed	6	52	92
Special	Feed	-	1	9
Rejected		2	8	29
Mixed Fe	ed		10	8
Tough		47	2,912	892
Sample			2	10
Damp		•	106	6
Oats Gro	ats		1	1
TOTAL OATS	(Cars	442	11,656	11,788
	(Bushels	835,840	23,043,562	23,351,792
BARLEY No. 2	C W	Des .	16	103
	Ex. C.W.) Six Row	155	5,024	8,011
No. 2		-	1	5
	Ex. C.W.) Two Row	5	76	186
	Ex. C.W.) Trebi		4	6
		700		2,350
No. 3		300	5,799 952	714
No. 4		45		749
No. 5		13	700	
No. 6		4	86	176
Reject	ed	-	4	10
Tough		43	2,102	1,184
Damp		2	370	25
Sample		-	2	5
3 Ex.	Special Six Row	-	mit.	256
TOTAL BARLEY	(Cars	567	15,136	13,780
	(Bushels	895,520	24,547,413	21,589,815
FLAXSEED No.	1 C.W.	19	219	1,057
No.	2 C.W.	2	22	64
No.	3 C.W.	-	4	24
	4 C.W.	-	-	2
Toug		949	29	14
	cted	-	-	1
Samp		-	1	_
Damp			î	
TOTAL FLAXSEE		21	276	1,162
101115 1 1141055	(Bushels	18,941	299,162	1,244,932
RYE No. 1 C.		10,341	8	31
No. 2 C.		18	689	638
No. 3 C.		13	199	786
No. 4 C.		2	12	53
Ergoty	11.		1	
		1		18
Tough		1	40	44
Rejected		35	3	9
TOTAL RYE	(Cars		952	1,579
WESTER ADVENT	(Bushels	39,956	1,312,760	2,127,971
	0. 1	440	11	24
	0. 2		2	14
	0. 3	5	37	89
	ough	2	20	7
	emp		•	2
	ejected	100	4	1
	ample	-	2	2
	mutty		**	2
TOTAL	(Cars	7	76	141
	(Bushels	7,000	76,000	141,000
SCREENINGS	(Cars	3	98	61
	(Bushels	3,000	98,000	61,000
CORN	(Cars	12	38	1
	(Bushels	12,000	38,000	1,000
BUCKWHEAT	(Cars	-		1
	(Bushels	**	44	1,000

1887 This high Mary No attent white card the Mary - \$100 to be still


	matives address It		
		K STATE OF THE PARTY OF THE PAR	MIS NOT WITH SIMU
			101
			W 2 8 BH
007,188,25	388.5		Camira L cap
00,100,00	Trans.		Pant i wil
		3	tuet a jet
10 E E E E E E E E E E E E E E E E E E E			
	OF SIG.1		
1000	316.3		
		4.	
	Alexander Control		
	建 构设计		
027,102,43 801 110,0	507,845,652		
	2,023		A A TOWN THE SERVICE AND A SER
3			Literature Carlos and Carlos
	EDY, E		
200 A 1 1 1 1 1 1 1 1 1 1 1 1 1 1 1 1 1 1	100		
			The state of the s
	Tutta.		
		40	
	CONTRACTOR OF THE PARTY OF THE	VB6	THE PARTY AND DESCRIPTION OF THE PARTY OF TH
	1917,315		
310,303,14	CIL VILLE	oue, sed	allegand)
10011			
100,1			
1001			
	- 63		
		133	
		100	
		100	A DE LOS SESSES
		133	A LONG TO A SERVICE OF
		100	
		100	
		100	
18 00 00 00 00 00 00 00 00 00 00 00 00 00			
18 00 00 00 00 00 00 00 00 00 00 00 00 00			
28 UNB 100 100 100 100 100 100 100 10			A THE STATE OF THE
			ALL SAME
28 UNB 100 100 100 100 100 100 100 10			A THE STATE OF THE
28 UNB 100 100 100 100 100 100 100 10			
	14 14 15 16 10 10 10 10 10 10 10 10 10 10 10 10 10		
TEL DOD, TAL	14 14 15 16 10 10 10 10 10 10 10 10 10 10 10 10 10		
TALL STATE OF THE	14 14 15 16 10 10 10 10 10 10 10 10 10 10 10 10 10		
TEL DOD, TAL	14 14 15 16 10 10 10 10 10 10 10 10 10 10 10 10 10		

INSPECTIONS - WESTERN DIVISION, MONTH OF JUNE 1938 and 1937

		Month of June 1938	11 months ending June 1938	11 months ending June 1937
RECAPITULATI				
Wheat	(Cars	2,662	78,301	119,818
	(Bushels	3,498,534	112,223,342	176,333,754
Oats	(Cars	442	11,656	11,788
	(Bushels	835,840	23,043,562	23,351,792
Barley	(Cars	567	15,136	13,780
	(Bushels	895,520	24,547,413	21,589,815
Flaxsood	(Cars	21	276	1,162
	(Bushels	18,941	299,162	1,244,932
Rye	(Cars	35	952	1,579
	(Bushels	39,956	1,312,760	2,127,971
Mixed Grain	(Cars	7	76	141
	(Bushels	7,000	76,000	141,000
Screenings	(Cars	3	98	61
	(Bushels	3,000	98,000	61,000
Corn	(Cars	12	38	1
	(Bushels	12,000	38,000	1,000
Buckwheat	(Cars	-	-	1
	(Bushels			1,000
TOTAL	(Cars	3.749	106,533	148,331
	(Bushels	5,310,791	161,638,239	224,852,264
(Canadian Pa	cific Railway			
	d other points	2,059	56,496	70,163
	thern Railway	1,548	43,759	69,629
	erta Railway	142	6,278	8,539
TOTAL	,	3,749	106,533	148,331
		7	4 5	
/ A 3 D	. 1.01 . 70 - 17	+ Increase	% Decrease	9
	cific Railway	- Decrease		
	d other points	13,667	00.20	
	thern Railway	- 25,870	28.17	
	erta Railway	- 2,261		
TOTAL		- 41,798		

RECAPITULATION - COMPARATIVE FIGURES FOR THE ELEVEN MONTHS ENDING JUNE 1913
TO JUNE 1938


(Total number of cars) 1913 - 14 191,908 125,099 1914 - 15 305,887 1915 - 16 1916 - 17 231,618 1917 - 18 173,294 1918 - 19 127,761 143,840 1919 - 20 1920 - 21 191,876 1921 - 22 223,566 1922 - 23 273,347 345,999 1923 - 24 212,939 1924 - 25 319,894 1925 - 26 294,191 1926 - 27 338,903 1927 - 28 1928 - 29 397,448 1929 - 30 174,812 235,122 1930 - 31 1931 - 32 202,837 1932 - 33 222,761 159,181 1933 - 34 1934 - 35 158,611 1935 - 36 165,773 148,331 1936 - 37 1937 - 38 106,533



Receipts and Shipments of Grain at the Country Elevators in the Western Division and Platform Loadings for the eleven months ending June 1938.

		WHEAT	DURUM WHEAT	OATS Bushe	BARLEY 1 s	FLAXSEED	RYE
			COUN	TRY ELEVATORS			
			MANITO	DBA - RECEIPT	S		
Aug.	1937	7,274,041	3,443,379	459,275	4,081,662	5,895	615,246
Sept.	1937	6,184,270	7,896,281	2,196,076	5,864,880	91,800	310,757
Oct.	1937	1,058,690	1,117,402	1,199,077	1,573,227	68,622	83,195
Nov.	1937	575,016	841,743	608,187	964,914	28,406	32,774
Dec.	1937	341,730	262,038	211,214	400,817	3,182	8,599
Jan.	1938	291,811	355,350	207,883	369,198	694	7,604
Feb.	1938	208,478	303,698	205,951	409,482	1,826	12,793
Warch	1938	412,842	597,210	317,868	604,227	1,395	13,765
April	1938	695,185	552,356	457,855	535,317	1,675	14,286
May June	1938 1938	296,384	447,869	388,094	611,845	2,775	5,492
TOTA		251,462 17,589,909	423,845 16,241,171	308,577 6,560,057	503,751	2,044 208,314	4,729

				· PLATFORM LO.			
	2000		WHEAT		OTHER GRAINS		
Aug.	1937		928,255		780,464		
Sept.	1937		2,055,184		2,131,849	,	
Oct.	1937 1937		204,087		247,600		
Nov.	1937		109,034		105,812		
Jan.	1938		48,118 50,625		40,546		
eb.	1938		95,957		61,408		
larch	1938		200,471		143,819		
pril	1938		89,044		98,000		
lay	1938		75,139		113,998		
June	1938		67,675		62,365		
TOTA	L		3,923,589		3,886,443		
			SASKATCH	EWAN - RECEI	PTS	The all the state of the state	
Aug.	1937	4,794,978	94,210	211,629	178,222	9,466	49,598
Sept.	1937	8,432,906	138,761	925,966	403,770	23,518	44,424
et.	1937	4,064,992	47,607	1,635,781	537,785	28,596	25,661
lov.	1937	1,866,191	30,012	1,275,720	411,019	17,742	16,299
ec.	1937	1,050,768	25,813	266,284	114,368	2,865	9,108
lan.	1938	1,394,812	18,687	398,290	111,869	4,512	3,929
eb.	1938	525,102	7,723	374,307	74,968	1,963	3,505
March	1938	1,050,031	16,231	718,515	144,711	6,724	5,122
22 22 7 7	1938	989,068	32,421	418,236	71,817	3,263	4,438
-	1028	736,392	24,186	241,411	51,498	4,837	4,622
iay	1938	_	35 500	0.05 504	00.000		2 4 95
lay	1938	1,261,381 26,166,621	15,568 451,219	263,794 6,729,933	88,923 2,188,950	11,846	2,495
lay lune	1938	1,261,381 26,166,621	451,219	6,729,933	2,188,950	-	
iay June	1938	1,261,381 26,166,621	451,219 BASKAT CHEWAN -	6,729,933	2,188,950 ADINGS	115,332	
iay June TOTA	1938 L	1,261,381 26,166,621	451,219 SASKAT CHEWAN - WHEAT	6,729,933	2,188,950 ADINGS OTHER GRAIN	115,332	
May June TOTA:	1938 L	1,261,381 26,166,621	451,219 BASKAT CHEWAN - WHEAT 5,643	6,729,933	2,188,950 ADINGS OTHER GRAIN 1,855	115,332	
une TOTA:	1938 L 1937 1937	1,261,381 26,166,621	451,219 CASKAT CHEWAN - WHEAT 5,643 21,720	6,729,933	2,188,950 ADINGS OTHER GRAIN 1,855 13,190	115,332	
une TOTA:	1938 L 1937 1937 1937	1,261,381 26,166,621	451,219 BASKAT CHEWAN - WHEAT 5,643 21,720 12,260	6,729,933	2,188,950 ADINGS OTHER GRAIN 1,855 13,190 18,941	115,332	
ug. cept.	1938 L 1937 1937 1937 1937	1,261,381 26,166,621	451,219 SASKAT CHEWAN - WHEAT 5,643 21,720 12,260 10,188	6,729,933	2,188,950 ADINGS OTHER GRAIN 1,855 13,190 18,941 5,855	115,332	
ug. Gept. lov.	1938 L 1937 1937 1937	1,261,381 26,166,621	451,219 BASKAT CHEWAN - WHEAT 5,643 21,720 12,260	6,729,933	2,188,950 ADINGS OTHER GRAIN 1,855 13,190 18,941 5,855 1,730	115,332	
June TOTA: ug. cept. oct. occ. fan.	1938 L 1937 1937 1937 1937 1937	1,261,381 26,166,621	451,219 BASKAT CHEWAN - WHEAT 5,643 21,720 12,260 10,188 2,515	6,729,933	2,188,950 ADINGS OTHER GRAIN 1,855 13,190 18,941 5,855	115,332	
ug. lot. lov. loc. lan.	1938 L 1937 1937 1937 1937 1937 1938	1,261,381 26,166,621	451,219 BASKAT CHEWAN - WHEAT 5,643 21,720 12,260 10,188 2,515 5,112	6,729,933	2,188,950 ADINGS OTHER GRAIN 1,855 13,190 18,941 5,855 1,730 2,000	115,332	
ug. ept. ct. ec. an. eb. arch pril	1938 L 1937 1937 1937 1937 1937 1938 1938 1938	1,261,381 26,166,621	451,219 BASKAT CHEWAN - WHEAT 5,643 21,720 12,260 10,188 2,515 5,112 1,049	6,729,933	2,188,950 ADINGS OTHER GRAIN 1,855 13,190 18,941 5,855 1,730 2,000 3,055 5,524 1,700	115,332	
ug. Gept. Oct. Feb. Farch	1938 L 1937 1937 1937 1937 1938 1938 1938 1938	1,261,381 26,166,621	451,219 BASKAT CHEWAN - WHEAT 5,643 21,720 12,260 10,188 2,515 5,112 1,049 26,100 10,100	6,729,933	2,188,950 ADINGS OTHER GRAIN 1,855 13,190 18,941 5,855 1,730 2,000 3,055 5,524 1,700 7,484	115,332	
ug. Gept. Oct. Iov. Oec. Jan. Teb. March April May June TOTA	1938 L 1937 1937 1937 1937 1938 1938 1938 1938 1938	1,261,381 26,166,621	451,219 BASKAT CHEWAN - WHEAT 5,643 21,720 12,260 10,188 2,515 5,112 1,049 26,100 10,100	6,729,933	2,188,950 ADINGS OTHER GRAIN 1,855 13,190 18,941 5,855 1,730 2,000 3,055 5,524 1,700	115,332	



Receipts and Shipments of Grain at the Country Elevators in the Western Division and Platform Loadings for the eleven months ending June 1938.

			DURUM				
		WHEAT	WHEAT	OATS B u s h	BARLEY e 1 s	FLAXSEED	RYE
			to an additional language	RTA - RECEIPT	_		
lug.	1937	3,231,844	200	105,240	39,995	977	31,797
Sept.	1937	19,626,263	423	745,547	341,400	13,046	46,403
et.	1937	10,961,848	143	3,422,738	1,565,222	12,557	29,931
lov.	1937	6,503,492	15	3,727,275	1,164,148	10,713	32,875
Dec.	1937	3,481,628	56	1,416,391	585,509	3,663	9,796
Jan.	1938	3,466,284	Emp	1,530,230	720,834	572	6,988
eb.	1938	1,473,973	\$4.3	1,361,696	294,414	492	6,886
March	1938	2,053,420	79	1,559,162	384,499	2,640	8,102
pril	1938	2,280,193	9-1	1,095,188	211,935	387	6,876
May	1938	1,222,178	1+1	719,794	214,822	427	8,782
June	1938	1,629,061		690,669	220,049	1,474	2,453
TOTA	L	55,930,184	916	16,373,930	5,742,827	46,948	190,886
			A T IN THE PART A	77 1817707717 7 041	7330		
			ALBERTA -	PLATFORM LOAI	OTHER GRAIN:	3	
11	1077		See to the distinct of the Park			_	
ug.	1937		13,681		8,616		
Sept.	1937		360,743		28,676		
oct.	1937		571,903		362,309		
lov.	1937		412,614		380,468		
ec.	1937		207,478		223,457		
an.	1938		152,688		163,588		
eb.	1938		71,187		111,026		
arch	1938		79,076		194,561		
pril	1938		97,445		80,329		
ay	1938		65,480		76,072		
lune	1938		60,599		21,250		
TOTA	L		2,092,294		1,650,352		
		TOTAL COL	יייים זייי אייייייי	RS - PRAIRIE H	DEUTINGE - DI	י אינד אינ	
2.2.00	1077		the same of the same of the same of	the sale of the sa	A CONTRACTOR OF THE PARTY OF TH		606 640
ug.	1937	15,300,864	3,537,789	776,144	4,299,879	16,338	696,640
ept.	1937	34,243,437	8,035,464	3,867,587	6,610,048	128,363	401,583
ct.	1937	16,085,532	1,165,154	6,257,598	3,676,236	109,777	138,788
ov.	1937	8,944,699	871,769	5,611,182	2,540,080	56,860	81,949
ec.	1937	4,874,125	287,907	1,893,888	1,100,694	9,710	27,502
an.	1938	5,152,908	374,037	2,136,404	1,201,902	5,779	18,519
eb.	1938	2,207,552	311,421	1,941,953	778,865	4,282	23,184
arch	1938	3,516,291	613,519	2,595,544	1,133,435	10,756	26,987
pril	1938	3,964,449	584,778	1,971,281	819,071	5,326	25,601
ay	1938	2,254,953	472,056	1,349,294	878,164	8,040	18,897
une TOTA	1938 .L	3,141,904 99,686,714	439,412	1,263,040 29,663,915	812,722 23,851,096	15,363 370,594	9,676 1,469,326
-			and the special particle of the special state of th	n dipudipungka (filipungka anan man sugara a sada anilipung	and the street of the street o		
		TOT	aprilamente de la la companion de la companion	M LOADINGS - I	And the state of t	VCES	
10.00	1027		WHEAT'		OTHER GRAINS		
ug.	1937		947,579		790,935	/	
ept.	1937		2,437,647		2,173,715		
ct.	1937		788,250		628,850		
ov.	1937		531,236		492,135		
ec.	1937		258,111		265,733		
an.	1938		208,425		226,996		
eb.	1938		168,193		214,663		
arch	1938		305,647		343,904		
7	1938		196,589		180,029		
prii			140 210		107 554		
-	1938		140,319		197,554		
pril ay fune TOTA	1938		135,874		90,579		

				411
				100
- 101 x 5				
E RECOME				
1000				
				- 7913
				2577
				1
	BETT COL			
791,75				
2.50				- profile
				10.13
				1.32
				- Tall

Receipts and Shipments of Grain at the Country Elevators in the Western Division, and Platform Loadings for the eleven months ending June 1938.

		WHEAT	DURUM WHEAT B	OATS ushe	BARLEY 1 s	FLAXSEED	RYE
		TOTA	AL SHIPMENTS .	- RAIL - PRAII	RIE PROVINCES		
Aug.	1937	7,515,649	2,446,520	429,472	3,050,353	19,632	465,197
Sept.	1937	23,927,332	7,223,166	1,974,666	5,506,972	40,001	347,261
Oct.	1937	19,198,935	1,396,477	3,286,270	2,280,034	61,817	147,116
Vov.	1937	13,358,771	615,362	5,575,082	3,190,132	83,492	112,299
Dec.	1937	4,728,860	280,014	2,136,262	1,363,940	19,777	33,150
Jan.	1938	5,121,082	245,441	1,834,529	928,006	7,409	9,958
Peb.	1938	2,869,342	206,377	1,514,896	541,739	2,242	13,088
March	1938	3,821,638	418,837	2,172,300	1,096,319	7,296	34,982
April	1938	8,631,303	840,157	2,833,590	1,386,080	17,897	73,977
lay	1938	6,460,003	797,419	3,461,636	1,809,873	60,657	86,677
June	1938	3,066,411	559,510	1,633,730	918,173	31,248	48,755
TOTA	L	98,699,326	15,029,280	26,852,433	22,071,621	351,468	1,372,460
R	eceipts	and Shipment:	s of Grain at	Interior Pub	lic and Semi-	Public Elev	vators for
		nths ending Ju	ne 1938.		ric and somi	I dollo blo	
			RECI	EIPTS - RAIL			
lug.	1937	99,445	ea ea	1017	-	-	-
Sept.	1937	959,486		PRI	-		

			20101				
Aug.	1937	99,445	PI PI	ten	-	-	-
Sept.	1937	959,486	-	-	-	-	-
Oct.	1937	178,779	-	28,114	4,797	-	-
Nov.	1937	55,647	-	84,762	298,446	1,674	~
Dec.	1937	64,735	-	86,191	1,822	-	-
Jan.	1938	4,393	-	274,878	4,928	-	-
Feb.	1938	2,433	805	155,233	36,973	_	
March	1938	2,778	Pro	202,190	83,923	-	
April	1938	45,715		111,690	37,605	**	-
May	1938	13,064	-	9,149	2,611	-	-
June	1938	1,001	-	571	708	-	
TOTA	AL	1,427,476	dade	952,778	471,813	1,674	-
			SHIPM	ENTS - RAIL			
			DILLI III				
Aug.	1937	12,554	-	34,781	2,567	-	
Sept.	1937	29,629	0-1	-	-	-	-
Oct.	1937	109,167	-	51	807		-
Nov.	1937	57,173		5,283	9,841	837	-
Dec.	1937	79,274	-	31,168	62,259	837	-
Jan.	1938	24,406		17,829	141,997	-	-
Feb.	1938	5,877	-	44,350	67,288	-	-
March	1938	1,835		96,512	24,569	-	-
April	1938	535,767	-	506,600	44,386	-	-
May	1938	51,091	-	218,295	114,219	ma	-
June	1938	544,141	-	32,583	7,293	-	~
TOTA	AL	1,450,914	-	989,452	475,226	1,674	-

Receipts of Grain at Vancouver-New Westminster for the eleven months ending June 1938.

		VANCOUVER-NEW	WESTMINSTER	ELEVATORS	- RECEIPTS -	RAIL	
Aug.	1937	45,275	-	-	1,081	-	-
Sept.	1937	387,823	-	98,486	4,357	**	1,235
Oct.	1937	739,798	-	37,973	31,836	89	2,244
Nov.	1937	1,199,282	- 1	232,591	107,790	-	2,850
Dec.	1937	1,932,131	-	682,735	467,507	26	7,079
Jan.	1938	1,859,350	-	373,293	729,264		3,349
Feb.	1938	518,034		12,006	92,026	-	-
March	1938	664,376	-	18,502	96,784	**	2,263
April	1938	117,871	-	17,777	150,819		-
May	1938	26,889	-	84,824	479,790	-	3,362
June	1938	10,246	-	27,586	96,334	-	1,527
TOTA	L	7,501,075		1,585,773	2,257,588	115	23,909

						-
	100,08			and lot of		
					150	. Volt
						-4006
and h		104.050				
			DE LA L			
The Er		Georgians, 1				
100 DE	Tea (0)	STANDER I				
	864,105	CSG, TYOUSE				
12.7						
- 1						
						·1167
		550,28				

		543,433				
						. 2000
						. dans
		HAZ TEL				
		678777				
	Will Street					
		THE PARTY.				
	111111			Teller.		
in married to						
				3155-101-0		
						775
E-675,4						
	100	OPTURE				
				10,000		

Shipments of Grain at Vancouver-New Westminster for the eleven months ending June 1938.

RYE	FLAXSEED	BARLEY s h e l s	OATS B u	WHEAT			Name and Address of the Owner, when the
		RAIL	TS - VESSEL -	SHIPMIN			
1	-	497	5,296	238,517	· Vessel	1937 -	Aug.
1,140	-	3,517	30,358	115,926	Rail		
1	-	324	6,829	323,174	Vessel	1937 -	Sept.
1,887	-	4,936	30,986	120,807	Rail		
**	2	48	5,104	1,159,456	Vessel	1937 -	Oct.
2,850	••	6,290	22,601	115,901	Rail		
-	2	392	3,521	1,414,710	- Vessel	1937 -	Nov.
3,060	-	10,426	31,623	92,035	Rail		
	-	76,016	352,618	1,732,872	- Vessel	1937 -	Dec.
922	~	10,051	23,867	74,392	Rail		
-	92	428,206	245,866	1,167,175	Vessel	1938 -	Jan.
1,601	458	11,610	56,041	87,303	Rail		
•	***	529,905	257,890	1,443,054	Vessel	1938 -	Feb.
320	-	12,367	60,853	41,371	Rail		
-	3	295,960	157,673	1,169,798	- Vessel	1938 -	March
625	gens	8,537	46,785	71,004	Rail		
-	4	80,411	120,116	687,218	Vessel	1938 -	April
740	-	6,718	69,656	48,091	Rail		
-	3	207,684	102,849	155,350	Vessel	1938 -	May
512	•	4,726	45,726	68,439	Rail		
-	3	421,918	31,640	14,975	· Vessel	1938 -	June
1,468	-	5,355	45,886	58,864	Rail		
2	109	2,041,361	1,289,402	9,506,299	Vessel		TOTA
14,385	458	84,533	464,382	894,133	Rail		

Shipments of Grain at Churchill for the month of August 1937.


SHIPMINTS - VESSEL

Aug. 1937 603,982 - -

Shipments of Grain at Prince Rupert for the eleven months ending June 1938.

SHIPMENTS - VESSEL

Dec.	1937	312,928	-	-	-	-
Jan.	1938	306,133	**	ine	••	-
May	1938	143,733	-	-	-	-
June	1938	148,145	000	-/-	in the second	-
TOT.	AL	910,939	100	-	200	-



EXPORTS OF GRAIN BY CANADIAN INLAND PORTS OF EXIT FOR THE ELEVEN MONTHS ENDING JUNE 1938

•		TAGHW	OATS B u	BARLEY s h e 1	RYE s	BUCK- WHEAT	WHEAT FLOUR Barrels
Edmundston,	N.B.	6	246		-	135	5
McAdam Junction,	N.B.	94	9	-	046	-	-
Woodstock,	N.B.	30	516	96	-	445	19
Coaticook,	Que.	144	-	-	-		2
Huntingdon,	Que.	-	10	***	-	-	17
Lake Megantic,	Que.	-	3	-	-	-	-
St. Armand,	Que.	78,511	1,902	30	**		540
St. John's,	Que.	151,838	5,600	70	-	4	1,357
Sutton,	Que.	33		-	M4	-	862
Brockville,	Ont.	-	10		-	-	1
Cobourg,	Ont.	-	-	-	-	-	13,175
Cornwall,	Ont.	-	18	_	_	4	-
Fort Erie,	Ont.	22,400	123	-	_	1,260	37,374
Fort William,	Ont.	4,519,588		390,454	14,175	-	27,491
Goderich,	Ont.	149,940	7 -	421	-	-	-
Niagara Falls,	Ont.	1	6,106	25,080	-	56,323	84,285
Port Arthur,	Ont.	7,695,702	-	477,274	5,824	640	-
Prescott,	Ont,	-	core	-	-	40	15,692
Sarnia,	Ont.	50,000	19	-	-	-	-
Sault Ste, Marie,	Ont.	One	-	-	-	10	-
Toronto,	Ont.	194,000		-	_	-	1,355
Welland,	Ont.	304,036	-	-	-	640	7,848
Windsor,	Ont.	-	6				
TOTAL INLAND PORTS		13,166,085	14,322	893,004	19,999	58,177	190,023

EXPORTS OF GRAIN BY PORTS OVER RAIL AND HIGHWAY FROM FORT FRANCES TO PACIFIC COAST FOR THE ELEVEN MONTHS ENDING JUNE 1938

2110111	2 001191 1016	TITE DATE ANY	WONTHO DIADTI	10 00111 10		
Ont.	11.0	3	-		-	2,040
Man.	548	***	-	-	See	
Man.	420	-	116	-	-	17
Man.	406	-	-	-	***	966
Man.	482	2	-	14	-	6
Sask.	20	123	10	-	-	-
Sask.	138	13	8	-	-	27
Sask.	5	6	-	-	-	-
Alta.	181	-	-	192	•	5
Alta.	2	116	8	94	-	1
B.C.	153	-	85	-	-	1
	2,465	263	227	300	-	2,097
	# 1 5 % M					
	69,465,480	4,193,536	13,446,299	539,222	295,985	3,326,671
	Ont. Man. Man. Man. Sask. Sask. Sask. Alta.	Ont. 110 Man. 548 Man. 420 Man. 406 Man. 482 Sask. 20 Sask. 138 Sask. 5 Alta. 181 Alta. 2 B.C. 153	Ont. 110 3 Man. 548 - Man. 420 - Man. 406 - Man. 482 2 Sask. 20 123 Sask. 138 13 Sask. 5 6 Alta. 181 - Alta. 2 116 B.C. 153 -	Ont. 110 3 - Man. 548 - Man. 420 - 116 Man. 406 - Man. 482 2 - Sask. 20 123 10 Sask. 138 13 8 Sask. 5 6 - Alta. 181 - Alta. 2 116 8 B.C. 153 - 85	Ont. 110 3	Man. 420 - 116

EXPORTS OF G	RAIN BY	CANADIAN	PORTS	FOR	THE	FLEVEN	MONTHS	ENDING	JUNE	1938
--------------	---------	----------	-------	-----	-----	--------	--------	--------	------	------

		WHEAT	OATS B u	BARLEY s h e l	RYE s	BUCK- WHEAT	WHEAT FLOUR Barrels
Charlottetown,	P.E.I.		15,043	9	-	-	_
Digby,	N.S.	-	1,184	-	-	-	-
Halifax,	N.S.	189,799	88,340	18	-	-	580,824
North Sydney,	N.S.	17	15,024	-	in in	6	44,020
Sydney,	N.S.	-	-	-	-	-	1,819
Saint John,	N.B.	8,788,482	351,667	1,851,453	39,085	66,180	584,952
Lacolle,	Que.	-	8	•	~	-	~
Montreal,	Que.	30,394,499	2,338,330	7,764,472	479,838	171,622	1,621,078
Quebec,	Que.	496,087	11,357	351,052	-	-	156
Sorel,	Que.	4,370,184	-	194,543	-	-	-
Three Rivers,	Que.	922,296	-	399,725	-	~	-
New Westminster,	B.C.	466,799	67,544	196,494	-	-	13,564
Prince Rupert,	B.C.	910,939	-	-	-	~	1,520
Vancouver,	B.C.	9,153,846	1,290,454	1,795,302	-	-	286,612
Victoria,	B.C.	-	-	-	-	-	3
Dawson,	Yukon		-				3
Total Canadian At Seaboard Ports	lantic	45,161,364	2,820,953	10,561,272	518,923	237,808	2,832,849
Churchill		603,982	_				
Total Canadian Pacific Ports		10,531,584	1,357,998	1,991,796			301,702
GRAND TOTAL VIA CANADIAN SEABOARI	D PORTS	56,296,930	4,178,951	12,553,068	518,923	237,808	3,134,551

FLAXSEED

		Month of June 1938 Bushels	ll months ending June 1938
Halifax,	N.S.		4
Saint John,	N.B.	-	8,868
Montreal,	Que.		7,053
Vancouver,	B.C.	2	33
Sarnia,	Ont.		6
Sault Ste. Marie,	Ont.		4
Brandon,	Man,	14	14
Moose Jaw,	Sask.	136	136
Coutts,	Alta.	18	18
TOTAL		170	16,136

where short the court contacts have not only story of the party of the court of the

				1000		
PSPLYCHE BEGLES HIPPIN SPELES					A.S.T.	
1000, 122, 1 1004 1000, 1 1000, 1 1000		CONTRACTOR OF THE PARTY OF THE	785,646.	TO SERVE		

Bright he was the Expense states to see the section of the section

Section 2001	

tagracult montan analoga, inclusively assistant and person them are interested in

	(a section)	WAS ST
	55-1-10-10-10-10-10-10-10-10-10-10-10-10-1	

EXPORTS OF BRAN, SHORTS, ETC., OATMEAL, ROLLED OATS AND CORN FOR THE ELEVEN MONTHS ENDING JUNE 1938

		Bran, Shorts Middlings cwt.	Oatmeal and Rolled Oats cwt.	Corn Bus.
Charlottetown,	P.E.I.	4	1	4
Halifax,	N.S.	30,060	94,777	402
North Sydney,	N.S.	1,240	1,738	309
Saint John,	N.B.	53,897	177,555	80
Montreal,	Que.			
Quebec,	Que.	606,147	300,375	1,150
Vancouver,		3,037	545	
	B.C.	2,739	543	
New Westminster,	B.C.	306		-
Dawson,	Yukon		1	
TOTAL (Canadian (Seaboard Ports		697,430	574,988	1,945
	CA	ANADIAN INLAND PORTS OF	EXIT	
Lunenburg,	N.S.	20		-
Edmundston,	N.B.	2		-
McAdam Junction,	N.B.	4		4
St. Stephen,	N.B.	44	The state of the s	
Woodstock,	N.B.	144	200	90
Huntingdon,	Que.	493		
Lake Megantic,	Que.	14		EVAL
Rock Island,	Que.	540		
St. Armand,	Que.	1,706	5	16
St. John's,	Que.	11,397		10
Sutton,			ALMERICA INC.	
	Que.	3,522	Tallian Tallian - I	
Brockville,	Ont.	30	3 000	
Cobourg,	Ont.	0.000	1,062	
Fort Erie,	Ont.	2,003	74	2,542
Fort William,	Ont.	46,120		-
Morrisburg,	Ont.	421		-
Niagara Falls,	Ont.	1,754 .	16,218	-
Prescott,	Ont.	779	-	-
Sarnia,	Ont.	460	-	3
Welland,	Ont.	4,330		-
Windsor,	Ont.	888		1,195
TOTAL INLAND PORTS		74,671	17,359	3,760
	RAILWAY AND HI	GHWAY FROM FORT FRANCE	S TO PACIFIC COAST	
Fort Frances,	Ont.	1,020	-	
Brandon,	Man.	The state of the s	-	8
Winnipeg,	Man.	-		2
North Portal,	Sask.	2,064	The state of the s	-
Coutts,	Alta.	7		-
COTAL		3,091	•	10
GRAND TOTAL		775,192	592,347	5,715

STATISTICS CANADA LIBRARY BIBLIOTHEQUE STATISTIQUE CANADA 1010675123 4.190 relig A FORTERO 1919 . 224,1 . a retain . 1 11 2 - manipul Linuxed expl (Total at home through the : # #0 : 100 . ace. Mary In 440 112 200 , All rains 116 OSY . , Pass and (=36) 10 - FIRST