156-201 CI

Historical File Copy

CANADA

DEPARTMENT OF TRADE AND COMMERCE

DOMINION BUREAU OF STATISTICS

TRANSPORTATION BRANCH

TELEGRAPH STATISTICS


For

1928

Published by Authority of the Hon. James Malcolm, M.P.,

Minister of Trade and Commerce

OTTAWA



DEPARTMENT OF TRADE AND COMMERCE DOMINION BUREAU OF STATISTICS TRANSPORTATION BRANCH OTTAWA

Dominion Statistician, R.H. Coats, B.A., F.S.S., (Hon.), F.R.S.C. Chief, Transportation Branch, G.S. Wron, B.Sc.

TELEGRAPH STATISTICS

FOR

1928

Gross revenues of all telegraph and cable systems operating in Canada during 1928 amounted to \$14,740,641 which was an increase over the 1927 revenues of \$1,750,092, or 13.5 per cent, and operating expenses amounted to \$11,647,063, or \$1,046,651 in excess of the 1927 expenses. All systems except the Dominion Telegraph and the Pacific Cable Board, which operated at a loss, showed increases in both gross and net revenues, the total net revenues being \$3,093,578 as against \$2,390,137 in 1927.

Pole line mileage amounted to 53,777 miles which was 1,046 miles more than for 1927, and wire mileage increased by 14,432 miles, amounting to 337,971 miles at the end of the year. There was also an increasing use of metallic circuits for carrier systems which greatly increased the capacities of the systems without corresponding increases in wire mileage.

The total number of employees was 7,639, or an increase of 401 over the 1927 total, and salaries and wages for the year amounted to \$8,603,986 excluding \$396,982 commissions paid by the Canadian National and Canadian Pacific systems to operators not considered employees of their commercial telegraph systems.

The number of telegraph offices in Canada increased by 24 during the year, or to 4,909. These included 62 offices of Canadian companies located in other countries, principally the United States.

Telegrams transmitted, including messages originated at Canadian stations and messages received from United States lines destined to Canadian stations, amount of 16,362,954 which was 1,232,047 more than were transmitted in 1927. The total number of cablegrams sent was 1,285,548 and cablegrams received numbered 6,861,195, which included 5,904,565 cablegrams relayed to the United States by the Western Union Telegraph Company at their Canso station. Excluding these relays, the number of cablegrams received amounted to 956,630. For the Marconi Wireless System only messages from land to land were included with cablegrams. Wireless messages to and from ships and stations were included with telegrams. Wireless messages originating at stations of other companies and forwarded over their wires to Marconi stations were included by those companies with cablegrams and the statistics contain duplications to that extent. The various types of commercial wireless messages transmitted by the Marconi System are shown separately, but these do not include the service messages to and from ships and stations.

During the year \$9,776,090 was transferred by telegraph as against \$9,241,864 in 1927.

The telegraph and cable companies reported new construction valued at \$1,914,737 and alterations and repair work costing \$1,288,619, or a total expenditure for construction of \$3,203,356 for the year.

Poles used numbered 57,288 and cost \$253,413. Materials used included 318.7 tons of galvanized wire valued at \$32,455; 1,589.8 tons of copper wire valued at \$556,085, and batteries and other materials valued at \$1,499,594.

- -

TELEGRAPH STATISTICS

| Table 1 GROSS REVENUE Company | Year ended Dec. 31st 1928 1927 |
|--|--|
| Canadian National Telegraphs Canadian Pacific Railway Company Dominion Government Telegraph Service Halifax and Bermudas Cable Company Canadian Marconi Wireless Company North American Telegraph Company Pacific Cable Board Temiskaming & Northern Ontario Railway Commission Western Union Telegraph Company | \$ 5,607,295 \$ 4,886,204 5,668,258 4,945,359 298,663 309,146 221,855 201,690 866,275 761,518 573.930 426,790 185,134 246,211 118,213 95,145 1,201,018 1,118,486 |
| Total | 14,740,641. 12,990,549 |
| Source | |
| Local Messages Conjoint Messages Press Reports Market Reports Cablegrams Money Orders Leased Wires Miscellaneous | \$7,000,077 \$6,320,533 2,75 ¹ +,935 2,581,368 118,213 113,801 1499,484 309,670 1,721,308 1,525,697 158,871 150,110 1,757,245 1,219,969 730,508 769,401 |
| Total | 14,740,641 12,990,549 |
| Table 2 Company Canadian National Telegraphs Canadian Pacific Railway Company Dominion Government Telegraph Service Halifax and Bermudas Cable Company Canadian Marconi Wireless Company North American Telegraph Company Pacific Cable Board Temiskaming & Northern Ontario Railway Commission Western Union Telegraph Company | \$4,441,009 \$4,129,667 3,439,270 3,052,247 840,451 702,401 65,611 60,831 814,885 712,748 559,457 414,274 471,289 531,163 43,285 38,538 971,806 998,493 |
| Total | 11,647,063 10,500,1412 |
| Source | |
| Maintenance - Line and Equipment Ruildings, Offices, etc. | \$2,131,451 \$1,389,491 23,031 372,810 |
| Operation - Salaries of Operators, Agents, etc. Commissions Local Office Expenses, Materials | 6,573,919 6,231,174 269,295 253,114 737,468 616,685 |
| General - Salaries of General Office Clerks & Offi Insurance Legal Expenses Miscellaneous | 16,455 985,220 985,200 985,200 |
| Total | 11.647,063 10,600,418 |

| Table 3. NE | POPERATING REVE | NUES | | |
|--|----------------------|----------------------|--|---|
| | | | Year ended | Dec. 31st |
| Company | | | 1928 | 1927 |
| Canadian National Telegraphs Canadian Pacific Railway Company Dominion Government Telegraph Ser Halifax & Bermudas Cable Company | rvice | \$ | 1,166,286 2,228,988 541,788 156,244 | \$ 756,537 1,893,112 Dr. 393,255 140,809 |
| Canadian Marconi Wireless Company | P | | 51,390 | 48,770 |
| North American Telegraph Company | | | 14,473 | 12,516 |
| Pacific Cable Board | | Dr. | | Dr. 284,952 |
| Temiskaming & Northern Ontario Re | ailway Commission | | 74,928 | 56,607 |
| Western Union Telegraph Company | | | 229,212 | 159,993 |
| | Total | | 3,093,578 | 2,390,137 |
| | | 799 | | |
| | | | | |
| Table 4. | INCOME ACCOUNT | | | |
| 20076 11 | INCOME MOCCONI | | | |
| Company | Additions | to Income | | orporate ncome |
| | 1928 | 1927 | 1928 | 1927 |
| | | | | |
| Canadian National Telegraphs | \$ 78,808 | \$ 59,388 | \$ 1,245,094 | \$ 815,925 |
| Canadian Pacific Railway Co. | the test tan ma | | 2,228,988 | |
| Dominion Govt. Telegraph Service | **** | | Dr. 541,788 | |
| Halifax & Bermudas Cable Co. | 28,869 | 17,496 | 185,113 | 158,305 |
| Canadian Marconi Wireless Co. | 1,473,265 | 1,148,418 | 1,524,655 | |
| North American Telegraph Co. | The copy date pale | | 14,473 | |
| Pacific Cable Board | | the ter and the gall | Dr. 286,155 | |
| Temiskeming & N. Ont. Ry. Comm. Western Union Telegraph Co. | | | 74,928 | - ' ' |
| mestern onton relegraph co. | family and were age. | | 229,212 | 159,993 |
| Total | 1,580,942 | 1,225,302 | 4,674,520 | 3,615,439 |
| | | | | |
| | madnations | fmam | 9v-+ /5 | |
| | Deductions Income | Irom | | orporate come |
| Company | 1928 | 1027 | | |
| Outparty | 1920 | 1927 | 1928 | 1927 |
| Consdian National Malagnaha | 491,495 | 447,355 | 757 500 | 7(6 570 |
| Canadian National Telegraphs Canadian Pacific Railway Co. | 50,895 | 50,253 | 753,599 2,178,093 | |
| Dominion Govt. Telegraph Service | 50,055 | 50,255 | | 1,842,859 Dr. 393,255 |
| Halifax & Bermudas Cable Co. | 33,407 | 39,203 | 151,706 | |
| Can. Marconi Wireless Co. | 1,183,427 | 1,065,450 | 341,228 | 131,738 |
| North American Telegraph Co. | 7,155 | 5,664 | 7,318 | 6,852 |
| Pacific Cable Co. | pa no, pa 100 | | Dr. 286,155 | Dr. 284,952 |
| Temiskaming & N. Ont. Ry. Comm. | ~~~~ | | 74,928 | 56,607 |
| Western Union Telegraph Co. | 27,565 | 25,391 | 201,647 | 134,602 |
| | | | | |

Total

1,793,944 1,633,316 2,880,576 1,982,123

NITA. Vi


| Table 5. | POLE LINE MILEAGE | Year ended | |
|----------------------------------|--------------------------------|-------------------|-----------------|
| Oompany Vational T | | 1928 | 1927 |
| Canadian National T | | 23,412 16,429 | 23,049 |
| Dominion Government | | 10,765 | 10,737 |
| Temiskaming & North | ern Ontario Railway Commission | 450 | 449 |
| Western Union Teleg | raph Co. | 2,721 | 2,721 |
| Province | Total | 53,777 | 52,731 |
| Prince Edward Island | d. | 274 | 274 |
| Nova Scotia | | 3,303 | 3,273 |
| New Brunswick | | 2,912 | 2,906 |
| Quebec Dntario | | 6,955 | 6,947 |
| Manitoba | | 11,494 | 11,532 |
| Saskatchewan | | 8,353 | 7,987 |
| Alberta | | 5,505 | 5,316 |
| British Columbia Yukon | | 9,259 | 8,939 |
| Newfoundland | | 65 0 14 | 650 14 |
| United States | | 641 | 641 |
| | Total | 53,777 | 52,731 |
| Table 6. | WIRE MILEAGE | | |
| Company | | | |
| Canadian National Te | elegraphs | 141,523 | 136,143 |
| Canadian Pacific Rai | ilway Company | 160,287 | 151,329 |
| Dominion Government | | 14,299 | 14,173 |
| North American Teleg | | 445 | 445 |
| Western Union Telegr | ern Ontario Railway Commission | 3,288 18,129 | 3,270 18,179 |
| | Total | _337.971 | 323,539 |
| Province | 10 val | | 253,339 |
| | | and a | |
| Prince Edward Island Nova Scotia | | 882 14,743 | 767 14,696 |
| New Brunswick | | 15,685 | 15,614 |
| Quebec | | 39,067 | 37,283 |
| Ontario | | 118,041 | 116,188 |
| Manitoba Saskatchewan | | 29,991 43,680 | 27,768 |
| Alberta | | 31,275 | 30,387 |
| British Columbia | | 37,244 | 33,261 |
| Yukon | | 650 | 650 |
| Newfoundland United States | | 6,699 | 6,698 |
| Juliou Diales | | | |
| | Total | 337,971 | 323,539 |
| Class | | | |
| Iron - Overhead | | 167,316 | 167,978 |
| Copper- Overhead | | 162,945 | 149,008 |
| | cables | 2,359 | 1,814 |
| " Underground Submarine | | 4,295 | 3,752 |
| Submarine | Total | 1,056 | 987 |
| · · · | 10 (a) | 337,971 | 323,539 |

| T | a | b | 1 | e | | 7 |
|---|---|---|---|---|---|---|
| _ | - | - | - | - | _ | - |

EMPLOYEES AND SALARIES

Year Ended Dec. 31st

| Company | 1928 1927 | | | | |
|--|--|---|--|--|--|
| | No. | Amount | No. | Amount | |
| | | \$ | | \$ | |
| Canadian National Telegraphs (1) Canadian Pacific Railway Company (2) Dominion Govt. Telegraph Service Halifax & Bermudas Cable Co. Canadian Marconi Wireless Company North American Telegraph Company Pacific Cable Board Temiskaming & Northern Ont. Ry. Comm. Western Union Telegraph Company | 3,263 2,171 1,242 21 324 16 131 23 448 | | (3) 3,015 (4) 1,968 1,200 20 317 17 140 22 539 | (4)2,343,474 537,065 24,690 349,659 13,784 267,693 | |
| Total | 7,639 | 8,603,986 | 7,238 | 7,957,064 | |
| Class | | | | | |
| Operators- Male Female Other Officers and Employees Total | 2,584 871 4,184 7,639 | | 2,472 827 3,939 7,238 | | |
| (1) Excluding 1,727 Commission Operator | rs - Commi | ssions \$232,019 | | | |
| (2) " 110 " " (3) " 1,728 " " " (4) " 97 " " | _ # | \$164,963 | 3. 7. | | |
| Table 8. NUMBER OF | F OFFICES | Year e | nded Dec. | 31st | |
| Company | | 1928 | Taca Dec. | 1927 | |
| Canadian National Telegraphs Canadian Pacific Railway Co. Dominion Government Telegraph Service Halifax & Bermudas Cable Co. Canadian Marconi Wireless Company North American Telegraph Company Pacific Cable Board Temiskaming & Northern Ontario Ry. Comm. Western Union Telegraph Company Total | | (1) 1,943 (2) 1,638 (3) 1,040 (4) 3 (5) 31 18 4 38 194 4,909 | (6) (2) (3) (4) (5) | 1,941 1,566 1,082 3 31 19 4 37 202 | |
| (1) Includes 30 outside of Canada. (2) " 16 " " " (3) " 2 in Newfoundland. (4) " 2 outside of Canada. (5) " 12 " " " (6) " 31 " " | | | | | |
| Province | | | | | |
| Prince Edward Island Nova Scotia New Brunswick Quebec Ontario Manitoba Saskatchewan Alberta British Columbia Yukon Cutside of Canada | | 29 262 168 858 1,238 324 684 379 890 15 | | 29 241 169 821 1,263 320 674 355 935 15 63 | |
| Total | | 4,909 | | 4,885 | |
| | | | | | |



| 990 | | | - | | - | |
|-----|-----|---|---|----------|---|---|
| I | 2 | n | | α | u | |
| -40 | Cir | w | - | 5 | 7 | • |
| | | | | | | |

MESSAGES Telegrams Sent (By Provinces)

| Province | | Year ende | d Dec. 31st 1927 |
|--|-------|--|--|
| Prince Edward Island Nova Scotia New Brunswick Quebec Cntario Manitoba Saskatchewan Alberta British Columbia Yukon Outside of Canada # | | 70,978 752,350 505,316 2,353,419 4,398,052 1,492,572 1,032,175 1,159,959 1,739,406 90,071 29,679 | 72,212 689,428 468,075 2,566,644 4,002,005 1,309,769 932,035 924,087 1,583,886 86,533 32,721 |
| | Total | 13,623,977 | 12,667,395 |

MESSAGES SENT AND RECEIVED

Land Messages

| Company | 1928 1927 | |
|---|---|----|
| | : Received : : Received : Sent : from U.S.A.: Sent : from U.S. | |
| Canadian National Telegraphs Canadian Pacific Railway Co. Dominion Govt. Telegraph Service Canadian Marconi Wireless Co. North American Telegraph Co. Temiskaming & N. Ont. Ry. Comm. Western Union Telegraph Co. | 5,928,152 2,310,741 5,713,071 2,162,47 6,044,595 814,002 5,372,521 699,93 535,605 536,842 4 38,217 4 72,128 4 30,039 4 69,56 47,437 36,990 44,276 34,25 149,683 4,159 135,613 881,245 832,312 | 38 |
| Total | 13,624,934 3,238,020 12,664,674 2,966,23 | 33 |

NUMBER OF CABLEGRAMS

| Company | 1928 | 1927 |
|--|--|--|
| | Sent : Received | : Sent : Received |
| Canadian National Telegraphs Canadian Pacific Railway Co. Halifax & Bermudas Cable Co. Canadian Marconi Wireless Co. North American Telegraph Co. Pacific Cable Board. Temiskaming & N. Ont. Ry. Comm. Western Union Telegraph Co. | (1) 296,862 (1) 243,532 440,539 382,797 87,713 115,772 (2) 164,498 (2) 191,968 775 976 22,637 20,717 1,128 868 271,396 (3)5,904,565 | 247,697 204,691 414,007 376,259 83,978 116,691 (2) 120,307 (2) 77,133 672 973 24,317 21,773 1,279 794 240,187(3)4,734,013 |
| Total | 1,285,548 6,861,195 | 1,132,444 5,532,327 |
| Total excluding relays | 956,630 | 798,314 |

[#] On Canadian Lines in U.S.A.

Messages to and from ships and stations.

(1) Includes messages to and from wireless stations.

(2) Includes only messages from land to land

(3) Cablegrams relayed.




Table 9- Cont'd. ## MARCONI WIRELESS MESSAGES

| | Year ended Dec. 31st | | | | | |
|---|----------------------|--------|--------|--------|--------|--------|
| | Nova | Scotia | Queb | ec | Ontar | io |
| | 1928 | 1927 | : 1928 | 1927 : | 1928 | 1927 |
| Private messages sent to ships and stations | 10,526 | 8,947 | 12,089 | 9,722 | 5,437 | 5,095 |
| Private messages received from ships and stations | 34,263 | 34,518 | 17,474 | 15,534 | 13,991 | 12,923 |
| Messages sent to Government ships | 353 | 1,356 | 1,295 | 291 | 509 | 559 |
| Messages received from Government ships | 749 | 1,463 | 1,840 | 194 | 387 | 906 |
| Government messages sent to stations | 929 | 3,005 | 1,217 | 134 | 128 | 930 |
| Government messages received from stations | 1,389 | 3,264 | 1,897 | 125 | 138 | 734 |

[/] Included in total of telegrams.

Table 10

MONEY TRANSFERS FORWARDED

Total 48,209 52,553 35,812 26,000 20,590 21,147

Including those received from Foreign Countries

| Company | | Year ended | Dec. 31st 1927 |
|--|-------|---------------------------------------|---------------------------------------|
| Canadian National Telegraphs Canadian Pacific Railway Company North American Telegraph Company Western Union Telegraph Company | | \$ 7,533,394 1,642,207 21,460 579,029 | \$ 7,105,370 1,531,410 17,662 587,422 |
| | Total | 9,776,090 | 9,241,864 |

