Historical File Copy

56-201 01

CANADA DEPARTMENT OF TRADE AND COMMERCE DOMINION BUREAU OF STATISTICS TRANSPORTATION BRANCE

TELEGRAPH STATISTICS

For


1929

Published by Authority of the Hon. H. H. Stevens, M.P., Minister of Trade and Commerce

OTTAWA

+ +

1930



DEPARTMENT OF TRADE AND COMMERCE DOMINION BUREAU OF STATISTICS TRANSPORTATION AND PUBLIC UTILITIES BRANCH OTTAWA

Dominion Statistician, R.H. Coats, B.A., F.S.S., (Hon.), F.R.S.C. Chief, Transportation and Public Utilities Branch, G.S. Wrong, B.Sc.

TELEGRAPH STATISTICS FOR 1929

Gross revenues of all telegraph and cable systems operating in Canada during 1929 amounted to \$16,256,441 which was an increase over the 1928 revenues of \$1,515,800, or 10.2 per cent, and operating expenses amounted to \$12,590,364, or \$943,301 in excess of the 1928 expenses, the total net revenues being \$3,666,077 as against \$3,093,578 in 1928.

Pole line mileage amounted to 52,835 miles which was 942 miles less than for 1928, but wire mileage increased by 22,912 miles, amounting to 360,883 miles at the end of the year.

The total number of employees was 3,056, or an increase of 417 over the 1928 total, and salaries and wages for the year amounted to \$9,379,779, excluding \$425,545 commissions paid by the Canadian National and Canadian Pacific systems to operators not considered employees of their commercial telegraph systems.

The number of telegraph offices in Canada decreased by 143 during the year, or to 4,766. These included 38 offices of Canadian companies located in other countries, principally the United States.

Telegrams transmitted, including messages originated at Canadian stations and messages received from United States lines destined to Canadian stations, amounted to 18,029,973, which was 1,172,753 more than were transmitted in 1928. The total number of cablegrams sent was 1,151,138 and cablegrams received numbered 4,059,788, which included 3,160,522 cablegrams relayed to the United States by the Western Union Telegraph Company at their Canso station. Excluding these relays, the number of cablegrams received amounted to 899,266. For the Marconi Wireless System only messages from land to land were included with cablegrams. Wireless messages to and from ships and stations were included with telegrams. Wireless messages originating at stations of other companies and forwarded over their wires to Marconi stations were included by those companies with cablegrams and the statistics contain duplications to that extent. The various types of commercial wireless messages transmitted by the Marconi System are shown separately, but these do not include the service messages to and from ships and stations.

During the year \$11,295,857 was transferred by telegraph as against \$9,776,090 in 1928.

The telegraph and cable companies reported new construction valued at \$3,050,123 and alterations and repair work costing \$1,796,632, or a total expenditure for construction of \$4,846,755 for the year.

Poles used numbered 64,322 and cost \$316,817. Materials used included 270 tons of galvanized wire valued at \$31,021, 2,025 tons of copper wire valued at \$900,116, and batteries and other materials valued at \$2,148,498.

During the year the Canadian National acquired the Maritime lines formerly operated by the Western Union Telegraph Company and the Dominion Government System sold 1,006 miles of pole line in southern districts of British Columbia.

300 8/8/30/GA




Table 1 Company	GROSS REVEN	UE Year ende 1929	ed Dec. 31st 1928
Canadian Paci Dominion Gove Halifax and H Canadian Marc North America Pacific Cable Temiskaming &	onal Telegraphs fic Railway Company ernment Telegraph Service Bermudas Cable Company coni Wireless Company in Telegraph Company e Board Northern Ontario Railway Commiss: Telegraph Company	\$6,885,869 6,011,458 356,485 131,563 960,694 862,160 160,777 110,553 776,882	\$5,607,295 5,668,258 298,663 221,855 866,275 573,930 185,134 118,213 1,201,018
	Tota	16,256,441	14,740,641
Source			
Local Message Conjoint Mess Press Reports Market Report Cablegrams Money Orders Leased Wires Miscellaneous	ages s	\$7,444,306 2,641,839 405,539 712,993 1,625,887 186,332 2,398,341 841,204	\$7,000,077 2,754,935 118,213 499,484 1,721,308 158,871 1,757,245 730,508
	Tota	16,256,441	14,740,641
Table 2 Company	OPERATING EXP	<u>ENSES</u> \$5,675,976	\$4,441,009
Canadian Paci Dominion Gove Halifax and E Canadian Marco North America Pacific Cable Temiskaming &	fic Eailway Company rnment Telegraph Service ermudas Cable Company oni Wireless Company n Telegraph Company	3,445,524 723,579 84,683 774,928 852,206 446,301	3,439,270 840,451 65,611 814,885 559,457 471,289 43,285 971,806
	Total	12,590,364	11,647,063
Source			
Maintenance -	Line and Equipment Buildings, Offices, etc.	\$2,183,693 303,170	\$2,131,451 23,031
Operation -	Salaries of operators, agents, e Commissions Local Office Expenses, Materials	tc. 6,541,726 603,309 1,190,024	6,573,919 269,295 737,468
General -	Salaries of General Office Clerks and Officers Insurance Legal Expenses Miscellaneous	666,273 23,115 3,117 1,075,937	1,176,222 16,455 691 718,531
	Total	12,590,364	11,647,043

CONTRACTOR OF A PARAMETER statistical international and a second TUNETHE STOREa NO. NO. 1971 - 1922 1971 - 1922 1972 - 1922 1973 - 1923 4.59, 640 ALEALEN LIAGUA

Table 3.	NET OPERATING REVENUES		Vear en	ded	Dec. 31st
Company			1929		1928
Canadian National Telegr Canadian Pacific Railway Dominion Government Tele Halifax and Bermudas Cab Canadian Marconi Wireles North American Telegraph Pacific Cable Board Temiskaming & Northern C Western Union Telegraph	Company graph Service le Company s Company Company mtario Railway Commission	Dr. Dr.	\$1,209,893 2,565,934 367,094 46,880 185,766 9,954 285,524 65,476 234,792	Dr. Dr.	\$1,166,286 2,228,988 541,788 156,244 51,390 14,473 286,155 74,928 229,212
	Total		3,666,077		3,093,578

Table 4

.

INCOME ACCOUNT

Company	Additions	to Income	Gross Cor	porate Income
	1929	1928	1929	1928
Canadian National Telegraphs Canadian Pacific Railway Co. Dominion Govt. Telegraph Service Halifax & Bermudas Cable Co. Canadian Marconi Wireless Co. North American Telegraph Co. Pacific Cable Board Temiskaming & Northern Ont. Ry. Co Western Union Telegraph Company	\$ 65,502 7,271 1,663,320 5,152 		\$1,275,395 2,565,934 Dr. 367,094 54,151 1,849,086 15,106 Dr. 285,524 65,476 234,792	14,473

Total 1,741,245 1,580,942 5,407,322 4,674,520

Company	Deductio. Incom			rporate
	1929	1928	1929	1928
Canadian National Telegraphs Canadian Pacific Railway Co. Dominion Govt. Telegraph Service Halifax and Bermudas Cable Co. Canadian Marconi Wireless Co. North American Telegraph Co. Pacific Cable Board Temiskaming & Northern Ont. Ry. Co. Western Union Telegraph Company	\$ 921,441 271,288 177,885 1,327,891 4,209 27,821	33,407 : 1,183,427 7,155	\$ 353,954 2,294,646 Dr. 367,094 Dr. 123,734 521,195 10,897 Dr. 285,524 65,476 206,971	151,706 341,228 7,318
Total	2,730,535	1,793,944	2,676,787	2,880,576





Table 5 Company	POLE LINE MILEAGE	Year ended 1929	Dec. 31st 1928
Canadian National Telegraphs Canadian Pacific Railway Compar Dominion Government Telegraph S Temiskaming & Northern Ontario Western Union Telegraph Company	Service Railway Commission	24,565 16,794 9,848 450 1,178	23,412 16,429 10,765 450 2,721
	Total	52,835	53,777
Province			
Prince Edward Island Nova Scotia New Brunswick Quebec Ontario Manitoba Saskatchewan Albertą British Columbia Yukon Newfoundland United States		276 3,204 2,695 6,924 11,372 4,481 8,565 5,603 8,401 650 14 650	274 3,303 2,912 6,955 11,494 4,417 8,353 5,505 9,259 650 14 641
	Total	52,835	53,777
<u>Table 6</u> . <u>Company</u>	WIRE MILEAGE		
Canadian National Telegraphs Canadian Pacific Railway Compar Dominion Government Telegraph S North American Telegraph Compar Temiskaming and Northern Ontari Western Union Telegraph Company	Service hy io Railway Commission	166,121 167,664 12,455 445 3,288 10,910	141,523 160,287 14,299 445 3,288 18,129
	Total	360,883	337,971
Province			
Prince Edward Island Nova Scotia New Brunswick Quebec Ontario Manitoba Saskatchewan Alberta British Columbia Yukon Newfoundland United States		875 15,537 16,183 43,300 124,583 32,273 45,940 35,520 38,973 653 14 7,032	882 14,743 15,685 39,067 118,041 29,991 43,680 31,275 37,244 650 14 6,699
	Total	360,883	337,971
Class Iron - Overhead Copper - Overhead " in cables " Underground " Submarine		164,724 186,604 2,559 5,882 1,114	167,316 162,945 2,359 4,295 1,056
	Total	360,883	337,971

TELEGRAPH STATISTICS

-4-




- 5 -

Table 7.

. .

EMPLOYEES AND SALARIES

		Year end	led Dec. 31st	t 1928
	No.	Amount	No.	Amount
	3,927 2,259 1,100 21 294 16 132 26 281 8,056	\$ (1)4,875,5	$\begin{array}{c} 23 (3) 3,263 \\ 205 (4) 2,171 \\ 38 1,242 \\ 44 21 \\ 22 32^{1} \\ 391 16 \\ 286 131 \\ 663 25 \\ 607 448 \end{array}$	\$ (3) 4,070,848 (4) 2,701,113 25,112 4 347,465 14,409 229,648 3 20,524 3 641,557
Class				
Operators - Male Female Other Officers and Employees Total	2,477 1,002 4,577 8,056		2,58 ¹ 871 4,18 ¹ 7,639	L +
(1) Excluding 1,868 Commission Operators (2) " 138 " " (3) " 1,727 " " (4) " 110 " "	- Col	11 11	243,878. 181,667. 232,019. 164,963	
Table 8. NUMBER	OF OFF	ICERS	Year end	led Dec. 31st 1928
Canadian National Telegraphs Canadian Pacific Railway Co. Dominion Government Telegraph Service Halifax and Bermudas Cable Company Canadian Marconi Wireless Company North American Telegraph Company Pacific Cable Board Temiskaming & Northern Ontario Railway Co Mestern Union Telegraph Company		(1) (2) (3) (4) (5)	2,135 1,642 895 3 31 18 4 38	$ \begin{array}{cccccccccccccccccccccccccccccccccccc$
	Total		4,766	4,909
(1) Includes 7 outside of Canada (2) " 15 " " " (3) " 2 in Newfoundland (4) " 2 outside of Canada (5) " 12 " " " (6) " 30 " " " " (7) " 16 " " "				
Province				
Prince Edward Island Nova Scotia New Brunswick Quebec Ontario Manitoba Saskatchewan Alberta British Columbia Yukon Cutside of Canada			36 253 175 860 1,233 317 701 387 751 15 38	29 262 168 858 1,238 324 684 379 890 15 62
	Total	-	4,766	4,909



-6-

Table 9.

. . .

MESSAGES Telegrams Sent (By Provinces)

Province		Year ended De 1929	c. 31st 1928
Prince Edward Island Nova Scotia New Brunswick Quebec Ontario Manitoba Saskatchewan Alberta British Columbia Yukon Cutside of Canada #	4 1 1	67,847 747,358 669,788 ,732,504 ,677,344 ,513,691 ,060,902 ,168,053 ,870,077 103,777 31,771	70,978 750,978 505,316 2,351,963 4,396,103 1,492,572 1,032,175 1,159,959 1,739,406 90,071 29,679
r	lotal <u>14</u>	,643,112	13,619,200

MESSAGES SENT AND RECEIVED


Land Messages

	19)29	1928		
		: Received :	:	Received	
Company	Sent	:From U.S.A.:	Sent :	From U.S.A.	
Canadian National Telegraphs Canadian Pacific Railway Co. Dominion Government Telegraph Service Canadian Marconi Wireless Co. North American Telegraph Co. Temiskaming & N. Ont. Ry. Comm. Western Union Telegraph Co.	7,064,922 6,415,646 537,080 4 36,484 49,389 125,085 414,506	2,423,286 843,559 4 78,124 38,125 3,767	5,928,152 6,044,595 535,605 4 32,483 47,437 149,683 881,245	2,310,741 814,002 4 72,128 36,990 4,159	
Total	14,643,112	3,386,861	13,619,200	3,238,020	

NUMBER OF CABLEGRAMS

		10	929	1928
Company	-	Sent	: Received :	Sent : Received
Canadian National Telegraphs Canadian Pacific Railway Co. Halifax & Bermudas Cable Co. Canadian Marconi Wireless Co. North American Telegraph Co. Pacific Cable Board Temiskaming & N. Ont. Ry. Comm. Western Union Telegraph Co.	(1)	452,149 364,042 43,662 119,078 784 20,380 1,121 149,922	54,122 (2) 135,084 803	 (1) 296,862 (1)243,532 440,539 382,797 87,713 115,772 (2) 164,498 (2)191,968 775 976 22,637 20,717 1,128 868 271,396 (0)5,904,565
Total	-	1,151,138	4,059,788	1,285,548 6,861,195
Total excluding relays			899,266	956,630

- On Canadian lines in U.S.A.
- Messages to and from ships and stations.
(1)- Includes messages to and from wireless stations.
(2)- Includes only messages from land to land
(3)- Cablegrams relayed



.....

w

Table 9 - Contid. / MARCONI WIRELESS MESSAGES

	Year ended Dec. 31st					
	Nova Scotia		: Quebe	: Quebec :		rio
	1929	: 1928	: 1929 :	1928 :	1929	1928
Private messages sent to ships and stations	13,821	10,526	12,460	12,089	5,307	5,437
Private messages received from ships and stations	40,756	34,263	17,203	17,474	13,238	13,991
Messages sent to Government ships	350	353	1,307	1,295	493	509
Messages received from Government ships	904	749	1,753	1,840	357	387
Government messages sent to stations	1,009	929	1,507	1,217	230	128
Government messages received from stations	2,027	1,389	1,642	1,897	244	138
Total	58,867	48,209	35,872	35,812	19,869	20,590

4 Included in total of telegrams.

Table 10.

MONEY TRANSFERS FORWARDED Including those received from Foreign Countries

Company		Year ended 1929	Dec. 31st 1928
Canadian National Telegraphs Canadian Pacific Railway Company North American Telegraph Company Western Union Telegraph Company		\$9,167,792 1,853,093 24,939 250,033	\$7,533,394 1,642,207 21,460 579,029
	Total	11,295,857	9,776,090

