

CANADA

DEPARTMENT OF TRADE AND COMMERCE DOMENION BUREAU OF STATISTICS

PUBLIC UTILITIES BRANCH

TELEGRAPH STATISTICS


For

1930

Published by Authority of the Hon. H. H. Stevens, M.P., Minister of Trade and Commerce

OTTAWA

1931



DEPARTMENT OF TRADE AND COMMERCE
DOWNHION BURNAU OF STATISTICS
TRANSPORTATION AND PUBLIC UTILITIES BRANCH
OFFAMA

Dominion Statistician, R.H. Joans, B.A., F.S.S., (Hon.), F.R.S.C. Chief, Transportation and Public Utilities Branch, G.S. Wrong, L.Sc.

THERERAL STATISTICS

FOP.

1930

Gross revenues of all telegraph and cable systems operating in Canada during 1930 amounted to \$14,264,997, which was a decrease from the 1929 revenues of \$1,991,444, or 12.2 per cent, and operating expenses amounted to \$11,791,291, or \$799,077 less than in 1929, the total net revenues being \$2,473,706, as against \$3,666,077 in 1929.

Pole line mileage amounted to 52,624 miles which was 11 miles less than for 1929, but wire mileage increased by 10,864 miles, amounting to 371,747 miles at the end of the year.

The total number of employees was 7,331, or a decrease of 725 from the 1929 total, and salaries and wages for the year amounted to \$8,674,453, excluding \$315,394 commissions paid by the Canadian National and Canadian Pacific systems to operators not considered employees of their commercial telegraph systems.

The number of telegraph offices in Canada decreased by 104, or to 4.661. These included 37 offices of Canadian companies located in other countries, principally in the United States.


Messages received from the United States lines destined to Canadian stations, amounted to 15,558,224, which was 2,471,749 less than were transmitted in 1929. The total number of cablegrams sent was 1,142,696 and cablegrams received numbered 5,602,524, which included 4,709,556 relayed to the United States by the Western Union Melegraph Company at their Canso station. Excluding these relays, the number of cablegrams received amounted to 892,968. For the Marconi Wireless System, only messages from land to land were included with cablegrams. Wireless messages to and from ships and stations were included with telegrams. Wireless messages originating at stations of other companies and forwarded over their wires to Marconi stations were included by these companies with cablegrams and the statistics contain duplications to that extent. The various types of commercial wireless messages transmitted by the Marconi System are shown separately, but these do not include the service messages to and from ships and stations.

During the year \$10,213,475 was transferred by telegraph, against \$11,295,857 in 1929.

The telegraph and cable companies reported new construction valued at \$2,395,879 and alterations and repair work costing \$1,782,117, or a total of expenditure for construction of \$4,177,996 for the year.

Poles used numbered 54,515 and cost \$277,215, other naterials used included 177 tons of galvanized wire valued at \$17,007, 2,165 tons of copper wire valued at \$503.073 and batteries and other materials valued at \$2.277,588.

The Pacific Cable, from Canada to Australia and New Zealand, has been in operation since 1902 and has been owned by a partnership of the governments of Freat Britain, New Zealand, Australia and Canada. As a result of the recommandation of the Imperial Wireless and Cable Conference of 1928, in view of increased wireless competition, it was decided to dispose of the Proific and West Indian Islands cable systems to the Imperial and International Communications Company, a company formed to take over all Empire-owned cables and lease the Empire-owned beam wireless systems. The necessary legislation was passed by Great Britain in February, 1929, and by Canada in June, 1929, Canada receiving \$591,662 as her share of the proceeds of the sale.



-		1 7		**	
11	0	n	Le		
- An	Cl	~ ,			- 6
_	_	_	-	_	-

CAPITAL STOCK

		Year bad	ed December	31. 1930	
Company	: Common :]	Preferred		Funded	Total
Canadian National Telegraphs	\$ 873,625	• • • •	\$873,625		\$1,673,625
Canadian Pacific Railway Co.			railway repor		41,01),02)
Dominion Government Tel. Service	01:0 774		242,778	710 007	561,765
Halifax & Bermudas Cable Co.	242,778		4,554,682	318,987	4,554,682
Canadian Marconi Wireless Co. North American Telegraph Co.	200,000		200,000		200,000
Pacific Cable Board					
Temiskaming & N. Ontario Ry. Comm					
Western Union Telegraph Co.	9 2 0 0 1 1 2				
Total _	5,871,085		5,871,085	1,118,937	6,990,072
Table 2. COST	OF PROPERTY	& EQUIPM			
				ded Dec. 31	
		-	1930		1929
Canadian National Telegraphs			\$19,041,453		,222,396
Canadian Pacific Railway Co.			15,728,708		,923,208
Dominion Government Telegraph Ser Halifax & Bermudas Cable Co.	vice		2,619,597 27,258	۷.	27,258
Canadian Marconi Wireless Co.			1,462,270	1,	250,194
North American Telegraph Co.			15,959		15,947
Pacific Cable Board			0.010		
Temiskaming & Northern Ontario Ry Western Union Telegraph Co.	. Comm.		217,077	1,	193,309
Total			40,520,050	37,	747,408
Table 3.	GROSS RE	VENUE			
Canadian National Telegraphs			\$6,203,649	\$6.	885,869
Canadian Pacific Railway Co.			5,412,353		011,458
Dominion Government Telegraph Ser	vice		356,469		356,485
Halifax & Bermudas Cable Co.			272,453		131,563
Canadian Marconi Wireless Co.			870,740 708,804		960,694 862,160
North American Telegraph Co. Pacific Cable Board			119,725		160,777
Temiskaming & Northern Ontario Ry	. Comm.		85,384		110,553
Western Union Telegraph Co.			235,415		776,882
Total			14,264,997	16,	, 256, 441
Source					
Local messages			\$6,593,665		444,306
Conjoint messages			2,292,693	2.	,641,839
Press reports			333,221		405,539
Market reports			598.544	1	712,993
Cablegrams Money orders			167,173	1	186,332
Leased wires			2,223,942	2,	398,341
Miscellaneous			789,771		841,204
Total			14,264,997	16	, 256, 441

A DECEMBER OF STREET rette per engeleellig omge until in an engineer of : 35.00 o des Selvento I regentia Selvento Palitic Islando de Polatico de venuent Inc. Gerti Roma Palitico de Selvento Con -G . F. -1 - AND FEET . or stational lawys as I was i ne de la compaña de la compa The speed of the Persons took

Table 4. OPERATING EXPENSES	Year end	ed Dec. 31st
Company	1930	1929
Canadian National Telegraphs Canadian Pacific Railway Co. Dominion Government Telegraph Service Halifax & Bermudas Cable Co. Canadian Marconi Wireless Co. North American Telegraph Co. Pacific Cable Board Temiskaming & Northern Ontario Ry. Comm. Western Union Telegraph Co.	\$5,393,442 3,275,789 693,172 98,378 754,109 703,117 462,095 37,058 374,131	\$5,675,976 3,445,524 723,579 84,683 774,928 852,206 446,301 45,077 542,090
Total	11,791,291	12,590,364
Source Maintenance - Line and equipment Buildings, offices, etc. Operation - Salaries of operators, agents, etc. Commissions	\$1,756,321 112,560 6,650,645 537,968	\$2,183,693 303,170 6,541,726 603,309
Local office expenses, materials General - Salaries of general office clerks and officers Insurance Legal expenses Miscellaneous	1,067,355 703,518 22,193 8,087 932,644	1,190,024 666,273 23,115 3,117 1,075,937
Total	11,791,291	12,590,364
Table 5. NET OPERATING REVENUE Company		
Canadian National Telegraphs Canadian Pacific Railway Co. Dominion Government Telegraph Service Dr. Halifax & Bermudas Cable Co. Canadian Marconi Wireless Co. North American Telegraph Co. Pacific Cable Board Dr. Temiskaming & Northern Ontario Ry. Comm. Western Union Telegraph Co. Dr.	174,080 116,631 5,687	\$1,209,893 2,565,934 367,094 46,880 185,766 9,954 0r. 285,524 65,476 234,792
Total	2,473,706	3,666,077

fragiscs .pfs.auchfic... .pro function..nic...area fr i (strotum "produgra") produgrafit - 12 th

_			_		1	,
T	0	h	7	0	1	
-	CL	w	-da	~	-	

INCOME ACCOUNT

	Additions	to Income	Gross Corpo	orate Income
Company	1930	1929	1930	1929
Canadian National Telegraphs Canadian Pacific Railway Co. Dominion Govt. Telegraph Service Halifax & Bermudas Cable Co. Canadian Marconi Wireless Co. North American Telegraph Co. Pacific Cable Board Temiskaming & N. Ont. Ry. Comm. Western Union Telegraph Co.	\$ 65,040 126 1,863,052 5,244	\$ 65,502 7,271 1,663,320 5,152	\$ 875,247 2,136,564 Dr. 336,703 174,206 1,979,683 10,931 Dr. 342,370 48,326 Dr. 138,716	15,106
Total	1,933,462	1,741,245	4,407,168	5,407,322
Company	Deductions	from Income	Net Corporat	e Income
	1930	1929	1930	1929
Canadian National Telegraphs Canadian Pacific Railway Co. Dominion Govt. Telegraph Service Halifax & Bermudas Cable Co. Canadian Marconi Wireless Co. North American Telegraph Co. Pacific Cable Board Temiskaming & N. Ont. Ry. Comm. Western Union Telegraph Co.	\$ 990,570 301,874 38,117 1,690,627 4,311	\$ 921,441 271,288 177,885 1,327,891 4,209	Dr. \$115,323 1,834,690 Dr. 336,703 136,089 289,056 6,620 Dr. 342,370 48,326 Dr. 139,077	\$ 353,954 2,294,646 Dr. 367,094 Dr. 123,734 521,195 10,897 Dr. 285,524 65,476 206,971
Total	3,025,860	2,730,535	1,381,308	2,676,787
Table 7.	OLE LINE MILE	EAGE	W 1 - 3 - 29	77 .
Company			Year ended D	1929
Canadian National Telegraphs Canadian Pacific Railway Co. Dominion Government Telegraph Serv Temiskaming & Northern Ontario Ry. Western Union Telegraph Co.			24,828 16,919 9,351 549 1,177	24,565 16,794 9,848 450 1,178
	Total		52,824	52,835
Province				
Prince Edward Island Nova Scotia New Brunswick Quebec Ontario Manitoba Saskatchewan Alberta British Columbia Yukon Newfoundland United States			276 3,241 2,693 6,928 11,466 4,535 8,834 5,950 7,581 650 14 656	276 3,204 2,695 6,924 11,372 4,481 8,565 5,603 5,401 650
	Total	•	52,824	52,835

tactous besides to a dimital gliger bull . . . t t . . . The control of the co , T. . 175 eres enu i ininitati se istorel 1 e e lio e livetari eni eni 2 e elei e en lio e listorel eni 2 elei e en lio e listorel eni 2 e escono e el e istorel e col . ki diretoli grafika distrik

Table 8.	WIRE MILEAGE		
Company		Year ende	d Dec. 31st 1929
Canadian National Telegraphs Canadian Pacific Railway Co. Dominion Government Telegraph North American Telegraph Co. Temiskaming & Northern Ontari Western Union Telegraph Co.		169,163 176,236 11,399 445 3,513 10,991	166,121 167,664 12,455 445 3,288 10,910
Province	Total	371,747	360,883
Prince Edward Island Nova Scotia New Brunswick Quebec Ontario Manitoba Saskatchewan Alberta British Columbia Yukon Newfoundland United States		886 15,775 16,569 44,868 128,239 33,737 47,765 38,074 37,922 653 14 7,245	875 15,537 16,183 43,300 124,583 32,273 45,940 35,520 38,973 653 14 7,032
	Total	371.747	360,883
Class Iron - Overhead Copper - Overhead " - " in cable " - Underground " - Submarine	s Total	164,142 196,389 2,922 7,173 1,121	164,724 186,604 2,559 5,882 1,114 360,883
Mahla		and the state of t	
Table 9.		ended December 31st	
Company	No. Amor		Amount
Canadian National Telegraphs Canadian Pacific Railway Co. Dominion Govt. Telegraph Serv Halifax & Bermudas Cable Co. Canadian Marconi Wireless North American Telegraph Co. Pacific Cable Board Temiskaming & N. Ont. Ry. Com Western Union Telegraph Co.	ice 933 51 20 29 266 359 16 19 123 23 m. 27 28	0,221 (3) 3,927 (3) 2,206 (4) 2,259 (4) 3,351 1,100 9,132 21 9,809 294 5,473 16 7,330 132 2,946 26 3,985 281	
Class	Total 7,331 8,67	4,453 8,056	9,379,779
Operators - Male Female Other officers and employees	2,231 858 4,242 Total 7,331	2,477 1,002 4,577 8,056	
(1) Excluding 1,861 commissio (2) " 132 " (3) " 1,868 " (4) " 138 "	n operators - Commission	\$229,762 160,087 243,878 181,667	




Table 10	UMBER OF OFFICES					
1201010	5. 10 July 02 02 22 02 10		Year en	ded Dec.	31st	
Company			1930		1929	
Canadian National Telegraphs Canadian Pacific Railway Co. Dominion Government Telegraph Halifax & Bermudas Cable Co. Canadian Marconi Wireless Co. North American Telegraph Co. Pacific Cable Board Temiskaming & Northern Ontario Western Union Telegraph Co.		(1) (6) (3) (4) (5)	2,130 1,639 796 3 30 18 41	(1) (2) (3) (4) (5)	2,135 1,642 895 3 31 18 4 38	
	Total		4,661		4,766	
(1) Includes 7 outside of Canad (2) " 15 " " " (3) " 2 in Newfoundland (4) " 2 outside of Canad (5) " 12 " " " (6) " 14 " " "						
Province						
Prince Edward Island Nova Scotia New Brunswick Quebec Ontario Manitoba Saskatchewan Alberta British Columbia Yukon Outside of Canada	Total		34 259 166 858 1,229 330 696 393 644 15 31		36 253 175 860 1,233 317 701 387 751 15 38	
Table 11	MESSAGES					
	ns Sent (By Provin	ces)				
Prince Edward Island Nova Scotia New Brunswick Quebec Ontario Manitoba Saskatchewan Alberta British Columbia Yukon Outside of Canada # # On Canadian lines in U.S.A.	Total	7,6 2,5 3,9 1,3 8 9 1,5	74,420 98,883 41,331 29,709 90,359 79,944 44,628 91,603 83,596 06,279 30,231	7,6 2,7 4,6 1,5 1,0 1,1 1,8	67,847 47,358 69,788 32,504 77,344 13,691 60,902 68,053 70,077 03,777 31,771 43,112	
	Total	12,9	10,985	14,6	+5,114	
MESSAC	ES SENT AND RECEI	VED				

WESSAGES SENT AND RECEIVED

Land Messages

		1930	1929		
Company	Sent	: Received :: from U.S.A.::		Received from U.S.A.	
Canadian National Telegraphs Canadian Pacific Railway Co. Dominion Govt. Telegraph Service Canadian Marconi Wireless Co. North American Telegraph Co. Temiskaming & N. Ont. Ry. Comm. Western Union Telegraph Co.	6,643,102 5,645,624 495,562 4 28,520 44,323 113,852	1,927,469 570,867 / 51,464 34,359 3,082	7,064,922 6,415,646 537,080 4 36,484 49,389 125,085 414,506	2,423,286 843,559 78,124 38,125 3,767	
Total	12,970,983	2,587,241	14,643,112	3,386,861	

[/] Messages to and from ships and stations.

in the contraction of the contra 150 energeColorate Transcrittical
energia and an application of the colorate transcription of the co Prince Council Altore Fritze A. Frie Taken Tskeito I Greek ATCANSON Talent To late the control of the co 400, 190, 2 400, 190, 3 400, 190, 3 440, 190, 1 13. St. -. Here since the rest of

Table 11 - Cont'd.

NUMBER OF CABLEGRAMS

		1930				1929
Company		Sent	: Received	1	Sent	: Received
Canadian National Telegraphs Canadian Pacific Railway Co. Halifax & Bermudas Cable Co. Canadian Marconi Wireless Co. North American Telegraph Co. Pacific Cable Board Temiskaming & N. Ont. Ry. Comm. Western Union Telegraph Co.	(1)	411,137 339,975 90,732 115,491 797 17,846 956 165,762	(1) 332,510 313,853 112,258 (2) 117,855 846 15,096 550 (3)4,709,556	(1)	364,042 43,662 119,078 784 20,380 1,121	303,370
Total	1	,142,696	5,602,524	1	,151,138	4,059,788
Total excluding relays			892,968			899,266

- Includes messages to and from wireless stations.
 Includes only messages from land to land.
 Cablegrams relayed.

MARCONI WIRELESS MESSAGES

	Year ended Dec. 31st					
	Nova Scotia : Quebec :				: Onta:	
Private messages sent to	1930 :	1929	: 1930	: 1929	: 1930	: 1929
ships and stations	6,983	13,821	12,371	12,460	4,037	5,307
Private messages received from ships and stations	15,100	40,756	16,757	17,203	11,032	13,238
Messages sent to Government ships	277	350	1,415	1,307	375	493
Messages received from Government ships	736	901	1,825	1,753	454	357
Government messages sent to stations	1,004	1,009	1,747	1,507	311	230
Government messages received from stations	2,238	2,027	3,072	1,642	250	5,1,1
Total	26,338	58,867	37,187	35,872	16,459	19,869

/ Included in total of telegrams.

MONEY TRANSFERS FORWARDED (Including those received from Foreign Countries) Table 12.

	Year ended	Year ended Dec. 31st			
Company		1930	1929		
Canadian National Telegraphs Canadian Pacific Railway Co. North American Telegraph Co. Western Union Telegraph Co.		\$8,437,203 1,755,397 20,875	\$9,167,792 1,853,093 24,939 250,033		
	Total	10,213,475	11,295,857		

