67-D-51
Pub:

Published by Authority of Hon. James Malcolm, M.P.ROPERTY OF THE LIBRARY
Minister of Trade and Commerce

DEPARTMENT OF TRADE AND COMMERCE DOMINION BUREAU OF STATISTICS - CANADA INTERNAL TRADE BRANCH PRECIAL APP 16 1030

(Issued April 15th, 1930)

Dominion Statistician: Chief, Internal Trade Branch: R.H. Coats, B.A., F.S.S. (Hon.), F.R.S.C. Herbert Marshall, B.A., F.S.S.

CAPITAL INVESTMENTS BY BRITISH AND FOREIGN COUNTRIES IN CANADA AND CAPITAL INVESTMENTS BY CANADIANS IN OTHER COUNTRIES, JANUARY 1, 1929.

The Dominion Bureau of Statistics presents herewith an estimate of foreign capital invested in Canada at the beginning of 1929 and of the amount of Canadian capital invested abroad at the same date. Any estimate of this character is liable to a margin of error, but the utmost care has been taken in the present computation, and it is believed that the figures approximate fairly to actual conditions. More complete information of this kind is being obtained from year to year, which enables corrections to be made in previous estimates. For the present estimate revised figures for investments in government and railway securities were made possible through the co-operation of municipal and provincial treasury departments, railway companies and the Canadian chartered banks.

It is estimated that the total British and foreign investment of capital in Canada on January 1, 1929, was \$5,904,169,000. Of this sum \$2,197,682,000 was British, \$3,470,087,000 was from the United States and \$236,400,000 was from other countries. Since our National Wealth can be estimated for the same date as between \$28,000,000,000 and \$30,000,000,000 it will be seen that outside capital comprises about one-fifth of this total. Moreover it is estimated that Canadians own from 55% to 65% of the securities of all enterprises located on Canadian soil and in addition have invested abroad the sum of \$1,745,815,977, which is nearly 30% of the outside investment in Canada. Of these Canadian investments abroad, \$95,916,848 is estimated to be in Britain, \$991,651,-727 in the United States and \$658,247,401 in other countries.

Total indebtedness to outside countries increased by approximately \$150,000-000 in 1928. Our indebtedness to the United States increased by \$166,000,000 while that to Great Britain was reduced by \$17,000,000. New Canadian issues in which outside countries participated, including stock rights, amounted to about \$720,000,000. Of this sum Canadians themselves took \$414,000,000, United States \$241,000,000, Great Britain \$62,000,000, and other countries \$3,000,000. In addition outside countries purchased old Canadian securities on the stock exchanges or made direct investments in Canada amounting to \$100,000,000 of which the United States took \$21,000,000, Great Britain \$17,000,000 and other countries \$2,000,000.


Against these amounts of indebtedness incurred by Canadians there must be set the sum of \$253,000,000 which is the estimated amount of indebtedness discharged by means of refunding, serial payments, retirements, sinking funds and repurchases of Canadian securities from abroad. It is estimated that \$155,000,000 flowed back to the United States for these purposes, \$96,000,000 to Great Britain and \$2,000,000 to other countries. In the case of Great Britain more funds were sent back than came to Canada, hence our indebtedness to her was decreased by about \$17,000,000 (\$96,000,000-\$79,000,-000). There continued to be considerable repurchase of municipal, provincial and corporation bonds from Britain by Canadians and changes in capital structure such as that of B.C. Electric were also important influences.

During the last two years there has been a continuation of the movement of outside capital into new ventures in the Dominion. Such investments affected a wide range of interests including, chain stores, banks, investment and finance houses, tourist resorts, hotels, recreation camps, public utilities, assurance companies and various industries. Among the latter were mining, oils, pulp and paper, breweries, aircraft, textiles, motor car and various metal industries.

A noteworthy development is seen in merger movements of an international character which have included Canadian industries concerned with non-ferrous metals, matches, biscuits, milk products, grocery staples, brewery products, paper, chemicals, hotels, etc.

There were also further examples of industries located in Canada passing from outside control to that of Canadians. These included gas and coke plants, paper, agricultural implements, textiles, mines, public utilities and metal industries.

While capital owned abroad by Canadians increased about \$167,000,000, capital owned in Canada by outsiders increased \$152,000,000, hence capital exports were again somewhat in excess of imports.



ESTIMATED FOREIGN INVESTMENTS IN CANADA, JANUARY 1ST, 1926,1927,1928 & 1929


000's Omitted

			January 1, 1928	
TOTAL FOREIGN INVESTMENTS				
Government Securities (Dominion, Provincial and Municipal)		1,320,487x	1,329,107x	1,308,642
Public Utilities - Railways Other Public Utilities(Traction, Light,	1,424,726x	1,439,642x	1,504,825x	1,537,924
Heat, Power, Telephone, etc.)	346,473	432,687	466,792	446,312
Industries - Pulp, Paper and Lumber Mining Metal Industries All other Industries	467,000 320,750 301,952 521,349	494,401 323,350 296,007 522,250	573,788 334,864 296,630 538,765	608,976 382,656 315,393 559.886
Trading Establishments	188,615 145,000 320,000	206,664 150,000 325,000	219,717 153,252 334,350	231,907 174,440 338,033
	5,323,250x	5,510,488x	5,752,090x	5,904,169
INVESTMENTS BY GREAT BRITAIN				

Government Securities (Dominion, Provincial and Municipal)	578,019x	565,148x	548,348x	545,118
Public Utilities - Railways Other Public Utilities (Traction, Light, Heat, Power, Telephone, etc.)	863,357x	862,315x	867,083x	870,523
	125,260	124,995	126,333	80,146
Industries - Pulp, Paper and Lumber Miring Metal Industries All other Industries	42,441	53,920	61,326	61,496
	90,384	91,384	94,388	109,137
	51,837	51,505	51,635	52,115
	105,056	111,878	116,485	122,500
Trading Establishments	39,403	59,109	68,365	69,131
	91,000	91,000	91,341	98,358
	187,000	187,000	190,000	189,158

2,171,757x 2,198,254x 2,215,304x 2,197,682


x Revised



ESTIMATED FOREIGN INVESTMENTS IN CANADA JANUARY 1ST, 1926,1927,1928 & 1929.

000's Omitted

	January 1, 1926	January 1, 1927	January 1, 1928	January 1 1929
INVESTMENTS OF UNITED STATES				
Government Securities, (Dominion, Provincial and Municipal)	703,984x	750,098x	775,310x	758.075
Public Utilities - Railways	5 36,409x	549,867x	608,818x	638,384
Heat, Power, Telephone, etc.)	182,876	268,162	301,376	326,710
Industries - Pulp, Paper and Lumber Mining Metal Industries All other Industries	351.709 216.508 246.463 409.779	377,722 217,908 240,883 403,896	450,506 224,914 241,316 411,814	485,389 256,798 259,612 425,797
Trading Establishments	144,312 42,000 83,000	142,704 47,000 88,000	146,541 49,900 93,350	157.552 63,812 97,958
Land and Mortgage				
Land and Mortgage		3,086,240x	3,303,845x	3,470,087
INVESTMENTS OF OTHER COUNTRIES Government Securities (Dominion, Provincial	2,917,040x			
INVESTMENTS OF OTHER COUNTRIES Government Securities (Dominion, Provincial and Municipal)		3,086,240x 5,242x		
INVESTMENTS OF OTHER COUNTRIES Government Securities (Dominion, Provincial and Municipal) Public Utilities - Railways	2,917,040x		5,450x	5,450
INVESTMENTS OF OTHER COUNTRIES Government Securities (Dominion, Provincial and Municipal)	2,917,040x 5,383x	5,242x	5,450x	
INVESTMENTS OF OTHER COUNTRIES Government Securities (Dominion, Provincial and Municipal) Public Utilities - Railways Other Public Utilities (Traction, Light,	2,917,040x 5,383x 24,958x	5.242x 27.458x	5,450x 28,923x	5,450 29,016 39,456 62,091 16,721 3,666
INVESTMENTS OF OTHER COUNTRIES Government Securities (Dominion, Provincial and Municipal) Public Utilities - Railways Other Public Utilities (Traction, Light, Heat, Power, Telephone, etc.) Industries - Pulp, Paper and Tumber Mining Metal Industries	2,917.040x 5,383x 24,958x 40,337 72,850 13,858 3,652	5,242x 27,458x 39,530 62,759 14,058	5,450x 28,923x 39,083 61,956 15,562 3,679	5,450 29,016



ESTIMATED CANADIAN INVESTMENTS ABROAD JANUARY 1ST, 1926, 1927, 1928 & 1929

000's Omitted

	January 1, 1926	January 1, 1927		, January 1 1929
TOTAL				
anadian Government Credits & Balances Abroad alances of Chartered Banks Abroad	196,231 102,420 245,890 260,000	47,426 260,560 89,227 269,459 275,000	47,244 238,447 95,682 285,969 297,818 613,914	57,810 187,597 67,363 300,000x 329,132
iscellaneous		388,914		803,914
IN GREAT BRITAIN				
anadian Government Credits & Balances Abroad alances of Chartered Banks Abroad	39,246 57,151 15,491 1,700	500 52,112 37,341 16,976 1,700 9,850	7,779 47,689 46,881 18,016 1,700 9,850	2,869 37.519 24,662 20,016* 1.000 9,850
	124,246	118,479	131,915	95,916
IN UNITED STATES				
anadian Government Credits & Balances Abroad alances of Chartered Banks Abroad	117,739 22,495 151,222 152,071	10,815 156,336 21,571 165,717 156,804 212,085	7,032 143,069 33,356 175,871 168,213 347,085	23,842 112,558 13,775 184,902x 144,490 512,085
	626,255	723,328	874,626	991,653
IN OTHER COUNTRIES				
anadian Government Credits & Balances Abroad alances of Chartered Banks Abroad	39,246 22,774 79,177 106,229	36,111 52,112 30,315 86,766 116,496 166,979	32,433 47,689 15,455 92,082 127,905 256,979	31,099 37,519 28,926 95,082x 183,642 281,979
	388,914	488.779	572,543	658,248

x Estimated



and the statement of the state

y '----

100 mg