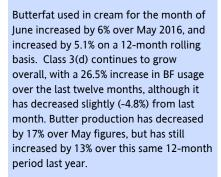


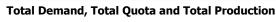
August, 2016

CDC MARKET BULLETIN

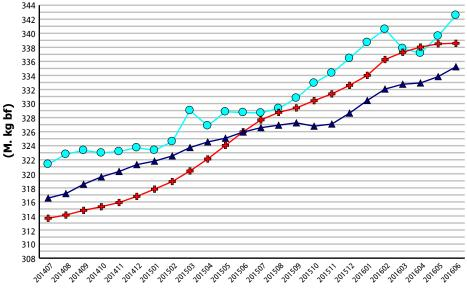
Market Comment

Total Requirements for the 12 month period ending June 2016 were 342.57 kg BF (millions). This figure represents a 0.87% increase compared to last month and a 4.2% increase over June 2015. This growth is above expectation and seems driven by strong promotional activity in retail, especially for cheese.





(12 Month Rolling)





		roduction g bf)			uid Production Industrial Production (kg bf) (kg bf)				
	2014/7 to 2015/6	2015/7 to 2016/6	% Change	2014/7 to 2015/6	2015/7 to 2016/6	% Change	2014/7 to 2015/6	2015/7 to 2016/6	% Change
NL	1,949,404	1,966,247	0.86%	1,508,274	1,494,663	-0.90%	441,130	471,584	6.90%
P5	246,022,021	255,082,215	3.68%	78,671,735	77,216,711	-1.85%	167,350,286	177,865,504	6.28%
WMP	78,013,446	81,527,167	4.50%	35,713,564	36,080,078	1.03%	42,299,882	45,447,089	7.44%
Canada	325,984,871	338,575,629	3.86%	115,893,573	114,791,452	-0.95%	210,091,298	223,784,177	6.52%

Milk Utilization ('000 kg)								Continuous Quota		
	В	utterfat		Solids	Non Fat		Cumulative O	/er/Under Produ	ction (with limits) as	
Milk Class	2014/7 to 2015/6	2015/7 to 2016/6	% Change	2014/7 to 2015/6	2015/7 to 2016/6	% Change	of: June 30, 2016			
1(a)	46,475	46,876	0.86%	234,526	232,508	-0.86%	Denviron		N A	
1(b)	48,354	50,822	5.11%	20,852	21,754	4.32%	Province	kg of bf	% *	
							NL	-613,042	-23.92%	
2	25,258	27,791	10.03%	47,666	50,339	5.61%	PE	-69,801	-1.62%	
3	115,006	119,765	4.14%	241,464	239,802	-0.69%	NS	13,151	0.18%	
4(a)	55,064	62,312	13.16%	12,709	15,016	18.15%	NB	-17,877	-0.31%	
4(b)	1,918	1,766	-7.91%	5,121	4,490	-12.32%	QC	12,046	0.01%	
4(m) 4(a1)	825	987	19.60%	86,540	112,707	30.24%	ON	2,424,124	2.23%	
							MB	-696,280	-4.99%	
5(a,b,c)	29,668	25,434	-14.27%	45,142	43,248	-4.20%	SK	-104,254	-1.04%	
5(d)	1,285	989	-23.06%	27,606	26,359	-4.52%	AB	-169,133	-0.59%	
Other	1,269	1,003	-20.96%	3,936	10,770	173.66%	BC	-44,541	-0.15%	
Total	325,122	337,746	3.88%	725,562	756,995	4.33%		 / Under Production (recent 12 months tot 	(with limits) expressed al quota	





CDC MARKET BULLETIN

Retail Product Sales*

	Current period vs previous period ('000 kg)	
lp to:	June 25, 2016	

	Previous 12 Month	12 Month	Change
Butter	57,752	59,139	+ 2.7%
Total Cheese	258,429	209,672	+ 4.5%
Cheddar	87,309	91,521	+ 4.7%
Fine Cheese*	51,296	53,412	+ 3.4%
Everyday Cheese*	58,344	61,334	+ 5.0%
Processed	58,500	57,285	- 3.2%
Ice cream	177,399	179,708	+ 3.3%
Yogurt	321,243	331,106	+ 2.9%
Cream	92,860	96,642	+ 4.0%

Source: The Nielsen Company, MarketTrack and Homescan panelists. *Note: Everyday Cheese = 3(c), Fine Cheese = 3(a)

Butter Inventory ('000 kg)		
	Jun 28, 2015	Jun 28, 2016
PLAN A BUTTER	146	0
PLAN B BUTTER	2,525	9,123
IMPORTED BUTTER	17	279
TOTAL CDC BUTTER STOCKS	2,688	9,402
PRIVATE BUTTER STOCKS	15,245	12,219
TOTAL CDC AND PRIVATE BUTTER STOCKS	17,933	21,620
Other Private Stor	cks ('000 kg)	
	Jun 30, 2015	Jun 30, 2016
CHEDDAR	49,534	51,297
PROCESSED CHEESE	13,390	15,198
SPECIALTY CHEESE	28,738	31,712

Comments on Stocks

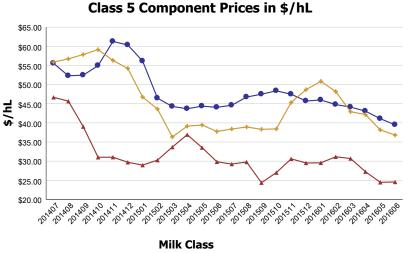
Total butterfat production for the 12-month rolling period ending June 2016 increased by 4% over the same period last year. This is a slight decrease from the previous month, and production is expected to continue decreasing through the summer months, turning upwards again with the arrival of fall.

As of June 30, 2016, the CDC had 9,000 tonnes of butter in Plan B. In order to meet market demand and to continue replenishing butter stocks, the CDC imported 1,300 tonnes of butter in June 2016 (including supplementary imports, for a total of 6,844 tonnes of supplementary imports in the past year).

Average Return from Milk Sales

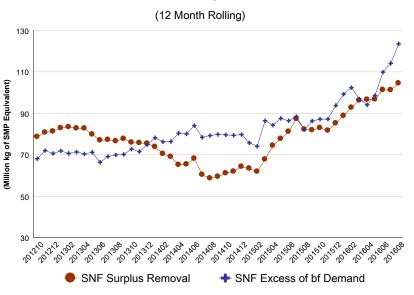
(\$/hl std)					
Milk Class	2014/7 to 2015/6	2015/7 to 2016/6	% Change		
1	\$96.28	\$96.78	0.52%		
2 to 4(d)	\$78.46	\$75.57	-3.68%		
4(m) 4(a1)*	\$11.20	\$7.77	-30.63%		
5(a) to (c)	\$46.08	\$39.20	-14.94%		
5(d)	\$30.60	\$23.63	-22.79%		
All Classes	\$76.88	\$73.76	-4.05%		
	<i>•••••••</i>	4.0			

* Price based on SNF components only



● 5(a) 🕂 5(b) 🛧 5(c)





Canada