Issued December 7th, 1951.

01

33.002

Published by Authority of the Hon. H. H. Stevens, M.P., Minister of Trade and Commerce

AUR 2 6 2011

CANADA CANA

STATISTIQUE

STATISTICS

DOMINION BUREAU OF STATISTICS, OTTAWA, CANADA
Animal Products Statistics Branch

Animal Products Statistics Branch

Dominion Statistician: R. H. Coats, B.A., F.S.S. (Hon.), F.R.S.C. Chief, Animal Products Statistics Branch: Florence A. Brown.

REPORT ON THE PRODUCTION OF LEATHER FOOTWEAR IN CANADA, OCTOBER, 1931.


Mumber of Factories. Statistics of the production of leather footwear in Canada in October, 1931, are based on the returns of 167 factories out of a total of 172 factories in operation during the month. The operating factories were located by provinces as follows: Nova Scotia, 2; New Brunswick, 4; Quebec, 102; Ontario, 58; Manitoba, 1; and British Columbia, 5. Four factories in Quebec and one factory in Ontario neglected to furnish returns.

Production. Footwear made during the month of October, 1931, amounted to 1,554,144 pairs, a decrease from the preceding month of 118,293 pairs, but an increase over the month of October, 1930, of 1,752 pairs. Boots and shoes with leather or fabric uppers record an increase over the month of October, 1930 of 31,311 pairs, or 2 per cent; shoepacks, larrigans and moccasins (oil tan), an increase of 168 pairs or 2½ per cent; and slippers an increase of 45,316 pairs, or 42 per cent. Decreases are shown in the production of moccasins for outdoor wear (other than oil tan), and footwear with felt uppers.

Cumulative Production.— The production of footwear during the ten months ended October 31, 1931, amounted to 15,289,386 pairs, an average per month of 1,528,939 pairs, compared with a total of 14,898,392 pairs and a monthly average of 1,489,839 pairs in the corresponding period of 1930.

Imports and Exports.— The quantity of footwear (except rubber goods) imported into Canada during the month of October, 1931, amounted to 97,167 pairs, a decrease from the preceding month of 7,147 pairs, or 7 per cent, and a decrease from the month of October, 1930, of 49,810 pairs, or 34 per cent. The value of the October, 1931 imports was \$155,850, the United States imports accounting for \$83,687, and the United Kingdom for \$69,293. The exports of Canadian made leather footwear in October, 1931, totalled 1,257 pairs, compared with 1,529 pairs in the preceding month, and 6,172 pairs in October, 1930. The exports were chiefly to the United Kingdom, and the United States.

Jeneral Tables.- The following tables give statistics of monthly and currilative production, under the several classifications of size and of process.




1. Production of Boots and Shoes in Canada, October, 1931.

1. Froduction of Bodes a	21000		000000,			
Process	Men's	Boys! and Youths!	Women's	Ifisses and Children's	Babies and Infants	Total
Pix-t-au-	Pair	Pair	Pair	Pair	Pair	Pair
a) Boots and Shoes with leather or fabric uppers- Welts	160,927	5,700	39,420	15,534	14,323	235,901
McKays, and all imitation welts	81,049	44,235	484,605	93,561	19,649	723,099
Turns	6,552	30	23,788	17	6,874	37,261
Wailed, pegged, screw or wire fastened	117,885	53,899	5,536	5,158	70	182,548
Stitchdowns	22,205	7,605	20,941	60,056	28,721	139,528
All other	1,337	-	82	169	17,198	18,78
Totals	389,955	111,469	574,372	174;495	86,835	1,337,12
b) Shoepacks, larrigans and moccasins (oil tan)	3,547	2,519	9	793		6,86
bb) Moccasins for outdoor wear (other than oil tan)	3,463	800	1,782	309	192	6,54
c) Footwear of all kinds with felt uppers	15,249	1,964	23,813	3,898	1,395	46,31
d) Cloth, carpet, boudoir and Indian slippers	18,901	2,840	111,924	18,488	5,132	157,28
Total Footwear	431,115	119,592	711,900	197,983	93,554	1,554,14

2. Comparative Statistics of the Production of Boots and Shoes in Canada for the month of October, 1930.


	Process	Men's	Boys' and Youths!	Women's	Misses and Children's	Babies and Infants	Total
(a)	Boots and Shoes with leather or fabric uppers-	Pair	Pair	Pair	Pair	Pair	Pair
	Welts	224,727	4,584	34,506	12,633	14,262	290,812
	McMays, and all imitation welts	74,653	35,823	435,412	87,159	30,607	663,654
	Turns	12,258	109	33,167	257	3,642	49,433
	Mailed, pegged, screw or wire fastened	108,254	44,657	5,227	3 ,469	90	161,697
	Stitchdowns	17,970	3,181	13,981	53,507	34,733	123,372
	All other	3,273	-	75	595	12,404	16,347
	Totals	441,135	88,354	522,468	157,620	95,738	1,305,315
	Shoepacks, larrigans and moccasins (oil tan))Moccasins for outdoor wear	5,018	1,364	1	310	7	6,700
	(other than oil tan) Footwear of all kinds with	4,990	149	4,058	1,356	2,266	12,819
	felt uppers Cloth, carpet, boudoir and	33,959	4,560	55,052	16,370	7,148	117,089
	Indian slippers	9,169	2,783	88,825	8,005	1,687	110,469
	Total Footwear	494,271	97,210	670,404	183,661	106,846	1,552,392



3. (Cumulative	Production	of Boots	and Shoe	s for	the T	en Months	ended	October	31.	1931.
------	------------	------------	----------	----------	-------	-------	-----------	-------	---------	-----	-------

all welts ged, screw	1,958,783 652,123 24,379 1,025,525	73,609 355,978 1,677 335,635	5,177,888 274,604 55,777	Pair 161,381 973,050 8,913 33,191	281,729	Pair 2,780,440 7,440,768
all welts ged, screw stened	1,958,783 652,123 24,379 1,025,525	355,978 1,677 335,635	5,177,888 274,604 55,777	973,050	281,729	7,440,768 380,486
ged, screw	24,379	1,677 335,635	274,604	8,913	70,913	380,486
stened	1,025,525	335,635	55,777			
stened				33,191	2,234	1,452,362
	251.545					
	-7-17.7	71,710	253,242	779,759	347,442	1,703,698
	12,1714	54	8,216	3,767	135,626	159,837
	3,924,529	838,663	6,182,421	1,960,061	1,011,917	13,917,591
larrigans ins (oil tan)	23,724	11,448	335	2,204	25	37,736
r than oil tan)	20,779	6,522	9,399	5,011	6,881	48,592
uppers	115,355	10,117	108,543	23,332	7,583	264,930
et, boudoir Slippers	87,039	14,101	802,016	77,060	40,321	1,020,537
ear	4,171,426	880,851	7,102,714	2,067,668	1,065,727	15, 289, 386
	ins (oil tan) or outdoor r than oil tan; all kinds uppers et, boudoir Slippers ear	3,924,529 larrigans ins (oil tan) 23,724 or outdoor r than oil tan) 20,779 all kinds uppers 115,355 et, boudoir Slippers 87,039 ear 4,171,426	3,924,529 838,663 larrigans ins (oil tan) 23,724 11,448 or outdoor r than oil tan) 20,779 6,522 all kinds uppers 115,355 10,117 et, boudoir Slippers 87,039 14,101 ear 4,171,426 880,851	3,924,529 838,663 6,182,421 larrigans ins (oil tan) 23,724 11,448 335 or outdoor r than oil tan) 20,779 6,522 9,399 all kinds uppers 115,355 10,117 108,543 et, boudoir Slippers 87,039 14,101 802,016 ear 4,171,426 880,851 7,102,714	3,924,529 838,663 6,182,421 1,960,061 larrigans ins (oil tan) 23,724 11,448 335 2,204 or outdoor r than oil tan) 20,779 6,522 9,399 5,011 all kinds uppers 115,355 10,117 108,543 23,332 et, boudoir Slippers 87,039 14,101 802,016 77,060 ear 4,171,426 880,851 7,102,714 2,067,668	3,924,529 838,663 6,182,421 1,960,061 1,011,917 larrigans ins (oil tan) 23,724 11,448 335 2,204 25 or outdoor r than oil tan) 20,779 6,522 9,399 5,011 6,881 all kinds uppers 115,355 10,117 108,543 23,332 7,583 et, boudoir Slippers 87,039 14,101 802,016 77,060 40,321

Process	Men's	Boys! and Youths!	Women's	Misses and Children's	Babies' and Infants	Total
(a) Boots and Shoes with leather or fabric upper	Pair	Pair	Pair	Pair	Pair	Pair
Welts	2,143,364	69,933	426,361	195,835	186,688	3,022,181
McKays, and all imitation welts	637,836	337,932	4,600,283	845,314	190,314	5,611,679
Turns	50,883	2,587	372,052	9,831	29,362	464,715
Mailed, pegged, screw or wire fastened	958,271	309,483	37,822	28,947	8,227	1,342,750
Stitchdowns	251,324	54,525	231,474	743,033	493,288	1,773,644
All other	12,202		1,853	8,341	113,797	136,193
Totals	4,053,880	774,460	5,669,845	1,831,301	1,021,676	13,351,162
(b) Shoepacks, larrigans and moccasins (oil tan) (bb) Moccasins for outdoor	30,264	11,982	587	3,490	60	46,383
wear (other than oil tax	30,626	5,500	21,864	6,427	6,779	71,196
(c) Footwear of all kinds with felt uppers (d) Cloth, carpet, boudoir	237,012	26,830	267,866	76,711	22,935	631,354
and Indian slippers	55,150	18,053	608,361	66,067	50,661	798,297
Total Footwear	4,406,932	836,830	6,568,523	1,983,996	1,102,111	14,898,392



Production of Boots and Shoes in Canada, by Months, 1927 to 1931. 1928 1931 1927 Month Pair Pair Pair Pair Pair 984,924 1,233,321 1,407,163 1,482,914 1,339,477 January 1,446,610 1,585,378 1,275,965 1,510,942 1,565,304 Mebruary 1,594,865 1,729,930 1,947,380 1,787,581 1,712,852 [ercl April 1,643,581 1,574,405 1,559,917 1,500,750 1,711,543 1,524,938 1,740,792 1,688,350 1,003,886 1,697,259 May 1,398,444 1,576,449 1,739,697 1,569,576 1,512,791 June 1,456,822 1,414,872 1,632,876 1,688,035 1,503,578 July 1,627,006 1,542,686 1,854,773 1,855,391 1,829,964 August 1,672,437 1,643,759 1,737,939 1,615,859 1,719,693 September 1,554,144 1,838,624 1,936,372 1,552,392 1,711,244 October 1,473,741 1,124,798 1,615,667 1.555,467 Movember 1,064,192 1,622,532 1,260,576 1,317,756 December

Char' showing the Production of Boots and Shoes in Canada, by Months, 1929 to 1931.

