

DOMINISK BUREAU LESTATUTION

SCATTOF THE USEARS

CANADA

DEPARTMENT OF TRADE AND COMMERCE DOMINION BUREAU OF STATISTICS FOREST PRODUCTS BRANCH

PRELIMINARY REPORT

on the

BOATBUILDING INDUSTRY

in

CANADA

1927--1928

(Subject to revision on further examination of individual reports)

Published by Authority of the Hon. James Malcolm, M.P.. Minister of Trade and Commerce

> + + + OTTAWA 1930

Note,- Production figures as given in this bulletin do not necessarily represent the total output in Canada of the commodities listed, as there may be also a considerable production in other industrial groups. For complete information this bulletin must be read with the rest of the series on wood-using industries and other publications of the Census of Industry. r

*

42-205

6.3

DEPARTMENT OF TRADE AND COMMERCE DOMINION BUREAU OF STATISTICS CENSUS OF INDUSTRY - FOREST PRODUCTS BRANCH OTTAWA, CANADA

Dominion Statistician: Forest Products Statistics:

1 2-4

R. H. Coats, B.A., F.S.S.(Hon.), F.R.S.C. R. G. Lewis, B. Sc. F.

THE BOATBUILDING INDUSTRY IN CANADA

1927 and 1928.

Ottawa, February, 1930.- A report on the manufacture of small boats, canoes and pleasure craft has been completed by the Forest Products Branch of the Dominion Bureau of Statistics for 1927 and 1928.

The ship and boat building industry has been divided into two sections chiefly for the purpose of separating the building of large steel vessels and dry dock work from the building of smaller wooden vessels and pleasure craft. This report deals with the latter class insofar as the two can be separated.

There were 118 establishments engaged in the manufacture and ramair of boats and cances in 1928, as commared to 100 in 1927, with a camital investment of \$2,279,362 in 1928 and \$1,976,346 in 1927. These establishments employed 778 workers on salaries and wages amounting to \$806,428. The fuel used in the industry in 1928 cost \$9,888 but the nower employed amounted to only 1,253 horse-power as a great mart of the work is done by hand. The raw materials in 1928 cost \$443,796 and the value of mroducts and work done was \$1,997,895.

The building of small pleasure boats and cances is most highly developed in Ontario, the distribution of establishments by provinces being as follows:- Ontario. 55; British Columbia, 23; Nova Scotia, 19; Quebec, 13; New Brunswick, 5; and Manitoba and Alberta, 3.


Tables 1 and 3 give a summary of the principal statistics of the industry and the distribution of its establishments by provinces for 1927 and 1928.

The chief raw material used was lumber of which 2,584 M.ft. was softwood valued at \$113,565 and 1,347 M. ft. was hardwood valued at \$111,904. Other materials brought the total for all materials to \$443,796 in 1928.

The firms included in this industry were engaged primarily in the manufacture of small boats of less than five gross tons. Some of the operators turn out an occasional larger vessel in addition to the smaller craft and many of them manufacture sporting goods, vehicle supplies, handles and other wooden products as side lines. The figures given in Table 4 include the greater part of the small boats manufactured in Canada but there are in addition a small number of such craft turned out as side lines in other wood-working factories which are not classified primarily as boatbuilding establishments.

The most important class of small craft made in 1928 was that of cances, of which 4,506 were manufactured and valued at \$337,259. Next in order of importance came the class of row boats, skiffs, dories, etc., of which 2,629 were made with a value of \$159,459. Next came motor boats of which 453 were made with a value of \$765,258. Miscellaneous marine and fisherman's supplies were valued at \$66,743 and repairs at \$410,062. The total value of all products, side lines and work done was \$1.907,895 for 1928 as compared with \$1,811,268 in 1927.

Tables 3 and 4 give details in connection with materials and products for 1927 and 1928, and tables 5, 6, 7 and 8 give details regarding capital invested, employment, fuel used and power employed.



THE BOATBUILDING INDUSTRY, 1927 and 1928.

Table 1.- Principal Statistics - 1927-1928.

-

\$.

r'

1


Items		1927	1928
Establishments	No.	100	118
Capital Invested	\$	1,976,346	2,279,362
Employees on salaries	No.	65	62
Salaries paid	\$	103,234	121,446
Employees on wages	No.	612	716
Wages paid	\$	750,621	806,428
Fuel used	\$	9,958	9,888
Power employed	H.P.	1,037	1,253
Cost of materials	\$	374,706	443,796
Value of products	\$	1,811,268	1,997,895

Table 2.- Distribution of Establishments by Provinces, 1927-1928.

Provinces	1927	1928
CANADA	No. 100	No. 118
Nova Scotia New Brunswick Quebec Ontario Manitoba and Alberta British Columbia	18 4 11 51 3 13	19 5 13 55 3 23

Table 3 .- Materials Used, 1927-1928.

Materials	Quan	tity	Value	
MANCITALS	1927	1928	1927	1928
TOTAL Lumber or logs, softwood M.ft.b.m. Lumber or logs, hardwood " Bolts, etc. (softwood) Cords Bolts, etc. (hardwood) " VeneBr and plywood M.surf. ft. All other materials value	- 2,855 1,127 231 61 66 -	- 2,584 1,347 247 43 29	\$ 374,706 144,468 105,998 1,814 515 8,417 113,494	\$ 443,796 113,565 111,904 2,032 449 3,746 212,190



THE BOATBUILDING INDUSTRY, 1927 and 1928.

	Nu	mber	Value of products and work done during the year		
Products	1927	1928	1927	1928	
TOTAL	-		\$ 1,811,268	\$ 1,997,895	
Canoes Rowboats, skiffs, dories, etc. Sailboats Motorboats Life and whate boats Oars and maddles Marine and fishermen's supplies Livery and Storage Repairs All other roducts including - Sash and doors matched and planci lumber, boxes, skiis, sleighs, toboggans, sporting goods hubs, spokes and bent goods, tool handles, coffins, rough-boxes, and undertakers sup lies, patterns and models, bus bodies, wood pulleys, niture, millwork, numps, barges, t areoplane skiis, etc.	fur-	4,506 2.629 87 453 92 - - - -	283,265 98,832 85,192 899,715 24,954 40,049 51,291 18,345 213,941 95,684	337.259 159.459 86.364 765.258 34.906 33.503 66.743 16.366 410.062 87.975	

Table 4 .- Troducts Manufactured, 1927 and 1928.

1

*

Note,- Data given here do not necessarily represent the total Canadian production under each heading, since these products are also listed under other industries.

Items	1927	1928	
	\$	\$	
50TAL	1,976,346	2,279,362	
Land, buildings, fixtures and machinery	908,902	1,019,536	
Materials, stocks, etc. on hand	588,567	660,798	
Cash, trading and operating accounts	478,877	599,028	

Table 5.- Capital Invested, 1927-1928.




Table 6.- Employment, 1927 and 1928.

.

...

Classes of Employees	Tota No. o Emolo	f	Me	ales	Fema	les	Total Salari and Wa	
	1927	1928	1927	1928	1927	1928	1927	1928
	No.	NA.	No.	No.	No.	No.	\$	\$
TOTAL Salaried employees Employees on wages	677 65 612	778 62 716	656 48 608	758 48 710	21 17 4	20 14 6	750,621 103,234 647,387	806,428 121,446 684,982


Table 7 .- Fuel Used, 1927 and 1928.

Kind of Fuel		Quan	tity	Value		
KING OI FUEL		1927	1928	1927	1928	
TOTAL			_	\$ 9,958	\$ 9,888	
Pituminous coal, Canadian """, Imported Anthracite coal Lignite coal, Canadian ""Imported Gasoline Keresene or coal oil Oil (fuel) Wood Gas, manufactured "Natural Other fuel	tons " " gals. " gals. cord. M.c.ft. "	94 170 55 35 - 5.395 169 1,070 694 1,576 80	220 242 15 30 5.856 665 6,240 496 34 109	879 1,308 920 210 1,662 49 252 4,329 101 48 200	1,876 1,769 229 180 - 1,627 209 779 2,910 30 79 200	

Table 8 .- Tower Employed, 1927 and 1928.

Fower Units	No. of	Units	Total H.P.		
	1927	1928	1927	1928	
TOTAL FOWER USED	129	165	1,037	1,253	
Stationary Engines Steam Oil gas and gasoline Hydraulic turbines Electric motors:-	7 38 2	8 38 2	159 232 25	174 250 25	
Purchased power Generated power	- 82	117	<u>621</u>	80 4 15	
Eoilers installed	17	15	471	481	

-4-



-5-

Boats and Canoes were the mincipal products of the following firms in 1928.

NOVA SCOTIA

Name

.54

1

ą

Atkinson, Eph. M. Bachmann, G. W. Bentley, Flemming & Co. Dauphin, A. & Son Embree & Son, H. W. Etherington Ltd. John Hawkinson Shipping Co. Ltd., Fipson, Harvey Joudrey, Albert McAlpine, Kenneth Morrison, John C. Outhouse, J. B. Oxner, Arthur Rhuland, Harry Stewart, T. W. Vogler, R. E. Westhaves & Son, S. A. Williams, John Young, G. H.

Belding, Winslow H. Chestnut Canoe Co. Ltd., Gionais, Reuben Moore, Canoe Co. Ltd., Richardson, Geo. E. & Son

Davidson, Jas. E. Desmarais, E. Gagnon Canoe Reg'd. Galarneau & Morin, Enrg. Laprise, Odilon Lescault, F. X. Meloche, Arthur Montreal Boatbuilders Recentigny, Alderic de St. Fierre, Zenon Sioni, Ovide St. Lawrence Yacht Co. Ltd., Woodward McCrea Boats Works Inc.

Andress, Geo. E. & Son Asbury, Victor Askew Boat Works Aykroyd Bros. Barnes, Earle C. Berry, Oliver Brown Boat and Motor Works Brodeur Bros. Bush, W. T. Canadian Canoe Co. Ltd., Carley, L. H. Chalmers, Allan Cockburn, A. E. Crews, Geo. Disancearing Probeller Boat Co. Ltd., Ditchburn Boats Ltd. Dowsett & Son W. J. Duke, C. J. Eagles & Son Wm. Elliott Bros. Eynon, Thos. Gidley Boat Co. Ltd., Gilbert, Fred R. Gordon, Chas. A. Harris, Nelson A. Honey-Harbour Navigation Co. Ltd.,

Address

Clark's Harbour Shelburne Water St., Halifax Lunenburg Port Hawkesbury Shelburne Belliveau's Cove Shelburne New Cornwall Shelburne Shelburne Tiverton Lunenburg Lunenburg South Brookfield Crousetown Mahone Bay Shelburne Dartmouth

NEW ERUNSWICK


Chance Harbour Fredericton Point Sarin Andover Richardson, Deer Is.

QUEBEC

Georgeville Vercheres Lorretteville Roberval St. Laurent d'Orleans Vercheres 250 Bercy, Montreal 371 St. Joseph St., Lachine St. Anne de Bellevue Vercheres Loretteville Dorval North Hatley

ONTARIO

Gananoque Dwight 455 Bay St. N., Hamilton Lake St., Toronto Bracobrilge Kagawong Bracebridge Waubashene Coldwater Peterboro Kingsville Sudbury Pembroke Pembroke Fort Carling & Lindsay Gravenhurst, & Orillia Portland Port Carling Southampton Sioux Lookout 1110 Queen St. W., Toronto Penetangui shene Brockville Bobcaygeon Woodrows Midland



ONTARIO - Cont'd.

	UNTARIO - Cont'a.
Name	Address
Lakefield Canoe & Boat Co. Ltd.,	Lakefield
Langdon, A.	Minden
Laplante, F.	Summerstown
Madill, Wilfred	Orillia
Malette, W. J.	Gananocue
AcCubbin & Son, Jas.	North Bay
Minette - Shields, Ltd.	Bracebridge
Morrison, John Jr.	Wentworth St., Hamilton
Oakville Yacht Building Co.	Oakville
O'Dette, J. B.	Peterboro
Otonabee Boat "ouse	Claraday
Parrott Boat Co.,	Kenora
Peterborough Canoe Co. Ltd.,	Peterborough
ort Carling Boat Works Ltd.,	Port Carling
Pollock, H. H.	Trent River
Richards & Sons, J. A.	Sault Ste. Marie
Robertson Tros.	Bay St. Hamilton
Ross Boat & Canoe Co., J. H.	Orillia
Shewman, Geo.	Prighton
Scrivens, Frank	Milford Bay
Smith, Robt.	Orillia
Stone Boat Mfg. Co. Ltd., J. W.	Kenora
Taylor & Sons, J. J.	Toronto Harbour Ft. of J
	Toronto
Thom son, Jas. A.	Hughson St., Hamilton
Tinkess, J. F.	Wiarton
Tisdale, Leonard	Belleville
Watts, M.	Collingwood
Weir, F. D.	Morreth
Weir, Jas. & Sons	610 Wentworth St., Hamil
	MANI TOBA
Pas Canoe Co. Ltd., The	The Pas
ras gande do. Hou., ind	1110 1 00

ALBERTA

BRITISH COLUMBIA

Alberta Motor Boat Co. Ltd., Northern Boat Building Co.,

1....

٩.

1

Anton Anderson Pros. Anderson, Joh B'eing Aircraft of Can. Ltd. Bidwell Boat Works Ltd., Dane Bros. Elyeda, S. Evans, Wm. Harris, E. B. Jones, A. J. Linton, & Co. A. Menchions, W. R. Osborne, Robt. Painter, E. P. Rodd Bros. Suchiro, Y. Suga & Son U. Tara, J. & M. Turner, Wm. Vancouver Ship Yards Ltd., Vollmers, H. Walton, Chas. W. Wells, Chipman S.

Edmonton 11340 -o7th St., Edmonton

. of John St.

Hamilton

Sointula Campbell River 1927 Georgia St., Vancouver Ft. Bidwell St. Vancouver Quartrino, Box 67. Fort Essington Fort Alberni Penticton Kelowna, Water St., 1737 Georgia St. W., Vancouver 1705 Georgia St., Vancouver 661 Victoria St. Kanloops Campbell River Gorge Rd. W. Victoria Cow. Bay, Box 314, Prince Rupert Cow. Bay, Box 894, Prince Rupert Ladner 1963 Georgia St., W., Vancouver 1877 Georgia St. W., Vancouver Nanaimo Nelson Fort St. James

