42-208

C. 5 Published by Authority of the Hon. James A. MacKINNON, M.P.,
Minister of Trade and Commerce

CANADA

DEPARTMENT OF TRADE AND COMMERCE DOMINION BUREAU OF STATISTICS

+ + + Census of Industry + + +


MINING, METALLURGICAL & CHEMICAL STATISTICS

THE MACHINERY INDUSTRY

IN

CANADA

1945



(Industrial, household, office and business machinery.)



Set the property of the set of th the terms of the same of the THE COLUMN TO SECTION OF THE ne service .

Dominion Statistician: Director - Division of Census of Industry and Merchandising: Chief - Mining, Metallurgical and Chemical Statistics:

Herbert Marshall W. H. Losee H. McLeod

ANNUAL INDUSTRY REPORT

IRON AND STEEL AND THEIR PRODUCTS CHOUP

THE MACHINERY INDUSTRY, 1945

The annual census of production in Canada divides manufacturing into nine main groups of industries to which the producing concerns are classified according to the principal materials used. For example, the pulp and paper industry is classified under "Wood and Paper Products", iron foundries under "Iron and Steel and Their Products", etc. These main groups are further divided into industries to which the concerns are allotted according to the nature of their main products. The iron and steel group is subdivided into 17 industries, one being the Machinery Industry, which is reviewed in this bulletin. This industry covers the operations of iron and steel works which were occupied chiefly in making industrial, household, office and business machinery. Farm implements and machinery and electrical machinery and supplies are covered by separate reports.

Some concerns in other industrial groups made machinery as secondary or minor products so the production figures for the Machinery Industry do not necessarily represent the total Canadian output of the commodities listed. Table 10 of this report summarizes the total machinery production as assembled from all industries; in 1945 the total for industrial, office, business and household machinery (including electrical machinery) was \$142.972,423 compared with \$164,001,109 in the previous year.

During the year under review, there were 267 factories in Canada which normally manufactured industrial, household, office and business machinery (exclusive of electrical or agricultural machinery) as their principal products. These plants were classified to the Machinery Industry and their output in 1945 was valued at \$136,192,090, a decline of 6.3 per cent from the corresponding total of \$147,519,776 for 1944.

Of the 267 establishments operating in this industry, 173 were located in Ontario, 45 in Quebec, 29 in British Columbia, 10 in Manitoba, 5 in Saskatchewan, 3 in Nova Scotie and 1 in Alberta and 1 in New Brunswick. Ontario firms accounted for 64.8 per cent of the total production for the Dominion, Quebec 16.8 per cent, and concerns in British Columbia, 10.8 per cent. These producers of machinery afforded employment to a monthly average of 26,285 people who received \$46,982,376 in salaries and wages. Expenditures for fuel and electricity amounted to \$1,750,316 and materials used in manufacturing processes cost \$44,817,319.

Products made in this industry included washing machines and ironers, cash registers, sewing machines, typewriters, transmission machinery, pulp and paper machinery, elevators, air compressors, rock drills and mining machinery, road-making machinery, gasoline-dispensing pumps, machine tools, rolling mill machinery, etc. Detailed production data for the industry are given in Table 9 and supplementary figures to show the total output of machinery from all industries in Table 10.

		Average		Cost of		Gross selling
	Number	number	Salaries	fuel and	Cost of	value .
Year	of	of en-	and	electricity	materials	of products
	plants	ployees	wages	at works	at works	at works
			*	4	3	\$
1935	211	€,949	10,531,251	611,375	12,194,263	32,856,175
1936	218	10,277	12,305,422	680,762	15,761,565	41,447,473
1937	214	12,638	16,059,392	759,245	22,204,200	57,096,816
1938	213	11,631	14,586,263	717,470	17,641,141	45,272,442
1939	232	12,248	15,847,861	812,624	18,099,490	48,458,408
1940	235	18,145	26,016,051	1,213,122	30,675,072	84,260,652
1941	247	23,376	37,676,055	1,412,852	44,617,850	124, 159, 341
1942	255	27,354	47,707,573	1,665,258	52,950,771	159,371,788
1943	256	28,239	52,818,044	1,799,257	48,685,944	152,359,576
1944	258	26,692	50,452,569	1,723,381	50,665,344	147,519,776
1945	267	26,285	46,982,376	1,750,316	44,817,319	138,192,090
Day cont abonce						
Per cent change,		3 6	6 0	4 3 5	11 5	e . m
1945 from 1944		-1.5	-6.9	+ 1.5	-11.5	-6.3

Note: Profit or losses cannot be calculated from the above figures as data are not available for general expense items, such as interest, rent, depreciation, taxes, insurance, advertising, etc.

Table 2 -	Principal	Statistics,	By Provinces,	1944 and 1945
-----------	-----------	-------------	---------------	---------------

		Average		Cost of		Gross selling
	Number	number	Salaries	fuel and	Cost of	value
Province	10	of em-	and	electricity	materials	of products
	plants	ployees	wages	at works	at works	at works
1944			3	\$	*	8
New Brunswick	1)	147	257,435	13,886	310,318	797,905
Nova Scotia	3)	7.4	407,400	10,000	010,010	137,500
Quebec	44	7,648	14,269,233	606,287	15,221,772	40,234,781
Ontario	170	16,300	30,780,095	962,689	29,323,836	91,114,483
Manitoba	8	211	379,129	14,607	191,649	813,333
Saskatchewan	5	92	156,001	8,664	183,263	492,116
Alberta	1)	2,294	4.610,676	117,248	5,434,506	14,067,159
British Columbia	26)	2,294	4,010,070	117,540	2,404,000	14,007,10
Canada	258	26,692	50,452,569	1,723,381	50,665,344	147,519,776
1945						
New Brunswick	1)	157	263,803	14,962	372,943	863,112
Nova Scotia	3)	101	200,000	11,000	012,010	000,11
Quebec	45	7,609	13,180,813	625,355	15,078,724	45,613,30
Ontario	173	15,142	28,577,522	967,193	24,840,303	78,262,192
Kanitoba	10	319	516,530	27,168	327,882	1,052,430
Baskatchewan	5	103	163,829	13,958	157,475	408,50
Alberta	1)	9 055	4 900 000	101 690	4 070 000	31 000 56
British Columbia	29)	2,955	4,279,879	101,680	4,039,992	11,992,551
Canada	267	26,285	46,982,376	1,750,316	44,817,319	138,192,090

Table 3 - Employ	PATTALAS . FAAT	and Wages.	By Provinces.	1944 and 1945.

		Average	Number of	` Amployee	8			Total
Province	On Jalaries		On	Wages	Total	Salaries	Wages	Salaries
	Kale	Female	Male	Female	Total			and wages
1944						*	*	4
New Brunswick and								
Nova Scotia	10	8	127	2	147	53,148	204,287	257,435
Quebec	909	570	5,679	490	7,648	3,258,032	11,011,201	14,269,233
Ontario	2,083	1,280	11,256	1,681	16,300	7,566,481	23,213,614	30,780,095
Manitoba	35	16	160		211	121,149	257,980	379,129
Saskatchewan	10	4	72	ô	92	25,933	130,068	156,001
Other provinces	250	130	1,790	124	2,294	869,439	3,741,237	4,610,676
Canada	3,297	2,008	13,084	2,303	26,692	11,894,182	38,558,387	50,452,569
1945								
New Brunswick and								
Nova Scotia	10	8	139		157	61,014	202,789	263,803
Quebec	1,013	566	5,682	348	7,609	2,919,220	10,261,593	13,180,813
Ontario	2,309	1,206	10,587	1,040	15,142	7,855,891	20,721,631	28,577,522
Kanitoba	37	17	226	39	319	147,090	369,440	516,530
Saskatchewan	7	3	91	2	103	27,646	136,183	163,829
Other provinces	256	128	2,427	144	2,955	887,302	3,392,577	4,279,879
Canada	3,632	1,928	19,152	1,573	26,285	11,898,163	35,084,213	46,982,376

Table 4 - Wage-Earners, By Months, 1944 and 1945 (On the last work day of each month)

donth		1 9 4 4			1 9 4 5	
13 103	Male	Female	Total	Male	Female	Total
anuary	19,585	2,417	22,102	19,838	2,113	21,951
Ceoruary	19,544	2,440	21,984	20,137	2,082	22,219
iarch	19,390	2,463	21,853	19,631	2,080	21,711
pril	19,002	2,401	21,403	19,391	2,052	21,443
(ay	18,398	2,459	21,457	19,494	1,934	21,428
une	19,223	2,459	21,682	19,236	1,677	20,913
uly	19,029	2,445	21,474	18,968	1,475	20,443
ugust	19,052	2,341	21,393	18,584	1,297	19,881
eptember	18,841	2,205	21,046	18,270	1,173	19,443
ctober	18,720	2,088	20,808	18,811	1,018	13,829
ovember	18,783	1,997	20,780	18,685	977	19,662
ecember	18,705	1,921	20,626	18,777	946	19,723
Average	13,084	2,303	21,387	19,152	1,573	20,725

Table 5 - Hours Worked Per Week, By Wage-Earners, 1944 and 1945 (In one week of highest employment; overtime included)

		time incinned				
	Number of wage-earners					
Hours worked per week	1 9	4.4	1	9 4 5		
	Male	Female	Male	Female		
30 hours or less	758	209	773	188		
31 - 43 hours	1,786	548	2,012	374		
4 hours	1,859	338	2,031	247		
45 -47 hours	1,430	247	1,961	164		
B hours	1,154	300	3,373	492		
9 - 50 hours	3,293	317	3,698	184		
1 - 54 hours	3,628	427	3,289	349		
5 hours	2,450	207	1,398	46		
6 - 64 hours	3,677	134	2,071	44		
5 hours and over	1,054	17	815	***		
Total	21,089	2,744	21,421	2,088		
Cotal wages paid in selected week	\$786,867	60,837	773.089	46,726		

	Unit of	1	9 4 4	1	9 4 5
Kind	Measure	Quantity	Cost at works	Quantity	Cost at works
					\$
Bituminous coal - Canadian	ton	5,892	55,427	5,958	57,384
Imported	ton	67,284	579,153	56,861	506,441
Anthracite coal	ton	3,839	38,638	7,789	64,550
Lignite coal	ton	764	4,102	861	4,739
Coke	ton	2,087	17,096	1,542	18,782
Gasoline	Imp.gal.	248,715	78,237	238,894	78,867
Kerosene	Imp.gal.	167,426	12,708	22,825	4,345
Fuel oil	Imp.gal.	977,433	85,314	1,455,801	122,154
Wood	cord	1,014	6,478	1,026	6,977
Gas - Manufactured	M cu.ft.	50,905	38,202	39,303	32,590
Natural	M cu.ft.	16,093	11,695	22,656	16,281
Other fuel			550		1,410
Electricity purchased	K.W.H.	64,321,474	795,781	67,055,430	835,796
Total		• • •	1,723,381	• • •	1,750,316
Electricity generated for own					
use	K.W.H.	4,721,000		1,061,620	

Tehla 7	- Power	Equipment.	1944	and	1945
TOUTO 1	- TOMOT	THU WE DUNOTH OF	7 7 7 7	CLIATA	7 2 20

	Ordinar	ily in Use	In Reser	we or Idle
	Number	Total rated	Number	Total rated
	of units	horse power	of units	horse power
1944				
Steam engines and steam turbines	17	3,518	9	1,935
Diesel engines	1	50	***	
Gasoline, gas and oil engines	37	352	, 5	8
Hydraulic turbines or water wheels	6	305	1	35
Total Primary Equipment	61	4,225	15	1,978
Electric motors run by purchased power	11,344	73,694	238	2,088
Total	11,405	77,919	253	4,066
Electric motors run by primary power	718	5,350	1	35
Stationary power boilers	72	8,842	5	527
Motor-generator sets	67	14,228	5	575
1945				
Steam engines and steam turbines	24	3,987	8	955
Diesel engines	1	50		
Gasoline, gas and oil engines	23	368	***	
Hydraulic turbines or water wheels	7	315	1	35
Total Primary Equipment	55	4,720	9	990
Electric motors run by purchased power	12,768	74,206	467	3,068
Total	12,823	78,926	476	4,058
Electric motors run by primary power	30	391		
Stationary power boilers	58	8,375	. 8	1,090
Motor-generator sets	78	4,068	6	587

Table 8 - Materials Used By Firms In The Machinery Industry, 1944 and 1945

	Unit of	1 9 4 4		1 9	4 5	
Material	Measure	Quantity	Cost at	Quantity	Cost at	
	2000010		works		works	
ron -						
Pig iron	ton	21,170	555,878	22,149	602,291	
	ton	44,757	5,339,223	28,718	4,603,509	
Castings	COIL	771.01	0,000,000	201.20	.,,	
Castings	ton	9,287	2,329,676	8,772	2,116,665	
	ton	19,807	1,959,583	18,246	1,665,101	
Bars	ton	5,117	1,094,002	30,020	1,949,966	
Forgings		14,868	1,044,913	9,472	766,898	
Plates	ton		403,151	2,272	386,920	
Shafting	ton	2,433		6,713	635,080	
Sheets, black	ton	9,233	767,132	1,603	169,837	
galvanized	ton	1,762	155,141			
tin plate	Base boxes		30,583	2,696	33,896	
Strip	ton	1,287	159,713	737	104,672	
Structural shapes	ton	13,081	1,026,129	11,604	920,269	
Stampings		***	90,459	* * *	182,653	
Wire	ton	680	86,540	836	87,861	
Tool steel, carbon and alloy,						
including high speed			416,699	* * *	241,332	
Stainless steel		* * *	172,662		224,060	
Alloy steel, other			77,505		81,747	
Scrap iron or steel	ton	27,341	566,327	32,111	615,601	
ther iron or steel			461,111	***	567,920	
Perro-alloys			126,237		89,367	
ion-ferrous metals, including scrap	0 -					
Aluminum	pound	981,782	396,719	583,231	260,795	
Bress and bronze	pound	10,438,391	2,189,613	6,932,115	1,529,104	
Copper	pound	3,735,154	645,447	2,124,658	556,580	
Lead	pound	232,540	27,904	856,331	51,228	
Nickel	pound	102,543	33,666	111,953	30,272	
Tin	pound	12,852	8,434	22,048	14,528	
Zinc	pound	3,606,901	242,653	1,080,716	132,577	
Babbitt metals and solders	pound	579,951	171,743	535,617	145,555	
Other non-ferrous metals	pould	075,501	84,475	***	56,789	
Other meterials and supplies -			0.12.0		,	
Parts for machines or vehicles		***	12,035,512		7,435,457	
Iron and steel pipe, tubes and	• • •	• • •			,, 250, 201	
fittings			805,761		896,231	
Paints, oils and varnishes	• • •		259,335	• • •	319,829	
	+ on	12,968	212,044	12,078	208,985	
Foundry coke (cupola)	ton	13,108	82,608	12,617	79,765	
Moulding sands	ton	7,941	35,226	8,790	38,109	
Core sands	ton				16,940	
Silica sand	ton	2,884	24,725	1,963		
Other foundry sands	ton	1,505	4,324	530 15,000	3,825	
Starch	pound	48,000 137,682	3,360		7,841	
Plumbago	pound		9,160	112,222		
Other foundry facings	pound	945,548	20,268	551,226	19,798	
Patterns and models	V 44	16 016	182,153	16 471	191,188	
Lumber	M cu.ft.		866,907	15,471	1,023,851	
Firebrick	number	265,611	27,972	244,039	33,495	
Fireclay	ton	970	13,152	1,010	13,231	
Cupola blocks	number	19,030	7,339	32,120	6,469	
Core oil	Imp.gal.		32,218	39,341	24,005	
Core compound	pound	596,598	28,312	553,047	16,322	
Acetylene	cu.ft.	1,915,758	45,971	1,415,912	37,621	
Oxygen	cu.ft.	5,727,219	70,490	4,547,053	65,413	
Shipping materials		* * *	389,827		281,085	
All other materials			14,845,362		15,273,647	
Total			50,665,344	* * *	44,817,319	

Table 9 - Products Made By Firms Included In The Machinery Industry, 1944 and 1945

NOTE: Data given in this table are for the Machinery Industry which included only the firms occupied chiefly in the manufacture of machinery. The output figures do not necessarily represent the total Canadian production as some machinery was made as secondary products by firms in other industries. The total production from all industries is shown in Table 10 in as much detail as possible.

Machinery		Selling Va.	lue at Works
## ## ## ## ## ## ## ## ## ## ## ## ##	Item		
Air conditioning equipment		1	8
Air conditioning equipment	Machinary -		MILES III
Agricultural implements and parts		1.804.851	5.800.804
Agricultural implements and parts			
Bekers mechinery			
Delevers for domestic furnaces			
Dottling machinery			
Canning machinery			
Cement mill machinery			
Cheese factory machinery			215,837
Cleaning and pressing machinery			
Conl-pulvertzing and coal-cleaning machinery 60,572 75,000 Concrete-making machinery 120,508 252,196 Conveying and elevating machinery 2,093,671 2,713,922 Dairy and creemery machinery 796,636 957,268 Elevators, freight and passenger, and parts 1,165,075 3,235,821 Engines, steem, diesel, gas,and parts 15,274,666 7,607,665 Fire-fightine equipment 60,650 327,876 Flour and grist mill machinery 60,650 327,876 Grain elevator machinery 62,2757 331,492 Holsting machinery and except mine hoists) 4,124,989 3,117,267 Household machinery 2,558,750 4,993,364 Laundry machinery 911,288 1,184,031 Leether-working machinery 361,726 867,017 Logging machinery and parts 550,088 999,497 Machinery perts, not specified elsewhere 15,328,804 7,243,263 Mining and metallurgical machinery and parts 2,404,854 2,960,590 Office and business machinery and parts 5,057,997 6,629,050			The state of the s
Concrete-making machinery			-
Conveying and elevating machinery			
Delity and creemery machinery			
Elerators, freight and pessenger, and parts		-	
Engines, steam, diesel, gas, and parts			-
Fire-fighting equipment			
Flour and grist mill machinery			
Grain elevator machinery			
Holsting machinery (except mine hoists)			
Household machinery			
Laundry machinery			
Leather-working machinery Logging machinery and parts Sosobas 999,497 Machinery parts, not specified elsewhere Methal-working machinery and parts (machine tools) Mining and metallurgical machinery and parts Metal-working machinery and parts (machine tools) Mining and metallurgical machinery and parts Sosobas 2,404,854 2,960,690 Office and business machinery and parts Sosobas 2,404,854 2,960,690 Office and business machinery and parts Sosobas 2,404,854 2,960,690 Office and business machinery and parts Sosobas 2,1,550 Plastics machinery To,558 21,550 Pulp mill and paper mill machinery North 1,677,119 3,795,852 Pumps and parts North 2,902,906 Refrigeration and ice-making machinery North 2,902,906 Refrigeration and ice-making machinery North 2,902,906 Refrigeration and ice-making machinery North 3,300,646 2,007,924 Rubber mill machinery North 3,300,646 2,007,924 Rubber mill machinery North 3,422 886,676 Service station and garage machinery (including pumps) North 3,303,939 North 3,503 Ships' machinery and fittings North 3,902,260 North 1,503 Ships' machinery North 3,902,260 North 1,503 North 3,902,260 North 3			
Logging machinery and parts			
Machinery parts, not specified elsewhere 15,328,604 7,243,263 Metal-working machinery and parts (machinery and parts 2,404,854 2,960,690 Office and business machinery and parts 5,057,997 6,629,050 Plastics machinery and parts 141,772 Printing machinery and parts 7,658 21,550 Pulp mill and paper mill machinery 1,677,119 3,795,709 4,353,580 Refrigeration and ice-making machinery 902,906 1,060,714 802,906 1,683 904,453 866,676 Read-making machinery 1,330,646 2,007,924 810,683 904,453 880,676 866,676 866,676 866,676 866,676 867,422 866,676 866,676 867,422 866,676 867,622 820,533 873,422 866,676 866,676 873,422 866,676 867,622 820,533 873,422 866,676 867,623 867,623 867,623 867,163 873,422 866,676 866,676 867,623 867,623 867,4168 873,422 866,676 867,422 866,676 867,623 867,4168 873,422 866,676 867,623 867,623 8			-
Metal-working machinery and parts (machine tools) 15,358,604 7,240,650 Mining and metallurgical machinery and parts 2,404,854 2,960,690 Office and business machinery and parts 5,057,997 6,629,050 Plastics machinery and parts 141,772 Printing machinery 7,558 21,550 Pulp mill and paper mill machinery 1,677,119 3,795,852 Pumps and parts 3,795,709 4,353,580 Refrigeration and ice-making machinery 902,906 1,060,714 Read-making machinery 1,330,646 2,007,924 Rubber mill machinery 810,683 904,453 Saw-mill machinery 810,683 904,453 Saw-mill machinery 810,683 904,453 Service station and garage machinery (including pumps) 430,939 614,503 Ships' machinery and fittings 5,082,260 2,674,168 Stokers and parts 789,672 820,533 Textile machinery 4,100,683 4,300,595 Ventilating, exhaust and dust-collecting systems 615,236 602,611 Water wheels and water turbin		550,088	999,497
Mining and metallurgical machinery and parts 5,057,997 6,629,050 Office and business machinery and parts 5,057,997 6,629,050 Plastics machinery and parts 7,658 21,550 Printing machinery 7,658 21,550 Pulp mill and paper mill machinery 7,658 21,550 Pulp mill and paper mill machinery 7,958,852 Pumps and parts 7,957,09 4,353,580 Refrigeration and ice-making machinery 902,906 1,060,714 Road-making machinery 1,330,646 2,007,924 Rubber mill machinery 810,683 904,453 Saw-mill machinery 873,422 886,676 Service station and garage machinery (including pumps) 430,939 614,503 Ships' machinery and fittings 5,082,260 2,874,168 Stokers and parts 789,672 820,533 Textile machinery 1,1181 250,614 Transmission machinery 4,100,683 4,300,595 Ventilating, exhaust and dust-collecting systems 615,236 602,611 Water wheels and water turbines 115,786 453,976 Wood-working machinery 1, including power shovels, glass-blowing machinery, rolling mill machinery etc. 5,453,513 5,368,687 Total machinery 85,249,063 83,597,918 All other products 53,383,550 47,494,232 Amount received for repair work 8,487,163 7,099,940		15,328,804	7,243,263
Office and business machinery and parts 5,057,997 6,629,050 Plastics machinery and parts 141,772 Printing machinery 7,558 21,550 Pulp mill and paper mill machinery 1,677,119 3,795,852 Pumps and parts 3,795,709 4,353,580 Refrigeration and ice-making machinery 902,906 1,060,714 Road-making machinery 810,683 904,453 Saw-mill machinery 810,683 904,453 Saw-mill machinery 873,422 886,676 Service station and garage machinery (including pumps) 430,339 614,503 Ships' machinery and fittings 5,082,260 2,874,168 Stokers and parts 789,672 820,533 Textile machinery 121,181 250,614 Trensmission machinery 4,100,683 4,300,595 Ventilating, exhaust and dust-collecting systems 615,236 602,611 Water wheels and water turbines 115,786 453,976 Wood-working machinery 514,075 532,896 All other machinery, including power shovels, glass-blowing machinery		2 404 054	2 050 500
Plastics machinery and parts			
Printing machinery 7,558 21,550 Pulp mill and paper mill machinery 1,677,119 3,795,852 Pumps and parts 3,795,709 4,353,580 Refrigeration and ice-making machinery 902,906 1,060,714 Road-making machinery 1,330,646 2,007,924 Rubber mill machinery 810,683 904,453 Sew-mill machinery 873,422 886,676 Service station and garage machinery (including pumps) 430,939 614,503 Ships' machinery and fittings 5,082,260 2,874,168 Stokers and parts 789,672 820,533 Textile machinery 121,181 250,614 Transmission machinery 4,100,683 4,300,595 Ventilating, exhaust and dust-collecting systems 615,236 602,611 Water wheels and water turbines 115,786 453,976 Wood-working machinery 514,075 532,896 All other machinery, including power shovels, glass-blowing 5,453,513 5,368,687 Total machinery 85,249,063 83,597,918 All other products 53,383,550 47,494,232 Amount received for repai			
Pulp mill and paper mill machinery 1,677,119 3,795,852 Pumps and parts 3,795,709 4,353,580 Refrigeration and ice-making machinery 902,906 1,060,714 Road-making machinery 1,330,646 2,007,924 Rubber mill machinery 810,883 904,453 Saw-mill machinery 873,422 886,676 Service station and garage machinery (including pumps) 430,939 614,503 Ships' machinery and fittings 5,082,260 2,874,168 Stokers and parts 789,672 820,533 Textile machinery 1,121,181 250,614 Trensmission machinery 4,100,683 4,300,595 Ventilating, exhaust and dust-collecting systems 615,236 602,611 Water wheels and water turbines 115,786 453,976 Wood-working machinery 61,000,683 4,300,595 All other machinery, including power shovels, glass-blowing machinery, rolling mill machinery etc. 5,453,513 5,368,687 Total machinery 85,249,063 83,597,918 All other products 83,383,550 47,494,232 Amount received for repair work 8,887,163 7,099,940			
Pumps and parts 3,795,709 4,353,580 Refrigeration and ice-making machinery 902,906 1,060,714 Road-making machinery 1,330,646 2,007,924 Rubber mill machinery 810,683 904,453 Saw-mill machinery 873,422 886,676 Service station and garage machinery (including pumps) 430,939 614,503 Ships' machinery and fittings 5,082,260 2,874,168 Stokers and parts 789,672 820,533 Textile machinery 121,181 250,614 Transmission machinery 4,100,683 4,300,595 Ventilating, exhaust and dust-collecting systems 615,236 602,611 Water wheels and water turbines 115,786 453,976 Wood-working machinery 514,075 532,896 All other machinery, including power shovels, glass-blowing 5,453,513 5,368,687 Total machinery 85,249,063 83,597,918 All other products 53,383,550 47,494,232 Amount received for repair work 8,887,163 7,099,940			
Refrigeration and ice-making machinery 902,906 1,060,714 Road-making machinery 1,330,646 2,007,924 Rubber mill machinery 810,683 904,453 Saw-mill machinery 873,422 886,676 Service station and garage machinery (including pumps) 430,939 614,503 Ships' machinery and fittings 5,082,260 2,874,168 Stokers and parts 789,672 820,533 Textile machinery 121,181 250,614 Transmission machinery 4,100,683 4,300,595 Ventilating, exhaust and dust-collecting systems 615,236 602,611 Water wheels and water turbines 115,786 453,976 Wood-working machinery 514,075 532,896 All other machinery, including power shovels, glass-blowing 5,453,513 5,368,687 Total machinery 85,249,063 83,597,918 All other products 53,383,550 47,494,232 Amount received for repair work 8,887,163 7,099,940			
Road-making machinery 1,330,646 2,007,924			
Rubber mill machinery 810,683 904,453 Saw-mill machinery 873,422 886,676 Service station and garage machinery (including pumps) 430,939 614,503 Ships' machinery and fittings 5,082,260 2,874,168 Stokers and parts 789,672 820,533 Textile machinery 121,181 250,614 Transmission machinery 4,100,683 4,300,595 Ventilating, exhaust and dust-collecting systems 615,236 602,611 Water wheels and water turbines 115,786 453,976 Wood-working machinery 514,075 532,896 All other machinery, including power shovels, glass-blowing 5,453,513 5,368,687 Total machinery 85,249,063 83,597,918 All other products 53,383,550 47,494,232 Amount received for repair work 8,887,163 7,099,940			
Saw-mill machinery 873,422 886,676 Service station and garage machinery (including pumps) 430,939 614,503 Ships' machinery and fittings 5,082,260 2,874,168 Stokers and parts 789,672 820,533 Textile machinery 121,181 250,614 Transmission machinery 4,100,683 4,300,595 Ventilating, exhaust and dust-collecting systems 615,236 602,611 Water wheels and water turbines 115,786 453,976 Wood-working machinery 514,075 532,896 All other machinery, including power shovels, glass-blowing machinery, rolling mill machinery. etc. 5,453,513 5,368,687 Total machinery 85,249,063 83,597,918 All other products 53,383,550 47,494,232 Amount received for repair work 8,887,163 7,099,940			
Service station and garage machinery (including pumps) 430,939 614,503 Ships' machinery and fittings 5,082,260 2,874,168 Stokers and parts 789,672 820,533 Textile machinery 121,181 250,614 Transmission machinery 4,100,683 4,300,595 Ventilating, exhaust and dust-collecting systems 615,236 602,611 Water wheels and water turbines 115,786 453,976 Wood-working machinery 514,075 532,896 All other machinery, including power shovels, glass-blowing machinery, rolling mill machinery 5,453,513 5,368,687 Total machinery 85,249,063 83,597,918 All other products 53,383,550 47,494,232 Amount received for repair work 8,887,163 7,099,940		the state of the s	
Ships' machinery and fittings 5,082,260 2,874,168 Stokers and parts 789,672 820,533 Textile machinery 121,181 250,614 Transmission machinery 4,100,683 4,300,595 Ventilating, exhaust and dust-collecting systems 615,236 602,611 Water wheels and water turbines 115,786 453,976 Wood-working machinery 514,075 532,896 All other machinery, including power shovels, glass-blowing machinery, rolling mill machinery 5,453,513 5,368,687 Total machinery 85,249,063 83,597,918 All other products 53,383,550 47,494,232 Amount received for repair work 8,887,163 7,099,940			
Stokers and parts 789,672 820,533 Textile machinery 121,181 250,614 Transmission machinery 4,100,683 4,300,595 Ventilating, exhaust and dust-collecting systems 615,236 602,611 Water wheels and water turbines 115,786 453,976 Wood-working machinery 514,075 532,896 All other machinery, including power shovels, glass-blowing machinery, rolling mill machinery 5,453,513 5,368,687 Total machinery 85,249,063 83,597,918 All other products 53,383,550 47,494,232 Amount received for repair work 8,887,163 7,099,940			
Textile machinery			
Transmission machinery			The state of the s
Ventilating, exhaust and dust-collecting systems 615,236 602,611 Water wheels and water turbines 115,786 453,976 Wood-working machinery 514,075 532,896 All other machinery, including power shovels, glass-blowing machinery 5,453,513 5,368,687 Total machinery 85,249,063 83,597,918 All other products 53,383,550 47,494,232 Amount received for repair work 8,887,163 7,099,940			
Water wheels and water turbines			
Wood-working machinery			*
All other machinery, including power shovels, glass-blowing machinery, rolling mill machinery etc			
machinery, rolling mill machinery etc. 5,453,513 5,368,687 Total machinery 85,249,063 83,597,918 All other products 53,383,550 47,494,232 Amount received for repair work 8,887,163 7,099,940		514,075	532,896
Total machinery			
All other products	machinery, rolling mill machinery. etc	5,453,513	5,368,687
Amount received for repair work	Total machinery	85,249,063	83,597,918
Amount received for repair work	All other products	53,383,550	47,494,232

- 6 -

Table 10 - Total Production in Canada of Industrial, Household and Business Machinery, 1944 and 1945

(Data assembled from all industries) 1 9 4 4 Selling value Selling value Item at works Number at works Number 6,157,755 (x) Air compressors (x) 920,216 Air conditioning equipment Bakers' machinery -238,054 180,444 Mixing machines 311,852 313,004 Ovens Other bakers' machinery 327,840 177,145 (x) (x) Baling machines 149,070 75,924 3,379 Blowers for domestic furnaces 2,392 34,644 Bottling machinery (x) ... 1,171,454 1,189,445 Canning machinery Cement mill machinery and parts 82,990 215,837 37,390 36,407 Cheese factory machinery (x) (x) Chlorinators and chlorine and control apparatus 225,148 174.900 Cleaning and pressing machinery (except laundry) 75,000 (x) Coal-cleaning and coal-pulverizing machinery 351,824 Concrete-making machinery, including mixers 122,119 ... Conveying and elevating machinery (except passenger and freight elevators) 2,208,837 3,068,882 25,834 1,578,891 30,981 1,862,913 Cream separators Dairy and creamery machinery, except cream separators, but including milking machines, churns, pasteurizers, etc. 2,430,668 3,458,691 Dish-washing machinery (x) (x) ... Electric appliances, motor driven, not elsewhere specified 314,094 391,985 Elevators, freight and passenger, and parts 1,187,629 3,733,274 . . . Engines -Steam, including steam turbines 7,052,897 21,115,378 ... Gasoline (except automobile) -4,137 804,403 5,142 596,151 Marine type, including outboard Airplane (assembled only) Handcar and railway motor car 151,600 Stationary type 355,681 ... Type not specified 229 33,075 4,387,786 Diesel 286 5,377,219 256 2,680,319 4,491,349 Engine parts..... Fire engines...... (x) . . . Flour mill and grist mill machinery 69,985 334,274 6,119,832 Generators and parts, electric, A.C. and D.C. 6,723,396 Glass-working machinery, automatic (x) (x) 680,016 331,492 Grain elevator machinery Hoisting machinery, including chain blocks, monorail electric hoists, overhead cranes, etc., but excluding mine hoists 3,714,893 5,271,290 Ice-making and refrigerating machinery (except household electric refrigerators) 317,928 2,086,692 Household machinery -10,083 10.162 146,873 131,635 Washing machines, hand 38,982 2,457,817 Washing machines, electric 24,352 1,548,260 3,736 Washing machines, other power 729 64,255 317,058 16,305 41,957 255,655 77,871 Wringers, clothes (x) Ironers Refrigerators, household, electric, and condens-487,161 1,699,801 ing units Vacuum cleaners, electric -30,955 14,220 Floor models 1,403 580,442 494 6,037 Hand models 345,942 Attachments and parts 227,406 ... Other household machinery (including sewing 2,321,802 machines) 254, 137 ... 928,833 1,184,031 Laundry machinery Lawn mowers 1,012 13,666 22,137 159,251

Table 10 - Total Production in Canada of Industrial, Household and Business Machinery, 1944 and 1945 (con.)

(Data assembled from all industries)

The same of the sa		9 4 4	1 9 4 5	
Item	Marchan	Selling value	Number	Selling value
	Number	at works	Number	at works
T. All an analysis and decrease		703 706		- V
Leather-working machinery	* * *	381,726	* * *	963,576
Logging machinery	* * *	600,676	* * *	999,497
Machinery parts (specified as such)		4,987,141	* * *	4,961,372
Metal-working machinery (machine tools)-				
Boring machines	11	185,190	15	353,230
Drilling machines		733,634	81	502,341
Grinding machines		533,009	***	502,347
Hammers		1,167	23	3,588
Lathes		2,885,557		3,810,970
Milling machines		406,062		177,012
Threading machines		147,642		57,632
Planers		1,075,775	24	631,640
Presses (forming, stamping, etc.)		734,296		540,124
Shapers	61	182,196	49	151,491
Shearing machines		176,364		84,896
	* * *			
Other metal working machiness.	* * *	10,930		5,469
Other metal-working machinery	* * *	7,944,212	* * *	1,927,784
Mining and metallurgical machinery -		12 500		70 500
Agitators	* * *	13,500	* * *	30,560
Ball and rod mills	* * *	* * *		7,519
Classifiers		12,198		38,243
Crushers, jaw and gyratory	* * *	129,623	***	150,807
Filters	***	155,583		235,770
Flotation machines		10,646		10,600
Hoists		103,325		195,963
Screens		48,515		50,178
Skips and cages		47,608		
Thickeners		60,587		53,480
All others		2,387,688		2,532,964
Motors, electric, and parts		15,737,566		15,005,126
Motor-generator sets		4,837,708		1,265,321
Office and business machinery -		4,007,700		1,000,001
The state of the s	0 100	200,678	3,674	369,856
Adding machines	2,126			
Scales, domestic, office and truck	15,321	1,006,978	15,569	1,263,243
Typewriters	12,562	802,171	16,543	1,287,621
Other, including accounting machines, cash				
registers, time recorders, meat slicers, bread				
slicers, calculating machines, etc	* * *	2,570,063	* * *	3,405,249
Oil burners -				
Power type	360	99,764		466,582
Oil burner parts		8,150		42,340
Plastics machinery and parts				301,769
Printing machinery		21,145		57,527
Pulp-making and paper-making machinery		2,088,611		4,260,520
Pumps -				
Hand (iron and steel)	***	384,094		489,990
Centrifugal	* * *	2,794,529		2,200,911
Steam, direct-acting		1,607,240		626,250
Rotary		282,450		365,611
	* * *		* * *	
Other power	* * *	433,582	* * *	1,175,141
Pump parts	• • •	556,797	* * *	723,703
Water pumping systems for country houses	* * *	692,778	* * *	617,187
Gasoline dispensing pumps	* * *	152,117		124,005
Road-making machinery		1,426,731	* * *	2,384,796
Rolling-mill machinery		(x)	* * *	(x)
Rubber-mill machinery		810,683		904,453
Sawmill machinery	0.00	1,099,274		1,398,419
Service station and garage machinery (except				
pumps)		193,681		270,293

Table 10 - Total Production in Canada of Industrial, Household and Business Machinery, 1944 and 1945 (Com.)
(Data assembled from all industries)

		1 9 4 4	1	9 4 5
Item	Selling value		Selling valu	
	Number	at works	Number	at works
		\$		\$
Ships' machinery and fittings		20,924,863		7,312,060
Shovels, power		(x)		375,789
Stone-working machinery		(x)		8,900
Stokers, mechanical		1,735,447		1,768,041
Stoker parts		562,349		546,315
Textile machinery and parts		121,181		397,005
Transmission machinery, including brackets,				
hangers, shafting and other parts		4,371,124		4,895,607
Ventilating and dust-collecting systems (fans,				
motors, ducts, etc.)		2,993,822		3,946,427
Vulcanizers		(x)		(x)
Mater wheels and turbines		116,786		454,651
Mater softeners		94,654		(x)
Welding machinery, including are welders, etc.		1,215,158		880,078
Well-drilling machinery		(x)		(x)
Tood-working machinery -		12/	• • •	\4/
Band sawing machines	49	57,090	79	79,307
Boring machines	9	4,494	2	1,206
	5	2,956	10	3,986
Lathes	36	121.220	34	79,145
Matchers and planers	10	39,655	11	33,448
Moulders	84	67,309	84	72,457
Rip and cross-cut saws	14		10	36,122
Sanders		13,795	36	28,128
Shapers and jointers	49	35,290		
Surfacers	7	8,520	5	8,021
Tenoners and mortisers	24	19,159	18	12,825
Other wood-working machinery		167,486		280,069
All other machinery, not separately specified		7,268,135		2,001,959
Total of items (x) reported by only one or two				1 100 01-
firms		3,425,207		1,400,710
Total Machinery and Parts		164,001,109		142,972,423

⁽x) Reported by less than three firms.

LIST OF FIRMS IN THE MACHINERY INDUSTRY, 1945

Name of Firm	Location of Plant		
Nova Scotia -			
Oxford Foundry and Machine Company, Limited	Oxford		
Acadia Gas Engines, Limited	Bridgewater		
Hawboldt Gas Engines	Chester		
New Brunswick -			
Northern Machine Works	Main Street, Bathurst		
Quebec -			
Bailey Meter Company, Limited	980 St. Antoine Street, Montreal		
Braidwood, John, and Sons, Limited	66 Nazareth Street, Montreal		
Associated Clock Industries, Limited	355 Craig Street West, Montreal		
Canadian Allis-Chalmers Company, Limited	25 St. Joseph Street, Lachine		
Canadian Duff-Norton Company, Limited	Cutting Street, Coaticook		
Canadian Ingersoll Rand Company, Limited	rue des Forges, Sherbrooke		
Canadian Pneumatic Tool Company Limited	757 St. Antoine Street, Montreal		
Canadian Fairbanks-Morse Company, Limited	62 Belvidere Street S., Sherbrooke		
Cote Bros., & Burritt, Limited	1280 Conde Street, Montreal		
Cranmond, William A.	4,865 Dagenais Street, Montreal		

LIST OF FIRMS IN THE MACHINERY INDUSTRY, 1945 -Continued

Name of Firm

Location of Plant

Quebec (Concluded) -Dominion Engineering Works, Limited Forano Limitee Fournier, 0. Gosselin, J. A., Co. Limited Guay, Henri Hardware & Woodenware inc. Hydraulic Machinery Co. Ltd. Jeffrey Mfg. Co. Limited La Compagnie F.X. Drolet L'Auto-Neige Bombardier, Limitee LePage, C. H. LeMelin, J.E. Linde Canadian Refrigeration Company, Limited Miller Bros. & Sons, Limited Montreal Shoe Machinery Company, Limited Nagle Elevator Company, Reg'd. O'Neill European Machine Co. of Montreal Canada Paquin, Alph., & Fils Providence Manufacturing Company, Limited Pulp and Paper Mill Accessories, Limited Robinson, E.A., Oil Burner Ltd. Royal Typewriter Company, Limited Rubenstein Bros. Company Sherbrooke Machineries, Limited Rubenstein Bros. Company Sicard, Limited Singer Manufacturing Company Suburb Mfg. Reg'd. Superheater Company, Limited Thibault, Pierre United Shoe Machinery Company of Canada, Limited Valois & Valois, Limited Vessot, S., & Cie., Limited Vessot, S., & Cie., Limited Victory Tool and Machine Company Ltd. Wilson Machine Company, Limited

Acton Machine Shops
American Industries Ontario -Atlantic Service Company, Limited Adams, J.D., Limited Albany Pump Company American Can Company Armstrong, S.A., Limited Atlas Engineering and Machine Company, Limited Austin Peelers Limited Barber, C., & Sons Bawden Machinery Co., Limited Beatty Bros., Limited

Beaver Laundry Machinery Company, Limited

Berkel Products Company, Limited

Bertram, John & Sons Company, Limited

Better Packages of Canada, Limited

Bickle-Seagrave, Limited

Blakeslee and Company, Limited

Blakeslee and Company, Limited

Bowser, 3.F., Company, Limited

Bramham, John, Dairy Machinery

Brantford Oven and Rack Company, Limited

Brantford Washing Machines, Limited

Brown Boggs Foundry and Machine Company, Ltd.

Brown Boggs Foundry and Machine Company, Ltd. Brown Boggs Foundry and Machine Company, Ltd. 37 Victoria Ave., North, Hamilton

1st Avenue, Lachine Plessisville St. Charles de Bellechasse Hebert Street, Drummondville 5354 - 12th Avenue, Rosemont, Montreal Coaticook 1972 Tansley, Montreal 300 St. Patrick Street, Ville la Salle 206 DuPont, Quebec Valcourt 72 Jacques Cartier Ave., Quebec Kontmagny 24 St.Joseph Street, Lachine 45 Des Seigneurs Street, Montreal 535 Ontario E., Montreal Stirling Ave., Ville La Salle
568 rue St. Antoine Jolian St. Hyacinthe 2035 Aylmer Street, Montreal 220 Elm Ave., Westmont, Montreal 7035 Park Ave., Montreal 50 Craig Street West, Montreal Randrill Street, Sherbrooke 2055 Bennett Street, Montreal 165 St. Paul Street, St. Johns 837 Lafayette Ave., Montreal South 14 Drummond Rd., Sherbrooke Pierreville 2610 Bennett Avenue, Montreal 639 Notre Dame Street W., Montreal 104 Querbes Blvd., Joliette 250 Rose de Lima Street, Montreal 250 Rose de Lima Street, montre 2020 St. Anne, St. Hyacinthe 161 Nazarath Street, Montreal

Bower Street, Acton
551 Eastern Ave., Toronto
135 Logan Avenue, Toronto Paris 112 Adelaide Street East, Toronto Lewis Street, Niagara Falls 115 Dupont Street, Toronto 16 Eastern Avenue, Toronto 1732 Dundas Street West, Toronto Meaford 163 Sterling Road, Toronto

LIST OF FIRMS IN THE MACHINERY INDUSTRY, 1945 -Continued

Name of Firm

Location of Plant

Ontario (Continued) -Brunner Corporation (Canada) Limited Buchanan, F. L., Limited Burnside, Harry Burroughs Machines, Limited Canada Machinery Corporation, Limited Canada Vulcanizer & Equipment Company, Limited Canadian Elevator Equipment Company, Limited Canadian Hoffman Machinery Company, Limited Canadian Ice Machine Company, Limited Canadian Ironing Machine Company, Limited Canadian Laundry Machinery Company, Limited Canadian Longyear, Limited Canadian Mines Equipment Company, Limited Canadian Postage Meters, Limited Canadian Scale Company, Limited Canadian Sirocco Company, Limited Canadian Sullivan Machinery Company, Limited Canadian Toledo Scale Company, Limited Canners' Machinery, Limited Canners' Machinery, Limited Clark Machine Company C. L. C. Machinery Company Climax Baler Company, Limited Cobalt Foundry, Limited Cober, Elevator Manufacturing Company Coffield Washer Company, Limited Connor, J. H. & Son, Limited Corman Engineering Company, Limited Cooke and Denison Machine and Tool Works Cowan and Company of Galt, Limited Dawe Mfg. Co. Limited Delamere and Williams, Limited Deimler Refrigeration Department of Transport Dillon, Thomas A., Screening Equipment Dominion Auto-Drive, Limited Dominion Road Machinery Company, Limited Dominion Rubber Company, Limited Dominion Welders and Machinery, Limited Dowsell, Lees and Company, Limited Rasy Washing Machine Company, Limited Epps, C. H. Factory Equipment, Ltd. Fairgrieve and Son, Limited Fellows, J. A., and Company Fletcher Manufacturing Company, Limited Ford-Smith Machine Company, Limited Foreman Marine Equipment, Limited Foster Wheeler, Limited Gault Elevator Company Gibson Machines, Gilbert and Barker Manufacturing Company, Limited Greey, Wm. & J.G., Limited Gurney Scale Company, Limited Hall, Fred, and Son Hamilton Gear and Machine Company Harley-Kay, Limited Heath and Sherwood Hepburn, John T., Limited

283 King Street East, Toronto 129 Front Street, Orillia 442 King Street West, Toronto 804 MacDougall Street, Windsor 19 Concession Street, Galt 1109 York Street, London 2 River Street, Toronto 60 Coleman Avenue, Toronto 65 Villiers Street, Toronto 944 Yonge Street, Toronto 47 Sterling Road, Toronto Regina Street, North Bay 596 Hamilton Road, London 181 King Street West, Toronto 41 Ossington Avenue, Toronto 310 E. Ellis Street, Windsor Hatt Street, Dundas 2462 Howard Avenue, Windsor Aylmer Sydenham Street, Simcoe Merritt Street, Merritton 196 Grant Avenue, Hamilton 43 Burton Street, Hamilton Cobalt 35 Front Street East, Toronto 77-91 Niagara Street, Hamilton 10 Lloyd Street, Ottawa 525 Richmond Street West, Toronto 31 Yarmouth Street, Guelph 72 North Water Street, Galt 85 Ann St., London 18 Hook Avenue, Toronto 5 Walcott Avenue, Toronto Ottawa 1244 Dufferin Street, Toronto Walkerville Maitland Rd., Goderich Elm Street, Kitchener 322 Lumsden Avenue, Toronto 13, 193 Elgin Street, Hamilton Miranda and Schell Avenues, Fairbank Clinton Berczy Street, Aurora 44 Dovercourt Road, Toronto 27 Jarvis Street, Brantford 883 Dundas Street East, Toronto Cavell Avenue, Hamilton 49 Leslie Street, Toronto Eastchester Avenue, St. Catharines 463 Church Street, Toronto 455 Keele Street, Toronto 64 Jefferson Avenue, Toronto 56 Esplanade, Toronto James and Colborne Streets, Hamilton 39 Wentworth Ave., North, Hamilton 76 Van Horne Street, Toronto Water Street, Georgetown 6 Duncan Avenue, Kirkland Lake 18 Van Horne and Geary Avenue, Toronto

LIST OF FIRMS IN THE MACHINERY INDUSTRY, 1945 - Continued

Name of Firm

Location of Plant

Ontario (Continued) -Hobart Manufacturing Company, Limited Holman Machines, Limited Hubbard Portable Oven Company of Canada, Limited International Business Machines Co., Limited International Machinery Company Jackson-Cochrane, Limited Jardine, A. B. & Company, Limited Kennedy, Wm., & Sons, Limited Ker and Goodwin Machinery Company, Limited Kermath Manufacturing Company of Canada, Limited Kribs, W.A., Co., Limited La France Fire Engine and Foamite, Limited Leitch, Arthur S., Company, Limited Link-Belt, Limited Lock, H. H., & Sons, Limited London Concrete Machinery Company, Limited Long, E., Limited Mahaffy Iron Works, Limited Mathews Conveyor Company, Limited Maxwells, Limited McLachlan, John, Estate McCaskey Systems, Limited McDougall, R., Company, Limited McInnis, C. H., Company Merrickville Engineering Company, Limited Morris, Herbert, Crane & Hoist Co., Limited National Cash Register Co. of Canada, Limited National Equipment Company, Limited National Refining Company, Limited Niagara Screens and Machines, Limited Northern Crane & Hoist Works, Limited Northern Foundry & Machine Company, Limited Northern Machine and Tool Company Oil Well Supply Company, Limited Otis-Fenson Elevator Company, Limited Outboard Marine & Manufacturing Co. of Canada, Limited Peerless Machine and Tool Company, Limited Pendrith Machinery Company, Limited Perrin, William R., Limited Perrin-Turner, Limited Plant, W.O. (Estate) Plewes-Jackson Engineering, Limited Pollard Manufacturing Company, Limited Preston Woodworking Machinery Co., Limited Provincial Butcher's Machinery Co. Provincial Engineering Limited Pumps and Softeners, Limited Rae Tool & Engineering, Limited Remington Rand, Limited Richardson, C. and Company, Limited Richmond Industrial Equipment, Limited Roberts, F. W., Manufacturing Company of Canada, Limited Roelfson Elevator Company, Limited Sawyer-Massey, Limited Scott Engineering Company, Limited Service Station Equipment Company, Limited Shank Conveyor and Washer Company Smart-Turner Machine Company, Limited Smillie Steel Products, Limited

119 Church Street, Toronto 23 Tecumseh Street, Woodstock 154 Duke Street, Toronto 300 Campbell Ave., Toronto 73 Robert Street and Mars Avenue, Hamilton 16 Victoria Street, Kitchener Avenue Street, Hespeler 1st Avenue West, Owen Sound 260 Colborne Street, Brantford 619 King Street West, Toronto Guelph Avenue, Hespeler 195 Weston Road, Toronto 148 Harrison Street, Toronto 791 Eastern Avenue, Toronto, and Elmira 221 Sterling Road, Toronto Cor. Cabell & Kitchener Ave., London Orillia 145 Kendal Avenue, Toronto S. John Street, Port Hope 73 Park Street, St. Mary's Cannington Beverley Street, Galt Chapman Street, Galt 1857 Walker Road, Windsor Merrickville Stanley Avenue, Niagara Falls 222 Lansdowne Avenue, Toronto 41 Wabash Avenue, Toronto 34 Ross Street, Toronto 20 Breadalbane Street, Toronto Argyle Road, Walkerville 457 Bay Street, Sault Ste. Marie 278 King Street East, Toronto Robert Street, Petrolia Victoria Avenue North, Hamilton Monaghan Road, Peterborough 59 Duke Street, Guelph 775 King Street West, Toronto 530 King Street East, Toronto 530 King Street East, Toronto Box 32, Hastings 58 Fraser Avenue, Toronto 564 Ferguson Avenue, Niagara Falls Railway Street, Preston 391 Vaughan Rd., Toronto 749 Buttrey St., Niagara Falls 680 Waterloo St., London Shaw and Emerald Streets, Hamilton 301 Sherman Avenue North, Hamilton 24 Wellington Street, St. Mary's 6 Wellington Street, Toronto 695 Buttrey Avenue, Niagara Falls 289 Sumach Street, Toronto Wellington Street North, Hamilton 4289 Dundas St., Toronto 101 Hanson Street, Toronto 586 Yonge St., Toronto 191 Barton Street East, Hamilton 132 Liberty Street, Toronto

LIST OF FIRMS IN THE MACHINERY INDUSTRY, 1945, Continued

Name of Firm

Location of Plant

Ontario (Concluded) Smith, 1.2. & Corona Typewriters of Canada, Limited
Smith and Travers Company, Limited
Specialty Equipment Company
Stephens-Adamson Manufacturing Company of Canada, Limited
Stevens Company of Galt, Limited
St.Lawrence Engine Company, Limited
Thor-Canadian Company, Limited
Toronto Textile Machinery Company
Truck & Tractor Equipment Co. Ltd.
Turnbull Elevator Company, Limited
Toronto Engine Works, Limited
Underwood Elliott Fisher Manufacturing Company, Limited
United Steel Corporation, Limited

Viking Pump Company of Canada, Limited Vulcan Metalcraft Ltd., Walker-Wallace, Limited Wallace & Tiernan, Limited Waterloo Manufacturing Company, Limited Waterous, Limited Wayne Pump Company Wayne Forge & Machine Company, Limited Weaver Industries, Limited Webster Air Equipment Company, Limited Webster Brothers Welland Machine & Tool, Limited Westco Pump & Engineering, Limited Williams Machines, Limited Williams Tool Corporation of Canada, Limited Woodstock Machinery, Limited Wright Industries, Limited Yates, P.B., Machine Company, Limited

Acme Fan & Blower Co., Limited
Alpha Manufacturing Company, Limited
Forever Industries, Limited
Guarantee Laundry and Dry Cleaning Machinery Company
Hart-Emmerson Company Ltd.
Kipp-Kelly, Limited
Leeders Limited
Maytag Company, Ltd.

Maytag Company, Ltd.
Roberts, Wm., & Sons
Strong, Scott Manufacturing Company, Limited

Saskatchewan Epp, P. A.
Greggs Machinery Exchange
Richardson Road Machinery Company, Limited
Western Machine Works, Limited
Universal Grain Loader Company

Alberta - Coutts Machinery Company, Limited

British Columbia Allerd Machine Works, Limited
Boyles Bros. Drilling Company Ltd.
Canadian Summer Iron Works, Limited

37 Front Street East, Toronto 208 Walnut Street, Sudbury 815 Queen Street West, Toronto 30 Franklin Street, Belleville 10 Rose Street, Galt St. Andrews Street, Brockville 888 Dupont St., Toronto 25 St.Patrick Street, Toronto 34 Noble St., Toronto 126 John Street, Toronto 2 Laird Drive, Leaside 354 Victoria Street, Toronto 58 Pelham Ave., Toronto, and Windsor, 317 South Main Street, Welland 661 Grove Avenue, Windsor 1950 Queen Street East. Toronto 17 Cornwall Street, Toronto 350 Sorauren Avenue, Toronto 67 King Street South, Waterloo South Market Street, Brantford 48 Abell Street, Toronto 256-8 Adelaide Street West, Toronto 341 Richmond Street, Chatham 140 Ann St., London 1161 King St., London Victoria Street, Welland 220 King Street West, Toronto 311 Montrose Street, Preston 36 Bridge Street, Brantford 655 Canterbury, Woodstock 37-39 McCaul Street, Toronto Cavell Avenue, Hamilton

868 Arlington St., Winnipeg
Midland and Notre Dame Avenue, Winnipeg
154 Princess Street, Winnipeg
838 Winnipeg Street, Winnipeg
1425 Whyte Ave., Winnipeg
68 Higgins Avenue, Winnipeg
1375 Portage Ave., Winnipeg
Winnipeg
120 Lombard Street, Winnipeg
772 Dufferin Avenue, Winnipeg

Rosthern
6th Avenue & Halifax, Regina
112 Avenue 1 South, Saskatoon
6th Avenue and Scarth Street, Regina
Grayson

10569 - 95th Street, Edmonton

1031 Quebec Street, New Westminster
1291 Parker St., Vancouver
3550 East Broadway, Vancouver

LIST OF FIRMS IN THE MACHINERY INDUSTRY, 1945 - Concluded

Name of Firm

British Columbia (Concluded) -Easthope Bros., Limited Empire Manufacturing Company, Limited Gearmatic Co., Gilchrist Engineering Company, Limited Heaps Engineering, Limited Lawrence Manufacturing Company, Limited Leland Manufacturing Company Letson & Burpee, Limited Lipsett Engine and Manufacturing Co., Limited Marine Iron Works, Limited Murray-Lata Machine Company, Limited Murdie, G.B., Limited National Manufacturing & Sales Nicholson & Sons Opsal Steel Company, Limited Paragon Equipment Manufacturing Company, Limited Power Machinery Limited Progressive Engineering Works, Limited Pumps and Power, Limited Simplex Engine and Manufacturing Co., Limited Tyee Machinery Company, Limited Vancouver Machinery Depot, Limited


Vivian Diesels and Munitions, Limited


Vivian, W., Engine Works Wagstaff Hoist, Limited

Webb & Gifford, Limited

Location of Plant

1747 West Georgia Street, Vancouver 1201 West 6th Street, Vancouver 356 Alexander Street, Vancouver 135 West 2nd Avenue, Vancouver Ewen Avenue, New Westminster 595 West 8th Avenue, Vancouver 550 Union Street, Vancouver 172 Alexander Street, Vancouver 1315 Powell St., Vancouver 515 Pembroke Street, Victoria 311 - 2nd Avenue West, Vancouver Harbour Road, Industrial Reserve, Victoria 1623 West 2nd Avenue, Vancouver 666 Alexander Street, Vancouver 97 East 2nd Avenue, Vancouver 845 E. Hastings Street, Vancouver 148 East 3rd Avenue, Vancouver 360 First Avenue West, Vancouver 1380 Napier Street, Vancouver 1865 West Georgia Street, Vancouver Lot 71, Granville Island, Vancouver 1155 West 6th Avenue, Vancouver 1660 Station Street, Vancouver 1100 - 6th Avenue West, Vancouver 955 Kingsway, Vancouver 222 Front Street, New Westminster





STATISTICS CANADA LIBRAR BIBLIO HÉQUE STATISTIQUE CANADA 1010660214