



217 73 -527

•

.







Kor Bu

SESSIONAL PAPERS

VOLUME 14

SECOND SESSION OF THE ELEVENTH PARLIAMENT

OF THE

DOMINION OF CANADA

SESSION 1910



VOLUME XLIV





See also Numerical List, Page 5.

ALPHABETICAL INDEX

TO THE

SESSIONAL PAPERS

OF THE

PARLIAMENT OF CANADA

SECOND SESSION, ELEVENTH PARLIAMENT, 1910.

A	C
Adulteration of Food	Canadian Northern Railway 108
Agriculture, Annual Report 15	Canadian Pacific Railway:-
Alberta Lands	Business with Interior Department. 58
Alcoholism, International Congress on 56	Lands sold by 58a
Alward, H. F., Report of 153	Canal Statistics
Annuities Act	Carson, R
Application for Patent	Causeway, Caribou, N.S 159
Armouries and Drill Halls	
Arthabaska Gazette	Charleston Post Office
Astronomer, Chief Report of 25	
Atlantic Fisheries 96	
Auditor General, Annual Report 1	Cirkle, Fritz
	Civil Service:-
В	Commissioner's Annual Report 31
D 1 C1 / 1	13 1 Colonies 199
Banks, Chartered	20
Banks Suspended	7
Banks, Unpaid Balances in	9
Beauharnois Canal	m 161
Becher, C. D. T	Temporary employeems is the second
Black Foot Reserve	Clear Lake, Manitoba
Bonds and Securities	Coal Fields, Nova Loodia
Bow River Collieries	Comage, Canadian
British Canadian Loan and Investment	Combines and Monopolies
Co	
British Columbia:-	Conference, Imperial Bereiter.
Dominion Lands 49	
Lighthouses	3 Criminal Statistics
33401	

C	н
Cruisers, Purchase of	House of Commons:-
Cumberland Coal and Railway Co141, 141-1	By-Elections
Customs Department, Annual Report 11	Internal Economy
Outcome - spirit in ,	Names of Members 69
D	Organization of Staff 169
Daily Telegraph Publication Co 124	Reduction of Representation 100
Dairy and Cold Storage Commissioner. 15a	Sessional employees
Dividends Unpaid in Banks 7	Speaker Blanchet 92
Dog-Fish Reduction	Hudson Bay Railway Surveys 20d
Dominion Coal Company	Hydro-Electric Power Commission 170
Dominion Fisheries Commission90, 90a	Hydrographic Survey
Dominion Lands	r
Dominion Police 66	1
Dredges Owned by Government 114	Immigrants at Grosse Isle 80k
Drill Halls	Immigrants at Quebec
Dunn, John A	Immigrants, Inspection 80f
E	Immigration Agents
	Immigrations Regulations 59
Elections, House of Commons	Imperial Conference Secretariat 168 Imperial Naval Defence 29a
FIRECUITCAL L'ONCL.	Incubators and Brooders 70
Electife Light, Inspection	Indian Affairs, Annual Report
Elliott Bros	Indian Reserves
Estimates	Indians in British Columbia 174
Excise Revenue	Inland Revenue, Annual Report 12
Exhibitions, Foreign	Insurance, Abstract 9
Experimental Farms	Insurance, Annual Report 8
Explosives, Accidents from 93	Intercolonial Railway:
External Affairs, Report	Derailments 98b
F	Dismissals from98d, 98e
	Passes
Fisheries, Annual Report 22	Pay Lists and Railway Ties 98a Train, Oxford Junction and Pictou. 98c
Food Fishes	Train, Oxford Junction and Pictou. 98c Wire Fencing
Forest Reserve Act	Interior, Annual Report 25
French Treaty	International Boundary Waters Treaty.
French Heady	104a (1909)
G	International Congress on Alcoholism 56
Gardiner, Wm. Reid	International Fisheries Commission 105
Gas, Inspection of	International Waterways Commission.
Gas, Pintsch and Acetylene 87	19c to 19e
Geographic Board	Intoxicants in Northwest 109
Geological Survey Report 26 Georgian Bay Ship Canal 181	J
Georgian Bay Ship Canal 181 Germany, Trade with	Jemmett, Captain
Goby, Mrs	Justice, Annual Report 34
Governor General's Warrants 38	
Grain, Shipment of 77	K
Grand Trunk Pacific Employees 154	Kelmont Post Office
Guns sent to Esquimalt 116	Kenig & Co
н	· L
Harbour Commissioners 23	Labour Department, Annual Report 36
"Hestia", Wreek of the 83, 83a	Lac du Bonnet Fisheries
High Commissioner, Report of 25c	Lachine Canal
Homestead Entries 137	La Décharge River
	2

L	P
	Paterson, Thomas
Land Titles Act	P. E. I. Projected Railways
Lavoie, Dr. Jos. P 80j	
Lethbridge, Experimental Farm 165	P. E. I. Winter Steamers 129
Lethbridge Post Office 89, 89a	Pembina River
Library of Parliament, Annual Report. 33	Penitentiaries, Annual Report 34
List of Shipping 21b	Petroleum Oil, Crude
Lobster Industry	Piegan, Indian Reserve
•	Police, Royal Northwest Mounted 28
M	Port Arthur Dry Dock 94a
J.L	Postmaster General, Annual Report 24
Mail Delivery, Free	Printing, &c., Government
Mails, English	Public Accounts, Annual Report 2
Manitoba and Dominion Governments 122	Public Printing and Stationery 32
Manitoba Boundaries 122a	Public Works, Annual Report 19
Manitoba Land Sale	
Marine, Annual Report	Q
Measures, Inspection of	Quarantine, Frontier Inspectors 132
Military College	Quebec Bridge
Military Reserve	Quebec Immigration Office79, 80 to 80m
Militia Clothing	Quebec Rock City Tobacco Co 163
Militia Council, Annual Report 35	
Militia Council, Interim Report 35a	R
Militia General Orders 54	Railway Commissioners, Report of 20c
Mines, Report of Department 26a	Railway Commissioners, Vacancy among 99
Montreal, Branch Post Offices176, 1764	Railway Crossings
Montreal Turnpike Trust 81	Railways and Canals, Annual Report 20
Mounted Police	Railway Statistics
Mudie, Allan R 68	"Rainbow" Cruiser
,	River des Prairies
N	Rocky Mountain Park 51
	Royal Northwest Mounted Police 28
Napanee River	noyar rorenwest mounted ronce 28
National Parks of Canada 97	S
National Transcontinental Railway:-	
Construction in New Brunswick 42b	Sale of Land in Manitoba 161
Contracts	Salmon River, N.S 82
Dominion Police Constables 42	Saskatchewan Lands
Excavation Classification42c, 42h, 42j	Saskatchewan River 167
Fifth Report of Commissioners 37	Saskatchewan Supreme Court 145
Interim Report	Sault Ste. Marie Dry-dock 94
Legal Services	Sault Ste. Marie Lock 157
Mr. McIntosh	Sauve, Angus 104
Names of Engineers 42f	School Lands
Resignation of Hugh D. Lumsden 42a	Seal Cove
Naval and Military Defence of Empire. 29a	Secretary of State, Annual Report 29
Naval Defence Expenses	Section 29, Township 9 67
"Niobe" Cruiser	Shareholders in Chartered Banks 6
North Atlantic Trading Co 85, 85a	Shipping, List of 21b
Northwest Irrigation Act 106	Sibbald, J. F
Nova Scotia Coal Fields 36'	
	Soleil Publication Co
O	Southern Alberta Land Co 95
01.5	Spawn at Snake Island
Oil Lands	Statutes Distributed
Old Proprietor Ledge	
Ottawa Improvement Commission 55	Steam Vessels, Government
Ottawa, Official Residences in110, 110	
3340—1½	0

s	υ	
St. Peter's Indian Reserve 78 to 78f	Unclaimed Balances in Banks	
Subsidized Steamships 10e	Unforeseen Expenses	. 40
Sullivan and Langdon 143	United States Fishing Vessels	. 64
Surveyor General, Report of 25b	United States, Trade with	. 10i
т	v	
Tariff Relations with United States 10j	Vigie Publication Co	. 124
Terminal Elevators	w	
Toney River	VV	
Topographical Survey	Wakeham, Commander, Report of	. 103
Trade and Commerce	Walton, Geo	. 151
Trade and Navigation	Warwick, Thos. G	. 68
Trade Unions	Weights, Measures, &c	. 13
Transcontinental Ry. Commissioners37, 42g	Wharves, Various	4, 135
Treaties and Conventions 10f	Whig Publishing Co	l, 121a
Trent Canal 153	Windygates Post Office	177
Trusts and Mergers 160	Winnipeg Post Office	3, 178a
Tunnel, Prince Edward Island 57	Wrecking Plant	125

See also Alphabetical List, Page 1.

LIST OF SESSIONAL PAPERS

Arranged in Numerical Order, with their titles at full length; the dates when Ordered and when Presented to the Houses of Parliament; the Names of the Senator or Member who moved for each Sessional Paper, and whether it is ordered to be Printed or Not Printed.

CONTENTS OF VOLUME 1.

(This volume is bound in two parts.)

Report of the Auditor General for the year ended 31st March, 1909. Volume I, Parts
 A, C to J (inclusive) L, M, N: Volume III, Parts V, W, X, Y. Presented 12th November, 1909, by Hon. W. S. Fielding. Volume II, Ports B, K and O to U, (inclusive), presented 12th January, 1910, by Hon. W. S. Fielding.

Printed for both distribution and sessional papers.

CONTENTS OF VOLUME 2.

 Public Accounts of Canada, for the fiscal year ended 31st March, 1909. Presented 12th November, 1909, by Hon. W. S. Fielding.

Printed for both distribution and sessional papers.

- 3. Estimates of the sums required for the services of Canada for the year ending on the 31st March, 1911. Presented 18th November, 1909, by Hon. W. S. Fielding.
 - Printed for both distribution and sessional papers.
- 4. Supplementary Estimates of sums required for the service of Canada, for the fiscal year ending 31st March, 1910. Presented 24th November, 1909, by Hon. W. S. Fielding.

 Printed for both distribution and sessional papers.
- 5. Further Supplementary Estimates of sums required for the service of Canada, for the fiscal year ending 31st March, 1910. Presented 14th March, 1910, by Hon W. S. Fielding.

Printed for both distribution and sessional papers.

- 5a. Supplementary Estimates of sums required for the service of Canada for the fiscal year ending 31st March, 1911. Presented 3rd February, 1910, by Hon. W. S. Fielding.
 - Printed for both distribution and sessional papers.
- 5b. Further Supplementary Estimates of the sums required for the service of Canada, for the fiscal year ending 31st March, 1911. Presented 30th April, 1910, by Hon. W. S. Fielding.

Printed for both distribution and sessional papers.

5c. Further Supplementary Estimates of the sums required for the service of Canada, for the fiscal year ending 31st March, 1910. Presented 20th April, 1910, by Hon. W. S. Fielding.

Printed for both distribution and sessional papers.

List of Shareholders in the Chartered Banks of Canada, as on the 31st December, 1909.
 Presented 21st March, 1910, by Sir Wilfrid Laurier.

Printed for both distribution and sessional papers.

CONTENTS OF VOLUME 3.

7. Report of dividends remaining unpaid, unclaimed balances and unpaid drafts and bills of exchange in Chartered Banks of Canada, for five years and upwards, prior to 31st December, 1909.

Printed for both distribution and sessional papers.

CONTENTS OF VOLUME 4.

- 8. Report of the Superintendent of Insurance for the year ended 31st December, 1909.

 Printed for both distribution and sessional papers.
- 9. Abstract of Statements of Insurance Companies in Canada, for the year ended 31st December, 1909.

Printed for both distribution and sessional papers.

CONTENTS OF VOLUME 5.

CONTENTS OF VOLUME 6.

- 10e. Report of the Department of Trade and Commerce for the fiscal year ended 31st March, 1909. Part VI.—Subsidized Steamship Services, with statistics showing steamship traffic to 31st December, 1909, and estimates for fiscal year 1910-1911. Presented 3rd May, 1910, by Sir Wilfrid Laurier. Printed for both distribution and sessional papers.
- 10f. Report of the Department of Trade and Commerce for the fiscal year ended 31st March, 1909. Part VII.—Trade of Foreign Countries and Treaties and Conventions. Presented 25th April, 1910, by Sir Wilfrid Laurier.

Printed for both distribution and sessional papers.

10g. Certified copy of a Report of the Committee of the Privy Council, approved by His Excellency the Governor General on the 14th February, 1910, in respect to trade relations with Germany. Presented 15th February, 1910, by Hon. W. S. Fielding.

Printed for sessional papers.

- 10h. Trade relations with Germaney.-No. 2. Presented 2nd March, 1910, by Hon. W. S.
- 10i. Correspondence respecting negotiations between the United States and the Dominion of Canada relative to trade relations. Presented 27th April, 1910, by Hon. W. S. Fielding.

Printed for sessional papers.

10j. Tariff relations between the United States and the Dominion of Canada. Presented 3rd May, 1910, by Sir Richard Cartwright.

Printed for sessional papers.

CONTENTS OF VOLUME 7.

11. Report of the Department of Customs, for the fiscal year ended 31st March, 1969. Presented 12th November, 1909, by Hon. Wm. Paterson.

Printed for both distribution and sessional papers.

12. Inland Revenues of Canada. Excise, &c., for the fiscal year ended 31st March, 1909. Presented 12th November, 1909, by Hon. W. Templeman.

Printed for both distribution and sessional papers.

CONTENTS OF VOLUME 8.

13. Inspection of Weights, Measures, Gas and Electric Light, for the fiscal year ended 31st March, 1909. Presented 12th November, 1909, by Hon. W. Templeman.

Printed for both distribution and sessional papers.

14. Report on Adulteration of Food, for the fiscal year ended 31st March, 1909. Presented 12th November, 1909, by Hon. W. Templeman.

Printed for both distribution and sessional papers.

15. Report of the Minister of Agriculture, for the fiscal year ended 31st March, 1909. Presented 12th November, 1909, by Hon. S. A. Fisher.

Printed for both distribution and sessional papers.

15a. Report of the Dairy and Cold Storage Commissioner, for the year ending 31st March, 1909...... Printed for both distribution and sessional papers.

CONTENTS OF VOLUME 9.

16. Report of the Directors and Officers of the Experimental Farms, for the fiscal year ended 31st March, 1909. Presented 12th November, 1909, by Hon. S. A. Fisher.

Printed for both distribution and sessional papers.

17. Criminal Statistics for the year ended 30th September, 1909.

Printed for both distribution and sessional papers.

18. Return of By-Elections (Tenth Parliament) of the House of Commons of Canada, held during the year 1908. Presented 4th February, 1910, by Hon. C. Murphy.

Printed for both distribution and sessional papers.

18a. Return of By-Elections (Tenth Parliament) of the House of Commons of Canada, held during the year 1909. Presented 2nd March, 1910, by Hon. C. Murphy.

Printed for both distribution and sessional papers.

CONTENTS OF VOLUME 10.

19. Report of the Minister of Public Works, for the fiscal year ended 31st March, 1909. Presented 12th November, 1909, by Hon. W. Pugsley.

Printed for both distribution and sessional papers.

- 19a. (No issue.)
- 19b. (No issue.)
- 19c. Supplementary Report of the International Waterways Commission, 1909. Presented 19th November, 1909, by Hon. W. Pugsley.

Printed for both distribution and sessional papers.

- 19e. Additional correspondence, International Waterways Treaty, and Report on division of Waters of St. Mary and Milk River. Presented 4th April, 1910, by Sir Wilfrid Laurier. Printed for both distribution and sessional papers.
- 20. Report of the Department of Railways and Canals, for the fiscal year ended 31st March, 1969. Presented 12th November, 1909, by Hon. G. P. Graham.

Printed for both distribution and sessional papers.

CONTENTS OF VOLUME 11.

- 20b. Railway Statistics of Canada, for the year ended 30th June, 1909. Presented 12th January, 1010, by Hon. G. P. Graham.

Printed for both distribution and sessional papers.

- 21. Report of the Department of Marine and Fisheries (Marine) for 1908. Presented 15th November, 1909, by Hon. L. P. Brodeur.

Printed for both distribution and sessional papers.

CONTENTS OF VOLUME 12.

21a. Eighth Report of the Geographic Board of Canada, containing all decisions to June 30, 1909. Presented 25th November, 1909, by Hon. L. P. Brodeur.

Printed for both distribution and sessional papers.

21b. List of Shipping issued by the Department of Marine and Fisheries, being a list of vessels on the registry books of Canada on the 31st December, 1909.

Printed for both distribution and sessional papers.

22. Report of the Department of Marine and Fisheries (Fisheries) for 1999. Presented 12th November, 1909, by Hon. S. A. Fisher.

Printed for both distribution and sessional papers.

CONTENTS OF VOLUME 13.

22a. Lobster Fishery. Evidence taken beford Commander William Wakeham, M.D., (Officer in charge of the Gulf Fisheries Division) in Quebec and the Maritime Provinces. Two volumes. Presented 11th March, 1910, by Hon. W. Templeman. Also copy of the Report of Commander Wakeham in relation thereto.

Printed for both distribution and sessional papers.

CONTENTS OF VOLUME 14.

- 23. Report of the Harbour Commissioners, &c., to 31st December, 1908. Presented 13th January, 1910, by Hon. R. Lemieux.. Printed for both distribution and sessional papers.
- 23a. Report of the Chairman of the Board of Steamboat Inspection, for the fiscal year ended 31st March, 1909. Presented 12th November, 1909, by Hon. S. A. Fisher.

Printed for both distribution and sessional papers.

24. Report of the Postmaster General, for the fiscal year ended 31st March, 1909. Presented 12th November, 1909, by Sir Wilfrid Laurier.

Printed for both distribution and sessional papers.

CONTENTS OF VOLUME 15.

25. Report of the Department of the Interior, for the fiscal year ended 31st March, 1969.

Presented 12th November, 1969, by Hon. F. Oliver.

Printed for both distribution and sessional papers.

25a. Report of the Chief Astronomer.

Printed for both distribution and sessional papers.

CONTENTS OF VOLUME 16.

25b. Annual Report of the Topographical Surveys Branch.

Printed for both distribution and sessional papers.

25c. Report of the High Commissioner for Canada, for the year ended 31st March, 1909.
Presented 12th November, 1909, by. Hon. F. Oliver.

Printed for both distribution and sessional papers.

26. Summary Report of the Geological Survey Branch of the Department of Mines, for the calendar year 1969.

Printed for both distribution and sessional papers.

26a. Summary Report of the Mines Branch of the Department of Mines.

Printed for both distribution and sessional papers.

CONTENTS OF VOLUME 17.

Report of the Department of Indian Affairs, for the fiscal year ended 31st March, 1909.
 Presented 12th November, 1909, by Hon. F. Oliver.

Printed for both distribution and sessional papers.

CONTENTS OF VOLUME 18.

29. Report of the Secretary of State of Canada for the year ended March 31, 1909. Presented 25th November, 1909, by Hon. C. Murphy.

Printed for both distribution and sessional papers.

29a. Report of the Imperial Conference with representatives of the self-governing Dominions on the Naval and Military Defence of the Empire, 1909. Presented 17th November, 1909, by Sir Frederick Borden. Also with additional papers relating to Australia and New Zealand, presented 10th December, 1909, by Hon. L. P. Brodeur.

Printed for both distribution and sessional papers.

29b. Report of the Department of External Affairs, 1909.

Printed for both distribution and sessional papers.

- 30. Civil Service List of Canada, 1909. Presented 12th January, 1910, by Hon. C. Murphy.
 Printed for both distribution and sessional papers.
- 31. First Annual Report of the Civil Service Commission of Canada, for the period from September 1st, 1908, to August 31, 1909. Presented 10th December, 1909, by Hon. C. Murphy.

Printed for both distribution and sessional papers.

32. Annual Report of the Department of Public Printing and Stationery, for the fiscal year ended 31st March, 1909. Presented 18th April, 1910, by Hon. C. Murphy.
Printed for both distribution and sessional papers.

CONTENTS OF VOLUME 19.

- 34. Report of the Minister of Justice as to Penitentiaries of Canada, for the fiscal year ended 31st March, 1909. Presented 12th November, 1909, by Hon. A. B. Aylesworth.

 Printed for both distribution and sessional papers.
- 35. Report of the Militia Council, for the fiscal year ended 31st March, 1909. Presented 1st December, 1909, by Sir Frederick Borden.

Printed for both distribution and sessional papers.

- 36. Report of the Department of Labour, for the fiscal year ended 31st March, 1909. Presented 12th March, 1909, by Hon. L. M. King.

Printed for both distribution and sessional papers.

36^a. Report of the Deputy Minister of Labour on industrial conditions in the Coal Fields of Nova Scotia. Presented 25th November, 1909, by Hon. L. M. King.

Printed for both distribution and sessional papers.

37. Fifth Report of the Commissioners of the Transcontinental Railway, for the year ended 31st March, 1909. Presented 12th November, 1909, by Hon. G. P. Graham.

Printed for both distribution and sessional papers.

39. Statement in pursuance of section 17 of the Civil Service Insurance Act, for the year ended 31st March, 1909. Presented 16th November, 1909, by Hon. W. S. Fielding.

Not printed.

- 40. Statement of expenditure on account of miscellaneous unforeseen expenses, from the 1st April, 1909, to the 10th November, 1909, in accordance with the Appropriation Act of 1909. Presented 16th November, 1909, by Hon. W. S. Fielding........Not printed.

- 42a. Return to an order of the House of Commons, dated 16th November, 1909, for a copy of all reports, letters, communications and documents touching or relating to the resignation of Hugh D. Lumsden from his position as Chief Engineer of the National Transcontinental Railway, including a copy of all letters, communications or reports of the said Hugh D. Lumsden to the Prime Minister, touching or relating to his resignation, or to the affairs of the National Transcontinental Railway. Presented 23rd November, 1909.—Mr. Borden.......Printed for both distribution and sessional papers.
- 42b. Return to an order of the House of Commons, dated 29th November, 1909, for a copy of all correspondence had between the Minister of Railways and the Transcontinental Railway Commission relating to the sub-letting of contracts for the construction of the Transcontinental Railway in New Brunswick; and the failure of sub-constructors to make payment for supplies and material furnished by farmers, merchants and others for use in said work. Presented 13th December, 1909.—Mr. Crocket....Not printed.
- 42c. Return to an order of the House of Commons, dated 29th November, 1909, for a copy of all correspondence connected with and relating to the letter of the Auditor General to the Secretary of the National Transcontinental Railway Commission of the 18th of August, 1909, in which the Auditor General points out that 64,192 cubic yards of excavation, classified at an average price of 83.06 cents, were subsequently reclassified at \$1.10\frac{1}{4}\$ per cubic yard, thereby increasing the cost by the sum of \$17,453.80, and asking for an explanation. Presented 13th December, 1909.—Mr. Lennox.....Not printed.
- **42**e. Return to an order of the House of Commons, dated 29th November, 1909, for a copy of all correspondence between the following legal firms: Rothwell & Johnson, Rothwell, Johnson & Bergeman, and Rothwell, Johnson & Stubbs, on the one side, and the Government or the Transcontinental Railway Commissioners, on the other side, as to the instructions to the solicitors for legal services rendered in passing titles of property

- 421. Return to an order of the House of Commons, dated 17th December, 1909: 1. Showing the names and addresses of the engineers who surveyed and located the line of the Eastern Division of the Transcontinental Railway, and the part of the railway covered by the work of each engineer. 2. The name and address of the engineer who prepared the estimates of quantities and prices of the section or portion of the line covered by each contract. 3. The names of the engineers acting upon behalf of the Railway Department, or Railway Commission, and the Grand Trunk Pacific Railway Company, in determining upon the form and wording of the specifications, as provided for by the seventh section of the agreement between the government and the company. 4. The names of such of the engineers acting in any of the capacities aforesaid, as subsequently acted in connection with construction, when and for how long, in what capacity, where their services have been dispensed with, and for what cause. 5. The names and addresses of all the engineers in the service of the Railway Commission, or Railway Department, on Districts B and F of the said Eastern Division, since the commencement of the construction of the railway, the capacity in which each was employed, the salary in each case, the promotions, increases of salary, retirements and dismissals which have taken place, the cause for promotion, dismissal or retirement in each case, and a copy of all complaints lodged with the commissioners or their chief engineer or the department, against any of these engineers. 6. The names of the engineers now in charge of or engaged upon District B and F, and the official position and salary of each. Presented 3rd February, 1910.-Mr. Lennox......Not printed.

- 42i. Return to an order of the House of Commons, dated 24th January, 1910, showing:

 (a) The names of the contractors for the construction of the National Transcontinental Railway and the number, mileage and location of the contract; (b) the estimated expenditure under each contract at the time the contract was let, based upon the engineer's estimate of quantities, at dates of the accepted tender; (c) the estimated increase or decrease in expenditure in each case occasioned by change in location, specification, construction, material, grade or other change subsequent to the letting of the contract; (d) the amount returned and claimed on progress estimates under each contract to date, the amount actually paid under each contract, and the estimated amount yet required to complete the work in each case; (e) the engineer's estimated quantity of solid rock, loose rock and common excavation in the section of line covered by each contract, the estimated cost under these headings, based upon the rates of the accepted tender, the actual expenditure under these headings to date, as shown by progress estimates, the amounts actually paid to date under these headings, and the

estimated quantities of work yet to be done, and the estimated sums yet to be paid under these headings in respect of each contract. Also as to all contracts other than the twenty-one covered by the Return brought down on the 26th of April, 1909, No. 46h: a copy of (a) engineer's itemized estimate of quantities as to each contract of each class of work and material, as set out in the schedules and itemized, and total estimated expenditure based upon rates of accepted tender, and (d) a copy of all tenders received; (e) itemized quantities of work and material under the various headings actually done or furnished to date, and itemized, and total expenditure therefor; itemized statement of estimated quantities of work yet to be done and material, &c., yet to be furnished and itemized, and total estimated cost of the same based on contract prices. Presented 17th February, 1910.—Mr. Lennox.

Not printed.

- 43. Report of Robert M. Coulter, Deputy Postmaster General, on his mission to Australia and New Zealand to discuss with the governments of those countries the possibility of taking steps that would lead to the inauguration of a steamship service between England, Australia and New Zealand, via Canada, on the Atlantic and Pacific oceans. Presented 22nd November, 1909, by Sir Wilfrid Laurier.... Printed for sessional papers.

- 54. General orders issued to the Militia between the 1st February, 1909, and the 1st November, 1909, inclusive. Presented 1st December, 1909, by Sir Frederick Borden.

Not printed.

55. Report of the Ottawa Improvement Commission for the fiscal year ended 31st March, 1909. Presented 3rd December, 1909, by Hon. W. S. Fielding.

Printed for sessional papers.

- 58c. Return of lands sold by the Canadian Pacific Railway during the year ended on the 31st October, 1909. Presented 18th January, 1910, by Hon. F. Oliver......Not printed.
- 59. Return to an address of the House of Commons, dated 16th November, 1909, for a copy of all orders in council at present in force with reference to immigration; also a copy of all regulations in force at the present time in connection with immigration in Canada. Presented 9th December, 1909.—Mr. Wilson (Lennox)......Not printed.

60. Return to an order of the House of Commons, dated 22nd November, 1999, showing:-1. The application made to the Railway Board for protection of railway crossings under the provisions of chapter 32 of the Statutes of 1909, an Act to amend the Railway Act, and (a) the cases in which these applications have been granted, (b) in which they have been refused, when refused, and the reason for refusal. 2. The names of the persons in each case making the application. 3. The cases in which the board of its own motion made an order for the protection of crossing under said act. 4. The appropriation made by the board out of the Railway Grade Crossing Fund under said act, and the crossing in respect of which such appropriations were made. 5. The character or description of the crossing in question, and the character, description and cost in each case of the construction work of protection ordered or directed by the board. 6. The amount in each case ordered or directed by the board to be paid out of the said fund and by the railway company and municipality or other party to the proceedings. 7. The cases in which the work ordered to be done (a) has been completed, (b) in which it is under construction, (c) the cases in which the municipality has submitted to or complied with the order of the board, and (d) cases in which the municipality has refused to comply. Presented 14th December, 1909.—Mr. Lennox.

Not printed.

61. Return to an order of the House of Commons, dated 24th November, 1909, showing what Indian lands within the territories now covered by each of the provinces of Manitoba, Saskatchewan and Alberta, have been sold yearly since 30th June, 1900; such information to be detailed as follows: the name of each reserve, the area sold therein yearly, the average prices realized, and the cash paid to the Indians concerned at the time of sale, under the terms of surrender. Presented 15th December, 1909.—Mr. McGrath.

Not printed.

- 63. Return to an order of the House of Commons, dated 16th November, 1909, showing: Copy of the contract for the dredging of the Napanee river during the summer of 1909; name of the contractor who had the contract; names of the engineers in charge of the work and the inspector; the depth and width of the channel after dredging; the length of time taken to complete the work; the total amount of money expended on the work; whether the work was done by day work or by the yard; and the prices paid by day or by yard. Presented 15th December, 1909.—Mr. Wilson (Lennox).

Not printed.

- 67. Return to an order of the House of Commons, dated 29th November, 1909, for a copy of all reports and correspondence in connection with section 29, township 9, range 22, west of the 4th meridian, as well as applications for railway right of way and station grounds within such land. Presented 12th January, 1910.—Mr. McGrath..Not printed.

- 71. Return to an order of the House of Commons, dated 22nd November, 1909, for a copy of all letters, telegrams, applications, contracts and correspondence with regard to the taking of spawn for the fish hatchery at Snake Island, Winnipegosis, for the years 1907, 1908 and 1909. Presented 18th January, 1910.—Mr. Campbell......Not printed.
- 72. Return to an order of the House of Commons, dated 15th December, 1909, showing a list of all exports, technical advisers, and special officers generally, engaged by the government in connection with the naval defence programme and its execution, giving names, special qualifications, duration of engagement and rate of remuneration, as well as the total amount expended to date under the above; also amounts expended to date for articles, books, instruments and objects of all kinds in connection with said naval defence programme. Presented 13th January, 1910.—Mr. Monk.

Printed for sessional papers.

- 78. Return to an order of the House of Commons, dated 24th November, 1909, for a copy of all letters, correspondence and complaints, or other papers, from Indians or others regarding the manner in which the St. Peter's Indians have been treated relating to lands allotted to them by the government in consideration of the surrender of St. Peter's Reserve. Presented 13th January, 1910.—Mr. Bradbury. Not printed.

- 78f. Return to an order of the House of Commons, dated 14th February, 1910, for a copy of all papers and instructions given to A. S. Williams, Law Clerk of the Department of Indian Affairs, and to S. Swinford, Inspector of Indians, Winnipeg, in connection with their work among the St. Peter's Indians in Manitoba; also a copy of the report of these gentlemen in connection with the work they have been engaged in during the last few weeks among the St. Peter's Indians. Presented 4th April, 1910.—Mr. Bradbury.

 Not printed.
- 79. Return to an order of the Senate, dated 26th November, 1909, for a copy of the several complaints which in 1908 and 1909 have been made by different parties to the Minister of the Interior or to the Superintendent of Immigration of the manner in which immigrants are treated at Quebec. Presented 13th January, 1910—Hon. Mr. Landry.

•

- 80a. Return to an order of the Senate, dated 3rd December, 1909, for a copy (1) of the medical certificate given by Doctors Pagé and Nadeau to justify the order for the sending back of the immigrant Otta Nittenen, in November, 1908; (2) of the correspondence on this subject exchanged between the agent of the Canadian Pacific Railway, Mr. Jules Hone, and Messrs. Lavoie and Stein of the Immigration Office at Quebec, and the Superintendent General of Immigration at Ottawa, Mr. W. D. Scott, in November and December, 1908. Presented 13th January, 1910.—Hon. Mr. Landry.

Not printed.

- 80b. Return to an order of the Senate, dated 3rd December, 1909, for a copy of the attendance and pay-lists of the employees in the Immigration Office at Quebec, for the first four months of the present year. Presented 13th January, 1910.—Hon. Mr. Landry. Not printed.

- 80f. Return to an order of the House of Commons, dated 13th December, 1909, for a copy of the correspondence exchanged since the 1st of January, 1908, between the medical examiners of immigrants and the Superintendent of Immigration, respecting the inspection of immigrants. Presented 23rd March, 1910—Mr. Paquet....Not printed.

- 80k. Return to an order of the Senate, dated 7th April, 1910, for the production of the requests or of the complaints made by the navigation companies for the past five years, on the subject of the insufficiency of the means of accommodation put at the disposal of the authorities of Grosse Isle for the benefit of the immigrants, obliged by the regulations to remain there. Presented 2nd May. 1910.—Hon. Mr. Landry....Not printed.
- 801. Return to an order of the Senate, dated 26th April, 1910, calling for the production of a copy of the attendance list of the employees of the Immigration Office at Quebec for the month of October, 1908. Presented 4th May, 1910.—Hon. Mr. Landry..Not printed.
- 80m. Return to an order of the Senate, dated 7th April, 1910, calling for the production of a copy of the attendance lists of the employees of the Immigration Office at Quebec, from the 1st April, 1909, to this day, and also for a copy of the pay-lists of the same employees during the same period. Presented 4th May, 1910.—Hon. Mr. Landry.

 Not printed.
- 81. Return to an order of the House of Commons, dated 16th November, 1909, showing in relation to each dog-fish reduction plant or establishment for the reduction of dog-fish erected by or for the government or maintained in whole or in part by the government, (a) the cost of construction, (b) the cost of maintainance for each year, (c) the location, (d) the quantity of dog-fish treated thereat in each year, and (e) the amount realized from the sale of cr the disposal in each year. Presented 17th January, 1910.—Mr. Borden. Not printed.

- 83. Return to an order of the House of Commons, dated 22nd November, 1909, for a copy of all reports, correspondence and other papers relating to the condition and maintenance of the buoy on the Old Proprietor Ledge in the Bay of Fundy since January 1st, 1908; also of all reports, correspondence and other papers relating to the establishment, equipment, maintenance and operation of the life boat and life saving station at Seal Cove, in the Bay of Fundy; also copy of all instructions issued to Captain Lugar in connection with the inquiry into the wreck of the ss. Hestia, and of the findings and report on said inquiry. Presented 17th January, 1910.—Mr. Daniel.....Not printed.
- 83a. Supplementary Return to No. 83. Presented 14th February, 1910.......Not printed.
- 84. Return to an order of the House of Commons, dated 15th December, 1909, showing: 1. The present indebtedness to the Dominion government of the Montreal Turnpike Trust (a) on capital account, (b) for arrears of interest. 2. The amount collected at each toll gate belonging to the said turnpike trust during the year ending 31st December, 1908, and for the first six months of the year 1909. 3. The names of all parties who have commuted their tolls during each of the two above mentioned periods and the amount of the commutation money paid to the trust in each case. 4. The amount expended on each section or road division under the control of said trust, during the year ending 31st December 1908, and the contracts given out during the said year, with the name of the contractor and the date and amount of money involved in each case; and a statement in each case also as to whether the contract was awarded after tender called through newspapers. 5. The amount paid out during the said two first abovementioned periods at each toll gate for salaries of day and night guardians and any other expenditures at each of the toll gates maintained. 6. The names of all parties holding passes for free use of the roads under control of said trust during the period above mentioned, with a statement, in each case, of the reason why the pass was so granted. 7. The expenses of the said trust during each of the two periods above mentioned for rent, salaries of the office, inside or outside service, giving name and remuneration of each official and amounts paid to any civil engineer employed by the trust. 8. The actual present indebtedness in detail of said trust outside of its bonds due to the government of Canada. 9. The amounts collected by said trust during the above-mentioned periods from municipalities under special agreements made as to their share pro rata of the bonded indebtedness of the turnpike trust. 10. The names of all members of the trust elected to represent the bondholders, with date of election in each case, during said two periods. 11. The amounts paid by the trust to any of its members or officials during said two periods, whether as travelling or personal expenses, or indemnity for attendance or for any other reason whatever. 12. The name of any auditor who has acted during said two periods, and the amount paid such auditor. 13. An exact statement of any amounts paid by the trust for purchase or lease of any property outside of the city of Montreal and in defraying the travelling or displacement or maintenance expenses of the trustees or their officials generally. Presented 17th January, 1910 .-

- 87. Return to an order of the House of Commons, dated 1st December, 19.9, showing all casualties and accidents attended with danger or loss of human life, that have occurred in the Marine and Fisheries Department owing to the operation of pintsch and acetylene gas as an illuminant, for each year since 1880, together with a copy of all papers and reports in connection therewith. Presented 20th January, 1910.—Mr. Foster.
 - Not printed.
- 88. Return to an order of the House of Commons, dated 6th December, 1909, for a copy of all correspondence, petitions, and other papers between any person or persons and the government, or any member thereof, or any official thereof, with reference to the dredging of the Napanee river. Presented 20th January, 1910.—Mr. Wilson (Lennox).

 Not printed.
- 89a. Supplementary Return to No. 89. Presented 18th February, 1910.......Not printed.

- 90b. Return to an order of the House of Commons, dated 22nd November, 1909, for a copy of all letters, telegrams, applications, contracts, lease or leases and correspondence with regard to Lac du Bonnet fishing. Presented 27th January, 1910.—Mr. Campbell.

 Not printed.
- 90c. Return to an address of the House of Commons, dated 4th February, 1909, for a copy of all correspondence, orders in council, papers and documents relating to the question of fisheries in the Pembina river, in the province of Manitoba, and of regulations or agreements with the United States government in reference to the rivers running from one country into the other. Presented 14th February, 1910.—Mr. Sharpe (Lisgar). Not printed.
- 92. Return to an order of the House of Commons, dated 24th January, 1910, for a copy of all instructions given during his term of office by the Honourable Speaker Blanchet, to the then screeant-at-arms, or to other officials in connection with the appointment of sessional messengers. Presented 26th January, 1910.—Mr. Monk......Not printed.

- 96. Return to an order of the House of Commons, dated 17th January, 1910, showing:

 1. What amount has been annually expended by the government since the year 1900 in connection with the Atlantic Fisheries of Canada, apart from sums spent in the fishery protection service and for bounty, in the respective provinces of Nova Scotia, New-Brunswick, Prince Edward Island and Quebec. 2. The amount expended in each of the said provinces annually for fishery breeding purposes, dog-fish reduction plants, bait freezers, cold storage and salaries of officials, respectively. 3. What other general purposes in connection with the fisheries expenditures were made in such provinces within said period. Presented 27th January, 1910.—Mr. Jameson......Not printed.

- 99. Return to an order of the House of Commons, dated 6th December, 1909, for a copy of all letters, communications, petitions and correspondence with and by the government, or any minister, with regard to the appointment of some one to fill the vacancy on the Board of Railway Commissioners, caused by the demise of the late Honourable Thos. Greenway. Presented 1st February, 1910.—Mr. Campbell.........Not printed.
- 101. Return to an order of the House of Commons, dated 19th January, 1910, for a copy of all declarations, affidavits and solemn declarations made and sent to the Post Office Department, or to the Honourable the Postmaster General, since the first day of September, 1907, up to the fifteenth day of January, 1910, respecting the franking privilege asked for the Arthabaska Gazette, with copies of the lists of pretended subscribers to that newspaper with the said declarations, affidavits and solemn declarations; also a copy of the report of Mr. A. Bolduc, Post Office Inspector, respecting the said Arthabaska Gazette. Presented 2nd February, 1910.—Mr. Lavergne.

Not printed.

- 104a. (1909). 1. International Boundary Waters Treaty, signed at Washington, 11th January, 1909. 2. Rider attached by the United States Senate.

Printed for both distribution and sessional papers.

- 106. Return to an order of the House of Commons, dated 19th January, 1910, for a copy of all papers, letters, telegrams, documents and correspondence, occurring during the first six months of 1908, in connection with suggested amendments to the Northwest Irrigation Act. Presented 7th February, 1910.—Mr. Magrath.............Not printed.
- 107. Return to an address of the House of Commons, dated 16th November, 1909, for a copy of all petitions addressed to His Excellency the Governor General of Canada, or to the government, or any department thereof; also of all letters, correspondence of all kinds, and all reports had by the government in reference to the navigation, cleaning and deepening of the river known as River des Prairies, following along the northern boundary of the island of Montreal. Presented 7th February, 1910.—Mr. Monk.

Not printed,

- 107a. Report of Mr. G. de G. Languedoc, assistant engineer, in respect of work required to be done along Rivière des Prairies, to give a five-foot channel at low water for navigation. Presented 15th February, 1910, by Hon. W. Pugsley. Not printed,
- 108. Return to an order of the House of Commons, dated 24th January, 1910, showing what interest or control the Canadian Northern Railway Company has in any of the following railway companies: The Ontario and Rainy River Railway Company, the Port Arthur, Duluth & Western Railway Company, the Manitoba & Southeastern Railway Company, the Minnesota & Manitoba Railway Company, the Minnesota & Ontario Bridge Company, the Saskatchewan Northwestern Railway Company, the Qu'Appelle, Long Lake & Saskatchewan Railway Company, the Alberta Midland Railway Company, the Edmonton, Yukon and Pacific Railway Company. 2. What subsidies either in land, money or by way of guarantee of securities have been granted to any of the railway companies mentioned on account of the main or branch lines or both, of the said companies, either by the Dominion government, or the provincial governments of Ontario, Manitoba, Saskatchewan and Alberta, or any muncipality through which their lines run. 3. What portion of these subsidies have been earned to date. 4. How many miles west of Edmonton a line of railway is constructed and in operation

- 109. Return for the year ended 31st December, 1909, of permits to take intoxicants into the Northwest Territories, in accordance with the requirements of chapter 62, section 88, of the Revised Statutes of Canada. Presented 8th February, 1910, by Hon. F. Oliver. Not printed.
- 110. Return to an order of the House of Commons, dated 6th December, 1909, showing how many officials of the government, or of the Senate or House of Commons, have residences or living rooms in Ottawa supplied by the Crown, with the estimated yearly value and the rent charged in each case. Presented 14th February, 1910.—Mr. Blain.

 Not printed.
- 110d. Supplementary Return to No. 110. Presented 24th February, 1910.....Not printed.

- 113. Return to an order of the House of Commons, dated 17th January, 1910, showing:

 1. The name, cost, date of construction, place of construction, and gross tonnage of each of the steam vessels now owned by the Dominion government. 2. The names of those built in Canada. 3. What ones thrown open to Canadian competition. 4. In each case that was open to Canadian competition, the difference between the lowest Canadian tender and the price paid. 5. In each case where a contract was made with a builder for the construction of any of said steam vessels, the month and day when each of said contracts were signed, and when each of said contracts called for delivery of vessels. 6. The price each of the said steam vessels would have cost if the government in each case paid the current Canadian customs duty chargeable on vessels constructed outside of Canada. Presented 24th February, 1910.—Mr. Sinclair.

Printed for sessional papers.

- 121a. Supplementary Return to No. 121. Presented 10th March, 1910......Not printed.

- 129. Return to an order of the House of Commons, dated 7th February, 1910, for a copy of all memorials, reports, correspondence and documents not already brought down, including report of the survey made during the past summer and autumn of the harbour at Cape John and Tatamagouche Bay, in the counties of Pictou and Colchester, in the province of Nova Scotia, relating to the route of the winter steamers between Prince Edward Island and the mainland of Canada, and suggesting and recommending a change or changes in the said route, and an increase in the number of trips daily of such winter steamers; and also a copy of all memorials, reports, correspondence and documents relating to the route of the summer mail steamers between Charlottetown and the mainland of Canada, and suggesting a change or changes in that route, and an increase in the number of trips daily of such summer mail steamers; and also with regard to connecting such suggested new summer route or routes with a point or points on the Intercolonial Railway; and also for a copy of all memorials, and correspondence, asking for additional and improved aids to navigation of the harbour of Charlottetown and in Tatamagouche Bay and harbour. Presented 4th March, 1910.-Mr. War-
- 130. Return to an order of the House of Commons, dated 7th February, 1910, for a copy of all reports of surveys of any projected railway lines or routes in the province of Prince Edward Island during the years 1908 and 1909, and particularly reports of the surveys of any such line from Royal Junction, or thereabouts, to Kensington or thereabouts; also of all correspondence, recommendations, documents and papers of every kind, nature and description relating to or concerning the said projected railway lines or routes or the surveys therefor. Presented 6th March. 1910.—Mr. Borden. Not printed.
- 130a. Return to an order of the House of Commons, dated 14th March, 1910, for a copy of all memorials, reports of surveys, engineers' reports, estimates, correspondence and documents in the possession of the Department of Railways and Canals, and of the Intercolonial Railway Commission, relating to the survey and construction of a proposed branch of the Prince Edward Island Railway through New London and along the north shore of Queens County, in that island. Presented 8th April, 1910.—Mr. Warburton.

- 132. Return to an order of the House of Commons, dated 28th February, 1910, for a copy of reports of the following Quarantine Frontier Inspectors:—Dr. Bradford, Dr. Carter, Dr. Duncan, Dr. Thornton, Dr. Wallace, Dr. May, Dr. McKenty, Dr. Little, Dr. Henderson and Dr. Scott. Presented 9th March, 1910.—Mr. Sharpe (Lisgar)..Not printed.
- 133. Report of the Hydrographic Survey, in connection with Irrigation, for the season of 1909. Pesented 19th March, 1910, by Hon. F. Oliver.

- 136. Return to an order of the House of Commons, dated 17th January, 1910, showing the foreign exhibitions in which Canada has taken part since July, 1896, the time and place where such was held, the expenditure thereon by the government of Canada, the persons, not common labourers, who had charge of the same or were employed thereat, the sums paid to such severally under the heads of (a) salary, (b) expenses, and the total cost to the country of each such exhibition; also the amounts received as revenue from the sale of articles or commodities, lumber, buildings and other materials, respectively. The whole statement to be made up in tabular form and the additions of money columns to be made. Presented 11th March, 1910.—Mr. Foster.

 Printed for sessional papers.
- 138. Return to an order of the House of Commons, dated 19th January, 1910, for a copy of all correspondence between the government, or any member thereof, and the Imperial South African Service Association, or any of its officers, in reference to a proposed military reserve to be formed by the members of the Imperial South African Veterans' Association. Presented 17th March, 1910.—Mr. Macdonald....Not printed.

Not printed.

- 145. Rules of the Supreme Court of Saskatchewan, under the provisions of section 576 f the Criminal Code. Presented 30th March, 1910, by Hon. A. B. Aylesworth.

- 147. Return to an order of the House of Commons, dated 7th February, 1910, for a copy of all correspondence respecting the Central Park Post Office during the year 1909 and including particularly a copy of: 1. Representations made to the department that by changing the location of the office and establishing a post office at Collingwood East, the interest of the majority of the residents would be best served. 2. The evidence taken at the inquiry following such representations, and the official report upon such evidence. 3. Communications from residents of Central Park and others with respect to the closing of the post office there, and the answer made thereto in accordance with the facts. 4. The information upon which it was determined that the removal of the post office would be a greater convenience. 5. The largely sigued petition from patrons

- 149. Return to an order of the House of Commons, dated 14th March, 1910, showing the names of the sessional and temporary employees of the House of Commons who were under pay on the 27th January last; and the number of the said employees stated in the estimates of 1909-10. Presented 31st March, 1910.—Mr. Best.

Printed for sessional papers.

150. Return to an order of the House of Commons, dated 24th January, 1910, for a copy of all correspondence between Celstin Pregent, of Melocheville, P.Q., either personally or through his attorney, and the Department of Railways and Canals, concerning certain bridges on the Beauharnois canal. Presented 31st March, 1910.—Mr. Monk.

- 155. Return to an order of the House of Commons, dated 14th February, 1910, for a copy of all pay-sheets, accounts, and vouchers for wages, material and expenditure in connection with work on Skinner's Cove, Boat Harbour, Pictou County, Nova Scotia, in the years 1907, 1908 and 1909. Presented 8th April, 1910.—Mr. Stanfield..Not printed.

155a. Return to an order of the House of Commons, dated 14th February, 1910, for a copy of all payments, accounts and vouchers for wages, materials and other expenditures in connection with work on the Toney river. Boat Harbour, Picton County, Nova Scotia, in the years 1907, 1908 and 1909. Presented 8th April, 1910.—Mr. Rhodes.

- 158. Return to an order of the House of Commons, dated 28th February, 1910, for a copy of the original field notes of the survey of Captain Jemmett, 1889, on Chu-Chu-Way-Ha Reserve, No. 2. Similkameen District, B.C. Presented 14th April, 1910.—Mr. Burrell.

 Not printed.

- 161. Return to an order of the House of Commons, dated 14th March, 1910, for a copy of all papers and correspondence relating to the sale and refund of the money paid on the sale of the n.e. \(\frac{1}{4}\) section of section 11, township 1, range 9, west of the 1st meridian in Manitoba. Presented 15th April, 1910.—Mr. Sharpe (Lisgar)...Not printed.

- 164. Return to an order of the House of Commons, dated 7th February, 1910, showing the number of persons appointed as temporary employees of the civil service in the several departments since the present Civil Service Act came into force, the date of the appointment of each, their names, their salaries while employed as such temporary employees, the department in which such employee was placed, the duration of their employment, whether in one department alone or in case of transfer to another or other department, with total length of time employed, the names of those who in consquence of having passed the Civil Service examination have been employed permanently, the names of those who while temporarily employed failed to pass the required examination and are still employed in the service; the names of those who are or have been employed over the statutory six months as temporary employees, and the reasons for such continued employment in each case. Presented 18th April, 1910.—Mr. Hughes.

Not printed.

- 168. Return to an order of the House of Commons. dated 24th November, 1909, for a copy of all correspondence and papers, and any information possessed by the government relating to the formation and work of the Secretariat decided upon by the Imperial Conference of 1907. Presented 20th April, 1910.—Mr. Foster.

Printed for both distribution and sessional papers.

- 173. Return to an order of the Senate, dated 21st January, 1910, for a copy of the contract entered into between Messrs. Koening & Company, and the government, for clearing away the ruins of the Quebec bridge. Presented 28th April, 1910. Hon. Mr. Landry.

 Not printed.

- 176a. Supplementary Return to No. 176. Presented 4th May, 1910. Not printed.

- 178a. Supplementary Return to No. 178. Presented 2nd May, 1910. Not printed.
- 179. Return to an order of the House of Commons, dated 17th November, 1909, for a copy of all accounts, vouchers, correspondence, reports and other papers, not already brought down in connection with the survey of the St. John River channel between Fredericton and Woodstock, N.B. Presented 2nd May, 1910.—Mr. Crocket..Not printed.

- 184. Return to an order of the Senate, dated 2nd May, 1910, showing for each of the last ten years the date of the prorogation of parliament and the date on which the bound statutes of the session were distributed. Presented 4th May, 1910.—Hon. Mr. Power. Not printed.

SUPPLEMENT

TO THE

FORTY-SECOND ANNUAL REPORT OF THE DEPARTMENT OF MARINE AND FISHERIES FOR THE CALENDAR YEAR 1909.

MARINE

REPORTS

OF THE

HARBOUR COMMISSIONERS

FOR

MONTREAL, QUEBEC, TORONTO, BELLEVILLE, THREE RIVERS, NORTH SYDNEY AND PICTOU.

PORTS OF PORT WARDENS

REPORTS OF PILOTAGE AUTHORITIES, SHIPPING MASTERS; WRECKS AND CASUALTIES; LIST OF CERTIFICATES GRANTED TO MASTERS AND MATES.

CHIEFLY UP TO THE

31st DAY OF DECEMBER, 1909

PRINTED BY ORDER OF PARLIAMENT



OTTAWA

PRINTED BY C. H. PARMELEE, PRINTER TO THE KING'S MOST EXCELLENT MAJESTY
1910

]No. 23-1910]



Оттама, Мау, 1910.

Hon. Louis Philippe Brodeur,
Minister of Marine and Fisheries.

Sir,—I have the honour to submit, herewith, the supplement to the forty-second Annual Report of the Marine branch of the Department of Marine and Fisheries, being for the year 1909, and containing reports of the Harbour Commissioners of Montreal, Quebec, Belleville, Three Rivers, North Sydney and Pictou; reports of port wardens; report of pilotage authorities; report of wrecks and casualties; reports of shipping masters; list of certificates granted to masters and mates.

I have the honour to be, sir, Your obedient servant,

G. J. DESBARATS,

Deputy Minister of Marine and Fisheries.



TABLE OF CONTENTS.

	Page.
Annapolis Royal, Port Warden's report	90
Arichat, N.S., Pilotage—report on	142
В	
Belleville, Ont., Harbour Commissioners—report of	88
Buctouche, N.B., Pilotage—report on	149
C	
	100
Certificates to Masters and mates—list of	192
Chatham, N.B., Port Warden's report	90
Caraquet, N.B., Pilotage—report on	153
н	
Harbour Commissioner's Report—	
Montreal	1
Three Rivers	
Quebec	
Toronto.	78
	83
Pictou	
North Sydney.	85 88
Belleville	
Halifax, N.S., Port Warden's report.	
Pilotage—report on	
Hawkesbury, N.S., Port Warden's report	100
L	
Louisburg, N.S., Pilotage—report of	154
Louisburg, 145., 1 hotage-report of	101
Э	
Montreal Harbour Commissioners—reports on	1
Montreal Port Warden's report	
Moneton, N.B., Port Warden's report.	
Montreal Pilotage—report on.	
Miramichi, N.B., Pilotage—report on	
N	
North Sydney, N.S., Harbour Commissioners-report of	
Port Warden's report	
Northporth and Tidnish Pilotage-report on	
Nanaimo, B.C., Pilotage-report on	
New Westminster Pilotage—report on	128

P

Port Warden's Reports—	PAGE.
Annapolis Royal, N.S.	90
Chatham, N.B.	
Halifax, N.S	91
Sydney (International Pier)	92
Montreal, P.Q	. 94
Moneton, N.B.	
North Sydney, N.S.	. 99
Prince Edward Island	99
Hawkesbury, N.S.	100
Quebec, P.Q	. 101
St. Andrews, N.B	. 102
Westport, N.S	103
Pilotage Authorities Reports—	
Picton, N.S.	. 104
Sydney, N.S.	105
Quebec, P.Q.	
Northport and Tidnish, N.S	
Montreal, P.Q	
Nanaimo, B.C	
New Westminster, B.C.	
St. John, N.B.	
Halifax, N.S	133
St. Mary's and Liscombe, N.S	137
Richibucto, N.B.	. 138
Victoria and Esquimalt, B.C	
Restigouche, N.B.	
Arichat, N.S	. 142
Shediac, N.B	. 143
Parrsborough, N.S.	. 144
Miramichi, N.B.	. 145
Buctouche, N.B	. 149
St. Anne, N.S.	. 150
Vancouver, B.C.	. 151
Caraquet, N.B.	153
Louisburg, N.S.	. 154
Pugwash, N.S	. 156
Pictou, N.S., Harbour Commissioners -report of	. 83
Prince Edward Island. Port Warden's report	. 99
Pictou Pilotage—report on	104
Parrsberough, N.S., Pilotage—report on	. 144
Q	
Quebec Harbour Commissioners—report of	. 59
Port Warden's report	101
" Pilotage—report on	109
R	
Richibucto V.B. Pilotoge-report on	190
Richibucto, N.B., Pilotage- report on Restigouche, N.B., Pilotage- report on	138
The state of the s	. 141
8	
· ·	
Shipping master's reports.	. 200
Sydney, N.S., International Pier Port Warden's report.	. 94
St. Andrews, N.B., Port Warden's report	102
•	

.

	AGE.
Sydney Pilotage—report on	105
St. John, N.B., Pilotage—report on.	129
St. Mary's and Liscomb Pilotage—report on	137
Shediac, N.B., Pilotage—report on.	143
St. Ann's, N.S., Pilotage—report on	150
T	
Three Rivers Harbour Commissioner—report of	
Toronto Harbour Commissioner—report of.	18
v	
Victoria and Esquimalt Pilotage—report on	139
Vancouver, B.C., Pilotage—report on	151
W	
Wrecks and Casualties report on	158
Westport, N.S., Port Warden's report.	



APPENDIX No. 1.

ANNUAL REPORT OF THE HARBOUR COMMISSIONERS OF MONTREAL FOR THE YEAR ENDING DECEMBER 31, 1909.

Report of the Operations carried out by the Harbour Commissioners of Montreal in the Port of Montreal during the season ending December 31, 1909.

Hon. L. P. Brodeur, K.C., M.P., Minister of Marine and Fisheries.

SIR,—The commissioners have the honour herewith to submit their annual report, covering work undertaken and accomplished from 1st January to 31st December, 1909, within the port of Montreal, which they trust will meet with your approval.

They desire first of all, sir, to convey to you their appreciation of your hearty co-operation, and to thank you for the many occasions upon which the services of your

department were placed at the disposal of the commissioners.

The year 1909 marked the completion of one hundred years since the first boat driven by steam churned the waters of the St. Lawrence. The old Accommodation, with a 75 ft. keel and drawing 6 ft. started on her first trip from Montreal to Quebec on November 3rd, 1809, making the passage in 36 hours actual sailing time. The same trip was made by the SS. Laurentic, 15,000 tons, of the White Star—Dominion Line, in less than 10 hours, drawing 29 ft. 6 in. of water.

New Steamship Lines.—The season of 1909 witnessed the inauguration of the following new steamship lines:—

The White Star Line service between this port and the port of Liverpool, placing on the St. Lawrence route their two new steamships the *Laurentic* and *Megantic*, each having a gross tonnage of 15,000 tons.

The Canada Line, passenger and freight service, between Montreal and Rotterdam and Hamburg, with the following steamships: Willehad, Nassovia, Maartensdyk,

Prinz Adalbert, Prinz Oskar, Zyldyk, Kaandyk.

The Thomson Line early last year ordered two steamships, the *Tortona* and *Saturnia*; the former arrived in Port in October, and on the 19th November sailed for Naples, Italy, thus establishing a new and direct service between the port of Montreal and the Mediterranean.

Two large tugs the Sin-Mac and J. O. Gravel, built to the order of the Sincennes McNaughton Line, in Scotland, arrived in the harbour in June, having crossed the Atlantic ocean under their own steam.

Safety of the St. Lawrence Ship Channel and Night Narigation.—The safety of the St. Lawrence ship channel to Montreal has been emphasized this year more than ever. Passenger and cargo vessels of 15,000 tons, such as the Laurentic and Megantic have used it throughout the entire season, with no untoward incident marking their first year's run to this port. To-day captains of ships declare the St. Lawrence to be the best lighted and buoyed channel in the world, and it is due to their recommendation that the Mersey Docks and Harbour Board of Liverpool have, during the past season adopted the type of gas buoy used on the St. Lawrence river.

The popularity of the St. Lawrence route for passenger business is becoming more

manifest every year.

It is a pleasure for the commissioners to state that the modern aids to navigation installed on the St. Lawrence, for which the Honourable the Minister of Marine and Fisheries is responsible, has been the means of adding no less than 60 days to the season of navigation, and thereby secured for the ships one-third more time in which to do their business.

Depth of water in the ship channel during the season of navigation:-

MayJune	$38'\ 10\frac{1}{2}''$
June	$36' \ 4''$
July	32' 11"
August	32' 3"
September	31′ 4″
October	30′ 10′′
November	

There has been in the St. Lawrence ship channel for the first two menths of our season of navigation a low water depth of 36' 0", which would permit of the *Mauretania* navigating the channel to Montreal. From August to November the depth varied from 32' 3" to 30' $2\frac{1}{2}$ ", thus giving a clear low water depth of 30' $2\frac{1}{2}$ " (or an average depth of 33' 3") during the entire season of navigation.

Entertainment of distinguished visitors.—Among the distinguished visitors which the commissioners had the honour of entertaining during the year were:—

Harbour Commissioners of Quebec.
The Duke and Duchess of Macclesfield.
Sir Ed. James, Lord Mayor of Bristol.
Rt. Hon. James Bryce, Brit. Ambassador at Washington.

Sir Joseph Ward, Premier of New Zealand.

Sir Sanford Flemming.

Dr. Fitchett, Australia. Sir Robert Perks, M. P.

James Goldie, Clyde Navigation trustee. Prof. Biles, Architecture, Glasgow University.

Ontario Retail Hardware and Stove Dealers Association.

Convention of Canadian Clubs. "Back to Montreal" visitors.

Administration.—The summarized statement of operations for the year, prepared by the secretary treasurer, Major David Seath, and verified by the auditors, Messrs. Riddell, Stead, Graham and Hutchison, C. A., and the transaction of the general business of the commission has been faithfully and efficiently carried out.

Grain Elevator.—The past season has been the best in the history of the elevator, as may be seen from the following statement of grain handled during the past three years, which figures need no comment:

During	1907	the	elevator	handled	1,078,289	bushels.
"	1908		4.6	6.6	8,661,350	44
6.6	1909		٤.	66	11,554,262	6.6

Notwithstanding the fact that although from the beginning of the season day and night shifts were employed, the elevator on several occasions was not able to handle the trade offering.

To its splendid situation, being accessible to all railways over the harbour terminals and to all cartage companies, is due its increased popularily during the past season for the storage of local delivery grain. Owing to this, export trade had to be turned away through lack of space. To cope with the increased demand for storage space for export grain, the commissioners in the early part of the season found it necessary to regulate taking grain for local delivery, which temporarily met the situation.

New Marine Tower.—The commissioners have under order at the present time another marine tower, capable of unloading grain at the rate of 17,000 tushels an hour, which will be installed, ready for operation, at the opening of navigation 1910, and will permit of lake carriers being unloaded in one-third less time than heretofore.

Intension of New Grain Conveyor System.— Last season the system of grain conveyors connecting the elevator direct with 10 of the new steel sheds so that ships might receive grain at their own berths, day or night, without interfering with the loading or unloading of general cargo, was completed. Although this really constituted the largest grain conveyor system in the world, the commissioners accided this year, in order to met the demands of the shipping interests to extend the system to the four sheds on the Jacques Cartier pier, which extension was completed and in operation at the end of October, so that vessels now berthing at any of the 14 steel sheds in the central portion of the harbour may have grain loaded into their holds without moving.

While the facilities for handling grain at this port in 1910 will be better than ever before, through the addition of the extra marine tower and the extension of the conveyor system to the Jacques Cartier pier, the port of Montreal will in no sense be properly equipped to take care of the large quantity of grain expected in the fall of 1910 from Victoria harbour and other Georgian bay ports, over the Canadian Pacific and Grand

Trunk railways.

Hitherto the harbour elevator has been entirely fed with water-borne grain by way of the canals. Large storage capacity erected by the railways at Georgian bay points will necessitate similar storage capacity at the ocean terminals. This rail handled grain business will be new business for the harbour, and provision must be made to take care of it. Large storage capacity, means a constant supply of cargo for the ships which is most desirable.

Wharf Cleaning and Road Repairing.—The work of this department has been done in a very creditable manner giving general satisfaction to the increased traffic on the wharfs. Harbour roads have been kept in excellent condition throughout the season.

Fire Protection.—The commissioners' fire tug St. Peter was again this year at the disposal of the port, and did excellent service on several occasions, notably in connection with the fire on board the steamer Prescott, on August 27th, 1909.

The hand hose reels, placed on each of the high level piers, in the fall of last year

have also been of great service in extinguishing cargo on fire in the sheds.

The fire stations have been inspected regularly every week, and contain. I village reel, 500 feet rubber lined hose—lengths of 50 feet—1 cut off valve, 1 crowbar, 6 firemen's axes, 2 lanterns, 6 shovels, 4 firemen's belts and keys, 60 feet of rope.

Paymaster's Department.—The auditors have regularly inspected the paying of all employees as an additional caution against mistakes. It is a pleasure to record the

perfect working of this most important branch under outside supervision.

Purchasing Department.—The work of this department during the past year has been done in a most thorough manner. The system of stock keeping inaugurated last year enabling the purchasing agent to know any minute the actual quantities of all the different stocks on hand at the commissioners' different stores and ships in the harbour, has been most valuable and has resulted in considerable saving.

Life Saving Department.—During the past season weekly inspection of ladders, ropes, poles and life buoys, distributed by the commissioners throughout the harbour at convenient points has taken place.

There have been in commission, 132 life buoys, 132 life buoy poles with crescent

hooks, 394 life ladders.

Saw Mill.—This department has been steadily employed during the season of navigation receiving, sawing and delivering timber and lumber of all kinds for use in the construction and maintenance of harbour property.

Traffic Department.—The very satisfactory result obtained from this department since its organization at the beginning of 1907, was more than maintained during the season of 1909.

The number of cars received and despatched largely exceeded that of 1908, while the number of cars loaded direct at the sheds more than doubled.

The movement of cars was carried on with locomotives purchased by the commissioners last year, which were found to be most satisfactory for the class of work to be performed.

To the superintendent, Mr. J. Vaughan, and his assistants must be given the credit for taking care of the vast amount of traffic to the general satisfaction of the shippers and importers using the port, not a single complaint having reached the commissioners during the season.

Dry Dock Accommodation.—There is still no equipment in the port for the repair of ships, although the commissioners have spent much time in an endeavour to secure this long-needed addition to the port. Two definite proposals were received from resposible firms, both of which were laid before the government.

Sewers Discharge into the Harbour.—The city of Montreal has of necessity several sewer outlets into the harbour, two of which empty into still water basins, viz.:—one at Windmill Point and the other into the basin between the Alexandra and King Edward piers. The city has been repeatedly called upon to have the sewers extended so that the outlets would discharge into running water.

Several years ago complaint was made to the Provincial Board of Health concerning the outlet into the basin between the Alexandra and King Edward piers, and the city was ordered to have the outlet removed to a point in the St. Mary's current, which order was never complied with. The commissioners, in order to, in some way abate the nuisance, created by the discharge from the said sewer, have dredged out the deposits yearly after putting the city en demeure and holding them responsible for the loss.

In September last the Provincial Board of Health was notified of the failure of the city by the commissioners to comply with the order issued to have the sewer extended to the St. Mary's current and asked that action be taken against the city which resulted in an order being issued by the Provincial Board of Health requiring the city to commence or cause to be commenced in May, 1910, the works necessary to suppress the nuisance, and to have the same carried out in such a manner that they will be completed by the 1st November, 1910, and failing so to do the city will be liable to a penalty of \$25 a day for every day that the order remains unexecuted after the expiration of the time given.

Porterage Charges.—The season of 1909 will be remembered by importers of freight through the imposition of a percentage charge by the shipping companies of from 6d. to 1s. 6d. on all good landed in the port of Montreal for local distribution. For this charge the shipping companies are reported to have rendered no service. In the ports of Liverpool, Manchester, &c., where a well organized system of master porterage is established, the following and all other operations incidental thereto are performed:—

Receiving,
Sorting or selecting goods to bill of lading mark,
Weighing,
Measuring,
Marking,
Seribing,

Examining for external damage and separating goods accordingly,

Piling or stowing on the quay,

Unpiling or unstowing.

Restowing,

Skipping,

Filling on the quay,

Trucking,

Refilling.

Stowing ready for gauger,

Watching,

Delivering,

Loading off.

Opening \ When required by customs or consignee of goods.

Coopering or mending

Classifying damage

Lotting for sale on quay direction. When required by consignee of goods and under his Labelling

Boundaries of Harbour.—In the month of May an Act was passed by the federal parliament extending the jurisdiction of the harbour of Montreal, over the whole of the river St. Lawrence, with the exception of the ship channel, from Bout de l'Isle to above the Victoria bridge, a distance of 17 miles. This area comprises all the land under water and the beaches on both sides of the river up to high water mark, including the whole of He Ronde.

Floating Crane.—The 75 ton floating crane, ordered from Messrs. Vickers Sons & Maxim, arrived in the harbour in the early part of July, and has been employed with great satisfaction to both the shipping interests and the commissioners. This crane is believed to be the largest floating crane on the continent, was tested to its full capacity of 75 tons in July, has been of pronounced service in the harbour during the season, notably in raising the steamer *Prescott*, which caught fire and sunk at her berth. No port is complete without lifting equipment of this kind, and although it can hardly be expected to increase directly the revenue of the port, it unquestionably puts Montreal in a position to command classes of freight hitherto not possible.

New Wharf. - A new concrete wharf 450 ft. in length and 200 ft. in width was completed for the use of the Canada Cement Co. and other industries situated in that vicinity, at Sections 71 and 72.

Upper Floors of Sheds.—Two electric transporters were installed in the upper floors of sheds Nos. 2 and 9 at the beginning of the season, as experimental equipment to increase the efficiency of these floors.

Appointment of A. D. Swan.—Mr. A. D. Swan was appointed resident engineer on February 1st, 1909, and has had charge of important engineering works during the season. His services and experience have been of great value to his department.

PLANS FOR THE FUTURE.

It will be remembered that much time during the last three years has been devoted to a careful study of plans for the future development of the port. During 1907, the services of an English expert were called upon who spent three months during the busy summer season studying local conditions in the port. Upon the information obtained, a scheme of port development was drawn up and presented with detail plans to the commissioners.

In January, 1908, the commissioners authorized the president and chief engineer to proceed to Europe and study the different port plans of the great harbours abroad.

Four months were consecrated to the work.

The commissioners instructed Mr. F. W. Cowie, chief engineer, on his return, to prepare a development scheme for the port. Nine months were devoted to this work, on the completion of which both schemes were submitted to a board of distinguished Canadian engineers composed of—F. W. Cowie, chief engineer; John Kennedy, consulting engineer; G. J. Desbarats, deputy minister of Marine and Fisheries; Louis Coste, member, International Waterways Commission; Ernest Marceau, superintending engineer, Quebec canals; A. St. Laurent, assistant deputy minister of Public Works; engineer, Georgian bay canal; Henry Holgate, consulting engineer. On October 30th, 1909, the board presented a unanimous report recommending a scheme to be carried out in sections, year by year, the principal features of which are that it will—

1. Double the capacity of the port.

2. Lessen St. Mary's current so that water porterage from one end of the harbour to the other may be possible, thus making the river frontage in the east end of the city as valuable as the centre now is and reducing the cartage charges over the whole area.

3. Give an all-the-year-round railway service from Point St. Charles to Bout de

l'Isle, open on equal terms to every railway doing business in Montreal.

4. Reduce the handling charges on every ton of freight coming to the port.

The commissioners are pleased to record that the scheme of extensions endorsed and recommended by the Board of Consultative Engineers includes, with one exception, the complete scheme prepared at their direction by chief engineer, F. W. Cowie, with several important improvements and modifications suggested by the board, considered especially valuable in view of their wide experience.

The rapid growth of the country, the immense increase in her transportation needs, make it obligatory to proceed with the utmost despatch, in establishing terminal facilities at Montreal which will not only retain Canadian trade for Canadian seaports, but will also offer a competitive trade route, available for a large portion of exports

and imports of the western states.

The commissioners desire to express their thanks, for kind co-operation during the season, to Board of Trade, Chambre de Commerce, Corn Exchange, Shipping Federation, railways, merchants, ship captains, pilots, cartage companies, stevedores, long-shoremen.

To the excellent work of the Canadian press in making known the advantages of the port is due a large part of the prominence which Montreal has received during the year.

To the hearty interest taken by the different departments to bring the port's efficiency up to first rank is due one of the most successful years in the history of the port.

Respectfully submitted,

G. W. STEPHENS, President, L. E. GEOFFRION, C. C. BALLANTYNE,

Commissioners

REPORT OF THE SECRETARY-TREASURER OF THE HARBOUR COMMISSIONERS OF MONTREAL FOR THE YEAR ENDED DECEMBER 31, 1909.

MONTREAL, March 21st, 1910.

G. J. Desbarats, Esq., Deputy Minister of Marine and Fisheries, Ottawa.

SIR, —I have the honour, by direction of the Harbour Commissioners of Montreal, to forward herewith for the information of the Honourable the Minister of Marine and Fisheries, summarized statement of the operations of the corporation for the year ended 31st December, 1909.

The receipts on revenue account were as follows:

Harbour revenue\$	413,648 83
Rental of harbour sheds	
Traffic department, switching cars,	104,266 43
Grain elevator	
Floating crane	

Total....\$ 687,772 16

The harbour revenue of \$413,648.83 shows an increase of \$26,781.55 over that of the previous year, made up as follows-

Wharfages on imports\$	-8,387.58
Wharfages on exports	2,600 41
Local warfages	14,483 38
Rentals, &c	1,310 18

The revenue from the rental of 14 sheds \$101,500 shows an increase of \$72,500 over that of the previous year, which was for 7 sheds, and the expenditure on that account was \$114,803.33.

The traffic department revenue was \$104,266.43, of which \$7,561.50 was on account of 1908, and the balance \$96,704.93 on account of 1909, an increase of \$35,922.98 over that of the previous year.

The grain elevator revenue was \$65,987.90, an increase of \$20,636.34 over that

of the previous year, and the expenditure on that account was \$81,312.14.

The revenue from the floating crane, which was in commission for part of the

year, was \$2,369 against an expenditure of \$5,997.69.

The total disbursements chargeable to revenue were \$686,710.73, an increase over that of the previous year of \$32,617.60, of which \$25,407.62 was for interest on loans. The amount disbursed on capital account was \$878,570.92 as follows:—

	New steel sheds\$	276,496 25
	Harbour improvements	244,640 37
	Elevator conveyors and equipment	185,302 00
	Grain elevator No. 1	127,000 00
	New floating crane, balance	
	Locomotives, balance	228 03
The	following loans on capital account were received from the	
	Under Act 61 Victoria, chap. 47	
	Under Act 6-7, Edward VII., chap. 30	
	*	

Total......\$ 1,065,000 The debenture debt of the corporation on the 31st December, 1909, was \$13,092,000

of which \$1,972,000 is to the public and \$11,120,900 to the Dominion government, upon which the average rate of interest is 3:14 per cent.

I have the honour to be, sir, Your obedient servant,

DAVID SEATH, Secretary-Treasurer.

SCMMARIZED STATEMENT OF THE OPERATIONS FOR THE YEAR 1909.

HARBOUR COMMISSIONERS OF MONTREAL.

Capital.	S cts.		*3,000 00 *21 65 447 65 1,000 80 1,100 80 1,919 83 2,228 63 2,228 63 2,161 89 4,161 89 4,182 99
Revenue.	cts.	22 04 82 47 231 25 231 25 231 25 600 00 744 75 744 75 8,870 25 11,041 73 43,433 08 115,182 76 277,469 09 114,803 33	
Disbursements and Balance.		Refund of wharfage outwards Accedent account Advertising account Ammity Ammity Ammity Refund of wharfage inwards Harbour survey Fremium employers liability Fremium employers liabili	Raising Str. Prescott (See contra for credit). Hochelaga construction. Flood wall railing Harbour of Montreal. Harbour plant Naw latrines. Nandmill point warf Traffic department, plant account. Spoil bank, seedion 35. Inabour improvement, new appracch New wharf, seedion 24.
Capital.	& ets.	\$311,565 37 \$3,000 00 3,079 80 60,000 00 1,005,000 00	1,382,645 17 687,772 16 2,070,117 33 355,000 00
Revenue.	e cts.	\$306,660 55 75,636 58 36,930 14 421 56 101,500 00 65,987 90 2,369 00	
Balance and Receipts.		Balance from 1908. Receipts 1909, Collector of Customs: Wharfage dues on imports. \$208,927 55 do exports. 97,733 00 Wharfinger, local traffic. Rental of harbour tracks and properties. City of Montreal, interest on Laporte bridge Rental of harbour slieds. City of Montreal, interest on Laporte bridge Rental of harbour slieds. City of Montreal, interest on Laporte bridge Rental of harbour slieds. Rental of harbour tracks and properties On account of 1908. Harbour Connnissioner's grain clevator No.1, clevar- ing charges, &c. Floating crane Richelien and Ontario Navigation Co., raising Str. Prescott Scourity deposits from sundry contractors. Dominion Government: Under Act 61, Victoria, chap 47. Under Act 61, Victoria, chap 47.	Balance and receipts on capital account Receipt on revenue account Total receipts Interest paid during the construction of the grain elevator and steel sheds out of revenue, fransferred to Capital Act, 8.9, Edward VII, chap. 25.

SESSIONAL PAPER No. 2	3			
5,275,73 8,136,60 10,415,20 10,415,20 116,904,12 119,131,45 119,232 11,022 13,304,43 10,550,73 12,000 00 185,302 00 185,302 00	929,061 71 686,710 73	1,615,772 H	1,991,871 70	2,425,417 33
		8646,777 76		
Windmill point basin. Harbour extension. Ship claumel dredging. Barbour railway. Raceway No. 1. New transporters. Harbour improvement, paving, &c. Harbour kenter, section, 37-72. Scientity deposits refunded Grain deveator No. 1. Elovator conveyor system.	Disbursements on capital account Disbursements on revenue account	Amount payable 31st December, 1908. Loss, amount payable 31st Dec., 1909. Interest account and coupons outstanding accounts. Gatter 1909.	Eduance at 31st December, 1909; Cash and cheques \$ 2,313–69 Eank of Montread: \$ 575–60 Coupon account 151,924–73 Discount debentures II. & I \$ 11,867–48 Sundry accounts receivable 169,632–25 Value of materials in stock 97,832–58	
				2,425,417 :88

Verified, RIDDELL, STEAD, GRAHAM & HUTCHISON, C. A. Auditors.

DAVID SEATH, Servedary Preasurer.

REPORT OF THE HARBOUR MASTER OF THE PORT OF MONT-REAL FOR THE YEAR 1909.

Office of the Harbour Master, Montreal, January 4, 1910.

DAVID SEATH, Esq., Secretary, Harbour Commissioners of Montreal.

Sir,—I beg to submit for the information of the Harbour Commissioners of Montreal, the following as my annual report, for the year ended 31st December, 1909.

Appended hereto will be found five comparative statements, showing respectively, for the past ten years:—

- 1. Table showing the number and tonnage of all vessels that arrived in port.
- 2. Table showing classification of transatlantic vessels that arrived in port.
- 3. Table showing classification of vessels from the lower St. Lawrence and maritime provinces that arrived in port.
- 4. Table showing the number and tonnage of sea-going vessels belonging to the different nationalities that arrived in port.
- 5. Table showing the opening and closing of navigation, the first arrival and last departure of vessels and the greatest number in port at one time.

It will be seen that 371 transatlantic vessels arrived in port during the past season' with a tonnage of 1,436,963 tons, an increase of 7 vessels and 121,275 tons, from the previous year.

The arrivals from the lower St. Lawrence and maritime provinces were 299 vessels with a tonnage of 474,450 tons, a decrease from the previous year. This decrease is owing to the falling off in coal carrying steamers from the maritime provinces, consequent on the coal strike.

Of inland vessels there arrived during the season 10,991 with a tonnage of 3,146,-494 tons.

The combined transatlantic, lower St. Lawrence and inland tonnage, therefore, for the season, amount to 5,057,907 tons.

The whole respectfully submitted.

PORT OF MONTREAL.

COMBINED STATEMENT showing the Number and Tonnage of all Vessels that arrived in Port during the past ten years.

Year.	TRANS	ATLANTIC.	MARITIME	E Provinces	In	LAND.	GRAN	D TOTAL.
	Vessels.	Tonnage.	Vessels.	Tonnage.	Vessels.	Tonnage.	Vessels.	Tonnage.
1900 1901 1902 1903 1904 1095 1906 1907 1908 1908	431 449 136 484 417 442 439 381 364 371	1,039,151 1,016,918 1,972,538 1,418,156 1,270,640 1,354,829 1,380,835 1,339,014 1,315,688 1,436,963	295 293 322 318 379 391 381 361 361 375 299	354,735 436,130 468,734 472,748 586,057 585,227 592,388 586,972 642,916 474,450	8,347 8,450 9,395 15,338 10,063 11,112 12,557 14,420 12,434 10,991	1,669,494 1,683,186 1,885,250 2,415,791 2,354,975 2,785,551 3,095,174 3,620,950 3,589,424 3,146,494	9,073 9,192 10,153 16,140 10,859 11,945 13,377 15,161 13,173 11,661	3,063,380 3,136,334 3,426,522 4,306,695 4,211,672 4,725,607 5,068,395 5,546,936 5,548,028 5,057,907

PORT OF MONTREAL.

STATEMENT showing Classification of Transatlantic Vessels that arrived in Port during the past ten years.

	STI	EAMSHIPS.	Bai	RQUES.	SHIPS	and Brigs.	Sene	DONERS.	GRA	ND TOTAL.
Year.	Number.	Tounage,	Number.	Tonnage.	Number.	Tonnage.	Number.	Tonnage.	Number.	Tounage.
1900 1901 1902 1903 1904 1905 1906 1907 1908 1909	413 425 418 476 408 422 420 381 364 371	1,030,673 1,003,941 1,065,220 1,414,195 1,267,088 1,337,517 1,372,879 1,339,014 1,315,688 1,436,963	213 ⊕ 213 33 33 · · · · · · · · · · · · · · · ·	891 1,241 4,427 1,388 1,144 2,324 1,872	3 1 1 	706 1,543 318	13 21 9 5 5 17 16	6,887 11,736 2,891 1,030 2,090 14,988 6,088	431 449 436 484 417 442 439 381 364 371	1,039,151 1,016,918 1,072,558 1,418,156 1.270,640 1,354,829 1,380,835 1,339,014 1,315,688 1,436,963

PORT OF MONTREAL.

STATEMENT showing Classification of Vessels that arrived in Port, for the last ten years from the Lower St. Lawrence and the Maritime Provinces.

	STEAMSHIPS. B		Ва	BARQUES. BRIG.		ANTINES.	Schooners.		GRAND TOTAL.	
Year.	Number.	Tonnage.	Number.	Tonnage.	Number.	Tonnage.	Number.	Tonnage.	Number.	Tonnage.
900	279 282 311 303 366 364 367 343 350 273	352,002 434,140 466,671 468,100 582,819 580,485 588,980 579,930 640,244 470,936		909		169	15 10 11 15 13 26 14 18 25 26	2,564 991 2,063 4,648 3,238 4,116 3,408 7,042 2,672 3,514	295 293 322 318 379 391 381 361 375 299	354,735 436,130 468,734 472,748 586,927 585,227 592,388 586,972 642,910 474,450

PORT OF MONTREAL.

STATEMENT showing the Nationalities and Tonnage of Sea-going Vessels that arrived in Port during the season of 1909, that were navigated by 42,684 Seamen.

Nationality.	Number of Vessels.	Tonnage.
British . Norwegian German Dutch Danish American Italian	478 172 8 4 3 4	1,480,503 381,396 26,678 11,935 6,677 1,886 2,338
Totals	670	1,911,413

Of the above vessels 644 were built of iron or steel with a tonnage of 1,907,899 tons, and 26 were built of wood with a tonnage of 3,514 tons.

PORT OF MONTREAL.

STATEMENT showing the dates of the Opening and Closing of Navigation, First arrivals, and the last Departures for Sea, also the greatest Number of Vessels in Port at one time, during the past ten years.

Years.	Opening of Navigation.	Closing of Navigation.	First Arrival from Sea.	Last Departure for Sea.		R OF VESSELS IN		
					Sea-going.	Inland.		
					No. Date.	No. Date.		
1900. 1901. 1902. 1903. 1904. 1905. 1906. 1907. 1908. 1909.	" 21 " 3 " 2 " 25 " 19	" 10 " 4 " 10 " 9 " 12 " 2 " 15	11 25	Nov. 25 Dec. 4 Nov. 28 27 30 Dec. 2 Nov. 29 26	25 July 8 29 Oct. 9 25 June 8 23 Sept. 10 27 Oct. 4 26 May 28 29 " 24 24 June 21	225 June 26 180 July 13 175 June 19 124 July 8		

JAMES McSHANE, Harbour Master.

REPORT ON THE WORKS FOR THE IMPROVEMENT AND MAINTEN-ANCE OF THE HARBOUR OF MONTREAL FOR THE YEAR 1909.

F. W. Cowie, M., Inst., C.E., Chief Engineer.

MONTREAL, January 31, 1910.

DAVID SEATH, Esq.,

Secretary, &c.,

Harbour Commissioners of Montreal.

SIR,—I have the honour, by direction, to present the following annual report on the operations for the improvement and maintenance of Montreal harbour during the year ended December 31, 1909.

INTERIM BETWEEN COMPLETION OF PAST PROJECTS AND DEVELOPMENT OF THE NEW SCHEME OF HARBOUR EXTENSIONS.

During the years 1907 and 1909, the works projected between 1887 and 1890, with

their equipment, were finally completed.

The protection works, flood wall, dredging to 30 ft., high level piers, steel sheds, elevator, grain conveyor system, railway extensions and paving were practically closed

These works of improvement with a few outlying exceptions, constituted a unit of accommodation and facilities. When projected, they were considered in a sense, a finality. Even those best qualified to know, predicted that they were in advance of probable requirements.

The 30 foot channel had not been thought of, as it was only projected ten years

later, in 1899.

The projects for the harbour had in view a safe protected basin, with accommodation for 6,000 as 7,000 to a bline and made a facilities for the trade there is sinkly

tion for 6,000 or 7,000 ton ships, and modern facilities for the trade then in sight.

During the years of consideration and construction many changes were made in the designs. It may be noted, however, now that the works are completed, that criticism cannot be in the nature of any question as to the extravagance of the projects of 1887-1890, as even before the works were finally completed they were found insufficient for the requirements of trade.

These improvements provided what we may call first-class accommodation, i.e., protected high level wharfs, deep water, permanent sheds, railway connections, grain shipping facilities and proper paved approaches, all convenient to the centre of the

trade.

Before these new first-class facilities were half finished the shipping companies would have none other. There was and is, still, accommodation of the class of 1887,

available, but it is only used by ships when they cannot get improved berths.

What is then the situation now that the works projected twenty years ago are finally completed! It is that the Harbour Commissioners have applications from responsible shipping companies for over 25 per cent more first-class accommodation than they have available for allotment.

Considering first-class accommodation as compared with second-class, i.e., low level without sheds or equipment, as revenue producers, the result is even more marked.

Although the first-class or high level fully equipped wharfs, are just completed, the revenue resulting from wharfages and reutals, per lineal foot of quay front, amounts

to over three times the revenue from the second-class or low level wharfs, although the latter include the valuable coal and sugar trade.

It may be accepted therefore as conclusive, that the results of the development of the harbour up to the present, have shown that the following principles of design must be adopted :-

1. Designs must provide for enlargement in the future, on a scale that may only

be estimated by judging from past rates of increases.

2. First-class accommodation and facilities must be provided both for trade considerations and revenue returns.

3. Before the works and facilities are completed they will undoubtedly be re-

The year 1909 was therefore an off year as regards construction work. The shops and shippard, saw mill, dredging fleet, and shore gangs were reduced to a limit of or-

ganization and working.

The general fixed charges being as usual, the percentage to be charged to the works going on, was high. A very important part of the executive work of the engineering department, was the consideration of ways and means for keeping up the general appearance of the harbour without exceeding the expenditure limits of the commissioners.

NEW STEEL SHEDS.

The construction work on the new steel sheds and conveyor galleries had been

practically completed at the end of 1908.

The items remaining to be finished in 1909 consisted mainly of small details of the downspouts and corrugated iron work on several of the sheds, and placing of concrete at the base of the spouts.

All this work was proceeded with during the winter and spring, and the sheds and

conveyors were finally completed by the contractors on 30th April, 1909.

In the early summer new wooden freight chutes were provided for all of the sheds not already equipped.

MAINTENANCE OF SHEDS.

In sheds Nos. 2, 4, 7, 9 and 12, the five first erected, the painting was found to be in a bad state, having deteriorated by the action of the weather, the smoke from the engines, and from salt stored in sheds. It was decided to paint only the columns in the lower stories, and leave the beams and also the whole of the upper stories for future attention.

The painting authorized was done in the winter and spring of 1909, by the commissioners' own men. Some small repairs were also made to the flooring of the lower stories, where the heavy team traffic had cut holes in the concrete.

Cinder concrete was filled into the space at the base of the columns, to prevent deterioration from the accumulation of rubbish and moisture.

The railings of the stairways were also found to be deteriorating from the action

of salt and moisture, and they were therefore scraped and painted.

During the season two inspectors and a gang of two to four workmen were employed at shed maintenance, &c. Their work consisted mainly in keeping in perfect order the sliding and rolling doors, the repairing of gutters and downspouts, roofs, galvanized iron work and the wooden chutes.

In the autumn galvanized iron smoke stacks were erected in sheds Nos. 7, 8, 9, 10 and 11, to which the pipes from the various stoves and furnaces could be connected, thus minimizing risk of damage from fire. The smokestacks reach from 4 feet below the ceiling of the lower story to 10 feet above the roof of the shed, and have proved perfectly satisfactory,

Before the close of the season, galvanized stoppers were placed in all junctions of the downspouts with the gutters, in order to prevent the splitting of the spouts by the ice in winter.

HARBOUR FREIGHT HANDLING APPLIANCES.

In the last annual report a resumé was given of the different methods of handling cargo in connection with the great dock systems of Europe. It was also pointed out that in Canadian ports as well as in the harbours of the United States the extensive system of cranes, as used in Europe, is quite absent.

At a recent engineering convention one of the eminent engineering authorities made the statement that the weak point in the great railway transportation system of North America was their terminals, and that the most important weakness of the

terminals was the lack of freight handling appliances.

When it is considered that in the Montreal harbour sheds the quantity of actual freight handled annually amounts to over two million tons, it is apparent that any material saving in the cost of handling freight would immediately show beneficial

results to the port.

It is probable that one of the most important reasons why port equipment in American harbours differs from that so uniformly adopted in Europe, is on account of the different systems adopted in connection with shipping. The crews of most of the ships trading to North America are engaged in Europe for the round voyage to a North Atlantic port and return. The ships are equipped with winches and derricks, and having this equipment and the men necessary for running them it is natural, when the unloading is done by the shipping companies, that they would prefer to use their own equipment than pay for cranes.

The Montreal harbour sheds were designed for the system of freight handling prevailing in North American harbours where dock cranes are unknown. It is possible, and therefore expected, that the freight would be landed in either the upper or lower

stories of the sheds by ships tackle, probably aided by light shed winches.

The question of handling the goods between the shore and the upper stories of the sheds, was left undecided, although space were prepared for inclined ramps and also for chutes and elevators.

After very careful consideration the Harbour Commissioners resolved to make a trial of transporter cranes, and in the event of their being successful, consideration would be given to the question of equipping each shed with 4 of these transporter cranes, with which it was expected that all the freight to and from the upper stories could be handled both from the ship and the shore.

One elevator or hoist for each shed was also designed capable of taking in a team and 5 ton load, after the design so successfully used in connection with the Glasgow

tunnel.

Contracts were entered into with two renowned crane makers in England, Messrs. Applebys, Ltd., of London and Glasgow, and Messrs. Stothert & Pitt, of Bath, for trial electric transporting cranes fulfilling the conditions above mentioned, each to have a capacity of 2-ton packages.

These machines were erected, one in the upper story of shed No, 2 of the Allan Line and the other in the upper story of shed No. 9 of the C.P.R. Line, and were ready

for use at the opening of navigation of 1909.

The design of the trial transporters consists of a carriage mounted on rails embedded in the concrete floor and having a tower fixed on a turntable for carrying the cantilever arms. These cantilever arms are long enough to extend out of the shed on the harbour side, and take cargo directly through the hatches of the ship and Loisting it and transporting it to the middle of the shed. The machine can be travelled across the shed and the reverse system can be adopted and freight removed from the middle of the shed and lowered to carts or to railway cars.

The carriage has a slewing mechanism, or turntable, so that the transporter arm

ean be slewed 30° to one side or the other, so as to meet different ships hatches.

The cantilever arm on the ship side extends 46 ft., and on the shore side 34 ft., and with a wheelbase of 14 ft, the total transporting distance is 94 ft.

The machines are fitted with three separate motors, viz .:-

Lifting	60	B.H.P.
Traversing	10	44
Travelling	5	6.6

At the actual trials, with 2-ton loads the lifting speed was 328 ft. per minute, the traversing 317 ft per minute, and the traction or travelling across the shed 51 ft., all

of which exceeded the specified requirements.

Although the operators were not fully accustomed to the work, and although the shed gangs were not organized for this work, the actual freight handled covering a period of 20 hours, viz.:—a day and a night, amounted to about 400 tons or 20 tons per hour, this being as fast as the packages could be made up and trucked away and stored in the shed.

The machines from every point of view gave full satisfaction not only as to suitability of design but as to the speed of working and the careful handling of the goods. The two machines were worked when required during the summer, without a hitch.

It is unnecessary to state, however, that two transporters, working one, each in two sheds, is not a sufficient organization from which to obtain actual working benefits.

During most of the summer the lower floors of the sheds were found insufficient by the steamship companies to accommodate the freight both inward and outward, and in case of overflow non-perishable goods were placed on the quay outside the shed.

In order to have a satisfactory working of this system a full organization of four transporters for each ships berth should be installed. This would make one machine for each 125 ft., which is low in comparison with crane equipment at other ports, where one crane is provided for each 50 ft. of quay front.

The suitability of the trial machines has been demonstrated and it is expected that freight sufficient to fill the upper stories will soon make necessary the complete instal-

lation of these freight handling devices in all the sheds.

The following table gives the records of the operations of the grain elevator since the house has been in commission:

Year.	Bushels Elevated.
1904	 565,355
1908	 8,661,350
1909	 11,691,071

The elevator was loaded to almost its full working capacity during a large portion of the season. The maximum amount of grain in store at any one time during the season of 1909 occurred on June 14th, when 809,757 bushels of grain were stored in the elevator, or 81 p. c. of the full storage capacity of the house.

Owing to the continuation of heavy storage of grain during the months of June, July and August, the commissioners were obliged for a time to refuse grain for local

delivery.

As usual, almost the whole of the grain received in this elevator reached Montreal by vessel. The Grand Trunk Railway Company have their own elevator which took care of the grain brought to Montreal by that system. The Canadian Pacific Railway Company, although developing large elevator systems at Victoria harbour and Georgian bay, were not yet ready in 1909, for the delivery of grain by rail to Montreal in extensive quantities.

The following table gives the grain elevator capacity in Montreal :-

	When built.	Capacity.
Harbour Commissioners No. 1. Montreal Warehousing Co. "A". do do "B" Windm. Pt do do Oglilvie "C" Mill St. Canadian Pacific Railway Co. "A". do do "B".		1,000,000 500,000 1,000,600 600,000 500,000 500,000
		4,100,000

SECOND MARINE TOWER.

The present actual working intake, of the Harbour Commissioners' Elevator No. 1, with its single marine leg, is from 100,000 to 140,000 bushels per day of 24 hours.

The working shipping capacity, by the new conveyor system is from 300,000 to

500,000 bushels per day of 10 hours.

This is a very great difference and it would appear on the face of it that the working results of the house could be greatly increased by a better balance between the intake and the delivering capacity of the elevator system.

After careful consideration, a second marine leg, to be placed on the bulkhead wharf alongside the present one and on the same rails, was recommended to the commissioners on Oct. 28th, 1908, with the expectation that the elevator capacity would be thereby increased over 50 per cent.

Tenders were received by the commissioners on May 13th, 1909, and the contract

was awarded to Mr. J. A. Jamieson, of Montreal.

At the end of the year the tower steel frame was erected and rivetted and the

machinery well in hand in the shops.

This additional equipment for the elevator is expected to be in perfect working order before the opening of navigation of 1910.

EXTENSION OF GRAIN CONVEYOR SYSTEM TO JACQUES CARTIER PIER.

The Harbour Commissioners' Elevator No. 1, was built in the central position in the harbour and designed for the delivery of grain directly to ships at their berths. In 1908 the system of galleries and towers, conveying belts and equipment was completed to the berths alongside the steel freight sheds on the Alexandra and King Edward piers and adjoining shore wharfs. This permitted of grain being delivered to ten different ships' berths, to the extent of four at any one time, and proved of great advantage in connection with convenient and economical shipments.

As, however, the four berths at the Jacques Cartier pier had not an equal advantage, the Harbour Commissioners decided to extend the system which had been found so

satisfactory to that pier.

This required the building of four additional towers, a shore connecting gallery and two long galleries over sheds Nos. 12-14 and 13-15, of a total length of 1,936 ft., con-

taining 7,872 ft. of conveyor belts.

The conveyor gallery machinery has also been increased by nine motors of the plain induction type, constant speed. These are of Westinghouse make and are of the same type as those already in use, and controlled in like manner from extended circuits from the main bus bars in the station. This brings the total of conveyor motors to 31 with a rating of 1,785 B. H. P., which added to the elevator equipment of 13 motors rated at 925 B. H. P. brings it up to a grand total of 44 motors with a B. H. P. of 2,710.

The series lighting has been extended to the new galleries from the 440 volt mains, and now totals over 500 lights in the conveyor galleries alone

The telephone system has been materially increased and is of such magnitude as to

require a motor generator set to supply energy for its satisfactory operation.

The signal and emergency systems have during 1909 been extended to the new galleries, and their u efulness and importance are recognized there, as well as in the other parts of the plant.

The maximum load on the step down transformers at one time during the season was 600 kilowatts, or less than $33\frac{1}{3}$ per cent of their total combined rated load capacity.

The construction of these galleries and their equipment was carried out by Messrs.

John S. Metealf Co. as constructing engineers on a per centage basis.

Construction work was commenced on May 25, 1909, and grain was actually delivered through the various conveyors on the following dates:

Gallery No. 12, Sept. 8th. " 14, " 9th. Galleries Nos. 13 and 15, Nov. 6th.

The whole was finally completed in full working order before the end of the season. Grain can now be delivered to a vessel from a loading spout situated 2,142 feet from elevator at a rate of 15,000 bushels per hour equal to 7 tons per minute.

At Shed No. 13, situated (to middle point) 1,570 feet from elevator, grain can be

delivered at a rate of 30,000 bushels per hour equal to 14 tons per minute.

The total cost of the extension of the conveyor galleries and the equipment, was \$185,500 which was con-iderably below the estimate of \$200,000.

ELECTRIC LIGHTING AND POWER.

With a view to securing a more favourable contract for electric power for the elevator, the commissioners early in the year, entered into negotiations with the contractors, the Montreal Light, Heat & Power Company. Failing to come to a satisfactory arrangement, the commissioners gave the required twelve months notice of the termination of the contract, to take effect 1st May, 1910, at which date the contract for electric lighting would also terminate.

Tenders were then asked and receive I from several power companies. The Montreal Light, Heat & Power Co. submitted to the commissioners the lowest tender, containing much more favourable terms than by the previous contracts, and new contracts

were entered into for a term of five years, from 1st May, 1910.

FLOATING CRANE.

After the accident as reported in the last annual report the crane constructed for the commissioners by Messrs. Vickers Sons & Maxim, wintered in Barrow-in-Furness and sailed from there for Canada on May 1st, 1909, and reached Sorel in tow of the tug Rooderzee on the 23rd of the same month.

Erection work was completed and the crane arrived in Montreal harbour, ready

for operations on July 12th, 1909.

Business commenced immediately and it was not until the 28th July that the machine could be spared for tests as to stability and suitability.

A steel car, loaded with coal, with the addition of some steel rails, making a total of 150.000 lbs. or 75 tons, was shunted on to the wharf at section 12, and the test made in the presence of the commissioners and a large number of interested visitors.

The specification called for a load of 75 tons to be handled at a radius of 51 feet. During the trial the 75 tons were lifted at 54 feet radius, giving a tipping moment of 4,050 feet tons instead of 3,960 as specified. The tremendous load was lifted by steel slings, with the counterbalance weights on the load side, and even with this very great

additional tipping moment the heel of the vessel did not bring the edge of the deck to the water line, giving ample demonstration and proof of stability. The great steel freight car after being lifted up was swung around 360° and returned to the wharf and placed on the track with the utmost precision.

The suitability of the crane for work was demonstrated not only during the trial but during the remainder of the season when working at commercial work and wrecking. The crane in every detail fulfilled the requirements and gave entire satisfaction.

The auxiliary grain elevator was also tested and after changes were made as required, made a final satisfactory trial on the 30th September. The crane and outfit were accepted by the commissioners on Oct. 1st, 1909 and the representative of the builders, Mr. G. B. Thompson, returned home.

Commencing July 10th, 1909, the crane was available for commercial work. Lifts

of almost every type, up to the capacity, were made during the season.

The Department of Marine and Fisheries of Canada chartered the crane for several days' work in connection with dredge construction at Sorel, and the director of the shippard and the other government officials reported that the machine did splendid work in every particular.

On the 27th Aug., 1909, the Richelieu and Ontario Navigation Co.'s steamer Prescott

burnt to the water's edge and the hull sank with the machinery at Victoria pier.

After the company had considered every other means of removing the wreck, a contract was finally entered into with the commissioners to remove it with the aid of the floating crane.

Work commenced on October 16, and was completed October 29, and the hull and

machinery stored in the shipyard November 15.

The hull is old but reported worth saving, while the machinery and boilers saved without damage were placed in the shippard for such purpose as the commissioners should decide.

It is probable that the removal of this wreck would have been a very difficult undertaking, and the time required would have 'eft it in the way of traffic for a considerable time.

The floating crane was laid up for the winter on November 23, 1909.

NEW WHARF CONSTRUCTION.

Windmill Point.—The work of extending the embankment between Victoria bridge and Bicker like pier was continued throughout the year, with cinders and other suitable materials delivered by earts from city excavations. The quantity thus deposited during the year was about 64,000 cubic yards, making about 36,000 square feet of new land, the only expense entailed being the wages of two dumpmen and a watchman.

Section 24.—A length of 142 feet of cribwork and concrete wharf, partly built in 1908, was completed to full height and graded in 1909. The total length of the concrete wharf, sections 23 and 24, is 777 feet.

Sections 37, Dominion Coal Co.'s Wharf.—A length of 284 feet of cribwork and concrete wharf, partly built in 1908, was completed to full height in 1909. An additional length of 100 feet was built, complete with cribwork foundations and concrete superstructure in 1909. The whole of the backfilling in this 284 feet of wharf was put in and graded, and the rails for the use of the Dominion Coal Co.'s towers and coal cars were moved forward on the new wharf front. The total length of concrete wharf at sections 36 and 37 is 959 feet.

Sections 71-72, Vulcan Portland Cement Co.'s Wharf.—A new wharf of 450 feet in length was commenced in the spring of 1903, and practically completed by the end of the season. The wharf is of the same type as the new wharfs in the upper part of the harbour, that is, of cribwork below water level and concrete superstructure.

Particular care was taken with regard to the foundations, by dredging the cribseats to an extra depth, and filling up again to required level with rock dredging.

WHARF ACCOMMODATION.

The extent of the wharfs at the end of 1909 is as follows:--

For 30 feet draught and over	17,823 1	ineal	feet o	r 3°375 i	miles.
For 25 feet to $27\frac{1}{2}$ feet draught.	18,220	11	11	3.450	11
Total deep draught	36,043	11	11	6.825	11
For 20 feet and under.	3,137	11	tt	0.594	11
Total wharfage at the end of 1909	39,180	11	11	7:419	11

PAVING OF WHARFS AND PIERS.

At the end of 1908 very little paving remained to be done and this was commenced early in the spring and completed in a short time.

The largest area paved was on the open berth sec. 12, measuring 2,980 sq. yds. Other small concerns were finished up in sections 13 and 19, measuring 1,662 sq. yds., making a total of 4,642 sq. yds. for the season.

Scoria blocks were used, except at crossings where hard granite blocks were put in. The whole paving on the high level piers and wharfs from section 14 to 20 has now been completed, with the exception of small spaces at one side and both ends of the commissioners' grain elevator.

RAILWAY CONSTRUCTION WORK.

Very little new track was made during 1909, the following being the principal items.

Windmill Point.—A length of 475 ft. of track was laid on the commissioners' property, in the vicinity of Riverside for the use of the Southern Counties Railway.

High Level Wharfs, sec. 12 to 19.—A manganese steel cross-over 120 ft. in length and two diamond crossings 155 ft. in length were put in at the east end of shed No. 2, and across the tracks of the Alexandra pier, to connect with the main line.

A siding, 475 ft. in length, with connecting switch was put down at the edge of the wharf sec. 12. This is the only open berth in this portion of the harbour, and the siding has proved of great utility, especially in loading heavy freight from barges. This siding was used occasionally during the season for transhipping to cars heavy lifts taken from steamships by the commissioners' floating crane.

Two diamond crossings and connecting track, 155 ft. in length, were laid across the tracks at the inshore end of Jacques Cartier pier, to connect with the main line.

Hochelaga.—New car tracks 1,059 ft. in length, were laid on the widened wharf at sec. 37, for the use of the Dominion Coal Co.

A 'Y' track 510 ft. in length of 56 lb. relaying rails, was put down at sec. 46, for convenience in turning the Harbour Commissioners' switching engines.

EXTENT OF HARBOUR RAILWAY TRACKS.

The extent of the Harbour Commissioners' railway tracks at the end of 1909 was as follows:—

1. South East of Lachine Canal, connecting only with the Grand Trunk Railway System, and not separated by the Harbour Commissioner's Traffic Department.

	Feet.	Total feet.	Miles.	Total miles.
Mackay pier Bickerdike pier Windmill point wharf	10,400 10,685 9,142		1:970 2:024 1:731	
Total South East of Lachine Canal		30.227		5.725

2. Harbour front from foot of Lachine Canal to Molsons Creek, connecting with Grand Trunk Railway, Canadian Pacific Railway and Canadian Northern Railway, and operated by Commissioner's Traffic Department.

1	
Brought forward	30,227 5.725
Low level wharfs, sections 20 to 46 69,	200 7 803 101 13:087 700 1:269
Total operated by commissioners	117,001 22.159

3. Industrial Railway Connections.

Southern Counties Railway, Windmill point. Locomotive wharf. Longue Pointe Village wharf.		0:090 0:255 0:030	
	 1,985		0.375
Grand total of railway tracks on harbour	 149,213		28,259

RAILWAY MAINTENANCE.

The railway tracks between sections 12 and 46, operated by the commissioners, were kept in excellent condition by a small force of men.

On sec. 12 the old style switch and cross-overs were replaced, in the spring, by manganese tongue switches of new design. These permit of paving the entire surface between the tracks, thus obviating the unsightly and dangerous holes, which were always filling up with water during rain. They have proved highly satisfactory, and this style of switch will, it is hoped, be put into general use on the paved wharfs.

On the low level wharfs the tracks have been raised to proper grade and ballasted, new ties being put in wherever necessary.

RECONSTRUCTION OF WINDMILL POINT RACEWAYS.

Raceway No. 6, Section 5.—A small quantity of filling to complete the work at this raceway, was done during the winter.

Receivay No. 1, Section 7.—The work of rebuilding the raceway, from the canal through the wharf, which was in progress at the close of 1908, was carried on during the winter of 1909. By the middle of April the work had been completed with the exception of the repair to the cribwork wharf front.

The tracks leading to the coal towers, which had been diverted, were relaid in

their permanent position early in May.

Towards the end of June a further settlement was observed, over a portion of the raceway built many years ago. The Grand Trunk Railway track was immediately diverted and no delay was caused to traffic.

By the end of August the cause of the trouble was located, and necessary steps taken to reconstruct this portion of the raceway. By the middle of November the work had been completed and the tracks moved over to their original portion.

At the beginning of October the reconstruction of the cribwork wharf front was

commenced, and by the end of November had been finished.

This completed the long and difficult task of making good the successive failures of these two raceways at Windmill point, due to the raising of the wharf to high level, and the heavy traffic.

WHARF REPAIRS AND MAINTENANCE.

The general repairs to the wharfs and roadways have been comparatively light in 1909. No repairs were made to the old cribwork wharfs below Victoria pier, except where absolutely necessary.

The macadam roadways and the top planking of the wharfs were, however, kept

in good condition, at a considerable saving from former years.

The details of this work will be found in the assistant engineer's report, hereto annexed.

DREDGING WORK AND MAINTENANCE OF FLEET.

Dredging operations were carried on during the entire season with the two dipper dredges, and the necessary derricks and tenders.

Drilling and blasting was also done during the season, mainly in the ship channel

approach to Windmill Point basin.

Particulars of the work done and the main items of repairs to the fleet will be found in the report of the assistant chief engineer, and annexed tables.

A REVIEW OF THE HARBOUR ENLARGEMENT SCHEMES, 1887-1909, NOW COMPLETED.

The harbour enlargement schemes covering a period of 23 years and completed in 1909, are better known as follows:—

Scheme No. 6 A.
" 12 A 2.
Elevator No. 1.

Steel Sheds.
Grain Conveyor Equipment.

HARBOUR BOUNDARIES.

In 1908 it was reported that in connection with the plans for the proposed new harbour extensions, it was considered that one of the first things to be taken up was the extension of the harbour boundaries so as to ensure complete control over the whole of the water front.

In Jan., 1909, the Harbour Commissioners therefore submitted to the Hon. Miniter of Marine and Fisheries their views, urging the necessity for enlarging the limits of the harbour so that plans for the proposed extensions in the future would include, within the area held and administered by the commissioners, the complete [comprehensive scheme.]

It was urged that the boundaries should be extended so as to include both sides of

the river down to the lower end of the island of Montreal.

It was explained that one of the measures which contributed so largely to the success of the harbour of Montreal was the complete and unique ownership of the entire water front. This enabled the commissioners to provide railway facilities and to con

trol all traffic. The experience of the Harbour Commissioners operating the railway terminals had proved most satisfactory, and an extension of harbour railways to meet all points on the water front as industrial development proceeds, is the policy of the Harbour Commissioners.

It was therefore represented to the Hon. Minister that in order to carry out this plan successfully none of the water front which at present or in the future may be required for harbour purposes, should be alienated from the Harbour Commissioners.

In the preparation of new plans it was recognized that Montreal, owing to its position with regard to the canals and railways, urgently required terminals in close

connection with the docks.

New railway companies were also asking for connection with the harbour tracks, and rather than franchises should be obtained which might monopolize the river front, the Harbour Commissioners urged that the total area up to high water mark should be granted to the Harbour Commissioners for administration.

Industrial works are now being developed along the water front below Montreal to an enormous extent and, as required, it is proposed to continue the harbour railways down the river front in order that these industries shall be given an independent connection with all the Canadian railways, and at the same time enable the Harbour Commissioners to develop their non-paying areas into revenue-producing utilities.

The extension of the boundaries, from the old boundary line about 1,000 ft. above the Victoria bridge down to the foot of the island of Montreal, including both sides of the river, was approved by the Hon. Minister of Marine and Fisheries, and legislation followed, and by Act 8-9 Edward VII., chap. 24, the boundaries of the harbour were extended so as to include the whole of the water front on both sides of the river up to high water mark. The total length of the harbour, measured along the centre line of the channel, is 89,330 ft. or 16.91 miles.

SCHEME OF HARBOUR EXTENSIONS, 1909.

After the return of the president and chief engineer of the Harbour Commissioners from the inspection of European ports and rivers, in May, 1908, the commissioners gave orders for the preparation of a comprehensive scheme of harbour extensions to meet demands for increased accommodation.

It is well known that it takes several years of work before harbour facilities can be made available, and consideration had to be given to the growing factors in connec-

tion with the successful development of the port up to the present time.

It is only necessary to compare the existing port accommodation at Montreal, and its cost, with that of other ports, to be convinced that the results so far accomplished have been most economically obtained.

A port which in seven months takes care of an ocean tonnage, inward and outward, of 4,000,000 tons, as well as a very large inland tonnage, all at a capital cost of not

more than \$13,000,000, would be remarkable in other countries.

In view of the fact that timber was so plentiful in Canada and constructions usually required in a hurry, and economy a governing factor, the harbour works have, up to the present in many instances, not been of the permanent character of similar

works in Europe.

The Harbour Commissioners have now given orders that for the future all works shall be designed having regard to permanence, symmetry and with a wiew to the future on a very much enlarged scale. Inter-communication between all parts of the harbour, even though not required immediately, is to be kept in view and the necessary space and connections provided for.

Before undertaking the design of a scheme of extensions, the commissioners made

a thorough study of the following features:

1. Types of modern ports and features of their success.

2. The trade conditions in Canada.

3. The position of Montreal as regards future Canadian transportation.

4. What is being done or proposed in connection with the rail and water routes between Eastern and Western Canada.

5. The accommodation required to meet the estimated business of the future, and the special facilities for its different features.

A classification and study of the present harbour facilities show that, taking into consideration the different units of cost, the modern first class accommodation pays its way, while outlying works not equally equipped are not so successful, even though completed at less cost.

The Harbour Commissioners therefore gave their engineer a task which, though not easy, is considered clearly hopeful of solution, the instructions imposing the follow-

ing considerations :-

1. The scheme was to be capable of demonstration as necessary, feasible and financially justifiable.

2. To be capable of extension on symmetrical lines.

3. To ameliorate the St. Mary's current.

- 4. To provide for ample connections between all sections of the harbour before necessary lines of communication are blocked by public or private development.
- 5. All important works to be designed for permanence and not only for the present but for the future.

6. To result in at least double of the present accommodation, in 12 years.

The care which the commissioners are taking in connection with the study of the necessities and in the preparation of the designs, may be briefly summed in their instructions, requiring that the scheme of extensions shall be demonstrated as necessary feasible and financially justifiable.

CONSULTATIVE BOARD OF ENGINEERS.

On March 31st, 1909, the chief engineer reported to the commissioners that the comprehensive scheme of harbour extensions which he had been instructed to prepare, in May, 1908, was so far worked out that he desired the authority of the commissioners for the engagement of a board of engineers to go over the plans with him, for consultation and report.

With the authorization of the commissioners the following gentlemen were invited to join the board, under the chairmanship of the chief engineer, and they all kindly

accepted and gave the matter their earnest consideration.

Mr. John Kennedy, consulting engineer.

Mr. Arthur St. Laurent, engineer, Georgian bay canal.

Mr. Henry Holgate, consulting engineer.

Mr. G. J. Desbarats, deputy minister, Marine and Fisheries. Mr. Louis Coste, consulting engineer, Public Works of Canada.

Mr. Ernest Marceau, superintending engineer, Quebec Canals.

The first meeting of the board was held in the chief engineer's office, Harbour

Commissioners' Building, April 24th, 1909.

A memorandum of instructions dated April 21st, was read and the Harbour Commissioners personally welcomed the board and desired that after their consultation a scheme would be recommended which would not only meet the ever increasing requirements, but would result in making the port of Montreal one of which Canadians could be proud.

The report and plans of Mr. R. C. H. Davison, M. Inst. C.E., an eminent English dock engineer, who had at the request of the Harbour Commissioners in 1907, made a study of the situation at Montreal with a view to designs for harbour improvements, having in the meantime been received, the commissioners asked the board of engineers to take them into consideration, the commissioners being desirous of having as wide a range of expert opinion as possible in connection with the port and its economic development.

Nine meetings were held, the full board being present; and seven meetings of the

committee for the drafting and reporting the conclusions of the board.

On October 31st, 1909, after a thorough discussion and consideration of the problems placed before them, the board of engineers unanimously agreed upon outline plans and a programme of works, which they submitted to and recommended for adoption by the Harbour Commissioners.

SCHEME RECOMMENDED BY BOARD OF CONSULTATIVE ENGINEERS.

The scheme of improvements, as recommended, was intended to be carried out within the next 12 years and to serve the growing business of the port during that time, that being, according to the opinion of the board as far into the future as the requirements of the trade could well be foreseen.

The board reported that in their opinion the works should be commenced forth-

with and carried out within the term of from 8 to 12 years.

The chief characteristics of the scheme of improvements thus outlined, and the advantage to be gained by carrying them out, may be summed up as follows:—

There will be added in the most advantageously situated parts of the harbour:-

 New high level quays so arranged as to give berths for 24 ocean vessels of from 600 to 800 feet in length. Aggregate frontage.

16,800 lin. ft.

New low level quays.....
 Combined area of the new high and low level

74 acres.

1,386,000 sq. ft.

5. Two new elevators with extensive conveyor systems. Combined capacity.....

2,000,000 bushels.

6. Additional high level railway tracks on the wharfs

22 miles.

The complete scheme of extensions prepared by the Harbour Commissioners chief engineer, and the estimates prepared, were endorsed throughout with one exception, and as recommended by the board several improvements and modifications were worked out which will very greatly improve the scheme.

The item omitted by the board was the proposal for the construction of an over-flow dam between the guard pier and St. Helen's island, for the purpose of making the central part of the harbour, now the St. Mary's current, a still water basin at low water and one with a comparatively slight current at high water in the spring. After careful consideration the board decided to omit it from the scheme of works recommended, because it would entail a very large expenditure in construction and because the other works proposed would appreciably lessen the present St. Mary's current, and should it be subsequently desired it would be quite practicable to build an embankment dam and allow a very advantageous arrangement of wharf space and increase the safety and convenience of navigation; all the works recommended by the board for that part of the harbour being designed so as not to prevent this being ultimately carried out.

The board of consultative engineers concluded by stating that in their opinion the harbour of Montreal should be kept up to the highest standard of efficiency and provided with all the necessary facilities to handle its fair share of the enormous traffic tributary

to the St. Lawrence route.

ENGINEERING CONSULTATIONS.

This is one of the first occasions in Canada when a great undertaking involving such serious problems with reference to the physical situation in the St. Lawrence and vital trade of Canada, has been placed before a consultative board of engineers and after full consideration and a thorough discussion a unanimous report has been agreed upon, to a large extent approving of the scheme as worked out and submitted.

The engineering profession is to be congratulated that from among its members, all connected with the important Canadian transportation system, a unanimous report was made advising the Harbour Commissioners of Montreal at an important epoch

of development.

ARGUMENT AS TO THE NECESSITY, FEASIBILITY AND FINANCIAL JUSTIFICATION OF THE SCHEME OF EXTENSIONS.

During the consideration and elaboration of the proposed scheme of extensions it was found that for the completion of the improvements proposed in 1887, twenty years were required for their construction and completion. It was also a fact that had to be faced that before these improvements were completed they were insufficient to meet the trade and shipping demands.

After working out the scheme and in view of the fact that construction work could only be carried on during seven months of the year, an estimate was furnished to the commissioners that it would take about twelve years to double the harbour accommo-

In view of the increasing volume of trade it was decided that the period of twelve years for reaching this amount of extensions would therefore not more than ineet the requirements.

Statistics and tables were prepared at the instance of the Board of Consultative

Engineers, which proved the following:-

1. The tonnage of sea-going vessels has in the last 70 years increased on an average of 8 per cent per annum, or on an average has doubled every twelve years.

2. During the same period the tonnage of the vessels coming to the port of Montreal has increased from a maximum of 987 to a maximum of 14,900, or an increase of approximately 5 per cent per annum. This gives a steady average for the doubling of the tonnage of the vessels frequenting Montreal in 20 years.

As the increases have been regular and as the 35 foot channel from the sea to Montreal is in sight, it may therefore be assumed that at least double the accommoda-

tion now existing in Montreal will be required in 12 years.

With, therefore the approval of the board of Canadian Engineers well versed in transportation conditions, as regards the necessity for increased accommodation, and with their approval of the designs after careful study, it may be accepted that the extensions proposed are 'necessary' and 'feasible.'

It remains only to be demonstrated that when the scheme is completed it will pay.

The scheme provides for 'first-class' accommodation throughout.

The existing first-class accommodation in the harbour, fully equipped with railways, elevators and sheds, is comprised in the area between the foot of the Lachine canal and Victoria pier.

The estimates for the proposed extensions, including wharfs, railways, elevators and sheds, give the cost of the proposed works at \$750 per lineal foot of quay front as compared with \$760.50 for the present first-class accommodation, all fully proving that the proposed works may be expected to pay their way.

ORGANIZATION FOR COMMENCEMENT OF EXTENSIONS.

During the preparation of the scheme of extensions, the question of the adoption of the new systems of deep water foundations and other types of construction as practiced in Great Britain, was discussed.

When on the inspection trip to Europe in 1908, the president and chief engineer were favourably impressed by the designs and construction work of the new Avomouth

docks at Bristol.

One of the staff brought to their attention was a young Scotch engineer who had experience on many of the important dock works in progress under the direction of

celebrated English engineers.

By authority of the commissioners, negotiations were opened and the services of Mr. A. D. Swan, resident engineer of the Avonmouth docks, just completed, were secured, and Mr. Swan was appointed resident engineer of the Montreal Harbour works in January, 1909.

The services of Mr. A. D. Swan were very valuable in the preparation of the plans and details of the proposed extensions and in the propositions for organizing for the

new work.

A first stage proposal has been prepared to provide for about four years work, it being necessary that the items included should be carried on simultaneously. The Harbour Commissioners' staff and plant are fortunately in a position to make an immediate commencement of this first stage, if the necessary authority is given, and the necessary additions to the plant may be made from time to time as the plans and details are developed.

ANNUAL INSPECTION OF THE RIVER ST. LAWRENCE SHIP CHANNEL.

The annual inspection of the River St. Lawrence ship channel by the Minister of Marine and Fisheries and his officials, together with the representatives of the commercial and shipping interests in Montreal, was made from Oct. 21st to 23rd, 1909.

By invitation of the Hon. L. P. Brodeur, minister, and by authorization of the commissioners, the president and chief engineer attended the inspection of this

channel which is of such vital interest to the port of Montreal.

Mr. G. J. Desbarats, deputy minister of Marine and Fisheries, and Mr. V. W. Forneret, superintendent engineer of the ship channel, accompanied the minister and explained the progress of the work.

The important shipyard of the Marine and Fisheries Department at Sorel, where the plant for the construction of the channel is built and repaired, was examined with

ınterest.

The hydraulic dredge working in Lake St. Peter and the six elevator dredges working at Cap à la Roche, all successfully, proved the progress being made by the department for the improvement of the great channel highway to Montreal.

An inspection was made of Quebec harbour and of the two large sea-going hydraulic dredges working on the Beaujeau bank and opposite St. Thomas and Montmagny

below Quebec.

The new government dredge, built at Sorel for the work below Quebec and work-

ing so successfully, created a profound impression of satisfaction.

The honourable the minister stated that the widening of the channel in Lake St. Peter would be completed during the season. He also announced the completion and testing of the 30 foot channel through the Beaujen bank opposite Crane island to a width of 1,000 ft. where the depth was formerly 21 ft.

The dredge *Beaujeu* at St. Thomas flats would in his opinion complete a channel of

a width of 500 ft. and 30 ft. depth at low tide, by October 10th.

New plant was being organized to urge on the progress of the difficult work at Cap a la Roche, and the minister made the important official announcement that the 35 ft. channel between Montreal and the sea had been commenced.

These annual trips of inspection, where the minister and his officials meet in conference with the representatives of the commercial bodies interested in the channel, are of very great importance. Many features of the requirements of the route and the work of amelioration have been discussed and most satisfactorily decided upon at these meetings, and the officials of the ship channel are encouraged in their work by noting the interest which is being taken in its successful accomplishment.

DEPTH OF WATER.

The depth of water in the ship channel was favourable during the season, at no

time falling below 30 ft. depth at lowest water.

The following table gives a comparison of the monthly averages of the depth of water on the old No. 1 Lachine canal lock sill, with the corresponding depth in the harbour and ship channel.

Month.	Average 1899 to 1908.		Average 1909.		Depth in Harbour Channel.	
	ft.	in.	ft.	in.	ft.	in.
May	21	6	23		38	
JuneJuly	19	6	20 17	11	36	4 11
August	16	4	16	10	32	3
September October	15 15	$\frac{6\frac{1}{2}}{6\frac{1}{2}}$		1.1 5	31 30	4 10
November.	15	5	14	$9\frac{1}{2}$	30	$2\frac{1}{2}$

GENERAL NOTES.

In the spring of 1909 the first shoving of ice in the harbour occurred on April 2nd, but it was not until the night of the 6th that any movement of importance took place. On the 7th another large shove occurred carrying away most of the wooden shed at section 19 and pushing the commissioners' fleet about 140 ft. upwards. Various movements of the ice continued until 14th April, when the water had gone down sufficiently to warrant the assertion that danger from high water was passed.

The Shamrock and the Lady Grey reached the harbour on April 19th, opening

navigation between Quebec and Montreal.

The following table shows the maximum and average number of workmen employed directly by the commissioners during the season of 1909:—

	Maximum.	Auchaga
And Andrewson	Maximum.	Average.
Wharf works—	060	99
Construction	292 206	77
Harbour yard—		
Carpenters, blacksmiths, &c	12	10
Sawmill and timber boom— Sawyers and handymen	29	21
Machine shop	- (+ ma	21
Machinists, blacksmiths, &c	30	27
Shipyard—	St)	28
Carpenters, labourers, &c	91)	ے م
Crews of dredges, tugs, &c	95	95
Grain elevator—		20
Foreman and operators	36	29
Conveyor equipment— Iron workers, carpenters, &c.	38	12
Iron workers, carpenters, &c. Shed repairs and maintenance.	32	10
	806	408
	000	100

The working day in general is ten hours.

Victoria Day, Dominion Day and Labour Day are kept as holidays, and the daily

workmen are allowed half a day's pay for each.

The saw mill was operated by the commissioners' men during the greater part of the year, and the whole of the timber and lumber for the construction works and repairs was sawn out of round timber.

The timber received for this purpose came down mainly by rafts, but a considerable

quantity was also received during spring and winter by cars.

Report of Mr. W. J. Sproule, assistant chief engineer; report of Mr. J. M. Nelson, assistant engineer; report of Mr. J. Nelin, superintendent elevator No. 1; tables of quantities and costs, prepared by Mr. Geo. Smart, accountant.

I am, sir, Yours obediently,

> F. W. COWIE, Chief Engineer.

REPORTS OF THE ASSISTANT CHIEF ENGINEER & ASSISTANT ENGINEERS OF THE HARBOUR COMMISSIONERS OF MONTREAL, FOR 1909.

(To accompany Chief Engineer's report.)

MONTREAL, December 21, 1909.

F. W. Cowie, Esq., C. E., Chief Engineer.

Harbour Commissioners of Montreal.

SIR,—I have the honour to forward herewith the reports on the works carried on for the improvement and maintenance of the harbour of Montreal during the year 1909, which were executed, by direction, under my supervision.

The extension of the new wharf at the Dominion Coal Co's berth, sections 36 to 38, and the construction of the new Vulcan Cement Co's wharf at sections 71 and 72, Longue Pointe, were in charge of Mr. A. D. Swan, resident engineer, from about the middle of August.

Mr. J. M. Nelson, assistant engineer, has been in immediate charge, both of the new works and those of maintenance and repairs, carried on ashore, and I inclose his report on these works.

Mr. W. R. Lunan, timber inspector, has been in immediate charge of the receipt of timber, lumber, &c., its care in the boom and delivery to the various works, and also of the operations of the saw mill.

Mr. Geo. Yate, mechanical superintendent, has furnished particulars of the work done at the shops and shipyard, Mackay pier.

NEW WHARF EXTENSIONS.

Section 24.—A length of 142 ft. of cribwork wharf was put down in 1908, and had concrete superstructure put on it up to the tie bolt level. In 1909, this piece of wharf was raised to the full height of the rest of section 24 and finished with anchorage rods, ladders, mooring posts, &c., and was filled behind to full height.

Section 37.—The wharf at the Dominion coal berth was extended in 1909, down-stream by one crib length of 100 ft. The 284 ft. of cribwork put down in 1908 had the concrete superstructure raised only to anchor rod level. This portion, with the additional 100 ft. put down this year, had the concrete raised to full height of 107.40 and furnished with anchorage rods, ladders, mooring posts, &c., and filled behind to the regular wharf level.

Sections 71 and 72.—A new wharf was built at sections 71 and 72 for the use of the Vulcan Portland Cement Co., 450 ft. long on the face. The cribwork was put down and concrete superstructure built on it to level 107.50 and furnished with anchorage rods, ladders, mooring posts, &c., and the filling in rear was almost completed.

BREAKING UP OF THE ICE, APRIL, 1909.

April 1, 1909.—Ice in same outline as in winter but looked quite shaky, as it might move at any time.

April 2.—Longueuil road partly cut through. Ice cut through at Victoria bridge and a streak of open water down to the long air hole behind the shops on Mackay pier. The air hole has extended down through St. Mary's current to Hochelaga all winter. A shove occurred about 4 p.m. The ice moved out from Mackay pier and filled the air hole and shoved over the low level wharf at the head of Bellerive park.

April 3.—The ice was in same position as on the previous day and it was snowing. Teams stopped crossing to Longueuil.

April 4.—No change in the ice at Victoria bridge.

April 5.—Ice cut through up to Nun's island about 80 feet wide. At 2.30 p.m. the ice moved from the lower side of Victoria bridge, across the river down to Moffatt's island, and filled in behind the shops on Mackay pier. Some men were walking across

the Longueuil road about 3.25 p.m.

April 6.—Big movement of ice last night, between 5th and 6th piers of Victoria bridge. For about 100 feet upstream the ice was piled up 10 to 20 feet; also on Moffatt's island about 10 feet high. It had not moved below the sluices but on the city side the ice had moved down about a mile. Ice shoved up to middle of Jacques Cartier pier and across to the lighthouse on Mackay pier. No damage to shed on section 19. No movement below Sutherland pier at 2 45 p.m.

April 7.—Raining and very foggy. The ice moved at St. Lambert last night, over the road between the pumphouse and the bridge. Open water on the city side above the bridge. Water within 1 foot 10 inches of the coping of Allan's wharf. Only about 140 feet of wooden shed on section 19 left standing. Facet moved up about 140 feet. Ice not moved yet at Longue Pointe. Strong current and much frazil running inside of bulkhead of Tarte pier but no move in ice at this point yet. The pier was about 13

feet out of water.

April 8.—Ice appeared filled up level between Coteau Rouge road and St. Helen's island at 7 a.m. Ice piled up on road near Coteau Rouge and the crossing moved down about 500 feet. Ice smooth below the road and opposite the Locomotive and Machine Co.'s wharf. No move at Longue Pointe. Farmer's road still intact. 1.30 p. m. message from Lachine that ice there slowly moving since last night. Laprairie bay full of ice up to middle of Nun's island and much ice on south shore. At 3.45 the Richelieu ice was moving out.

April 9.—At 5.40 a.m. water had gone down 5½ inches and no further movement

of the ice.

April 10.—At 5.50 a.m. water down 1 foot 2 inches. No movement of ice. About 500 feet above Victoria bridge the ice shoved a freight car bodily off its trucks. No movement but ice gradually wearing away.

April 11.—Water above Brosseau's was east of main line of Grand Trunk Rai'way and had washed away the embankment. Four ballast trains at work. Water in Laprairie at 3.30 p.m. on St. Mary's street was 21 inches below the highest point.

April 12.—Water down about 3 feet at 8.30 a.m. No movement of ice below St. Helen's island nor down past Longue Pointe. At noon ice shoved outside Mackay pier down to head of St. Helen's island. Clear water from Nun's island half way down to Victoria bridge and from city side over to the 17th pier of the bridge and down by Moffatt's island to the machine shop. At Jacques Cartier pier water was 11 inches below the coping. At 8.30, the water was $4\frac{3}{4}$ in below the coping of Allan's wharf near the step. Ice shoved about 75 feet into the basin section 17.

April 14.—River was open on south side from Victoria bridge to Coteau Rouge road. Water had been about 2 inches on floor of Longueuil pumphouse. Danger of

higher water now over.

The Shamrock and Lady Grey reached the harbour on April 19.

DREDGING DONE IN 1909.

The dredging done in 1909 was at sections 5 to 9 Windmill Point basin and in sections 12S, 13S and 14S. This dredging was all on rock bottom and had nearly all been drilled and blasted. The south half of the basin up to section 7S has been dredged and tested to 29 feet depth and the remainder of the basin to 25 feet depth. On sections 12S, 13S and 14S the dredging and testing has been done to 29 feet. The places dredged and tested were to the depths specified at extreme low water of 13 feet on the sill.

Dredging was done in the ship channel sections 35 to 43 and at sections 47 and 48. The foundations for the Vulcan Cement wharf cribs, sections 70-71, were dredged to 36 feet depth, and rock was then dumped on the site of the cribs and this dredged again to 32 feet depth at 13 feet on the sill, at which depth the cribs were founded.

Total quantities of dredging done:

Cub. yds. rock	56,491
" sand, stone and silt	177,044
Total cubic yards, scow measurement	233.044

A large quantity of deposit was dredged by clam shell at the sewer outlet section 15, at the city's expense.

DRILLING AND BLASTING, 1909.

Drill boat's work in sections 12S and 13S:-

Material, hard shale and trap rock.

Number of days worked between June 21 and Oct. 20, 94.

Working time per day, 10 hours.

Number of holes drilled and blasted, 1,217.

Average depth of each hole in solid rock, 8.966 feet.

actual depth water surface to bottom of holes, 36.516 feet when drilling and blasting was done.

Area drilled and blasted, 43,812 square feet. 1,005 acres.

Total quantity of rock drilled and efficiently blasted, measured in the solid to 6 inches below grade of bottom, 11,261 cubic yards.

Dynamite used, 9,520 pounds.

The drill boat also worked in the basin section 13 for eight days. A considerable amount of drilling and blasting was done in very hard rock, to clear off projecting points.

DREDGING FLEET ON NEW WORKS.

Superintendence and repairs.

The dredging fleet in 1909 was owned by the commissioners and consisted of:-

Two bucket or dipper dredges,

Five floating steam derricks, One floating hand derrick,

One drill boat,

One testing boat,

One floating concrete machine,

One floating pile driver,

Five screw propeller tugs,

Four small lifting or crib building scows,

One passenger transport scow,

Four flat scow, 170 cu. yds. capacity,

Fourteen flat seows, 150 cu. yds. capacity, Two flat seows, 67½ cu. yds. capacity.

Three hopper bottomed scows, 200 cu. yds. capacity,

One dynamite shanty on scow,

Four shanty floats,

Five derrick floats,

Six sounding or distancing floats,

Four crib-building or repairing floats,

Spare dredge buckets, clam shells, &c, One orange peel dredge bucket,

One 75 ton lifting crane,

The dimensions of these vessels, scows and floats are given in the annexed table. All the dredging fleet was wintered afloat in 1908-09, part opposite the Mackay pier near the workshops, and part at the upstream side of Alexandra pier, except derricks Nos. 4 and 6 and the tug St. Peter, which had been hauled out in the fall of 1908 for extensive repairs during the winter.

The dredges were served throughout the summer by the tugs Alphonse Racine,

Robert Mackay, Aberdeen and St. Peter.

The tug Courier was not in commission in 1909.

The tug St. Peter was also available throughout the season of navigation, night and day, as a fire tug.

REPAIRS TO DREDGING FLEET, ETC., 1909.

Dredge No. 2.

Compression box on boom re-fitted; new covers, &c. Usual winter repairs to hull and machinery.

July 9.—Stern anchor broken and replaced.

September 22.—6 ft. sheave under deck broken and replaced.

September 30.—Sheave at top of forward spud broken and replaced. October 14.—Hoisting wire rope, 21-in. dia. broken and replaced.

Dredge No. 4.

Winter: Compression box on boom re-fitted.

Crane partly re-rivetted.

General repairs to hull, machinery, piping, &c.

July 24.—2 inch wire rope on forward spud broken and replaced. September 25.—2\frac{3}{4} inch hoisting wire rope broken and replaced. September 29.—Sheave at top of forward spud broken and replaced. October 13.—Forward spud broken and replaced, and 2-in. rope renewed.

Derrick No. 1.

Winter: Boiler received new spout and several new tubes. New bracket for sheave on anchor slide. Stern slides, framing and planking renewed, Side planking and framing renewed. New covering board. Hull caulked. New 'A' frame. Winch built for movable boom.

Derrick No. 3.

Winter: General repairs to machinery.

Aug. 30.—Supports for stern anchor bracket broken and repaired.

Derrick No. 4.

Winter: Boiler received new spout and new tubes. General repairs to machinery. Fender streaks and deck partly renewed.

Derrick No. 5.

Winter: New smoke stack and general repairs to machinery. New blocking for forward spud drum shaft.

Derrick No. 6.

Winter: Planking and deck partly renewed. Lower anchor blocks renewed. Bow and deck caulked.

23 - 3

Drill boat.

Winter: Several new tubes in large boiler. Small boiler taken out and put in shop. Guides for drill frames renewed. Coal bunkers renewed. Deck caulked. Housing rebuilt.

Tug "Alphonse Racine."

Winter: General repairs to machinery.

Tug "Robert Mackay."

Winter: Boiler tubes partly renewed and boiler cleaned. New crank pin brasses. Usual repairs to machinery.

April 20.—Propeller blade broken and replaced.

June 28.—Tug hauled up on ship ways. New stern bearing put in. Hull painted.

July 26.—Boiler repaired. Two plug patches on front yoke sheet.

August 11.—Propeller blade and 40 studs broken and replaced.

November 8.—Propeller blade broken and replaced.

Tug "Aberdeen."

Winter: Tubes partly renewed in boiler. Boiler cleaned. New metallic packing in H. P. piston. House and coaming rebuilt.

October 29.—Propeller blade broken and replaced.

Tug "St. Peter."

Winter: New metallic packing put in and piston rod turned. Boiler caulked and new stays put in. New stem and flange for rudder. Brass of stern bearing re-fitted.

Concrete Machine.

Winter: General repairs to machinery. New decks, beams and flooring. Deck caulked.

Sept. 14.—Shaft of store hoist engine straightened. Derrick boom of hoist engine broken and replaced.

Pile Driver.

Winter: General repairs to machinery.

Saw Mill.

Winter: Boiler overhauled and repaired. Machinery kept in repair during summer. Saw carriage partly rebuilt.

Floating Crane.

Fenders put on. Wire rope slings made.

Grain Elevator.

Marine leg repaired. Leading sheave for marine leg broken and replaced. Shaft of friction $(2\frac{7}{16}$ in.) broken and replaced.

shop.

Frame of motor of transporter in shed No. 2 broken and repaired. New lifting scow 45 ft. x 18 ft. built at shipyard for wharf work.

Nine flat scows hauled up and repaired during summer.

Four timber lifting scows hauled up and repaired. Float for Derrick No. 6 hauled up and repaired.

Dump scow No. 36, Derrick No. 4 and Dredge No. 2 are on ship ways for winter. Bolts and all iron work for new wharfs and repairs were furnished from machine

Dredge buckets, clams, &c., were kept in repair during season. A number of repair jobs were done for the Traffic Department.

W. J. SPROULE,
Assistant Chief Engineer.

HARBOUR COMMISSIONERS OF MONTREAL, MONTREAL, December 31, 1909.

W. J. Sproule, Esq., Assistant Chief Engineer.

SIR,—I beg to report as follows on the various works in Montreal harbour, shore and wharf branch, carried out, by direction, under my charge during the season of 1909.

The most important subdivisions of the shore and wharf operations in 1909 were as follows:—

NEW WORKS CAPITAL ACCOUNT.

The construction of new railway tracks on the wharfs.

The permanent paving.

Water mains and hydrants.

Fire protection.

Windmill Point wharf.

Rebuilding raceway No. 1.

Raceway No. 6.

Water service and drainage to steel sheds.

Foundation for coal tower, Montreal Light. Heat & Power Co., Sec. 35.

MAINTENANCE AND REPAIRS REVENUE.

The removal of ice from the wharfs.

Spring cleaning of the wharfs.

Summer cleaning and watering of the roadways and wharfs.

Roadway maintenance.

Macadamizing stone.

Maintenance of harbour railway tracks.

Electric lighting of the harbour.

Life saving equipment.

General repairs to wharfs and water front.

Harbour buildings, repairs, &c.

Harbour yard.

23—3½

THE CONSTRUCTION OF NEW RAILWAY TRACKS ON THE WHARFS.

The laying of new railway tracks upon the piers and shore wharfs began on 27th April and continued, at various times during the summer, until the close of the season.

All new rails laid were of 80 and 85 lbs. to the yard, Am. Soc. C. E. C. P. R.

sections.

The ties for straight track were mainly of hemlock, of standard size, viz.:—6 ins. thick, 8 ins. face and 8 ft. long. Those used for switches, slip diamond crossings and diamonds, were of either hardwood or pitch pine and were from 7 to 10 ins. thick, 8 to 10 ins. face and varying in length from 8 to 16 ft., as the case required.

All the new track laid on the high level piers and wharfs, between the canal entrance and the Victoria pier, sec. 20, was well packed under the ties with concrete, varying in thickness from 3 to 6 ins. and concreted between the ties and under the rail,

before being paved with scoria blocks.

The new track laid in 1909 was as follows:--

In section 12, a track connected with the main line tracks near the foot of McGill street, was laid across the wharf and along the edge of the wharf, between the upper end of shed No. 2 and the canal entrance. The length of the track is 620 ft.

A cross-over, 120 ft. in length, was put in between the double tracks alongside

shed No. 2 at its eastern end.

Diamond crossings were put in at the eastern end of shed No. 2, connecting the tracks alongside the shed with the main line tracks, and aggregated in length 155 ft.

In section 18, diamond crossings were put in, connecting the tracks alongside sheds

Nos. 11 and 13 with the main line tracks, and aggregated in length 115 ft.

A curved track, 475 feet in length, was laid near the Victoria bridge on harbour

property, for the use of the Montreal and Southern Counties Railway.

A 'Y' curve was laid with 56 lb. second hand rail in section 46, connecting the downstream track on the Sutherland pier, with the main line tracks; the length of the curve is 510 feet.

In connection with the building of the new concrete wharf in section 37, 1,059 feet of track was laid for carrying the towers of the Dominion Coal Co., and the coal handling track was extended for a length of 544 feet. These tracks were of 80 lb. rail.

The total length of new railway tracks laid in 1909 was 3,638 feet or 0.688 miles.

Heavy segmental cast iron stop blocks were placed at the end of the track along the edge of the wharf in section 12, and at the outer ends of all the tracks on the King

Edward and Jacques Cartier piers.

Holes were drilled in the concrete top of the wharf, for bolting down the track which is to be laid along the river side of shed No. 11. The ties were put in, lifted and packed. The rails, however, were not laid.

THE PERMANENT PAVING.

Work began on 3rd May, and was continued at intervals until October.

The concrete foundation upon which the blocks were laid, other than between the rails and for 2 feet outside the rails, was 6 inches thick, of one part Portland cement, three parts sand and six parts broken stone.

Between the rails and for 2 feet outside the rails, the concrete foundation was from

9 to 14 inches thick, of the same proportions of sand, cement and stone.

The bed between the blocks and the foundations, was from $1\frac{1}{2}$ to 2 inches in thickness, of one part cement and two parts sand, dampened. The joints between the blocks were completely filled up with thin grout, of one part cement and one part sand.

The total area of paving laid in 1909 was 4,6421 square yards.

Broken stone for concrete foundation for paving, was delivered and piled compactly near the Harbour Commissioners' elevator. Delivery was completed on 13th March, the balance of the contract quantity, viz.:—2,391 tons of 2,000 lbs. having been delivered between 1st January and that date.

The organization for the laying of the new railway tracks and the permanent paving was as follows:-

Track Work.

l General foreman. 3 Sub-foremen. Track layers.

Tampers. Labourers.

Paving.

1 General foreman. 2 Sub-foremen. Concrete men.

Pavers. Grouters, Labourers.

The work was heavy and hard and owing to the steady, hard work insisted on, the cost of the work compares favourably with contract work of the same quality.

WATER MAINS AND HYDRANTS.

A 12 inch water main was laid from the 12 inch city water main on Riverside St., down the Bickerdike pier. This main is designed to provide fire protection and also a water supply for Bickerdike pier, and connections were provided for four five nozzle hydrants and for two latrines and drinking troughs.

At the end of the year 1908, 500 feet of main had been laid and connection had

been made with the main on Riverside street.

Work was resumed on June 12, and the whole work, including the placing and connecting up of the hydrants, latrines and drinking troughs, was completed on October 1.

FIRE PROTECTION.

The wiring of the fire alarm system, and the boxes, was overlauled early in the spring and put in good order.

A systematic daily and nightly inspection of all the hydrants and hose reel stations on the wharfs and piers, was carried out all summer and continued during the winter.

All the buildings in the harbour yard on Papineau avenue, are patrolled day and

night and the electric wiring closely watched and kept clear of dust.

A hose cart equipped with 200 feet of hose, nozzle, axe, crowbar, hydrant, keys, &c., is stationed in the store room, midway between the yard office and the carpenter shop.

The men in the yard are trained so that, on an alarm of fire being struck, a stream from the hydrant in the centre of the yard, can reach any buildings in half a minute.

All the alarm boxes and hydrants are painted bright red.

A good winter road, down the centre of each of the high level piers, and across the wharf to the opening in the flood wall, is maintained, in order that the reels from the ends of the piers may be easily run to any point, and also to allow of the city fire brigade reaching any point on the wharf.

WINDMILL POINT WHARF.

The filling in of the bark of the wharf on the south side of the basin, to form a railway embankment, was being carried on all summer.

The material forming the embankment was from city excavations and from the

various rolling mills and factories, and was delivered free of cost.

64,000 cubic yands were delivered and put into the embankment during the year.

REBUILDING RACEWAY NO. 1.

This raceway which carries the waste water from the Lachine canal, is situated in section 7, Windmill Point wharf.

Early in the spring, the tracks leading to the Intercolonial coal towers, were re-

laid in their original position across the rebuilt portion of the raceway.

On June 20, a cave in of considerable dimensions occurred over a part of the raceway built many years ago. The track leading to the Grand Trunk Railway elevator and which was dangerously near the hole, was diverted into a safe position.

Exeavation was made to expose the old covering of the raceway, which was found to be broken and collapsed, and earth, stones and old rimber practically blocked the

raceway. These obstructions were removed and the bottom flooring cleared.

The cribs forming the sides of the raceway and flooring were found to be in good

condition and the work of rebuilding was at once begun.

Bents were built of timber, 9 feet in height, formed of a cap of 12 in. by 12 in. timber, and a sill of the same dimensions, between which were placed posts, also of 12 inch timber set at 18 inch centres. These bents were placed at each side of the raceway against the crib walls, and firmly bolted to the cribs and to the bottom.

A central crib built of 12 in. by 12 in. timber, 5 ft. in width and 9 ft. high, was sunk in the centre of the raceway, well bolted to the bottom and thoroughly filled with

stone and slag.

The covering which was put over this structure was of two thicknesses of timber; first, a cover of 12 in. by 12 in. hemlock and then another of 14 in. thick cedar.

'I' beams 24 in. deep, span the raceway at every 5 ft., with the timbers of the cover fitted tightly up against them on either side.

Work was carried on continuously during the summer.

On Oct. 1st, all the woodwork had been completed and the work of filling was

begun.

The work of re-constructing the front portion of the wharf, left unfinished in 1908, was at once begun, and by December the tracks had been placed in original position, the filling done and the work practically completed, there remaining only some grading to be done.

The two tracks operated by the Grand Trunk Railway which had remained in a temporary position during the reconstruction of this raceway, were re-laid in their original permanent position in December.

WATER SERVICE AND DRAINAGE TO STEEL SHEDS.

A 2 in galvanized iron water pipe with sludge valve and a 6 in vitrified tile drain, were connected with the commissioners' water mains and drains and laid to the upper end of section 35.

FOUNDATION FOR COAL TOWER. M. L. H. & P. CO.

The work of putting in a pile foundation for a coal handling tower for the Montreal Light, Heat & Power Co., was resumed at the end of April. Ten tie rods were put in, securing the foundation to timber anchor piles sunk in the wharf behind.

Cross-ties were put on the piles and heavy caps or sills for carrying rails were put on. The rails were laid, the ground graded and two countersunk mooring posts put in.

The work was completed on May 10.

STEEL SHEDS—CHUTES.

Such of the steel sheds as were not so equipped, were fitted with chutes for the handling of freight from the upper stories.

The work was done by the commissioners early in the spring at the request of the different lessees of the sheds.

The following shows the sheds which were equipped and the number and character of the chutes built.

Shed No. 2.—Two large adjustable chutes on roadway side of shed, inside.

Shed No. 3.—Two large fixed chutes at each end of shed, inside. One outside double chute for loading cars, &c.

Shed No. 4.—Two double adjustable and one single adjustable chutes on roadway side, inside the shed.

Two fixed chutes in centre of shed.

One outside double chute.

Shed No. 5.—Two fixed inside chutes and one outside double chute.

Shed No. 6.—One fixed inside chute and one double outside chute.

Shed No. 7.—Two outside double chutes.

Shed No. 8.—One inside large adjustable chute and two outside double chutes.

Shed No. 9.—One large adjustable chute inside and one double chute outside. Shed No. 10.—One large adjustable chute inside and one chute outside.

Shed No. 11.—Three double adjustable inside chutes. Shed No. 12.—Three double inside fixed chutes.

MAINTENANCE AND REPAIRS. - REVENUE.

The removal of ice from the wharfs.

The quantity of ice left upon the wharfs in the spring of 1909 was comparatively small. The clearing away of the ice from the sites of steamship sheds and ferry boat berths, was begun on April 17 and completed by May 8.

The largest number of men employed on any day between those dates was 127.

Spring cleaning of the wharfs.

Cleaning the wharfs of the winter accumulation of mud and refuse, began on May 3, and by the 8th the high level wharfs and piers were thoroughly cleaned.

Summer cleaning and watering of roadways and wharfs.

The cleaning and watering of the roadways of the wharfs throughout the harbour was kept up all summer.

A systematic cleaning and sweeping of the paved roadways of the shore wharfs and piers, from the canal entrance to, and including the Victoria pier, sec. 20, was

Owing to the improved conditions of the roadways of the shore wharfs and piers, due to paving and improved system it was not necessary to employ the night gang every night.

During the day, men with brooms and barrows collected manure, straw, paper and

other light rubbish, placing it in piles which were afterwards removed.

The plant employed in the cleaning and watering of the wharfs, was as follows:—

Eleven water carts. One double sprinkler.

Two one-horse road scrapers.

One two-horse 'Austin' rotary sweeper.

Carts, barrows, mud hoes, brooms, &c.

The work was in charge of a competent foreman, who was held responsible for keeping the roadways elean, and the work was well done.

Roadway maintenance. Roadway repairs.

As soon as the water had receded from the low level wharfs in the spring, and the ice upon the wharfs had disappeared, the repairing of the macadam roadways was begun and there was a good roadway throughout the harbour by May 8.

The roadways were maintained in good condition throughout the season.

Macadamizing stone.

The stone for macadamizing the roadways of the wharfs in 1909 was from the stock remaining on hand from 1908.

The quantities used during the summer for maintenance were :-

		Tons.
Sections 5 to	10, south	475
" 5 "	10, north	380
	29	
	38	
	46	
.,,		
	Total tons of 2,000 lbs	2.340

Maintenance of harbour railway tracks.

The tracks throughout the harbour, operated by the traffic department, were maintained in good condition all summer by a track foreman and one section gang.

On April 28, the tracks on the low level wharfs had been cleared of ice and snow

by rotary plough, and on April 29, cars from the C. N. Q. Ry. were handled.

Watchmen were, as usual, stationed at the different railway crossings, and standard railway crossing sign posts were put up, to comply with the law.

No accidents occurred at any of the crossings.

A great aid to the work of maintaining the tracks, was the purchase of an up-todate hand car, which not only transported the section men from place to place, but also carried materials and tools, thus saving much time and expense of cartage.

ELECTRIC LIGHTING OF THE HARBOUR.

The lighting of the harbour was continued by the Montreal Light, Heat & Power Co. throughout the summer, under contract.

Lighting commenced on the night of May 3 with 87 lamps, which number was increased to 165 by May 15, and the maximum number, viz.:—183 lamps were burning by June 15. This number remained constant practically throughout the season.

On Nov. 29, all the lamps below the Longueuil ferry were put out of use, and on Dec. 13, the lamps from the Longueuil ferry westward were extinguished except 8 on

the high level wharfs.

On Dec. 27, the lamps at Longueuil ferry were put out of use, and 6 lamps, viz.:—2 on each of the high level piers, were left burning and will continue to do so for the winter.

LIFE SAVING EQUIPMENT.

As soon as possible in the spring, life buoys and their accompanying poles were put in place, and the guard fences and 'Danger' signs put up.

The number of life buoys in 1909 was 132, an increase of 10 over 1908. Everything was in place by May 8.

A general overhauling and repairing of the ladders on the face of the wharfs was

carried out, as soon as the water had fallen sufficiently low in the autumn.

GENERAL REPAIRS TO WHARFS AND WATER FRONT.

Owing to high water in the early part of May, the work of repairing the woodwork of the low level wharfs and piers did not commence until towards June 1.

No heavy repairing was done, with one or two exceptions where the face timbers

had been damaged by the ice shoves.

The top planking of the wharfs, however, wherever necessary, was renewed or repaired and put into usable condition,

HARBOUR BUILDINGS.

A wooden steamship shed in section 19, the property of the commissioners, and which was leased to the Elder-Dempster Co. for the season of 1908, was damaged se-

riously by the ice shove early in spring.

The broken portion of the shed was taken apart and re-erected so far as the material would allow, making a shed 330 ft. in length. The original length was 400 ft. A plank platform 70 ft. in length and 50 ft. wide, (the width of the shed) was laid down at its eastern end, to compensate for the shortening of the shed.

The work of rebuilding the damaged shed was begun on May 1, and completed

on the 8th.

At the eastern and western ends of the commissioners' grain elevator, heavy reinforced concrete blocks were buried in the ground, with counter sunk rings in the top face. The purpose of the blocks was to form anchors to which to attach the tackle for pulling cars.

HARBOUR YARD.

The repairing of the wharf plant and tools of all kinds was done in the commissione rs' yard, Papineau avenue.

The whole of the water carts, road scrapers, sweeper-carts, wagons, 'diables,'

sleighs, &c., were kept in good order, and all painted red and gray.

The picks and other small tools were repaired in the blacksmith shop in the yard, and a large quantity of other smithwork required for wharf work was also done there.

Track jacks, rail benders and any tools which needed machining, were repaired at the commissioners' machine shop.

GENERAL NOTES.

Latrines and drinking troughs.—The latrines of the low level wharfs which were stored away for the winter, were repaired and painted in the early spring, and placed in position for the summer as soon as possible.

All the latrines and drinking troughs, from McGill street to the Rubber Factory,

sec. 27, were connected up and in use by May 3.

The latrine and drinking trough at Windmill Point, and the remaining ones on the low level wharfs, were put into service in quick succession.

When the weather became cold in November, the stand pipes connected with the

latrines for supplying water to water carts, were discontinued and stored.

The troughs and latrines were continued in service for some time longer, and finally the latrines on low level wharfs were disconnected and stored for the winter, and the water shut off from those on high level wharfs.

All the latrines, hose reel stations, offices and shanties upon the wharfs, belonging to the Harbour Commissioners, had a fresh coat of paint of the standard colours, red and gray.

Fires.—On February 11 at 10 p.m., fire broke out in C.P.R. refrigerator car No. 181290. The car was lying at the inshore end of King Edward pier.

The fire was extinguished by the city fire brigade, with water from the commis-

sioners' hydrants on the wharf. The car and contents were slightly damaged.
On April 29, at 9.45 a.m., a small fire occurred in the carpenters' shop at the harbour yard. The fire was discovered before it had made any headway and was at once extinguished with fire buckets. The damage done was slight, consisting of the charring of a partition.

At 8.30 p.m., on May 26, a fire occurred in the upper floor of shed No. 10, King Edward pier, in a large cask of bottles packed in straw. The commissioners' hose reel was called into service as also the city fire brigade. The fire was extinguished quickly and no damage was done to harbour property beyond the discoloration of the ceiling

by smoke.

On Aug. 15, at 2.30 p.m., and again at 5.30 p.m., a fire broke out in a pile of straw in shed No. 3, Alexandra pier. The commissioners' reel from the end of the pier was put into requisition and the fires extinguished. No damage was done to the shed or contents.

On Aug. 15, during the night, a fire occurred in some empty G.T.R. freight cars standing on Mackay pier. The position of the cars was such that no line of hose could reach the fire.

On Friday night, Aug. 27, a fire broke out on the R. & O. Navigation Co's. str.

Prescott, berthed at the outer side of the Victoria pier.

The fire was noticed by the crew of the commissioners' fire tug St. Peter, which was moored at the Mackay pier, at about 10.20, and she immediately proceeded to the scene and had powerful streams playing on the fire before the alarm was sounded calling out the city brigade.

The Prescott was destroyed and the hull sank alongside the wharf. The small wooden sheds on the wharf, the property of the Richelieu & Ontario Navigation Co.,

were also destroyed by fire.

The planking of the face and the top of the wharf were badly charred.

A small fire took place in sec. 31, on Nov. 3. The face of the wooden retaining wall of the C.P.R. high level tracks, was found to be on fire. It was extinguished by

the city fire department. No serious damage was done.

On Friday, Nov. 19, at 6 p.m., a fire occurred in the wire nail factory of the Peck Rolling Mills, Ltd., almost opposite Ogilvie street, on Mill street. The commissioners' fire tug St. Peter was sent over from the Mackay pier, but her services were not availed of. The fire was extinguished by the city fire department. The building was badly burned, the estimated loss being \$15,000.

On Dec. 15, a fire took place in the top story of shed No. 11, in a shanty or storehouse. A telephone alarm was sent in at 3.15 p.m., and a regular alarm from the neare t box at 3.24. The commissioners' apparatus was not used, the fire being put out by the city brigade, with water from harbour hydrants. The only damage to harbour property was to a large rolling door, the warping of some steel work and discoloration from smoke.

The erection of a guard railing along the coping of the Berri street wall, and that of the flood wall, on each side of the footbridge leading to the Victotia pier, was com-

pleted in July.

The gates in the flood wall were all removed during the week of April 15,

giving free access to the wharfs.

The overhead footbridge from Commissioners street to the outer end of Victoria pier, was erected and opened for the use of pedestrians on May 1, and taken down and stored for the winter during the week ending Nov. 14.

All the commissioners' plant, viz.:—section posts, guard fences, mooring posts, &c., on the low level wharfs, were removed in good time in the fall and safely stored for the winter.

J. M. NELSON,
Assistant Engineer.

HARBOUR COMMISSIONERS OF MONTREAL, MONTREAL, December 31, 1909.

F. W. Cowie, Esq.,

Chief Engineer,

Harbour Commissioners of Montreal.

Sir,—For your information and that of the Harbour Commissioners, I beg to submit the following report of the Harbour Commissioners' Elevator No. 1, for the season of 1909.

The past season has been the best since the elevator was placed in commission, showing an increase over the season of 1908, which was the best up to that time, of 2,882,912 bushels, as per the attached statement.

The number of crafts unloaded in 1909 was: -steamers 158, barges 177: making a

total of 335; as against 275 in 1908, an increase of 60 vessels.

Since the last annual report, the conveyor system has been extended over sheds 12-14 and 13-15 on Jacques Cartier pier, adding four more new berths for loading vessels, making a total number of 14 places where vessels can receive grain without leaving their berths, four of which can be loaded at the same time, at an average capacity of 60,000 bushels per hour.

I am pleased to report that everthing in connection with the elevator and conveyor

system has worked in perfect order and given entire satisfaction.

The winter repairs at the elevator consist of overhauling the elevator legs, replacing buckets on same, overhauling and adjusting the machinery, babbitting boxes, replacing wodden blocks in friction clutch, &c. These are only the ordinary repairs that occur in any elevator in active operation.

The largest amount of grain we had in store at any one time during the season

of 1909, was on Monday, June 14, as follows:-

	Bushels.
Wheat	402,389
Oats	292,441
Barley	65,620
Flaxseed	43,832
Corn	5,475
_	
Total	809,757

The shipping bins on that date had still storage room for about 120,000 bushels more.

During the past season there were a few mishaps, but nothing that caused any serious delay.

The whole respectfully submitted.

Yours obediently,

JERE NEHIN, Superintendent.

STATEMENT of Grain received and delivered at Harbour Commissioners' Elevator No. 1, during Season of 1909.

GRAIN RECEIVED.

Kind of Grain.	Number of bushels.	Total.
In store at end of season 1908. Wheat Corn Dats Flaxseed Barley Buckwheat, &c.	8,464,922 181,127 2,113,707 464,287 314,001	146,809
Total received, season 1909		11,544,262
Grand total		11,691,071
GRAIN DELIVERED.		
By conveyor system to vessels By elevator to cars By elevator in bags By elevator to teams	9,266,268 1,232,609 396,372 541,518	
Total delivered, season 1909		11,436,767 254,304
Grand total		11,691,071

HARBOUR COMMISSIONERS,

MONTREAL, January 18, 1910.

DAVID SEATH, Esq., Secretary, Building.

SIR,—I beg to submit my annual report of the operations of the traffic department during 1909.

WINTER OPERATIONS,

During the four months preceding the opening of navigation in 1909, the department was kept in operation by handling the Canadian Pacific Radway Company steamship freight from West St. John, at their sheds on the warf.

This business, while not exceedingly large, furnished the means of retaining in our employ during the whole year the more efficient members of our outside staff, without whom considerable difficulty would be experienced in taking care of the heavy traffic on the opening of navigation. During the short period of the high water in the early part of April, this business was discontinued owing to the ramps being closed, and our men were engaged in coupling up and painting the locomotive and making general preparations for the opening of navigation.

OPENING OF NAVIGATION.

Immediately upon the opening of navigation everything gave promise of a very busy season, and in so far as this department is concerned it proved to be the best since its organization. The month of May eclipsed all former months in car handling—some 500 cars more being received than during the best previous month—and the receipts in June were also larger than those of any month last year.

In the month of May and the early part of June, the Canadian Pacific Railway Company, owing to their cattle barges being out of service, handled all their livestock in cars which were placed by the commissioners' locomotives at the shed doors and the cattle were then driven from the cars to the ships through the sheds.

The number of cars handled in this manner, was 633 in May, and 127 in June,

which explains in part the abnormal receipts during those months.

CARE OF PLANT AND SUPPLIES.

The three locomotives were alternatively sent to the Canadian Pacific Railway Company's Angus Shops to undergo general repairs, and apart from the time occupied in effecting a few minor running repairs by our locomotive foreman on the wharf, they were in commission during the entire season. The distribution of supplies was under the supervision of the storekeeper, who prevented any too promiscuous use of material.

CAR HANDLINGS, ETC.

In car receipts, this year surpassed any previous one in our history, the season of navigation showing an increase of 6,238 cars as compared with last year. There was also a considerable increase in the number of cars loaded and discharged direct into ships or sheds. We handled, in this manner, this year, more than twice as many cars as in 1908, and more than three times the number handled in 1907. It might also be mentioned that the interchange of cars between the Grand Trunk and Canadian Northern Quebec railways evidently found favour with the shippers, as the following will show. The number of cars despatched via the harbour terminals for transfer to the railway companies in 1908 increased by 100 per cent and in 1909 six times as many cars were handled in this manner as in 1907.

This system was also found to be advantageous in the handling of the railway companies' private cars when quick despatch and careful handling were necessary.

On June 30, private car *Victoria* occupied by the Honourable the Minister of Marine and Fisheries and party was handled to section 19 to permit the occupants to board the steamer *Lady Grey*.

ACCIDENTS AND CASUALTIES.

It is pleasing to report that there was no fatal accident on the wharf this year attributable to the railway department, as unfortunately has been the case in former years. A few accidents occurred, however, the most serious of which was that suffered by one of our good employees, Robert Crawford, who July 1, had his hand crushed between two cars necessitating amputation.

After recuperating, Crawford was given employment as gateman, and is still so engaged. There was no unwarranted damage to rolling stock during the year and only

a few inconsequent derailments.

GENERAL NOTES.

As shown in this report, the year just closed was a most successful one for this department, and it is gratifying to observe that the increased volume of traffic was taken care of to the entire satisfaction of all concerned, as is evidenced by the total absence of complaints of any kind.

For this fine result I must thank my staff—in the office and on the wharf—and must acknowledge that my efforts towards the satisfactory accomplishment of the work were

generously seconded by a willing staff.

Yours very truly,

J. VAUGHAN,
Superintendent Railway Terminals.

Harbour Dredging.—Statement showing the number of days worked by each dredge and the quantity dredged at each place in the Harbour of Montreal including dredging in Ship Channel for Government.

	Places at	TIME OF SERVICE.		Quant Dred		Character of	
Number of Dredge.	which dredging was done.	Days.	Total.	Cubic Yards.	Total Yards.	of Material Dredged.	
Spoon Dredge John Kennedy (No. 2)	Sec. 12 to 14, Ship Chan-	1	The second secon	Mon.	,	Transact Chalasasts	
	sec. 12 to 14N, Basin Sec. 33 to 45, Ship Chan-	6		2,700		Trap and Shale rock. Rock, &c. cleaning up	
	nel Shoal	106				Hard-pan, sand and stone	
Super duadre No. 4	Valcan Wharf Sec. 55 to 108 Windmill		174	12,400	133,600	Silt and clay, some rock.	
Spoon dredge No. 4	Point Basin Sec. 5 to 10N Windmill	162				Cleaning bottom.	
	Point Basin	$35\frac{1}{2}$				Trap and shale rock.	
	Shoal Sec. 12 to 14N, Basin Sec. 33 to 45 Ship Chan-					Rock &c., cleaning up.	
	nel Shoal	44		38,700		Hardpan sand and silt.	
	Section 47 Basin	2	178	1,200			
	Grand total		352		233,535		

HARBOUR DREDGING.—Statement showing the number of days worked and the quantity dredged at each place in the Harbour of Montreal in 1909. (The quantities are cubic yards, scow measurement, and the cost includes everything except derrick work.

D1		Time of Service.		NTITY DGED.	Cost Cubic		(1)
Places where Eredges Worked.	Vessels.	Days. Total.	Cubic Yards.	Total.	Each Dredge.	Average	Character of Material Dredged.
					Cents.	Cents.	
Windmill Pt. Basin, Sections 5 to 10S. Sections 5N to 10N	Dredge No. 4	$ \begin{array}{c} 16\frac{1}{2}, \dots, \\ 35\frac{1}{2}, \dots, \\ 52 \end{array} $	9,787	14,287	68:20		Cleaning bottom,
Basin Sections 12N to 14 N	Johu Kennedy Dredge No. 4	6 8 14	$\frac{2,700}{2,734}$	5,434	41 · 35 55 · 01	48.19	Rock, &c, cleaning up.
Ship Channel Shoal, Sec. 123 to 148	John Kennedy Dædge No. 4	1 72 73	900 43,014	43,914	20·67 31·47	31 09	Blasted trap and shale
Ship Channel Shoal, Sections 33 to 35	Dredge No. 4	106 44 ——————————————————	87,600 38,700	126,300	22:51 21:50		rock. Hard pan, sand & stone.
Section 47		2		1,200		31 · 33	
Grand totals		61					Silt and some shale rock.

Harbour Dredging.—Cost of Harbour Dredging Fleet in 1909. (Including all charges for tug, scow and derrick service. Credits for work done outside of regular service not included.)

No. of Donales	Name of Dredge.		Dredges.	Cost	of Tugs.	Cost of	Scows, &c.	Cost of Dredge including Scow and Tug Service.		
Name of Dredge.	Days S Dred	Per day of Dredge.	Total.	Per day of Dredge.	Total.	Per day of Dredge.	Total.	Per day	Total.	
		\$ ets.	S et.	\$ ets.	\$ cts.	\$ cts.	\$ ets.	\$ ets.	\$ ets.	
Dredge John Kennedy Dredge No. 4	174 178		10,864 28 11,461 28				7,938 17 8,118 47		32,377 36 33,469 15	
Totals and averages.	352	63 42	22,325 56	78.02	27,464 31	45.61	16,056 64	187:06	65,846 51	
Floating Derrick employed in handling material dredged. Cost of Harbour Dredging Fleet, proper.								26,447 77 92,294 28		
Drilling and Blasting		0 0							9,869 46	
							102,163 74			
Less, Dredges and Blasting Boat employed at Ship Channel Work for Government							45,681 51			
Balance for	Harl	our Comi	missioners'	Work					56,482 23	

GEO. SMART, Accountant.

SESSIONAL PAPER No. 23

Proportion of materials dredged. Rock. 230 35 Harbour Dredenng—Statement showing cost of Harbour Commissioners' dredging by different dredges, with their proportion of tug and scow service for 1908. Earth. 86 55 Additional cost for unloading by derricks. 5,419 5,419 5,419 28.18 24.23 = Cents. Average cost per cubic yard. 333 Quantity dredged. 233, 535 99,935 133,600 Cubic Yards. Cost per work-ing day of 186 05 90 cts. 3 188 187 G. 352 17.4 178 service. Days. o, Scow service Dredge with and tug and scow cts. 5 36 65,846 51 service. 33,469 Cost. 32, 277 ÷ Proportion of cost. £ 17 16,056 64 1 sundries. 7,938 1 8,118 Proportion of cost. cts. 10 13,576 11 3 Tug Service, 27,464 13,888 Ģ 22,325 56 cts. 3.1 X 33 Dredge Service, Cost. 10,864 11,461 G: Dredge John Kernedy Vessels. Total and averages T OZ

9-10 EDWARD VII., A. 1910 HARBOUR DREDGING—Portion of Cost in 1909, Charged to Dredging Account.

Place were Dredged.	Place where Deposited.	Charged to Dredging Account.		
riace were Dredged.	Trace where Deposited.	Amount.	Total.	
		\$ ets.	\$ ets.	
Windmill Point Basin sec. 5 to 10S	New wharf section 37	1,673 08	1,673 08	
Windmill Point Basin sec. 5N to 10N	Section 71, Vulcan wharf	1,780 53 607 37 662 59 552 16	3,602-65	
Basin Sec. 12 to 14N	Vulcan wharf, sec 71. Dominion park Section 37, New wharf Section 49, Spoil bank	451 39 80 42 442 27 482 48	1,456 56	
Ship Channel Shoal, sec. 12S to 14S	Section 71, Vulcan wharf	1,599 52 246 49 191 70 1,127 18	3,164 89	
Ship Channel Shoal, sec. 33 to 45	Section 49, Spoil bank	1,637 37 4,521 14 124 36 2,675 77	8,958 64	
Basin Sec. 47, Hochelaga	Section 25, New wharf	221 66	221 66	
Vulcan wharf, sec. 71 crib bottoms	Section 71, Vulcan wharf	6.352 89 289 70	6,642 59	
Grand Total dredging			25,720 07	

GEO. SMART, Accountant.

SESSIONAL PAPER No. 23

HARBOUR DREDGING—Cost of portion of Material charged to place where Dredgings were used in 1909.

Place Where Deposited.	Place Where Dredge.	QUANTITY	Half Cost Charged		
race where Deposited.	Trace where Dreuge.	Cubic Yards.	Total Yards.	to Depositing.	
				\$	
Vulcan wharf, section 71	Section 71, vulcan wharf Sections 33 to 45, ship channel	40,600 94,200			
	Sections 12 to 14N., basin Sec. 12 to 14S., ship channel. Section 5N., Windmill Point.	$ \begin{array}{r} 1,684 \\ 35,340 \\ 4,837 \end{array} $			
	City excavations, &c	5,550	182,211	19,747 55	
Dominion park	Sections 12 to 14N., basin Sec. 12 to 14S., ship channel.	300 1,350			
			1,650	326.91	
Spoil bank, section 49	Sections 33 to 45, ship channel Sections 12 to 14N., basin	11,850 1,800			
	Sec. 12 to 14S., ship channel Section 5N., Windmill Point.	1,050 1,650			
	Section 51., Windmin Foint.	1,650	16,350	2,918.93	
Section 37, new wharf	Section 71, new wharf Sections 33 to 45, ship channel	1,800 19,350			
	Sections 33 to 45, ship channel Sections 12 to 14N., basins	1,650			
	Sec. 12 to 14S., ship channel.	6,174			
	Sec. 7 to 8S., Windmill Point Section 5N., Windmill Point.	4,500 1,800			
	rection 51v., which in 1 ohic.	1,000	35,274	6,870.59	
Section 25, new wharf	Section 47, Basin Hochelaga.	1,200			
	Section 5N., Windmill Point	1,500	2,700	773.83	
Road repairs	Sections 33 to 45, ship channel	900	900	124:35	
	Grand Totals		239,085	30,762 16	

Note.—Of the above quantity 26,800 yards was deposited from dump scows and 212,285 yards by derricks.

GEO. SMART, Accountant.

Harbour Dredense-Statement showing particulars of Cost of Working the different Vessels employed in Harbour dredging in 1909.

V ersels,	Repairs and Mainten- ance.	Fuel.	Wages of Crews.	Proportion of Salaries of Staff.	Cost.	Less Credits.	Net Cost.	Total Cost.	Days Cost of Service per day.	Cost per day.
Dredge John Kennedy .	% cts. 4,050 58 4,269 90	#s cts. 1,682 60 1,876 10	\$ cts. 4,555 56 4,710 21	\$ cts. 575 54 605 07	\$ cts 10,864 28 11,461 28	\$2 \$0	\$ cts. 10,864 28 11,461 28	e cts	171	\$ cts. 62 42 64 39
Dipper Dredges-Totals	8,320 48	3,558 70	9,265 77	1,180 61	22,325 56			22,325 56	352	126 81
Floating Derrick No. 1 No. 3 No. 4 No. 5 No. 5	9,900 89 934 63 1,750 95 1,285 42 3,603 59	756 70 1,189 70 561 60 252 00 346 50	2,712 64 3,667 76 2,462 77 1,573 44 1,402 07	622 99 359 11 282 29 191 07 285 65	13,993 22 6,151 20 5,057 61 3,301 93 5,638 81	1,710 00 1,170 00 315 00 4,500 00	13,993 22 4,441 26 3,887 61 2,986 93 1,138 81		05 25 25 25 25 25 25 25 25 25 25 25 25 25	107 64 31 87 38 31 55 96 97 22
Floating Derricks Totals	17,475 48	3,106 50	11,818 68	1,742 11	34,142 77	7,695 00		26,447 77	572	331 00
Tug Alphonse Ravine Robert MacKay Aberdeen St. Peter	1,222 93 2,634 61 2,632 75 1,491 89	2,570 40 3,116 10 2,372 40 1,760 90	3,086 56 3,063 31 2,359 05 3,841 78	422 86 527 09 433 96 427 72	7,302 75 9,341 11 7,798 16 7,522 29	4,500 00	7,302 75 9,341 11 7,798 16 3,022 29		205 204 150 205 205	35 64 51 98 36 20 36 20
Tugs-Totals	7,982 18	9,819 80	12,350 70	1,811 63	31,964 31	4,500 00		27,464 31	765	169 38
Soows and Sundry Plant	15,377 78 4,756 79*	06 089	1,605 12	321 24 326 00	17,309 14 9,869 46	1,252 50		16,056 64 9,869 46	102	92 96
Grand totals Less:—Dredging and blasting for government.	53,912 71	17,165 90	39,146 04	5.386 59	115,611 24	13,447 50		102,163 74 45,681 51	102	92 96
				*				56,482 23		

*Including explosives, \$2,371.81.

HARBOUR DREDGING.—Comparative Cost from 1876 to 1909, inclusive. (The quantities are scow measurement, and the cost includes handling by floating derricks.)

	Years.	Cubic Yards Dredged,	Total Cost.	Cost per Cubic Yard.	Kind of Dredges Employed.
			8	\$ ets.	
	1876 1877 1878 1879 1880 1881	156,082 173,499 211,731 189,609 186,430 170,764	55,462 45,103 48,748 41,006 46,914 54,128	$\begin{array}{c} 35 \frac{35}{100} \\ 26 \\ 23 \\ 21 \frac{63}{100} \\ 25 \frac{160}{160} \\ 31 \frac{63}{100} \end{array}$	
re.	1882	187,339 9,429	53,598 13,254	$\begin{array}{c} 28_{100}^{60} \\ 1.40_{100}^{60} \end{array}$	Spoon dredges and stone-lifters Elevator dredges.
n hei	1002	196,768	66,852	33196	Totals and average.
as give	1883	36,358 6,990	17,956 19,385	$\begin{array}{c} 49 \frac{38}{100} \\ 2.77 \frac{30}{100} \end{array}$	Spoon dredges and stone-lifters Elevator dredges-lifting rock and boulders and clearing up.
ost 2	(43,348	37,341	8614	Totals and average.
Interest and depreciation are not included in cost as given here.	1884	125,648 69,494 57,728 36,993	49,468 28,563 25,772 23,259	$\begin{array}{r} 39_{\frac{37}{000}} \\ 41_{\frac{10}{100}} \\ 44 \\ 62 \end{array}$	Spoon dredges and stone-lifters
not ing	1888	73,150 2,077	36,690 1,333	$\begin{array}{c} 50^{+6}_{100} \\ 64^{+8}_{100} \end{array}$	Elevator dredges.
are	· ·	75,227	38,023	50,54	Totals and average.
siation	1889	205,283 9,420	54,574 2,996	$\begin{array}{c} 26\frac{5.8}{1000} \\ 31\frac{8.0}{1000} \end{array}$	Spoon dredges and stone-lifte Elevator dredge.
pre		214,703	54,570	$26\tfrac{s_1}{100}$	Totals and average.
a de de	1890	186,670	53,674	$28\frac{6.0}{10.0}$	Spoon dredges and stone-lifte
rest a	1891	259,267 43,290	49,571 14,232	$\begin{array}{c} 19_{100}^{+2} \\ 32_{100}^{-7} \end{array}$	Spoon dredges. Elevator dredge.
Inte		302,557	63,803	$21_{1\overline{0}\overline{0}}$	Totals and average.
includes deprectation and every expense except interest.	1892 1893 1894 1895 1896 1897 1898 1899 1900 1901 1902 1903 1904 1904 1905 1906 1507 1508 1909	312,430 496,528 401,938 284,844 456,458 963,131 1,323,871 1,179,726 854,510 810,723 324,187 246,525 257,321 186,873	$\begin{array}{cccccccccccccccccccccccccccccccccccc$	39 10 39 10 3 10 10 10 10 10 10 10 10 10 10 10 10 10	Spoon dredges. """""""""""""""""""""""""""""""""""

STATEMENT showing Expenditure by the Engineering Department for the year ended 31st December, 1909.

EXPENDITURE ON CAPITAL ACCOUNT.

Elevator conveyor galleries, Jacques Cartier pier	\$185,302	00	
New steel sheds (interest not included)	48,496		
New transporters for sheds	19,131	45	
New floating crane (balance)	39,844	27	
Vulcan cement wharf, section 71	99,365	37	
New wharf, sections 36 and 37	31,002	63	
New wharf, sections 24 and 25	4,182	99	
Raceway reconstruction, Windmill Point	16,964	12	
Railway construction	17,518	90	
Harbour extensions and surveys	8,136	69	
Harbour improvement, paving wharfs, &c	19,328	21	
Ship Channel dredging	10,415	20	
Windmill Point Basin dredging	5,275	73	
Windmill Point wharf, filling	1,949	88	
Harbour improvements, dredging basins, North	3,164	89	
Spoil Bank, filling section 49	2,918	93	
New latrines and water service	1,815	31	
Flood wall railing	467	85	
Hochelaga construction, dredging	221	66	
New plant account	1,780	56	
Total expenditure on capital account		\$517,28	2 89

EXPENDITURE ON MAINTENANCE ACCOUNT.

Harbour repairs and railway maintenance	62,002 50
Grain elevator operating expenses	52,344 32
Steel sheds maintenance,	4,310 33
Harbour lighting	8,870 25
Floating crane, operating expenses	2,975 45
Harbour surveys	2,215 26
Fire protection—Tug service	1,628 87
Harbour expenses	300 80
Buoys and beacons	287 87
_	

Total expenditure on maintenance account 134,935 65

Total expenditure by engineering department in 1909... \$652,218 54

T 1909

LIST OF HARBOUR COMMISSIONERS' DREDGING PLANT, 1909.

Control of the Contro	Кепаткъ.		Wooden hull. Steel hull.	Wooden hull	Wooden hull. 1903. Composite hull. Steel hull. "	J wo wooden scows, J raw owooden scows, All wood II wood III III III III III III III III III II
doidw o	Depth to		99			
y teket.	giosqsD f lo	C yards.	1-1-			
	Pressure of Steam.		128	110 110 110 110 110 110	125 125 125 125 130	
	Dia. of Length Pres- cylin of sure of ders. Stroke. Steam	Inches.	188	*****	22 24 24 25 25 25 26 27 27 27 27 27 27 27 27 27 27 27 27 27	
N ES.	Dia. of cylin-ders.	Inches.	16 16	52555	20 10 10 32 16 32 32 32 33 33 33 33 34 35 35 36 37 37 37 37 37 37 37 37 37 37 37 37 37	
Engines.	No. of cylin- ders.		23 63	ବାରୀବାରୀରୀ		
	Kind of Engine.		Horizontal non- condensing.	Horizontal non- condensing,	Vertical non-condensing. Vertical condensing.	Capacity.
						150 150 150 150 150 150 150 150 150
	When Built.		1892)	1899 1892 1892 1892 1895	1875 1900 1895 1899 1905 1897	1876 1878 1878 1878 1891 1891 1892 1900 1900 1900 1900
17	Depth.	Ft. in. over all.	10 3	88 0 88 0 77 6 77 6 77 6 17 6	8 6 6 2 9 0 10 0 12 1 Overall. 3 1	
Hull.	Breadth.	Ft. in. Beam.	36 0 36 0	28822 0 0 0 0 0 0 0 0 0 0 0 0 0 0 0 0 0 0 0	16 1 9 3 18 3 17 6 18 6 18 6 14 0	88888888888888888888888888888888888888
	Length.	Ft. in. over all.	0 0 0 0 0 0 0 0 0 0 0 0 0 0 0 0 0 0 0 0	8777778 8777778 900000	47.8 T 28 E E E E E E E E E E E E E E E E E E	8 8 8 8 8 8 8 8 8 8 8 8 8 8 8 8 8 8 8
DEGREDMENT OF VESCETS	DESCRIPTION OF VESSELS.		Boom Spoon Dredge, J. Kennedy " No. 4	Clam Shell Derrick, No. 1 No. 4 No. 5 No. 5 Drilling and Blasting Boat Tug Boars.	Tug St. Peter " Courrier " Aberdeen " Robt. Markay." " Alphonse Rueine. Testing Boat.	Scows. 1 Plat deck Scow, No. 17. 1

APPENDIX No. 2.

THREE RIVERS HARBOUR COMMISSIONERS' REPORT FOR THE CALENDAR YEAR ENDED DECEMBER 31, 1909.

COMMISSIONERS:

P. A. DROLET, Esq., Chairman.

Jos. L. Fortin, Esq., L. E. Dufresne, Esq.,

P. L. LASSONDE, Esq., L. P. NORMAND, Esq.,

GEORGES BALCER, Secretary.

Notwithstanding the now usual progression and unmistakable healthy condition in nearly every branch of trade and industry in this section of the country, the result of last year's shipping in Three Rivers—although fairly satisfactory—did not by any means, come up to our expectation, nor correspond with our numerous resources, or with the progress noted in other quarters. The continual draining of latter years by the port of Montreal, of our agricultural and dairy products; of part of our lumber, of our pulp and paper, &c., leave but little freight for export in our harbour.-And such abnormal condition may continue, we fear. At all events, until with other ports, we also will have been provided with the necessary improvements, i.e. :-additional wharfaccommodation, more spacious sheds, cold storage plant, &c., for larger ocean traffic. Then the unavoidable change will occur; and this the more striking when direct connection will have been established between the deep water wharfs in Three Rivers and both the two new transcontinental railroads, running only, the Canadian Northern about 20 miles and the Grand Trunk Pacific less than two scores of miles in rear of the city; and on the south shore the Delaware & Hudson Railroad will be completed and an independant connection established between Doucet's Landing and the Intercolonial Railroad, distant only about 12 or 15 miles. Then our legitimate share of the freight from the west and the northwest, as well as from the southindependent of any outside influence—will be able to center in our port and from here

shipped 'directly' to destination.

However, in spite of present drawbacks our ocean traffic is gradually gaining ground. We registered 47 s./s. with 100,000 tons, against 44 s./s. and 86,000 tons in 1908, and only 30 s./s. and 56,000 tons in 1907. Out of this number 26 s./s. carried about 12 million feet lumber against only 12 s./s. and 8 million feet the year before. On the other hand we lost 6 cargoes of coal, which went to Grand'Mère and Shawinigan via Quebec on account of insufficient wharf-accommodation and proper dumping grounds in Three Rivers. The difference was partly made up with additional cargoes of sulphur,

pig iron, clay, &c.

In regard to next season's shipping, prospects at last, commence to look brighter. Although there may not be a very pronounced rise in the price of lumber, the markets of Great Britain—on account of the almost complete stopping of supply for some years past—begin to be depleted to such an extent that fresh stock has to be provided. Our present winter cut, exceeding 5 million logs in the St. Maurice district, had this object partly in view; and if we are rightly informed, our lumber merchants are already preparing for transactions of a quite unusual importance.

As to the coal trade: provided the long desired coal dock in the western section of the harbour will be constructed without delay—the quantity of coal will double at

once. The present supply scarcely meets the demand of two customers, the C. P. R. and the Laurentide Pulp Co., while every other pulp mill and paper mill and industrial establishment in and around the city and along the St. Maurice, constantly increases its demand, not to mention other railroads on the north and the south shores. The same relates to the supply of raw material and other products imported for the

various manufactures, the demand for which is everywhere on the increase.

Our traffic with the United States has been unusually prosperous. Owing to the then unsettled question of tariff reform in the United States in regard to lumber, pulp and paper, and the undisguised threat of the provincial governments to respond with no less drastic measures by regulating the cutting of timber and the export of pulpwood—nearly 1,200 canal boats and barges—exceeding by 25,000 tons the total of our ocean vessels—arrived in our port and out-ports, carrying not less than 100,000 cords of pulpwood and 25 million feet of lumber. If we add lumber and pulpwood carried by rail, the district of Three Rivers alone must have shipped to the United States not less than 150,000 cords of pulpwood, i.e., a quantity sufficient to supply three of the largest of

our pulp and paper mills.

Our local traffic, as a whole, has not varied much. The volume of our transactions, according to the receipts by our railroad and steamship companies, was about the same, if not slightly superior to the volume of former years. But recent complaints show some sort of reaction in certain branches or our trade, traceable, no doubt, to the terrible calamity of 1908, less perhaps, on account of the serious individual losses sustained, than by the unavoidable and forcible upsetting of the ordinary every day life and all and every organization, both civil and commercial. On account of the absence, for rather too long a period, of proper accommodation for strangers, houses and stores being under construction, there being no market and every street blocked with building material—the neighbouring communities took advantage of our distress and retained the customers and visitors who, otherwise, would have come to Three Rivers.

However, annoying as the case may be, such situation can only be temporary, and as soon as spring will have cleared the ground of snow, our city will appear in a far

more advantageous light and regain its former business activity.

GEORGE BALCER,
Secretary.

THREE RIVERS, February 14, 1910.

STATEMENT of Number and Tonnage of Steamers entered inward and outward of the Port and Outports of Three Rivers, for the year 1909.

OCEAN TRAFFIC.-PORT OF THREE RIVERS.

RETURN OF VESSELS IN	WARD.	RETURN OF VESSELS OUTWARD.			
Nationality.	No.	Tous.	Cleared for via:	No.	Tons.
British Norwegian. Danish.	31 10 3 3	70,109 23,505 4,441	Inland ports. Great Britain. Cuba.	34 12 1	73,082 25,630 2,074
Canadian	47	2,631		47	100,680

UNITED STATES TRAFFIC.

	Number.	Tons.
Pert of Three Rivers, United States steam barges. " " canal boats	16 997 166	6,133 101,921 16,732
	1,179	124,796
INLAND TRAFFIC.	,	
Bateaux not registered Schooners and barges. Tugs and steamboats.	131	31,377 32,430
	368	63,807
RECAPITULATION.	, ,	
Ocean traffic United States traffic Inland traffic	1,179 368	100,686 124,796 63,807
Grand total	1,594	289,289

Exclusive of Richelieu and Ontario and other Navigation Co.'s steamers, local craft and market boats.

HARBOUR COMMISSIONERS of Three Rivers.—Receipts and disbursements for the year 1909.

RECEIPTS.	DISBURSEMENTS.
COMMISSIONERS' OFFICE. Tonnage dues\$ 488 24 Harbour dues inwards. 284 77 " outwards 1,069 06 Commutation 1,190 00 Rent of wharfs and moorage\$ 6,079 71 CUSTOM HOUSE. Tonnage dues on vessels\$3,570 89 Harbour dues inwards. 7,223 67 " outwards 3,197 66 Moorage dues	

THREE RIVERS, February 14, 1910.

GEORGE BALCER, Secretary-Treasurer.

APPENDIX No. 3.

REPORT OF THE QUEBEC HARBOUR COMMISSIONERS FOR THE CALENDAR YEAR ENDED DECEMBER 31, 1909.

To the Honourable

L. P. BRODEUR, M.P.,

Minister of Marine and Fisheries, &c., &c., &c., Ottawa.

SIR,—In compliance with the requirements of the Act 61-63 Victoria, Chapter 34 'The Quebec Harbour Commissioners Act' (1899), I have the honour to report as follows on the doings of the Quebec Harbour Commissioners for the year 1909.

CHIEF ENGINEER'S REPORT.

The annexed report (marked 'A') from the chief engineer, Mr. St. Geo. Boswell, conveys information in regard to all matters coming under his charge in connection with the harbour works, and the various additions and reparations made to them, and to the other properties of the commissioners during the year, and the work of securing and deepening a dock wall under contract with Messrs. M. P. & J. T. Davis.

WHARFINGER'S REPORT.

The annual report (marked 'B') from the wharfinger, Mr. P. Flynn, gives the usual information regarding the number of vessels using the Louise docks, goods landed or shipped, and the railway traffic over this portion of the commissioners property during the year 1909.

HARBOUR MASTER'S REPORT.

The annexed report (marked 'C') from the harbour master, Mr. J. C. Sullivan, gives information in regard to the opening and closing of navigation, formation of ice, &c.

PREMISES LEASED.

Renewals of leases for one year have been given to the following tenants with a right of cancellation if any of those properties were required for harbour improvements.

Canadian Pacific Railway Co., oil shed site;—Canadian Import Co., coal yard and 200 feet in inner basin; Madden & Son, coal yard; Nérée Gilbert, coal yard; Quebec Coal Co., coal yard; Quebec & Lake St. John Railway Co., riparian rights; J. B. Renaud & Co., Ltd., lower floor grain elevator; T. E. McLaughlin, wood lots; Joseph Gingras, East India wharf; T. Davidson & Co., store No. 4; Geo. Tanguay, store No. 6; Grand Trunk Railway System, Grand Trunk and Wellington wharfs; E. M. Lennon & Co., stores Nos. 7 and 8; John S. Thom, store No. 10; J. B. E. Letellier, coal bins.

Shed No. 9 has been leased to the Quebec Central Ry. Co., for three years with the same right of cancellation.

REPAIRS TO PROPERTIES.

Careful attention has been paid during the year to the various properties of the commissioners to maintain them, and to keep them in good condition.

Details will be found in the chief engineer's report.

CONTRACT FOR STRENGTHENING AND DEEPENING LOUISE DOCK QUAY WALLS.

This contract has now been completed the final certificate having been given to Messrs. M. P. & J. T. Davis, on September 9.

CONTRACT FOR WATER AND DRAINAGE SYSTEM LOUISE EMBANKMENT.

This contract was awarded to Messrs. Madden & Son in 1908, was completed in 1909, and the system has been established so that the people, and vessels using the docks can now obtain the city water.

CONTRACTS GIVEN IN 1909.

Contracts were awarded in 1909 to Messrs. Madden & Son and W. Sharpe for the construction of a paved roadway with stone sidewalk on the Louise embankment; the St. Lawrence Stevedoring Co., for the foundations for carrying two cantilever coal handling towers, and the planking of a portion of the Louise embankment; to J. H. Gignac Ltd., for the construction of a landing shed on the breakwater extension immediately to the north of the Empress landing shed, and to Messrs. Madden & Son for the foundations for the new roadway which the commissioners decided to have laid down behind the coal-discharging plant at the western end of the embankment.

All these contracts have been completed, and details in regard to them will be

found in the chief engineer's report.

GRAVING DOCK.

On the 3rd of February a delegation of the commissioners and the Shipping Federation of Canada interviewed the Right Honourable the Premier and placed before him the necessity of increased graving dock accommodation, the following memorial being submitted on the part of the Commissioners by their chairman, Mr. J. B Laliberté.

Right Honourable Sir Wilfrid Laurier, Premier.

The reasons for the urgent need of a modern dry dock in Quebec have been so frequently brought before you by the Quebec Harbour Commissioners both by letter and interview that we feel it unnecessary to take up your time repeating them. We venture again to press this matter, and are pleased to say that the Shipping Federation is associated in this appeal, being represented to day by Sir Montagu Allan, and other members of the Shipping Federation.

The federation is formed of the representatives of the most important shipping companies trading in the St. Lawrence with the single exception of the Canadian Pacific Railway Co., and its president, Sir T. G. Shaughnessy, has put himself on record

as recognizing the necessity of a dock at Quebec.

This is, we think, the first occasion on which the representatives of the shipping interests of the two great St. Lawrence ports have been absolutely one in urging a common requirement upon the government. Our joint opinion is, the building of a

permanent up to date graving dock (say 1,000 feet long by 100 feet wide) in Quebec is

an imperative national necessity.

The great improvements made by the government in dredging and lighting the channel are of immense advantage: but until proper dock facilities are provided, the St. Lawrence route will never be looked upon by the owners with the favour it deserves, nor will the trade of Canada get the benefit of the lower insurance rates to which it is entitled. We would jointly urge the above, most strongly on the government, fully appreciating the responsibility we incur in so doing.

At this meeting there were present the Right Honourable the Premier and the Honourable the Minister of Public Works, and following members of Parliament:—Messrs. Parent, Price, Lachance and Carrierepres; representing the Quebec Harbour Commissioners, Mr. J. B. Laliberté, chairman, and Messrs. Macpherson, Tanguay, Dobell, Webster and Thom; representing the Shipping Federation of Canada, Sir Montagu Allan, chairman, and Messrs James Thom, representing White Star—Dominion Line, R. W. Reford, Thompson, Donaldson Line; D. W. Campbell, Elder Dempster Line; J. R. Binning, Manchester Line and Thomas Robb, manager and secretary, Shipping Federation of Canada.

The Premier informed the delegation that he would place their views before his colleagues for their consideration, as he fully recognized the importance of this matter.

The commissioners hope to see this construction soon commenced, either by the government in the interest of the whole Dominion, or by their rendering such assistance in the way of a guarantee of interest as will induce private firms to undertake it.

HARBOUR IMPROVEMENTS.

The principal works of improvements carried out during 1909 have been as follows: Completion by Messrs. M. P. and J. T. Davis of their contracts for deepening and strengthening dock walls inner and outer basins Louise docks.

Completion of Messrs. Madden & Son's contract for installing city water and

drainage.

Completion of contract with Messrs. Madden & Son and W. Sharpe for paved roadway with stone sidewalk.

Completion of contract with Messrs. Madden & Son for foundation for the new

roadway.

Completion of contract with the St. Lawrence Stevedoring Co., for the foundations for carrying two cantilever coal discharging towers.

Completion of contract with same company for planking portion of quay surface

in the inner basin.

Completion of contract with J. H. Gignac, Ltd., for the erection of a landing shed on the breakwater extension.

Laying new lines of railways, diamond crossings, &c., planking front of new landing shed and for receiving coal on breakwater extension, and on docks for a carters' stand.

The extension of shed No. 20 to the line decided on at quay front has been commenced, and will be completed for the opening of navigation 1910.

The completion of the work of the inner and outer basins by Messrs. M. P. & J. T. Davis and of the St. Lawrence front of the breakwater extension wharf will considerably increase the commissioners' facilities for accommodating the trade of the port.

The baggage platform formerly in front of the Immigration building has been removed to a more suitable locality, and the covered way from the breakwater to the same building has been elevated. This has greatly improved the surface facilities on the Louise docks.

Fire alarm boxes have also been placed in suitable localities on the Louise embankment.

INTERVIEWS.

A delegation representing the city, board of trade and commissioners were appointed to proceed to New York to interview the White Star —Dominion line to place before them the advantage of making the harbour of Quebec the terminal for their steamships the Laurentic and Megantic.

Messrs. Geo. Tanguay and John S. Thom. who were accompanied by the chief

engineer, represented the Quebec Harbour Commissioners.

The delegation which consisted of Sir J. Geo. Garneau, representing the city of Quebec, Messrs. Scott, G. E. Amyot, J. M. McCarthy and T. Levasseur, secretary, representing the board of trade, and Messrs. Tanguay and Thom the Quebec Harbour Commissioners had an interview on the 5th April, with Mr. P. A. S. Franklin, vice president of the White Star—Dominion line, and at which meeting were also present a number of the principal officials of the company's staff.

The delegation, placed fully before Mr. Franklin the advantage offered by the harbour of Quebec as a terminal point for their steamships, and that special conditions would be given by the Quebec Harbour Commissioners if Quebec were made the terminus.

Mr. Franklin who received the delegation very cordially stated that he fully recognized the many points that were in Quebec's favour but the first steamers could not be altered as they were scheduled from Montreal; but he would refer everything to Mr. Ismay their president in England.

Mr. Franklin said that he felt much gratified and pleased that Quebec wanted them, and he was sure that the visit of the delegation would do good, and showed that

the authorities were alive to the interests of the port.

On June 9, the commissioners had the honour of having an interview with the premier, who was accompanied by the Hon. R. Lemieux, in regard to certain matters connected with the harbour improvements. The commissioners are pleased to say that their representations were most favourably considered by the right hon. the premier and have since been carried into effect.

On June 21, the commissioners had the pleasure of an interview with the Hon. the Minister of Public Works, at which meeting the following gentlemen were present: Senator Choquette, Geo. Parent, M. P., Jos. Turcotte, M. P., O. Talbot, M. P.,

A. Lachance, M. P., Wm. Price, M. P. and Ernest Roy, M. P.

At this meeting plans of the present and prospective improvements were submitted, and explained to the Honorable the Minister and other gentlemen present. The embankment and breakwater-extension wharf were visited and the work under construction inspected, and the necessity of bringing this work to completion at the earliest date possible pressed upon the minister.

On the Levis side the graving dock was examined and the need of increased

graving dock accommodation brought before the minister.

Returning, the minister made an examination of the wharf accommodation that it is the government's intention to build at Levis and inspected the car ferry steamer of the Quebec & Levis Ferry Co.

ELECTION OF REPRESENTATIVE BY BOARD OF TRADE, LEVIS.

At the meeting of the commissioners held on March 22, a letter was read from the secretary of the board of trade, Levis, stating that at a regular meeting of the council of that board held on the 16th instant, Mr. Cléophas Auger, pilot, Levis, had been elected as the representative of the board to the Quebec Harbour Commissioners to fill the unexpired term of the late Mr. Etienne Dussault.

At this meeting Mr. Auger having taken the oath of office took his seat.

FIRE AT POINT-A-CARCY WHARF.

The commissioners regret to have to have to report that, on the 16th of October a fire which took in the conveyor gallery leading from the marine tower to the Great

Northern elevator swept away almost all the buildings on the wharf. The buildings thus destroyed were the marine tower, conveyor galleries, and the grain elevator the property of the Great Northern Railway Co.; belonging to the Commissioners, the building on the Cross Wall, used as a police station, landing sheds No. 19 and 21, warehouse No. 1, cold store building No. 2, and the annex which contained the machinery to operate cold store and bonded warehouse No. 3. All those properties were partially insured.

The Quebec custom house was also completely gutted by the same fire.

REMOVAL OF CUSTOM HOUSE.

The commissioners have been in communication with the Hon. the Minister of Public Works in regard to the removal of the custom house to a more suitable site, and thus leave this valuable frontage and site for the development of the harbour improvements, and for the accommodation of the lines of the various railway companies. Commission have also had several interviews with the members of the Transcontinental Railway Commission in regard to the advisability of making this site the location of the proposed Union station, No official decision has as yet been arrived at on those matters; but negotiations are still being continued.

ST. JAMES AND ST. PAUL STS.

A deed had been signed with the city in October cancelling the right of way of those streets over the Commissioners, Akkinsons, and East India wharfs, and ceding in return a strip of ground for the widening of Prince of Wales street.

This arrangement will be of value to the commissioners in the proposed construction of improvements along this frontage, and was of little or any value to the city as this passage right of the city has not been used for many years.

EXPENDITURE ON CAPITAL ACCOUNT.

The expenditure on capital account during the year has been \$110,392.40. Particulars of this expenditure will be found in a statement accompanying this report.

Advances have been received from the Dominion government during 1909, in connection with the work of deepening and strengthening dock walls of \$34.187.62.

REVENUE AND EXPENDITURE.

The revenue of the commissioners for the year 1909, has been \$106,848.20, and the expenditure \$106,353.47; leaving a small surplus of \$494.73 over working expenses and interest on bonds.

The fire of October, which destroyed the cold store, bonded store, landing sheds, warehouses, &c., on the Point-à-Carcy wharf has caused a heavy loss of revenue to the Commissioners.

DEATH OF MR. ETIENNE DUSSAULT.

The commissioners have to record with feelings of profoundest regret the death, during the year, of their esteemed colleague, the late Mr. Etienne Dussault, who passed away March 7.

Mr. Dussault was for many years the representative of the board of trade of Levis on the commission, and during his extended term of office, from his intimate knowledge of the shipping, and commercial interests of this port has rendered the commissioners and the community at large most valuable service.

ACTING CHAIRMAN.

During the absence in Europe of the chairman, Mr. J. B. Lalibertè, Mr. Roger LaRue was the presiding officer, having been unanimously elected by the board, acting chairman.

To this report are annexed the various statements conveying the information yearly forwarded to the department in connection with the harbour, as also a complete statement of the commissioners' accounts for the year.

I have the honour to be, sir, Your most obedient servant,

> JAS. WOODS, Secretary Treasurer.

HARBOUR ENGINEER'S OFFICE, QUEBEC, January 3, 1910.

Jas. Woods Esq.,
Secretary-Treasurer,
Harbour Commission,
Quebec.

SIR,—I have the honour to submit herewith, the following, with reference to the various works in connection with the maintenance and improvement of the harbour accommodation, carried out by this department during the past year.

CONTRACT WORK.

The filling and timber work, required to complete the contract for the construction of a new quay front to the Louise embankment, in the wet dock and tidal harbour, was finished early last season; so that these frontages were put into use during the latter part of the season.

WATER AND DRAINAGE.

As noted in the last annual report, a contract for a water and drainage system for the Louise embankment, was awarded to Messrs. Madden & Son. This work was completed last April, in time for the first Empress boats to obtain a supply of city water.

In the early spring, the Canadian Pacific Railway Company, under contract with the Harbour Commission, placed the diamond railway crossings in the tracks leading to the Empress shed, which were required to enable the railway lines leading to the new baggage platform, to be connected with the embankment tracks; the track connections were then put in, and the new baggage platform put into use; the old baggage platform and covered way were then removed, thus restoring the carriage roadway to its original width. To replace the old covered way for immigrants, an elevated covered way has been constructed.

The removal of the baggage platform and covered way, has enabled the commissioners to have the carriage roadway greatly improved. As noted in the last annual report, a supply of paving blocks and Portland cement was secured, and these have now been used for the purpose, a contract for the construction of a paved roadway with stone sidewalk, having been awarded to Messrs Madden & Son and W. Sharpe, the commission supplying the paving blocks, cement, and stone for sidewalk.

This paved roadway has now been completed, from the north end of Dalhousie Street along the Cross Wall and down the Louise embankment to the breakwater, and

from the Cross Wall along the embankment in a westerly direction, to the point at which the roadway is to diverge to the north, in order to provide additional coal accommodation, making a total length of 3,360 lineal feet of completed paved roadway.

The foundation for the new roadway, which the commissioners decided to have laid down behind the coal-discharging plants, at the western end of the embankment, in lieu of the present one, has been prepared for a distance of 700 lin. feet, ready for the paving of this part, which can be gone on with early next spring.

To provide an additional landing-berth for passenger steamships, the commissioners awarded a contract to Mr. J. H. Gignac for the construction of a landing shed 550 feet long and 80 feet wide, to be erected on the breakwater extension, immediately to the north of the Empress shed. This shed was completed on August 20.

At the request of the steamship companies making use of the breakwater extension, large round floating fenders have been placed along this frontage; these buoys were furnished by the Department of Public Works,

Under an agreement with the St. Lawrence Stevedoring Company the commissioners undertook to lay down foundations along 1,000 feet of the quay front, at the western end of the wet dock, on which the stevedoring company might lay tracks. for carrying two travelling cantilever coal handling towers. These foundations and tracks were completed, and the plant put into operation in the early summer of the past season.

DEPARTMENTAL.

A coal platform has been laid down at the northern extremity of the breakwater extension, to take the place of the one formerly in use at the northern end of the Empress shed.

The quay surface, between the new shed on the breakwater extension and the quay front, has been planked: as has also the area at the eastern end of shed No. 20.

The work of extending shed No. 20, as decided upon by the Commissioners, has begun. The sills are now in place, as well as a considerable portion of the floor supports. The three required tracks have also been laid down, and temporarily connected with

The three required tracks have also been laid down, and temporarily connected with the main line. A track has also been laid down along the new quay front in the wet dock, for 1,000 feet in length from the Cross Wall. Two tracks, connected with the main line, have been laid down along the wet dock front, for the use of the St. Lawrence stevedoring plant.

An additional freight track has been placed along the shore side of shed No. 20. The main line has been gone over and put into a thorough state of repair; but owing to the great increase in the weight of the locomotives using this line, the present 56 pound rails will soon have to be replaced by heavier ones.

A track for the reception of cars from the car ferry, has been laid down, connecting

the landing berth at the breakwater with the embankment tracks.

To bring the dock surface up to the required level opposite the break in the old quay wall, some 12,000 cubic yards of filling materials have been deposited where needed.

The Cross Wall shed No. 13 has been raised, and the flooring of this shed, as also the planking between the sheds Nos. 13 and 14, renewed.

The conveyor gallery connected with the grain elevator on the embankment, which was of no further use, has been taken down.

The fire which, on the 16th of October last, destroyed so much of the commissioners' property on the Point-à-Carcy pier, makes it unnecessary to note the work done on this section before that date.

Since the fire, the tidal harbour face, the river face, and the extension, of this pier, where burnt down by the fire, have been rebuilt, and the dock planking has been renewed. The railway tracks have also been repaired and rebuilt, including the two tracks leading to the car ferry landings.

Repairs have been made to the East India, Grand Trunk, Wellington, Atkinson, and Reynar wharfs.

The Cross Wall draw-bridge was operated for the first time the past season, on the 17th of April, and for the last time on December 11th.

The water was retained in the wet dock for the first time on the 29th of April and

for the last time on December 6.

I have the honour to be, sir, Your obedient servant,

> St. GEO. BOSWELL, Chief Engineer.

Quebec, January 2, 1910.

James Woods, Esq.,
Secretary-Treasurer,
Quebec Harbour Commission, Quebec.

SIR,—I have the honour to submit the following with reference to the traffic of the St. Charles docks and wharfs showing the number of vessels, their registered tonnage, amount and description of cargo landed and shipped from the docks during season 1909.

Inwards 314 vessels 1,323,445 tons register.

26,982 tons general cargo.

4,298 " brick.

797 " earthenware.

4,937 " salt.

180 " clay pipes.

4,474 molasses and sugar.

147,757 bituminous coal.

1,100 " coke.

24,553 " bituminous coal (propellers and barges.)

37,333 " anthracite coal.

Outwards 89 vessels 95.006 tons register—

15,219 tons general cargo.

5,531 " pulp and paper.

496 " asbestos.

28.741 P. S. lumber and timber.

LOWER PORT STEAMERS.

Landed 976 tons general cargo. Shipped 2,088 tons general cargo.

GRAIN LANDED BY PROPELLERS AND BARGES

Landed 5,515 tons grain.

TIES LANDED BY SCHOONERS AND BATEAUX.

122,357 pcs railway ties were landed during season.

SAILING SHIPS.

Finland (iron) after loading 904,989 feet of lumber proceeded to sea.

Chs Racine (iron) after loading 523,007 feet of lumber proceeded to sea.

Glenlui (iron) having gone ashore at Rimouski came up to Louise dock. After having been surveyed and found not damaged shipped 18,582 feet lumber and proceeded to sea.

SS. Ocland 1,874 tons used the dock to hold survey found no damage and proceeded to sea.

Nordesjerm used dock to hold survey; -after a temporary repair proceeded to see

SS. Spheroid having gone ashore at Cap La Roche came into the Louise basin discharged a part of her cargo—after making repairs reloaded and proceeded to sea.

There are wintering on Louise dock, lumber, coal, railway ties &c., &c.

During the year spaces were rented at low rates for storage of coal landed and removed from the water front.

The surface traffic has required the employment of 9,078 cars during the season.

There are stored in the different freight sheds, salt, eement, bricks &c., &c.

The Dominion Coal Co., have 12,000 tons of coal stored on the space rented to them.

The Nova Scotia Steel and Coal Co., have 97,000 tons of coal on their space.

During the past season the different mail steamers landed 92,000 passengers at the Immigration station, Louise docks, who were forwarded to their future homes by the different railway companies.

No record has been kept of eabin passengers.

The docks are occupied during winter months by a large number of vessels of various tonnages where they find safe quarters until the opening of navigation.

I have the honour to be, sir,
Your most obedient servant,

P. FLYNN,
Wharfinger.

CONFARATIVE STATEMENT of the number and tonnage of sea-going steamers and sailing vessels with the number of men employed, entered inwards and outwards at Quebec for the years ending on December 31, 1908 and 1909, showing the countries from whence they came and for which they cleared, whether with cargo or in ballast, also distinguishing the countries to which they belonged.

Compiled by Louis C. Lanouettr, of H. M. Customs.

1909.		Men.	17,153	16,909	17,153	16,972 181	17,153	16,418	17,153		16,418 72 315	30
1908 and	1909.	Tons.	536,990	532,164 4,826	536,990	532,391 4,599	536,990	489,965	536,990	!	2,324 21,487 3,645	3,797
mber 31,		Ves-	175	172	175	153	175	136	175		136	
ing Decei		Men.	19,786	19,039	19,786	19,525 261	19,786	19,154 632	19,786		19,154	
years endi	1908.	Tons.	607,780	580,278 27,502	607,780	595,878 11,902	607,780	567,201 40,579	607,780		2,906 16,466	
s for the		Ves- sels.	194	179 15	194	165	194	158	194		158	
Return of vessels outwards for the years ending December 31, 1908 and 1909.			38,224 Total vessels cleared	Vessels with eargoes	Total,	Number of steamers	Total	British vessels.	Total	UNDER WHAT FLAG.	British. French. United States. Norwegian.	German. Russian. Belgian. Holiand.
1909.		Men.	38,224	33,580 4,640	38,224	37,810	38,224	37,000 1,224	38,224		36,952 121 47 238	715 23 26
, 1908 and	1909.	Tons.	1,378,349	1,173,782	1,378,349	1,371,144	1,378,349	1,315,092 63,257	1,378,349		1,311,980 611 315 16,185	38,793 1,590 1,819
mber 31		Ves- sels.	889	292	369	337	369	334	698		332	<u>a</u> ===;
ing Dece		Men.	33,714	29,521 4,193	33,714	33,317	33,714	33,150	33,714		33,150 81 84 182 182 33	56
he years ending December 31, 1908 and 1909.	1908.	Tons.	1,265,827	995,052 270,775	1,265,827	1,252,458	1,265,827	1,226,634	1,265,827		1,236,634 446 1,901 12,017 1,486	1,523
s for the		Ves- sels.	356	266 90	356	316	356	325	356		325 3 7 12 1	: : - :
Return of vessels inwards for the			Total vessels arrived.	Vessels with cargoes	Total	Number of steamers	Total	British vesselsForeign vessels	Total	UNDER WHAT FLAG.	British French United States. Norwegian. Swedish	German Russian Spanish Italian

SESSIONAL PAPER No. 23	8	ESS	1018	NAL	PAP	ER I	No.	23
------------------------	---	-----	------	-----	-----	------	-----	----

SESSI	ONAL PA	APER No. 23	
204	17,153	16,248 194 194 10,22 10,23 10,23 11,153	
14,182	536,990	2003,286 1,021 20,502 20,502 1,334 1,334 1,930	
G	175	171 171 18 8 8 8 8 8 8 8 8 8 8 8 8 8 8 8 8 8 8	
253	19,786	18,033 466 8466 86 86 86 86 33 33 63 63 63 64 64 65 64 65 64 65 65 65 65 66 67 67 67 67 67 67 67 67 67 67 67 67	
19,684	607,780	539,879 16,579 18,479 18,49 2,529 2,236 2,236 11,549 545 607,780	
=======================================	194	86 6 6 6 7 7 7 8 7 8 7 8 7 8 7 8 7 8 7 8	
Italian. Danish. Spanish.	Total	United Kingdom. Newfoundland. Newfoundland. France St. Pierre and Miquelom Belgium. Belgium. Sparmany. Sparmany. Sparmany. Brazil. Brazil. British West Indies. Pertugal. British West Indies. British Possessions, all other (Malta) South America. Gape Colony. Cape Colony. Cape Colony. British Possessions, Africa Australia. Sea Fisheries.	
102	38,224	2, 7, 73, 5 613, 73, 5 182, 9 90, 8 17, 6 4, 6 60, 4 17, 6 4, 6 4, 6 4, 6 4, 6 4, 6 4, 6 4, 6 4	38,224
7,056	1,378,349	1, 136, 731 5, 939 10, 932 4, 405 2, 702 135, 585 31, 718 11, 614 2, 916 2, 055 1, 988 1, 988 1, 338	1,378,349
TT : :	698	18 d	369
140	33,714	27,916 401 133 334 1,848 1,848 1,18 1,525 1,525 1,525 1,525 1,53 1,53 1,53 1,53 1,53 1,53 1,53 1,5	33,714
10,571	1,265,827	1, (11), 53.8 3, 887 1, 172 8, 568 61, 904 1, 133, 655 5, 282 7, 174 7, 317 7, 317 7, 317 1, 249	1,265,827
9 :-	356	89 1 12 89 1 1 1 1 1 1 1 1 1 1 1 1 1 1 1 1 1 1	356
Danish	Total whence arrived,	United Kingdom Newfoundland British West Indies United States Porto Rico. France Germany Holland Germany Norway Italy Span Portugal Brazil. Br	Total

QUEBEC, January 3, 1910.

JAMES WOODS, Esq.,

Secretary-Treasurer,

Quebec Harbour Commissioners, Quebec.

Sir,—I have the honour to submit the following with reference to the harbour of Quebec for the year 1909.

Navigation was open all winter in the harbour.

Tugs were working in the Louise basin up to the 13th December.

The ice bridge at Cap Rouge formed on the 6th January. The ice in the tidal basin broke up on the 2nd April.

SS. Aranmore left the harbour with passengers and general cargo for lower St. Lawrence on the 4th April.

Small sailing schooners arrived in the harbour from lower parishes on the 4th April. Ice bridge at Cap Rouge passed down on the 4th April.

SS. Natashquan left the harbour with passengers and general cargo for the lower St. Lawrence on the 11th April.

SS. Aranmore arrived in the harbour from the lower St. Lawrence with passengers and general cargo on the 13th April.

The Lake St. Peter ice passed down on the 19th April.

The ice in the North channel between the island of Orleans and the mainland broke up on the 19th April.

The ice in the wet dock broke up on the 23rd of April.

SS. Bonavista, first ocean steamer with coal cargo arrived in the harbour on the 21st of April.

The ice in the St. Charles river broke up on the 22nd April. All pontoons were placed in the harbour on the 23rd April.

The first Richelieu and Ontario Navigation Company, Steamer Murray Bay arrived from Montreal on the 25th April and returned on the same date.

First Richelieu and Ontario Navigation Company steamer Tadousac left for the Saguenay on the 27th April.

No ballast was discharged in the harbour during the past season.

SS. Corinthian Allan line first passenger steamer from sea arrived in the harbour on the 29th April.

SS. Hero with coal cargo entered wet dock on the 29th April.

SS. Salacia first freight steamer from sea with general cargo arrived in the harbour on the 30th April.

In addition to the routine work of the harbour and the office five hundred and sixty-eight (568) ocean sea going vessels have been berthed in the Louise docks, breakwater and Point-à-Carey wharfs, also a large number of steam barges, schooners, &c.

The last passenger steamer of the Richelieu and Ontario Navigation Co. St. Irenee

made her last trip to Montreal on the 26th November.

SS. Fornebo last steamer from sea with coal cargo entered wet dock Louise basin on the 1st of December.

SS. Ocland left Louise docks with full cargo of lumber for sea on the 3rd of December.

SS. General Wolfe entered Louise basin from lower St. Lawrence on the 6th December.

Passenger and ferry steamers Canada entered Louise basin from lower St. Lawrence on the 7th of December with freight and passengers.

The ice in the wet dock formed on the 4th of December.

SS. Montcalm left the harbour with passengers and general cargo for the lower St. Lawrence on the 18th of December and returned on the 23rd of December.

The ice on the St. Charles formed on the 19th December.

The ice connecting the island of Orleans and the mainland formed on the 19th

The ice in the tidal basin formed on the 21st December.

Notices have been posted up in suitable localities warning parties from discharging rubbish of any kind in the river and every precaution is being taken to prevent any violation of the regulations of the commissioners in that respect.

> I have the honour to be, sir, Your obedient servant,

> > JAS. C. SULLIVAN, Harbour Master.

	,	9-10 E	OWARD VII., A. 1910
CR.	3,612,802 42 501,393 26 43,380 00 755,000 00 676,552 08		r 31, 1909.
& cts.	350,000 00 400,000 00 3,000 00 54,523 73 622,028 35		s to December 31, ERVEY, Auditors. WOODS, Secretary-Tresurer.
	By Quebec Harbour Debentures. Dominion government for strengthening and deepending dock walls. Receiver General. Quebec Harbour Bonds: 62.63 Victoria, Chap. 34, 6.7 Edward VII., Chap. 36. Interest due January 1. Beach and deep water lots. Profit and loss.	•	We hereby certify that we have examined the books and vouchers of the Quebec Harbour Commissioners to December 31, 1909, alance sheet is correct. J. B. Lebrun, Alex. J. Messer Vey, Auditors. James WOODS, Quebec, January 3, 1910
s cts.	4,367 13 39,582 99 13,493 87 3,019 55 15,419 96 4,161,605 38 16,45 39 15,740 29 15,740 29 15,740 29	15,836 94 1,000 00 1,000 00 1,000 00 10,714 49 264 38 10,714 49 264 38 264 38 10,714 49 5,830 38 4,776 41 5,490 07 3,042 99 101 07 5,587,127 76	oks and vo
S cts.		423,114 56 27,402 52 42,448 58 42,448 58 3,743 21 233,908 31	ned the boo
	debit grantees. deep water lots debit sundries for rent wharfage, &c. ge accounts. lains against the Dominion government, t of Public Works docks and wharfs.	Beynars Elevator and brick building. Strengthening and deepening dock walls: M. P. and J. T. Davis, contracts Nos. 1 and 2. Sundries. Cross Wall bolting Jackscrew's account. Anchor Commissioners lifting dredge. Pile driver. Material on hand. Cash on hand. La Banque Nationale. Tools account. Suspense account. Suspense account. Bills receivable.	We hereby certify that we have exami and the balance sheet is correct. Harbour Commissioners' Office, QUEBEC, January 3, 1910

SESSIONAL PAPER No. 23

STATEMENT OF ASSETS AND LIABILITIES PER BALANCE SHEET OF DATE QUEBEC, DECEMBER 31, 1909.

the contraction of the contracti					
ASSETS.	ets.	& cts.	Liabilities,	\$ cts.	& cts.
Real Estate— St. Charles docks and wharf? Wellington warf Grand Trunk wharf. Atkinson's wharf. East India wharf.	4, 161, 605 38 86,945 39 15,740 26 55, 431 50 48,896 64		Quebec harbour debentures Receiver General. Dominion Government securing and deepening dock walls	3,612,802 42 43,380 00 501,393 26	4,157,575 68
Reynars wharf Elevator and brick building.	9,918 29 40,000 00	4,418,537 46	Quebec harbour bonds, 62-63 Victoria, Chap. 34 Interest due 1st Jan Quebec harbour bonds, 6-7 Edward VII, Chap. 36.	350,000 00 3,000 00 400,000 00	
Deepening and strengthening docks walls—M. I. & J. T. Davis, contracts Nos. 1 and 2 Sundries	423,114 56 27,402 52 42,448 58	492,965 66	Surplus compared as follows— Baach and deep water lots. Profit and loss.	54,523 73 622,028 35	753,000 00° 763,000 00° 676,552 08
Cash— On hand La Banque Nationale.	3,743 21	237,651 52			
In re beach and deep water lots— Capital at debit sundries. Arrears of interest June 24.	31,779 22 7,803 77 797 68	40,380 67			
Rents, wharfage, &c.— Sundries as per balance sheet. Rentals for Nov. and Dec.	13,493 87 2,245 31	15,739 18			
Cold storage accounts. Unsettled claims against Dominion government. Unsettled claims against Dominion government. Comp. of Public Works Commissioners lifting dredge. Material son hand Office furniture. Tools Jack serves. Anchors	ment.	3,019 51 333,947 35 15,419 96 10,714 49 4,776 41 4,367 12 5,490 07 394 87 264 38			

Secretary-Treasurer.

JAS. WOODS,

STATEMENT OF ASSETS AND LIABILITIES PER BALANCE SHEET OF DATE QUEBEC, DECEMBER 31, 1909—Concluded.

cts.		5,587,127 76
B		5,587
cts.		
G)		
LABILITIES.		
& cts.	2,830 38 101 07	5,587,127 76
cts.		5,587,127 76
F)	527 66 2,830 38 101 07	5,587,127 76

J. B. LæBRUN, ALEX. J. MESSERVY,

We hereby certify that we have examined the statement of assets and liabilities of the Quebec Harbour Commissioners, and we

find same in all particulars the true position of the Trust on the 31st of Dec., 1909.

Auditon

The arrears of interest due to the Dominion Government is not indicated in this statement.

Harbour Commissioner's Office, Quebec, Jan. 3, 1910.

CR.

REVENUE AND EXPENDITURE.

ets.	15,224 79 639 70 154 00	6,650 68 930 54 6,479 56	53,556 95 188 05 529 20	22,000 00 494 73	106,818 20
esp.	15	9 9	53	61	106
cts.		: :		::	
⊗					
	By Administration and enginering staff salaries and fees. Legal expenditure. Notarial expenditure. Miscellaneous expenses printing	stationery, advertising, harbour master, generallabour, and other expenses Workmen (inrantee Insurance Cold store expenses Property expenditure, taxes, insu-	rance, repairs, &c, and the mam- tenance of the docks, wharts and stores. Beach and deep water lots. Grain elevator insurance.	12 mos, interest on bonds, 62-63 Victoria, Chap. 34 and 6-7 Ed- ward VII, Chap. 36	
1909	Dec. 31				
& cts.	20.446.98		78,233 45	4,682 36 2,221 12 1,264 99	106,848 20
& cts.	7,734 31 6,137 63 3,619 60 2,954 74	1,904 17 2,060 00 2,383 33 2,393 68	1,200 00 68,352 27		
	Dec. 31 To Tonage dues	Wharf and property earnings— East India wharf Grand Trunk wharf Wellington wharf Atkinson's.	St. Charles docks and wharfs Cold store earnings for 9 months	1999 Interest Seach and deep water lots.	
1900	31				

JAS. WOODS, Secretary Treasurer.

9-10 EDWARD VII., A. 1910 EXPENDITURE ON CAPITAL ACCOUNT DURING YEAR 1909.

	\$	ets.	\$ cts.
1'ools accounts.			123 89
Deepening dock quay walls— Contingencies M. P. & J. T. Davis— Contract No. 1.	6,046 1,117 6,013	7 80	
-			13,177 42
Louise docks capital— North crib work. Paving contact. New planking contract. Foundations for roadway Water & drainage contract. Cantilever towers foundations contract. Extension of shed No. 20. Sundries.	1,418 40,00- 3,190 960 10,283 14,560 3,708 22,950	4 99 0 64 6 20 1 57 6 58 8 90	97,091 09
			110,392 40

JAS. WOODS, Secretary Treasurer.

COMPARATIVE STATEMENT OF THE REVENUE FOR THE YEARS 1908 AND 1909.

	1908.	1909.	Difference,
Tonnage dues. Import " Export " Harbour " Earnings of docks, wharfs and stores. Cold store. Interest. Beach and deep water lots.	\$ cts. 10,006 03 4,928 90 1,939 18 3,475 29 74,439 87 9,043 74 1,715 01 1,209 96 106,757 98	\$ cts. 7,734 31 6,137 63 3,619 60 2,954 74 78,233 45 4,682 36 2,221 12 1,264 99 106,848 20	\$ cts. 2,271 72 1,208 73 1,680 42 520 55 3,793 58 4,361 38 506 11 55 03 90 22

JAS. WOODS, Secretary Treasurer.

Harbour Commissioners' Office. Quebec, January 3, 1910.

Quebec, February 19, 1910.

To the Chairman and Commissioners, Quebec Harbour Commissioners, Quebec.

SIRS,—Your Auditors beg to report that we have examined the entries made in the books of the commission, and find same agree with the vouchers on file, and the balance sheets assets and liabilities are correct representing the position of the trust on the 31st December, 1909.

The secretary, Mr. Woods, places every facility at his disposal to expedite our work

to whom we tender our thanks.

Your obedient servants,

ALEX. J. MESSERVY J. B, LEBRUN,

Auditors.

APPENDIX No. 4.

REPORT OF TORONTO HARBOUR COMMISSIONERS FOR THE YEAR ENDING DECEMBER 31, 1909.

GEN	VERAL BAI	LANCE SHEET.	
Wharf property. Office furniture. Canada Per. and City of Toronto bonds. Cash in Bank of Toronto. Cash in till.	19,000 00 13,852 15	By balance to credit of profit and loss	\$76,366 55
	\$73,366 55		\$76,366 55

We have examined the books and vouchers, and have compared the balance sheet with the said books and vouchers, and we certify the same to be correct, and to represent a true statement of the affairs of the Trust at this date, December 21, 1909,

> S. BRUCE HARMAN, SYDNEY H. JONES,

Auditors.

F. S. SPENCE, Chairman, J. T. MATHEWS, Vice-Chairman, W. H. PEARSON, Board of Trade, GEORGE McMURRICH, Alderman, JOHN DUNN, Alderman,

Harbour Commissioners for year 1908.

COLIN W. POSTLETHWAITE, Harbour Master.

	Profit	AND Loss.	
Dredging. Fire insurance premium. Printing and stationery. Commissioners' fees, &c. Salaries. Lights, buoys and beacons General repairs. Office expenses and rent. Solicitor's account. Deputations to Ottawa. Fidelity Insurance. Written off furniture account. Advertising Balance to credit of profit and loss.	\$6,045 03 17 50 63 62 300 00 2,540 00 428 41 220 34 713 90 40 00 55 25 8 800 16 50 76,366 55	Balance from ledger Canadian Pacific Railway City of Toronto rent Harbour dues Premium and interest. Interest on deposits. Fines for over speed. Rents of boat house sites	\$73,388 8 4,000 0 2,000 0 6,382 9 731 3 317 0 40 0 5 9

Audited and found correct.

Toronto, January 5, 1910.

S. BRUCE HARMAN, SYDNEY H. JONES,

Auditors.

RECEIPTS AND EXPENDITURE.

Receipts.		Expenditure.		
Cash in bank, January, 1909 Cash in till, January, 1909 Canadian Pacific Railway Co City of Toronto. Harbour dues Interest on bonds Interest on deposits Fines Rent of boat house site. Refund account dredging City allowance per cent, buoys	\$10,807 75 19 47 4,000 00 2,000 00 6,446 21 731 32 317 00 40 00 5 00 263 54 100 00	Dredging Lights, buoys and beacons Refund of harbour dues. Fire insurance premiums. Printing and stationery. Commissioners' fees, &c. Salaries. General repairs. Office expenses and rent. Solicitors' account. Deputation to Ottawa. Fidelity insurance. Advertising, Ashbridge's bay. Cash in Bank of Toronto and till	\$ 6,308 528 63 17 63 300 2,540 220 713 40 55 8 16 13,854	$\begin{array}{c} 41 \\ 25 \\ 50 \\ 62 \\ 00 \\ 00 \\ 34 \\ 90 \\ 00 \\ 00 \\ 00 \\ 50 \end{array}$
	\$24,730 29		\$24,730	29

Audited and found correct.

S. BRUCE HARMAN, SYDNEY H. JONES,

Toronto, Jan. 5, 1910.

Auditors.

COMPARATIVE STATEMENT.

Goods arrived at the Port of Toronto during years 1908-9.

Description of goods.	1908.	1909.
General marchandise tons Coal " Lake stone toise Fruit	41,939 148,915 5,038 1,944 19,309 207,194 338,000 125,600 208 7,481 96,476	64,809 123,373 7,174 92 9,611 288,680 396,000 700 242 4,249 68,384

FIFTY-NINTH ANNUAL REPORT.

To the Commissioners of the Harbour of Toronto:

GENTLEMEN,—I have the honour to submit my report for the year 1909.

The harbour was clear of ice on the 27th March, having been frozen over 79 days, or 18 days longer than for the year 1908.

The first vessel to arrive was the Maple Leaf, Captain R. Goldring, with a cargo of lake stone. She arrived on March 31st. The last arrival was the steam barge Glenellah, Captain G. MacKay, with a cargo of soft coal from Erie, on the 18th December.

The number of vessels arriving at the port for the year is 2,939, a falling off of 492 vessels, when compared with the arrivals of 1908.

Below is a comparative statement of arrivals and tonnage:-

•	1908.	1909.	Decrease.	Increase.	Ton	nage.
					1908	1909
Propellers	572	518		54 \	239,032	287,314
Steamers	2,327	2,064		263	1,289,032	1,152,389
Sailing Craft	531	359		175	61,674	40,589
	3,430	2,939		492	1,521,165	1,480,293

The year commenced with a cash balance of		
Total for year Expenses for the year amount to		
Leaving a cash balance of	\$13,854	95

The coal receipts by vessel for the year are as follows: Anthracite, 94,368 tons; bituminous, 29,006 tons; in all, 123,374 tons; a shortage from last year of 25,304 tons, owing entirely to the Electric Light Company obtaining their power from Niagara instead of running dynamos by steam power at their Toronto plant.

The total amount of coal imported into Toronto last year by both rail and vessel, per government returns, is as follows: Anthracite, 573,427 tons; bituminous, 558,301

tons; in all, 1 131,728 tons, or 90,864 tons less than in 1908.

Notwithstanding the deficiency in coal receipts, the harbour dues are slightly in advance of last year, which is attributable to the increase in general merchandise and fruit brought into the city by water.

The highest water for the year was 29½ inches above zero, on the 27th May; the lowest water was on the 11th December, when the gauge touched zero; the mean for

the year is 13 inches above zero, an average record.

Owing to the unusual high water which prevailed last year, there was little dredging required in the harbour; the result is that this year has to bear the burthen of two years' dredging, added to which a fierce storm from the south-west, on April, 7, 8, brought large quantities of sand into the Queen's Wharf channel, rendering extensive dredging at that point unavoidable.

The lamps were lighted for the first time on March 31st, and were discontinued on

the 15th December.

The harbour buoys were placed out on March 31, and taken up on December 15.

There are 107 vessels of various descriptions wintering here this season, viz.:—8 passenger steamers, 9 propellers, 9 tugs, 4 sailing craft, 3 tow barges, 10 ferry steamers, 30 pleasure sailing yachts, 5 dredges, 4 steam cranes, and 18 dump and flat scows, representing about 20,042 net tons register.

Dredging was done at the following localities, the contractors, Messrs. Randolph

MacDonald & Co., giving every satisfaction:

At Queen's wharf	2,921	cubic	yards.
At Princess street	5,142	66	"
At Church street	2,828	66	66
At West Market street		66	6.6
At Scott street	2,196	66	66
At Crown Coal Co.'s dock	441	44	66
_			
1	6 846	44	66

Mr. J. G. Sing, government engineer in charge, reports as follows: During the past year extensive repairs have been undertaken at the eastern entrance. The superstructure of the northern 1,600 feet of the west pier has been renewed in concrete and is a particularly fine piece of work.

The work of constructing the new western channel has been carried on diligently by the contractor since its inception, and will probably be entirely completed by the fall of 1910. The crib-work of the southern pier, 2,500 feet long, is completed, and 700 feet of crib-work with part of the concrete superstructure of the north pier, is also in place. Incidental to this work some fifty acres of new land has been made by the

hydraulic dredge required for the purpose.

The Department of Marine and Fisheries let a contract last fall for the erection of a life saving station, and the same was completed in November. It is a frame building, 20 feet by 36 feet, with a long runway in front, built on piles and fitted with rollers, &c., for launching and hauling in the lifeboat. It is situated 200 feet south of the east end of the south pier.

It may be remarked that the gas pipe to the island was placed across the channel in a trench cut out of the solid rock, 27 feet below zero, so as to be safe from interrup-

tion should the channel be deepened in the future to upwards of 25 feet.

The 1,500 feet extension to the breakwater on the south shore of the island was completed last fall. It consists of close piling, backed up with very large stones reaching to top of piling and extending backwards from six to twenty feet, and six concrete groynes, founded on crib-work, and protected by large stone talus, spaced at 300 feet intervals. The groynes are placed at right angles to the piling and are 60 feet long by from 12 to 16 feet high.

Mr. R. F. Stupart, Director of the Toronto Observatory, reported as follows:

The display of storm signals for the lakes for the season of 1909 was resumed on April 21, and discontinued after December 7. During this period signals were displayed at the eastern gap and at the Queen's wharf on eighteen different occasions, and in every instance but one, if storms were not always felt in Toronto harbour, ports on Lake Ontario reported a gale to have occurred within such a distance that vessels leaving Toronto would have encountered it. November was not nearly so stormy as in 1908, but during the last half of the month two very heavy gales were experienced. December was a month of many severe gales, which were rendered particularly dangerous by the great cold accompanying them.

The precipitation for the year was: rain fall 26.01 inches; and snow reduced to

water, 6.91 inches; in all, 32.92 inches; being $3\frac{1}{2}$ inches more than in 1908.

I have the honour to be, Gentlemen,

Your obedient servant,

COLIN W. POSTLETHWAITE,

Harbour Master.

COMPARATIVE STATEMENT.

Receipts and Expenditure for the years 1907-8-9.

RECEIPTS.					Expenditu	RE.	
	1907.	1908.	1909.		1907.	1908.	1909.
Can. Pacific Railway City of Toronto Harbour dues Interest on bonds. Interest on deposits WaterWorks Dept, Fines—Speed by law	\$ cts. 4,000 00 7,030 96 557 20 216 50 100 00 		317 00 100 00 40 00	Solicitors' fees Deputation to Ottawa. Fire insurance Commissioner's and auditor's Fees. Lights, buoys and beacons. General repairs. Printing and stationery. Dredging. Office expenses and rent. Salaries. Valuator's fee Sundries.	5 00 300 00 109 70 750 31 46 85 3,659 95 886 32 2,540 00	45 90 500 00 472 20 907 43 49 00 1,033 48 526 29 2,540 00 110 00	\$ cts. 40 00 55 25 17 50 300 00 548 41 220 34 63 62 6,308 57 713 90 2,540 00 87 75 10,875 34

APPENDIX No. 5.

REPORT OF THE PICTOU, N.S., HARBOUR COMMISSIONERS FOR THE CALENDAR YEAR ENDED DECEMBER 31, 1909.

Pictou, N.S., January 19, 1910.

STATEMENT OF HARBOUR DUES ACCOUNT FOR THE YEAR ENDING DECEMBER 31, 1909.

Receipts.	\$ cts.	\$ cts.
Balance in Bank of Nova Scotia, December 31,1908	125 00 736 29	861 29
Disbursements,		
Salary of Harbour Master year 1909. Credit of Harbour Commissioners, December 31, 1909. Balance on hand December 31, 1909.	$\begin{array}{ccc} 300 & 00 \\ 436 & 29 \\ 125 & 00 \end{array}$	861 29

R. P. FRASER, Collector of Customs.

Pictou, N.S., December 31, 1909.

Pictou, N.S., December 31, 1909.

THE PICTOU Harbour Commissioners in account with Henry G. Ives, Secretary

	Dr.	\$ cts.	\$ ets
lan. 29 To	J. T. McKay repairing buoy chains	3 25	
April 8	New Glasgow Commissioners' expenses	10 00	
23	Painting buoys	5 00	
Jay 22	S.S. Hiawatha, putting out buoys	30 00	
11 22	Wm. McLeod, bushing channel to East river	12 00	
11 23	Wm. Fraser account 1908 and bushing West river	10 00	
une 22	Printing rules and regulations	9 00	
nly 14	Joe Graham, deputy harbour master	25/00	
11 21	John U. Ross	10 00	
lug 24	Repairing crane	93 11	
28	Printing Receipts	7 50	
Vov. 4	Rod. Graham, bushing East river	30 00 1	
)ec. 10	Taking in buoys	30 00	
10	Wm. McLean per contract	6 00	
11 27	W. B. Ives	10 00	
27	Scretary's salary	100 00	
27	Balance in Bank of Nova Scotia	832 73	
			1,223 59
1909.	('r.		
1 D		539 44	
	balance per account		
April 29	Dredge Northumberland	5 00	
une 28	Collector of Customs for dues 1908	242 86	
)ec. 31	11 11 11 1909	436 29	1 009 50
1910.		-	1,223 59
	balance in Bank of Nova Scotia		832 73

HENRY G. IVES,

Correct.

J. R. Brown, Chairman.

D. A. BARRY, Commissioner.

 $23 - 6\frac{1}{2}$

Secretary.

IMPORTS by water	at the port	of Pictou,	N.S.,	from	foreign	countries	for	fiscal	year
ending March					_				

Rough Granite	Quantity. 360 tons	Value. \$509
Sand	315 "	504
Hard coal	169 "	757
Fertilizers	436 "	9,807
Total		\$11,577

Exports by water at the port of Pictou, N.S., to foreign countries for fiscal year ending March 31, 1910.

	Quantity.	Value.
Spruce deals	4,871,251 sup. ft.	\$68,721
Coal	1,412 tons.	3,888
General cargo		6,263

Vessels reported inward from foreign countries for fiscal year ending March 31, 1910.

Number of vessels .	 	 14
Tonnage		

Outward.

Number of vessels.	 	 9
		10,066 tons.

Vessels reported outwards, coast-wise, for fiscal year ending March 31, 1910.

Tc	tal	 	204,295	

VESSELS reported inwards, coast-wise, for fiscal year, ending March 31, 1910.

	883		
r	l'otal	 206,367	66

APPENDIX No. 6.

REPORT OF THE HARBOUR COMMISSIONERS OF NORTH SYDNEY, N.S., FOR THE CALENDAR YEAR ENDED DECEMBER 31, 1909.

NORTH SYDNEY, N.S., January 18, 1910.

G. J. Desbarats, Esq.,
Deputy Minister of Marine and Fisheries,
Ottawa.

SIR,—The Harbour Commissioners beg to hand you herewith inclosed statement of receipts and expenditures for the year ending December 31, 1909, also list of shipping that entered at the ports of the Sydneys during 1909, and quantity of coal, &c., shipped.

Your obedient servant,

WM. HACKETT, Secretary.

9-10 EDWARD VII., A. 1910

STATEMENT OF RECEIPTS AND EXPENDITURES FOR THE YEAR ENDING DECEMBER 31, 1909.

1909.	Receipts.	\$ cts.	1909.	Expenditures.	\$ cts.
Jan. 1 April 2 June 2 " 4 July 3 " 28 " Coct. 29 Oct. 29 " 10 " 31	Amount on hand	554 14 90 00 80 88 102 37 571 96 646 27 566 15 576 01 558 88 506 80 641 04 4,894 50 1,848 36	April 21. May 22. " 22. June 10. July 2. " 10. " 14. " 17. " 17. Aug. 7. " 14. " 18. " 21. " 25. Sept. 4. " 14. " 16. " 16. " 29. Oct. 7. " 11. " 30. " 30. Nov. 12. " 27. " 30. Dec. 2. " 11. " 27. " 31. " 31.	Joseph Shean, harb, master Acct. Bertram property P. J. McDonald Boat davits for hr. master Wm. Perry. P. J. McDonald Labour acct. per hr. master M. W. Lawlor Labour Bertram property. George Lawley, acct. logs. P. J. McDonald Labour, hr. master order Truckage Joseph Shean, hr. master Labour, breakwater B. Andrews, trucking logs Labour, per hr. master order M. W. Lawlor Labour, per hr. master order M. W. Lawlor McDonald McDonald McDonald Acct. Bertram property Labour, breakwater P. J. McDonald Acct. Bertram property Labour, breakwater P. J. McDonald Labour, per hr. master order P. J. McDonald Labour, breakwater Bent & Cohoon P. J. McDonald Labour, breakwater P. J. McDonald Labour, breakwater P. J. McDonald Labour, breakwater P. J. McDonald McDonald Labour, breakwater P. J. McDonald McDonald McDonald W. Lawlor W. Lawlor W. Lawlor W. Hackett Rent	32 00 50 00 175 00 69 00 85 00 6 00 7 25 93 00 7 50 90 23 60 50 00 7 50 90 15 00 15 00 15 00 15 00 17 50 24 00 15 00 17 50 24 00 17 50 25 00 17 50 27 78 17 75 27 78 27

PETER J. McDONALD, M. W. LAWLOR, WM. HACKETT,

Harbour Commissioners.

NORTH SYDNEY, C.B., January 18, 1910.

LIST OF SHIPPING AND REGISTERED TONNAGE ARRIVING AT THE PORTS OF THE SYDNEYS DURING 1909.

There was an increase of about 170,000 tons over 1908, notwithstanding the fact that nearly half the men employed by the Dominion Coal Company were out on strike during the last half of the year, which caused a big reduction in the quantity of coal that this company would otherwise have shipped.

	No.	Tonnage.
Ocean steamers.	983	1,277,907
Coasting steamers	196	49,072
Barques	5	3,666
Barkentines	4	966
Brigantines	29	4,478
Schooners	1,008	57,030
	2,225	1,393,619
Navigated by 68,875 men.		
Coal shipments:		
Dominion Coal Co., Ltd., from International	pier,	
Sydney	1	,260,000 tons.
Nova Scotia Steel and Coal Co., Ltd., North Syc	lney.	524,064 "
Received by Nova Scotia Steel and Coal Co., Ltd.:		
Wabana ore		101,357 tons.
Porman ore		9,482 "
Narvik ore		5,429 "
Received by Dominion Iron and Steel Co., Ltd.:		
Ore from Wabana		530,605 tons.
other sources		14,764 "
Limestone, Marble mountain		212,827 "
Coal		99,202 "
General cargo		31,315 "
Shipments by Dominion Iron and Steel Co., Ltd.:		
		77.401.4ama
Rails		77,401 tons.
Sulphate ammonia		1,000
Pitch, &c		9,817 "

WM. HACKETT, Secretary.

APPENDIX No. 7.

REPORT OF BELLEVILLE HARBOUR COMMISSIONERS FOR THE YEAR ENDING DECEMBER 31, 1909.

Belleville, December 23, 1909.

To the Honourable,

The Minister of Marine and Fisheries, Ottawa, Canada.

SIR,—Inclosed please find harbour master's report for 1909. Also statement of the Harbour Commissioners for same year.

You will see by this that the sinking fund is well provided for, the second year's amount being placed to its credit.

I remain, dear sir,

Very truly yours,

DAVID PRICE, Chairman.

Belleville, December 15, 1909.

To the Honourable,

The Minister of Marine and Fisheries, Ottawa, Canada.

SIR—The undersigned harbour master of the city of Belleville begs to submit the following report for the year 1909:—

Navigation opened April 8 in Belleville harbour and closed December 10.

Imports—				
583,000 ft. of lumber \$	29			
15,536 tons of coal	1,553	60		
$857\frac{1}{2}$ tons merchandise	85	75		
79 tons hay	7	90		
66 cords of wood	3	30		
250 posts		31		
20 tons of sand	1	20		
10 tons of cement	1	00		
		\$	1,682	21
Exports—				
1,501½ tons merchandise	150	15		
857½ tons cheese	85	75		
77,000 tons shingles	2	31		
,	. — — —		238	21
		3	1,920	42
Expense			,	55
			3 007	0.7
Banked		\$	1,897	87

All of which is respectfully submitted.

I have the honour to be, sir, Your obedient servant,

SYD. VANDERWOORT,

Harbour Master, Belleville, Ont.

DAVID PRICE,

Chairman Harbour Commission.

REPORT of the Belleville Harbour Commissioners for the year 1909.

	Receipts.	Expenditure
	receipts.	Expenditure
	\$ ets.	S ets.
To cash in bank January 1, 1909. " deposited during year by Harbour Commissioners	1,124 16 1,897 87	
disbursed out of harbour dues.	27 02 31 59	
	3,080 64	
Expenditures.		
Paid city rent		3 00
salaries rebate on coal.		
" interest on coupous.		
deposited in Sinking fund		645 19
placing and storing buoys		12 00
printing and sundry expenses		$\frac{18}{762} \frac{30}{02}$
packing revetment walf and repairing park wall. Balance in bank as per book		388 63
	3,080 64	3,080,64
RECAPITULATION.		
Cash deposited in Sinking fund (re debentures) as per bank book		2,186 84 388 63

The above is a correct statement to the best of our belief, of all moneys received and expended by the Belleville Harbour Board for the year 1909.

P. CARMAN.

DAVID PRICE, Chairman.

APPENDIX No. 8.

REPORT OF THE ANNAPOLIS ROYAL PORT WARDEN FOR THE YEAR ENDING DECEMBER 31, 1909.

PORT OF ANNAPOLIS ROYAL, N.S., January 6, 1910.

The Honourable
The Minister of Marine and Fisheries,
Ottawa.

SIR,—I have the honour to report to you that I have not been called upon to perform any services as port warden; neither have I received any fees nor paid out any moneys during the year, ending December 31, 1909.

I have the honour to be, sir, Your obedient servant,

JOSEPH MELANSON,

Port Warden.

APPENDIX No. 9.

REPORT OF THE PORT WARDEN AT CHATHAM, N.B., FOR THE YEAR ENDING DECEMBER 31, 1909.

PORT OF CHATHAM, N.B, December 27, 1909.

Deputy Minister of Marine and Fisheries, Ottawa.

Sir,—I have not held a survey this year. The shipping for the year was light. We had an exceptionally late year for navigation as the river was open till the night of December 24, when it frozen all over.

I remain, your obedient servant,

GEORGE T. TAIT,

Port Warden.

APPENDIX No. 10.

REPORT OF THE PORT WARDEN AT HALIFAX, N.S., FOR THE YEAR ENDING DECEMBER 31, 1909.

HALIFAX, N.S., January 1, 1910.

G. J. Desbarats, Esq.
Deputy Minister of Marine and Fisheries,
Ottawa, Canada.

SIR,—I have the honour to submit my report for the year ending December 31, 1909, accompanied by a statement in duplicate, of the receipts and expenditures during that period.

Surveys have been held on twenty-two steamers and eleven schooners which

arrived at this port in a damaged condition during the year.

The necessary repairs have been made to the vessels, and those of them bound to other ports with their cargoes proceeded to their destination, where all of them (except SS. Corinthian, which sailed on December 25) have arrived safely.

I have the honour to be, sir, Your most obedient servant,

> NEIL HALL, Port Warden.

RECEIPTS AND EXPENDITURES OF THE PORT WARDEN AT HALIFAX, N.S., FROM JANUARY 1, 1909, TO DECEMBER 31, 1909.

Date.	Receipts.	Amount.	Date.	Expenditures.	Amount.
1909.				By amount paid assistants, office expenses, &c	1,239 04

I hereby certify that the above is a true and correct statement of the receipts and expenditures of the port warden at Halifax, N.S. from January 1, 1909, to December 31, 1909.

NEIL HALL,

Port Warden.

APFENDIX

PORT WARDEN'S REPORT OF

G. J. Desbarats, Esq., Acting Deputy Minister of Marine and Fisherics, Ottawa, Ont.

Sir,-I have the honour to submit herewith my annual report of the port warden's

Date.	Vessel's Name.	Master's Name.	Register. Tonage.	Cargo.
1909				
an. 4. 8	SS. Indian Monarch	Dakers	2,818	Steel rails
11 7.	Falco	Hansen	1,376	Pitch in bulk
n 9.	Fridshjof Nansen	Mediel	2,094	Steel rails
Apr. 22.	Aquila	Andersen	1,407	Pitch in bulk
day 3.	Janeta	Hendry	2,778	Steel rails
11 19.	Francisco Ciampo	Marsea	2,338	Grain
11 26.	Djerv	Humniel	959	Steel rails
31.	Stormount General Consul Pallisen	Christensen	1,230 1,350	Deals
une 2.	Nordstjernen	Bulmann	1,338	Pulp
7.		Geromitich	2,416	Deals
7.		Griffiths	2,040	Lumber.
11 10.	Hercules	Bjerck	2,439	Steel rails
п 14.	Milton	Egan	2,094	Deals
11 15.	Glenmount	Wood	1,240	Steel rails
n 19.	Westmount	Milligan	1,271	
11 24.	Fairmount	Telfer	1,184	H
0 24.		Hughes	2,475	Deals
uly 5.	Belford	Marshall	$\frac{2.076}{1.924}$	п
11 15.		Perckey McMaster	1,924	Steel rails
lug 2.		Hagelhert	2,397	Deals.
u 3.	Glenmount	Wood	1,240	Steel rails
11 4.		Fluge	1,443	Deals
11 7.		Telfer	1,184	Steel rails.
11 17.	Icanura	Johnson	2,786	Lumber
11 26.	Stormount	McMaster	1,230	Steel rails
n 30.	Belle of Spain	Minister	2,741	
30.	Arkunsas	Petersen	2,381	Deals
ept. 6.	Dageid	Wood	788	Sulphate of ammonia
n 13.	Glenmount	Upton	1,246 $1,711$	TonsLumber.
11 25.	Ole Bull	Upton Wilhelmsen	1,041	Deals.
et. 6.	Ceylon	Wolven	1,454	Pitch in bulk
11 6.	Carleton	Smith	830	Steel rails
n 6.		Olsen	1,174	Deals
11 6.]	Stormount	McMaster	1,230	Steel rails
11 14.	Glenmount	Wood	1,246	
ec. 4.	Tropea	Barber	3,054	
11 4.	Nordstjernen	Hagelberg	1,338	Pulp
11 6.	Ocland	Brusi	1,879	Deals
" 17. " 20.		Stranger	1,354	Pitch
11 25.	Cape Breton	Tudor	2,501 695	Steel rails

I hereby certify that the above is a true and correct record of vessels and tonnage entered and Dated at Sydney, N.S., this 31st day of December, 1909.

No. 11.

INTERNATIONAL PIER.

Sydney, N.S, January 9, 1910.

office, International pier, Sydney, N.S., for the year ending December 31, 1909.

Your obedient servant,

NELSON H. TOWNSEND, Port Warden.

			DR	AFT.				
Place from.	Place to.	Fo	or- rd.	A	ft.	Free Board.	Mean Draft.	Amount
tt	Sydney, N.S. Wales Genoa, Italy Kurachi, British India Antwerp, Bel Sydney, N.S. Wales.	ft, 24 20 21 20 23	in. 0 0 8\frac{1}{2} 8 0	ft. 24 20 21 20 23	in. 0 0 8\frac{1}{2} 8 7	ft. in. $ \begin{array}{ccc} 0 & 6\frac{3}{4} \\ 0 & 7\frac{1}{2} \\ \vdots \\ 5 & 6 \end{array} $	21 8 20 8	\$ cts. 8 00 8 00 8 00 8 00 8 00 8 00
Montreal Sydney, N.S. Chatham, N.B. Chicoutimi Que Nelson, N.B. Campbellton, N.B. Sydney, N.S. New Mills, N.B.	Tyne Dock Grimsby, G.B. Montreal. Preston, Eng Rouen, France. Dublin, Ireland. Bnenos Ayres. Prince Rupert	23 17 18 20 18 20 20 25 20	5 3 3 3 6 0 6 3 3	29 24 19 20 20 20 21 20 25 20	3 9 2 9 0 6 6 9 9	4 1 5 6 8 3	23 10 17 6 20 6 19 3 20 9 25 6	8 00 8 00 8 00 8 00 8 00 8 00 8 00 8 00
Sydney, N.S. " Miramichi Richmond. P.Q. Barrachois, P.Q. Sydney, N.S. Rimouski, P.Q.	Montreal. "Belfast. Sharpness Manchester	18 17 17 22 19 19 18 22	3 6 5 4 6 10 3 6	20 18 18 23 21 19 20 22	0 6 9 3 5 10 2 6	$\begin{array}{cccccccccccccccccccccccccccccccccccc$		8 00 8 00 8 00 8 00 8 00 8 00 8 00 8 00
Bathurst, N.B	Buenos Ayres Port Arthur, Ont Prince Rupert Belfort. New York	18 19 16 21 14 25 20 15	$\begin{array}{c} 3 \\ 8 \\ 6 \\ 10 \\ 4 \\ 0^{\frac{1}{2}} \\ 6 \\ 0 \end{array}$	20 21 16 22 14 25 20 15	$\begin{array}{c} 0 \\ 2 \\ 6 \\ 11\frac{1}{2} \\ 4 \\ 0\frac{1}{2} \\ 7 \\ 0 \end{array}$	$\begin{array}{cccccccccccccccccccccccccccccccccccc$		8 00 8 00 8 00 8 00 8 00 8 00 8 00 8 00
Sapelo, Ga Chatham, N.B. Sydney, N.S. Cape Tormentine, N.B., Sydney, N.S.	Port Arthur, Ont. Brow Head Cette, France. Port Arthur, Ont. Preston, Eng Port Arthur, Ont.					5 2	$ \begin{array}{cccc} 14 & 2 \\ 18 & 0 \\ 14 & 2 \end{array} $	8 00 8 00 8 00
Seven Islands, Que. Quebec Sydney, N.S. Gaspe, Que.	Prince Rupert Queensborough London. Antwerp, Bel. Prince Rupert Brow Head	23	9			4 10	14 2 25 68 19 4 18 6 18 9	8 00 8 00 8 00 8 00 8 00 8 00 8 00
								352 00

cleared through the Port Warden's Office at International Pier Sydney, N.S., for year 1909.

NELSON H. TOWNSEND, $Port\ Warden.$

APPENDIX No. 12.

REPORT OF THE PORT WARDEN AT MONTREAL FOR THE YEAR ENDING DECEMBER 31,1909.

Montreal, December 21, 1909.

To the President and Council of the Montreal Board of Trade,

Gentlemen,—I have the honour to submit the annual report of the business of the port warden's office, with the statement of exports, receipts and expenditures for

the year 1909.

The opening of the river St. Lawrence for navigation was early this season;—this was due to the efforts of the steamers *Montcalm* and *Lady Grey*, the former in breaking away the ice-bridge at Cap Rouge, and the latter steamer in breaking up and dispersing river ice. These vessels have done good service, as the river was open for navigation from Montreal to the sea, and a good number of the buoys laid on April 20.

The first steamship to arrive was the Black Diamond Co's. steamship Bona Vista

at 8 p.m., on April 23.

The first transatlantic steamship to arrive was the Allan line steamship Corinthian

at 11 a.m., May 1.

The opening of the straits of Bellc Isle on northern route was not as early as usual this year, owing to the accumulation of ice and bergs. The first steamer to pass Belle Isle inward was the Thomson line steamship *Devona* at 4 p.m., on June 27. The more general use of this route was retarded owing to the quantities of ice reported in the straits.

We have no disasters of a serious nature to report between this port and Quebec. This fall has been very mild the river being still open, very little ice, only between the piers in still water is the harbour frozen; at time of writing report, the ferries are

making regular trips.

Events worthy of note this season were:—The introduction of the White Star line fast steamers in the passenger service of the Dominion line from this port to Liverpool, the motive power of the T.SS. Laurentic being a combination of the reciprocating and turbine engines which appear to be a success, she and her sister vessel the T.SS. Megantic being the largest vessels coming to the port of Montreal, kept up a regular service to the close of the season without mishap; also the inauguration of a direct passenger service between Montreal and Italian ports, by the Thomson line new T.SS. Tortona which sailed hence on November 20, with a full cargo of grain and passengers.

The last transatlantic steamer to sail hence was the C.P.R. line SS. Montreal for London, which left port at 7 a.m., November 26, going through to sea the same day, and the Dominion Coal Co. steamer SS. Borgestad which sailed hence, light on November 28.

The depth of water in the dredged channels has kept up well this season, there

being no difficulty in loading all steamships to their full capacity.

Three hundred and sixty-seven transatlantic or foreign going-vessels reported at this office, with a tonnage of 1,425,173 tons, against three hundred and eighty-six vessels and 1,387,878 tons last season, a decrease of 19 vessels, and an increase of 37,295 tons.

The business to the lower ports this season consisted of, entered 292 vessels of all class with a tonnage of 468,422 tons, against 347 vessels, and 590,071 tons, a decrease of 55 vessels and 121,649 tons; this in a great measure is due to the strike amongst the colliers at Sydney.

Clearances of vessels loaded for the lower ports this season are 109 vessels of all classes with a tonnage of 71,655 tons, against 94 vessels of 59,313 tons, an increase of

15 vessels and 12,342 tons.

The shipments of various kinds for the past season manifested and reported at this office are as per attached statement.

All of which is respectfully submitted.

ARCHIBALD REID,

Port Warden.

COMPARATIVE STATEMENT OF SHIPMENTS 1908 AND 1909, AS PER MANIFESTS REPORTED AT THE PORT WARDEN'S OFFICE.

Description.	1909.	1908.	190	09,
Description.	1303.	1000	Increase.	Decrease.
Wheat Bush. Buckwheat " Peas " Barley " Rye " bats " Corn " Flax seed "	25,277,128 156,467 57,910 493,846 59,454 450,074 424,481 157,905	27,888,906 85,695 277,001 1,264,928 283,912 207,781 249,016 691,193	242,343 175,465	2,611,778 219,091 771,08: 224,458
Total decrease for the year 1909	27,077,265	30,948,382	488,580	4,359,69 488,58 3,871,11
Flour and meal Brls.	1,214,668 536 549,739 1,874,237 39,626 398 229,855 412,860	875,460 557 330,709 1,791,589 93,238 10,626 287,513 423,206 1,761	339,208 219,030 82,648	53.61 10,22 57,65 10,34 1,76
Pulp Tons. "aper" "" sundries "" Hay "" plinerals "" aumber Ft.B.A Sattle Head. Iorses and mules ""	12,296 14,709 61,463 33,459 23,324 12,863 110,008,619 94,268 332 1,616	14,990 21,597 54,242 16,194 18,879 8,663 102,156,777 95,324 10,110	7,221 17,265 4,445 4,200 7,851,842	2,69 6,88 5,05

STATEMENT OF OVER SEA OR FOREIGN GOING VESSELS.

Description.		1909.	1908.			
SteamersBarques and bktnes	No. 364 3 -367			Tons. 1,387,878 1,387,878		

Decrease of 19 vessels; increase of 378,295 tons.

STATEMENT OF LOWER PORT ARRIVALS.

Description.	1	909.	1	908.
	No.	Tons.	No.	Tons.
Steamers. Brigs and schooners.	263 29	465,523 2,899	319 28	587,291 2,780
	292	468,422	347	500,071

Decrease of 55 vessels and 121,649 tons.

CLEARANCES FOR LOWER PORTS.

Description.		1909.		1908.
Steamers Brigs and schooners.	No. 86 23 109	Tons. 69,342 2,313 71,655	No. 71 23 94	Tons. 57,056 2,257 59,313

Increase of 15 vessels and 12,342 tons.

Revenue	1909 1908	• • • •		<i>.</i>			٠.	 	 		 	 	 	 	 		9,108 10,047		
			D	ec	rea	se.			 	 	 	 	 	 		 	\$ 938	47	

ER 31, 1909.	
ER 31, 1909.	
ER 31, 190	
ER 31, 18	
ER 31,	
ER 31	
EK	
E	
$\overline{}$	
00	
-	
=	
2	
Ĭ.	
-	
75	
1	
N	
QZ.	
2	
\simeq	
-	
\simeq	
-	
- 7	
=	
TH	
FOR	
\equiv	
Œ	
图	
2	
\Box	
-	
$\overline{}$	
NDITL	
NPEN	
- I	
E (
_	
7	
-	
4	
70	
E	
2	
7	
5	
2	
~	
-	
-	
-	
1	
1	
2	
L	
TA	
1	
34	

SIONAL	PAPER NO. 23	
ots.		11,195 75 4,090 00 11 40 7,657 90
& cts.	3,000 00 1,500 00 1,500 00 300 00 300 00 200 00 1,900 00 1,900 00 31,7 07	228 38 38 38 38 38 38 38 38 38 38 38 38 38
CR.	Dec. 31 By paid salaries, &c:— Archibald Reid, port warden Jas. N. Bales, deputy port warden W. J. Anderson, book-keeper H. C. Lane, clerk A. C. (iill, junior clerk J. A. Vibert, allowance Superamnation allowance Jas. N. Bales, deputy port warden W. S. Anderson, book-keeper J. A. Vibert Board of Trade:—Secretarial expenses.	Telephones, light, cleaning office, &c. Loyd's Register and shipping papers. Books, printing and stationery. Cab and car fares. Miscellaneous expenses. Alf. W. Hadrill, auditor. Treasurer, Board of Trade, for investment. Bulance, cast in bank. cast in port warden's hands.
1909.	Dec. 31	
ets.	9,136 12	9 108 70 4,710 32 22,955 14
€ Cts.	9,059 93	1,374 35 4,594 06 550 00 206 50 2,049 50 100 50 134 25 4,578 58
Dk	To balance cash in	12.863 " uninerals. 12.863 " uninerals. 14.59 " sheep. 15.16 " sheep. 536 brls, ashes. 1,214,668 " apples. 234,763 tous sundries. 110,008,619 feet sawn lumber. To port warden's frees (inwards). Special surveys. Damaged cargo certificates. Interest, bank account. " treasurer, Board of Trade. " treasurer, Board of Trade. 1910. E. & O. E.
23—7	Dec. 31 Dec. 31	1910. Jan. 3

ARCHIBALD REID, Port Warden.

Audited and found correct.
Alf. W. Hadrill, Auditor.
Montreal, January 3, 1910.

STATEMENT OF INVESTMENTS OF THE SURPLUS FUNDS OF THE PORT WARDEN'S OFFICE AT MONTREAL, AND FOR INTEREST ACCRUING THEREFROM FOR THE YEAR ENDING DECEMBER 31, 1909.

Date	÷.		Amour	nt.	Per cent for 12 months.	Interest.
			\$	cts.		\$ ets
Feb 16,	1880	Expended \$2,380.34 in purchase of Dominion Gov-				
1 no. 10	1990	ernment stock	2,300	00	$3\frac{1}{2}$	80 50
		registered stock	7,000	00	5	350 00
		Expended \$5,031.34 in purchase of city of Montreal registered stock (Coupon bonds Nos. 1720, 1721, 1722, 1723 and 1724 for \$1,000 each	5,000	00	4	200 00
March 14,	1001	consolidated fund stock	10,000	00	4	400 00
		Expended \$10,000 in purchase of Montreal harbour bonds	10,000	00	4	400 00
		bonds	4,000	00	4	160 00
u 5, 1 April 27	1908	Expended \$3,000 in purchase of Montreal harbour bonds	3,000	00	5	150 00
	10.00.	bonds	4,000	00	5	38 08
		Loans to Montreal Board of Trade building fund	70,000	06	69 days 4 12 months	2,800 00
		Total investments	115,300	00		4,578 58

J. R BINNING.
Treasurer Montreal Board of Trade.

GEO. HADRILL, Secretary Montreal Board of Trade.

MONTREAL, January 5, 1910,

APPENDIX No. 13.

REPORT OF MONCTON, N.B., PORT WARDEN, FOR THE YEAR ENDING DECEMBER 31, 1909.

Moncton, January 6, 1910.

To the Honourable
The Minister of Marine and Fisheries,
Ottawa.

SIR,—In pursuance of the provision of section 899, chapter 113, of the Canadian Shipping Act, I beg to submit my annual return for the year 1909, as port warden for the port of Moncton, N.B.

Since my appointment in May last I have not been called upon to act in my official capacity, as no casualties to shipping have occurred and no disputes have arisen in connection with the shipping at this port. Therefore there have been no receipts or expenses of my said office to report.

I have the honour to be, sir, Your obedient servant,

R C. BACON,

Port Warden.

APPENDIX No. 14.

REPORT OF THE PORT WARDEN AT NORTH SYDNEY, N.S., FOR THE YEAR ENDING DECEMBER 31, 1909.

NORTH SYDNEY, December 31, 1909.

Deputy Minister of Marine and Fisheries, Ottawa.

Sir,—I have the honour to send you my report for the year ending December 31, 1909.

Seaworthy Certificates.

SS. Hero, Sargussa, Yola, Yoruha, Sylibia, Naparima, Sanon, Tongoram, Canada Cape, Millville, Hecktor and Lena.

Ships Ashore and Damaged.

SS. Sandsend and Winnifried. Schooner Blanche M. Rose, Henry Nickerson, Allan, F. Rose, Evadne.

Schooner V. Hawkins condemned outside the harbour.

Total collected, \$197.

W. H. KELLY,

Port Warden.

APPENDIX No. 15.

REPORT OF THE PORT WARDEN FOR PRINCE EDWARD ISLAND FOR THE YEAR ENDING DECEMBER 31, 1909.

PORT WARDEN'S OFFICE,

PRINCE EDWARD ISLAND, December 31, 1909.

G. J. Desbarats, Esq.,
Deputy Minister of Marine and Fisheries,
Ottawa.

Sir, I have the honour to submit my annual report of the business of my office during the past year.

Navigation remained open this year later than usual which enabled vessels to load cargoes and proceed to sea in safety.

I have the honour to be, sir, Your obedient servant,

H. P. WELSH.

RECEIPTS AND EXPENDITURE OF THE PORT WARDEN'S OFFICE FOR THE YEAR ENDING DECEMBER 31, 1909.

Date.	Receipts.	Amount.	Date.	Expenditure.	Amount.
1909.	To fees derived from grain laden vessels. Surveys on hatches and cargoes Other surveys.	$10 00 \\ 20 00$		By expense of office	\$ cts. 1 50 10 00 37 50 49 00

I certify that the above is a correct statement.

H. P. WELSH.

Charlottetown, P.E.I., December 31, 1909.

APPENDIX No. 16.

REPORT OF THE PORT WARDEN OF THE PORT OF HAWKESBURY, FOR THE YEAR ENDING DECEMBER 31, 1909.

HAWKESBURY, December 31, 1909.

G. J. Desbarats, Esq.,
Deputy Minister of Marine and Fisheries,
Ottawa.

SIR,—I have the honour to submit my annual report of the doings of this office, with a statement of fees collected by me, and also attendent expenses during the year ending December 31, 1909.

I have the honour to be, sir, Your obedient servant,

NICHOLAS MARTIN.

One survey on steamer City of Ghent	\$	18	00		
One survey on schooner Ida. M		18	00		
Two surveys on steamer Ambrois, Pere		33	00		
Two surveys on schooner Mertis, H. Perrie		33	00		
One survey on schooner B. J. Anderson		18	00		
One survey on schooner Jessie Brown		8	00		
One survey on hatches, schooner Annie Banks		3	00		
,				\$131	00
Paid W. H. Paint, Loyds agent	S	5	00		
J. J. Hennesey, master mariner		30	00		
Joseph Hamilton, engineer		10	00		
William Duff, shipwright		15	00		
J. Philpot, master mariner		õ	00		
P. J. Walker, master mariner		õ	00		
,				\$ 70	00
			-		
Amount reverting to Port Warden				\$ 61	00

I hereby certify the above to be correct to the best of my knowledge and belief.

NICHOLAS MARTIN.

Port Warden.

APPENDIX No. 17.

REPORT OF THE QUEBEC PORT WARDEN, FOR THE YEAR ENDING DECEMBER 31, 1909.

Quebec, December, 31, 1909.

G. J. Desbarats, Esq.,
Deputy Minister of Marine and Fisheries,
Ottawa.

SIR,—As required by the 30th section of the Port Warden's Rules, I beg respectfully to submit the following annual statement of the business transacted in this office during the year ending the 31st December, 1909, as follows:

Fifty one steamers were surveyed, for clearance outwards, after taking part cargo

of grain and other goods at Montreal.

Thirty one steamers were surveyed, their hatches opened, and cargo examined on their arrival from sea.

Three steamers and one schooner were surveyed on account of collision damage. Sixteen steamers, one ship, and one barge were surveyed on account of grounding, ice damage and straining in the river St. Lawrence, below and above Quebec.

Two steamers were surveyed and their value estimated for general average

purpose.

Four surveys were held on damaged goods in stores and on wharfs. The receipts and disbursement of this office are as follows:

Balance			\$ 765.50

There were no shipments of live stock from this port during this season.

With much respect, I am, Your obedient servant,

ALEX RUSSELL,

Port Warden.

APPENDIX No. 18.

REPORT OF THE PORT WARDEN AT ST. ANDREWS, N.B., FOR THE YEAR ENDING DECEMBER 31, 1909.

PORT ST. ANDREWS, N.B., December 31, 1909.

G. J. Desbarats, Esq.,
Deputy Minister of Marine and Fisheries,
Ottawa.

Sir,—I beg to submit my report for 1909.

January 23. Surveyed hatches schooner Frances, Capt. Blinn, from New York, with cargo of phosphites. I found the hatches fastened and caulked and cargo in good order under hatches.

March 9. I surveyed the hatches of three-masted schooner *Flour*, R. Tell, Capt. Bunkers loaded with phosphites, from Boston. The hatches were well fastened and caulked and the cargo in good order.

May 29. Surveyed hatches of schooner Mineola, Capt. Forsyth. She was loaded

with phosphites. The hatches and cargo were in good order.

October 2. Surveyed hatches of schooner Helen, loaded with phosphites. Hatches

and cargo were in good order.

October 18. Surveyed hatches of three-masted schooner St. Maurice, from Elizabethport, with a cargo of fertilizers. On examination it was found the hatches were properly caulked, covered and fastened but the cargo more or less spotted caused by the straining of the vessel.

October 30. I was called on by Capt. Smith, master of the three-masted schooner St. Maurice to survey cargo and dunnage. On inspection, with Capt. Clark as assistant,

we found cargo properly dunnaged and attended to.

December 17. Surveyed hatches of three-masted schooner Adonis, from Elizabeth-port. Cargo, fertilizer; hatches in good order and cargo in good order under hatches.

Charges.

3	Schooner	Frances, hatches	\$2	50
3	6.6	Flour, R. Tell, hatches	2	50
3	66	Mineola, hatches		50
-3	"	Helen, hatches	2	50
3	66	St. Maurice, hatches	2	50
3	66	lower hold	2	00
3	66	Adonis	2	50
			\$17	00

JOHN WREN, Port Warden.

I certify the above to be correct.

M. N. Coasburn,

Notary Public.

APPENDIX No. 19.

REPORT OF THE PORT WARDEN AT WESTPORT, N.S., FOR THE YEAR ENDING DECEMBER 31, 1909.

Westport, January 3, 1910.

Deputy Minister of Marine and Fisheries, Ottawa.

Sir,—I have the honour to submit my report as port warden at the port of Westport. I have done no business in my office this year.

I have the honour to be, sir, your obedient servent,

GEO. F. WELCH,

Port Warden.

APPENDIX No. 20.

REPORT OF THE PILOTAGE AUTHORITY OF PICTOU, N.S., FOR THE YEAR 1909.

Pictou, N.S.; March 9, 1910.

G. J. Desbarats, Esq.,
Acting Deputy Minister of Marine and Fisheries,
Ottawa.

SIR,—Inclosed please find pilotage returns for the port of Pictou, N.S., for the season ending 1909.

I am, sir, your obedient servant,

DODD DWYER,

Secretary.

	amount received for pilotage dues— Received from steamships	\$ cts. 1,858 22 263 96	\$ cts.	
I	is amount Received from British ships. " foreign ships. fied, A. Belanger, master SS. Campana.	569 83 1,552 35	2,122 1	
No.	Earnings of Pilots.	Age.	Amount.	Total.
			\$ ets.	\$ cts
2 4 5	Wm. Cook Chas. Cook Angus Smith McG. Fraser Wm. McPherson	72 61 53 42 35	230 06 209 66 661 04 478 09 272 30	
	Willard Fraser.	31	213 47	2,087 62
	Receipts.	Amount.	Total.	
			\$ ets.	\$ cts
	sived pilotage per statement	2,122 18 6 00 40 00		
Bala	nce due secretary.		716 62	2,894 80

Annual Material Mater		
Expenditures.	Amount.	Total.
Paid pilots as per statement. " secretary's salary Balance due secretary, 1908	\$ cts. 2,067 62 200 00 617 18	\$ cts. 2,884 80

A. C. McDONALD, Chairman.

WM. FRASER, D. A. BARRY, JAS. YORSTON.

Dodd Dwyer, Secretary.

PICTOU PILOTAGE.

All vessels bound inward or outward, if spoken inward or offered a pilot outward and refuses to accept the same, must pay half pilotage each way. But if a pilot is not offered, no fees shall be paid.

				RA'	ΓES.							
									Inwa	rds.	Outv	vards.
Vessels	of 120	tons to	140	tons			 	 .\$	6	00	\$ 4	00
6.6	140	66	200	66					10	00	6	00
66	200	66	300	66			 		12	00	S	00
6.6	300	44	400	6.6		,			14	00	9	0.0
6.6	400	66	500	66			 		15	00	10	00
6.6	500	66	600	6.6					16	00	11	00
4.6	600	66	700	6.6			 		17	00	12	00
6.6	700	66	800	66			 		18	00	13	00
4.4	800		900	"			 		19	00	14	00
66	900	"	1,000	6.6			 		20	00	15	00

[&]quot; 1,000 and upwards, and 2½ cents inwards, and 2 cents outwards.

All vessels under 120 tons \$4 inwards and \$2 outwards. Docking and moving vessels from anchorage in harbour \$4.

APPENDIX No. 21.

REPORT OF PILOTAGE AUTHORITY OF SYDNEY, N.S., YEAR ENDED DECEMBER 31, 1909.

Deputy, Minister of Marine and Fisheries, Ottawa.

Sir,—Herewith please find returns in connection with pilotage authority, district of Sydney, Nova Scotia, year ending December 31, 1909.

I am, sir, Your obedient servant,

> W. A RICHARDSON, Secretary.

STATEMENT OF RELIEF.

Name.	Amount
Maurice Doyle Isabella McGillvary Catherine McGillvary Margaret Petrie. Mrs. Daley. Mrs. McInnis Mrs. Brown. Mary Petrie. Pilot W. Ratchford.	\$50 00 30 00 30 00 30 00 30 00 30 00 30 00 50 00 50 00 50 00 50 00

NAMES OF PILOTS AND EARNINGS FOR THE YEAR 1909.

No.	Name.	Amount
1	John Cann.	\$814 42
2	John Mullins	814 42
	Wm. Perry	814 42
	Geo. Fraser.	814 42
	John Carroll.	814 42
	James Carroll	814 49
	L. Ling.	814 4
	J. G. McGillvary.	814 45
	J. B. McGillvary	814 4:
	Thomas McNeil	814 4
	Thomas Rudderham	814 4
	John McNeil	814 4
	Bernard Mullins	814 4
	D. A. McInnis	814 4 814 4
• • • •	Joseph Brown	814 4
	Henry Petrie	814 4
	James Fraser,	814 4
	Thomas Ratchford	814 4
	William Langille.	814 4
	John Laffin M. Curran	814 4
	D. D. Petrie	814 4
	E. F. Petrie.	814 4
	E. D. Cann	814 4
	Louis Carroll.	814 4
	H. Ratchford.	814 4
	John Boutilier	814 4
	George Spencer	814 4
	Thomas Roberts.	814 4
	V. McGillvary.	814 4
	Thomas Burke	814 4
	A. R. Richardson.	814 4
	John Mahon	814 4
	James Shanahan	814 4
	Peter Rigby	814 4

NAMES OF APPRENTICES AND EARNINGS FOR YEAR 1909

No.	Name.	Amount
1 John Fraser 2 James Young 3 Wm, Young 4 Dan Sullivan 5 Jos. Handrigan 6 Frank McGillvary 7 John Beaton		\$409 21 409 21 409 21 409 21 409 21 409 21 409 21
	•	\$2,861 44

WHITE FLAG STEAMERS LICENSED FOR 1909.

	Name.	Class.	Amoun
Cape Brcton		 Steamer	\$100 0 100 0
Joursourg			100 0
youan			100 0
			100 0
Idrlow			
Vasis			100 0
	()		100.0

Receipts. Pilotage receipts. Relief and commission. Pilot licenses. Boat " White flag licenses. Balance, December 31, 1909.	1,656 20 126 00 11 00	Expenditures. Paid Pilots. Apprentices. Relief Collectors. Secretary Treasurer. Commissioners' expenses. Office rent Supt. Pilots. Telephone. Printing.	560 00 750 00 500 00 650 00 100 00 250 00
	\$35,168 18 34,382 64		\$34,382 64
Balance, Dec. 31, 1909	\$785 54		

-	Tons.	Amount.
3ritish Steamers—		\$ cts.
North Sydney International pier. Sydney.	$145,791 \\ 88,760 \\ 128,156$	3,932 14 2.502 50 2,097 00
	362,707	8,531 64
Foreign Steamers— North Sydney. International pier. Sydney.	217,676 437,268 250,056	6,368 50 10,253 00 5,574 00
	905,000	22,195 50
British Sail— North Sydney International pier	10,844	499 00
Sydney	1,449	58 00
•	12,293	557 00
Foreign Sail— North Sydney International pier Sydney	2,748 1,008 282	79 50 56 00 9 00
	4,038	144 50
Relief— North Sydney	3,471	76 50
International pier. Sydney	172	6 00
Sydney	3,643	82 50
DECARDINAL ATTION	0,010	
RECAPITULATION.		
British vessels Poreign " Relief "	375,000 909,038 3,643	\$ 9,088 64 22,338 00 82 50
	1,287,681	\$31,509 14

APPENDIX No. 22.

REPORT OF THE SUPERINTENDENT OF PILOTAGE OF QUEBEC FOR THE YEAR ENDING DECEMBER 31, 1909.

Quebec, December 31, 1909.

To the Honourable L. P. Brodeur,
Minister of Marine and Fisheries,
Ottawa.

Sir,—I have the honour to inclose a report of the corporation of pilots for and below the harbour of Quebec for the year 1909.

Previous to the opening of navigation all the pilots have been examined by Dr.

Pagé, for sight test and colour vision; all have been admitted.

The pilotage station at Father Point was opened on April 20. The director left with pilots to supply inward bound ships and to keep the log-book and the bill of board of pilots on duty. During the season I made four inspections at Father Point on different dates and found everything working satisfactorily. At the Quebec office there is a director on duty to book the pilots whenever they are required and see them personally before taking charge as pilot of a ship.

Pilot A. Asselin was reported for the grounding of SS. Odland. An investigation

was held by Capt. L. A. Demers, and the pilot was fined \$50.

Pilot J. A. Dupil was reported for grounding the SS. *Orania*, and an investigation was held by Capt. L. A. Demers, Chief examiner, and the pilot has not been blamed for the accident.

Pilot Moise Godbout was suspended for inebriety and is still under suspension.

Moise Pouliot grounded SS. Georgetown and the investigation held by Capt. L. A.

Demers, is still pending before the court.

There are six apprentices with two years service and three with one year. They have all made thirty trips in the river with pilots on ocean steamers and are all gene to sea to study navigation and all have good certificates for capacity and conduct.

Three pilots died this year, two were on the pension list, namely: F. X. Lamarre, Joseph Fortier, and Mr. Joseph Thivierge was on active service. It will leave the list

of active pilots for 1910 at 88.

Pilots were well posted by the agent, Mr. Th. Béland, of all defects in buoys, or lights between Quebec and Father Point and the pilots reported immediately on their arrival all defects in the river.

Please find inclosed a list of pilots with their respective work during the season.

I have the honour to be, sir, Your obedient servant,

> ALFRED LAROCHELLE, Superintendent of Quebec Pilots.

BRANCH PILOTS FOR AND BELOW THE HARBOUR OF QUEBEC, ACCORDING TO SENIORITY, THE NUMBER OF PILOTAGES EFFECTED BY EVERY PILOT, BY WHOM EMPLOYED AND TOUR DE ROLE.

No.	Name.			tage cted.	Age,	Residence.
			in.	out.		
1	Bart. Pepin dit Lachance	Tour de rôle	9	9	54	St. John, Orleans.
2	Frs. Xavier Delisle	Office keeper			64	Quebec.
3 4	D. Eug. Boulanger	Tour de rôle	5	10	66	Montmagny.
5	Charles Normand	President, C.P.R	11	11 18	$\frac{63}{64}$	Quebec. Notre Dame, Levis.
6	Moïse Pouliot	Tour de rôle	5	2	61	St. John, Orleans.
7	Paul Gobeil	Di	6	5	63	0 .1 "
- 8 - 9	Victor Vézina	Thompson Line	13	ii	$\frac{61}{64}$	Quebec.
10	Louis Robert Demers	Captain M.D.R	3	3	63	11
11	Joseph G. Dupil	Allan Line	24	21	62	CL T-1 O.1
12 13	Joseph Fortier	Head Line	$\frac{1}{6}$	10	65 63	St. John, Orleans.
14	Joseph Lapointe	Tour de rôle	7	8	66	St. Laurent, Orleans.
15	Pierre Pepin dit Lachance	Dominion Coal Co	8	8	60	Montreal.
16 17	Isiode Noël	Tour de rôle	8 15	4 15	$\frac{59}{62}$	St. Jonn, Orleans. Quebec.
18	Elzéar Godbout	Tour de rôle	13	12	61	vyttebec.
19	Théodule Pepin dit Lachance		7	6	64	Montreal.
$\frac{20}{21}$	Achille Trefflé Simard	Head Line	18	14	58	St. Joseph, Levis.
22	Narcisse Lavoie	Director	7	8	$\frac{60}{58}$	St. Luce, Rimouski. Quebec.
23	Louis Albert Royer;	Tour de rôle	6	6	64	11
24	Onésime Noël	Thomson Line	13	12	57	St. John, Orleans.
$\frac{25}{26}$	Napoléon Baillargeon FrsX. Demeules		7 18	18	59 57	Quebec. St. John, Orleans.
27	Louis Honore Lapierre	Tour de rôle	7	7	59	Notre Dame, Levis.
	Jos. Eug. Lachance	Tour de rôle	6	8	55	Quebec.
	J. Théophile St-Laurent Joseph Victor Gourdeau	Dominion Line Tour de rôle	18 8	$\frac{19}{7}$	$\frac{58}{62}$	St. Petronille, Orleans.
31	Louis Trefflé Delisle		8	5	55	Trois Pistoles.
	JBte Couillard	Dominion Coal Co	18	18	58	Cap St. Ignace.
33 34	J. E. Bonaventure Lavoie Adjutor Baillargeon	Tour de rôle	$\frac{7}{19}$	$\begin{array}{c c} 7 \\ 19 \end{array}$	57 55	St. Anne. Quebec.
35	Samuel Rioux		4	4	56	Rivière Trois Pistoles.
36	Charles Octave Clavet	Dominion Coal Ca	8	9	55	St. Michel, Bellechasse.
37		Tour de rôle	9	8	53	Quebec.
38 39	Arcadius Jouvin	Allan Line	$\frac{7}{20}$	$\frac{7}{23}$	51 54	St. Luce, Rimouski. Quebec.
		Director			53	St. John, Orleans.
41	Adjutor Lachance	C.P.R. Line	19	17	51	Quebec.
42 43	Frs. Gaudreau Arthur Kæning	Tour de rôle	$\frac{18}{7}$	$\frac{17}{7}$	58 £8	L'Islet.
44	Eugène Anctil	Director			50	Quebec.
		Tour de rôle	8	6	56	Notre Dame, Levis.
46 47	Joseph Lachance	Director	4	8	55 57	St. Laurent, Orleans. Château Richer.
48		Tour de rôle	7	6	50	Cap. St. Ignace.
49	Jean-Bte Bernier	Donaldson Line	20	18	50	L'Islet.
50		Tour de rôle	7	$\frac{7}{7}$	48 47	Quebec.
52	Jean A. Lachance Arthur Baillargeon	11	7 8	7	52	Montreal.
53	Joseph Vézina	Allan Line	16	16	48	Quebec.
	Herménégilde Guénard	Tour de rôle	7	8	51	Montmagny.
55	John A. Irvine	Captain of Red Island lightship			53	Green Island.
56	Frédérie Bouffard	Tour de rôle	7	6	52	St. Laurent, Orleans.
57	Jules Asselin	Dominion Coal Co	12	13	48	Quebec.
	Lucien Lachance	Thomson Line	12 17	14 19	48 51	11
	Moïse Blouin	Tour de rôle	8	6	58	11
61	Moïse Laurent Godbout	11	4	3	49	11
$\frac{62}{63}$	Alfred Gaudreau	Hond Line	8	$\begin{bmatrix} 7 \\ 6 \end{bmatrix}$	56 48	Cap St. Ignace.
UO	Antica naymona	Manchester Line		17		Quebec. St. John, Orleans.

BRANCH PILOTS FOR AND BELOW THE HARBOUR GF QUEBEC, ETC.—Concluded.

No.	Name.		Pilo Effe	tage cted.	Age.	Residence.
66 67 68 69 70 71 72 73 74 75 76 77 78 80 81 82 83 84 85 86 87	Joseph H. Talbot Moïse Arthur Lachance. Louis Frs. Thivierge. Joseph Emile Lachance. Alphonse Asselin. Edmond Larochelle. Joseph Plante. Alphonse Paquet Adclard Bernier. Jean-Bte Pouliot. Joseph Thivierge. Léonidas Lachance. Eudore Langlois. Joseph Delisle Jules Lachance Auguste Santerre Arthur Larochelle. Raoul Lachance. William Langlois Ernest Bernier Arthur Baquet Jules Lamaere. George Larochelle Adélard Delisle.	Dominion Coal Co. Tour de rôle Captain of Lady Evelyn Tour de rôle C.P.R. Line Donaldson Line Died May, 1909 Tour de rôle Allan Line Tour de rôle Elder Dempster Line Dominion Coal Co. Elder Dempster Line Dominion Coal Co.	in. 7 7 8 7 8 7 5 200 18 2 9 5 8 15 16 8 7 10 12 7 8	out. 6 6 8 8 5 7 1 6 6 6 19 21 6 16 13 3 5 8 11 15 8 5 14 6 6	47 46 43 43 43 44 43 43 43 44 43 43 44 43 43	Berthier. St. John, Orleans. Quebec. St. John, Orleans. Quebec. St. Michel, Bellechasse St. Paul's Bay. St. John, Orleans. Quebec. " " " " St. John, Orleans. St. Michel, Bellechasse St. Joseph, Levis. Quebec. St. Michel, Bellechasse Notre Dame, Levis. St. Valier. St. Michel, Bellechasse Note Dame, Levis. St. Valier. St. Michel, Bellechasse
89 90	Pierre L. Lachance Alexandre Larochelle Joseph A. Dupil Arthur Paquet	n	7 7 6 4	7 10 6 7	25 25 25 25 33	St. Michel, Bellechasse St. Jean Port Joli St. John, Orleans.

Officers of the Board, all re-elected for 1910.

RAYMOND BAQUET, President.

ALPHONSE POULIOT, Director.

CHARLES RAYMOND, Director.

JOSEPH EMILIO COUILLARD, Director.

EUGENE ANCTIL, Director.

JOSEPH POULIOT, Director.

Certified,

ALFRED LAROCHELLE, Superintendent.

F. X. Dion, Secretary-Treasurer. P. H. LAMONTAGNE, Asst. Sec.-Treas.

F. X. DION IN ACCOUNT WITH THE CORPORATION OF PILOTS OF QUEBEC, TO DECEMBER 31, 1909.

Receipts.	Amount.
To Balance of 1908. Reserve fund. Customs of Montreal "Trois-Rivières (Three Rivers) "Sorel. "St. Thomas. "Rimouski "Tadousac. "Chicoutimi Interests, Banque Nationale. Rental Department. Board at Pointe-au-Pic. Board remitted by directors. Lost time. Pilotage collected at Quebec.	\$ cts. 991 90 1,500 00 10,349 69 262 57 1,472 28 106 94 566 49 32 63 2,471 53 139 10 96 00 2,185 75 70 70 1,118 47 101,828 00

Expenditure.	Amount.
By Interest paid on loan. Rental: Chouinard estate "Contributions "Special tax. "Heating and lighting. General expenses. Expenses of pilots. Indemnity to directors. Insurance. Legal advisers. Pilotage remitted. Pilots pensioned Salaries of the employees Board at Point-aux-Pères (Father Point). Reserve fund. Decayed pilots' fund Dividends. Balance	\$ cts. 120 00 600 00 149 50 75 00 41 50 1,213 50 716 16 600 00 41 70 150 00 915 42 2,000 00 1,750 00 2,436 50 1,000 09 8,211 38 103,165 84 805 55
	220,002 00

Quebec, December 30, 1909.

We, the undersigned, officially appointed to examine the books and accounts of the Corporation of Pilots of Quebec, beg to certify to having carefully examined them and having found them correct.

F. X. DION,
Secretary Treasurer.

A. Asselin,
Leonidas Lachance,
J. A. Labrecque, Accountant.

STATEMENT OF MONEYS RECEIVED AND EXPENDED BY THE CORPORATION OF PILOTS FOR THE DECAYED PILOT FUND OF QUEBEC DURING THE YEAR 1909.

				_
Receipts.	\$ ets.	WIDOWS.	S	cts.
FIL TO 1 CADOO	0.000.51	00 117		
To Balance of 1908.	6,236 71	36 Widows at \$116.		
Contribution of pilots	8,211 38 4,866 20	Widow Bernier, J. Bte	116	οō
St-Romuald Fabrik remitted	1,000 00	Dufresne, Jérémie	116	
St-Valier Fabrik remitted	2,500 00	D'amours, David	116	
Interests from savings bank	165 42	n Després Auguste	116	
		Gobeil, Antoine	116	00
	22,979 71	Langlois, Paul	116	
		" Gobeil, Jean	116	
Expenditure.		Lapointe, Antoine	116	
75 75 1	10.000.00	Pouliot J. Bte	116 116	
By Pensions	13,092 33 550 00	Ménard, Régis	116	
Salaries	2,000 00	Paquet, Joseph	116	
Deposits in savings banks	7,275 00	Dumas, Charles	116	
Balance on hand	62 38	Dumas, François	116	
Thehenot on mend		Vaillancourt, Alex	116	
	22,979 71	v Vézina, Charles	116	00
		Adam, J. E Demers, Victor Pouliot, Joseph	116	
Pensioners at the Expense		Demers, Victor	116	
of the Fund.		Pouliot, Joseph	116	
		D'amours, Achille	116	
Amount paid to each during the year		Baquet, Annibal	116	00
from November 1, 1908 to November		Langlois, Cyprien, died April	52	16
1, 1909, inclusive. The whole paid from		13, 1909	116	
January 1, 1909, to December 31,1909.		Lachance, Numa	110	00
		Lamarre, F. X., pensioned from February 7, 1909	85	05
12 Pilots at \$300.		Ephrem. Chamberland, pen-		
		sioned March 23, 1909	70	71
Raymond, Hubert	300 00	Fortier, Joseph, pensioned		
Larochelle, Joseph	300 00	from August 10, 1909	25	33
Morin, Ls. Edmond	300 00	- Landard Control of the Control of	0.0.0	
Gobeil, PierreLarochelle, Edmond	300 00		2,785	55
Larochelle, Edmond	300 00			
Pouliot Adelme	300 00 300 00			
Desrosiers, Elzéar Bernier, Abel	300 00	11 Widows at \$112.		
Larochelle, Onésine	300 00	II WINOWS AT SITE.		
Rioux Napoléon		Widow Delisle, Jean	112	00
Rioux, Napoléon Lamarre, F. X., died February 6, 1909	80 06	Gourdeau, Théop, bal, of 1908.	28	
Fortier, Joseph, pensioned from May 6,		widow Delisle, Jean Gourdeau, Theop. bal. of 1908. Gourdeau, Thep., 1909. Lachance, Jos. (Pépin). Forgues, Narcisse. Delisle, F. X. Lemieux, Pierre. Ruellard, Pierre. Lapagra, Leap Fr.	112	
Fortier, Joseph, pensioned from May 6, 1909, and died August 10, 1909	62 78	Lachance, Jos. (Pépin)	112	00
		Forgues, Narcisse	112	
4.4. TO	3,142 84	" Delisle, F. X	112	
14 Pilots at 8216.		Lemieux, Pierre	112 112	00
Conous Edouard	216 00	Ruellard, Pierre	84	
Genese, Edouard	216 00	Hamarie, weam ris.	112	
Pouliot, Joseph	216 00	Carodeau, Nazaire	112	
Gravel, Joseph	216 00	Chouinard Thomas	112	
Lamarche, Moise	216 00	Chounted Thomas	112	
Andet Cyrille	216 00	_		
Paquet, Paul, died October 29, 1909 Normand, George	214 83		$\cdot 1,232$	00
Normand, George	216 00	-		
Chamberland, Ephrein, died March 22,				
1909	54 00	F 414		
Delisle, Nazaire	216 00	5 Widows at \$110.		
Doubout Lawont	216 00	Widow D. inon Eustach	110	00
Dodbout, Laurent	216 00 216 00	Widow Doiron, Eustache	110	
Dugas, Georges		Després, Georges	110	
2.18.00,		Sansterre, Adelard	110	
	2,860 83	Paquet, Paul	110	
1 Pilot at \$176.				
*			550	00
Lapointe Cyrille	176 00	l.		

7 Widows at \$106.	S cts.	° CHILDREN.	\$ cts
	,	•	5 Cts
Widow Curodeau, Pierre. "Bernier, Jos. X "Pouliot, Paul, died Oct. 21, '09 "Mercier, Magloire. "Langlois, Philias. "Labrecque, Léon. "Pouliot, Napoléon. 6 Widow AT \$100. Widow Fournier, Amable. "Glyme, Dennis	106 00 106 00 103 12 106 00 106 00 106 00 739 12	Child Dugas, Jean, decaye l Forbes, Isaac (2) Giroux, Jean Langlois Jos. Toussaint, Pierre. Plante, Joseph. Noel, François Chouinard, Clis. Gobeil, Jean Babin, Damase Descombe, Pierre. Talbot, J. Bte	30 00 56 00 39 00 30 00 30 00 30 00 30 00 30 00 30 00 30 00 30 00
Ross, Pierre, arrear of 1908 Ross, Pierre, 1909 Langelier, Fabien Dion, Alfred. Dion, Joseph	25 00 100 00 100 00 100 00 100 00 100 00	Larochelle, L., has reached his 16th year, March, 1909	10 15 16 44 412 59
4 Widows at \$96.		RECAPITULATION OF	
Widow Lévesque, Joseph. Pineau, Benj. Lachance, Ovide. Pelletier, David F.	96 00 96 00 96 00 96 00	PENSIONS. 12 Pilots at \$300. 14 " 216. 1 " 176. 27 Pilots.	3,142 84 2,860 83 176 00
1 Widow AT \$80. Widow Turgeon, Edouard	16 67	26 Widows at \$116	2,785 55 1,232 00 550 00
1 Widow At 876. Widow Thivierge, Joseph, pensioned from May 12, 1909	35 73	7 " 106	739 12 625 00 384 00 16 67 35 73 68 00
1 Widow at \$68. Widow Dallaire, Napoléon	68 00	63 Widows. 15 Children at \$30	64 00 412 59
1 Widow at \$64.			13,092 33
Widow Turgeon, Alfred	64 00	105 Pensioners.	

N.B.—We, the undersigned, officially appointed to examine the books and accounts of the Decayed Pilot Fund of Quebec, beg to certify to having carefully examined them; also to having checked the amounts deposited in the savings banks. The whole was found correct and in perfect order.

Léonidas Lachance, A. Asselin, Auditors.

J. A. LABRECQUE, Accountant.

DR. RECEIPTS.	\$ ets.
To Balance of 1908 Trustees of Quebec Roads, 1 year interest to July 1, 1909, at 6 p.c. Debentures of the City of Quebec, Class B. at 7 p.c. on \$9,000. Treasury Department, 1 year to July 1, on \$20,000 at 5 p.c. Corporation of pilots, 1 year interest on \$3,000 at 4 p.c. St. Valier Fabrik, remitted on capital. Interest paid on July 27, 1909. St. Fulgence Fabrik, 1 year interest on \$1,000 at 5 p.c. St. Romuald Fabrik, remitted on capital, 1 year interest on \$15,000 at 4 p.c. Trustees of St. Prime, interests to November 15, 1909, at 4 p.c. Interests: Banque Nationale and Quebec. Contribution of pilots	6,236 71 1,368 00 630 00 1,000 00 120 00 2,500 00 308 00 50 00 1,000 00 600 00 790 20 165 42 8,211 38
	22,979 71
EXPENDITURE.	
By Pensions paid during the year 1909. Arrears. Quarter to Jan. 31, 1909. " April 20, 1909 " July 31, 1909. " October 31, 1909. Salaries of Treasurer and Assistant Loans to Trustees of St. Prime Deposits to Savings Banks. Balance on hand	53 00 3,327 73 3,207 81 3,309 13 3,194 66 550 00 2,000 00 7,275 00 62 38
	22,979 71
STATEMENT OF FUND.	
Money loaned. Money in savings banks. Money on hand	94,000 00 7,275 00 62 38
To be deducted from the sum of \$101,337.38, \$58.34. Arrears due	101,337 38 58 34
Net capital	101,279 04

F. X. DION, Secretary-Treasurer.

Quebec, December 31, 1909.

APPENDIX No. 23.

REPORT OF THE PILOTAGE AUTHORITY OF NORTHPORT AND TIDNISH, N.S., FOR THE YEAR ENDING DECEMBER 31, 1909.

Deputy Minister of Marine and Fisheries, Ottawa.

SIR,—I beg to submit my annual report for the year ending December 31, 1909.

Robert McClusky, age 64, and Ferguson Brownell, age 52, are the pilots of this port.

The rate of pilotage dues is \$1 per foot inwards and outwards and \$2.50 to remove a vessel from the ballist ground to the loading ground. Coasting vessels pay no pilotage dues

The amount of foreign shipping which entered and cleared during the season was

five vessels of 5,013 tons, all engaged in the lumber trade with Great Britain.

The total amount of dues collected during the year is \$171; 5 per cent of which is retained by the secretary as salary.

I am, sir, your obedient servant,

BURBEE ROCKWELL, Secretary.

APPENDIX No. 24.

REPORT OF THE PILOTAGE SUPERINTENDENT OF MONTREAL, P.Q., FOR THE YEAR ENDING DECEMBER 31, 1909.

PILOTAGE OFFICE, Montreal, P.Q., December 28, 1909.

Deputy Minister of Marine and Fisheries, Ottawa

Sir,—I have the honour to present a report of the working of the Montreal Pilotage

for the year 1909.

The offices in Montreal are situated on the water front, No. 223 Commissioners street, Captain James J. Riley is the superintendent, Mr. J. Omer Michaud, is the assistant, Mr. Louis Pinoteau is the messenger, and Mr. J. A. Rolland is the night guardian. This office is open all the year round, but the night guardian is only employed and paid for the season of navigation.

The offices in Quebec are on Dalhousie street, opposite the office of the Quebec pilots, and the Boutman's landing, Mr. Ulric Thibaudeau is the officer in charge, and he is assisted by Mr. Prudent Beaudet, who has charge during the night. This office is only open during the season of navigation, and the night guardian goes off duty and

off pay at the close of navigation.

At the close of the year 1908, the number of pilots was 50, and that number has

been kept during the year 1909.

Cn November 20, 1908, branch pilot George Joseph Dussault was pensioned by reason of physical disability, and on January 15, 1909, selected apprentice David J. Perrault, was promoted to the rank of branch pilot in his stead.

On April 24, 1909, branch pilot Ulric Groleau was pensioned by reason of defective sight, and on June 4, 1909, selected apprentice Napoleon Lachance, was promoted to

the rank of branch pilot in his stead.

On May 14, 1909, branch pilot J. B. Nadeau, who was then under suspension for ebriety, was allowed to resign, and on June 25, 1909, selected apprentice Henri Bouille, was promoted to the rank of branch pilot in his stead.

On August 1, 1909, branch pilot Prudent Beaudet was pensioned by reason of advanced age, and on August 1, 1909, selected apprentice Théode Perron, was promoted

to the rank of branch pilot in his stead.

Appendix No. 1.—Shows the names of the pilots, their age, place of residence, date of branch, remarks, number of trips to Montreal, number of trips to intermediate ports, total number of trips, earnings to Montreal, earnings to intermediate ports, total earnings, how employed, whether on special service or tour-de-rôle.

The total amount earned by pilots was seventy-two thousand one hundred and forty-seven dollars, and thirteen cents (\$72,147.13), without taking into account the

money earned by moving vessels in the harbour.

The largest amount earned during 1909 by any one pilot, was two thousand seven hundred and ninety dollars and eighty-one cents (\$2.790.81), and the smallest was four hundred and fifty-four dollars, and fifty-nine cents (\$454.59), but this latter amount was by a pilot who only received his branch on August 1.

The number of branch pilots assigned to special service was 37, and on tour-de-

rôle, 13

The amount earned by the 37 special service men, was sixty-three thousand, six hundred and fifty-seven dollars and sixty-seven cents (\$63,657.67), and by the 13, (exclusive of movages) eight thousand four hundred and eighty-nine dollars and forty-six cents (\$8,489.46), an average of one thousand seven hundred and twenty dollars, and forty-seven cents (\$1,720.47) for each special service pilot, and six hundred and-fifty-three dollars and four cents (\$653.04) for each tour-de-rôle man (exclusive of movages), but including the money earned by movages, the average was eight hundred and six dollars, and eighty-nine cents (\$806.89), for each tour-de-rôle man.

It is to be observed in this connection, that no account was ever kept of the money earned by the special service men for movages, but the approximate amount earned by the tour-de-rôle men has been kept this year, on account of the importance of the sum,

viz.: \$2,000.

Appendix No. 6.—Shows the earnings of each man on tour-de-rôle for the years 1908 and 1909. The movages were not included in the totals of 1908, but they are included for 1909.

The behavior of the pilots has been generally good.

Two pilots were suspended for two months each for ebriety; on good behaviour they

were reinstated, and are now conducting themselves well.

Several cases of accidents to vessels have been investigated, but in two cases only was negligence proven against the pilots. One of them was fined fifty dollars (\$50), and the other was censured and warned.

All the fines that were unpaid at the time of my last report, have since been paid. Two cases of disobedience of orders in respect to by-law 23, have been reported. In one case the offender surrendered the money earned by taking a vessel that should have been taken by a tour-de-rôle man, and he also paid a fine of thirty dollars (\$30). The other man has not yet refunded the money, as instructed by the Department, giving as his excuse the fact that he has not received any money for piloting the SS. Dundonian.

Some irregularities occurred in respect to moving vessels in the harbour, but these were promptly discovered and stopped.

During the month of January of this year, a board of examiners (of which I was chairman), met for the purpose of examining apprentice pilots. Eight candidates presented themselves, five succeeded in passing, and three failed.

Appendix No. 2.—Shows the names of the selected apprentices, and gives a summary of the work done by them. It will be noted in this connection, that the number of selected apprentices is now seven, as was arranged between the Committee of Pilots and the Deputy Minister of Marine and Fisheries, last January.

Appendix No. 3.—Shows full list of apprentice pilots at the beginning of this season, with their ages, place of residence, and date of license. The men on this list who have a red star before their names, are the seven selected apprentices. No complaints have been made against any of these young men during the season.

Appendix No 4.—Shows the names of the persons who are receiving pensions from the Pilots' Superannuation Fund, and the amount received by each every three months.

The Pilots' Superannuation Fund is in the custody, and under the administration of the Finance Department in Ottawa. This office serves as a disbursing agency for the fund, remits all moneys received, and renders an account to the Finance Department for all moneys received on account of the fund.

Appendix No. 5.—Shows the number and description of vessels reported to this office during the season 1909, their total tonnage, also the number of masters and craws, and the number of inward passengers.

Appendix No. 7.—Shows the changes that have taken place from the time the Department took over the governance of the pilotage, up to the present time.

Appendix No. 8.—Shows the tariff of rates for pilotage in this district.

The Montreal Pilots' Association, at their annual meeting held this month, elected the undernamed pilots as members of their committee, to serve during the year 1910:

WILBROD GAUTHIER, President. ALBERIC ANGERS, Secretary. BARTHÉTEMI ARCAND. J. OSWALD FRENETTE. CAS. B. HAMELIN.

All respectfully submitted by Your obedient servant,

JAMES J. RILEY,
Superintendent of Pilots.

Captain L A. Demers, Chief of Pilotage, Department of Marine and Fisheries, Ottawa.

APPENDIX No. 8.—MONTREAL PILOTAGE OFFICE.

By-Law 44 of the By-Laws of the Montreal Pilotage District.

By-law 44.—From and after the coming into force of the present by-laws, the following fees shall be payabla for pilotage between the harbours of Montreal and Quebec, and between the several places therein mentioned.

PILOTAGE RATES.

From Father Point to Quebec.	Per	Fоот.
	Upwards.	Downwards,
May 1 to November 10 November 10 to November 19 November 19 to March 1 March 1 to May 1.	3 %7 4 95 6 02 4 41	3 40 4 46 5 54 3 93

MONTREAL TO QUEBEC.

MOSTREAL TO QUEBEC.
From the harbour of Quebec to Portneuf and the opposite side of the river St. Lawrence, or below Portneuf and above the harbour of Quebec. For the pilotage of any vessel in tow, or propelled by steam (except as hereinafter mentioned) for each foot of draught of water:—
Upwards
of water:—
Upwards 0 $62\frac{1}{2}$ Downwards 0 $62\frac{1}{2}$ For the pilotage of any vessel under sail, for each foot of draught of water :—
Upwards
From the harbour of Quebec to Three Rivers and the opposite side of the river St. Lawrence, or any place above Portneuff and below Three Rivers. For the pilotage of any vessel in tow or propelled by steam (except as hereinafter mentioned,) for each foot of draught of water—
Upwards
For the pilotage of any sea-going vessel propelled by steam, for each foot of draught
of water—
Upwards \$ 1 75 Downwards 1 75 From Montreal to Three Rivers 1 75 From Three Rivers to Quebec 1 75
For the pilotage of any vessel under sail, for each foot of draught of water—
Upwards
From the harbour of Quebec to Sorel and the opposite side of the river St. Lawrence, or any place above Three Rivers and below Sorel. For the pilotage of any vessel in tow or propelled by steam (except as hereinafter
mentioned), for each foot of draught of water:—
Upwards
For the pilotage of any sea-going vessel propelled by steam, for each foot of draught of water:—
Upwards \$ 1 87 $\frac{1}{2}$ Downwards 1 87 $\frac{1}{2}$
For the pilotage of any vessel under sail, for each foot of draught of water;—
Upwards \$ 3 15 Downwards 2 10
From the harbour of Quebec to the harbour of Montreal, or to any place above Sorel and below the harbour of Montreal.
For the pilotage of any vessel in tow or propelled by steam (except as hereinafter mentioned), for each foot of draught of water:—
Upwards \$2 00 Downwards 2 00
For the pilotage of any sea-going vessel propelled by steam, for each foot of draught
of water :— Upwards Downwards 2 50

For the pilotage of any vessel under sail, for each foot of draught of water :-

Upwards..... \$4 20

From the harbour of Montreal to Sorel or to any place above Sorel and below Hochelaga, and from Sorel, or to any place above Sorel and below Hochelaga, to the harbour of Montreal, for each foot of draught of water for each such pilotage :-

> Upwards......\$ 1 00 Downwards 1 00

For the removal of any vessel from one wharf to another, within the limits of the harbour; or from any of the wharfs into the Lachine canal; or out of the said canal to any of the wharfs in the harbour; or from the foot of the current; or from Longueuil into the harbour; or from the harbour to the foot of the current or to Longueuil; For each such service.....\$ 5 00

APPENDIX No. 7.—MONTREAL PILOTAGE OFFICE.

At the opening of navigation 1904, the number of branch pilots was (53) fiftythree.

The following three were taken of, which reduce the number to (50) fifty:— Pilot Cyrille Bélisle, died May 26, 1905.

" J. Sifroid Labranche, dismissed, October 14, 1905.

" Gédéon Groleau, pensioned May 1, 1906.

Pilot Alfred Frenette, pensioned from May 1, 1906—replaced by Oswald Frenette, branched March 26, 1906.

Pilot Alfred St. Amant, pensioned from June 1, 1906—replaced by Chas. B.

Hamelin, branched June 8, 1906.

Pilot Néré Bellisle, pensioned from November 27, 1906—replaced by Tancrède Perron, branched December 1, 1906.

Pilot Narcisse Perrault, pensioned from January 11, 1907—replaced by J. Dela-

voie Frenette, branched April 1, 1907.

Pilot Jos. Edouard Pleau, dismissed from January 11, 1907—replaced by Fortunat Hamelin, branched April 20, 1907.

Pilot Nestor Arcand, pensioned from May 1, 1907—replaced by J. Cyriac Gauthier, branched July 3, 1907.

Pilot C. Lydéric Bouillé, pensioned from May 1, 1908—replaced by J. B. Angers,

branched July 7, 1908.

Pilot G. Jos. Dussault, pensioned from November 20, 1908—replaced by David J. Perrault, branched January 15, 1909.

Pilot Ulric Groleau, pensioned from April 24, 1909—replaced by Napoléon

Lachance, branched June 4, 1909.

Pilot J. B. Nadeau, resignation tendered October 21, 1908, resignation accepted

May 4, 1909—r eplaced by Henri Bouillé, branched June 25, 1909.

Pilot Prudent Beaudet, pensioned from August 1, 1909—replaced by Théode Perron, branched August 1, 1909.

> JAMES J. RILEY, Supt. of Pilots.

APPENDIX No. 5.—MONTREAL PILOTAGE OFFICE.

STATEMENT showing the number and sort of vessels reported in this office, total tonnage, total of crews and number of passengers inward, for season 1909.

Seagoing vessels Lake steamers Schooners Barges, tugs and steam yachts	$\frac{270}{27}$
Total Total tonnage of these vessels The number of masters and crews was Number of passengers inward	2,190,756 46,841

JAMES J. RILEY, Supt. of Pilots.

MONTREAL, December 18, 1909.

APPENDIX No. 4.—MONTREAL PILOTAGE OFFICE.

List of Pensioners of the Montreal Decayed Pilots Fund—Amount Payable each quarter.

Number.	Name.	Amount Payable Each Quarter.	Address.
2 3 4 5 6 7 8 9 10 11 12 13 14 15 He	idow David L. Bouillé. Athanase Dufresne. Victor Gagnon. Alexis Gauthier. Octave J. Hamelin. Adolphe Lisé. David Mathieu. Edouard Naud. Jean Nault. Elzéar Bellisle. Zéphirin Bouillé. Cyrille Bélisle. Joseph Pleau. Nestor Arcand. eirs Josaphat Sauvageau, care Gustave Picard, tutor. d. pil. Jean Arcand. L. A. Bouillé. Philippe Belanger. Joseph Chandonnet. Pierre Gagnon. Louis Mayrand. Augustin Naud. Liboire Perrault. Trefflé Toupin. Alfred Frenette. Gédéon Groleau. Alfred St. Amant. Néré Bellisle Narcisse Perrault. C. Lydéric Bouillé. G. Jos. Dussault. Ulric Groleau. Prudent Beandet.	37 33 37 37	Deschambault, P.Q. Champlain, P,Q. Deschambault, P.Q. Sla Dufferin st., Montreal. 77 Fabre st., Montreal. Sorel, P.Q. Deschambault, P.Q. " Lachevrotière, P.Q. Batiscan, P.Q. Bureau Parè, P.Q. 1419 Notre Dame st, Onest. Ste. Cunégonde, Montréal. Deschambault, P.Q. Lévis, P.Q. Lévis, P.Q. Lévis, P.Q. Ste. Anne de la Pérade, P.Q. Ste. Anne de la Pérade, P.Q. Ste. Anne de la Pérade, P.Q. Cac à la Tortue, P.Q. Grondines, P.Q. Deschambault, P.Q. Grondines, P.Q. Deschambault, P.Q. Grondines, P.Q. Grondines, P.Q. Grondines, P.Q. Grondines, P.Q. Grondines, P.Q. Grondines, P.Q. Ste. Famille st., Quebec.

APPENDIX No. 3.—MONTREAL PILOTAGE OFFICE.

List of apprentice pilots for and above the harbour of Quebec with other particulars regarding them, age, residence and date of license.

Those with a star before their names are the Selected Apprentices.

No.	Name of Apprentice.	Age.	Residence.	Date of License.
*2 *3 *4 *5 *6 *6 *7 *8 9 10 11 12 13 14 15 16 17 18 19 20 21 22 23	Napoléon Lachance, Branched Henri Bouillé, Branched Théode Perron, Branched Bona Dussault, Passed. Joseph Arthur Arcand, passed. F. X. Rivard. Joseph Mayrand. Jules Brière. Napoléon de Villers Achille Gosselin. Armand Marchand Donat Paquet. Edmond Lacroix. Thomas Houde. Cyprien Marchand. Emilien Naud. Jos. Origène Perrault. Oscar Perron. Jos. Edmond de Villers François Beaudry. Horace Léveillé. André Gauthier. Arthur de Villers. Gaston Lavigne. Chs. Auguste de Lachevrotiere. Alphonse Hallé. Octave Brunet.	26 25 26 28 26 28 26 29 28 23 23 24 23 23 23 23 23 23 23 21 19 11 19 11 11 11 11 11 11 11	442 King St., Quebec. Deschambault, P.Q. St. Marc des Carrières, P.Q. Champlain, P.Q. Grondines, P.Q. Lachevrotière, P.Q. Lotbinière, P.Q. Deschambault, P.Q. Three-Rivers, P.Q. Grondines, P.Q. Contrecœur, P.Q. St. Antoine de Tilly, P.Q. 1563 St. André, Montreal Deschambault, P.Q. 284 Dufresne St., Montreal Deschambault, P.Q. St. Louis de Lotbinière, P.Q. Ste. Anne de la Pérade, P.Q. Bastican, P.Q. Deschambault, P.Q. St. Louis de Lotbinière, P.Q. St. Louis de Lotbinière, P.Q. 308 Drolet St., Montreal Lotbinière, P.Q. 195 Queen St., Quebec. 42 Cuvilliers St., Montreal.	n 25, 1909 Aug. 1, 1909 Dec. 4, 1900 aug. 16, 1899 n 16, 1899 Dec. 30, 1903 n 40, 1903 n 50, 1903 n 6, 1908 Aug. 15, 1907 May 6, 1908 n 6, 1908 sept. 17, 1908 May 10, 1909 n 12, 1909 Aug. 31, 1909 Oct. 14, 1909

JAMES J. RILEY,

Montreal, December 18, 1909.

Supt. of Pilots.

APPENDIX No. 2,—MONTREAL PILOTAGE OFFICE.

SELECTED apprentice pilots for and above the harbour of Quebec.

Summary of the work of the selected apprentice pilots for and above the harbour of Quebec, showing the number of trips made with branch pilots, on ocean steamers during the year 1909.

1.	Napoléon Lachance.	made	30 trips,	ther	branched,	June 4, 1	909.
2.	Henri Boulllé,	6.6	30	6.6	6.6	June 25,	1909.
3.	Theode Perron,		31	6.6	6.6	August I,	1909.
4.	Bona Dussault,	6.6	57	6.6			
5.	J. Arthur Arcand,	6.6	50	6.6			
6.	F. X. Rivard,	6.6	53	6.6			
7.	Joseph Mayrand	6.6	51	6.6			
8.	Jules Brière,	6.6	66	6.6			
9.	deVillers Napoléon,	6 6	51	"	Promoted June 30,		l Pilots List,
10.	Achille Gosselin,	66	27	"	Promoted to Pilots List		Apprentice I, 1909.

JAMES J. RILEY,

MONTREAL, December 18, 1909.

Superintendent of Pilots.

APPENDIX No. 6.—MONTREAL PILOTAGE OFFICE.

EARNINGS of each Tour-de-Rôle Pilot for the years 1908 and 1909.

Name of Pilot.	Pilotage Earnings in 1908.	Pilotage Earn- ings in 1909.	Add for Movages in 1909. Approximately,	Total Earnings in 1909.
	\$ cts.	S ets.	\$ cts.	8 cts.
Naud, Onesine Brunðt, Célestin. Dussault, Honoré	964 99 911 36 738 59	722 11 948 24 703 53	225 00 325 00	947 11 1,273 24 703 53
Perrault, Alexis	745 14	422 53 434 36	175 00 65 00	597 53 499 36
Belisle Arthur Perrault, Anthyme Raymond, J. N	755 35 787 33 1,053 63	663 83 746 59 832 94	110 00 210 00 375 00	773 83 956 59 1,207 94
Paquet, Damien	997 44 1,058 18	724 07 809 29	110 00 130 00	834 07 939 29
achance Nap., branched June 4, 1909		571 94	85 90	656 94
1909		550 44	95-00	645 44
1, 1909		359 59	95 00	454 59
	8,002 01	8,489 46	2,000 00	10,489 46
Bouillé, Narcisse Groleau, Ulric Nadeau, J. B. Angers, J. B. Labranche, J. M.	938 67 714 73 583 38 907 26 940 27			
	12,686 32			

The five last named men are not on tour-de-rôle this year.

JAMES J. RILEY,

Superintendent of Pilots.

APPENDIX No. 1.—BRANCH PILOTS FOR

STATEMENT showing the number of branch pilots for and above the harbour of and whether employed on

_					- Inproject on
No.	Name of Pilot.	Age.	Residence.	Date of Branch.	Remarks.
_					
1	Naud, Onésime	68 69	Deschambault, P.Q	Mar. 16, '70.	
	Brunet. Célestin	66	36 Ste. Famille, Que 42 Euvilliers St., Mtl	Fev. 28, 72.	
3 4	Auger, Cléophas Labranche, Ferdinand	$\frac{64}{62}$	Pointe Louis	Sen 99 71	
	Bouillé, Louis, Z	60	Portneuf	Jan. 16, '78	
6 7	Gauthier, Laurent Nault, Delavoie	58 55	11 11	Dec. 10, '79	
	Gauthier Wilbrod	57		Dec. 10, '79.	
9	Dufresne, Georges	60	11 11	Dec. 10, '80	
10 11	Arcand Norbert Bouillé, Tancrède	56 56	Champlain, P.Q	Dec. 10, 80.	
12	Raymond, Wilfrid	55	11 11	Apl. 20, '88	Member of Committee.
13	Hurteau, Joseph P	48	164 Parc Lafontaine St., Montreal.	Mar. 20, '89	
14	Perrault, Edouard	60	Deschambault, P.Q	Mar. 20, '89	
15 16	Dussault, Honoré Brière Arthur	56 53	Ste. Pétronille, P.Q	Apl. 28, '91	
17	Perrault, Alexis	47	Portneuf, P.Q	Apl. 28, '91.	
18 19	Naud, Aubert	49 56	Deschambault, P.Q	June 23, '91. July 11, '93	
20	Dussault, Napoleon	48	11 11	Apl. 3, '94.	
21	Arcand, Barthélémi	48	11 11	Apl. 3, '94.	Member of Committee.
22	Bellisle, Prudent	47	11 11	Apl. 3, '94.	
23 24	Arcand, Georges	$\frac{45}{43}$	Three Rivers, P.O	Apl. 3, '94. Apl. 3, '94.	
25	Perrault, Georges	44	Three Rivers, P.Q	Sep. 11, '94.	
26 27	Bouillé, Narcisse Léveillé, Joseph	50 46	Batiscan, P.Q	Oct. 9, 94. June 18, '95.	
28	Perron, Séverre	51	115 Chr. Colom, Montreal	Apl. 14, '96.	
29	Angers, Albéric	35	Ste. Anne de la Pérade, Que.	Mar.14, 38.	Secretary Committee
30	Bélisle, Arthur	47	Deschambault, P.Q	Sep. 20, '98.	1
$\frac{31}{32}$	Hamelin, G. T Perrault, Amthyme	36 41	Grondines, P.Q	Sep. 20, 98. May 1, 1900.	President Committee
33	Raymond, J. N	40	Lévis, P.Q	Oct. 4, 1900.	
34 35	Bourrassa, J. Henri Paquin, E. Azarias	32 37	18 du Pont St., Quebec	Apl. 16, '01. June 13. '02.	
36 37	Labranche, J. Melville Paquet, Damien	35 36	Portneuf, P.Q	Feb. 4, '93.	
38	Gariepy, J. Arthur	31	Grondines, P.Q	A 1 .00 .100	
39	Gagnon, Albert	35	Ville, Montreal Three Rivers, P.Q		
40	Frenette, J. Oswald	34	Portneuf, P.Q	Mar. 26, '06.	
41 42	Hamelin, Chs. B Perron, Tancrede	29 32	Three Rivers, P.Q	June 8, 706.	
			Montreal	Dec. 1, 00.	
43 44	Frenette, J. Delavoie	32 32	Portneuf, P.QSt. Romuald, P.Q	[Apl. 20, '07].	
45	Gauthier, J. Cyriac	29	1235 Sanguinet St., Montreal.	July 3, 07.	Member of Committee.
46	Angers, J. B	29	Ste. Anne de la Pérade, Que.	ouly 7, 08.	
4.77	Demonit Daniel I	29	11 11 11	Ion 15 '00	
47	Perrault, David J				
48	Lachance, Napoléon	26	442 King St., Quebec Deschambault, P.Q	June 4, '09.	
49 50	Bouillé, Henri	25 26	Deschambant, F.Q	Aug. 1, '09.	
_					
	* Mr. Davidet mes consid	and a	n Aug 1909 and replaced	by Mr The	ode Perron branched

^{*}Mr. Beaudet was pensioned on Aug., 1909, and replaced by Mr. Théode Perron, branched Montreal, December 8, 1909.

AND ABOVE THE HARBOUR OF QUEBEC.

Quebec during the year, 1909, their age, residence, number of pilotage, earnings special service or tour-de-rôle.

Number of trips to		intermediate		trips to intermediate		Total No. of trips.	Earnings to Montreal.	Earnings to interme- diate ports,	Total earnings.	Employed on special service or tour-de-Rôle.
In.	Out.	In.	Out.		S ets.	\$ ets.	\$ cts.			
10 6 9 16 16 16 20 18 20 11 18 12 15	12 6 17 17 16 16 14 17 16 11 18 23 15	1	1 1	26 12 31 33 32 32 34 37 36 36 38 30	623 30 695 64 838 28 1,878 88 1,942 89 1,940 74 2,158 68 1,654 68 2,305 58 846 33 1,796 75 2,169 54 1,759 96	98-81 109-96 65-33 72-33	722 11 695 64 948 24 1,878 88 1,942 89 1,940 74 2,158 61 1,720 01 2,305 58 846 33 1,869 08 2,169 54 1,759 96	Tour-de-Rôle. C.P.R. Atlantic Line Tour-de-Rôle. Donaldson Line. C.P.R. Atlantic Line C.P.R. Atlantic Line Allan Line. Dominion Coal Co. Allan Line. Quebec S. S. Co. Dominion Coal Co. Allan Line. Thomson Line.		
16 15 12 16 6 15 16 16 14	16 15 4 16 6 17 16 15	2 3 2 		36 30 21 38 12 32 32 32 29	1,625 49 1,488 59 547 52 1,613 81 422 53 1,932 29 1,790 76 1,759 17 1,061 68	139 86 156 01 200 81 45 50	1,765 33 1,488 59 703 53 1,814 62 422 53 1,932 29 1,790 76 1,804 67 1,061 68	Dominion Coal Co. Manchester Line. Tour-de-Rôle. Head Line. Tour-de-Rôle. Dominion Line. Allan Line. Thomson Line. Intercolonial Coal Mg		
18 9 7 14 15 14 16 19	$ \begin{array}{r} 18 \\ 7 \\ 6 \\ 18 \\ 14 \\ 14 \\ 17 \\ 13 \end{array} $	1 1 1 2	1 7 1 1 2	38 24 13 33 29 30 37 32	1,770 94 695 39 434 36 1,887 62 1,447 42 1,654 47 1,578 61 2,028 02	71 75 263 64 42 88 64 46 136 40	1,842 69 959 03 434 36 1,930 50 1,447 42 1,718 93 1,715 01 2,028 02	Co. Dominion Coal Co. Direct Line Ship'g Co Tour-de-Rôle. Dominion Line. Manchester Line. Thomson Line. Dominion Coal Co. White Star Dominio Line.		
10 17 11 11 11 17 25	17 6 15 17 22	1 3 1 1 . 9	2 1 3 2 1	21 36 23 29 36 63	575 88 1,622 34 573 55 746 69 1,700 46 2,301 36	87 95 75 11 173 04 86 25 64 75 489 45	663 83 1,697 45 746 59 832 94 1,765 21 2,790 81	Tour-de-Rôle. Dominion Coal Co. Tour-de-Rôle. Taur-de-Rôle. Dominion Coal Co. Nova Scotia Steel Coal Co.		
12 13	12 8			24 21	$\begin{array}{c} 1,307 \ 57 \\ 724 \ 07 \end{array}$		1,307 57 724 07	Canada Line. Tour-de-Rôle.		
17 13 18 14	18 6 18 13	1 1	1 4 1	37 27 36 23	1,736 35 591 55 1,750 91 1,291 42	71 75 217 74 31 22	1,808 10 809 29 1,750 91 1,325 64	Dominion Coal Co. Tour-de-Rôle. Dominion Coal Co. Elder Dempster & Co		
17 13 15 16 16	17 12 14 18 16	1		34 27 29 34 32	1,910 64 904 67 1,517 83 2,027 87 1,123 18	64 23 24 50	968 90 1,517 83 2,027 87	Donaldson Line. Dobell Line. Allan Line. C.P.R. Atlantic Line Ton-de-Rôle, then Tl Atlantic Coast S. S. Co.		
15 9 10 6	14 8 8	1 1 i	· · · · · · · · · · · · · · · · · · ·	30 18 18 11	1,021 23 541 46 550 44 331 59	30 94 30 48 28 00	571 94 550 44	Co. Tour-de-Rôle, then Carbray Line. Tour-de-Rôle. Tour de-Rôle. Tour-de-Rôle.		

APPENDIX No. 25.

REPORT OF THE NANAIMO PILOTAGE AUTHORITY FOR THE YEAR ENDED DECEMBER 31, 1909.

NANAIMO, B.C., January 8, 1910.

G. J. Desbarats, Esq.,
Deputy Minister of Marine and Fisheries,
Ottawa.

SIR,—By direction of the board of pilot commissioners, I have the honour to inclose herewith statements of the accounts of the Nanaimo pilotage authority for the year ending December 31, 1909.

Your obedient servant,

TULLY BOYCE,

Secretary.

NANAIMO PILOTAGE AUTHORITY.

STATEMENT of Disbursements for the year ending December 31, 1909.

By salary secretary and treasurer	\$	600	00
Office expenses		523	37
Commission to collectors		541	80
Pilot boat account		350	00
Pilot station expenses		3,521	98
Travelling and personal expenses		3,600	00
Refunds		77	95
Reserve fund.		420	00
Net earnings	2	3,649	27
· ·	-\$3	3,284	37

J. S. KNARTSON, Chairman.

TULLY BOYCE,

Secretary.

Approved,

THOMAS O'CONNELL,
H. B. SHAW,
J. T. GIBSON,

Commissioners.

NANAIMO PILOTAGE AUTHORITY.

STATEMENT of vessels which paid pilotage fees for the year ending December 31, 1909.

British.

Steamers	139	Pilotage	fees	\$15,010	94		
Sailers	$\overline{2}$	46		202	62		
Barges	2	6.6		40	00		
O .			-			\$15,253	56

Foreign.

Steamers	403	Pilotage	fees	817.119	36		
Sailers	9	46		490	44		
Barges	20	66		421	01		
o a constant						18,030	81
						233 981	27

NANAIMO PILOTAGE AUTHORITY.

PILOTAGE returns for the year 1909.

Licensed pilots:-

Name.	Age.
Christensen, James	68
Butler, James Edgar	49
Owen, William David	43
Yates, Albert Francis	57
Gosse, Josiah	45
Foote, John Calvin	49
Butler, John William	39

Rates of pilotage. - \$1 per foot draught, and 1 cent per ton net register. Special rates for mail steamers and tugs.

APPENDIX No. 26.

REPORT OF THE PILOTAGE AUTHORITY OF NEW WESTMINSTER, B.C., FOR THE YEAR ENDING DECEMBER 31, 1909.

NEW WESTMINSTER, B.C., Jan. 6, 1910.

G. J. Desbarats, Esq.,

Na

Deputy Minister of Marine and Fisheries, Ottawa.

I hereby present the report of the pilotage authority of the port of New Westminster, B.C., for the year ending December 31, 1909.

Name of pilot, W. S. Wooster, age 33, serving full district.

Number of vessels reported liable to pay pilotage.

	111Wa	ius. Outwards.
British sailing vessels		2 3
" steam "		
Foreign sailing "		1
	2:	2 22
tionality of vessels reported inwards.		
British	19	e
American		2
German		1
		-
	2:	2

Total amount received for pilotage services for the year, as follows:-

From British vessels			
	Total	\$1,472	80

Rates of pilotage for the district is as follows:—

(a) For vessels under sail \$2 per foot draught of water, and one cent per net registered ton.

(b) For vessels in tow of a steamer \$1 per foot draught of water and one cent per net registered ton.

(c) For steamers \$1 for foot draught of water and one cent per net registered ton.

Respectfully submitted,

F. P. MAXWELL, Secretary.

APPENDIX No. 27.

REPORT OF THE PILOTAGE AUTHORITY OF ST. JOHN, N.B., FOR THE YEAR ENDING DECEMBER 31, 1909.

> OFFICE OF PILOTAGE AUTHORITY, DISTRICT OF ST. JOHN, N.B., January, 8, 1910.

G. J. Desbarats, Esq., Deputy Minister of Marine and Fisheries, Ottawa.

SIR,—Inclosed herewith, please find the annual returns for this pilotage district, for the year ending December 31, 1909, all of which, I trust, you will find in order.

> I have the honour to be, sir, Your obedient servant,

> > J. M. THOMAS,

Sect.-Treas.

REVENUE ACCOUNT.

		1		
	ş	ets.	8	ets.
Receipts— Licenses to 23 pilots	$\frac{40}{2,292}$	5 00 0 00 2 67 75	0.450	40
Expenditures— Auditing accounts for 1908 J. & A. McMillan, stationery, &c Office rent Salary Secretary Treasurer Sundries	100 1,000	00 05 00 00 00	2,452	42
Amount transferred to Pilot Fund Account			1,162 $1,290$	
			2,452	42
PHOT FUND ACCOUNT. Dr.	\$	cts.	s	cts
Pensions paid to pilots. " widows and children Funeral expenses. To balance.		00 00	1,897 5,801	
			7,699	73
Cr.				
By balance December 31, 1908. By interest on Dominion Savings Bank deposits, 12 months April 1, 1909	245 1,290		6,164	08
By amount from Revenue Account	1,230		1,535	65
			7,699	-

SPECIAL FUND.

		=
· Cr.	\$	cts.
By balance, December 31, 1908	4,538 1,800	81 80
	6,339	61

STATEMENT of Funds.—The St. John Pilot Commissioners as per auditors report, December 31, 1909.

Investment Account.	\$ cts.	\$ ets.
Dominion Savings Bank per Pass Book No. 744	5,879 31 2,542 06	8,421 37
Bank of New Brunswick		3,720 22 12,141 59

PILOTS INDIVIDUAL EARNINGS FOR YEAR 1909.

	\$ ets.	\$ cts
Total amount of pilotage received	2,292 67 1,800 80	38,237 47
- Providence Proceedings		4,093 4
Contra.		34,144 0
Bennett, James Cline, Alfred Cline, Richard B. Doyle, James. Doherty, Joseph Doherty, Robert Lahey, William Lahey, Frank L. Miller, James H. Murray William. McKelvey, Fenwick M. Quinn, William Rogers, Bartholomew Spears, James S Spears, Henry. Spears, Martin. Spears, William J Sherrard, John L. C Stoot, Richard Scott, Richard Scott, William. Phomas, John S Fraynor, Thomas	2,035 40 678 65 896 58 2,273 97 2,436 35 2,138 58 516 60 1,662 95 1,507 93 1,065 95 2,435 15 2,143 95 2,285 40 442 50 2,124 57 911 95 1,379 75 1,198 60 2,246 32 2,46 32 1,003 56 2,507 84 239 10	34,144 00

LICENSED PILOTS 1908-1909.

Name.	Age.	Residence.	Remarks.
Bennett, James	52	St. John, N.B	
Cline, Alfred	52		
Cline, Richard B	39 72	11	
Doherty, Joseph	63	11	
Doherty, Robert	24	11	
Lahey, William	80 38	11	
Miller, James H	31	11	
Murray, William	36		
Quinn, William	62 52	11	
Spears, James S	64	11	
Spears, Henry.	58	11	
Spears, Martin Spears, William J.	52 23	11	
Sherrard, John L. C.	75	11	
Stone, Thomas J	56 58	11	
Scott, Richard Scott, William	53	11	
Thomas, John S	61	11	
Traynor, Thomas	56		
McKelvey, Fenwick M. McAnnulty, John	23 71	Musquash, N.B	Licensed for Musquash only.
2. Colling of Cities of Collins o		and the state of t	zaroza zor zarusi ding.

Vessels arriving at the port of Saint John, N.B., (subject to pilotage) for the year ending December 31, 1909.

<u> </u>	British.	Foreign.	Total.
Schooners Brigs and brigantines		195	311
Ships. Barques and barquentines. Steamships.	2	9 35	11 253
Total	336	239	575
Amount of pilotage received	\$29,974 61	\$8,262 86	\$38,237 47

RATES OF PILOTAGE FOR THIS PILOTAGE DISTRICT.

			Per foot	DRAUGHT OF	WATER.
		_	Inward.	Outward.	Trans- porting
2 11			8	ŝ	s
On all steamship			2 00		
			0.80		
			0 00		
		1		1 75	
		<u>d</u>		1 75	
		Fundy		2 75	
On all sailing ve			1 50		
				4.0"	
		id			
		Fundy (not compulsory)			0.6
		der			2 (
	and up	to 400			3 5
u 400 n	11	500	· ·		5 (
n 500 n	11	1,000		i i	7.0
.т 1,000 п	11	1,500			9 0
1,500 11	11	2,000			11 (
11 2,000 11	11	2,500			13 (
11 2,500 11	11	3,000			15 0
11 3,000 11	11	3,500			17 (
11 3,500 11	11	4,000			19 (
1 4,000 m	11	4,500			21 (
" 4,500 "	11	5,000			23 (
One Tone and	Over	·			25 €

APPENDIX No. 28.

REPORT OF THE PILOTAGE AUTHORITY OF HALIFAX FOR THE YEAR ENDED DECEMBER 31, 1909.

Halifax, N.S., January 6, 1910.

The Deputy Minister of Marine and Fisheries, Ottawa.

Sir,—I beg to inclose accounts of the Halifax Pilot Commission, for the year ending December 31, 1909, as follows:—

Receipts and expenditures.

Superannuation fund.

List of pilots.

List of pensioners.

Report of vessels inward and outward.

I am, sir, your obedient servant,

FRANK J. PHELAN, Secretary.

RECEIPTS AND EXPENDITURES.

1909.		\$ ets.	\$ etr.
Jan. 1 B Dec. 31		993 00 2,106 94 1,362 60	3,976 45
Dec. 31	Salary Rent Expense—Office Telephone. Books and stationery Apprentices Superannuation Auditor Balance	50 00	8,438 99 4,462 54
			8,438 99

SUPERANNUATION FUND.

Jan. 1 Balance Dec. 31 Commission Interest	\$ ets. 31,662 33 1,153 00 993 00
Paid Pensions	33,808 33 1,520 00 32,288 33

INVESTMENTS.

1			
Deminion Steels		© 91 201 16	\$ cts.
Savings Bank		9,451 09	
	osit		
11 11 02.31			32,288 33

LIST OF PILOTS—HALIFAX DISTRICT.

No.	Name.	Age.	Address.
2 3 4 5 6 7 8 9 10 11 12 13 14 15 17 18 19 20 21 22	Flenming, James Renner, James G Power, Lemont Baker, William Bayes, Lawrence Thomas, Frank Brackett, Bernard Hayes, William Brackett, Wallace Holland, John Renner, Edward Hanrahan, James Hayes, John Spears, James Beazley, John F. Gorman, William Martin, Charles F White, William Hayes, Thomas Reyno, Thomas Reyno, Thomas Mackay, Francis. Latter, Henry	25 22 74 31 33 28 35 24 28 23 72 59 50 37 43 52 50 49	Halifax, N.S. Portuguese Cove. Halifax. "" Herring Cove. "" Dartmouth. Halifax. Ferguson's Cove. Halifax. do. do. do. do. Halifax. Purcell Cove. Halifax.

LIST OF PENSIONERS—HALIFAX DISTRICT.

Name.	Address.	Amount.
Hayes, Patk	Cortuugese Cove Boston Bear Cove Boston Halifax Herring Cove	$200 00 \\ 200 00 \\ 75 00 \\ 75 00 \\ 75 09$

RETURN of Vessels inward at port of Halifax N.S., from January 1 to December 31, 1909—subject to pilotage.

BRITISH.

Schooners.	Barques.	Steamers.	Tonnage.	Amount,
80	9	698	1,592,200	\$18,334 11

FOREIGN.

Schooners.	Barques.	Steamers.	Tonnage.	Amount,
84	10	110	110,957	\$3,094 20

RETURN of Vessels outward at port of Halifax N.S., from January 1 to December 31 1909—subject to pilotage.

BRITISH.

Schooners.	Barques.	Steamers.	Tonnage.	Amount.
33	7	654	1,443,223	\$11,334 06

* FOREIGN.

Schooners.	Barques.	Steamers.	Tonnage.	Amount.
15	7	106	97,220	\$1,478 20

All vessels propelled by steam, and coasting between Halifax and any Atlantic port in the Dominion of Canada, Newfoundland or the United States of America, if spoken by a pilot inward and refuse to accept the services of same, must pay half pilotage, and if a pilot be employed, full pilotage must be paid.

Sailing vessels which do not accept the services of a pilot either inward or outward,

when such services are offered, must pay full pilotage.

PILOT RATES AT HALIFAX.

					 								In	Fr	ee.	Ou	t F	ree.
Vessels of	1941 +	one and	under										\$	(ets.		\$ 0	ets.
	$\frac{120}{120}$														60			00
11		11	200	tons	 	 ;												
11	200	11	300	1.1	 	 		 	 		 	 		13	20		- 8	40
11	300	11	400	11	 	 		 	 	 	 	 		16	80		10	80
17	400	11	500	11	 							 		19	20		12	00
11	500	11	600											21	60		13	20

Over 600 tons, an additional sixty cents for every 100 tons (or fractional part thereof), inward, and thirty cents outwards. Payment of outward pilotage for all vessels of 200 tons and upwards to be compulsory.

FRANK J. PHELAN,

Secretary.

APPENDIX No. 29.

REPORT OF THE PILOTAGE DISTRICT OF ST. MARY'S AND LISCOMBE, N.S., FOR THE YEAR 1909.

January 18, 1910.

To the Deputy Minister of Marine and Fisheries, Ottawa.

SIR,—On account of the death of Wm. Pride, Esq., who was secretary of the pilot commissioners of St. Mary's, Liscombe and Gegoggin district, about the first of the year, very suddenly, we, the other commissioners, have endeavoured to collect the returns of the several pilots, and I am sending you herewith a list, prepared in some kind of a manner, but not all thorough, as I see the St. Mary's pilots did not give date of departure of vessels. We should appoint a new secretary and treasurer in future to have returns made at right time and in a thorough manner.

Yours respectfully,

JAS. HEMLOW Jr.
Acting Secretary.

PILOT RETURNS FOR PILOTAGE DISTRICT OF ST. MARY'S, LISCOMBE AND

EDWARD QUINN, PILOT, St. MARY'S, No. 1.

Date of Arrival. Where from.	Rig.	Name of Vessels.	Port of Register.	Ton- anage-	Name of Master.	Fees.
May 2 Halifax 21 Norway July 14 Norfolk Sept, 4 La Have Oct. 17 Boston Nov. 7 St. John, N.B. 17 Halifax	Barque Steamer Schooner	Hertha Raven Laura C Bessie C. Beach. Hattie C	Foreign British	522 832 249 272 160	Harpell. Thonsen. Jensen. Smith. McKeogne. King. Allison.	\$ ets. 10 00 30 00 35 00 20 00 20 00 14 00 20 00

JOHN P. BURNS, ST. MARY'S, No. 2.

May 10 Halifax. Schooner. J. L. Nelson British. July 20 " Tern Schooner Rescue " Oct. 2 Lunenburg " Y. V. Conrad. " Nov. 10 Halifax. Schooner. Grace Darling "	300 Weldou	$\frac{20}{12} \frac{00}{00}$
--	------------	-------------------------------

G. B. RILEY, LISCOMBE, No. 1.

,						Crowe, inward outwaad F or Llverpool, England	24 50 26 50
		EMER	Y MISNER, L	ISCOMBE, N	o. 2.		
Oct. Nov.	20 Liverpool, Eng 5 For Halifax		SS. Briardenne		1,727 1,727	Crowe, inward	24 50 26 50 17 27
		SETH S	McKINLAY, L	ISCOMBE, 1	Vo. 3.		
Oct.	29 Sherbrooke	Schooner	Bessie C. Beach	British	284	McKeague	20 00

JAS. HEMLOW,
Acting Secretary

APPENDIX No. 30.

REPORT OF RICHIBUCTO PILOTAGE AUTHORITY FOR THE YEAR ENDING 31st DECEMBER, 1909.

RICHIBUCTO, N.B., January 27, 190

Deputy Minister of Marine and Fisheries, Ottawa.

SIR,—The Pilotage Commissioners of the District of Richibucto met in the office of W. E. Forbes, on September 28, 1909, W. J. Brait in the chair.

The newly appointed members of the board were present: R. O'Leary, Frank

Curran, W. E. Forbes and Fred Ferguson.

The chairman explained the object of the meeting, namely for re-organization of the Board.

W. J. Brait was re-elected chairman and Fred Ferguson, secretary, to the commissioners.

A general discussion of matters connected with the port then took place.

There was considerable shipping during the past season both foreign and home trade.

The commissioners are pleased to report that there were no accidents of any kind to any of the vessels at this port.

The commissioners heartily commend the government for establishing a lifeboat

service at this port.

While this season, the crew were only organized for practice, we hope that ere long the government will see fit to make the service a stationary one for this port.

We commend the government further for the increased interest they are taking in the matter of lights and buoys along this coast.

Remain yours truly,

FRED FURGUSON, Secretary Pilotage Commissioners.

APPENDIX No. 31.

REPORT OF THE VICTORIA AND ESQUIMALT PILOTAGE AUTHORITY FOR THE YEAR ENDING DECEMBER 31, 1909.

VICTORIA, B.C., January 20, 1910.

G. J. Desbarats, Esq.,

Deputy Minister of Marine and Fisheries, Ottawa.

SIR, —I am instructed by the above authority to forward to you duplicate copies of the annual report of this authority for the year 1909.

I am, your obedient servant,

J. KINGHAM,

Secretary Treasurer.

STATEMENT SHOWING THE PILOTAGE RATES FOR THE DISTRICT OF VICTORIA AND ESQUIMALT, B.C.

(18) Vessels bound to other ports and coming to anchor in 'Royal Roads,' th pilotage shall be free, except the services of a pilot are employed, when pilotag according to the following graduated scale shall be payable:-

From inside, or north of 'Race Rock,' to Royal bay, or vice-versa, 50 per cent of the prescribed rates under clause (b) section 18. From Beechy Head to 'Royal Roads'

or vice versa, \$1 per foot.

From Pillar point to 'Royal Road' or vice versa, \$3 per foot.

From Cape Flattery to 'Royal Roads,' or vice versa, \$6 per foot draught of water. (b) For vessels entering into or clearing from the ports of Victoria and Esqui-

malt, the rates of pilotage shall be as follows :-

(1) For regular ocean steamers, 50 cents per foot draught of water and \(\frac{1}{2}\) cent per net registered ton up to a maximum of 3,500 tons, on the inward voyage, and 50 per cent of the above on the outward voyage subject to a discount of 20 per cent.

(2) For irregular ocean steamers, \$1 per foot draught of water and \(\frac{3}{4}\) cent per

net registered ton.

- (3) For regular steamers in the coasting trade between San Francisco and Lynn Canal inclusive, the rates shall be the same as for regular ocean steamers as rated in Clause 1.
- (4) For vessels under sail, \$2 per foot draught of water and 1 cent per net registered ton.

(5) For sailing vessels in tow \$1.50 per foot draught of water and 1 cent per net

registered ton.

- (6) For all vessels entering into or clearing from William's Head Quarantine Station, the rates shall be 50 per cent of the prescribed rates of any class of vessel for Victoria and Esquimalt, subject to exemption in section 17, clause 7; provided, however, that all coasters between San Francisco and Lynn canal inclusive, when compelled by special instructions from the Dominion government to call at William's Head Quarantine Station, shall be exempt from pilotage dues unless the services of a pilot are requested.
 - (7) For all vessels of 500 tons and under, 75 cents per foot draught of water.

GULF PILOTAGE.

For a'l vessels from the limits of the ports of Victoria and Esquimalt to the limits of all ports on Puget Sound and Gulf of Georgia, shall be \$1 per foot draught of water.

Steamers making regular trips to Victoria and Esquimalt and having paid the prescribed rates under clause (b) on the inward voyage and returning again to either of said harbours within a period of twenty days, shall pay only half the inward rates.

Receipts—British "Foreign "Examination Fees. Surplus	40	$\begin{array}{c} 24 \\ 00 \end{array}$
	13,866	93
Expenditure—Pilots drawing, surplus, 1908 Deposited in Savings Dept. (Canadian Bank of Com-	514	86
merce	55	64
Pilots' drawings	11,660	93
Secretary's salary.	600	
" rent and expenses	420	
Miscellaneous expenses	212	
Surplus	403	
	13,866	93
Names of Pilots:—		.ge.
John Thompson		62
Samuel Bucknam		60
William Cox		55
John Newby		61
Board of Commissioners :—		
 A. B. Fraser, Sr., Esq. Captain Wm. Grant. H. F. Bullen, Esq. Captain I. Gould. F. A. Pauline, Esq. 		
STATEMENT OF PILOTS FOR 1909.		
Descints as non statement about		

Receipts as per statement above. Surplus, 1908 Drawings, 1909	514 11,660	
	12,175	79
Expenditure as per pilots monthly. Log for up-keep of pilots plant	$3,653 \\ 8,522$	
_	12,175	79

APPENDIX No. 32.

REPORT OF THE PILOTAGE AUTHORITY OF RESTIGOUCHE, N.B., FOR THE YEAR ENDING DECEMBER 31, 1908.

Campbellton, N.B., December 31, 1909.

Hon. L. P. Brodeur, K.C., M.P., Minister of Marine and Fisheries, Ottawa.

Sir,—I have the honour to hand you herewith the report of the commissioners for the year ending December 31, 1909, and trust the same will meet with your approval. All of which is respectfully submitted.

Your obedient servant,

FRANK S. BLAIR, Secretary Treasurer.

Ports.	2	Steam.		Sail.		Total.	Dues.	Com- mission.	Net to Pilots.		
Campbellton, N.B Dalhousie River Louison Total	4	Tons. 31,646 25,545 7,931 65,122	34 10	Tons. 20,512 5,628 893 27,033	No. 60 24 7	Tons. 52,158 31,173 8,824 92,155	\$ cts. 4,057 10 1,531 88 414 46 6,003 44	\$ cts. 121 71 45 95 12 43 180 09	\$ cts. 3,935 39 1,485 93 402 03 5,823 35		

Members of the Pilotage Club of Restigouche, N.B.:-

E	Age.
Robert McNeil	68
Jos. Elsleiger	53
Neil Neilson	35
Wm. Donahue	42
Dan C. McNeil	33
John McNeil	
Ed. Elsleiger. Pilot Master	

Commissioners for district :--

WM. F. NAPIER, Chairman, W. S. MONTGOMERY, A. H. HILYARD,

D. CHAMPOUX,

F. S. Blair, Secretary Treasurer.

CAMPBELLTON, N.B., December 31, 1909.

PILOTAGE RATES.

The rates of pilotage including the properly securing and mooring all ships or vessels pilotage for the several ports within the pilotage district of Restigouche shall be as follows:—For every foot of water any ship or vessel shall draw at the time inward or outward bound in the port of Dalhousie, Benjamin, Beaver Point, Nash's Creek, Jacquet River, or any loading station east of Dalhousie on the Bay of Chaleur, \$1.50; port of Campbellton, \$2; Oak Bay or any loading station east of same, west of Dalhousie \$2, when ships proceed direct from sea.

Ships bound for Dalhousie, Benjamin, Beaver Point, Nash's creek, Jacquet river, or any loading station east of Dalhousie, calling at any of the said harbours for orders, or to discharge ballast, cargo, or otherwise on ship's account, \$1.50, and thence to the said port of loading stations on the Bay of Chaleur \$0.75 per foot on draught of such

ship at the time.

Ships bound for Campbellton, Oak Bay or any loading station east of Oak Bay and west of Dalhousie, waiting at Dalhousie or any of the outer or bay ports to discharge ballast, cargo, or otherwise on ship's account, \$1.50 and thence to the said port of Campbellton \$0.75; Oak Bay or any loading station east of Oak Bay, and west of

Dalhousie \$0.75 per foot on draught of such ship at the time, and vice versa.

For the removal of any ship including the properly securing and mooring such ship the following rates viz:—The sum of one dollar and fifty cents for ships not exceeding one hundred and twenty tons; the sum of two dollars for ships over one hundred and twenty tons and not exceeding two hundred tons; the sum of three dollars for ships over two hundred tons, and not exceeding three hundred tons; the sum of four dollars for ships over three hundred tons, and not exceeding six hundred tons; and the sum of five dollars for all ships over six hundred tons; and when the distance of removal extends four miles, fifty per cent additional to above rates. In addition to above rates all vessels propelled wholly or in part by steam shall pay one cent inwards and one cent outwards per net registered tonnage.

APPENDIX No. 33.

REPORT OF THE PILOTAGE AUTHORITY OF ARICHAT. C.B., FOR THE YEAR ENDING DECEMBER 31, 1909.

ARICHAT, C.B., January 2, 1910.

Deputy Minister Marine and Fisheries.
Ottawa.

SIR,—I beg to make a report of the pilotage district of the county of Richmond

for the year ending December 31, 1909.

I desire to say that there is very little doing at this port now, as the sailing vessels are few over 120 tons register, which is the limit of tonnage making them liable to pilotage. Steamboats are exempt, and the American fishing schooners are under 120 tons register. There is only one branch pilot here now, Albert Boucher. He piloted only three vessels in the port this year. The pilot collects the pilotage in this port.

I am, sir, your obedient servant,

ISIDORE LEBLANC,
Secretary of Pilotage.

LIMITS OF RICHMOND PILOTAGE AUTHORITY.

The limits of Richmond Pilotage District N.S. extends from Point Tupper in the Strait of Canso to Cape Fourche, and includes all waters in and adjoining the county of Richmond including St. Peter's Canal and southern portion of Bras d'Or Lake.

RATES OF PILOTAGE FOR THE PILOTAGE DISTRICT OF RICHMOND COUNTY, N.S.

All vessels belonging to the county of Richmond and all fishing vessels (when actually engaged in fishing) when such vessels do not exceed 250 tons, are exempted from pilotage dues.

Pilotage dues, inward.

For vessels	s of 120	tons to	150	tons										 S	6	50
6.6	150	66	200	6.6											7	50
4 G	200	6.6	250	6.6											9	00
6.6	250	66	300	66									,		10	00
66	300	16	350	4.6			. ,						٠		11	00
6.6	350	66	400	66											12	00
And for e	very add	litional	fifty	tons	or	fra	eti	ior	t	he	re	oi			0	75

Outward pilotage is 1/2 above rates.

Arichat pilotage is in the pilotage district of Richmond, N.S. Pilotage compulsory and full when vessels are spoken.

APPENDIX No. 34.

REPORT OF THE PILOTAGE AUTHORITY OF SHEDIAC, N.B., FOR THE YEAR ENDING DECEMBER 31, 1909.

SYDNEY, N.S., December 31, 1909.

Deputy Minister of Marine and Fisheries, Ottawa.

S_{1R},—I beg to submit the annual report of Shediac, N.B., pilotage authority, for the year ending December 31, 1909.

The following are the pilots licensed by the pilotage authority of this port:—

	Age.
Thomas McGrath	63
Olaf Hendrickson	48
Paul P. LeBlanc	60

The rate of pilotage for the pilotage district of the port or harbour of Shediac is \$1.50 per foot draught of water for vessels inwards and \$1.50 per foot draught of water for vessels outwards bound, and for the removal of any ship or vessel and seeing such ship or vessel properly secured and moored the sum of \$4 for each such removal, hauling a vessel into the wharf or dock from the stream not to be considered a removal, also all ships or vessels propelled by steam or driven by power other than sails shall pay '04c. per ton on her registered tonnage in addition to the above rates.

The total amount received as pilotage dues from the foreign ships is \$383.91.

The total amount received from British ships is \$36.00.

The total amount received from sailing vessels is \$318.25.

The total amount received from vessels propelled by steam is \$101.66.

All the money received was paid to the pilots for their services.

Yours truly,

E. R. McDONALD.

APPENDIX No. 35.

REPORT OF THE PILOTAGE AUTHORITY FOR THE DISTRICT OF PARRSBORO', N.S., FOR THE YEAR ENDED DECEMBER 31, 1909.

PARRSBORO', N.S., January 4, 1910.

Deputy Minister of Marine and Fisheries, Ottawa.

S_{IR},—I beg to submit the report of the pilotage authority for the district of Parrsboro', N.S., for the year ended December 31, 1909.

6 British vessels paid pilotage amounting to \$2	
7 Foreign "	60 50
13	7 003
Paid pilot Robert Anderson	73 00

PILOTAGE NON-COMPULSORY.

Inward pilotage rates, \$1.25 to \$2.50 per foot draught for sailing vessels and 50 cents per foot draught additional for steamers.

Outward pilotage rates, \$1.50 to \$2.50 per foot draught for sailing vessels and 50 cents per draft foot additional for steamers.

E. GILLESPIE, Secretary.

APPENDIX No. 36.

REPORT OF THE PILOTAGE AUTHORITY OF MIRAMICHI, N.B., FOR THE YEAR ENDING DECEMBER 31, 1909.

Newcastle, Miramichi, N.B., January 3, 1910.

Deputy Minister of Marine and Fisheries, Ottawa.

SIR,—I have the honour to hand you herewith the pilotage returns for the district of Miramichi, N.B., for the year ending December 31, 1909.

I am, sir, your obedient servant,

BYRON N. CALL, Secretary Treasurer.

PILOTAGE RETURNS.

Class of vessel.	No. of Vessels.	Total.
Vessels reported inwards— British steamers "sailing vessels Foreign steamers "sailing vessels Vessels reported outward— British steamers "sailing vessels Foreign steamers "sailing vessels Vessels removed—	40 19 38 21 41 21 38 21	118
British steamers sailing vessels Foreign steamers sailing vessels	10 2 16 6	34

PILOTAGE RETURNS.

Class of vessel.	Amount.	Total.
Total amount of pilotage inwards—	\$ cts.	cts.
British steamers	2,092 13	
" sailing vessels. Foreign steamers.	434 26 2,143 94	
sailing vessels	518 65	
Total amount of pilotage outwards—		5,188 98
British steamers	1,931 87	
" sailing vessels	549 00 2,463 88	
sailing vessels	671 00	
Total amount for removals—		5,615 75
British steamers	98 00	
" sailing vessels	$\begin{array}{c c} & 16 & 00 \\ 126 & 00 \end{array}$	
sailing vessels	30 00	
		270 00
· ·	J.	11,074 73

NATIONALITIES OF VESSELS PILOTED INWARDS FOR YEAR 1909.

RATES OF PILOTAGE.

When inward bound And in addition to the above for all vessels propelled wholly or in part by steam When outward bound And in addition to the above for all vessels propelled wholly or in part by steam For the removal and mooring of vessels of over 300 tons. And where the distance of removal exceeds four miles, 50 per cent additional on the	\$0.02 per reg. ton. \$2.00 per foot. \$0.02 per reg. ton. \$4.00.
above rate. Removals within a distance of one mile are not compulsory; but, when pilots are requested by masters to perform this service, the charge is Steam tug boats towing one or more barges with cargo inwards, may depart outwards after having paid full pilotage for the tug and barges inwards, without paying any outward pilotage, except on the tug.	\$4.00.

LIST OF PILOT BOATS LICENSED.

No.	Name.	Tonnage.	Captain's name.	Fir licen	rst ised.
16	Princess Louise	30 95	Asa Walls	н	1879 1897 1900

No.	Name of pilots.	Age.	wh	For nat service.	Remarks
2	Louis Jimmo.	55	Full	license.	
	Francis Martin	75	- 11	11	
	Maxime Martin	64	11	11	
	Alexander Wilson	63	- 11	11	
11	Robert J. Walls	58	11	**	
22	William Walls, sr	55	11	11	
26	John McCallum	57	- 11	11	
	James Nowlan	58	- 11	11	
29	George Sutton	58	- 11	0	
	Jas. A. Nowlan	54	- 11	11	
31	George T. Tait	52	- 11	11	
32,	Joseph Jimmo	54	11	H	1
	James McCallum	65	11	11	
	John Martin	50	- 11	H	
36	Asa Walls	50	11	11	
37	William Walls, jr	52	11	11	
	John Nowlan.	53	- 11	11	
	Michael J. Jimmo.	42	- 11	11	
	Geerge M. Nolan	53	- 11	11	
44 .	George Savoy	65	11	11	

THE MIRAMICHI PILOTS IN ACCOUNT WITH B. N. CALL, SECRETARY-TREASURER.

1909.		\$	cts
	Dr.		
June 18. " 18. " 18. " 18. " 18. " 17. " 17. " 17. " 17. " 17. " 18.	R. J. Walls, cleaning pilots' office, &c. J. B. Snowball Co., account Schr. Princess Louise. J. B. Snowball Co., account Schr. Princess Louise. Mirannichi Steam Navigation Co., fares. J. B. Snawball Co., account Schr. Senator Snowball. George Stothart, account Schr. Princess Louise. George Stothart, account Schr. Princess Louise. George Stothart, account Schr. Senator Snowball. James A. Nowlan, fitting out Schr. Senator Snowball W. S. Loggie Co., account Sch. Princess Louise. W. St. Loggie Co., account Sch. Princess Louise. J. J. Yorstons, draft repairs to Schr. Senator Snowball at Pictou, N. S. Asa Walls, amount advanced, J. J. Yorston at Pictou, N. S., repairs to Schr. Princess Louise Thos. Forhan & Co., draft on Jas. A. Nowlan, sails for schooner Senator Snowball. J. B. Snowball Co., account Schr. Senator Snowball. Asa Walls, account Schr. Princess Louise. George P. Searle, rent to pilot's office for one year, to April, 1910 Edward Burke, account Schr. Princess Louise. Edward Burke, account Schr. Princess Louise. W. S. Loggie Co., account Schr. Princess Louise. W. S. Loggie Co., account Schr. Princess Louise. W. S. Loggie Co., account Schr. Senator Snowball. R. J. Walls, horse hire pilots to and from vessels and telegrams, &c. J. B. Snowball Co., account Schr. Princess Louise. J. B. Snowball Co., account Schr. Princess Louise.	1 2 14 14 19 17 18 18 18 18 18 18 18 18 18 18 18 18 18	90 00 00 15 30 35 55 65 65
" 18 " 18 " 18 " 18 " 27 Dec. 13	A. C. McLean, account Schr. Princess Louise A. C. McLean, account Schr. Senator Snowball Miramichi Steam Navigation Co., fares. A. & R. Loggie, rent warehouse, year 1909. E. Johnson, stationery for pilots' office	7 17 3 10	25 32 21 75 00 20
11 13 1 13 1 13 1 13 1 13 1 1 13 1 1 13 1	sea. Secretary-Treasurer postage stationery and telephone tolls Secretary-Treasurer 3 per cent commission on \$11,474.73 pilotage collected	-	
	Cr.	11,474	73
11 13	By amount collected pilotage in \$5,188 98 " " out 5,615 75 " for removals 270 00		
n 13.,	a carmings of photo outside.	11,474	73

B. N. CALL, Secretary Treasurer to Pilotage Commissioners.

J. C. MILLER,

Chairman.

APPENDIX No. 37.

REPORT OF THE PILOTAGE AUTHORITY OF BUCTOUCHE, N.B., FOR THE YEAR 1909.

BUCTOUCHE, N.B., January 4, 1910.

Deputy Minister of Marine and Fisheries, Ottawa.

Sir, -- I herewith transmit pilotage returns for the pilotage district of Buctouche for the year 1909.

In accordance with notification I herewith inclose pilotage returns for the district of Buctouche for the year 1909, which I hope will reach you in due time and be satisfactory.

Your obedient servant,

JOHN C. ROSS, Secretary.

- Names and ages of pilots licensed:

 Joseph Crossman, age 58 years.
 Joseph Belleisle, age 53 years.
 John Mooney, age 35 years.
 Francis R. Smith, age 35 years.
 Peter A. Smith, age 43 years.
 Joseph Duplessis, age 50 years.
- 2. The above-named pilots are licensed to undertake the pilotage of vessels of every description within and throughout the pilotage district of Buctouche.

3. Pilotage dues are charged as per section 12 of rules and regulations for tho

district. viz., \$1.50 per foot draught of water, both inward and outward bound.

4. Total amount of pilotage dues collected during the year, \$201.25 paid as under:—

1 Sailing vessel, foreign, making 2 trips	\$ 64 50
3 Steam coal barges, British	100 75
8 Schooner, British optional:	36 00
· ·	
	\$201 25

5. The pilotage as above was paid to the pilots who performed their duties as such to the respective vessels.

6. No new licenses were issued, nor any expenses incurred during the year.

APPENDIX No. 38.

REPORT OF THE PILOTAGE AUTHORITY OF ST. ANNES, N.S., FOR THE YEAR ENDING DECEMBER 31, 1909,

St. Annes, N.S., Jan. 5, 1910.

SIR,—I beg to submit my report for the year 1909.

Return of vessels that paid pilotage at port of St. Annes, N.S., during the year from Jan. I to Dec. 31, 1909.

1909.	Name of vessel.	Rig.	Country to which str. belonged.	Tonnage.	Amount paid inward.	Amount paid outwards.	Total
1909.					\$	\$	\$
Iay 5 S	.S. Francis	S.S.	Norway.	696	17	17	34
11 7	Francis	S.S.	Norway.	696	_		_
ıı 27	Francis	S.S.	Norway.	696	17	17	34
ıı 30	Fraucis	S.S.	Norway.	696	_	- 1	
une 11	Francis	S.S.	Norway.	696	17	17	34
12	Francis	S.S.	Norway.	696			
0.4	Francis	S.S.	Norway.	696	17	17	34
uly 5	Francis	S.S. S.S.	Norway.	696	1.7	1.7	
11 6	Francis.	S.S.	Norway.	696 696	17	17	34
₁₇ 18	Francis.	S.S.	Norway.	696	17	17	34
11 20	Francis.	S.S.	Norway.	696	1.1	14	94
ug. 1	Francis	S.S.	Norway.	696	17	17	34
11	Fvancis	S.S.	Norway.	696	11		
ıı 15	Francis	S.S.	Norway.	686	17	17	34
n 17	Francis	S.S.	Norway.	698			_
и 31	Francis	S.S.	Norway.	696	17	17	34
ept. 12	Francis	S.S.	Norway.	696			
n 14	Francis	S.S.	Norway.	696	17	17	34
n 25	Francis	S.S.	Norway.	696	-	-	_
a 27	Francis	S.S.	Norway.	696	17	17	34
ct. 10	Francis	S.S.	Norway.	696	_	/	-
n 12	Francis	S.S.	Norway.	696	17	17	34
u 26	Francis	S.S.	Norway.	696	} <u> </u>	-	-
ov. 17	Francis	S.S.	Norway.	696	17	17	34
u 19	Francis	S.S. S.S.	Norway.	696 696	15	1.77	9.4
ec. 10	Francis,	S.S.	Norway.	696	17	17	34
11 11	Francis	S.S.	Norwey.	696	17	17	34
							\$510 00

DONALD McAULEY, Secretary.

APPENDIX No. 39.

PEPORT OF THE VANCOUVER PILOTAGE AUTHORITY FOR THE YEAR ENDING DECEMBER 31, 1909.

VANCOUVER, B.C., January 4, 1910.

The Deputy Minister of Marine and Fisheries, Ottawa, Canada.

SIR,—I have the honour to inclose herewith statement of accounts and of the affairs of the Vancouver pilotage district for year ended, 1909.

At a meeting of the commissioners held yesterday, the accounts were audited and signed by the chairman, and I was instructed to forward same to you.

I have the honour to be, sir, Your obedient servant,

C. GARDINER JOHNSON,

Secretary.

No. of license.	Name of pilot.	Age.	Service in	Remarks.
2 1st Class	William Ettershank George W. Robertson. H. Robson Jones Donald Patterson George W. Robarts	59 54 48	Licensed to pilot vessels of any size or description within the Limits of the Vancouver pilotage district.	Active.

Note.—Pilotage dues now in force are same as approved by Orders in Council, January 19 and February 19, 1907, and are as follows:—

(a) For vessels under sail, \$2 per foot draught of water and one cent per net

registered ton.

(b) For vessels in tow of a steamer, \$1 per foot draught of water and one cent per net registered ton.

(c) For steamers, \$1 per foot draught of water, and one cent per net registered ton.

The pilotage from Cape Flattery or Royal Roads to a line drawn from Point Atkinson to the Nun buoy on Spanish Bank, or to the limits of Howe Sound and vice versa, is not compulsory, but if the services of a pilot are required he shall be paid the following rates:—

From Cape Flattery, \$6 per foot. From Callum Bay, \$5 per foot. From Beachy Head, \$4 per foot.

From Race Rocks or Royal Roads, \$3 per foot.

And for vessels under steam or in tow of a steamer the following rates shall be paid :—

From Cape Flattery, \$3 per foot. From Callum Bay, \$2.50 per foot.

From Race Rocks or Royal Roads, vessels under steam, \$1 per foot.

From Race Rocks or Royal Roads, vessels in tow of a steamer, \$1.50 per foot

				111, 711 101
Number.	Inwards—		Amount.	Total.
$12 \\ 10 \\ 109 \\ 223$	British sailers. Foreign sailers. British steamers. Foreign steamers.		383 47 243 74 7,514 38 5,317 31	13,458 9
11 10 106 221	Outwards British sailers. Foreign sailers British steamers Foreign steamers		412 17 341 07 7,852 60 5,081 12	10,400 %
				13,686 9
				27,145 8
	Aorangi Ben Lee Drummuir Georgia Katanga; Max Monteagle Ning Chow Waddon Wray Castle		. 33 5 29 9 37 2 35 1 35 2 89 5 98 3 41 6	4 8 7 0 6 3 6 1 1
	e in bank, January 1, 1909 ce earnings for year, 1909		\$ cts. 993 44 27,145 86	\$ cts.
Paid pi Office e Pilotag	ents— llots January 5, 1909. llots during year, 1909. expense account, 1909. ge expense account, 1909. e in bank.		993 44 17,481 16 1,121 40 6,950 15 1,593 15	\$28,139 30
	Assets.		Amount. \$ cts.	Total. \$ cts.
ank of M	ontreal ontreal, Savings Department	778 80 1 23 50	1,593 15	Ç CON.
roctest, It	Liabilities.		802 30	2,395 4
iterest, 19	nd 109 rnings undisbursed	778 80 23 50	802 30 1,593 15	
				2,395 4

Approved,

RICHARD ALEXANDER, Chairman.

C. GARDINER JOHNSON,

Secretary.

APPENDIX No. 40.

REPORT OF THE PILOTAGE AUTHORITY OF CARAQUET, N.B., FOR THE YEAR ENDING DECEMBER 31, 1909.

CARAQUET, N.B., January 11, 1910.

The Honourable

The Minister of Marine and Fisheries, Ottawa.

Sir,—I beg to inclose statement of the pilotage dues received within the pilotage authority of Caraquet during the year 1909, also statement of my account as secretary with the pilotage commissioners for the same year.

Both are respectfully submitted to you.

I have the honour to be, sir, Your obedient servant,

> PHILIP RIVE, Secretary to Pilot Commissioners.

ANNUAL STATEMENT OF PILOTAGE DUES IN THE PILOTAGE DISTRICT OF CARAQUET, 1909.

Vessel.	Nationality.	Rig.	Ton- nage.	Date of arrival	of		Name of pilot outwards.	Amount of	pilotage.
Cunta	Swedish Norwegian Russian	0	384 384 518 384	June July 3	4 " 3 3 *July 12 0 " 15 1 Aug. 29	James Sentaire. A. Wilson James Sentaire James Sentaire	James Sentaire.	†36 26 26	80 00 00 00 00 60
* From Sh	ippegan. †	In Shippeg	gan.						-
	Dr.			8 c.		Cr.	8	c.	
To boat lie	Alex, W Jos. H. Peter L	fauvin Tilson Chiasson eBoutillier Sentaire		1 00 1 00 1 00		ery			

\$12.00

\$12 00

Caraquet, January 11, 1910.

PHILIP RIVE, Secretary to Pilot Commissioners.

APPENDIX No. 41.

REPORT OF THE PILOTAGE AUTHORITY OF LOUISBURG, N.S., FOR YEAR ENDED DECEMBER 31, 1909.

Deputy Minister of Marine and Fisheries, Ottawa.

Sir,—I have the honour to submit my annual report of the pilotage authority of Louisburg, for the year ending December 31, 1909.

Ships employing a pilot.	Tonnage.	Amount paid.
39 British steamships	76,143 88,680 5,337	\$ cts. 1,450 85 1,564 00 219 25
Taking orders to ships Docking ships Acting coast pilot		$ \begin{array}{r} 3,234 \ 10 \\ 21 \ 00 \\ 3 \ 00 \\ 20 \ 00 \end{array} $
To commission on stationery	$ \begin{array}{r} 131 \ 12 \\ 406 \ 90 \\ \hline 538.02 \\ 2,740 \ 08 \end{array} $	\$3,278 10
I ard photo cach, cotast.	2,740 08	\$3,278 10

Approved

WM. W. LEWIS, Chairman THOS. TOWNSEND,

Secretary to Pilot Board.

Number of pilots licensed for the port of Louisburg.

No.	Name.	Age.	No.	Name.	Age.
$\frac{2}{3}$	Pope, Pierce Wilcox, Thomas Power, John Tutty, John E.	46	6	Townsend, William H	39

Edward Kelly died February 13, 1909, and John Kelly appointed in his stead, received license March 1, 1909.

Number of boats kept ready for use, 8.

		Rates of	Pilo	tage for Port of Louisburg.	Inward.	Outward
					8 ets.	\$ ct
sail and	l steamsl	ip of 80 t	ons t	o 120	4 00	3 00
11	71	120	11		6 00	4 00
11		200	- 11	300	7 00	5 00
11	11	300	11	400	8 00	6 00
11	11	400	11	500	10.00	8 00
11	11	500	11		11 00	9 00
11	- 11	700	11	1,000	13 60	11 00
11	11	1.000		1,500	15 00	12 00
11	11	1,500		2,000	16 00	14 00
11	11	2,000		2,500	18 00	16 00
		2,500		3,000	22 00	18 00

Over 3,000 tons one cent additional per ton inward and one cent per ton additional outward. Winter pilotage 20 per cent additional on above rates.

Winter pilotage after November 30 up to and including April 30.

APPENDIX No. 42.

REPORT OF THE PILOTAGE AUTHORITY OF PUGWASH, N.S., FOR THE YEAR ENDING DECEMBER 31, 1909.

The Deputy Minister of Marine and Fisheries, Ottawa.

Sir,—I beg to submit on behalf of the commissioners of pilots for ports of Pugwash and Port Phillip, as follows:—

No.	Names of Pilots.	<i>Α</i> ξ e.	No.	Names of Pilots.	Age.
	Neil McKeiver George Heather Russel Heather	47 67 28	4	Clarance Reid	56 31 30

Names of Ships.	Date.	Nation dity.	Pilotage.	Tonnage.	Pilot in charge.
SS. Harland. Syntra Hardt. Leuetra Kerman, Wedal. Jostad. Salasia Havso. Fashoda Berningham. Lovestaken. Pilots have received from schooners, they have earned and been paid.	May June July July July Aug Aug Sept Sept Oct.	Norway German Canadian Norway Norway British Norway British British	\$15 09 \$1 46 \$3 61 \$2 75 \$7 30 37 05 101 84 54 67 80 19 117 54 95 04 35 00 \$ 871 44	217 1,920 1,858 1,950 1,940 655 2,263 1,215 1,782 2,612 2,002 950 8 19,371	A. E. Seaman Neil McKeiver, A. E. Seaman A. E. Seaman A. E. Seaman Neil McKeiver, Russel Heather, A. E. Seaman, Neil McKeiver, Russel Heather, A. E. Seaman, Noil McKeiver, A. Seaman, Noil McKeiver, A. Seaman, George S. King,

Many small schooners enter this port that do not employ a pilot.

 Nationalities of SS.
 Number.

 German.
 2

 Canadian.
 3

 British.
 5

 Norwegian.
 11

The above total pilotage includes all extra mooring and mooring of vessels by pilots in this port for the shipping season of 1909, and no accident has happened to any vessel in this port that has employed a pilot.

The above report is most respectfully submitted.

I am sir, your obedient servant,

ELIAS KING, Secretary of Commissioners of Pilots.

PILOTAGE RATES.

						Inward.	Outward.
Vessels	80	tons and un	der 140	ton	8	\$6 00	\$5 00
4.6	140	66	240	6.6		8 00	7 00
- 6	230	6.6	300	66		10 00	9 00
6.6	300	44	400	6.6		14 00	12 00
4.4	400	4.6	500	6.6		16 00	14 00
6.6	500	66	600	6.6		17 00	15 00
£	600		700	6.6		18 00	16 00
6.4	700	66	800	6.6		19 00	17 00
6.6	800	6.6	900	6.6		20 00	18 00
6.6	900	4.6	, 1,000	6.6		21 00	19 00

And all vessels over 1,000 tons shall pay $2\frac{1}{2}$ cents per ton inward and 2 cents per ton outward additional on the register tonnage of ships that register over 1,000 tons.

All vessels under 80 tons accepting pilots shall pay 5 cents per ton outward.

Vessels over 1,000 tons register after entering the harbour and being safely moored by a pilot and employ a pilot to be moved and moored again to dock wharf or loading-berth shall pay to the pilot so employed the sum of \$5, and vessels under 1,000 tons except schooners of 300 tons shall pay \$3 to the pilot so employed.

All vessels in charge of a pilot detained outside the harbour for the purpose of dis-

charging ballast shall pay \$1.50 per day to the pilot for such detention.

The pilotage limits for the district of Pugwash, is bounded on the east by Cape Cliff, on the west or north west by Lewis Head, a distance of 12 miles.

All of which is most respectfully submitted,

I am, sir, your obedient servant,

ELIAS KING, Secretary of Commissioners of Pilots.

APPEN

STATEMENTS of wrecks and casualties reported as having occurred to British, Canadian in other waters, for the twelve SEA GOING

	SEA GOING							
Date of Casualty.	Names of Ship.	Age of Ship.	Port of Registry.	How Rigged. Iron or wood. Steam or Sailing.	Register Tonnage.			
1908.		Yrs						
Nov. 4	A. K. Maclean	3	Lunenburg, N.S	Schr., wood, sail	176			
Feb. 23	A. W. Perry(106075)	11	Halifax, N.S	Schr., steel, steam	987			
June 17 1909.	Aberdeen	14	St. John, N.B	Wood, steam	137			
Mch. 14 1908.	Ada Mildred (107961)	8	Lunenburg, N.S	Schr., wood, sail	99			
Oct. 26	Advance	6	Windsor, N.S	Schr., wood, sail	295			
Dec. 23	(112060) Advance(112060)	6	Windsor, N.S	Schr., wood, sail	295			
Oct. 2	Advent	- 6	Windsor, N.S	Schr., wood, sail	256			
Aug. 8.,	Albatross (116929)		Vancouver, B.C	Steel, steam	26			
Sept. 20 1909.	Albert D. Mills (112000)	5	Annapolis Royal, N.S	Schr., wood, sail	326			
April 29 1908.	Albert D. Mills (112000)	5	Annapolis Royal, N.S	Schr., wood, sail	326			
Aug. 13	Alice Maud (96955)	18	St. John, N.B	Schr., wood, sail	120			
Oct- 20	Amelia	12	Magdalen Islands, Que	Steam, iron	103			
May 9	Amelia	15	Magdalen Islands, Que	Schr., iron, steam	103			
June 29 1908.	Amethyst	30	Halifax, N.S	Schr., iron, steam	872			
Sept. 19		18	Victoria, B.C	Schr., steel, steam	570			
Sept. 19		18	Victoria, B.C	Schr., steel, steam	570			
Nov. 16	Annie	1	Liverpool, N.S	Schr., wood, sail	193			
Nov. 20	Annie Blanche	14	Parrsboro, N.S	Schr., wood, sail	68			
Aug. 1 1909.	Annie D	27	Shelburne, N.S.	Schr., wood, sail	71			
June 5	Annie Helen(103275)	15	Chatham, N.B.	Schr., wood, sail	12			

D1X 43.

and foreign sea-going vessels in Canadian waters and to Canadian sea-going vessels months ending June 30, 1908-9.

W	R	\mathbf{E}	C	K	S.

WRECKS.				
Port Sailed from. Port Bound to.	Place where Casualty happened.	Cause and Nature of Casualty,	Lives lost and saved.	Remarks.
Belize, B.H., New York,	Long Island Sound, U.S.A			\$ Part 30.
U.S.A. Halifax, N.S., Havana, Cuba, Keywest, U.S.A.	Lat. 24° 42′ N., Long. 81° 68′ W. Atlantic Ocean.	F. Remby. Stranding. Master, E. W. Hickey.		No. damage.
Coles Island Wharf, N.B	At wharf, Coles Island, N.B.	Burnt. Master, Geo. H. Perry.		Total 10,150.
St. Martin, Lunenburg, N.S.	Lat. 19° 40' N., Long. 63° 46' W. Caribbean Sea.	Leaking. Put into St. Tho- mas for repairs. Master, A. Lohnes.		Part.
New Richmond, Philadelphia	Lat. 42° 25' N., Long. 68°	Lost deckload of lath,		
Fernandina, U.S.A., Halıfax, N.S.	30 W. Atlantic. Lat. 33° 40° N., Long. 76° 50° W. N. Atlantic.	Damaged by leaking and loss of Sails. Master,		Part.
Campbellton, N.B., Vinevard Haven, U.S.A.		Burgess.		
Vancouver, B.C., Vancouver, B.C.	English Bay, Gulf Geor-	and Forcastle stove in. Stranded. Master, H. H. Hind.		Part 1,000.
Campbellton, N.B., Vine- yard Haven.	gia. On Pollock, Rip shoal	Stranded. Master, F. W. Pickels.		
Moss Point, Miss, U.S.A., Havana, Cuba.	Lat. 25° 40° N., Long. 88° 20° W. Gulf Mexico.	Lost Spars and Sails in heavy squall. Master F. F. Knowlton.		Part 4,000.
Bridgeport, Conn., St. John, N.B. Pictou, N.S., Pointe Basse	Canada.	Clarence Ewood. Stranded. Master, Ewalls.		
Shelburne, N.S., Lockeport, N.S., Halifax, N.S. Bonaventure, Que., Quebec, Que.	Lockeport Harbour, N.S.	. Wrayton.		
Victoria, B.C., Lockeport, B.C.	P.C. Pacific	I. Locks		
Victoria, B.C., Lockeport, B.C. Ruston, Bar., Bonaces, Bar.	Lat. 52° 43° N., Long. 131° 57° W., Darwin Sound. 15 miles from Bonacca and 12 miles from Ruston.	Capsized by whiriwing.		Total 9,000.
Parrsbero, N.S., St. Stephen, N.B.	Honduras Bay.	Lost anchor and chain and leaking. Master, Roy		Part 800.
Summerside, P.E.I., Pt. Hastings, N.S.	Between Pt. Hawkesbury and Port. Hastings. Strait of Canso.	Smith. Stranded, Master A. Olsen		Part 400.
Chatham, N.B. Tobusentas, N.B.	Miramichi River, N.B	Stranded. Master, J. Wil liston.	· · · · ·	Total 400.

9-10 EDWARD VII., A. 1910

Statement of wrecks and casualties reported as having occurred to British, Canadian in other waters, for the twelve

Date of Casualty.	Name of Ship.	Age of Ship.	Port of Registry.	How Rigged. Iron or Wood. Steam or Sailing.	Register Tonnage.
1909.		Yrs			
April 24 1908.	Aorangi	26	London, G.B	Schr., iron, steam	2,782
July 8	Arcola	11	St. John, N.B	Steel, steam	1,651
Oct. 8 1909.	(108,250) Arizona	25	Liverpool, N.S	Schr., wood, sail	99
Mar. 31	Arkansas	6	Lunenburg, N.S	Schr., wood, sail	98
April 7	(116,497) Arranmore	14	Glasgow, G.B	Schr., iron, steam	500
" 27	(98,579) Arthur Binney	17	Boston, Mass	Schr., wood, sail	80
1908.					
Oet. 5	Ashanti		Liverpool, G.B	Schr., steel, steam	2,186
Aug. 1	Augusta		Norwegian	Bark, wood, sail	
1908.					
Nov. 26	Aurora		Norwegian	Bark, iron, sail	
Oct. 10 1909.	B. B. Hardwick (100,018)	11	Annapolis Royal, N.S	Schr., wood, sail	123
Mar. 25.	Beatrice	20	Pictou, N.S	Schr., steel, steam	353
July 8	Belmont	17	Yarmouth, N.S	Bark, steel, sail	1,415
Dec. 3	(98,630) Bermuda	8	Vancouver, B.C	Wood, steam	49
May	Blanche M. Rose (111,153)	9	St. Johns, Nfd	Schr., wood, sail	49
Dec. 7	Bobs(92,747)	15	Parrsboro, N.S	Sch., wood, sail	97
May 4	Bernu	10	Liverpool, G.B	Schr., steel, steam	2,074
п 21 1908,	Borriolvoola Gha(113,945)	10	Chatham, N.B	Wood, steam	60
Oet. 2	Boston	18	Yarmouth, N.S	Schr., steel, steam	733
Dec. 12 .	Boston (98,585)	18	Yarmouth, N.S	Schr., steel, steam	733

and foreign sea going vessels in Canadian waters and to Canadian sea-going vessels months ending June 30, 1909—Continued.

Port sailed from. Port bound to.	Place where casualty happened.	Nature and cause of casualty.	Lives lost and saved.	Remarks.
				\$
Sydney, N.S.W., Vancouver, B.C., Sydney. N.SW.	Outside Cape Hattery, N. Pacific.	Fracture of main steam pipe. Master, J. D. L. Phillips.		
Preston, G.B., Chatham, N.B.	Hay Cove, St. Paul's Island, N.S.	Stranded. Master, A.Shaw.		Total.
Pawtucket, R.I., U.S.A., Nova Scotia.	Vineyard Haven, Mass., U.S.A.	Collision. Master, Bendrot.		Part.
Lamaline, Oporto	Lat. 43 N. Long. 40 W.	Caught in squall and had		Part (c), 246
Quebec, Que., Esquimalt, B.C	Atlantic. Sea Cove Island, bearing	to jettison part cargo. Struck reef		Part, 500
Boston, Mass., Canso, N.S., Fishing.	Forchu, C.B	Stranded. Master, M. Whalen.		Total, 8,000
Barbados, Montreal, Que	Madame Island Reef. St. Lawrence River.	Stranded		Part, 60,000
	Barachois de Malbaie, Gas- pé.	Foundered. Master, Anderson.	• • • •	Total.
		Stranded. Master, O. Olla-		Total.
Ayres. Clementport, N.S, Boston, U.S.A.	Bay of Fundy. Mouth of Bay of Fundy, N.S.	min. Lost foresail, Master, John Berry.		Part.
St. John, N.B., New York, U.S.A	40 miles N.E. of Cape Cod, U.S.A.	Damaged in gale. Master, E. W. Hickey.		Part (s) 125 (c) 625
In the port of Boston, Mass.	At dock, Boston, Mass	Burnt. Master, F. A. Ladd.		Part, 14,000
Vancouver. B.C., Vancouver, B.C.	In Narrows at Burrard In- let, Gulf Georgia.	Collision with SS. Charmer. Master, R. Clarké.		Part.
Harbour Breton, Fishing	Cranberry Head, Sydney Harbour, N.S.	Stranded. Master, Ballen		Part, 460
Maitlaud, N.S., Boston, Mass, U.S.A.	Bass Harbour, Me., U.S.A.	Dragged anchor in gale. Master, A. S. Falkner.		Part, 1,500
Progress, Mexico, Halifax, N.S.	Atlantic ocean	Low pressure eccentric straps and sheave dam-		Part, 1,000
Pictou, N.S., Summerside, P.E.I., Dalhousie, N.B.	Shippigan Harbour, Gulf St. Lawrence.	aged in bad weather.		Part, 12,500
Yarmouth, N.S., Boston, U.S.A.	Yarmouth, N.S	Sea flooded charthouse and storeroom. Master Abram Simms,		Part.
Yarmouth, N.S., Boston, U.S.A.	Yarmouth, N.S	Bearing of eccentric lost, Master, A. Simms.		

9-10 EDWARD VII., A. 1910

Statement of wrecks and casualties reported as having occurred to British, Canadian in other waters, for the twelve

Date of casualty.	Name of ship.	Age of Ship.	Port of registry.	How rigged. Iron or wood. Steam or sailing.	Register tonnage.
1909.		Yrs		е	
	Boston(985,85.)	18	Yarmouth, N.S	Schr., wood, steam	734
April 15	Burgermeister Peterson.	19	Hamburg	Schr., steel, steam	1780
Aug. 4	C. B Widden	7	Liverpool, N.S	Bktn., wood, sail	349
Dec. 2	(111,698.) Calabria(80,373.)	29	Windsor, N.S	Barge, wood, sail	451
Aug. 12	Cacouna	24	Montreal, Que	Schr., Iron, steam	933
Nov. 20	(87,993.) Calburga (90,478.)	18	Maitland, N.S	Bark, wood, sail	1350
Jan. 20	Calburga(90, 478.)	19	Maitland, N.S	Bark, wood, sail	1350
Nov. 10	Caluna (94,797.)	15	Richibucto, N.B.	Wood steam	15
	Calven Austin	6	Bath, Me. U.S.A.	Schr., steel, steam	2854
June 17		36	Quebec, Que	None, Iron, steam	1154
1908.	(51,646.)	30	water of the state	Trone, from, steam.	1101
Dec. 2	Carib II	7	Shelburn, N.S	Schr., wood, sail	195
Dec. 2	(107,989.) Carrie L. Smith	20	St. John, N.B	Bark, wood, sail	600
April 9	(96,744.) Carrie May	15	Yarmouth, N.S	Sehr., wood, sail	25
Mr'h 31		6	Victoria, B.C	Schr., Wood, steam	81
Nov. 2	(112,243.) Catherine(112,233.)	5	St. John, N.B	Schr., wood, sail	196
	Cecil H. Low	26	Gloucester, Mass. U.S.A	Sohn wood goil	75
1908.	Cecii II. Low	20	Gloucester, Mass. U.S.A	senr., wood, san	10
Dec. 3	Charmer	22	Victoria, B.C	Schr., iron, steam	496
July 14		10	St. John, N.B	Schr., steel, steam	2060
1909.	(106,859.)				
April 28	City of Ghent	38	Halifax, N.S	Schr., iron, steam	119
April 4 1908.	Clarisse	9	Barrington, N.S.	Schr., wood, sail	55
May 7	Clayola	18	Windsor, N.S	Schr., wood, sail	123

and foreign sea-going vessels in Canadian waters and to Canadian sea-going vessels months ending June 30, 1909—Continued.

Port sailed from. Port bound to.	Place where casualty happened.	Cause and nature of casualty.		Remarks.	
				8	
Yarmouth, N.S., Boston, Mass., U.S.A.		Damaged by heavy weather.	• • •	_	
Shields, Philadelphia	42° 2′ N.lat., 63° 58′ W. long.	Lost propellor blades. Mas-		Part.	
Mobile, U.S.A., St. John,	Atlantic Ocean. Lat. 42° 14′ N., long. 69° 20′	ter, P. Hockfedd. Leaking and lost some sails.		Part. 800	
Mobile, U.S.A., St. John, N.B. New York, U.S.A. Windsor, N.S.	W., Atlantic. Near Margaretsville, N.S., Bay of Fundy.	drifted on shore. Master		Total. 5,000	
Montreal, Que., St. John's Nfld.	45 mls. S. W. of St. Pierre, N. Atlantic.	F. Carming. Collision. Master, L. Holmes.		No damage.	
		Leaking. Master, Joe Lewis			
Boston, U. S. A., Buenos Ayres.	Banco Chico, River Plate, Argentine.	Collision with SS. Mab. Master, Lewis.		Trifling.	
Point Duchene, St. John, N.B.	Seal Rock, Pictou, Co.,NS.	Stranded. Master, Whip- ley.		Total, 3,500	
Boston, Mass. U.S.A., St. John, N.B	Wolves bearing S. 1½ mile Bay of Fundy, Can.	Broke propellor shaft. Master W. H. Allan.			
Montreal, Que., Quebec, Que., Gaspé. Que.	St. Valier, River St. Law- tence.	Stranded. Master Lach- ance.		Tota!, (s) 50,000 (c) 15,000	
New York, Perto Cortez, New York.	Gulf Stream, U.SA	Lost jib boom by diving in head sea.		Part, 100	
Bear River, N.S., Buenos Aires, Barbados.	San Franc. Light, Brazil.	Stranded. Master, J. A. Reid.			
Shag Harbour, Shag Harbour	N.S.	Kandeick			
Victoria, B.C., Ladysmith, B.C.	B.C.	In collision with wharf. Master, H. F. Brown		Part, 800	
Ponce-Ports Rico, Honduras, N.Y., U.S.A.	Charlestown.	visions.			
Gloucester, Mass. Shelburne, N.S.	42° 55′ N. Lat., 64° W. long. Atlantic.	Leaking (stress of weather).		Part, 175	
Victoria, B.C., Vancouver, B.C., Victoria, B.C. New York, U.S.A., LaPlata.	Near Brocton, Pt., Vancouver Narrows, B.C.	Collision, with tug "Bermuda." Master R.A. Hunter.		Serious.	
TOTA, U.S.A., LEI lata.	TOTA HATDOM, U.S.A.	Master, L. Cook.		VIN _	
Halifax, N.S., Port Haw- kesbury, Arichat, N.S.		Hole punched in bow by ice. Master, John Hall.		Part, 105	
Halifax, N.S., Liverpool, N. S., Port La Tour, N.S.	Brazil Rocks, Port Mouton Island, N.S.	Struck rocks. Master, W. E. Nickerson.		Part.	
Halifax, N.S., New York, U.S.A.	40 miles E. by N. from Cape ('od, Atlantic.	Lost deckload of lath			

Statements of wrecks and casualties reported as having occurred to British, Canadian in other waters, for the twelve

SEA GOING

Date of oasualty.	Name of ship.	Age of ship.	Port of registry.	How rigged. Iron or wood. Steam or Sailing.	Register tonnage.
1909.		Yrs			
April 3.	Columbia(103,759)		St. John's, Nfld.	Schr., wood, sail	99
April 4	Coquitlam(100,205)	16	Vancouver, B.C	Sloop, steel, steam	166
May 27	Coquitlam(100,205)	17	Vancouver, B.C	Sloop, steel, steam	166
July 7	Cora May	19	St. John, N.B	Schr., wood, sail	117
Dec. 22	(94,758) Cora May	19	St. John, N.B	Schr., wood, sail	117
Aug. 17	Corinto	13	Parrsboro, N.S	Schr., wood, sail	98
Nov. 15	Conrad S	1	Parrsboro, N.S	Schr., wood, sail	299
May 26	Crofton McLeod (111,708)	7	Lunenburg, N.S	Schr., wood, sail	85
Nov. 6	Crescent	6	Maitland, N.S	Schr., wood, sail	99
Oct. 6	Daisy Linden	10	Digby, N.S	Schr., wood, sail	97
1909.	(101,112)				
Mar. 30	Daisy Linden	11	Digby, N.S.	Schr., wood, sail	97
April 4	Daisy Linden(107,112)	11	Digby, N.S	Schr., wood, sail	97
Nov. 21	Della F. Tarr	25	St. Andrews, N.B	Schr., wood, sail	34
Nov. 13	(103,118) Dictator(97,089)	18	Charlottetown, P.E.I	Schr., wood, sail	78
May 20		25	Guysboro, N.S	F. & A., wood, sail	59
Oct. 15	Ditton	7	Liverpool, N.B	Ship, steel, sail	2699
Aug. 21.		25	Lunenburg, N.B	Schr., wood, sail	96
Nov. 24.	(85,736) E. A. O'Brien (90,479)	17	Maitland, N.S	Bque., wood, sail	1,037
Oct. 5.	Earl of Aberdeen (103,013)	14	Parrsboro, N.S	Schr., wood, sail	416
Oct. 13.	Earl Grey	2	Parrsboro, N.S	Schr., wood, sail	379
May 4.		7	St. John, N.B	Bark., wood, sail	736
1909.	(112,238)				
****	Edna V. Pickels	4	Annapolis Royal, N.S	Schr., wood, sail	338

and foreign sea-going vessels in Canadian waters and to Canadian sea-going vessels months ending June 30, 1909-Continued.

WRECK.

Port sailed from. Port bound to.	Place where casualty happened.	Cause and nature of casualty,	Lives lost and saved.	Remarks.
				\$
St. John's, Nfld., Louisburg, N.S., Placentia, Nfld.	St. Esprit Isld., C.B., Atlantic Ocean.	Stranded. Master, A. F. Nickerson.		,
Vancouver, B.C., Coastwise	50° 41′ 13″ N. Lat., 126° 30′ W. Lat., Sargents passage.	Stranded. Master, Alfred Deckson.		Serious.
Vancouver, B.C., Massett, B.C.	Off Cape Roger Curtis, Gulf of Georgie, B.C.	Damaged by fire		Part 1,000.
St. John, N.B., New Bedford, Mass.	Off Cape Cod	Lost foretop mast and gear.		
New York, U.S.A., St. John, N.B.	Vineyard Haven, Mass., U.S.A.	Lost anchor and bob chain.		
Parrsboro, N.S., Machias Seal Isl. Light.	Machias Seal Isl., Bay Fundy.	Stranded. Master, J. J. Taylor.		Total 3,000.
Halls Harbour, N.S., Hava- na, Cuba.				Part 800.
Mahone Bay, N.S., Canso, N.S.	Canso Harbour, N.S	Stranded on reef. Master,		Part 3,000.
Economy, N.S., Vineyard Haven.	Spencers Island, N.S.,	A. Westhaver. Collision with Maple Leaf. Master, J. N. Hantly.		Part 100.
Weymouth, N.S., Boston, Mass., U.S.A.	Parrsboro, N.S. On passage from Waymouth to Boston.	Broke main boon and lost foresail, Master A. Morrell.		
Barbados, St. Stevens, N.B	Lat. 33° N., Long. 63° W., North Atlantic.	Leaking caused by heavy weather. Master, A.Mor- rell.		Part.
Barbados, St. Stevens, N B	Murray's Anchorage, Bermuda.			Total 3,000. C Part 2,938.
Spry Bay, N.S., Halifax, N.S.				Part 1,700.
Murray River, P.E.I., St. Pierre, Miq.	Harbour, N.S. 30 miles East of Louisburg, C.B.	Abriel. Lost main boom and bulwarks damaged. Master, W. H. Bonnell.		Part 300.
Halifax, N.S., Musquodoboit	Sheet Harbour, N.S., N. Atlantic.	Foundered. Master, L. Mc-		Total 700.
Hamburg, Cape Horn		Quinn. Lost Boat and some of bulwarks. Master, J. H. Handers.		Part 5,000.
Halifax, N.S., Louisburg, N.S.	Ship Harbour, N.S	Burnt. Master, A. Mitchell		Total 1,500.
Bridgewater, N.S., Babia Blanes.	North Atlantic	Strained by stress of weather in mid ocean. Master, J. A. Slawenwhite		Serious.
Turks Island, B.W.I., Providence, U.S.A.	31° 35′ N. Lat. 72° 18′ W. Long., Gulf Stream.	Damaged by hurricane, lost rudder. Master, W. J. Publicover.		Part, 3,600
St. John, N.B., Eatonville, N.S.	Entrance to Eatonville, Harbour Parrsboro, N.S.	Stranded. Master, J. T.		Part, 1,500
Bear River, N.S., Buenos Aires.	Lat. 40° 42 N. Long, 58°14 W., Atlantic.	Lost some deckload		Part.
Trinidad, Norfolk, Va Mazamilla.	Unknown	Lost sails		

9-10 EDWARD VII., A. 1910

STATEMENT of wrecks and casualties reported as having occurred to British, Canadian in others waters, for the twelve

					
Date of casualty.	Name of ship.	Age of ship.	Port of registry.	How rigged. Iron or wood. Steam or sailing.	Register tonnage.
1000		57			
1908. Aug 1909.	Edwin A. Grozier	Yrs 46	Charlottetown, P.E.1	Schr., wood, sail	57
May 23	Electric Light	27	Boston, Mass	Aux. schr., wood, gas.	17
23	Ella M. Doughty	25	Portland, Me., U.S.A.	and sail. Schr., wood, sail	51
11 6	Ellen	1	Christiana, Norway	Schs., steel, steam	2,474
Mar. 17 1908.	Emulator	10	Lunenburg, N.S	Schr., wood, sail	99
May 20	Erema H	6	Halifax, N.S	Schr., wood, sail	71
Oct. 30	(112,103) Eric	18	St. John, N.B	Schr., wood, sail	119
May	(96,941) Ethel Blanche	16	Pictou, N.S	Schr., wood, sail	17
Aug. 14	(83,196) Ethel Clarke	17	Digby, N.S	Bktn., wood, sail	397
1909.	(94,705)				
Feb. 13 1903.	Ethyl B. Sumner (100, 436)	8	Moncton, N.B.	Schr., wood, sail	353
Aug. 26	Evadne	7	Pictou, N.S	Schr., wood, sail	341
Oct. 24	(100,705) Evelyn	8	Charlottetown, P.E.I.		167
July 22	(103,794) Falls of Dee	26	Liverpool, G.B		1,845
Nov. 2	(85,935) Fearless	14	Quebec, Que		7
Dec. 12	(100,466) Fleetly		Lunenburg, N.S		174
1909.	(126,109.)	-	,	,	
Feb. 7	Fleetly	1/2	Lunenburg, N.S	Schr., wood, sail	174
1908.	721 75 77				200
	Florence R. Hewson (100,522.)	15	Annapolis Royal, N.S		289
Dec. 21	Frances	5	Weymouth, N.S	Schr., wood, sail	359
	Frances Rene			Schr., wood, sail	144
	Fritzoe	2	Norwegian	Schr., steel steam	2,537
Nov. 8 1909.	Fukin Maru	18	Kobe, Japan	Schr., steel steam	3,087
June	Gay Gordon (The)	11	Shelburno N S	Sohr wood sail	119
1908.	(122,286.)	13	Shelburne, N.S	Schr., wood, sair	110
Dec. 19	Gazelle(75,860.)	30	Weymouth, N.S	Schr., wood, sail	97

	1			
Port sailed from. Port bound to.	Place where casualty happened.	Nature and cause of Casualty.	Lives lost and saved.	Remarks.
Charlottetown, P.E.I., Canso, N.S.	N. Harbour, Port Haw- kesbury, N.S., Straits Canso.	Stranded		
Waldboro, Me., Cape Sable Island, Lockeport, N.S. Portland, Me., U.S. A., Sandy Point, N.S., Fishing. N. Shields, G.B., Sydney, N.S. St. John, Leipoes, Figuera	Mosers Harbour, N.S., Atlantic ocean. Lat. 47½° N. Long. 50° W., off Nfd.	Master, A. Maloney. Stranded Lost one blade of propellor in ice. Master, O. Jacobsen.		Part (s), 600 (c), 300 Part, 1,000
isk somi, herpoes, Figuera	40 Dong. 40 Date., Atlantic.	and jettisoned part of cargo.		1 210 (0),
Grand Bank, Nfd., Halifax, N.S. South Ambrose, N.B., St. Andrews, N.B. Fishing grounds, Pt. Haw- kesbury, N.S. Bear River, N.S., Bear River,	Atlantic ocean. Half way between Chatham and Nausett, Mass U.S. At wharf, Port Hawkes-	Master, Jno. Evans. Abandoned at sea. Master, Wm. Henderson. Stranded Lost some spars in gale.		Total, 3,700
N.S. Sackville, N.B., New York, N.S.A., San Domingo via Arllmington, D.C.		Master, A. J. Emeran. Stranded. Master, G. Beatte.	,	Part.
North Sydney, N.S., Halifax, N.S. St. Johns, Nfd., Twillingate, Nfd. Cardiff, Victoria, B.C., Sydney, N.S.W. Quebec, Que., Pabos Mills, Que., Port Daniel, Que. Bridgewater, N.S., Barbados, B.W.I.	N. Long. 59' 19' W. 37' N. Lat. 38' W. Long., Atlantic ocean. Lat. 47' 18' N. Long. 124' 24' W., U.S.A. Port Daniel, Baie Chaleur, Que.	Shipped sea which smashed rails, boat and water tank Loss of sails and gear. Master, Wm. Sinclair. Burnt		Part, 1,150 Total, 2,500
Lunenburg, N.S., New York. U.S.A.	Point Judith, R. I., just inside the Breakwater, U.SA.			None.
Annapolis Royal, Gulf Port, Miss. Weymouth, N.S., Turks Is- land, Bosten, Mass., U.S.A. St. Pierre, Mic., Que., St. Pierre, Mic., Que. Sydney, C.B., Montreal, Que.	W. Gulf Mexico. 50 mls. E. of Cape Hatteras. Near Rock Island N. W. of Mad Moll, N. S.	Wintzel. Lost and split sails &c. Master, B. Bonenfant. Grounded		Part.
Kobe, Japan, seattle, U.S.A.	Burrard Inlet, Gulf Georgie B.C.	berth. Master, E. Quala. Collision with. Princess Royal. Master, Nakaga- wa.		Part, 25,000
Belleoram Nfld., Oporto, Portugal.	35 mls, W.N.W. from Oporto, N. Atlantic.	Collision. Master, Jas. Marshall		Slight.
Boston, U.S.A., Plymton, N.S.	Lying in port of Boston,	Collision with U.S.A. schr., "Georgetta Lawrence" Agent, Juessel.		

9-10 EDWARD VII., A. 1910

STATEMENT of wrecks and casualties reported as having occurred to British, Canadian in other waters, for the twelve

Date of casualty.	Name of ship.	Age of Ship.	Port of registry.	How rigged. Iron or wood. Steam or sailing.	Register tonnage.
1908.		Yrs			
July 4	George L. Slipp	10	St. John, N.B	Schr., wood, sail	98
Oct. 18	(107,066.) George L. Slipp (107,066.)	10	St. John, N.B	Schr., wood, sail	98
May 11	Georgia (94,566.)	20	London, G.B	Schr., steel, steam	1,777
	Georgia	20	London, G.B	Schr., steel, steam	1,777
	(94,566.) Gertrude			Schr., wood, sail	56
Feb. 19	Glenafton (100,003.)	19		Sch., wood, sail	344
1908.	(1)		CI CI D	Calan starl starm	0.950
	Glenforg	14	Glasgow, G.B	Schr., steel, steam	2,350
	Golden Rule	5	Shelburne, N.S	Schr., wood, sail	148
	Greenwich	10	London, G.B	Schr., steel. steam	1,863
	Grenada	20	Windsor, N.S.	Schr., wood, sail	635
	Gustaf Adolph	20	Gothenburg, Sweden	Schr., steel, steam	1,486
-	Gustaf Adolph	20	Gothenburg, Sweeden	Schr., steel, steam	1,486
	Gypsum Empress (100,731)	16	Windsor, N.S	Schr., wood, sail	723
	H. H. Kitchener	8	Lunenburg, N.S	Schr., wood, sail	100
	H. J. Logan (111,678)	6	Parrsboro, N.S	Schr., wood, sail	772
3.5 00	Hamburg (92,482)	22	Windsor, N.S	Barge, wood, sail	1,442
May 30	Hampstead	15	St. John, N.B	Wood, steam	159
Dec. 25	(97,038)	18	Yarmouth, N.S	Brig., wood, sail	144
June 18	Hartney W(116,322)	6	Parrsboro, N.S	Schr., wood, sail	271
May 26	Harold B. Cousins	25	Portland, Me., U.S.A	Schr., wood, sail	360
1909. June 14	Hattie H. Graham	14	Gloucester, Mass., U.S.A	Schr., wood, sail	105
1908.					
Aug. 28	Hazel Glen	24	Annapolis Royal, N.S	Sehr., wood, sail	89
Jan. 30 .	Hazel Glen	24	Annapolis Royal, N.S	Schr-, wood, sail	89
July 12	Henriette(112,254)		Vancouver, B.C	Iron, steam	517
			•	,	

Port sailed from.	Place where casualty	Canse and nature of	Live lost and saved.	Rema	rks.
Port bound to.	happened.	casualty.	Live		
					\$
Windsor, N.S., Salem, Mass.,	Lat. 43° 32′ N, Long 69° 16′	Damaged in storm. Master,		Part.	
U.S.A. Hantsport, N.S., Boston,	Gullivars Cove, N.S	Stranded. Master, Arthur		Total,	4,500
U.SA. Vancouver, B.C., Mazatlam	Lat. 40° N., Long. 126 W. Pacific Ocean.	Ogilvie. Heavy weather, Master, W. Forbes.		Part,	15,000
Victoria, B.C., Salina Cruz, Victoria, B.C.	50' W N Picific			None.	
Boston, Mass., Fishing Banks.	West side Shelburne Har- bour, Shelburne, N.S.	Stranded in mud. Master, Chas. Brown.		None.	
Banks. Mobile, Ala., U.S.A., Cienfuegoo, Cuba.	Lat., 28° 30' N. Long. 87° 56' W. Gulf Mexico.	Struck by lightning. Master, R. Eden.		Part,	500
Vancouver, B.C., Yokohama.	Burrard Inlet.	Holman.			
Portland, N.S., Yarmouth, N.S.	Barrington, N.S. Barring-	Struck rock. Master, E. B.		Total,	6,800
N.S. Ladysmith, B.C., Nome, Alaska.	Lat. 63° 30′ N. Long 166° 45′ Behring Sea.	Damaged in ice. Master,		Part.	
Alaska. Campbellton, Pt. Hawkes- bury, Vineyard Haven.		F. Watt.			15,000
Liverpool, G.B., Sydney, C.B. Quebec, Que	On passage through ice, Atlantic ocean. West end of Goose Island.	Collision with ice. Master, J. Jacobson. Stranded. Agent		Part.	
Bridgewater, N.S., New	River St. Lawrence.		-		
York, U.S.A. Porto Rico, Lunenburg, N.S.		iured. N.Y. Herald.		Part,	850
Moblie, Ala., Sorel, Que	N. of Hatteras, American	Encountered heavy weather, Mast., D.S. Howard		Part,	200
Windsor, N.S., New York, U.S.A. At Gagetown wharf	Cow Ledge, Long Island Sound N.Y., U.S.A.	Stranded. Master, E. N. Card.		Part,	1,000 1,200
					100
Bay Roberts, Gio (for orders).	Long., N. Atlantic.	part of cargo (codfish), stress of weather. Master, S. Linck.		(c)	500
New York, U.S.A., Yarmouth, N.S.	Cuttyhunk, Mass., U.S.A., N. Atlantic.	Stranded. Master, W. E. Masson.		Part (s) (c)	5,700 $1,350$
St. John, N.B., Vineyard Haven.	Seaconnell Light, Rhode Island, U.S.A.	Collision with steamer Conrad S. Master, A. E. Williams.		Part,	1,240
Gloucester, Mass., Liverpool, N.S., Fishing.	Loraine, C.B	Stranded in fog. Master, W. Foley.		Total,	5,000
Bridgewater, N.S., New York, U.S.A.	Nantucket Shoals, U.S.A	Tore mainsail. Master, D. Anderson.] 	Part,	6
Jordan River, N.S., Bridge- water, N.S.	25 miles, W.N.W. of Seal Island, Bay of Fundy.	boom. Master, D. Ander-		Part.	
Vancouver, B.C., Prince Rupert, B.C.	Between Protection and Newcastle Island, Gulf Georgia, B.C.			Trifling.	

9-10 EDWARD VII., A. 1910

Statement of wrecks and casualties reported as having occurred to British, Canadian in other waters, for the twelve

Date of casualty.	Name of ship.	Age of ship.	Port of registry.	How rigged. Iron or wood.? Steam or sailing.	Register Tonnage.
1908.		Yrs			
April 21	Hy. D. Davis		Liverpool, N.S	Schr., wood, steam	29
May —	Henry Nickerson (94,856)	38	Parrsboro, N.S	Schr., wood, sail	70
Oct. 7	Hibernia (100,347)	6	Maitland, N.S	Schr., wood, sail	298
Nov. 2	Hjorlief		Norwegian	Schr., wood, sail	100
Dec. 5 1909.	Hope (88,368)	28	Victoria, B.C	Schr., wood, steam	48
Jan. 6	Hornet	5	Windsor, N.S	Schr., wood, sail	26
	Hugh G	3	Parrsboro, N.S	Schr., wood, sail	430
Sept. 29	(116,903) Humbolt	12	Eureka, Cal., U.S.A	Wood, steam	688
Oct. 26		9	Lunenburg, N.S	Bktn., wood, sail	197
Nov. 6	(107,658) Ida May	8	St. John, N.B.	Schr., wood, sail	120
Nov. 21	(111,508) Inverness	· · ·	Halifax, N.S	Nil, wood, steam	46
April 15		8	Lunenburg, N.S	Schr., wood, sail	98
Oct. 15	(107,956) Iroquois	8	Victoria, B.C	Sloop, wood, steam	94
May 22	J. & L. Irving	34	Yarmouth, N.S.	Schr., wood, sail	80
Mar. 28	(94,856) Janeta(124,148)	$2\frac{1}{2}$	Glasgow, G.B	Steel, steam	2,779
	Jessie L. Smith	8	Lunenburg, N.S	Schr., wood, sail	99
Feb. 26	Jessie L. Smith	9	Lunenburg, N.S	Schr., wood, sail	99
Oct. 8	John L. Card	10	Victoria, B.C	F. & A., wood, steam	96
May 23	Judique	18	Gloucester, Mass	Schr., wood, sail	89
May 31	Julia Farsey	27	St. Johns, Nfld	Schr., wood, sail	63

Port sailed from. Port bound to.	Place where casualty happened.	Nature and cause of casualty.	Lives lost and saved.	Remarks.
				ŝ
Port Moring, N.S., Louisburg, N.S.	At anchor in Louisburg Harbour, N.S.	Burnt. Master, Martin O'Brien.		Part, 1,200
Port Morien: N.S., New-castle, N.B.	Off Flint Island, N. Atlantic.	Sprung a leak		Part, 99
Brunswick, Louisburg, N.S	In Gulf stream off S. Atlantic coast, U.S.A.	Lost sails and short provisions.		Part, 1,000
Newfoundland	Little River, Gaspé	Collision with wharf. Master, T. Henrickson.		Total.
Victoria, B.C., Ladysmith, B.C.	Lat. 49° 6′ N., Lon., 123° 42′ W., Boat Harbour, B.C.	Stranded.		
Kingsport, N.S., Parrsboro, N.S.	Pier at Kingsport, N.S., Mines Basin, N.S.	Stranded. Master, Wm. Coffell.	1	Total, 600.
Harvey, N.B., Boston, Mass.	Broad Sound, Boston Har- bour, U.S.A.	Collision with scow. Master, Obed Knowlton.	-5	Total,(s) 24,000 (c) 1,200
Seattle, U.S.A., Ketchekam.	Mayne Isl., B.C	Stranded. Master, E. G. Banghmon.		None.
At wharf in St. John's Harbour, Nfld.	bour, Nfld.	Burnt. Master, N. J. Kennedy.		
Edgway, N.Y., St. John's, N.B.	pec Light, Maine, U.S. A.	Gale.		
Canso, N.S., Point Tupper, N.S., Souris, P.E.I. Sherbrooke, N.S., New York,	P.E.I. 70 miles W. and S. from	Master, J. McDonald. Lost 50,000 lath from deck-		Part, (s) 2,000 (c) 200
U.S.A. Sidney, B.C., Nanimo, B.C.	Cape Sable. Sharp Point, Northumberland channel.	load. Stranded. Master, F. Anderson.		Part, 5,000
Buctouch, N.B., Sydney, N.	Bras d'Or lakes, C.B			Part, 623
S., Buctouche, N.B. Barry, G.B., Sydney, N.S	About 160 miles S. E. of Halifax, Atlantic Ocean.			Part, 1,000
St. John's, Nfld., Charlotte- town, P.E.I.	Lat. 45° 10′ N., Lon., 58° 40′ W., N. Atlantic.	Sea smashed bulwarks		Part, 450
Naples, Gibraltar, St. John's, Nfld.	Lat. 41° 30′ N., Lon. 43° W., Atlantic.	Abandoned at sea. Master, Wm. Kennedy.		Total.
Victoria, B.C., Lacona	Lat. 47 24' N., Lon. 123° 17' W., Sts. Juande Fuca.	Stranded. Master, Henry Lund.		No damage.
Gloucester, Mass., Fishing.	Liverpool, N.S	Stranded during a gale		Part, (s) 2,500 (c) 100
ydney, C.B., Lamatime, Nfld.	Cranberry Head, Sydney, C.B.	Stranded. Master, Chas. Hellar.		Total, 1,250

9-10 EDWARD VII., A. 1910

STATEMENT of wrecks and casualties reported as having occurred to British, Canadian in other waters, for the twelve

Date of casualty.	Name of ship.	Age of ship.	Port of registry.	How rigged. Iron or wood. Steam or sailing.	Register tonnage.
1909. Feb. 10 1908.	Kestrel(107,981)	9	Shelburne, N.S	Schr., wood, sail	99
May 5	Kilkeel(102,022)	13	Parrsboro, N.S	F. & A., iron, steam	55
May 5		1	Parrsboro, N.S	Schr., wood, sail	147
April 12 1908.	(125,965) Kootney (111,820.)	8	Vancouver, B.C	None, wood, steam	5
June 1	Labora		Sweden	Bark, wood, sail	986
June 6 1909.	Lady Eileen	3	Gaspé, Que	Schr., steel, steam	526
April 8	Lady Sybill (85,406.)	1	Magdalen Island, Que	Schr., steel, steam	355
Aug. 7	Ladysmith (112,324.)	6	Parrsboro, N.S	Bktn., wood, sail	698
Mar. 3	Ladysmith	7	Parrsboro, N.S	Bktn., wood, sail	698
April 14	(112,324.) Lakeside	9	Yarmouth, N.S	4 m. Bktn., steel, sail	726
Jan. 18.,	(107,366.) Laura C (112,096.)	6	Lunenburg, N.S	Schr., wood, sail	249
Dec. 18	Laura C. Zwicker (94,788.)	19	Lunenburg, N.S	Schr., wood, sail	85
May 23	Lena and Maud	12	American	Schr., wood, sail	75
July 9	Lennox	13	Leith, G.B.	Schr., steel, steam	2361
Dec. 21	(104,915.) Lolita A	6	Liverpool, N. S	Sch., wood, sail	159
Nov. 10	(112,345.) Lord Wolsley	3	St. John, N.B	Wood steam	50
Aug. 2	(116,728.) Lottie		Port Medway, N.S	Schr., wood, sail	75
April 9	(83,316.) Low wood(97,335.)	30	St. John, N.B	Bark, wood, sail	1091
April 2	Luarca	18	Wiadsor, N.S	Bktn, wood, sail	632
Mar. 13	(100,266.) Luella(117,186.)	4	Chatham, N.B	Schr., wood, sail	99
Dec. 3	M. B. Stetson	20	Buksport, Me., U.S.A	Schr., wood, sail	120

Port sailed from. Port bound to.	Place where casualty happened.	Cause and nature of casualty.	Lives lost and saved.	Rei	narks.
				9	8
St. Martin, Shelburne, N.S	Lat. 18° 15′ N., Lon. 63° 00′ W., Carribbeau Sea.	Owing to heavy weather ship became leaky and put into St. Thomas for			
Port Hastings, Summerside	Mulgrave wharf, Strait of Canso, N.S.	repairs. Collision. Master, J. Elsworthy.		Part.	
Walton, N.S., Vineyard Haven, New Rochelle, N.Y. Vancouver, B.C., Coastwise, Vancouver, B.C.	U.S.A.	Master, E. B. Merriam.			2,500
Gullenburg, Bathurst Campbellton, N.B., Gascon, New Port Island, Que.	to Bathurst Harbour.	Stranding. Master, O. Har- kenson. Stranded. Master, Jas. C. McPeerson.			
Halifax, N.S., Boston, Mass.	Damaged by heavy weather on passage.			Part.	
New York, U.S.A., Halifax, N.S.	Off Halifax, N.S., Atlantic ocean.	Encountered gale. Master, D. W. Mahoney.		Part,	150
St. John, N.B., New York, U.S.A. East Harbour, Turks Island,	Isl., Long Isl. Sound.		1	(c) 4.000
Boston, Mass. Mobile, Ala, Nueva Gerona, Cuba.	Atlantic Ocean.	G. L. Whitman.			900
Little Bras d'Or, N.S., Ramea, Nfld., St. Pierre, Miq.	15 miles S. W. of Rose Blanche Light, Nfld.	Damaged, leaking stress of weather. Master, H. Butt.		Part,	700
Gloucester, Mass., Fishing	Liverpool, N.S.:	Stranded during storm			(s) 2,500 (c) 100
Hong Kong Vancouver, B.C. Burns, Nfld., St. John's	Lat. 48° 49′ N., Long. 176° 54′ E. N. Pacific.	Lost propellor blade. Master, Francis McNair.		Part,	75
Point du chene, N.B., Mulgrave, N.S.	Seal Rocks, Pictou, Island, N.S.	Broke Propellor & lost shoe. Master, Hugh Wiley.		Part,	200
Lunenburg, N.S., New Harbour, N.S. B'dos., Bridgewater, N.S.	epost of Novo Scotia	Duggan.			
Turks Island, Providence, R. I., U.S.A. Halifax, N.S., New York, U.S.A.	Lat. 34° N., Long 71° W., N. Atlantic. Bay of Fundy	Abandoned at sea. Master, F. E. Dodge. Lost part deckload		Total, Part.	15,000
Buksport, Me., U.S. A. Bay of Islds., Nfld., Boston, Mass.	Off Bay of Islands, Nfld	Stranded, U. S. Consul		Total,	12,000

9-10 EDWARD VII., A. 1910

STATEMENT of wrecks and casualties reported as having occurred to British, Canadian in other waters, for the twelve

Date of casualty.	Name of ship.	Age of ship.	Port of registry.	How rigged. Iron or wood. Steam or sailing.	Register tonnage.
1909.		Yrs			
Jan. 17	M. S. Dollar		Victoria, B.C.	Steel, steam	2674
June 18		21	West Hartlepool, G.B	F. & A., steel, stern	1,506
1908.	(62,927)				
Sept. 6	Maggie Bell	25	Liverpool, N.S	Schr., wood, sail	46
Nov. 9	Maggie Miller	21	St. John, N.B	Schr wood, sail	93
May 2	Maggie Smith	26	Port Hawkesbury, N.S	Schr., wood, sail	83
Dec. 10	Maggie Smith	27	Port Hawkesbury, N.S	Schr., wood, sail	83
May 13	Malwa(107,309)	7	Windsor, N.S	Bktn., wood, sail	540
July 26	Mantinea(105,398)	12	St. John, N.B	Schr., steel, steam	1,737
Nov. 6	Maple Leaf	8	Parrsboro, N.S	Schr., wood, sail	98
n 6	Maranda	15	Gloucester, Mass	Schr., wood, sail	76
April 24	Marama (117,597)	$\frac{1}{2}$	Dunedin, N.Z	Schr., steel, steam	3,952
1909.	(227,007)				
Feb. 11	Maritana (100,710)	$5\frac{1}{2}$	Pictou, N.S	Schr., wood, sail	490
Oct. 17	Marina S(111,291)	8	Glasgow, G.B	Schr., steel, steam	3,322
May 20	Margaret G (112,322)	7	Parrsboro', N.S	Schr-, wood, sail	299
Dec. 17	Marceline	3	France	Bktn., wood, sail	112
July 28	Mary Kate	20	Shelburne, N.S	Schr., wood, sail	13
Dec. 16	Mary McDougall (75,826)	30	Lunenburg, N.S	Schr., wood, sail	98
Dec. 28	Minnie J. Smith	13	Lunenburg, N.S	Schr., wood, sail	99
April 2	Mattie D. Brundage		Boston, Mass., U.S.A	Schr., wood, sail	71
	Mercedese	12	Weymouth, N.S	Schr., wood, sail	148
Oct. 23.	McClure(100,704)	8	Pictou, N.S	Schr., wood, sail	191

Port sailed from. Port bound to.	Place where casualty happened.	Nature and cause of casualty.	Lives lost and saved.	Rema	rks.
					\$
Hong Kong, San Francisco.	North Pacific Ccean	Lost some sails		Part,	100
Hull, Eng., Grindstone Isl., Lumenburg, N.S.	Soldiers Ledge of Tusket Island, N.S.	Stranded in fog. Master, G. W. Heslop.		Unknow	1.
Halifax, N.S., Port Mouton, N.S.	At wharf at Port Mouton Harbour, N.S.	Grounded and filled with water. Master, J. E. Payzant.		Part,	1,140
In port at Parrsboro, N.S	Parrsboro, N.S., Cumberland, Co., N.S.	Sprung a leak and sank.		Part,	570
North Sydney, Conception Bay.	Lat. 45° 32′ N. Long. 58° 35′ W.	Sprung a leak. Master, John Strickland.		Part,	100
Halifax, N.S., North Sydney, N.S.	At St. Esprit	Stranded. Master, John Strickland.		Total,	1,450
New York, U.S.A., Barba-	Port Madoyn anchorage, Argentine Republic.	Collision with SS. Madrid.		Trifling.	
dos. Sevelle, New York	Levelle River, Spain	Stranded. Master, J. Wright.		No loss.	
New York, U.S.A., Wolf-ville, N.S.	Spencers Island, N.S., Parrsboro, N.S.	Collision with schr. Crescent. Master, Wm. Spicer.		Part,	700
Gloucester, fishing banks	55 miles N.W. of light on Sable Island.	Lost rudder head. Master, A. Christenman.			250
Vancouver, B.C., Honolulu	Along outside wharf, Victoria, B.C.	Plumber block cover for air pump carried away, bend- ing lever. Master, John Gibb.			
Havana, Cuba, Mobell, Havana, Cuba.	Entrance to Havana Harbour, Cuba.			Trifling.	
Montreal, Que., Glasgow, G.B.	Off Varennes, River St.	Grounded in dense smoke			
Philadelphia, U.S.A., Moncton, N.B.	Moncton, N.B., Bay of Fundy.	In collision with schr. Sea Fox. Owner.		Part,	170
Bordeaux, Cadiz, St. Pierre,				Total,	5,000
Miq. Port Mouton, Halifax, N.S	C.B., N.S. Off Port Medway, N.S.	Lonis. Foundered. Master, Hu- bert Fisher.		Total,	800
Port Hastings, C.B., Lunenburg, N.S.	Whitehead, N.S	Stranded		Part,	350
St. Johns, Nfld., St. Pierre, Miq., Halifax, N.S.	45 miles E. of Scatterie Island, Atlantic.	Lost sails, had to jettison part of cargo.		Part (s), (c),	350 400
Boston, Mass., fishing	50 miles off Gloucester, Mass., Bay of Fundy.	Sprung a leak. Master, Greenleaf.		Part,	400
St. John, N.B., Clements- port, N.S., Booth Bay, Me., U.S.A., Boston, Mass., U.S.A.		Lost sails in hurricane. Master, R. H. Henshaw.			
Annapolis Royal, Jackson- ville, Fla.	Lat. 25° 30′ N. Long. 80° 50′ W., Florida.	Stranded. Master, T. Dinsmore.			

9-10 EDWARD VII., A. 1910

STATEMENT of wrecks and casualties reported as having occured to British, Canadian in other waters, for the twelve

Date of casualty.	Name of ship.	Age of Ship.	Port of registry.	How rigged. Iron or wood. Steam or sailing.	Register tonnage.
1908.		Yrs			
	Murdock Finlayson (111,473)		Arichat, N.S	Schr., wood, sail	80
March 2	Millie Mace (107,111)	11	Lunenburg, N.S	Schr., wood, sail	99
May 17	Millie Mace	11	Lunenburg, N.S	Schr., wood, sail	99
July 18	Moama	16	Bridgtown, Bar	Schr., wood, sail	384
Oct. 18 1909.	(100,094) Morning Star(35,548)	52	Chatham, N.B	Schr., wood, sail	30
April 4	New Quay(11,448)	62	Fowey, G.B	Schr., wood, sail	83
March 4 1908.	Nina Blanche(10,895)	13	Weymouth, N.S	Schr., wood, sail	31
Nov. 4	Nora Wegging	21	Yarmouth, N.S	Bktn., wood, sail	470
Aug. 2	Norombega(130,322)	25	Boston, Mass.	Schr., wood, sail	266
July 10	Ocean	1	(Norway)	Schr., steel, steam	2,459
Sept. 18	Ocland	1	(Norway)	Steel, steam	1,874
1909.					
May 31	Odland		(Norway)	Iron, steam	
Aug. 31 1909.	Olive J	27	Port Hawkesbury, N.S	Schr., wood, sail	57
May 28.	Omega	18	Charlottetown, P.E.I	Schr., wood, sail	82
June 6	(97,061) Omega(97,061)	18	Charlottetown, P.E.I	Schr., wood, sail	82
Oct. 19	Oriole (96,997)	16	Halifax, N.S	Schr., wood, sail	43
June 17	Orleans(107,235)	11	Quebec, Que	None, steel, steam	183
Nov. 29	Oreflamine	9	London, G.B	Schr., steel, steam	2,423
Nov 9	Osberga	24	Maitland, N.S	Barque, wood, sail	1,146

Port sailed from. Port bound to.	Place where casualty happened.	Cause and nature of casualty.	Lives lost and saved.	Remarks.
				s
River Bourgoise, N.S., Halifax, N.S.	1½ miles E. of Devils Isl., Halifax, N.S.	Stranded. Master, Tom Sampson.		· ·
St. John's, Nfld., Gibraltar, for Orders.	Lat. 37° 24′ N., Long. 11° 14′ W., Atlantic.	jettesone 10 tons cargo		Triffing.
St. John's, Nfld., Cadiz, Burin, Nfld.	Lat. 43° 08′ N., Long. 50° 06′ W., N. Atlantic.	(fish). Master, Finn. Foundered. Master, James Finn.		Total, (s) 4,000 (e) 700
Sydney, C.B., St. John, N.B. Summerside, P.E.I., Riche- bucto, N.B.	N.S., Atlantie.	John F. Williams.	1	Part, 3,000 Total, 400
Belfast, Ireland, Whitehaven	Off the coast of Ireland	taken off by S. S. Basuta.		Total, 250
Bellivean's Cove., St. John, N.B.	Bay Fundy	Master, Lacelles. Picked up by fisherman, bottom up evidently cap- sized in squall.	2	Part.
Havana, Philadelphia	Lat. 23° 56′ N., Long. 81° 44′ W., Florida Straits.	Dismasted and sprung a leak in storm. Master, J. W. Ellis.		Total, 7,000
Port Richmond, Que., Phila delphia.	35 miles S. S. E. of Sembro, N.S., Atlantic.	Lost some sails and part of deckload. Master, O. Pederson.		Part, 1,250
Montreal, Que., Sydney, N.S.		Struck Petre Ledge. Mas-		Total, 22,000
Sydney, C.B., St. John, N.B.	ney Harbour. At Outterbuoy, Sydney, C.B.	ter, S. Olsen. Collision with Regulus. Master, Hans Brun.		Part, 1,000
Norway, St. Simeon, Que., Erie, Pa., U.S.A.	Pointe a Pic, Murray Bay, St. Lawrence.	Grounded. Pilot, Asselin.		Triffing.
Richobuct ^o , N.B., Port Haw- kesbury, N.S.	Sts. Canso, Straits of Canso	Stranded. Master, John Embra.		Part, 300
Charlottetown, P.E.I., Port	Bras d'Or Lakes, C.B	Stranded. Master, J. H.		Part, 150
aux Basque. Port Morin, N.S., Buctouche, N.B.	Cape Hogan, N.S	Beck. Stranded. Master, J. H. Beck.		Total, 1,000
Mabou, C.B., Halifax, N.S	Long Isl. Sound, 44° 57' Lat., 61° 55' Long., N.S.	Stranded		Total, 1,200
Quebec, Isl. of Orleans, Quebec.	Wharf Isle of Orleans, Que., Riv. St. Lawrence.	Broke piston road		Part, 10
Philadelphia, U.S.A	Lat. 30° 30′ N., Long. 62° 05′ W., Atlantic.	Tail shaft broke and lost propellor. Master, Richard Jones.		Part.
Buenos Ayres, Turks Island, Portland.	Lat. 35° 33′ N., Long. 54° 15′ W., N. Atlantie.			Total.
23—12				

9-10 EDWARD VII., A. 1910

Statement of wrecks and casualties reported as having occurred to British, Canadian in other waters, for the twelve

Date of casualty.	Name of ship.	Age of ship.	Port of registry.	How rigged. Iron or wood. Steam or sailing.	Register
1908.		Yrs			
Dec. 1	Otis Miller	12	Dorchester, N.B	Schr., wood, sail	98
May 10	Ottawa(70,932.)	33	Liverpool, N.S	Schr., iron steam	2,991
May 25	P. F. No. 2	30	St. Pierre, Miquelon	Sch., wood, sail	31
Dec. 1 1909.	Palmetto(111,725.)	7	Barrington, N.S	Schr., wood, sail	97
Jan. 29	Persia(92,485.)	22	Windsor, N.S	Bktn., wood, sail	578
June 23	Pescawha	2	Liverpool, N.S	Schr., wood, sail	98
Sept. 21	(122,022.) Phoenix	25	Parrsboro, N.S	Schr., wood, sail	397
1909.					
June 24	Phoenix (85,602.)	26	Parrsboro, N.S	Schr., wood, sail	397
May. 8	Phoenix	20	Christiania, Norway	Steel, steam	1,376
1908.					
May 8	Pilgrim(111,417.)	8	Lunenburg, N.S	Schr., wood, sail	. 99
Aug. 2	Pors	3	Norway	Schr., steel, steam	343
July 17	Princess Beatrice (116,405.)	5	Victoria, B.C	Schr., wood steam	635
Dec. 8	Princess Royal	2	Victoria, B.C	F. & A., wood, steam	981
Sept. 30	Princess Victoria	5	London, G.B	Schr., steel steam	427
Oct. 30	(115,953.) Prosperare	$7\frac{1}{2}$	Yarmouth, N.S	Sch., wood, sail	378
Aug. 1		20	St. John, N.B	Sehr., wood, sail	117
July 5	(94,741.) Quebec	2	Quebec, Que	Iron, steam	2,013
July 15	122,405.) Ragna		Norwegian	Barque, steel, sail	997
July 18 1909.	Ravola(100,273.)	16	Windsor, N.S	Schr., wood, sail	123
Mar. 25	Ravola	17	Windsor, N.S	Schr., wood, sail	123
	(100,273.) Regina B	27	Port Hawkesbury, N.S		81
June 16	(83,133)			Bgtn., wood, sail	348
1909.					
June 23	Rhoda	12	Liverpool, N.S	Ton Schr., wood, sail	199
	(103,209)		1	, ,	

Port sailed from. Port bound to.	Place where casualty happened.	Cause and nature of casually.	Lives lost and saved.	Remarks.	
				\$	
Port Grevelle, N.S., Parrsboro, N.S.	Off Partridge Island, N.S., Minas Basin.	Lost davits and boat.		Part, 100	
Montreal, Que., Liverpool, N.S.	Lat., 48° 37′ N., Long. 62° 48′ W., Gulf Saint Lawrence.	Master, John Taylor. Collision Thorld. Master, J. Evens.	1	Serious.	
St. Pierre, Miq., fishing	White Point, C.B., N.S	Stranded. Master, A. Lemallet.		Total, 1,000	
Pictou, N.S., Tusket Wedge, N.S.	Tusket River, Yarmouth, Co., N.S.	Ran aground. Master, Chas Anderson.		Part, 2,000	
Pascagoula, Manganilla	Gulf of Mexico	Put into Havana leaking. Master, M. J. Davis.		No damage.	
Victoria, B.C., Victoria,				Part.	
B.C. Ingraham Port, N.S., New York, U.S.A.	Juan, B.C. Salem, Mass., U.S.A	Master, A. C. Falger. Lost some sails and part of deckload, New York Herald.		Part, 30	
Windsor, N.S., New York, U.S.A. Manchester, G.B., Sydney, N.S.	Isld., Me., N. Atlantic.	Bentley. Boat stove in by coming in		(c) 450	
Bridgewater, N.S., New York, U.S.A. Port Hood, Quebec	Lat., 45° 55′ N., Long. 68° 10′ W. Port Hood Harbour, N.S	Master, T. A. Wilson. Stranding. Master, H. C.			
Vanconver, B.C., Skagway, Alta.	East side of North Island,	Hansen. Struck rock damaging keel. Master, Wm. O. Hughs.		Part.	
Seattle, U.S.A., Victoria, B.C.	C.P.R. wharf, Burrard Inlet. Vancouver, B.C.	Collision with Fuki Maru.	• • • •	Part.	
Seattle, U.S.A., Victoria,	One mile N.E. Apple Cove	Collision with Ida May.		No damage.	
B.C. Annapolis Royal, Havana, Cuba.	52′ W., Cuba,	Brown.			
Windsor, N.S., West Chester, N.Y.	ville, N.S., Bay of Fundy.	Merriam.			
Quebec, Que., Sorel, Que., Montreal, Que. Antwerp	St. Lawrence River, opposite Varennes, Que.	In collision with Imperial. Master, Angus Baker.		Part, 12,00	
		Master, Kamsen.			
Stonehaven, N.B., Halifax, N.S., New Haven, Conn.	Miscoe Island, N.E. bearing N.W, 25 miles, Atlantic ocean.			Part, 25	
St. John, N.B., New York, U.S.A.	Salem, Mass., Winter Isld., U.S.A.	Stranded		Part.	
Port Hood, N.S., Halifax, N.S.		In collision with John Irwin. Master, Chas. L. Aucain.		Total, 1,400	
Cadiz, Cadiz, Paspebiac, Que.		Stranded. Master, G. Martensen.		Part, 5,100	
Newark, N.J., U.S.A., Halifax, N.S.	Fishers Island, Long Island Sound, U.S.A.	Stranded. Master, John Day.		Part, 1,100	
$23 - 12\frac{1}{2}$					

9-10 EDWARD VII., A. 1910

STATEMENT of wrecks and casualties reported as having occurred to British, Canadian in other waters, for the twelve

Date of casualty.	Name of ship.	Age of ship.	Port of registry.	How rigged. Iron or wood. Steam or sailing.	Register tonnage.
1908.		Yrs			
	Roanoke(111,723)	6	Lunenburg, N.S	Schr., wood, sail	100
April 26., 1908,	Roanoke(111,723)	7	Lunenburg, N.S	Schr., wood, sail	100
Dec. 11 1909.	Robin Hood	24	Eastport, U.S.A	Schr., wood, sail	92
March 5	Rossignol(126, 032)	1	Liverpool, N.S	Schr., wood, sail	199
Sept. 28 1908.	Roving Lizzie(75,864)	30	Weymouth, N.S	Schr., wood, sail	11
Oct. 30		12	St. John, N.B	Schr., wood, sail	96
July 26 1909.	(103.261) Rush Light(103,602)	12	Sydney, N.S.	Schr., wood, sail	51
April 24	S. A. Fownes	19	Dorchester, N.B	Schr., wood, sail	123
Nov. 7	St. Joseph	7	Quebec, Que	Wood, sail	34
May 19	St. Olaf (116,321)	5	Parrsboro, N.S.	Schr., wood, sail	277
Sept. 16 1909.	Sceptre	21	Lunenburg, N.S	Brgt., wood, sail	99
June 30	Scionda (112,231)	22	St. John, N.B	None, wood, sail	53
May 11 1908.		2	Halifax, N.S	Sehr., wood, sail	268
April 18	Scylla	25	Halifax, N.S	Schr., wood, sail	95
Feb. 15	Sellasia	8	St. John, N.B	Steel, steam	2,263
Aug. 2	Selma	4	Gloucester, Mass	Schr., wood, sail	87
	Serene(57,132)	41	Parrsboro', N.S	Schr., wood, sail	54
	l .				

		4 P			
Port Sailed from. Port Bound to.	Place where casualty happened.	Cause and nature of casualty.	Lives lost and saved.	Ren	narks.
					\$
Vienna, St. John's, Nfld	Lat. 40° 30′, Long. 17° 56′, Atlantic.	Lost some sails. Master, H. Petite.		Part,	100
Santa Paula, Spain, Gibralter, St. John's, Nfld.	20 miles W. N. W. from Fayal Azas, Islands.	Foundered. Master, Sorensen.			(s)'6,000 (c) 1 500
Eastport, U.S.A., Bay of Islands, Nfld.	Off Bay of Islands, Nfld	Stranded. Master, S. Malone.		Total,	9,00
Bridgewater, N.S., Isle Grandi, Isle Pines.	Long. 78° W., Lat. 95° 15′ N., San Blas Coast of Brazil.	Stranded. Supercargo act as Master.		Total,	15,000
	Sieleys Cove, Charlotte Co., N.B., Bay of Fundy.	Stranded.			
Windsor, N.S., St. John, N.B., Salem. House Harbour, Que Buctou- che, N.B., House Harbour, Que.		Seely. Encountered hurricane.			(s) 1,500 (c) 1,500 384
Sacksville, N.B., Boston. Mass., U.S.A.	Near Sacksville, Bay of Fundy.	Stranded. Master, Demill Buck.		Part.	
Sault an Mouton, Quebec	Mille Vachers, Riv. St. Lawrence.	Drove ashore. Master, T. Binze.		Total,	1,000
Santo Domings, Curacao, D.W.I.	St. Martin's Bay, Curacao, Dutch West Indies.	Vessels drove to sea, lost anchors and chains. Mas- ter, H. A. Conrad.		Part,	700
Lunenburg, N.S., Pence, Porto Rico.	Lat. 39° 30′ N., Long. 62° 50′ W., Atlantic.			Part,	2,650
St. John, N.B., Rivière du		Stranded		Triflin	g.
Loup, Quebec, Que. Canso, N.S., Port Hilford, Halifax, N.S.	rence. Halifax Harbour, N.S	Collision with Siberian. Master, Abner, Reid.		Part,	2,000
Sherbrooke, N.S., Bridgeport, N.S.	100 miles E. by N. from Cape Cod.	Portion of deckload lost. New York Herald.			
Cardiff, Wales, Coosaw River, S.C., U.S.A.	Coosaw River, South Carolina, U.S.A.	Stranded. Master, G. N. Purdy.		Slight	damage.
Gloucester, Mass., U.S.A., Shelburne, N.S., fishing grounds.		Lost some sails. Master, Chas. Colson.		Part,	150
	While lying at wharf at Parrsboro', N.S., with load of deals, got badly strained, filled and sank.			Total,	300

9-10 EDWARD VII., A. 1910

STATEMENTS of wrecks and casualties reported as having occurred to British, Canadian in other waters, for the twelve

Date of casualty.	Name of ship.	Age of ship.	Port of registry.	How rigged. Iron or wood. Steam or sailing.	Register tonnage.
1908.		Yrs			
July 25 .	Shamrock	22	Vancouver, B C	Tug, wood, steam	61
June 3	(90,809) Shenandoah	15	Liverpool, G.B	Schr., steel, steam	2,492
Jan. 21		9	Glasgow, G.B	Schr., steel, steam	3,964
Dec. 14	Skoda (100,733)	15	Windsor, N.S	Bktn., wood, sail	658
1909.	Galtata	9	Liverpool, G.B	Schr., steel, steam	1 969
	Sokoto	7	<u> </u>	Schr., wood, sail	698
	SoquelSpheroid	2	San Francisco, U.S.A London, G.B		2,426
	(125,621)	1	·	Schr., steel, steam	2,488
-	Stigstad	1	Norwegian	Schr., steel, steam	2,400
1908. Oct. 10	Stork	28	London, G.B	Bque., wood, sail	479
	(118,444) Strathern	15	Maitland, N.S	Schr., wood, sail	1,271
	(100,337)	8	Parrsboro', N.S	Schr., wood, sail	199
Aug. 7 1909.	Success(107,281)		rarrador, N.S	sent., wood, sait	100
Mar. 7	Success	9	Paspebiac, Que	Schr., wood, sail	199
Jan. 24	Tay (92,369)	22	St. John, N.B	Schr., wood, sail	125
1908.	(02,000)				
May 26 .	Tees (95,929)	11	Vietoria, B.C	Schr., steel, steam	440
Oct. 21	Temperance Bell	38	St. John, N.B	Schr., wood, sail	76
Nov. 28		7	Windsor, N.S	Schr., wood, sail	420
June 5	Theta(107,307)	8	Windsor, N.S	Schr., wood, sail	420
July 3.	Thordis	2	Jonsberg, Norway	Steel, steam	1,091
May 25, '09	Tikomo	32	Fredrikstad, Norway	Bk., wood, sail	731
June 11	Torgorm (97,576)	19	Glasgow, G.B	Schr., steel, steam	1,065
	Transit	3	Norwegian	Schr., steel, steam	1,058
	Uranus	4	Lunenburg, N.S		90
Nov. 15.	(116,510)	13	Charlottetown, P.E.I	Schr., wood, sail	97
	(193,417) Utopia	24	Liverpool, N.S.		98
	(83,495)				

Port sailed from. Port bound to.	Place where casualty happened.	Nature and cause of casualty.	Lives lost and saved.	Remarks.
	•			8
Vancouver, B.C., Coastwise.	Abreast Nanoose Bay, Gulf			Slight.
London, G.B., Halifax, N.S.				Part, 2,500
Glasgow, G.B., St. John,	ce, Halifax Harbour. Off Halifax Harbour, N.S.	T. P. Heeley. Rudder post damaged.		Part, 2,500
Nfld. Annapolis Royal, Barbados, B.W.I., Liverpool.	Lat. 34° 30′ N. Long. 73° W., N. Atlantic.	Master, J. Williams. Damaged in heavy weather. Master, A. B. Barteaux.		Part, 3,000
Progresso, Mexico, Halifax,	North Atlantic ocean	Cargo damaged by fire		Part (c), 12,000
N.S. Callao, Port Townsend, U. S.A.	Sea Bird Rocks, Vancouver Island, Pacific ocean.	Stranded	2	Total.
Montreal, Que. Three Rivers,	Cape Charles channel, Riv.	ART TE TE! 1		-
Q., London, G.B. Tyne, Eng., Sydney, N.S	Lat. 48° N. Long. 50° 50′ W., Atlantic ocean.	Broke propellor in ice.		Part, 15,000
London, G.B., Charlton Is-	Near Rock of Lisbon,	Foundered. Master, N. E.		Total.
St. John, N.B., Halifax,	James Bay, Hudsons Bay. 40 miles west of Basselorre,	Leakage. Master, C. Iver-		Total.
N.S. Halifax, N.S., Bridgewater, N.S.	Mid ocean Atlantic	Heavy sea washed plank off deck. Master, R. N. Anderson.		
St. Johns, Nfld Pernambuco.	Lat. '41° 16' N. Long. 44°	Damaged in heavy weather.		Part, 100
St. John, N.B., Boston, Mass., U.S.A.	Bass Harbour, Me., U.S.A., N. Atlantic.	Struck on bar at entrance to harbour. Master, Sabean.		Part.
Victoria, B.C., Victoria, B.C.	Rugged Point, Lat. 49° 59′ N. Long. 127° 19′ W., Pacific.	Stranded. Master, John Townsend.		Slight.
St. John, N.B., Hingham,	Off Point Lepeaux, N.B.,	Sprung a leak. Master, Chas. Wilcox.		Total (s), 400 (c), 500
Mass., U.S.A. Jacksonville, Fla., U.S.A., Amherst, N.S.	North Atlantic	Nov. 28, and reported lost part deckload, &c.	}	(2),
Jacksonville, Fla., Amherst, N.S.	Cumberland Bay, Bay of Fundy.	New York, Herald. Stranded. Master, F. H. Salter.		Part, 1,112
Vancouver, B.C., Nanaimo,	Nanaimo Harbour, P.C			No loss.
B.C. London, G.B., Pugwash, N.S	Lat. 45° 45′ N., Long. 63°	gersen. Stranded. Master, Ostley.		Total, 1,500
Glasgow, Barbados, Montreal	W., Northumberland. Lake St. Peter, River St. Lawrence.	Collision with SS. Pierreville Master, A. D. Falconer.	* -	
Victoria, B.C., Nome, Ala				Part, 2,000
		Master, D. L. Danielson. Stranded. Master, Arthur		Part.
Grounds. Coasting to Paspebiac, Que.	C.B., Chebucto Bay. Bay of Chaleurs, Que	Miller. Stranded. Owners, C.		Part.
Halifax, N.S., Louisburg, N.S.	Sand Point, Sts. of Canso, N.S.	Robin Collas Co., Ltd. Stranded. Master, John Murcheson.		Part, 200
			l	

9-10 EDWARD VII., A. 1910

STATEMENTS of wrecks and casualties reported as having occurred to British, Canadian in other waters, for the twelve

			,		
Date of casualty.	Name of ship.	Age of ship.	Port of registry.	How Rigged Iron or wood. Steam or sailing.	Register tonnage.
1908.		Yrs			
Sept. 19	Utopia	24	Charlottetown, P.E.I	Sehr., wood, sail	98
Sept. 19	(83,495) Vadso	27	Victoria, B.C	Sch., steel, steam	698
1909.	(124,077)				
Jan. 25	Venture (111,776)	7	Victoria, B.C	Schr., wood, steam	489
1908.	(111,770)				
Oct. 26	Venturer(92,315)	20	Liverpool, N.S	Schr., wood, sail	256
Sept. 26	Vera		London, G.B	Str., steel, steam	1,854
Dec. 30	(99,040) Vera	8	Gloucester, Mass., U.S.A	Schr., wood, sail	77
Apr. 20	(161,850) Veraston	2	Hartlepool, G.B	Schr., iron, steam	1,825
1909.					
May 18	Viking(103,504)	13	Lunenburg, N.S	Schr., wood, sail	96-
1908.	(100,001)				
July 12	Virginian(116,330)	4	Parrsboro, N.S	Schr., wood, sail	100
1909.	, ,				
Jan. 7	W. W. McLauchlan		,	Bk., wood, sail	471
May 17	(100,070) W. W. McLauchlan (100,070)	19	St. John, N.B	Bk., wood, sail	471
1908.		1.0			115
, and the second	Walter Miller (96,944)	18	1	Schr., wood, sail	117
May 14	Wandrian	25	Bridgewater, Bar	Schr., wood, sail	311
Apr. 3	Wapiti	19	Yarmouth, N.S	Schr., wood, sail	100
Aug. 3		15	Halifax, N.S	Schr., wood, sail	65
1909.	(100,226)				
	Winnie Hazel(126,133)	1	Halifax, N.S	Schr., wood, sail	68
Jan. 30	Wood Bros	15	Parrsboro, N.S	Schr., wood, sail	68
1908.	(,)				
Sept. 1	Zuleika (94,676)	19	Sydney, N.S	Schr., wood, steam	8

Number of vessels	292
n tons	158,123
lives lost	13
Amount of damage reported	\$ 772,583

Port sailed from. Port bound to.	Place where casualty happened.	Cause nature and of casualty.	Lives lost and saved.	Ren	arks.
					ŝ
Charlottetown, P.E.I., Syd-	Off Cape Jack, N.S., Sts.	Stranded. Master, John		Total.	1,800
ney, N.S. Victoria, B.C., Vancouver, B.C.	of Northumberland.	Murcheson.			4,000
Victoria, B.C., Prince Rupert B.C., Victoria, B.C.	Inverness Cannery, Skeena River, B.C.	Burnt. Master, M. Goulding.		Total,	70,000
Yarmouth, N.S., Louisburg, N.S.	Port Le Herbert, N.S., N. Lat, 43° 47′ W. Long. 64° 53′.	Stranded. Master, S. Fink		Total,	3,500
Pugwash, N.S	Seamans Point	Stranded	,	No dar	nage.
Gloucester, U.S.A., Canso, N.S. Montreal	Walkers Ledge, 3 mls. west, Cranberry Isl. Light. Straits of Canso, C.B	Wrecked. Master, M. E. Graiser. Stranded		Total, Part.	10,000
Halifax, N.S., Bonne Bay, Nfld., Port Saunders.	5 mls. E. off Cow Head, Nfld., Gulf St. Lawrence.			Total,	2,800
St. John, N.B., Apple River, Lubec, Me.	St. John Harbour, N.B	Collision with Ferry Boat. Master, W. Merream.	,	Part,	300
St. John, N.B., New York,	Wood End, Mass., U.S.A.	Stranded		Part.	
U.S.A. New York, N.Y., Forcados, Africa.	Forcados Bar, West Coast of Africa.	Stranded			
Boston, Mass., St. John, N.B.		Lost Mast and Rigging.		Part,	2,500
Sackville, N.B., Vineyard	U.S.A. S.E. from Mount Desert				
Haven. Halifax, N.S., Vineyard Haven.	Off Cape Sable, Vineyard Haven.	warks stone. In New		Part.	
Newcastle, N.B., Magdalen Isl., Que.	Amherst Isl., Magdalen Isl. Que.	York Herald. Stranded. Master, E. C. Richard.		Total,	800
Halifax, N.S., Sheet Harbour N.S., St. Peters, N.S.	lantia ()acan	Master Howard Verge			(s) 250 (e) 200
Windsor, N.S., Parrsboro, N.S., Boston, Mass.	1 mile north of Quaco Light, Bay of Fundy, N.B.	Stranded. Master, John George.		Total,	2,100
Mira Gut., Loarine	Black Rock. Bendine, C.B., Atlantic.	Foundered. Master, Louis Patire.		Tota	,500

9-10 EDWARD VII., A. 1910

Statements of wrecks and casualties reported as having occurred to British, Canadian in other waters, for the twelve

INLAND

Date of casualty.	Name of ship.	Age of ship.	Port of registry.	How rigged. Iron or wood. Steam or sailing.	Register tonnage.
1907.		Yrs			
	Acacia	35	Kingston, Ont	Sch., wood, sail	188
1908.					
July 12	Acacia	36	Kingston, Ont	Sch., wood, sail	188
July 14	Aggie	4	Toronto, Ont	Sloop, wood, sail	15
June 6 1909.	Alberta	4	Kenora, Ont	, wood, steam	214
May 12	Arabian	17	Hamilton, Ont	Schr., iron, steam	770
June 9 1906.	Assiniboia	$1\frac{1}{2}$	Montreal, Que	, iron, steam	2486
June 2	Beaver	7	Ottawa, Ont	, wood, steam	8
1909. April 10	(107,782) Bertie Calkins (126,127)	35	Kingston, Ont	Schr., wood, sail	227
Jan. 17	Booth	20	Ottawa, Ont	Wood, steam	218
Oct. 9	(107,620) Canadian	2	Newcastle, G.B	Schr., steel, steam	1444
	(125,427) Carleton	1	Glasgow, G.B	, steel, steam	831
Oct. 10	(124,212) Ceylon	17	Kingston, Ont	Schr., Comp., sail	908
1909.					
June 23	City of Montreal	38	Toronto, Ont	Sch., iron, steam	. 868
June 9 1908.	Crescent City	12	U. S. A	None, steel, steam	3675
	Denoah	12	Toronto, Ont	Sloop, wood, sail	3675
1909.					
June 9.	Dunelm	2	Sunderland, G.B	None, steel, steam	1481
Oct. 13	Energy(85,704)	24	Wallaceburg, Ont	None, wood, steam	70
July 30	Esperanza(80,595)	27	Toronto, Ont	None, wood, steam	11
June 12	Fairmount	6	Montreal, Que	, iron, steam	1184
June 30	(112,276) H. M. Pellatt(114,446)	6	Port Glasgow, G.B	None, steam, steel	1,038

and foreign sea-going vessels in Canadian waters and to Canadian sea-going vessels months ending June 30, 1909.

WRECKS.

Port sailed from. Port bound to.	Place where casualty happened.	Cause and nature of easualty.	Lives lost and saved.	Remarks.
Kingston, Ont., Kingston, Ont.	Bull Rock Point, N.Y., U.S.A.	Stranded		\$ 2,240
Oswego, N.Y., U.S.A., King- ston, Ont. Oakville, Put into Erie Bay. Prince Albert, Sask., Winni- peg, Man.	Ontario. Erie Bay, Lake Erie	ed. Owner, C.C. Simmons. Stranded. Master, C. H Marlett.		Part, (c) 1,700 500
Fort William, Montreal, Que. In Lock in Sault Ste. Marie Canal.	Bend above Port Robinson, Welland Canal.	mount. Master, J. E. Mann. Perry G. Walker ran into and carried away lower		Trifling.
ming.		gate of lock. Assimiboia was damaged by force of water. Burned. Master, John Freiney. Ran into Cataraqui Bridge. Master, Simmons.		
In winter quarters South East Bay, Lake Nippissing, Ont. Kingston, Sarnia, Fort William, Ont. Fort William, Ont., Mon- treal, Que. Kingston, Ont., Port Col- borne, Toledo, O., U.S.A.	Canoe Point, Mieh., U.S. A., Lake Huron. North Channel, E. of Pres	Stranded in smoke. Manager, J. W. Norcross. Struck a rock. Owner, F.		Part (s) 18,000 (c) 34,000 Part (s) 10,000
Montreal, Que., Detroit, Mich. Marquette, Mich., Conneaut, O., U.S.A. Cleveland, Erie, Pa., U.S.A.	Canadian Lock, Sault Ste. Marie, Ont.	away lower gate of lock. Crescent City damaged by force of water.		
Montreal, Que., Belleville, Ont., Toronto, Ont.	Inside Presque Isle Light, Lake Ontario.	Stranded		No damage.
Wallaceburg, Out., Walker- ville, Ont., Detroit, Mich.	Off Walkerville, Detroit River, Canada.	Collision with Str. Ariel. Master, Alex. Allen.		Part.
Wiarton, Cape Croker	Cape Croker, Georgian Bay.	Burnt. Capt. Eldridge		Total, 1,800
Kingston, Ont., FortWilliam, Ont. Montreal, Que., Belleville, Ont., Toronto, Ont.	land Canal.	bian. Master, P.C. Telfer.		Part, 5,000 None.

9-10 EDWARD VII., A. 1910

STATEMENT of wrecks and casualties reported as having occurred to British, Canadian in other waters, for the twelve

Date of casualty.	Name of ship.	Age of ship.	Port of registry.	How rigged. Iron or wood. Steam or sailing.	Register tonnage.
1909. June 24	Haddington (116,764)	Yrs 5	Toronto, Ont	None, steam, steel	1,010
1908. Oct. 24	Iroquois	6	Goderich, Ont	Wood, steam	152
June 18	J. H. Upham	19	Port Arthur, Ont	None, wood, steam	14
	(126,046) John Hanlan	25	Toronto, Ont	Wood, steam	25
June 11	John Randall	4	Kingston, Ont	None comp. steam	76
Jan. 5	John P. Douglass (126,079)	1	Vancouver, B.C	Wood steam	149
	King Edward	7	St. John's Nfld	Iron, steam	449
	(113,897)	'	Winnipeg, Man	Wood, steam	15
1909.	La Reine(121,779)		, willingeg, Idan	Trood, swammers	10
April 30	Laprairie(103,107)	15	Montreal, Que	Wood, steam	372
Oct. 20	Mary Ann Lydon (71,162)	32	Kingston, Ont	Schr., wood sail	180
Nov. 12	Neepawah(102,579)	4	Glasgow, G.B	Steel, steam	1,190
Aug. 16	Neepawah	5	Glasgow, G.B	Steel, steam	1,190
Nov. 16	(102,579) Pascal P. Pratt (150,424)		Fairport, U.S.A	None, wood, steam	1,642
July 7 .	Pontiac(111,864)	7	Ottawa, Ont	Wood, steam	96
May 2	Pauline	2	Dawson, Y.T.	None, wood, steam	91
June 9.	(116,611) Perry G. Walker	6	Fairport, O., U.S.A	None, steel, steam	3,143
1908.					
Aug. 6	Premier (103,652)	12	Winnipeg, Man	Wood, steam	282
July 2	Prescott (107,900)	17	Montreal, Que	None, wood, steam	648
Oct. 8	Prospector	7	Dawson, Y.T	None, wood, steam	165

				-	
Fort sailed from. Port bound to.	Place where casualty happened.	Cause and nature of casualty	Lives lost and saved.	Rem	arks.
					s
Port Arthur, Ont., Prescott, Ont., Montreal, Que.	Head of Rapide Plat. St. Lawrence.	Struck bottom entering Rapids and lost shoe and rudder.		Part,	7,000
Manitowaning, Little Current, Cutley, Ont.	McBean Channel, 10 m. E. Spanish Mills, Georgian Bay.			Total,	15,000
Port Arthur, Coasting				Part,	800
Lying at her dock at foot of Bay St., Toronto, Ont., the		Run into and sunk by SS. H. M. Pellatt.		Part,	5,000
vessel, a Ferry Steamer. Smith's Falls, Ont., Kingston, Ont., Oswego, N. Y., U.S. A.				Part,	33
Harrison Mills Chilliwack, B.C.		Burnt. Master, C. Myres.		Total.	
Kincardine, Ont., South-	Southampton, Ont	Stranded. Master, W.		No dan	age.
ampton. In the Red River close to the bank opposite Riverview Hotel.		Bennett.		Total.	
Montreal, Que., Laprairie.	Just above Victoria Bridge, Montreal, Que.	Stranded. Master, J. Lacouture.		Part,	2,000
Kingston, Ont., Charlotte N.Y.	W. N.W. 4½ miles from Genesee River, Saint Lawrence.			Part.	
Montreal, Que	Lock-Lachine Canal, Ont	Collision with lock		No dan	age.
Prescott, Ont., Otter Head				Part,	250
Buffalo U.S.A., Millwaukee, U.S.A.	Long Point Light, Lake	stranded.			
	Erie. On Chats Lake, Ont	Burnt. Master, Leo Tanquay.		Total,	14,000
White Horse, Dawson, Y.T	Yukon River	Stranded		No dan	age.
Lorain, O. Duluth, Main	Canadian Lock, Sault St. Marie, Ont.	Ran into lower lock and partially dammaged by rest of water.		Part,	8,000
Selkirk, Man., Warren's Landing.	Dominion Fish Co., Dock, Lake Winnipeg.	Burnt, official enquiry		Total,	34,000
Prescott, Ont., Cornwall, Ont., Montreal, Que.	Entrance to Lachine Canal, Montreal, Que.	Collision, SS. Havana		Part,	7,000
White Horse, Minto Post, Dawson, Y.T.	Hellgate, Ynkon River, Y.T.	Struck loose boulder, Master, C. Bloomguish.		Part,	2,500

9-10 EDWARD VII., A. 1910

STATEMENT of wrecks and casualties reported as having occurred to British, Canadian in other waters, for the twelve

Date of casualty.	Name of ship.	Age of ship.	Port of registry.	How rigged. Iron or wood. Steam or sailing.	Register tonnage.
1907 Oct. 15 1908. Mar. 16	(116,268.)	Yrs 27	Midland, Ont	Wood, steam	18
Nov. 8 1909.	(94,921.) Rosemount(103,565.)	12	Montreal, Que	Str. iron, steam	989
	St. Louis (75,636.) Tecumseh (80,774.)		St. Catharines, Ont	·	334 530
Oct. 1 Nov. 10 1909.	Telegram	23	Collingwood, Ont		134 213
June 28 1908. Nov. 23	W. E. Gladstone		American		30
1908.	(78,026.) W. L. Davis(96,811.)		Sault Ste. Marie, Ont		37
1909.	Wahcondah(102,577.) Wyoming		Glasgow, G.B. American.		1739

 $\begin{array}{cccc} \text{Number of Vessels} & = & 51 \\ \text{" Tons} & = & 31,783 \\ \text{" Lives lost} & = & 11 \\ \text{Amount of Damage reported} & $359,383 \\ \end{array}$

Port sailed from. Port bound to.	Place where casualty happened.	Cause and nature of casualty.	Lives last and saved.	Rei	narks.
		1			s
Midland, doing work around the harbour.	Midland Harbour, Georgian Bay.	Burnt		Total,	1,500
Kingston, Ont., Sackets Harbour.	Bull Rock, Lake Ontario .	Burnt, Master, John Guild	• • •	Part,	2,500
Fort William, Ont., Sault Ste. Marie, Kingston.	Near Neebush Channel, Hay Lake, U.S.A.	Grounded. Master, A. D. Muir.		No da	mage.
Oswego, N.Y., Bronte, Ont.	Gibraltar Point, Toronto Island, Lake Ontario.	Stranded. Master, Williamson.		Part,	500
Laid up in winter quarters—Goderich Harbour, Ont.	· · · · · · · · · · · · · · · · · · ·	Burnt, owners		Total,	
Owen Sound, Rattlesnake Harbour.	Fort William, Ont	Stranded. Master, A. Wagh		Total,	12,000
Hailebury, Ont., Temiskaming, Ont.	3 miles above Temiskaming Station Ont.	Boiler exploded		Part,	
Cleveland, O., U.S.A., Parry Sound, Ont.	Galnas dock, Parry Sound, Ont.	Burnt		Total,	
Lions Head, Ont		While lying at the dock boat swamped by heavy sea.		Total,	4,000
		Stranded in Lake Superior. Master, J. Rousseau.		Total,	1,500
Duluth, Montreal, Que	Frances Point, St. Law- rence.	Stranded. Pilot, D. H.Ran- kin.			
Muskegan, Mich., Cleveland, O., U.S.A.	Lime Kiln Crossing Detroit River.	Stranded. Master, Crockett		Part,	unknown

APPENDIX No. 44.

List of certificates of competency issued to masters and mates of inland and coasting vessels, from April 1, 1908, to March 31, 1909.

					/	
Number of certificate.	Date of certificate.	Name.	Grade.	Address.	Where examination was passed.	Fee.
	1909.					\$ ets.
5474	April 1	George A. Hammond				
5475	" 1	Rene Pelletier	C	Kingston, Ont	Kingston, Ont Quebec, P.Q	$\begin{array}{c} 5 & 00 \\ 15 & 00 \end{array}$
5476	1	Nazaire Edson Angers	Mate	Ste. Anne de la Péra-	Zuebec, F. Z	
5477	,, 1	Ferdinand Mallette	Master	de, P.Q Graham, P.O	Ottawa, Ont	$\frac{600}{1500}$
5478	n 1	Eudore Tousignant	Mate	Montreal, F.Q	Montreal, P.Q	6 00
5479 5480	11 1	Roy McLean Miller	Master	Toronto, Ont	Toronto, Ont	15 00 6 00
5481	11 1	Henry Daryaw	Master	Kingston, Ont	11	6 00
5482 5483	11 3	Koy McLean Miller	" T.C.	Huntsville, Ont	11	5 00 15 00
5484	11 3	Samuel Pearson	Mate	Peterboro, Ont	"	6 00
5485	н 3	Wm. Edward Beaton	Master	Ottawa, East, Ont	Ottawa, Ont	15 00
5486 5487						$\begin{array}{cccc} & 6 & 00 \\ & 15 & 00 \end{array}$
5488	u 11	Frederick John Burke Jacob Iversen A. Bucher Lambeth		Vancouver, B.C.	Vancouver, B.C	15 00
5489 5490	11 II	A. Ducher Lamoeth	Mate	Deer Islands, N.D	Yarmouth, N.S	6 00 6 00
5491	11	Frederick Langford James S. Goodfellow	Master	Chatham, N.B	Yarmouth, N.S	15 00
5492 5493	11 11	John A. Hines Charles Dante Phillips	LMate.	Noel Hants Co., N.B.,	Tistonia D.C.	6 00 6 00
5494	11 11	Lazare Duguay	11	Little Lameque, N.B.	Halifax, N.S.	6 00
5495	" 13	Lazare Duguay Paul Zillmski	Master	Vancouver, B.C	Vancouver, B.C	15 00
5496 5497	13	Calvin Kenny George Rutherford	Mate	Rosseau, Ont	Ottawa, Ont	6 00 6 00
5498	11 13	George Rutherford Richard S. Fisher	Master	Collingwood, ont	Collingwood, Ont	15 00
5499 5500	11 13	William Cook	11 T.C.	Granville, Ont	Ottawa, Ont	5 00 15 00
5501	ıı 14	Henry John Stephens François Xavier Manseau	11	Sorel, P.Q	Ottawa, Ont	15 00
5502	. 0 14	Ulivier Angers	11	Ste. Anne de Bellevne.		15 00
5503	14	Stephen McDonald	Mate	Halifax, N.S	Yarmouth, N.S.	6 00
5504 5505	н 20	Joseph Blais	Master	Bertnier en Haut	Quebec, P.Q	$\begin{array}{c} 15 & 00 \\ 6 & 00 \end{array}$
		Moïse Guerin Edward R. Jordan	Mate	Owen Sound, Ont	Collingwood, Ont	6 00
5738	11 8	Amedée Mallette.,	Master	Rigaud, P.Q	Ottawa, Ont	15 00
5739 5740	11 8	George H. Long Rudolph LeBlanc	11	Tusket Wedge, N.S.	Collingwood, Ont	15 00 15 00
5741	11 8	Rudolph LeBlanc. Angus C. Publicover. Joseph Nadon Honoré Carbonneau. Joseph Blais. Albert E. Laking	11	La Have, N.S	11	15 00
5742 5743	11 11	Honoré Carbonneau	Mata T.C.	Montebello, P.Q	Ottawa, Ont	5 00 6 00
5744	ii 11	Joseph Blais	Master	Berthierville, P.Q	11	15 00
5745 5746						6 00 6 00
5747	11 11	Norman J. Bury Henry J. Stacey	11	Vancouver, B.C	Vancouver, B.C	6 00
5748	" 11	Darius Barry Sydney A. Harris Thomas G. Honess Marshall H. Robson Wilbert Melen	11		11	6 00
5749 5750	11 11	Thomas G. Honess		Strathcona, Alta	Edmonton, Alta	6 00 6 00
5751	n 11	Marshall H. Robson	Master	Tora, Ont	Windsor, Ont	15 00
5752 5753	" 11 - I1	Wilbert Makey William J. Stitt	Mate	Blenhein, Ont	Montreal P.O.	6 00
0.00	11	J. D. 1100	TIMBUCI			
				Carried forward		

List of certificates of competency issued to masters and mates of inland and coasting vessels, from April 1, 1908, to March 31, 1909.—Continued.

Number of certificate.	of ce	ate ertifi- ite.	Name.	Grade.	Address.	Where examination was passed.	Fee.
	10	09.					ŝ ets.
	19	09.			0 1.0		
					Brought forward		
5704	Feb.	22	John Lawrence	Master	Collingwood, Ont	Collingwood, Ont	15 00
5705		22	James N. Sheets. James Adams Francis S. Middleton John Logie. Albert B. Dick Charles F. Baker. Hubert Coffin Ernest Shannon		11		15 00
5706 5707	11	23	Francis S Middleton	Mate	Edenvale Ont	11	15 00
5708	11	23	John Logie	Master	Southampton, Ont	11	15 00
5709	19	23	Albert B. Dick	Mate	Fergus, Ont		6 00
5710 5711	11	23	Charles F. Baker	Master	Collingwood, Ont	Halifay VS	15 00
5712	11	23.	Ernest Shannon	nate	Collingwood, Ont	Collingwood, Ont	6 00
5713	11	23	Ernest Shannon Adam W. Hopps Charles Gaerdes	Master	"	11	15 00
	Mar.	3	Charles Gaerdes	Mate	Vancouver, B.C.	Vancouver, B.C	6 00
5715 5716	11	3	Samuel Dawe	Master		11	15 00 6 00
5717	11	3		Master	11		15 00
5718	11	3	William I. Isherwood	31	Fort Frances, Ont	West Selkirk, Man.	15 00
5719 5720	11	3	James Cunningham	Mate	Halifax X S	Halifay N.S.	6 00
5721	11	3	George W. Miller Donald McKay Jeremiah C. Shaw		Silcote, Ont	Collingwood, Ont	6 00
5722	11	3.,	Jeremiah C. Shaw	Master	Victoria, B.C	Victoria, B.C	15 00
5723 5724	Н	3	James E. Noël Richard S. Griffiths Andrew Johnstone Alexander Blakley	Mate		11	6 00 15 00
5725	11	3	Andrew Johnstone	Mate	Vancouver, B.C	Vancouver, B.C	6 00
5726	8.8	8	Alexander Blakley	Master	Golden, B.C	Toronto, Ont	15 00
5727	19	8	William J. McKay	11	Owen Sound, Ont	Windsor, Ont	15 00
5728 5729	19	8	William J. McKay Robert H. Carson Edward W. Murphy	Mate.	Midland, Ont	Collingwood, Ont	15 00 6 00
5730	11						6 00
5731	11	8	Alfred G. Tinline. James E. Wright. Joseph Tessier. Wm. A. Richmond. "Arthur Lalonde Robert H. Pickering			0	6 00
5732 5733	11	8	James E. Wright	Master	Ottowa Ont	Ottawa Ont	15 00 15 00
5734	11	8	Wm. A. Richmond	31	Parry Sound, Ont	"	15 00
5735	19	8		Mate	11		6 00
5736 5671	Fob	8	Arthur Lalonde	Moto	Montreal, P.Q	Collingwood Ont	6 00
5672	reo.	2	Donald A. Kennedy	Mate	Coningwood, Ont	Coming wood, Ont	6 00
5673	11	2	Donald A. Kennedy John Alexander Brown John Murphy Chas, Thos. Duke Harold F. Halifax Wilbert L. Cook Oscar Wing Amedee Wallette	Master			15 00
5674	11	2	John Murphy	Mate	Toronto, Ont	Toronto, Ont	6 00
5675 5676	11	2	Harold F. Halifax	FT	Collingwood, Ont	Collingwood, Ont.	6 00
5677	11	2	Wilbert L. Cook			, 11	6 00
5678	94	2	Oscar Wing	11	Parry Sound, Ont	Toronto, Ont	6 00
5679 5680	11	13.	Amedee Mallette Wm. John Britton	Master	Meaford Ont	Toronto Ont	15 00 6 00
5681	11	13	Donald C. McLachlan	Master	Parkhili, Ont	11	15 00
5682	11	13	Donald C. McLachlan Daniel Nolan	Mate	Owen Sound, Ont	Collingwood, Ont	6 00
5683 5684	- 11	13	James W. McTaggart John King	Mostor	Wanhanghang Ont	Collingwood Ont	6 00 15 00
5685	11	13	Manning Trask	Master	Little River. N.S	Yarmouth, N.S	15 00
5686	21	13	Manning Trask George Bunting	Mate	Collingwood, Ont	Collingwood, Ont	6.00
5688 5688	11	13	William Montgomery Calvin B. Honsberger Clair D. Baker		H	11	6 00
5689	11	13.	Clair D. Baker	11	Margaretville, N.S	Yarmouth, N.S	6 00
5690	11	10	William E. Cornett	11	Owen Sound, Ont	Coming wood, viii	6 00
5691	11		Herald S. Kennedy	11	Collingwood, Ont	11	6 00
5692 5693	11		Wesley Adams Norman McKay	11	Hawkestone, Ont Owen Sound, Ont La Have, N.S	Toronto, Ont	6.00
5694	11	13	Daniel Lundahl	71	La Have, N.S	Yarmouth, N.S	6.00
5695 5000	11	13	John Smith	Master	Collingwood, Unt	Collingwood, Ont	6 00
5696 5697	11	99	Martin Olsen Thomas S. Patterson	Mate	Collingwood, Ont.	Toronto, Ont	6 10
5698			Harold A. Patterson		Toronto, Ont		6.09
	0.2	1.9			Carried forward		

ragine m

List of certificates of competency issued to masters and mates of inland and coasting vessels, from April 1, 1908 to March 31, 1909.—Continued.

Number of certificate.	Date of certicate.	fi	Name.	Grade.	Address.	Where examination was passed.	Fee.
							\$ cts.
					Brought forward	**** **** ** * ***	
		2	Claud V. Pratt			Vancouver, B.C	6 00
5700 5701		$\frac{2}{2.}$	Amos Girdwood	Master	Collingwood, Ont Vancouver, B.C	Vancouver, B.C	6 00 15 00
5702		$\tilde{2}$	Joseph G. Leduc	Mate	Montreal, P.Q	Montreal, P.Q	6 00
5703	n 2	2	William S. Malley	Master	Campbellton, N.B	Yarmouth, N.S	15 00
5638 5639		$0 \cdot \cdot \mid$	Samuel J. Gordon	Make	Owen Sound, Ont	Collingwood, Ont	$\begin{bmatrix} 15 & 00 \\ 6 & 00 \end{bmatrix}$
5640		$\begin{bmatrix} 0 \dots \\ 0 \dots \end{bmatrix}$	Thomas E. Paget	Mate	St. Catharines. Ont.	Toronto Ont	6 00
5641		0	James A. Sneath Robert J. Wilson James Darling Fred Dalby Frederick J. Marigold	11	Midland, Ont.	11	6 00
5642		0	James Darling	Master	Collingwood, Ont	11	15 00
5643 5644		$\begin{bmatrix} 0 \\ 0 \\ \end{bmatrix}$	Fred Dalby	Mate	Penetanguishene Ont	Collingwood Ont	6 00
5645		0	Frank K, Crosby.	11	Yarmouth, N.S	Yarmouth, N.S	6 00
5646	11 2	0			Owen Sound, Ont	Collingwood, Ont	6 00
5647	" 2	$\begin{bmatrix} 0 \\ 0 \end{bmatrix}$	Jacob B. Singleton	Master	Vancouver, B.C	Vancouver, B.C	15 00
5648 5649	11 2	0	William H. Phillips	Mate	Montreal P.O	Ottawa, Ont	6 00
5650	11 2	0	Dassise Rochon J. B Cloride Haymond	"	Melocheville, P.Q	17	6 00
5651	11 2	0	William E. Guard	17	Midland, Ont	Collingwood, Ont	6 00
5652 5653		$\begin{bmatrix} 0 \\ 0 \end{bmatrix}$	William H. Cousins Arthur Geo. Cousins	Master	Belleville Ont	Ottown Ont	$15 00 \\ 6 00$
5654		0	Willie Brais	II	Beauharnois, P.Q	Montreal, P.Q.	6 00
5655	п 2	0	Charles D. A. Barber	Master	Athabasca, Alb	Ottawa, Ont	15 00
5656		0	William Srigley	Mate	Elmvale, Ont	Collingwood, Ont	6 00
5657 5658		$\begin{bmatrix} 0 \dots \\ 2 \dots \end{bmatrix}$	Marcelin Robineault Thorvald Aaroe	Master	Melocheville, P.Q Victoria, B.C	Victoria B C	$15 00 \\ 15 00$
5659		$\frac{1}{2}$	Daniel McLaine	Mate	Halifax, N.S.	Halifax, N.S	6 00
5660		2	Joseph McBride		Midland, Out	Toronto, Ont	6 00
$5661 \\ 5662$		$\begin{bmatrix} 2 \dots \\ 2 \dots \end{bmatrix}$	William Liddell Alphonse Poirier	11	Kingston, Unt	Montreal, P.Q	$\frac{6.00}{15.00}$
5663			George Bussey	Blaster	Toronto, Ont	Toronto, Ont	15 00
5664	11	2	George Bussey	11	Victoria, B.C	Victoria, B.C	15 00
5665		$2 \dots 1$	George Findlay	Mate	Corunna, Ont	Windsor, Ont	6 00
5666 5667	11	$\begin{bmatrix} 2 \dots \\ 2 \dots \end{bmatrix}$	Wendell James Brown Mitchael McCormick	Master	Collingwood Ont	Collingwood, Ont	15 00
5668	11	$\tilde{2}$	Arthur A. Hudson	Mate	Midland, Ont	"	6 00
5669	++	2 .	Arthur A. Hudson John L. McPherson David Dick.		Massie, Ont	11	6 00
5670		$\frac{2}{2}$	Ralph E. Sabean	Moto	Fergus, Ont Yarmouth, N.S Richibucto, N.B	Varmouth NS	6 00 6 0 0
5605 5606		$\stackrel{2}{2}$	Allan Hains	Master	Richibucto, N.B	North Sydney, N.S.	15 00
5607	11 2	2	Allan Hains	Mate	Vancouver, B.C		6 00
5608	11 2	2	Telesphore Martin	Master, T.	Doint Fontone One	Montagel PO	5 00
5609	11 2	2 .	John Fraser	C Master, T.	Point Fortune, Que		
		_	mı p:	C	Parry Harbour, Ont	Collingwood, Ont	5 00
5610		$\begin{bmatrix} 7 \dots \\ 3 \dots \end{bmatrix}$	Thomas Rippon	Master	Vancouver, B.C New Westminster, B.C.		$\begin{vmatrix} 15 & 00 \\ 15 & 00 \end{vmatrix}$
5612			William Duncan Rufus Mosher	11	Prince Albert, Sask		15 00
5613	11 1	9[Duncan Mitchell		Blind River, Ont	Toronto, Ont	15 00
5614	11 1	9	Duncan Mitchell. William Lowe. Louis LeBlanc. John Finlay.	н	Thessalton, Ont Tusket Wedge, N.S	Vanil NO	15 00 15 00
5615 5616	1 1 1	9	John Finlay	Mate	Vaucouver B C	Vancouver, B.C	6 00
5617	" 1	9	John Finlay	Master	11	11	15 00
5618	_ " 1	9.	Francis J. Davitte	11	Victoria, B.C	Victoria, B.C	15 00
5619 5620			Joseph E. Blackburn Ernest N. Russel	11	Chicoutimi, Que Golden, B.C	Quebec, P.Q	15 00 15 00
5621			John Angus McDonald	H	Kaslso, B.C	31	15 00
5622	11 1	7	John Buchanan	Mate	Toronto, Ont	Toronto, Ont	15 00
5623			Wm. F. Pickard	Master	Bronte, Ont	Varmouth N.C.	$\begin{array}{c ccccccccccccccccccccccccccccccccccc$
5624, 5625			Leonard A. Hains Leonard A. Hains	Master	Kichibucto, N.B	rarmouth, N.S	15 00
2000	,, 1						

List of certificates of competency issued to masters and mates of inland and coasting vessels, from April 1, 1908, to March 31, 1909.—Continued.

Number of certificate.	Da of cer		Name.	Grade.	Address.	Where examination was passed.	Fee.
	190	08.					\$ cts.
]	Brought forward		
Ecoc	Door	17	Ashilla Connalin	Make			6 00
5627	Dec.		Achille Gosselin James A. Bowes	11	Dartmouth, N.S	Halifax, N.S	6 00
5628 5629	17	17	Henry G. Waters	11	Grand Manan, N.B	Yarmouth, N.S	6 00
5630		17	Wallace J. Naas Armand Patenaude	Master	Montreal, P.Q	Ottawa, Ont	15 90
5631	11	17	Alexander Feader	11	Cardinal, Ont		15 00
	190	9.					
5032	Jan.	4 .	Nazaire E. Angers	11	St. Anne de la Perade,		4.5.10
5633	- 11	4.	Ernest Tremblay	Mate	P.Q		15 00 6 00
5634	18	20	John Galloway	11	Sault St. Marie, Ont	Collingwood, Ont	6.00
5635 5636	11	$\frac{20}{20}$	Charles Wm. Watts William A. Lavigne	Master.	Midland, Ont	Vancouver, B.C Ottawa, Ont	$\begin{array}{c} 6 & 00 \\ 15 & 00 \end{array}$
5637	11	20	George J. Hawes	Manham	Victoria, B.C	Victoria, B.C	$\frac{15}{15} \frac{00}{00}$
5573	Aug.	15	George J. Hawes Leon A. Denotement Bernard McKillop	master	Vancouver, B.C	Vancouver, B.C	15 00
5574 5575	11	15	John Henry Blakeney	H	Halifax, N.S	Yarmouth, N.S	15 00 15 00
5576	11	15	John Henry Blakeney. Alexander Larsen. George A. Deighton. Selby Soules.	11	Van Anda, B.C	Victoria, B.C	15 00
5577 5578	11	15 15	Selby Soules	Master T	Comaplix, B.C	Nelson, B.C	15 90
		İ	*	C	Parry Sound, Ont		5 00
5579 5580	11		Walter H. Wright Charles H. Smith	Master,	Arrowhead, B.C	Victoria, B.C	15 00
				'Licensed'	Barrington Passage, N.S	Varmouth N.S	15 00
5581	11	15	W. H. D. Haig Smellie	Master	Nelson, B.U	Nelson, B.C	15 00
5582 5583	11	15 15	Arthur Slater Joseph Royal Smith Louis Dusome		Victoria, B.C	Ottawa, Ont	15 00 15 00
5584	11	24	Louis Dusome	Master, T.	D (1 O)	G-11'1 Ot	
5585	11	27	Malcolm McLeod	Master	Penetanguishene, Ont Slocan, B.C	Victoria, B.C	5 00 15 00
5586	Sept.	2 .	Malcolm McLeod Coral Ashton Lyons	Mate	Port Stanley, Ont	Ottawa, Ont	6 00 15 00
5587 5588	11	2 11	Murdoch Seaman Oscar Cameron	Master	James Bay, Victoria,	Victoria, B.C	6 00
5589			Douglas M. Was-on		B.C Nelson, B.C	Nelson, B.C	15 00
5590			John Standley	C	Banff, Alta	Kenora, Ont	5 00
5591	11	19	Charles Fitzgerald	Mate, Fore		Charlottetown, P.E.I	6 00
5592		19	William P. Simpson	Mate.	Selkirk, Man	West Selkirk, Man	6 00
5593 5594		$\frac{21}{22}$.	Tracy D. Cartland Duncan Clark	Master	Victoria, B.C	Victoria, B.C	15 00 15 00
5595		90	Hanny Rarbor	Mato			6 00
5596 5597	11	25 25	Mouton Sampson Frederick J. Brown	Master	Vancouver, B.C	Vancouver, B.C	15 00
5598	11	28.	Joseph Brown John Wesley Smith	M	72 71 711 0 4	0440000 0004	15 00 6 00
5599 5600	Oct.	5	Leon Lemay	Master	St. Jeans de Chaillons	Quebec, P.Q	15 00
5601	11	6	George Hammond		P.Q Kingston, Ont	Kingston, Ont	15 CO
5602 5603	12	99. 99	James D. Anderson Joseph A. Parent	Mate	Windsor, Ont	Windsor, Unt	6 00 6 00
5604	11	4)4)	George B. Jones		Clementsport, N.S	Yarmouth, N.S	6 00 15 00
5540	June	27	Frederick R. Springall James M. Shackelton	Master T.C.	Dryden, Ont	Kenora, Ont	5 00
5541	July	9	Harold G. Cooper	11 T.C.	Royal Muskoka, Ont	Toronto, Ont Ottawa, Ont	5 00 5 00
5542	11	9	William Friday	11 T.C.	Temagami, Ont		
					Carried forward)	

9-10 EDWARD VII., A. 1910

List of certificates of competency issued to masters and mates of inland and coasting vessels, from April 1, 1908, to March 31, 1909.—Continued.

Number of certificate.	Date of certificate.	Name.	Grade.	Address.	Where examination was passed.	Fee.
	1909.			Brought forward		\$ cts.
5544 5545 5516 5516 5517 5518 5529 5551 5552 5553 5554 5555 5556 5566 5566 5566 5566	July 10 " 10 " 10 " 11 " 17 " 17 " 17 " 17 " 27 " 30 3 May 1	Gilbert Wetmore Edmund J. Parsons. Victor Gendron. Stephane Boily Ralph F. Forrest. George Grise John H. Aspinall. John Otto Biemiller. Robert Atkinson. Harold G. Bailey Charles Pilon Anders Janasen. Philip John Gutcher Arnold J. Plunkett. Allen S. Nuttall. Stephen Crosswell. George Wm. Miller. Daniel Edmund Burns. Grover Buel Robert Siddell. Albert William Trombley James D. Morrison James W. Sutherland. John McLellan. Alexander G. McDonald. Joseph Jennet. Nelson D. Longfield Mathias Mathieson Emile Boisvert. Alban Robineau Alfred Peter Ross. Frederick W. Haywood. William J. Trethewey. John Patrick Murphy.	Master "Mate. Master, T. C. Mate. Master "In Mate. Master "In Mate. Master "Mate. Master	Clifton, N.B. Victoria, B.C. St. Hubert, P.Q. Baie St. Paul, P.Q. West Selkirk, Man. Midland, Ont. Mount Pleasant, B.C. Rondeau, Ont Port Guichon, B.C. Gravenhurst, Ont. Ste. Anne de Bellevue, P.Q. Temiscamingue, P.Q. North Temiscamingue, P.Q. Coburg, Ont. Port Arthur, Ont. Burks Falls, Ont. North Temiscamingue, P.Q. Ville Marie, P.Q. Port Arthur, Ont. Kingston, Ont. Port Arthur, Ont. Rorth Sydney, N.S. Port Hood, C.B. Okanagan, Landing, B.C. Goldsboro, N.S. Huntsville, Ont. Ladysmith, B.C t. Antoine de Lotbinière, P.Q. Montreal, P.Q. Bic, P.Q. Sorel, P.Q.	Ya month, N.S. Vancouver, B.C. Quebec, P.Q. West Selkirk, Man,. Penetanguishene,Ont Vancouver, B.C. Windsor, Ont. Vancouver, B.C. Toronto, Ont Ottawa, Ont Temiscamingue, P.Q. Port Arthur, Ont. Scotia, J.C. Temiscamingue, P.Q. Port Arthur, Ont. """ North Sydney, N.S. "" Nelson, B.C. Halifax, N.S. Collingwood, Ont. Victoria, B.C. Quebec, P.Q. Montreal, P.Q. Quebec, P.Q. Montreal, P.Q.	6 000 15 000
5512 5513 5514 5516 5516 5517 5518 5519 552 552 552	2 1 1 1 1 1 1 1 1 1	Ruben D. Flower. James H. Alexander. Norman MacDonald. Septimus H. Hicks. Abel Pearce. Napoleon Roy Thomas J. Jamieson Edward M. Miller Thomas Binnie. George H. Funnell John T. McLaine. Israel Desforges.	Mate Master Master Master T.C. T.C. Mate Mate Mate Mate Master, T.C.	Gibson, A.B. Sarnia, Ont. Willow Creek, Ont. Humber Bay, Ont Strathcona, Alta Vermilion, Ont. Victoria, B.C. Peninsula, P.Q. Hort Arthur, Ont. Gananoque, Ont. Charlottetown, P.E.I.	Windsor, Ont Vancouver, B.C Kenora, Ont Victoria, B.C Ottawa, Ont Kenora, Ont Kenora, Ont Charlottetown, P. E. I Ottawa, Ont	15 00 6 00 15 00 5 00 5 00 5 00 6 00 5 00 5 00 5 00
552- 552: 552: 552: 552:	5 " 12 5 " 15 7 " 15	Harvey Skelton. Augustus Gerow. Michael Phelan.	Master	Port Frances, Ont Royal Muskoka, Ont Victoria, West, B.C	Toronto, Ont	5 00

List of certificates of competency, sea-going vessels, issued to masters, mates and 2nd mates, from April 1, 1908, to March 31, 1909.

Number of certificates.	Da of cer cat	tifi-	Name.	Grade.	${ m Address}.$	When examination was passed.	Fee.
	190	Q					\$ cts.
	190	0.		1	D 1.6		
					brought forward		
	June	15	Elie Imbeault	Mate	Ste. Irénée, P.Q	Quebec, P.Q	6 00
5530	11	15	Samuel Rowe	N	Toronto, Ont	Toronto, Ont	6 00
5531 5532	11	15	Adelard Girard	Master	St. Irenee P 0	Quebec, P.Q	15 00 15 00
5533	11	15.	Adelard Girard	11	Victoria, B.C	Victoria, B.C	15 00
5534	11	15	Harry Mayle	Mate	151-1 57-0	37 11 37 0	6 00
5535 5536	11	15	Henry A Rhynard	Master	Digby, N.S Summerside P.F.I.	Charlottetown P.F.I.	6 00 15 00
5537	11	15	Henry A. Rhynard. Francis T. Dodds. Walter W. West. Frederick A. Rice. Harry Robert Muir. Andrew McDonald.	T.C.	Kenora, Ont	Kenora, Ont	5 00
5538	. 11	17	Walter W. West		Nelson, B.C	Nelson, B.C	15 00
3769 3770	April	11	Henry Pobont Main	Master	Bear River, N.S	Yarmouth, N.S	15 00 15 00
3771	11	21	Andrew McDonald	Mate	Yarmouth, N.S.	"	8 00
3772	11	28	Roderick McDonald	2nd Mate.			
0==0	3.5		Inline C. H	S.S. only	New York, U.S.A Norway	D.C.	8 00
3773 3774		11	Julius C. Hougard Daniel M. Macdonald	Master	Norway	Victoria, B.C	15 00
3775	11		John Noble Day	only	Sydney, C.B., N.S		8 00
0==0		1.	4 1 01 1	only	Ellerslie Harrogate	Victoria, B.C	8 00
3776 3777	17		Andrews Chalmers Edward Walker	2nd Mate,	Perth, Scotland		8 00
3778	11	16	Harry Scott	Mate, S.S.	Vancouver, B.C New York, U.S.A		8 00
3779	11	16	George A. McBride	2nd Mate	Harbourville, N.S	11	8 00
3780	H	24	Percy A. Stainsby	11 .	Yorkshire, Eng	Victoria, B.C	8 00
	Aug.	14	Percy A. Stainsby Harry Lower. Sydney B. Corkum	3.5	Vancouver, B.C	Vancouver, B.C	8.00
3782 3783	July	11	George P. Burris	2nd Mate	March 11 and 11 and about		15 00
0,00	***	11	George 1. Puttis	and Mate.	N.S Mahone Bay, N.S	Halifax, N.S	8 00
3784	11	11	Alexander H. Strumm	Mate	Mahone Bay, N.S	Yarmouth, N.S	8 00
3785	11	11	James A. MacDonald	Mate, S.S.			S 00
3786	Aug.	14	Cecil B. Miller	2nd Mate.	Vancouver, B.C	Vancouver, B.C	8 00
3787	11	14	James Montgomery	Mate	Tacoma, U.S.A		8 00
3788	17	14	Arthur T. Willoughby	2nd Mate.	Fern Villa. Bushey		8 00
3789	11	14	William L. G. Lamb		Rd., Sutton Tayview Cottage, Ca-		8 00
					moustie		8 00
3790 3791	2.9	14 .	Henry Rogers William L. Taylor	Mate	Mount Florida, Glas-		8 00
3792		91	John Alwyn Butler		Bunsteed Support Fire	Victoria, B.C	8 00 8 00
3793	11	24	Wilbert A. Inness	and Mate	Liverpool N S	Varmouth, N.S	5 00
3794	11	24	William Alvin McEwen		Charlottetown, P.E.I.	Halifax, N.S	8 (4)
3795	11	24	Richard Lechner	2nd Mate,	D1 1 1 1 1 1 TT 2 1	M . 1 D	2.00
3796	11	27	Thomas Edwards	Master	Philadelphia, U.S.A	Victoria B.C.	8 00 15 00
	Sept.	2	Percival J. Pycraft.	2nd Mata	Liverpool, Eng.		8 00
3798	11	2	Charles B. Smith	11	Vancouver, B.C	Vancouver, B.C	8 00
3799 3800	91	11	Charles A McDonald	Master	New York, U.S.A	Halifay XS	15 00 5 00
3801	71	22.	Charles A. McDonald John McLean	Master	Victoria, B.C.	Victoria, B.C	15 00
3802	(11	28	Jens S. Gade	Mate	St. John, N.B.	Tarmouth, N.S	5 (0)
3803	Uct. 5)	Hans P. Christiansen Hugh Humphreys.	2nd Make	Yarmouth, N.S	Vancouver P.C.	S 00
3805	11 19) .	Charles H. Studdert	Mate.	vancouver, D.C	vancouver, b.C	8 00
3806	" 19		Thomas Salmond	2nd Mate.	Woodside Villa, Ham-	Victoria, B.C	5 00
3807	15	·	Percy S. Horwood	Mate	ilton. Berkshire, Eng		S (n)
					Carried forward		

9-10 EDWARD VII., A. 1910

List of certificates of competency issued to masters and mates of inland and coasting vessels, from April 1, 1908, to March 31, 1909.—Continued.

Number of certificate.	Date of certificate.	Name.	Grade.	Address.	Where examination was passed.	Fee.
	1909.					\$ cts.
			1	Brought forward		
3808 3809 3810	ս 19	Alfred Graham Frederick S. O'Brien Alfred H. Lobb.	2nd Mate. 2nd Mate S.S. only	Lyons Brook, N.S Vancouver, B. C	Yarmouth, N.S Vancouver, B.C	8 00 8 00 8 00
3811 3812 3813 3814	11 27	William R. Chaplin John Dixon	2nd Mate. Mate	Southwold Suffolk St. John, N.B Vancouver, B.C	Yarmouth, N.S Vancouver, B.C	8 00 8 00 8 00 8 00
0011	Nov. 6	Sydney E. Parsons John L. Johnson. Henry O. Forward Walter B. McCarthy Wilbert A. Card	Mate, F. &	Tranmere, Eng Burgeo, Nfld Halifax, N.S.	11	8 00 8 00 8 00
3818 3819 3820 3821 3822	" 13 " 13 " 13	Harry Pearce. John Roy Andrews Edgar J. Inness Michael Howard	Mate Ma°ter Mate	North Road, Bourne Hantsport, N.S Liverpool, N.S New York, U.S.A	Vancouver, B.C Yarmouth, N.S	8 00 8 00 15 00 15 00 8 00 15 00
3824 3825	1909 Jan. 19	B. Walter C. Manning. John McGregor McLeay William Wilson. Alexander Cameron	Mate	Vancouver, B.C	Vancouver, B.C	8 00 8 00
3826 3827 3828 3829 3830	Feb. 3	Alexander Cameron. Charles J. Stuart. Wm. F. S. Flowerdew. Harry Wallis. Wilfred Lockhart	Master Mate Master	Toronto, Ont Cheshire, Eng Yarmouth, N.S	Ottawa, Ont Victoria, B.C Yarmouth, N.S	8 00 15 00 8 00 15 00 -8 00
3831	ıı 23	Reginald Rose	A. only 2nd Mate F&A.only	Cheverie, N.S	H	8 00
3832	п 23	Arthur M. Phinney	Master	Parrsboro', N.S	11	

CERTIFICATES of service issued to masters and mates, from April 1, 1908, to March 31, 1909.

Number of certificate.	Date of certificate.	Name.	Grade.	Address.	When examination was passed.	Fee	<u>.</u>
	1908.			Brought forward		\$ 0	ets.
3407 3408	June 11	Louis J. A. Rosa Arsene Massicotte	Mate Master	Quebec, P.Q St. Jean des Chaillons, P.Q.	Quebec, P.Q Montreal	4 (
3409	Oct. 19 1909	Isaac Lake	11	Parrsboro', N.S.	Parrsboro', N.S	8 (00
3410	Mar. 8	James Low	Master	Port Dover, Ont	Toronto, Ont	8 (00
						28 (90
				Total	·····	3324 ()()

9-10 EDWARD VII., A. 1910

APPENDIX No. 45.

Statement showing the result of returns of shipping and discharging of seamen, received by the Department of Marine and Fisheries, in accordance with the provisions of Chapter 113, 'An Act respecting Shipping in Canada,' from Shipping-Masters throughout the Dominion, for the half year ended June 30, 1909 and December 31, 1909.

Note. -The Collector of Customs acts as Shipping-Master where no other Shipping-Master is appointed.

QUEBEC.

5 C 1-15
Name
of Shipping-Master.
No returns F. G. Eden
WilliamCunningham P. C. Beauchesne
T. Beland
Alex Houlison
No returns
J. J. Leblanc. R. J. Walls
George Haddow W. D. Wilber
o recutins
William Woodworth
C. C. Clinch.

0	EC	195	ON	Λ1	DΛ	PER	No	23
-	7	100	UNIN	AL	PA	rrn	INO.	20

4 10	1 40 50 1,418 80	28 60		9 6	% 65 80 80 80 80 80 80 80 80 80 80 80 80 80	18 70 18 70	62 30 67 30	60 10	110 80	53 80 12 30				8 9 8 8 7 8	18 40	
1	3 2 2 2 2 2 2 2 2 2 2 2 2 2 2 2 2 2 2 2	51		€ 5	18	97	7 %	128	126	00	- 46	(S)	3,73	× ≈ −		: : : : : :
4 4	2,362	-		<u>.</u> 65 ±	I X	816	. = %	- 98 73 	146	S 51	x 8	X C	3,2,6		: 66	64
3 20	60 50 50 50 50 50	38 60		- G.	57.29	16 %	2 2 2	31 00 27 10	73.50		23 26 23 56	10 06		25 8 8 8 8 8 8 8	: œ	
4	63 88	51		35	<u>\$</u>	27	- 12	<u>유</u> 환	£	÷ • • • • • • • • • • • • • • • • • • •	30	01	1,211	t-es ==	61	6
- 4	1.58	: 		10	: :	22.53	27 25	F 6	96	77	T 8	11	1.423	14 to —		F9 ::
	862 90		I.A.	1 50	25 40		 17 90 17 90		37.30	- S. S.	25 25 27 25 28 26 28 25 26 26 26 26 26 26 26 26 26 26 26 26 26	25 S	5.30	25 E	10.50	
Na	355		NOVA SCOTIA	- 6	18		x	23 18 18	7	ec -	25	<u> </u>	1,562			
Zil.	1,511		NO	5°	126		. ⊤ ≅ :	13 31 13 31 13 31	90.	26	40	27.50	1,863	6 : .I.N		
No returns. John Russel No returns. Charles Morris No returns.	W. Shodgrass. James McKay. W. H. Purdy. No returns.	J. R. McDonough	i i	William Moore	E. McCormick	H. H. Mosher D. O. Thaddon. No returns.	D. Sargent F. W. Hutcheson	Charles Cass E. E. Theriault W. W. Wade	W. W. Owen	P. C. Cullen. J. H. LeBlanc	Ephraim Nickerson W. C. Jones.	J. W. Viets	Marcellus Poirier	J. W. Lawrence J. M. Crispo E. Lyle Martin	No returns	No returns. J. R. Ruckles.
Gloucester	CharlotteSt. John	GloucesterSt. Johns		Cumberland	Annapolis		Shelburne Digby	Antigonish	Lunenburg.	Guysborough. Digby	Shelburne	Digby. Guysborough	Cape Breton	Hants Annapolis Shelburne	Cape Breton	Queens. Shelburn.
				Advocate Harbour	. :			Beliven Cove.	: :						Liscomb	Lockport

9-10 EDWARD VII., A. 1910

STATEMENT showing returns bespecting Shipping and Discharging of Seamen, &c.

NOVA SCOTIA-Continued.

									* * * * * * * * * * * * * * * * * * * *	
	Total Amount.	& cts.	46 50 448 80 57 10	9 9	2 60	00 19 169 60 16 00	14 70 3 60	15 50	2 20 1 50	17 10
Total	Seamen dis- charged.		10 1 09 22	<u>ن</u>	1-	365 142 75		6° 28	0 10	17
Total	Seamen shipped.			= :	7	820 924 77	. 25 	61	:100	3
lded 909.	Amount.	& cts.	46 50 160 50 57 10	90 9	9 2	, 107 00 51 50	98 8	9 2 3 3 3	2 50 1 50	17 10
For half-year ended December 31, 1909.	Seamen dis- charged.		130	g.		031 029	: - :1	Nil. 20	0.0	17
For Dec	Seamen shipped.		25 0 25 0 0 0 0 0 0 0 0 0 0 0 0 0 0 0 0	=======================================		142	<u> </u>	19 NII.	ΩO	- 63
ided J.	Amount.	s cts.	123 50 288 30			62 60 9 50	5 80			
For half-year ended June 30, 1909.	Seamen dis- charged.		27.1			32	9			
For J	Seamen shipped.		202 212			20 E	30 Q1		Nii	Nil.
	Name of Shipping-Master.		H. J. Blaikie William Lewis B. C. Knoek A. F. Swicker	No returns Thomas C. Dickie No returns	E. N. Doncett	M. J. Ross. D. K. Holmes John Waters. No returns	James McLane.	No returns Benj, R. Smith M. J. Keating A. Grant. No report	E. II. Potter.	No returnsA. W. Pugsley
	Name of County.		Colchester	Cape Breton	Annapons Pictou. Digby.		_	Shelburne Guysborongh. Amapolis Corens.	Kings. Annapolis Yarnouth	Cumberland
	Name of Port.		Londonderry		Margaretsville. Merigomish Meteghan.	t Harbour	Port Gravelle Port Hawkesbury Port Hastings			Pugwash River Hibert.

SE	SSI	ONA	41 1	DAI	PF	R N	10.	23
----	-----	-----	------	-----	----	-----	-----	----

		_	:	:	:	:	:				: -
88		9	:	:	:	:	:	7	3	:	:33
£ -	37	23	:	:	:		:	į-	58	•	627
		ಞ	:		:	:	:			:	. 9
				:		_	_				:
ਤਾ ਬਾ	31	1	:	- :	:	:		7	57	:	ં જુ
	6.5	Ĉ.		:	:	:	:		4.0		853
				:	:	:	:			:	:
•				:		:				:	:
		_				÷	-		_	•	
30 C	10	3	:	- :	:		-	22	33	:	804
			-	:	:	:					: 30
				:	:	:	:			:	:
			:	:	:	:	:				:
202	98	Ç		:		:		0	0		· e
काका -	- 00	ACT.			:			- 1	34 80		312 80
1	26	Ξ	:		:	:		AL.	2.2		32.
			:	:		:	:				: "
		_	-						-		·
ਤਾਤਾ :	56	12		٠	:	:	:	4	89	:	411
		3.1			:	:	:				. 17
			-		:		:				
				:	:					:	:
oc : :	200	93	:	:	:	:	:	5.	3	:	. 5.
: :	38	33	:	:				-	ā	:	375
: :				:	:		:			:	
			:	:	:					:	:
				-	_:					<u>.</u>	•
P : :	9	2	:					Ξ	23 70	:	.01
	9	<u> </u>	:	:	:	:		21	90	:	315 10
	-	23	:			:	:		ପା	:	31
				:	- :	:	:			:	:
0 . :		_		-	-		_	_			
	x	5.5		:	Ė			-	24	:	: 27
				:						:	
: :				:						:	:
				:	- :						:
= :	16	99			- :			7	33	:	125
:	_	Ťi	:				:				22
ž			:				:				:
				:			:				
- : -	-			-			-	_		-	
	:	=	:				Ξ,	:	- :	:	2
tte:		133	- 1	:			2		:	:	15
- SOI	ŏ.	C.			:		를	-	ý.	:	Ę
E. M. Morrison	EW	g	500	:	:	:	Howard Woolhave	rie	ook	7.	-
9-1	1	Ē	Ξ				2	110	20.0	Ē	
7.2-	1	7.	ţ,	-	-	-	LI.C	2	_	Ę	<u>.</u> 4
W:	-	1116	No returns				W	<u>-</u> :	=	1.6	5
작절를	W. W. Atwood	James Rudderham	Ž,				Ĭ	N. P. Pourier	. A. H. Brooks.	Z	N. F. N. F. Trefry
	:	÷					-				1
7.1		:	:				:				
		:	:	:	:	:	:	:	:	:	: :
		:				:	:	:	:		: :
		:	7	-		11	:		:		-
ğ : ;	Ě		Ê	÷		1.1	-)][(:		ut
Richmond	1111	11.3	uln	-		1)(1	S	111	1	2	. S
75.50	16-1	Ę.	1111	=		===	111	5	20	1173	33
St. PetersRichmond Salmon RiverBigby Sheet Harbour	7.	·ś.	-	J		5	Hants	\simeq	=	= 1	Varmouth
	:	:	:	:				:		4	
: : :	:	:	:		:	:		:	:		: :
			:					:	:	:	
	:		-		T.			:			
199			.10		=	:		101			: :
St. Peters	:		Thorne's Cove		E	:			Weymouth		Yarmouth
in the	E		. X.		2115	1	Ξ	7	100	10:	int int
1 2 2	Hi	114	E	9.1	2111	Har	to	-	H.	50	i i
4. = 5	=	17.0	Ξ	E	11	100	T.	-		= .	0 2
* P . F . P	-1	5.	-	men.	-	and a	-	-	-:	- 5	

PRINCE EDWARD ISLAND.

1		0	0	⊇					:			:	:	
	:	149 40	_			:		:				:		
		7	7.3	[~			•							
	:	_			:		:	:	:		:	:	- :	
	:				:	:	:		:	:	:		:	
-		~	63		:	:		:		-	-			
1		203	9.4	_	ď	-	-							
		21			•			٠						
1														
ì						:		:			:	:	:	
-	- '	_			-	-		-					-	-
		195	35	7		:		-				:		
1		=			:	:	:	:	۰	:		:		
					:	:	:		:		:		- :	
	:					:	:	:	:					
1_		_						_ :				_ :	•	_
		ę	9			:			:					
	- 1	87 50	9		:	:		:	:		:		:	
		52	~	:			*				:		:	
	:					:					:			
						:		:		- :	:		:	
		_	32							:			:	
		110	2.1											
				-		-					-:			
		3	÷		:	:	:		:			:	-	
	:						:	:			:		:	
				:	:	-	:			:				
				:	:		:	:		:		:		
H								-					٠	
		9	33	=					:				9	
		-:-	7.3	0	:	:	:		:	:	:		3 8	
	:	61	_	5	:	:	:	:					21	
	:				:									
	:									:				
		~~	_	_					-	:	٠.	- :	$\overline{}$	_
	-	3	_	_						- :			_	
						:					:			
						- :								
1-									_					
							-							
		3	20	_	:		:	:		:		:	7	
		104	27	Ξ			:						77	
		104	273	Ξ	:	Nil.							77"	
		104	27			Z.I.Z.							77	
		104	20	Ξ		.ijN							***	
			200	=		Z.I.S.								
				=		Zil.							***	
			nald 3	= :									***	
			Youndd 3	m 11								t	-1	
	Z.		cDonald 3	Wen 11			×.					det	***	
	Tils		McDonald 3	Оwen 11	THS		rns					andet	4	
	turns		rt McDonald 3	es Owen 11	turns		turns					(randet	1tch 4	
	returns		bert McDonald 3	arles Owen 11	returns		returns					1. Claudet	Mutch4	
	do returns		Robert McDonald 3	Sharles Owen 11	No returns		No returns					1. 1. Gandet	5. Mutch 4	
	No returns	F. Beers 104	Robert McDonald 3	Charles Owen 11	No returns	H. J. Brehaut Nil.	No returns		Chas. Waye	No returns		. V. I. Gandet	S. Mutch4	
	No returns		. Robert McDonald 3	Charles Owen 11	No returns		No returns					. V. I. Gandet	S. Mutch 4	
	No returns		Robert McDonald 3	Charles Owen	No returns		No returns					1. Candet	S. Mutch 4	
	No returns		Robert McDonald 3	(Barles Owen	No returns		No returns				=	l. Gandet	S. Mutch 4	
		F. Beers	:			H. J. Brehaut			Chas. Waye	No returns			ν. :	
		F. Beers	:			H. J. Brehaut			Chas. Waye	No returns			ν. :	
		F. Beers	:			H. J. Brehaut			Chas. Waye	No returns			ν. :	
		F. Beers	:			H. J. Brehaut			Chas. Waye	No returns			ν. :	
		F. Beers	:			H. J. Brehaut			Chas. Waye	No returns			ν. :	
		F. Beers	:			H. J. Brehaut			Chas. Waye	No returns			ν. :	
		F. Beers	:			H. J. Brehaut			Chas. Waye	No returns			ν. :	
		F. Beers	:			H. J. Brehaut			Chas. Waye	No returns			ν. :	
		F. Beers	:			H. J. Brehaut			Chas. Waye	No returns			ν. :	
		F. Beers	:			H. J. Brehaut			Chas. Waye	No returns			ν. :	
		F. Beers	:			H. J. Brehaut			Chas. Waye	No returns			ν. :	
		F. Beers	:			H. J. Brehaut			Chas. Waye	No returns			ν. :	
		F. Beers	:			H. J. Brehaut			Chas. Waye	No returns			ν. :	
		F. Beers	:			H. J. Brehaut			Chas. Waye	No returns			ν. :	
		F. Beers	:			H. J. Brehaut			Chas. Waye	No returns			ν. :	
		F. Beers	:			H. J. Brehaut			Chas. Waye	No returns			ν. :	
		F. Beers	:			H. J. Brehaut			Chas. Waye	No returns			ν. :	
	Alberton No returns	F. Beers	:	George town Kings		H. J. Brehaut			Chas. Waye	No returns			Montague Kings S. Mutch 4	

BRITISH COLUMBIA.

[7 50		5 50	1	08 9	90 90	552 10
		:		:			_
	25		=		21	1,635	1,587
				:	71	1,831	1,594
	7 50	:	5 50		0.50	678 10	852 10
	252		0	:	9	202	006
				:	71	872	217
	:				- S 10	727 90	200 60
			:	EZ	21	858	687
				- iz	222	626	211
No returns	:	No returns	William K. Faker	Charles Harrison	Angus Munn	Corge Kirkendale.	D. McPhaiden
Vaneouver	Comox-Athin			itte	ninster	Victoria	New Westminster
Aboucet Vimeouver.	Chyoquot Comox-Ath	Hesquart,, Vanconver.	yinquot (Masset Inlet Queen Charle	West Westininster, . New Westin	Victoria Victoria .	meanver

STATEMENT showing returns respecting Shipping and Discharging of Seamen, etc.

RECAPITULATION.

~	Total Seamen Shipped.	Total Seamen Discharged.	Total Amount of Fees Collected.
Quebec	6,948 2,503 7,373 218 3,460 20,502	1,428 892 5,799 205 3,249 11,578	\$ cts. 2,768 09 1,518 10 5,572 30 161 50 2,477 40 12,497 39

SUPPLEMENT

TO THE

FORTY-SECOND ANNUAL REPORT OF THE DEPARTMENT OF MARINE AND FISHERIES FOR THE FISCAL YEAR 1909

STEAMBOAT INSPECTION REPORT

PRINTED BY ORDER OF PARLIAMENT



OTTAWA

PRINTED FOR C. H. PARMELEE, PRINTER TO THE KING'S MOST EXCELLENT MAJESTY
1909



INDEX

British	Columbi	a Divis	ion—	
	Steam	vessels	inspected &c., boilers and machinery	7073
	11	44	" in Canada but registered elsewhere	72—74 7 5
	44	44	not inspected (boilers and machinery)	92
	44	4.6	lost, broken up &c	96
British	Columbi	a and Y	Yukon Division—	
			inspected &c., boilers and machinery	7€
	44	44	" hull inspection	81-82
	14	11	in Canada biil registered elsewhere	79 83
	14	4.6	" " hull inspection	80
	64	4.4	lost, broken up &c	97
	**	4.6	added	93
Chairm	an of Ste	amboa	t Inspectors Report of	5
Eastern	Ontario	, Kings	ston Division—	
			inspected, boilers and machinery	31
	4.6	46	inspected in Canada but registered elsewhere, boilers and machinery	34
	44		not inspected hull inspection	36 43
	44	4.4	hull inspection	36
	44	44	added	90
	44	44	lost, broken up &c	95
Engine	ers' Certi	ficates.		98
Keewa	in. Mani	toba an	ad North West Territories Division—	
			inspected &c., boilers, machinery and hull inspection	84
	**	84	" but registered elsewhere	86
	14	44	not inspected, boilers, machinery and hull inspection	87
	64	14	addedlost	93 97
	1 D 0	TO 1 1 1	· · · · · · · · · · · · · · · · · · ·	
Montre	al, P. Q.,			
	Steam	vessels	inspected, boilers and machinery	39 & 42 41
	14	**	lost, etc.	95
	4.4	4.0	not inspected, boilers and machinery	43
	84	6.6	added	90
Nova S	cotia Di	rision-		
	Steam	vessels	inspected, boilers and machinery	5.5
	**		hull inspection.	60
	44	44	inspected in Canada but registered elsewhere, boilers and machinery	58 62
	4.4	4.4	not inspected, boilers and machinery.	59
	6.6	44	added	91
New B	runswick	and Pr	rince Edward Island Division—	
	Steam	vessels	inspected, boilers and machinery	63
	44	44	hull inspection	68
	64	44	not inspected, boilers and machineryinspected in Canada but registered elsewhere, boilers and machinery	67 66
	6.4	4.0	inspected in Canada but registered elsewhere, boilers and machinery	69
	41	6.4	added &c	91
	44	6.6	lost or broken up &c	96
Quebec	Division			
	Steam	vessels	inspected, boilers and machinery	48
	44	**	inspected in Canada but registered elsewhere, boilers and machinery	50
	44	44	not inspected, boilers and machinerylost, broken up &c	51 96
	4.6	44	added	90

Sorel Div	vision—			
	Steam	vessels	inspected, boilers and machinery	44
	4.6	4.4	not inspected, boilers and machinery	47
	6.4	6.6	lost, broken up &c	96
Sorel, Q	uebe <mark>c M</mark>	ontrea	l and Division—	
	Steam	vessels	inspected etc., hull inspection	52
	64	64	inspected in Canada but registered elsewhere, hull inspection	5 4
Western	Ontario	, Toro	nto Division—	
	Steam	vessels	inspected, boilers and machinery	9
	44	6.6	inspected in Canada but registered elsewhere, boilers and machinery	11 & 14
	44	4.6	" hull	19
	44	66	not inspected, boilers and machinery	18
	61	6.6	hull inspection	19
	44	4.6	added &c	88
	44	44	lost, broken up &c	94
Western	Ontario	o, Colli	ngwood Division—	
	Steam	ve ssels	inspected, boilers and machinery	23
	44	4.6	inspected in Canada but registered elsewhere, boilers and machinery	26
	6.6	44	" " hull inspection	30
	64	6.6	not inspected	27
	44	4.6	hull inspection	28
	44	6.6	added &c	89
	4*	44	lost &c	94

REPORT OF CHAIRMAN

OF THE

BOARD OF STEAMBOAT INSPECTION

CHAIRMAN'S, OFFICE, OTTAWA, JUNE, 1909.

To the Acting Deputy Minister of Marine and Fisheries, Ottawa.

Sir,—I have the honour to submit the Annual Report of the Steamboat Inspection Service for the fiscal year ending March 31st., 1909.

It contains the work of the service during the time stated, giving the number of steamboats inspected in the several divisions and their gross tonnage, with the amount of dues collected from steamers employed in the carriage of passengers between Canadian ports but registered elsewhere than in Canada, and the amount of fees received for engineers' examinations.

At the port of Montreal, in addition to the steamers inspected, the ships' tackle and hoisting grar used for loading and unloading the vessels to the number of 343 were also inspected by the Steamboat Inspectors.

Number of steam vessels reported as known by the Inspectors of Steamboats in the Dominion for the year ending March 31st., 1909, also the number of steamers inspected but not registered in the Dominion for same date.

Division.	Number of Dominion registered steamers.	Gross tonnage of registered steamers.	Number of steamers inspected but not registered in the Dominion.	Gross tonnage of steamers inspected but not registered in the Dominion.
Toronto. Collingwood Kingston Montreal Sorel. Quebec Nova Scotia New Brunswick & P. E. Island Vancouver & Yukon Victoria, B.C. Manitoba & North West Provinces	365 172 160 206 87 109 148 156 171 149	85,722 75,990 28,399 22,161 28,881 20,882 34,648 19,884 21,028 50,610 15,345	46 17 19 16 31 8 14 22 1	54,907 29,257 5,390 43,479 17,249 56,741 13,104 20,836 40,631 681
	1,897	403,550	184	

Number of Dominion registered steam vessels inspected and their gross tonnage, with amount of fees collected on account of Steamboat Inspection during the year ended March 31.st, 1909.

Division.	Number of Dominion registered steamers inspected.	Gross tonnage of Dominion registered steamers inspected.	Amount of fees collected on account of steamboat inspection.
			\$ cts.
Toronto	316	82,865	138.40
Collingwood	154	74,163	45.68
Kingston	150	28,040	
Montreal	177	15,058	30.40
Sorel	83	27,927	
Quebec	105	20,576	458.32
Nova Scotia	146	36,624	3,246.96
New Brunswick & P. E. Island		18,604	
Vancouver & Yukon		20,447	1,263.36
Victoria, B.C		46,022	729.92
Manitoba & North West Provinces Engineers' Certificates		11,844	2,014.50
Total.	1,680	382,170	7,927.54

BOARD MEETINGS AND APPOINTMENTS OF INSPECTORS.

Owing to Mr. Richardson retiring from the service, as Boiler and Machinery Inspector at Vancouver, Mr. Hugh G. Robinson of that place, having passed the necessary examination, assumed the duties on May 12th., 1908, and was appointed to the position by Order-in-Council of June 2nd., 1908.

The work having rapidly increased in the British Columbia district, it became imperative to increase the staff to meet the demands, and Mr. Wm. J. Cullum of Victoria who passed the required examination, was appointed as a Boiler and Machinery Inspector by Order-in-Council of June 2nd., 1908, with office located at Victoria, B. C.

In order to meet conditions arising, owing to the passing Act 7-8 Edward VII, Chapter 65, an Act to amend the Canada Shipping Act, a meeting of a quorum of the Board of Steamboat Inspection was convened at Ottawa, December 1st., for the purpose of revising the rules for the examination of engineers, which was adopted and approved by His Excellency, the Governor in Council, the 21st., day of December, 1908.

Prosecutions with penalties enforced for violation of Part VII of the Canada Shipping Act, Steamboat Inspection,

On July 25th., 1908, a complaint was received by the Department charging that the steamer Aletha of Kingston was being overloaded by carrying more passengers than that allowed by her certificate of inspection, and also for plying on a route with an excursion of passengers for which she was not permitted by her certificate of inspection.

The case came up for trial before the Police Magistrate at Belleville on September 14th and 22nd, when the Captain was fined \$175 and costs on the charge of the vessel plying on a route for which she was not licensed. A cheque for same being received by the Department October 14., 1908.

CASUALTIES.

The following are the casualties reported from the several divisions as having occurred during the year ending March 31st., 1909.

TORONTO DIVISION.

May 9th., 1908. The steamer *Brockville* of Montreal while lying at the wharf at Toronto fitting out preparatory to being placed in commission, with the fires partially banked an eight inch flue in starboard boiler collapsed, whereby four of the crew including the chief engineer were killed. On investigation it was found the boiler had been shut off from all other connections, with no steam gauge connected to it, and the safety valves had been screwed down so as to render them useless, hence it was impossible to ascertain the pressure to which the flue was subjected which was the cause of the accident.

June 12th, 1908. The steamer We nonah of Toronto was totally destroyed by fire on Cecebe Lake. Cause of fire unknown.

November 21st, 1908. The steamer City of Mount Clemens of St. Catherines collided with the United States steamer Neilson on Lake St. Clair and sank. She was raised and towed about four miles when she again sank east of the old channel at St. Clair Flats where she is still lying.

January 16th, 1909. The steamer *Tecumseh* of Sarnia was totally destroyed by fire at Goderich, Ont., which started about 3 a.m. and is supposed to have originated from the kitchen range which was in use by three people engaged in repairing the steamer and who were living on board, they barely escaping with their lives.

The following steamers stranded or ran aground, viz:—May 28th. and October 13th, 1908, the S.S. E. B. Osler of Toronto. June 4th, 1908, the City of Montreal of Toronto. August 17th, 1908, the S.S. Neepawah of Port Glasgow, G.B. November 17th, 1908, steamer Bickerdike of Ottawa. December 17th, 1908, the S.S. Beaverton of Newcastle, G. B., all of which were released, placed in dock and thoroughly repaired.

COLLINGWOOD DIVISION,

June 14th, 1908. S.S. J. G. Gidley of St. Catherines was totally destroyed by fire on the south side of Manitoulin Island. Cause of fire unknown. No casualties.

October 15th, 1908. The tug R. A. McLean of Sault Ste. Marie caught fire at Sterling Bay and became a total

loss. Cause of fire unknown. No casualties.

October 24th, 1908. Steamer *Iroquois* of Goderich on her trip from Little Current to Cutler in a dense fog ran on a submerged rook, listed badly, then caught fire and is practically a total loss. Cause of fire is not definitely known. No casualties.

November 1st, 1908. The S.S. Telegram of Collingwood on her trip from Owen Sound to Providence Bay, ran

ashore and filled with water, then listed and caught fire and was abandoned as a total loss. No casualties.

November 3rd, 1908. The tug W. E. Gladstone of Owen Sound was blown ashore in Lion's Head Harbour

during a heavy gale and became a total loss. No casualties.

KINGSTON DIVISION.

July 22nd, 1908. The S.S. Stranger of Port Hope on a trip from Port Perry to Lindsay was destroyed by fire on Scugog Lake. No fatalities occurred.

July 16th, 1908. The steam barge Robert McDonald of Kingston while plying on Lake Ontario from Peninsular Point to Stoney Point was partially destroyed by fire. No fatalitics.

MONTREAL DIVISION.

July 9th, 1908. The steamer Pontiac of Ottawa 116 gross tons, while lying at the wharf at Amprior was

totally destroyed by fire. No casualties. Cause of fire unknown.

November 10th, 1908. The S.S. Temiscamingue of Ottawa, 295 gross tous, while on her trip from New Liskeard to Temiscaming the furnace crown of her boiler, it being of the locomotive type, collapsed, where by the two firemen and one deck hand were killed by the escaping steam and water; one passenger jumped overboard and was drowned and seven other were badly scalded including the engineer.

An investigation as to the cause of the accident was held by the Chairman of the Board of Steamboat In-

spection, when it was clearly demonstrated it was due solely to low water.

QUEBEC DIVISION.

June 6th, 1908. The S.S. Lady Eilleen of Gaspe, 526 gross tons, when on her trip from Campbellton, N. B., to Gaspe, ran ashore on the New Port Island in a dense fog, becoming a total loss. No loss of life.

November 15th, 1908. S.S. King Edward while at anchor was driven ashore by a severe gale of wind in the English Bay, Anticosti Island. No fatalities.

November 26th, 1908. The passenger steamer Otranto of Quebec stranded at Bonaventure becoming a total

loss. No casualties.

November 1908, steamer Rodolphe of Montreal was destroyed by fire at the wharf in Sorel Harbour and sank. The cause of fire is unknown. No lives lost. The machinery was taken out of her.

March 1908, steamer Dream of Quebec was destroyed by ice at Grand Piles. Machinery was taken out.

NOVA SCOTIA DIVISION.

Casualty Returns Nil.

NEW BRUNSWICK AND PRINCE EDWARD ISLAND DIVISION.

June 17th, 1908. Steamer Aberdeen of St. John, N. B., caught fire at her moorings Cole's Island, Washademoac Lake, and was totally destroyed. No loss of life. Cause of fire unaccounted for.

July 9th, 1908. S.S. Arcola of St. John, N. B., when on a voyage from Great Britain to Chatham, N. B., was wrecked at St. Paul's Island, on the coast of Cape Breton, becoming a total loss. No loss of life.

November 1908. The S.S. Calluna of Richibucto, N. B., when on a voyage from Richibucto to St. John, N. B. got lost on Pictou Island and became a total wreck. No casualties.

MANITOBA AND NORTH WEST PROVINCES DIVISION.

June 7th, 1908. The steamer City of Medecine Hat while on her trip down the Saskatchewan River at Saskatoon came in contact with telegraph and other wires which were strung across the river. These were not noticed, until too late to go back on account of the strong current, whereby some of the wires getting into the boats rudder the control of her was lost and she was carried broadside against a pier of the bridge and broke in two, becoming a total loss. No fatalities.

August 14th, 1908. Steamer La Rien of Winnipeg while lying at anchor on the Red River at Winnipeg, caught

fire and was totally destroyed. No person being on board at the time. Cause of fire unknown.

August 6th, 1908. The steamer *Premier* of Winnipeg, 414 gross tons, while lying at her dock on Lake Winnipeg between one and two a.m., caught fire and was totally destroyed, three of the crew and five passengers were burned in their state rooms. An investigation was held by Commander Spain, but failed to locate the cause of the fire supposed to have originated about the boiler.

BRITISH COLUMBIA AND YUKON DIVISION.

The following steamers stranded or ran aground:—On April 23rd, 1908, S.S. Hope of Victoria, April 25th, .S. Vadso of Victoria, October 26th, S.S. Iroquois, November, 17th, S.S. Oven, December 5th, S.S. Hope of Victoria. The following steamers were damaged through collision:—September 19th, 1908, steamers Amur and Vadso of Victoria, November 8th, 1908, steamer Princess Royal, December 3rd, 1908, S.S. Charmer all of which were repaired, made seaworthy and placed again in commission.

The following steamers stranded and became a total loss. August 8th, 1908, tug Albatross of Victoria, October 15th, steamer Caledonia of Victoria, January 12th, 1909, steamer Favorite, and January 10th, 1909, John P. Douglas both of which were eaught in ice and destroyed. March 18th, 1909, tug Daisy of Victoria grounded on a Douglas both of which were caught in ice and destroyed. March 18th, 1809, tug Datsy of Victoria grounded that reef and slid off into deep water, a total loss.

May 6th, 1908. S.S. Otter of Victoria on a voyage from Kyuquot to Victoria broke the tail shaft of the engine. She was picked up by steamer Tees and towed to Victoria where a new one was fitted.

March 27th, 1909. The gasoline passenger launch Ariadne of Vancouver caught fire burning to the waters edge, afterwards sinking, a total loss.

January 25th, 1909. S.S. Venture of Victoria when loading at Inverness, Skeena River, at 2.30 a.m., caught

fire supposed over boilers and was burned to the waters edge. Hull a total loss.

I am, Sir,

Your obedient servant,

E. ADAMS.

Chairman Board of Steamboat Inspection.

STEAM VESSELS Inspected for the Year ended 31st March, 1909.

WEST ONTARIO, TORONTO DIVISION.

	Number of	Date		
Name of Vessel.	Passengers allowed.	Certificate Expires.	Gross Tons.	Class of Vessel and where Employed.
		1909		
Arabian		April 1	1,073	Screw, freight, Duluth and Quebec.
Stormount		April 2	1,955	Screw, freight, Duluth and Quebec.
Huropia	500	April 8	1,615 3,330	Paddle, passenger, Windsor and Detroit. Screw, passenger, Windsor and Duluth.
Ontario	307	April 8	35	Screw, tug, Detroit River.
Lake Michigan		April 9	573	Screw, freight, Pt. Colborne & Soo.
Comfort not issued			14	Screw, ferry, Detroit River.
D. R. Van Allen			318	Serew, freight, Toronto and Lake Huron.
Arlington not issued Belleville		April 16	23 1,233	Screw, freight, Toronto Bay. Paddle, pass., Hamilton and Montreal.
Cleonatra		April 18	104	Screw, yacht, Lake Ontario.
Hiawatha		April 20	46	Screw, yacht, Lake Ontario.
Hiawatha	925	April 21	1,801	Twin screw, pass., Montreal and Prescott.
Ottawa		April 22	. 617	Screw, tug, Welland Canal.
Ongiara	945	April 30	98	Screw, tug, Lakes. Screw, pass., Niagara River.
Cayuga	2,150	April 30	2,196	Twin screw, pass., Toronto & Lewiston.
Chicora	872	April 30	931	Paddle, pass., Toronto & Lewiston.
Chippewa		April 30	1,514	Paddle, pass., Toronto & Lewiston.
E. B. Osler	1,456	May 1 May 5	1,274 6,787	Paddle, pass., Toronto & Lewiston. Screw, pass., Duluth & Pt. Colborne.
Hope	300	May 6	170	Screw, pass., Buffalo & Ft. Erie
Modjeska	950	May 16	678	Twin acres Toronto & Hamilton
Kingston	750	May 18	2,925	Paddle, pass., Toronto & Prescott.
Toronto		May 18	2,779	Paddle, pass., Toronto & Prescott. Paddle, pass., Toronto & Prescott.
Ossifrage		May 20	632	Berew, pass., Barma & Bunato.
Pappoose		May 21	57	Screw, tug, Windsor and vi inity. Screw, pass., Amherstburg & Lake Huron.
City of Chatham	623	May 21	362	Screw, pass., Chatham & Detroit.
Agnes S nith	40	May 27	57	Screw, pass., Killarney & Soo.
Brockville		June 1	944	(= / /
Hiawatha Lyle (not issued)	300	June II	163	Screw, pass., Amherstburg & Lake Huron. Screw, gasoline yacht, Detroit River.
Marion	40	June 11	9	Serew, gasoline yacht, pass., Detroit River
Maude			19	Screw, tug, Sydenham River.
City of Dresden	100	June 12	194	Screw, pass., Sarnia & Lake Erie ports.
Thames (not issued)		Y 199		Paddle, freight, Thames River.
The Maine		June 17	445 25	Dredge, Victoria Harbour. Screw, fish tug, Lake Erie.
Saida		June 23	14	Screw, fish tug, Lake Eric.
Saida		June 23	35	Screw, fish tug, Lake Erie.
Eleanor		June 23	26	Screw, fish tug, Lake Erie.
Wm. Wilson		June 23	15 23	Screw, fish tug, Lake Erie. Screw, fish tug, Lake Erie.
W. M. German		June 24	28	Screw, fish tug, Lake Erie.
Angler				Screw, fish tug, Lake Erie.
Zara		June 25	35	Screw, yacht, Long Point Bay.
Myrtle (gasoline)	40	July 4		Serew, pass., Crystal Beach & Pt. Abino
Tim Healy		July 6	34 24	Screw, tug, Bay of Quinte. Screw, fish tug, Lake Huron.
Edward Blake		July 7	22	
Horton		July 8	66	Screw, tug, Lake Huron.
Jno. R. Arnoldi		July 8	116	
Onward (not issued)	Not issued		23 22	Screw, fish tug, Lake Huron.
Onward (not issued) John Logie		July 9	37	Screw, fish tug, Lake Huron. Screw, fish tug, Lake Huron.
John Logie		July 10	23	
D. McLeod		. July 10	36	Screw, fish tug, Lake Huron.
R. H. Dobson		July 10	44	Screw, fish tug, Lake Huron.
Lillie Seaman (not issued))		. 19	100000000000000000000000000000000000000
J. B. McLeod Tecumseh (not issued)		July II	10	
(iio asded)	.,		10	noton, tog, tame artion,

Steam Vessels Inspected for the Year ended 31st March, 1909.

WEST ONTARIO, TORONTO DIVISION.

Name of Vessel.	Number of Passengers allowed.	Date Certificate Expires.	Gross Tons.	Class of Vessel and where Employed.
		1909		
Nettie B		Aug. 10	12	Screw, fish tug, Lake Erie.
Charlie Jones		Aug. 10	16	Screw, fish tug, Lake Erie.
Uncle Tom		Aug. 10	8	Screw, fish tug, Lake Erie. Screw, fish tug, Lake Erie.
Governor Morton		Aug. 11	12	Screw, fish tug, Lake Erie.
Gordon Brown		Aug. 11	33	Screw, fish tug, Lake Erie.
Maxie Belle				Screw, fish tug, Lake Erie.
William D. (not issued)		_	10	Screw, fish tug, Lake Erie, Screw, fish tug, Lake Erie.
Charles F. Enterprise. Dauntless. Argyle. Winner. James Playfair. Norfolk		Aug. 12	8	Screw, fish tug, Lake Erie.
Enterprise		Aug. 12	18	Screw, fish tug, Lake Erie.
Dauntless		Aug. 12	23 41	Screw, fish tug, Lake Erie. Screw, tug, Lake Erie.
Winner		Aug. 13	48	Screw, fish tug, Lake Erie.
James Playfair		Aug. 13	26	Screw, fish tug, Lake Erie.
			02	Screw, fish tug, Lake Erie.
May B E. Ha,, No. 1 (not issued)		Aug. 14	10 301	Screw, fish tug, Lake Erie. Dredge, Port Burwell Harbour.
Star		Aug. 14	13	Screw, fish tug, Lake Erie.
Jean		Aug. 14,	21	Screw, fish tug, Lake Erie.
John Rolph		Aug. 26	421 288	Screw, freight, Soo to Quebec. Screw, freight, Montreal & Duluth.
Juno		Aug. 31	13	Screw, tug, Georgian Bay,
Beaver		S pt. 1	29	Screw, tug, Georgian Bay.
Lucille		Sept. 1	30	Screw, yacht, Georgian Bay.
Wahnapitæ	994	Sept. 1	153 88	Screw, tug, Georgian Bay. Screw, pass., Honey Harbour & Penetang.
John Lee, Sr	204	Sept. 2		Screw, tug, Georgian Bay.
Penetang City Queen Laird McAulay		S-pt. 2	100	Screw, tug, Georgian Bay.
City Queen	180	Sept. 2	69	Screw, pass., Honey Harbour & Penetang.
Excelsior		S pt. 3	88 474	Screw, tug, Georgian Bay. Dredge, Midland Harbour.
Andrey C		S. nt. 3	87	Screw, tug, Georgian Bay.
Minnicog Una		S.pt. 4	35	Screw, yacht, Georgian Bay.
Winnanna		S pt. 4	22 199	Screw, yacht, Georgian Bay. Screw, tug, Georgian Bay.
Midland		S pt. 5	56	Screw, tug, Georgian Bay.
Vovageur		S. nt. 5	44	Screw, tug, Georgian Gay.
Shawanaga		Sept. 5	96	Screw, tug, Georgian Bay.
Idle Hour		Not issued		Srew, yacht, Georgian Bay. Screw, yacht, Georgian Bay.
Dredge No. 9		Sipt. 7l	187	Dredge, Victoria Harbour.
Eagle		S pt. 15		Screw, tug, Sarnia Bay.
Ariadane		S pt. 16	85 36	Screw, tug, Lakes. Screw, fish tug, Lake Huron.
International			851	T. Screw, car ferry, Sarnia & Pt. Huron.
J. M. Diver		S pt. 17	48	Screw, tug, Lakes.
Winslow				Screw, tug, Lakes.
St. Williams, (gasoline) Edna K				Screw, Long Point Bay. Screw, fish tug, Lake Erie.
Jim & Tom		June 24	33	Screw, fish tug, Lake Erie.
J. B. Paine, (gasoline)		Not registered		Screw, Long Point Bay.
Dorothy J		Not issued		Screw, fish tug, Lake Erie. Screw, fish tug, Lake Erie.
Ontario No. 1	136	Oct. 13		T. Screw, pass., Lake Ontario ports.
Lilly	1	Oct 10	22	Screw, tug, Victoria Harbour.
Charlton		Oct. 19		Screw, tug, Lakes.
Charlton		Oct. 20	186 135	Screw, tug, Lakes. Screw, tug, Georgian Bay.
J. C. Else		Oct. 20	33	Paddle, tug, Matchedash Bay.
Jack C		Not issued	19	Screw, tug, Matchedash Bay.
Lillie Smith		Oct. 24	275	Screw, freight, Soo to Montreal.

STEAM VESSELS Inspected for the Year ended 31st March, 1909.

WEST ONTARIO, TORONTO DIVISION.

BOILERS AND MACHINERY.

Name of Vessel.	Number of Passengers allowed.	Date Certificate Expires.	Gross Tons.	Class of Vessel and where Employed.
		1909		
Great Western	200	Oct. 27	1,080	Paddle, pass., Windsor & Detroit.
Lansdowne	200	Oct. 27	1,572	Paddle, pass., Windsor & Detroit.
Huron	200	Oct. 27	1,052	T. Screw, pass., Windsor & Detroit.
Dalton McCarthy		Oct. 30	54	Screw, fish tug, Lake Erie.
W. B. Aldrich		Oct. 30	59	Screw, tug, Lake Erie.
Owen,		Oct. 30	49	Screw, tug, Lake Erie.
Home Rule		Oct. 30	82	Screw, tug, Lake Erie.
J. E. Mills		Oct. 30	149	Screw, freight, Amherstburg & vicinity.
City of Mount Clemens		Oct. 30	102	Screw, freight, Amhersthurg & vicinity.
Norseman		Oct. 31	620	Screw, freight, Duluth & Montreal.
Ranger		Not issued	8	Screw, tug, Windsor & vicinity,
Alaska		July 10	348	Screw, freight, Soo & Buffalo.
D W Crowe		June 12	31	Screw, tug, Chatham & vicinity.
Thistle		June 12	36	Screw, fish tug, Lake Erie,
Mabel D		June 12	38	Screw, fish tug, Lake Erie.
Verda Belle		Not issued		Screw, fish tug, Lake Erie.
Frank G. McAulay		Not issued	43	Screw, fish tug, Lake Erie.
Magnolia		Nov. 16	367	Screw, tug, Georgian Bay.
Waubaushene		Nov. 16		
Reliance		Nov. 16		1
Menodora				Screw, tug. Georgian Bay.
Mabel G			10	Screw, yacht, Georgian Bay.
Fred Davidson				Screw, tug, Georgian Bay.
C. W. Chamberlain			385	Screw, freight, Lakes.
Acadia			107	Screw, tug, Sydenham River.
W. E. Rooney			11	Screw, tug, Sydenham River.
Energy		Not issued	116	Screw, freight, Sydenham River.
Monarch			474	Dredge, Victoria Harbour.
Monday Cil.,		1910		The state of the s
Kennaguhair			573	Dredge, Harbours.
Hardy			94	Dredge, Hamilton Bay.
Macassa			529	T. Screw Hamilton & Toronto.
bracasa,	1 1 2		020	21 DOLL II AMBIELOM CO ADVONCO
Total			F5267	

J. DODDS,

Steamboat Inspector.

Steam Vessels Inspected in Canada but Registered elsewhere for the year ended 31st March, 1909.

WEST ONTARIO DIVISION.

					4
Name of Vessel.	Number of Passen- gers Allowed.	Date Certificate Expires.	Gross Tons.	Tonnage Dues and Inspection Fees. Paid.	Class of Vessel and where Employed.
		1909			
Owoma		Apr. 11	747		Paddle, pass., Toledo & De-
City of Toledo		May 1	1,004		roit. Paddle, pass., Pt. Huron &
H. M. Pellatt	· · · · · · · · · · · · · · · · · · ·	Apr. 2	1,592	¦	Detroit. Screw, freight, Duluth &
Michigan	500	Apr. 3	1,730	138,40	Quebec. Paddle, pass., Windsor and
Turret Cape		Apr. 6	1,827		Detroit. Screw, freight, Duluth and
Turret Court		Apr. 6	1,879		Quebec. Screw, freight, Duluth and
Neepawah		Apr. 6	1,799		Quebec. Screw, freight, Duluth and
Imperial		Apr. 8	796		Quebec. Screw, freight, Duluth and
Tashmoo		May 25	1,345		Quebec. Paddle, pass., Detroit & Pt
Greyhound		May 25	1,392		Huron. Paddle, pass., Detroit & Pt.
Excelsior		Apr. 18	229	 	Huron. Screw, pass., Detroit and
Sappho		May 9	224		Windsor. Screw, pass., Detroit and
Garland		Mar. 30	248		Windsor. Screw, pass., Detroit and
Brittania		May 9	792		Windsor. Screw, pass., Detroit and
Columbia		May 26	969		Amherstburg. Screw, pass., Detroit and
Promise		May 5	473		Amherstburg. Screw, pass., Detroit and
Pleasure		May 13	490		Windsor. Serew, pass., Detroit and
Acadian		May 25	2,305		Windsor. Screw, freight, Duluth and
Americana		May 25	1,009		Quebec. Screw, pass., Buffalo and
Grace Dormer		May 5	66		Crystal Beach. Serew, pass., Pt. Huron and
James Beard		May 29	87		Sarnia. Screw, pass., Pt. Huron and
Huron		June 25	538		Sarnia. Paddle, pass., Soo to Cleve-
Maid of the Mist			99		land. Screw, pass., Niagara River.
au			2,498		Paddle, pass., Buffalo and Crystal Beach.
Orty of Bunany	***********	Apr. 20	2,941		Paddle, pass., Buffalo and Crystal Beach.
Tagona,		1908 Dec. 31	2,004		Screw, freight, Montreal and
Beaverton		Dec. 31	2,012		Duluth. Screw, freight, Montreal and
Victoria		S »pt. 19	192		Duluth. Screw, pass., Detroit and
Ariel	s	Sept. 21	202		Windser. Serew, pass., Detroit and
Pere Marquette		Oct. 31	2,351		Walkerville. (4) Screw, pass., Detroit and Windsor

STEAM VESSELS Inspected in Canada but Registered elsewhere for the year ended 31st March, 1909.

WEST ONTARIO DIVISION.

BOILERS AND MACHINERY.

Name of Vessel.	Number of Passen- gers Allowed.	Date Certificate Expires.	Gross Tons.	Tonnage Dues and Inspection Fees. Paid.	Class of Vessel and where Employed.
		1909			
Transfer		Sept. 4	1,151		Paddle, pass., Detroit and
Detroit		Oct. 16	2,089		(4) Screw Windsor and Detroit.
Transport		Aug. 20	1,595		Paddle, pass., Windsor and Detroit.
Michigan Central		Aug. 6	1,522		Paddle, pass., Windsor and Detroit.
Beaumont Welcome					Screw, tug, Georgian Bay. Screw, pass., Detroit and St.
Omar D. Conger		Sept. 24	196		Clair Rivers. Screw, pass., Detroit and St. Clair Rivers.
Total			41,204	138.40	

JOHN DODDS,

Steamboat Inspector.

STEAM VESSELS Inspected for the Year ended 31st March, 1909.

WEST ONTARIO, TORONTO DIVISION.

Name of Vessel.	Number of Passengers allowed.	Date Certificate Expires.	Gross Tons.	Class of Vessel and where Employed
		1909		
ickerdike	10	April 1	1,515	Sarayı nass Lakes
ity of Montreal	210	April 1		Screw, pass., Lakes. Screw, pass., Lakes.
harles Lyon	82	April 4	1,658	(2) screw, pass. and car ferry river.
ity of Ottawa	210	April 6	1,629	Screw, pass., Lakes.
ataract		April 7	957	Screw, freight, Lakes.
undurnaddington	113 10	April 7		Screw, pass., Lakes. Screw, pass., Lakes.
roquois	8	April 8		Screw, pass., Lakes,
equin	100	April 23		Screw, pass., Lakes.
nited Lumberman		April 30		Screw, freight, Lakes.
athleen	200	May 1	110	Screw, pass., ferry, Toronto Bay.
lark Bros	216 175	May 1 May 1	92 37	Screw, pass. ferry, Toronto Bay. Screw, pass. ferry, Toronto Bay.
land Queen	336	May 4	129	Srew, pass. ferry, Toronto Bay.
da Alice	121	May 5	19	Screw, pass. ferry, Toronto Bay.
lue Bell	1,350	May 1	752	Paddle, pass., ferry, Toronto Bay.
ayfloweruella	900	May 5	189	Paddle, pass., ferry, Toronto Bay.
rimrose	900	May 5	38 189	Screw, pass. ferry, Toronto Bay. Paddle, pass. ferry, Toronto Bay.
arden City	514	May 7	637	Paddle, pass., Lakes.
t. George		May 8	21	Screw, tug, Lakes.
aid of the Mist	80	May 13	62	Screw, pass., Niagara River.
urbinia	915	May 16	1,064	(3) screw, pass., Lakes.
uskoka	35 230	May 18 May 19	14 197	Screw, pass., Couchiching Lake. Screw, pass., Muskoka Lakes.
rioles	125	May 19	75	Screw, pass., Muskoka Lakes.
ipissing	290	May 19	275	Paddle, pass., Muskoka Lakes.
racie M		May 20	61	Screw, tug, Muskoka Lakes.
onstance		May 20	52	Screw, freight, Muskoka Lakes.
harlie Mhamrock	32 30	May 20 May 20	50	Screw, pass., Muskoka Lakes. Screw, pass., Muskoka Lakes.
ledora	510	May 20	377	Screw, pass., Muskoka Lakes.
ity of Bala		May 20		Screw, tug, Muskoka Lakes.
ueen of the Isles		May 21		Screw, tug, Muskoka Lakes.
nagonalı		May 21		Screw, tug, Muskoka Lakes.
ymocaymph	$\frac{40}{125}$	May 21 May 21		Screw, pass., Muskoka Lakes. Screw, pass., Muskoka Lakes.
Zenozha	275	May 21		Screw, pass., Muskoka Lakes.
ravenhurst		May 21	29	Screw, tug, Muskoka Lakes.
slander	173	May 22		Screw, pass., Muskoka Lakes.
link				Screw, freight, Muskoka Lakes. Screw, tug, Toronto Bay.
Bobs				
heresa		June 9	26	Screw, tug, Magnetawan River.
Vanita (not issued)			44	Screw, tug, Magnetawan River. Screw, tug, Magnetawan River.
Vanonah	40	June 9	93	Screw, tug, Magnetawan River.
Henada	40 240	June 10 June 10	65 191	
usie Kennedy		June 10	4	Screw, tug. Magnetawan River.
lgonquin	464	June 10	305	
Pheonix		June 11	29	Screw, tug, Huntsville Lakes.
Hem	40	June 11	27	Screw, pass., Huntsville Lakes.
Clorence Main (not issued)		June 11		
oe	40	June 12	57	
oe Oolly Gray		June 12	5	Screw, tug, Lake of Bays.
Empress Victoria Dortha (not issued)	40	June 12	160	Screw, pass., Huntsville Lakes. Screw, pass., Huntsville Lakes.
Sagamo	730	June 15	7.4.4	(2) screw, pass., Muskoka Lakes.
Ahmic				
Anchora				
	40	June 15 June 15	33	Screw, pass., Muskoka Lakes. Screw, pass., Severn River. Screw, pass., Severn River.

STEAM VESSELS Inspected for the Year ended 31st March, 1909.

WEST ONTARIO, TORONTO DIVISION.

Name of Vessel.	Number of Passengers allowed.	Cer	Date ificate pires.	Gross Tons.	Class of Vessel and where Employed.
		1	909		
Jasmine	410	June	25,	298	Screw, pass., ferry, Toronto Bay.
Viola	30		27	5	Scrow pass Niagara & Lewiston.
Islay		July	3	175	Screw, pass., Couchiehing & Simcoe Lakes. Screw, tug, Parry Sound & Penetang.
W. H. Price		July	7	27 13	Screw, tug, Parry Sound & Penetang.
John Fraser		July	8	6	Screw yacht, Parry Sound.
Maggie May		July	8	46	Screw, tug. Parry Sound.
Morinus			8	10	Screw, yaeht, Parry Sound. Screw, yaeht, Parry Sound.
PearlGeraldine		July	9	5	Screw pass Parry Sound & Penetang.
Emma		July	9	146	Sarow pass Parry Sound & Penetang.
Dorotha			9	8	Serew vacht, Parry Sound & Fenetang.
Shanly Lorna Doone			9	26	Screw, tug, Parry Sound & Penetang. Screw, tug, Parry Sound & Penetang.
Lady of the Lake		July	10	47	Screw, freight, Parry Sound & Penetang.
Helcro		July	10	8	Screw yacht, Parry Sound & Penetang.
Plot		9 1	4.0	70	Screw, tug, Parry Sound & Penetang. Screw, tug, French River.
Evelyn		July	13	85	Paddle, tug, French River.
Evelyn. Hunter. Sweepstakes. Maggie McLean. Coponaning. The Belle. Imperial. Julian V. O'Brien. Los B. Dewey		July	13	28	Screw, tug, French River.
Maggie McLean		July	13	37	Screw, tug, French River
Coponaning		July	14	18 31	Screw, tug, French River. Screw, tug, Bustard Islands.
Imperial		July	14	36	Screw, tug. French River.
Julian V. O'Brien	25	July	16	59	Serew, pass., Bying Inlet.
JOS. D. Denegaran		O CLAY	10		Screw tug Bying Inlet.
Maud 11		July	10	23	Screw, tug, Bying Inlet. Screw, tug, Point aux Baril
Primrose		July	18	46	Sarow tug Point aux Baril.
Frank L	83	July	18	11	Screw pass. Point aux Baril & Day.
Jolly 4		July	18	10	Screw, tug. Point aux Baril & Bay. Screw, yacht, Sans Sucie and vicinity.
Roy		July	20	6	Screw, yacht, Copperhead and vicinity. Screw, tug, Welland Canal. Screw, tug, Welland Canal.
Eseort		July	28	40	Screw, tug, Welland Canal.
Augusta		July	28	57	Screw, tug, Welland Canal.
C. E. Armstrong Golden City		July	29	49 35	Screw, tug, Welland Canal. Screw, tug, Welland Canal. Screw, tug, Welland Canal.
Alert				47	Screw, tug, Welland Canal.
Isabel				507	Dredge, Welland Canal.
A. D. Cross				47	Screw, tug, Welland Canal.
Mary R Ella M					Dredge, Welland Canal.
Hector				66	Screw, tug, Welland Canal.
Hiawatha		Aug.	12		Screw, tug, Muskoka Lakes.
Lady of the Lake					Screw, yacht, Muskoka Lakes. Screw, yacht, Muskoka Lakes.
Osso				6	Screw, yacht, Muskoka Lakes.
Pheobe		Aug.	13	11	Screw, yacht, Muskoka Lakes.
Sky Pilot		Aug.	13	5	Screw, yaeht, Muskoka Lakes
HepburnLlano		Aug.	13	15 14	Screw, tug, Muskoka Lakes. Screw, yacht, Muskoka Lakes.
Mineta			14	11	Screw, pass., Muskoka Lkes.
Helena		Aug.	14	10	Screw, yacht, MuskokaaLakes.
Iona		Aug.	14	21	Screw, yacht, Muskoka Lakes. Screw, yacht, Muskoka Lakes.
Edith Ann		Aug.	14	11 9	Screw, yacht, Muskoka Lakes.
Rosseau		Aug.	14	53	Screw, tug, Muskoka Lakes.
Rambler		Aug.	15	39	Screw vacht, Muskoka Lakes.
Lotus		Aug.	15	26 8	Serew, yacht, Muskoka Lakes. Serew, yacht, Muskoka Lakes.
Belle Vista		Aug.	15	14	Screw, tug. Muskoka Lakes.
Bertha May		Aug.	15	20	Screw, tug, Muskoka Lakes.
Oriska		Aug.	15	6	Screw, yacht, Muskoka Lakes.
Southwood		'Aug.	15,	19	Screw, tug, Muskoka Lakes.

STEAM VESSELS Inspected for the Year ended 31st March, 1909.

WEST ONTARIO, TORONTO DIVISION.

BOILERS AND MACHINERY.

Name of Vessel.	Number of Passengers allowed.	Cer	Date tificate spires.	Gross Tons.	Class of Vessel and where Employed.
		1	1909		
Swastika		Aug.	17	9	Screw, yacht, Muskoka Lakes.
Nanawa		Aug.	17	12	Screw, yacht, Muskoka Lakes.
Iagara		Aug.	17	7	Screw, yacht, Muskoka Lakes.
Rulo	,	Aug.	17	9	Screw, yacht, Muskoka Lakes.
Ontario		Aug.	17	11	Screw, tug, Muskoka Lakes.
Willowdee, No. 1		Aug.	17	14	Screw, yacht, Muskoka Lakes.
Comet				20	Screw, tug, Muskoka Lakes.
Willowdee, No 2		Aug.	18	25	Screw, yacht, Muskoka Lakes.
Rosena		Aug.	18	6	Screw, yacht, Muskoka Lakes.
Manda 11				51	Screw, yacht, Muskoka Lakes.
Lena (gasoline)	10	Aug.	19	3	Screw, pass., Muskoka Lakes.
Mildred		Aug.	19	39	Screw, yacht, Muskoka Lakes.
Helena (gasoline)	10	Aug.	19	3	Screw pass., Muskoka Lakes.
Helen (gasoline)	10		19	3	Screw, pass., Muskoka Lakes.
Sorona		Aug.	20	32	Screw, yacht, Huntsvie Lakes.
Iroquois			22	307	Screw, pass., Lake of Bays.
Commodore Jarvis				287	Screw, freight, Toronto Bay,
Elsie			3	48	Screw, pass., Toronto Bay.
Agnes			11	14	Screw, pass., Roaches Pt. & Belle Ewert.
Cruiser II				86	Screw, vacht, Lake, River & Toronto.
John E. Russel		Oct.	12	26	Screw, tug, Lake, River & Toronto.
Roy Mac				23	Screw, tug, Toronto Bay.
Meteor				47	Screw, tug, Welland Canal.
J. B. Hammill				169	Dredge, Welland Canal.
Daniel Lamb				253	Dredge, sand sucker, Toronto B.
City Dredge No. 2				279	Dredge, sand sucker, Toronto B.
City Dredge No. 3				412	Dredge, sand sucker, Toronto B.
I.X.L				348	Dipper dredge, Toronto, B.
Minitaga				73	Screw, tug, Lake Toronto Bay,
Lakeside				348	Screw, pass., Lake,
National				18	Serew, tug, Toronto Bay.
John Rolph				421	Twin screw, freight, Lake.
Total	l			27,508	

J. B. STEWART,

Steamboat Inspector.

STEAM VESSELS Inspected in Canada but Registered elsewhere for the Year ended 31st March, 1909.

EAST ONTARIO, TORONTO DIVISION.

BOILERS AND MACHINERY.

				1
Name of Vessel.	Number of Passen- gers Allowed.	Date Certificate Expires.	Gross Tons.	Class of Vessel and where Employed.
	Allowed.	1909		
Kenora. Edmonton. Wahcondah. J. H. Plummer. Donnacona. Nevada. Corunna. Niagara. Niagara. Edmonton.		Apr. 8	1,955 1,983 1,554 1,582 1,906 1,257 1,269 214 214 1,983	Screw, freight, Lakes. Screw, freight, Lakes. Screw, freight, Lakes.

J. B. STEWART,

Steamboat Inspector.

Steam Vessels not Inspected for the Year ended 31st March, 1909.

WEST ONTARIO, TORONTO DIVISION.

Name of Vessel.	Gross	Registered	REMARKS
	Tonnage.	Tonnage.	Why not Inspected and Class of Vessel.
(T1	405		
Traveler		248	Screw, tug, inspected since March 31, 1909.
SalvorElla Taylor		72	Screw, tug, inspected since March 31, 1909.
Euphemia		23	Screw, tug, inspected since March 31, 1909.
Hercules		20	Screw, tug, inspected since March 31, 1909.
Priscilla		137	Screw, tug, inspected since March 31, 1909. Screw, yacht, not running.
Minnie C		5	Screw, yacht, "ot rummig.
Lorna Doone		3	Screw, yacht, "
Wanda		4	Screw, yacht, "
Amanda		4	Serew, yacht, "
Minota	. 28	19	Serew, yacht, "
Annie C. Hill		9	Screw, yacht, "
Lady Franklin		4	Screw, yacht, "
Naiad		20	Screw, yacht, "
Kestrel		5	Screw, yacht, "
Niska			Screw, yacht, "
Secret			Screw, yacht, "
Torpedo			Serew, yacht, "
Oriana			Screw, yacht, "
Sonntag			Screw, yacht, "
Phœbe			screw, yacht,
CarlottaSiesta			screw, yacht,
Allena May			Screw, yacht,
S. R. Norcross			screw, tug,
Ethel May			Screw, tug, " Screw, tug, "
Sarah E. Day			Screw, tug, Screw, tug,
Lady of the Lake		_	Screw, tug,
Eleanor			Screw, tug. "
Maud S			Screw, tug, "
R. C. Brittain	213		Screw, freight, "
S. W. Marchmont	89		Screw, freight, "
St. Lawrence	258	125	Dredge, no application.
Hackett	96	50	Dredge, "
Mazeppa	149		Screw, freight, "
Mayflower	26		Serew, freight, "
James Reid	181		Serew, tug, "
Gilbert	41		screw, tug,
Vm. Davis	40		ocrew, tug,
ouisa	13		crew, tug,
A. M. Petrie V. J. Strong	20 41		orew, tug,
C. C. Martin	Not registered		Screw, tug, " Screw, tug, "
red Davidson	43		screw, tug, screw, tug,
illie May	10		crew, tug, "
laud D	81		erew, tug.
rene	45		crew, tug,
lenora	17		crew, yacht, "
ranquillo	39		crew, yacht, "
Total	2,857	1,745	

JOHN DODDS,

J. B. STEWART,

Steamboat Inspectors.

STEAM VESSELS Inspected for the Year ended 31st March, 1909.

WEST ONTARIO, TORONTO DIVISION.

HULL INSPECTION.

	Number of	Date		
Name of Vessel.	Passengers	Certificate	Gross Tons.	Class of Vessel and where Employed.
Name of Vessel.	allowed.	Expires.	Gloss Ions.	Class of vessel and where improject.
		137771051		
		1909		6
				7
Charles Lyon		Apr. 6	1,658	Screw, pass., Prescott and Ogdensburg.
Dundum	113	Apr. 7	957 1,120	Screw, pass., Quebec and Duluth. Screw, pass., Montreal and Duluth.
Dundurn	307	Apr. 10	3,330	Screw, pass., Windsor and Duluth.
Haddington		Apr. 15	1,603	Screw, pass., Lakes and Rivers.
Iroquois		Apr. 15	2,359	Screw, pass., Duluth and Prescott.
Bickerdike		Apr. 17	1,515	Screw, pass., Duluth and Quebec.
City of Ottawa		Apr. 17	1,529	Screw, pass., Duluth and Quebec.
City of Montreal		Apr. 17	1,554	Screw, pass., Duluth and Quebec. Screw, freight, Duluth and Quebec.
ArabianStormont		Apr. 18	1,073 1,955	Serow freight Duluth and Sidney
Ontario	500	Apr. 20 Apr. 21	1,615	Screw, freight, Duluth and Sidney. Paddle, pass., Windsor and Detroit.
D-11:11-			1,233	Paddle pass., Hamilton and Montreal,.
D R Van Allan		Apr. 24	318	Screw, freight, Toronto and Lake Huron.
PremierLake Michigan	520	Apr. 27	337	Screw, pass., Soo and Blind River.
Lake Michigan		Apr. 28	573	Screw, freight, Lakes Erie and Huron.
Comfort		Not issued		Screw.
Hiawatha United Lumberman	300	Apr. 28	163 399	Screw, pass., Amherstburg and Pt. Huron.
Corona	1 456	May 1 May 5	1,274	Screw, freight, Lakes and Rivers. Paddle, pass., Toronto and Lewiston.
Ongiara	245	May 5		Screw, pass., Niagara and Lewiston.
Chicora		May 5		Paddle, pass., Toronto and Lewiston.
Tecumseh		May 7		Screw, freight, Pt. Arthur and Quebec.
Hope		May 12		Screw, pass., Buffalo and Ft. Erie.
E. B. Osler	10	May 13		Screw, pass., Duluth and Pt. Colborne.
Maid of the Mist	. 80 L.915	May 13	62	Screw, pass., Niagara River.
Turbunia		May 14	1,064	Screw, pass., Toronto and Hamilton.
Chippewa		May, 16		Paddle, pass., Toronto and Lewiston.
O. P.	L.400			
Ossifrage		May 21		Screw, pass., Sarnia and Lake Erie.
City of Chatham	. 627	May 21		Screw, pass., Chatham and Detroit.
Pappoose	. 40	May 22		Screw, pass., Amherstburg and Pt. Huron.
Toronto	1,000 L.514	May 23	2,779	Paddle, pass., Toronto and Prescott.
Garden City		May 26	637	Paddle, pass., Toronto and St. Catherines.
Kingston	1,000	May 26		Paddle, pass., Toronto and Prescott.
Cavuga	. 2,150	May 28	2,195	Screw, pass., Toronto and Lewiston.
Keene	. 250	July 1		Screw, pass., Kawartha Lakes.
John Hanlan	. 175	June 8		Screw, pass., Toronto Bay.
Luella		June 8		Screw, pass., Toronto Bay.
Kathleen Island Queen		June 8		Screw pass, Toronto Bay.
Ada Alice	121	June 8		
Mayflower	900			Paddle nass Toronto Bay
Primrose	. 900			Paddle, pass., Toronto Bay.
Clark Bros	. 216	June 9		Screw, pass., Toronto Bay.
Blue Bell	1,350	June 9		Paddle, pass., I oronto Day.
Norseman	410	June 20	620	Screw, freight, Duluth and Montreal.
Viole	1 20	June 25 June 27	5	
Commodore Jarvis	1	July 9	287	Screw, freight, Toronto Bay and coasting
Niagara		. Not granted.	396	Screw.
Niagara Myrtle	. 40	July 10	. 9	
Kainbow	. 132	July 13	51	
Water Lilly				
Monarch		July 14 July 14		Screw, pass., Orillia and Healy Falls.
Maida Vala Otonabee				
Majestic				Screw, pass., Orillia and Healy Falls.
Empress	. 224	July 17		Screw, pass., Orina and Healey Falls.
Stoney Lake	. 272	July 17	. 156	Screw, pass., Orillia and Healy Falls.
Calumet			. 22	Screw, pass., Orillia and Healy Falls.
Esturion	.1 297	July 20	.1 139	Paddle, pass., Lindsay and Lakefield.

STEAM VESSELS Inspected for the Year ended 31st March, 1909.

WEST ONTARIO, TORONTO DIVISION.

HULL INSPECTION.

Name of Vessel.	Number of Passengers allowed.	Date Certificate Expires.	Gross Tons.	Class of Vessel and where Employed.
		1909		
Manita. Kathleen Cora Kawartha City of Dresden Elsie J. B. Paine Juno John Rolph Lansdowne Huron Great Western Marion International	147 40 25 100 145 200 200 200 40	Aug. 25 S.pt. 8 S.pt. 25 S.pt. 25 S.pt. 25 S.pt. 28 S.pt. 30	37 23 17 194 48 11 288 421 1,571 1,052 1,080 9 851	Screw, pass., Orillia and Healy Falls. Screw, pass., Sarnia and Lake Erie ports. Screw, pass., Toronto Bay. Screw. Screw, freight. Montreal and Duluth. Screw, freight, Soo and Quebec. Paddle, pass., Windsor and Detroit. Screw pass., Windsor and Detroit. Screw pass., Windsor and Detroit. Screw, freight, Sarnia and Windsor. Screw, freight, Sarnia and Pt. Huron.
Alaska Ontario No 1 Lillie S nith	600	Oct. 14	5,146	Screw, freight, Soo and Buffalo. Screw, pass., Lake Ontario ports. Screw, freight, Soo and Montreal.
Macassa	712	1910 Mar. 26 Mar. 29	529	Serew, pass., Toronto and Hamilton. Serew, pass., Toronto and St. Catherines

W. EVANS.

Hull Inspector.

STEAM VESSELS Inspected in Canada but Registered elsewhere for the Year ended 31st March, 1909.

WEST ONTARIO DIVISION.

HULL INSPECTION.

Name of Vessel.	Number of Passen- gers Allowed.	Date Certificate Expires.	Gross Tons.	Tonnage Dues and Inspection Fees. Paid.	Class of Vessel and where Employed.
		1909			
Canadian		Apr. 2	2,214		Screw, freight, Duluth and Quebec.
Turret Court		Apr. 8	1,879		Screw, freight, Duluth and Quebec.
Turret cape		Apr. 8	1,827		Serew, freight, Duluth and Quebce.
Neepawah		Apr. 9	1,799		Screw, freight, Duluth and Quebec.
Kenora		Apr. 13	1,955		Screw, freight, Duluth and Quebee.
J. H. Plummer		Apr. 13	1,582		Screw, freight, Duluth and Quebec.
Edmonton		Apr. 15	1,983		Serew, freight, Duluth and Quebee.
H. M. Pellatt		Apr. 20	1,592		Screw, freight, Duluth and Quebec.
Michigan	500	Apr. 21	1,730	138.40	Paddle, pass., Windsor and Detroit.
Nevada,		Apr. 30	1,276		Screw, freight, Duluth and Montreal.
Corunna		May 9	1,269		Screw, freight, Ft. William and Montreal.
Detroit		1908 Oet, 15	2,089		Screw, ferry, Detroit and
Detroit	• • • • • • • • • • • • • • • • • • • •	1909	2,085		Windsor.
Acadian		. May 26	2,305		Paddle, freight, Duluth and Quebec.
Americana	2,715	May 25	1,009		Serew, pass., N. W. Lakes Bays and Rivers.
Pere Marquette 14		1908 Nov. 1	2,531		Screw, ferry, Windsor and Detroit.
Owana	. 1,200	1909 Apr. 11	747		. Paddle, pass., N. W. Lakes
City of Toledo	1,400	May 1	1,003		Bays and Rivers. Paddle, pass., Lakes Bays
Tashmoo	3,500	May 25	1,344		and Rivers. Paddle, pass., Detroit and St.
Greyhound	2,980	May 25	1,392		Clair Rivers. Paddle, pass., N.W. Lakes
Sappho	. 800	May 9	. 223		Bays and Rivers. Screw, pass., Detriot and St
Garland	700	Mar. 30	. 248		Clair Rivers. Serew, pass., Detroit and
Britannia	2,700	May 9	. 791		Windsor. Screw, pass., N.W. Lakes
Excelsior		Apr. 18	. 223		Bays and Rivers. Screw, Ierry, Detroit and
Pleasure	1,50	May 13	. 489		Windsor Screw, pass., Toledo and Pt.
Promise	1,20	May 5	. 473	3	Huron. S rew, pass., Pt. Huron and
Columbia	3,56	6 May 26	. 968	3	Amherstburg. Sorew, pass., N.W. Lakes Bays and Rivers.
Grace Dormer	10	0 May 5	66	3	Screw, pass., Pt. Huron and Sarnia.
James Beard		May 29	86	S	S rew ferry, Pt. Huron and Sarnia.

STEAM VESSELS Inspected in Canada but Registered elsewhere for the Year ended 31st March, 1909.

WEST ONTARIO DIVISION.

HULL INSPECTION.

Name of Vessel.	Number of Passen- gers Allowed.	Date Certificate Expires.	Gross Tons.	Tonnage Dues and Inspection Fees. Paid.	Class of Vessel and
		1909			
Huron	800	June 25	538		Paddle, pass., N.W. Lake Bays and Rivers.
Transfer			1,511		Screw, ferry, Detroit and Windsor.
City of Buffalo	100	Apr. 20 Apr. 20 July 2	2,498 99		Screw, pass., Great Lakes. Paddle, pass., Great Lakes. Screw, pass., Niagara River. Screw, freight Duluth and
Beaverton		Aug. 22	2,012		Quebec. Screw, freight, Duluth and
Tagona	· · · · · · · · · · · · · · · · · · ·	Aug. 28	2,004		Quebec. Screw, freight, Duluth and Montreal.
Niagara		Sept. 4	213		Screw, ferry, Buffalo and Ft. Erie.
Transfer		Sept. 4	1,511		Paddle, ferry, Windsor and Detroit.
Transport		Aug. 20	1,594		Paddle, ferry, Windsor and Detroit.
Michigan Central		Aug. 6	1,522		Paddle, ferry, Windsor and Detroit.
Ariel		Sept. 21	201		Screw, ferry, Walkerville and Detroit.
Welcome		Sept. 21	140		Screw, ferry, Walkerville and Detroit.

W. EVANS,

Hull Inspector.

STEAM VESSELS Inspected for the year ended 31st March, 1909.

WEST ONTARIO, COLLINGWOOD DIVISION.

	Number of	Date		
Name of Vessel.	Passengers	Certificate	Gross Tons.	Class of Vessel and where employed.
	allowed.	Expires.		
		1909		
Rosemount		Apr. 1	1,580	Screw, freight, all Lakes and Rivers.
Westmount		Apr. 1	1,875	Screw, freight, all Lakes and Rivers.
Ionic	5	Apr. 2		Twin screw, pass., all Lakes and Rivers. Screw, freight, all Lakes and Rivers.
Fairmount				Screw, pass., Collingwood and Soo.
Reliance		Apr. 3		Screw, tug, Georgian Bay.
Hugh S		Apr. 3		Screw, fish tug, Georgian Bay.
Annie M		Apr. 3		Screw, fish tug. Georgian Bay. Screw, fish tug. Georgian Bay.
Ethyll Reid		Apr. 4		Screw, fish tug, Georgian Bay.
Ethyll Reid Leighton McCarthy		Apr. 4	36	Screw, fish tug, Georgian Bay.
Athabasca	200	Apr. 6		Screw, pass., Ft. William and Owen Sound. Screw, pass., Ft. William and Owen Sound.
ManitobaAlberta	200	Apr. 6		Screw, pass., Ft. William and Owen Sound.
Keewatin	150	Apr. 8	3,856	Screw, pass. Ft. William and Owen Sound.
Assiniboia Wasaga	350	Apr. 8	3,880	Screw, pass., Ft. William and Owen Sound. Screw, freight, all Lakes and Rivers.
Wasaga	19	Apr. 7		Screw, pass., Lakes and Rivers.
Doric		Apr. 7	150	Screw, tug, Lakes and Rivers.
Caribou	178	Apr. 8	597	Screw, pass., Lakes and Rivers.
Minnie Clark (not issued)	105	Apr. 8		Screw, fish tug, Lake Huron. Screw, pass., all Lakes and Rivers.
Manitou	185	Apr. 8	470	Screw, tug, Georgian Bay.
Telegram	132	Apr. 8	198	Screw, pass., Owen Sound and Soo,
Midland Prince		Apr. 11		Screw, pass., all Lakes and Rivers. Screw, tug, Lakes and Rivers.
W. D. Matthews Midland King		Apr. 11		Screw, pass., all Lakes and Rivers.
Magnolia				Screw, tug, all Lakes and Rivers.
Midland Queen	12	Apr. 11		Screw, pass., Lakes and Rivers,
City of Midland		Apr. 13		Screw, pass., all Lakes and Rivers. Screw, tug, Collingwood and Soo.
Saronic		Apr. 14		Screw, pass., all Lakes and Rivers
Germanic	570	Apr. 14	1,014	Screw, pass., all Lakes and Rivers.
Majestic		Apr. 14		Screw, pass., all Lakes and Rivers. Screw, pass., all Lakes and Rivers.
Ottawa	8 12	Apr. 15 Apr. 16		Serew, pass., all Lakes and Rivers.
Agawa	10	Apr. 20		Screw, pass., all Lakes and Rivers.
Columbus (not issued)				Screw, tug, all Lakes and Rivers.
John Haggart (not run'ng)		Apr. 21	63 202	Screw, tug, Soo River. Screw, pass., Soo River.
C. E. Ainsworth		Apr. 22	76	Screw, fish tug, Lake Superior.
Captain Jim		Apr. 22	. 58	Screw, fish tug. Lake Superior.
C. E. Ainsworth. Captain Jim. Jno. J. Noble. Commodore.		Apr. 22	33	Screw, fish tug, Lake Superior. Screw, tug, Soo and vicinity.
W. J. Emerson		Apr. 22	28	
Dredge No. 10		. Apr. 23	. 434	Dredge Soo.
Siskwit (not issued)	1		- 47	Screw, tug. Soo River.
Harlod B. Phillips Pete Gorman		Apr. 23	66 65	Screw, tug, Soo River. Screw, tug, Soo River.
R. A. McLean	1	. Apr. 24	. 30	Screw, tug, Soo River.
Bon ami	350	Apr. 24	. 245	
Onaping				
Robert Downey	Not issued	, in 20	37	Screw, tug, Georgian Pay.
T. J. Jarmin		. Apr. 28	. 47	Screw, tug, Georgian Bay.
City of Toronto	238	Apr. 29	. 782	
Britannic	200	Apr. 30 May 5	. 247	
Thos. Maitland	16	May 5	. 107	
		1000		
		1908		
C. M. Bowman		. Dec. 31	. 88	Screw, tug, Georgian and Lake Huron.
	1	t		1

STEAM VESSELS Inspected for the year ended 31st March, 1909.

WEST ONTARIO, COLLINGWOOD DIVISION.

Name of Vessel.	Number o Passenger allowed.	s C	Date ertificate Expires.	Gross Ton	Class of Vessel and where employed.
			1909		-
D C. Whitney		Ma	v 6	1,49	Screw, freight, all Lakes and Rivers.
Mystery		Ma	v 7		
Crawford		Ma:	y 7	5	Screw, tug, Georgian Bay and Lake Huro
Gilphie		Ma;	y 7	1	
Dredge Frank		Ma;	y 7	. 18	
Soury lim		May	y 7		
Ceneral Weitzell		May	y 10	. 99	
Orledge Frank. Port Elgin Queen. Sauey Jim. General Weitzell. Bertha Endress.		May	y 20 y 26	. 3	
					Screw, tug, Soo River.
Iota		. May	26		
	360 L				
Premier	→ 520 C.	. Jun	e 18	. 337	Screw, pass., Soo and Blind River.
D. I. M. I	1	- 1		Reg Tons	
Dredge No. 1		. May	27	. 76	
Dredge No. 15	Not issued			Gross Tons	
Elsie M	. Not issued			. 327	
Cara	. Not issued			. 24	
Francis W	.	June	- 11	43	
N. Dyment	. 25	June	17	. 59	Twin screw, Killarney and Soo.
P. S. Heidsordt		. June	19	. 45	Screw, tug, North Channel.
C. A. Boone		. June	22	. 44	Twin screw, Killarney and Soo. Screw, tug, North Channel,
Waubausnene	NT-4 : 1	. June	22	97	
Molly S	Not issued	fuller	10	36	
Rambler		Inty	18	45	Screw, fish tug, Georgian Bay, Screw, fish tug, Georgian Bay,
David Marwick		July	18	30	Screw, tug, Georgian Bay and Lake Huror
C. A. Boone. Waubaushene. Nipigon. Molly S. Rambler. David Marwick Wm. H. Siebold. Juno. Clucas. Sea King.		July	18	22	Screw, fish tug, Georgian Bay & Lake Huro
Juno		July	18	28	Screw, fish tug, Georgian Bay & Lake Huro
Clucas		July	18	28	Screw, fish tug, Georgian Bay & L. Huron
Sea King		July	20	26	Screw, fish tug, Lake Huron.
Evelyn		n	1908		
Everyn		Dec.	31 1909	32	Screw, fish tug, Lake Huron.
Elite		July	20	22	Screw, fish tug, Lake Huron.
Dolphin		July	20	24	Screw, tug, Lake Huron.
Lizzie May		July	20	18	Screw tug, Lake Huron.
Despatch		July	21	33	Screw, tug, Lake Huron.
Heather Belle		July	22	20	Screw, fish tug, Georgian Bay.
Togo		T 1	07	Reg. tons.	D 1 35 -5- 1
Togo		July	21	Gross Tons.	Dredge Meaford.
City of Meaford	296	July	27	328	Screw, pass., Collingwood and Soo.
Aurelia		Taslar	97	32	Screw, tug, Georgian Bay.
Emily May		July	28	30	Screw, fish tug, Georgian Bay.
lona		July	28	29	Screw, fish tug, Georgian Bay.
Venetta	• • • • • • • • • • • •	July	29	31	Screw, yacht, Georgian Bay.
Annie Siemon	Not issued	July	29	19	belew, tug, deorgian bay.
Arctic	Not issued !		1	16 101	Screw, tug, Soo River. Screw, freight, North Channel.
Agnes Smith	40	A11g.	20	57	Screw, pass., Killarney and Soo.
Agnes SmithLulu, Eddy		Aug.	20	29	Screw, tug, North Channel.
Scotch Thistle	27	Aug.	20	17	Screw, pass., Killarney and Soo.
Geo. W. Cuyler	20	Aug.	21	56	Screw, pass., French River and Soc.
roquois	250	Aug.	21	240	Screw, pass., Georgian Bay Ports
Mills	Not issued	Aug.	21		Screw, tug, North Channel.
Camilla	Not issued	A 110	24		Screw, fish tug, Manitou Lake. Screw, fish tug, Georgian Bay.
Camilla	Not issued.	aug.	w.E		Screw, fish tug, Georgian Bay.
Gypsy		Aug 5	94		Screw, yacht, Georgian Bay.
Cynthia		A 11 or 4	24		Screw, fish tug, Georgian Bay.
Helen S	19	Aug. 2	24	86	Screw, pass., Collingwood and Soo.
swan		Aug. 2	27	14	Screw, fish tug, North Channel.

STEAM VESSELS Inspected for the year ended 31st March, 1909.

WEST ONTARIO, COLLINGWOOD DIVISION.

BOILERS AND MACHINERY.

Name of Vessel.	Number of Passengers allowed.	Date Certificate Expires.	Gross Tons.	(lass of Vessel and where employed.
Everard. Winona Alberta M. Bessie M. Victoria K. Killarney Belle John McKay Osprey. Thos. R. Scott. Hattie Berry W. A. Rooth J. L. Beckwith Algoma St. Joe Laura Hickler E. P. Sawyer Jas. McKeon Annie Moiles J. H. McDonald Clipper. Togo Fanny Arnold	Passengers allowed. 250 650 25 Not issued	Certificate Expires. 1909 Aug. 27. Aug. 28. Aug. 29. Expt. 10. Sept. 14. Sept. 19. Sept. 21. Sept. 22. Sept. 22. Sept. 23. Sept. 23. Sept. 23. Sept. 24. Sept. 24. Sept. 24. Sept. 24. Sept. 24.	25	Screw, fish tug, North Channel. Screw, pass., Georgian Bay ports. Screw, fish tug, Georgian Bay & L. Huron. Screw, fish tug, Lake Eric. Screw, fish tug, Lake Eric. Screw, tug, Soo River. Screw, tug, Soo River. Screw, tug, North Channel. Screw, pass., North Channel. Screw, tug, North Channel.
Ahteek. P. S. Heisordt. Eu-Jennie Ethel. Stella Alva W. Elgin E. Tecumseh Edna Ivan A. V. Crawford Kingsford J. V. O'Brien	Not issued Not issued 40 Not issued	Sept. 25. Sept. 25. Sept. 25. Sept. 26. Sept. 26. Oct. 12. Nov. 10. Nov. 23.	29 45 22 13 13 39 66 840 54 51 270	Screw, pass., Soo and Killarney. Screw, tug, North Channel. Screw, fish tug, Lake Erie. Screw, fish tug, Lake Erie. Screw, freight, all Lakes and Rivers. Screw, pass., Georgian Bay & N. Channel. Screw, tug, Georgian Bay. Dredge, Collingwood. Screw, pass., Georgian Bay.
Total			74,163	

E. W. McKEAN,

Steamboat Inspector.

STEAM VESSELS Inspected in Canada but Registered elsewhere for the year ended 31st March, 1909.

WEST ONTARIO DIVISION.

BOILERS AND MACHINERY

Name of Vessel.	Number of Passen- gers Allowed.	Date Certificate Expires.	Gross Tons.	Tonnage Dues and Inspection Fees. Paid.	Class of Vessel and where Employed.
4		1909			
Neebing		Apr. 1	1,879		Screw, freight, Lakes and
Wexford		Apr. 3	2,104		Rivers. Screw, freight Lakes and Rivers.
Turret Crown		Apr. 4	1,827		Screw, freight, Lakes and Rivers.
Regina		Apr. 7	1,957		Screw, freight, Lakes and Rivers.
Glenellah		Apr. 8	2,272		Screw, freight Lakes and Rivers.
Dundee		Apr. 8	2,278		Screw, freight, Lakes and Rivers.
Turret Chief		Apr. 9	1,881		Screw, freight. Lakes and Rivers.
Winona		Apr. 9	2,085	• • • • • • • • • • • • • • • • • • • •	Screw, freight, Lakes and Rivers.
Strathcona		Apr. 9	1,881		Screw, freight, Lakes and Rivers.
G. R. Crowe		Apr. 10	2,270		Screw, freight, Lakes and Rivers.
Empress of Midland		Apr. 11	2,224		Screw, freight, Lakes and Rivers.
Leafield		Apr. 18	1,454.		Screw, freight, Lakes and Rivers.
King Edward	479	Apr. 18	571	45 68	Paddle, pass., Cleveland & Soo.
Scottish Hero		May 22	2,202		Screw, freight, Lakes and Rivers.
Paliki	· · · · · · · · · · · · · · · · · · ·	May 26	1,578		Screw, freight, Lakes and Rivers.
Ogemaw		May 7	594		Screw, pass., Lakes and Rivers.
Fortune		July 14	200	· · · · · · · · · · · · · · · ·	Screw, ferry Detour and Pt. Iroquois.
Total			29,257	45 68	

E. W. McKEAN,

Steamboat Inspector.

STEAM VESSELS not Inspected for the year ended 31st March, 1909.

WEST ONTARIO, COLLINGWOOD DIVISION.

Name of Vessel.	Gross Tonnage.	Registered Tonnage.	REMARKS Why not Inspected and Class of Vessel.
Andrew, J. Smith. Agnes. Sea Gull. J. E. Benham. Wales. Arthur Mac. Minnie M. Sandford. Ripple. Jessie M. Vixen. Vera A. Florence M. Espanola. Lorne Hale. Alert. The Belle. R. J. Morrell. Charlie Jones. Iris.	387 23 19 140 350 68 613 56 5 14 68 11 8 7 7 22 9 31 40	16 13 93 238 35 276 38 4 8 53 7 6 5 14 4 18 27 12	Screw, pass., tug, not running. Screw, pass., tug, not running. Screw, fish, tug, not running. Screw, tig, not running. Screw, tug, not running. Screw, tug, not running. Screw, tug, not running. Screw, pass., not running. Screw, tug, no application. Screw, tug, " Screw, fish tug, " Screw, yacht, "
Total	1,903	1,085	·

E. W' McKEAN,

 $Steamboat\ Inspector.$

STEAM VESSELS Inspected for the year ended 31st March, 1909.

WEST ONTARIO, COLLINGWOOD DIVISION.

HULL INSPECTION.

	mber of		T		
	ssengers lowed.	Cer	Date rtificate xpires.	Gross Tons.	Class of Vessel and where employed.
			1909		
Collingwood	12	Ann	A	4 500	Good City In The Inc
Ionic	5	Apr.		4,529 1,708	Screw, freight and pass., Lakes and Rivers.
W. D. Mathews	10		10	3,965	
Midland King			10	3,965	
Midland Queen			10	1,993	Serew, freight and pass., Lakes and Rivers.
Midland Prince	10	Apr.	10	6,636	Screw, freight and pass., Lakes and Rivers.
Rosemount		Apr.	14	1,580 1,875	Sorew, freight, Lakes and Rivers.
Fairmount		Apr.	14	1,895	Serew, freight, Lakes and Rivers.
Athabasca	200	Apr.	15	2,269	Sorew, pass., Owen Sound and Ft. William.
Alberta			15	2,282	Serew, pass. Owen Sound and Ft. William.
Manitoba			15	2,616	Screw, pass., Owen Sound and Ft. William
Wasaga	10	Apr.	15	1,806 1,745	Screw freight and pass., Lakes and Rivers.
Telegram	132	Apr.	16	198	Serew, freight and pass., Lakes and Rivers. Serew, pass., Owen Sound and Soo.
Caribou	178		16	597	Screw, pass., Owen Sound and Michipico-
Manitan					ten.
Manitou	185	Apr.	16	470	Screw, pass., Owen Sound and Michipico-
Doric	12	Anr	16	2,359	ten. Serew, pass., and freight, Lakes and Rivers.
Saronic	200		25	1,961	S'rew, pass., Sarnia and Ft. William.
Ottawa	8		20	2,131	S rew, pass., and freight, Lakes and Rivers.
Seguin	100		22	1,141	Screw, pass., and freight, Lakes and Rivers.
City of Midland	486		27	974	Sorew, pass., Collingwood and Soo.
Soo City	486 140		27	974 500	Serew, pass., Collingwood and Soc.
City of Windsor	175		29	511	Screw, pass., Collingwood and Soo.
Harrison	20	May	1	150	Serew, pass., and tug, Lakes and Rivers.
Thos Maitland	16		1	107	Screw, pass., and tug, Georgian Bay.
D. C. Whitney	350	May		245	Serew, pass., Soo and Killarney.
Britannie	200	May	7	1,490 428	Screw, freight, Lakes and Rivers Paddle, pass, Collingwood and Killarney.
Soncie	35	May	18	14	Serew, pass., L. Coucheching.
Cherokee	440	May	19	328	Twin, Screw, pass., Muskoka Lakes.
Oriole			19	75	Serew, pass., Muskoka Lakes.
Muskoka	734 230	May	19	741	Twin, Screw, pass., Muskoka Lakes.
Charlie M			20	197 59	Serew, pass., Muskoka Lakes. Serew, pass., Muskoka Lakes.
Nipissing	290	May	20	275	Paddle, pass., Muskoka Lakes.
MedoraShamrock 11			20	377	Serew, pass., Muskoka Lakes.
Kenozha			20	10	Sorew, pass., Muskoka Lakes.
Nymoca			21	225 51	Screw, pass., Muskoka Lakes. Screw, pass., Muskoka Lakes.
Nymph			21	84	Sorew, pass., Muskoka Lakes.
Ahmic	110	May :	22	77	Screw, pass., Muskoka Lakes
Islander			22	165	Serew, pass., Muskoka Lakes.
Ella Ross			5	11	Sorew, pass., Parry Harbor and vicinity.
Cara			sued	228 24	Paddle, pass., Penetang and Point au Baril. Serew, pass., Penetang and Point au Baril.
Majestie			8	1,578	Sorew, pass., Collingwood and Soo.
City of Toronto			8	782	Paddle, pass., Penetang and Parry Sound.
Amour	240	June :	10	191	Screw, pass., Burks Falls and Ahmic Har-
Glenada	40	Iune 1	10	c =	bour.
	10	Jane,		65	Screw, pass., Burks Falls and Ahmic Harbour.
Algonquin			10	305	Screw, pass., Huntsville and vicinity.
GemIroquois			1	27	Screw, pass, Huntsville and vicinity.
Joe			12		Screw, pass., Lake of Bays.
Eempress Victoria			12		Screw, pass., Lakes of Bays.
Anchora	16	June 1	15		Screw, pass., Huntsville and vicinity. Screw, pass., Muskoka Lakes.
Champion	40	June 1	15	42	Serew, pass., Severn R. and Sparrow Lake.
LakefieldGeneva			15	33	Sorew, pass., Severn R. and Sparrow Lake.
	215	une l	16	92	Screw, pass., Lakes Simcoe and Couch-
			1	1	eching.

STEAM VESSELS Inspected for the year ended 31st March, 1909.

WEST ONTARIO, COLLINGWOOD DIVISION.

HULL INSPECTION.

Name of Vessel.	Number of Passengers allowed.	Date Certificate Expires.	Gross Tons.	Class of Vessel and where employed.
		1909		
		1000		
C. W. Chamberlin		June 19	385	Screw, freight, Lakes and Rivers.
John Lee Sr	284	June 19	88	Screw, pass., Penetang and Moon River.
Lucille		June 19	30	Screw, pass., Penetang and vicinity.
Jessie Brain		June 21	67	Screw, pass., Killarney and Soo.
M. G. McDonald		June 22		Screw, pass., and tug, Blind River. Screw, pass., Midland and Honey Harbor.
City Queen		June 29	69	Serew, pass., Owen Sound and Ft. William.
Assiniboia		July 3 July 11	3,880	Screw, pass., Lake Simcoe.
Agues	20	1908	1.7	Deterr, passi, fame similar
Dorie	1,200	Sept. 18		Screw, pass., Pt. Arthur and vicinity.
Islay	237	July 20	175	Screw, pass., Lakes Simcoe and Coucheching.
Glympse	34	July 20	9	Screw, pass., Severn R. and Sparrow Lake.
Helen	10	July 21		Screw, pass., Muskoka Lakes.
Helena		July 21		Screw, pass., Muskoka Lakes.
Lena		July 21	3	Screw, pass., Muskoka Lakes.
Maggie May		July 21	46	Serew, pass., Parry Harbor and vicinity. Serew, pass., Penetang and Point au Baril.
Geraldine		July 22		
Emma		July 22 July 23	146 59	Screw, pass., and tug, Georgian Bay.
Chiblow		July 25	79	Barge, Blind River.
N. Dyment		July 27	59	Screw, pass., and tug, Killarney and Soo.
Agawa		Aug. 13	3,759	Screw, freight and pass., Lakes and Rivers.
Mineta		Aug. 25	11	Screw, pass., Muskoka Lakes.
S cy Pilot		Not issued	3	Screw, pass., Muskoka Lakes.
Florence Main	175	Not issued	130	Screw, pass., Lake of Bays.
Dorothy		Not issued	102	Screw, pass., Huntsville and Pt. Sydney.
Helen S	19	Aug. 27	86	Screw, freight, and tug, Soo and Colling-
MI . D 3 44		0 10	0.50	wood. Screw, freight, L. Erie and Georgian Bay
Thos. R. Scott			258	Screw, pass., Owen Sound and Meaford.
Scotch Thistle		Sept. 15 Sept. 17	328 10	Screw, pass., and tug, Killarney and Blind
Booten Inistic	21	Dept. 11	10	River.
Geo. W. Cuyler	20	Sept. 17	56	
Iroquois		S-pt. 17		Screw, pass., Collingwood and Soo.
W. H. Seymour		Sept. 17		Screw, pass., and tug, Blind River and Soo
Aliteek	20	S pt. 17	29	
Winona		S .pt. 17	231	Screw, pass., Georgian Bay.
Annie Moiles		Sept. 17		Screw, pass., and tug, Soo and Killarney.
Algoma		Sept, 19		
Keewatin		Oct. 7		Screw, pass and freight, Owen Sound and Ft. William,
Saucy Jim		Oct. 26		Screw, pass., and tug Georgian Bay.
Edna Ivan		Nov. 10		
Agnes S nith	40	S.pt. 12	57	Screw, pass., North Channel.

S. D. ANDREWS,

Hull Inspector.

Steam Vessels Inspected in Canada but Registered elsewhere for the year ended 31st March, 1909.

COLLINGWOOD DIVISION.

HULL INSPECTION.

Name of Vessel.	Number of Passen-	Date Certificate	Gross	Tonnage Dues and	Class of Vessel and
	gers Allowed.	Expires.	Tons.	Inspection Fees. Paid.	where Employed.
		1909			
Turret Crown		Apr. 6	1,827		Screw, freight, Lakes and Rivers.
G. R. Crowe		Apr. 10	2,270		Screw, freight, Lakes and Rivers.
Empress of Midland		Apr. 10	2,224		Screw, freight, Lakes and Rivers.
Wexford		Apr. 14	2,104		Screw, freight Lakes and Rivers.
Turret Chief		Apr. 15	1,881		Screw, freight, Lakes and Rivers.
Glenellah		Apr. 16	2,272	! 	Screw, freight, Lakes and
Winona		Apr. 16	2,085		Rivers. Screw, freight, Lakes and
Dundee		Apr. 16	2,278		Rivers. Screw, freight, Lakes and
Strathcona		Apr. 17	1,881		Rivers. Screw, freight, Lakes and
Regina		Apr. 17	1,957		Rivers. Screw, freight, Lakes and
Donnacona		Apr. 22	1,906		Rivers. Screw, freight, Lakes and
Neebing		Apr. 24	1,879		Rivers. Screw, freight, Lakes and
King Edward	479	May 4	571	45.68	Rivers. Paddle, pass., Sault Ste-Ma-
Paliki		May 4	1,578		rie and Cleveland. Screw, freight, Lakes and
Scottish Hero			2,202		Rivers. Screw, freight, Lakes and
Ogemaw		July 27	594		Rivers. Screw, pass., and freight,
Fortune			200		Lakes and Rivers. Screw, pass., ferry Soo River
Leafield		Aug. 13	1,454		Screw, freight, Lakes and Rivers.
Wahcondah		Sept. 4	1,554		Screw, freight, Lakes and Rivers.

S. D. ANDREWS,

Hull Inspector.

STEAM VESSELS Inspected for the year ended 31st March, 1909.

EAST ONTARIO, KINGSTON DIVISION.

	Number of	Т	Date		
Name of Vessel.	Passengers allowed.	Certificate Expires.		Gross Tons.	Class of Vessel and where employed.
		1	.909		
Rex		Apr.	2	13	
Glenmount			3	1,957	Serew, freight, Great Lakes.
Emerson	175	Apr.	6	276 223	Screw, tug, R. St. Lawrence. Paddle, pass., Kingston and Prescott.
Wolfe Islander Rosdale Advance	110	Apr.	7	1,506	Screw, freight, Great Lakes.
Advance		Apr.	8	1,030	Screw, freight, Great Lakes.
Windsor		Apr.	8	1,961	Screw, freight, Great Lakes. Screw, pass., Brighton and Montreal.
Aletha H. F. Bronson Navajo Kinirving	193	Apr.	9	171 137	T Screw tug R. St. Lawrence.
Navajo		Apr.	1	179	Screw freight, Hamilton and Quebec.
Kinirving		Apr.	10	145	Screw, freight Rideau Canal and Lake On
				488	tario. Screw, freight, Chicago and Quebec.
Lloyd S. Poter	300	Apr.	14.	488 863	Paddle, pass., Charlotte and Quebec.
Alexandria Water Lilly		Apr.	14	95	Serew freight, R. St. Lawrence,
Reindeer Wehernow	125	Apr.	20	58	Serew, pass., Prinyers Cove and Napanee
Wehernow	100	Apr.	20	47	Serew, pass., Kingston and Prescott. Paddle, pass., Brighton and Prescott.
Ranger		Anr	20	324	Serew, tug, Bay of Quinte.
India. Simla.		Apr.	21	976	Screw, freight, Duluth and Quebec.
Simla		Apr.	21	1,490	Screw freight, Duluth and Quebec.
D. D. Calvin Reliance Aberdeen Salaberry Bothnia David G. Thompson		Apr.	21	749 239	Screw, freight Chicago and Quebec. T. Screw, freight, Toledo and Quebec.
Abordeen		Apr.	23	141	Screw, freight, R. St. Lawrence.
Salaberry	200	May	21	221	Screw, Trenten and Prinyers Cove.
Bothnia		Apr.	22	833	Screw, freight, Chicago and Quebec.
David G. Thompson		Apr.	22	185 103	Screw, tug, R. St. Lawrence. Screw, tug, R. St. Lawrence.
Mary P. Hall				77	Screw tug R. St. Lawrence.
Rideau King	200	Apr.	27	265	Screw, pass., Kingston, Montreal and
CIT * . F TTT			00	0.55	Ottawa. Paddle, tug, R. St. Lawrence.
Chieftain III		Apr.	28 'amietar'd	355	Screw, tug, R. St. Lawrence.
Sir Riehard		Not	egister'd		Dredge, St. Lawrence.
Mary		May	1	53	Screw, tug, R. St. Lawrence.
Mary	300	May	6	150 88	
Stranger	10	May	7 8		Screw freight, Lakes and Rivers.
Partha		May	9	198	Paddle, tug, R. St. Lawrence.
Jessie Bain America Pierrepont	40	May	9	66	Screw, pass., Killarney and Soo.
America	600	May	12	520 251	Paddle, pass., Trenton and Montreal. Paddle, pass., Trenton and Prescott.
Westport	400	May	13	80	Screw, freight, Rideau Canal.
C. W. Cole		May	13	15	Screw, fish tug, Bay of Quinte.
Rideau Queen	200	May	15	350	Screw, pass., Clayton, King and Ottawa. Screw, fish tug, Bay of Quinte.
John Randall		May	16	12 166	Screw, freight, Oswego and Ottawa.
John Randall	275	May	18	134	Screw, pass., Brighton and Prescott.
Robert G. Weddell		May	19	45	Serew, tug, Bay of Qunite.
Trenton		May	19	288 19	Bredge, Bay of Quinte. Paddle, alligator, Bay of Quinte.
Mohak Queen		May	19	16	Screw, tug, Bay of Quinte.
A. B. Cooke		May	19		Screw, tug, Bay of Quinte.
A. B. Cooke		May	20	18	Screw, tug, Wellington.
Niagara		May	20	396	Screw, Trenton and Glenora. Screw, yacht, Bay of Quinte.
Danald		мау	20	10	Screw vatcht, Bay of Quinte,
Jessie Forward		May	21	5	Screw, yacht, Bay of Quinte. Screw, pass., Trenton and Picton. Screw, fish boat, Bay of Quinte.
Annie Lake	40	May	20	18	Screw, pass., Trenton and Picton.
North King	525	May	26	18 872	Paddle, pass., L. Ontario and R. St. Law
North Milg	323	мау	20	012	rence
Illecellewact	10	May	26	15	Screw, pass., Kingston and Prescott. Screw, freight, Toledo and Quebec.

Steam Vessels Inspected for the year ended 31st March, 1909.

EAST ONTARIO, KINGSTON DIVISION.

Name of Vessel.	Number of Passengers allowed.	Date Certificate Expires.	Gross Tons.	Class of Vessel and where employed.
		1909		
Brockville	979	25 00	100	S
Edmond	. 358	May 20 May 1	190 39	Screw, pass., Brighton and Montreal. Screw, tug, Rideau Canal.
Rescue		June 1	52	Screw, tug, Bay of Quinte.
Naiad	.	June 2	15	Screw, yacht, Bay of Quinte. Screw, freight, Rideau Canal.
Mary Louise			48	Screw, freight, Rideau Canal.
Caspian	500	June 9	957	Paddle, pass., L. Ontario and R. St. Lav
Kate	.	June 12	22	Screw, vacht, R. St. Lawrence.
Magedoma		Tune 15	138	Screw, yacht, R. St. Lawrence. Screw, yacht, R. St. Lawrence.
WhirlVernon Jr		June 15	9	Screw, yacht, R. St. Lawrence. Screw, yacht, R. St. Lawrence.
Vernon Jr		June 15	46	Screw, yacht, R. St. Lawrence.
			4	Screw, yacht, R. St. Lawrence.
Cardinal. Vacuna. City of Belleville. W. C. Francis.		June 16	236 51	T. Screw, freight, R. St. Lawrence, Screw, yacht, R. St. Lawrence,
City of Belleville	200	June 17	101	Screw, pass., Prescott and Ogdensburg.
W. C. Francis		June 18	37	Screw, tug, R. St. Lawrence.
Lec	40	June 19	8	Screw, pass., Kingston and Ottawa.
Antelope		June 19	19	Screw, pass., Kingston and Ottawa.
Victoria Beaver	175	June 20	58	Serew, pass., Kingston and Prescott.
Laddas, (gasoline)			22	Screw, tug, Cos. Victoria and Peterboro.
Arrah Wanna	40	Tune 19	20	Screw, gasoline, Brighton Bay. Screw, pass., Kingston and Ottawa.
Arrah Wanna		June 20	5	Srew, yacht, Rideau Canal.
Monarch	180	July 10	73	Serew, pass., Orillia and Healy Falls.
Travel Dily	100	July 10	53	Screw, pass., Orillia and Healy Falls.
Mermaid		July 10	10	Screw, yacht, Orillia and Healy Falls.
Arthemise		July 10	10	Screw, pass., Orillia and Healy Falls.
Waida Vale	40.1	T1 10	12 18	Screw, yacht Orillia and Healy Falls. Screw, pass., Orillia and Healy Falls.
Dawn		July 10	20	Screw, tug, Otonabee River.
riash		July 10	6	Screw vacht. Otonabee River.
			50	Screw, pass., Orillia and Healy Falls.
Ajax		July 10	32	Screw, tug. Cos. Vict. and Peterboro.
Rover		July 10	19	Paddle, alligator, Otonabee River.
Majortic	140	T1 TO	$\frac{4}{67}$	Screw, yacht, Otonabee River. Screw, pass., Orillia and Healy Falls.
Sovereign		July 10	44	Screw, tug, Kawartha Lakes.
150 bs		July 10	11	Sorew, yacht, Kawartha Lakes.
Molle		July 10	10	Screw tug, Kawartha Lakes.
Stoney Lake	272	July 10 July 10	155	Screw, pass., Orillia and Healy Falls.
Hazlitt	224	July 10	84	Screw, pass., Orillia and Healy Falls.
Hazlitt St Charles		July 10	26	Paddle, alligator Otonabee River. Paddle, tug., alligator, Otonabee River.
			139	Screw, Linsday and Lakefield.
White star. Calumet.		July 10	8	Screw, steam punt, Otonabee River.
Maple Losf	20]	July 15	21	Screw, pass., Orillia and Healy Falls.
Maple Leaf. Hattie Bell. Pearl Lady of the Lake. Alexandra		July 10	. 26	Screw, tug, Karwatha Lakes.
Pearl			7 6	Screw, yacht, Karwartha Lakes.
Lady of the Lake		ulv 10		Screw, tug, Kawartha Lakes. Screw, tug, Kawartha Lakes.
Alexandra				Screw, tug, Kawartha Lakes.
Manita Rockaway Beaver	144 J	uy 15		Screw, pass., Orillia and Healy Falls.
Rockaway			6	Paddle, steam punt, Kawartha Lakes.
Kathleen	J	uly 15		Screw tug, Lindsay waters.
Kathleen	T	uly 15		Screw, Orillia and Healy Falls.
Cold	J	uly 15		Screw, Orillia and Healy Falls. Screw, Orillia and Hastings.
				Serew, pass., Orillia and Healy Falls.
Wawinet	J	uly 15		Screw, yacht Lindsay waters.
Lake		11/32 15	13	Screw, tug, Trent Canal.
Simcoe				Dredge, Trent Canal.
Baptiste	J	uly 15	32	Screw, tug, Kawartha Lakes. Paddle, stem punt, Kawartha Lakes.
Hiawatha	J	uly 15		Screw, tug, Kawartha Lakes.
				Tanks,

STEAM VESSELS Inspected for the year ended 31st March, 1909.

EAST ONTARIO, KINGSTON DIVISION.

BOILERS AND MACHINERY.

Name of Vessel.	Number of Passengers allowed.	Date Certificate Expires.	Gross Tons.	Class of Vessel and where employed.
		1909		
Otonabee,	144	July 10 1908	136	T. Screw, pass., Orillia and Hastings.
Argyle		Dec. 31	700	Paddle, Kingston and Toronto.
Prince Edward Ferry		Aug. 17	18	Screw, pass, Glenora and Adolphustown
King Edward		Not register'd		Dredge, Bay of Quinte.
Donnelly		Aug. 31		Paddle, wrecking tug, R. St. Lawrence.
Saginaw		Aug. 31		Screw, wrecking tug, R. St. Lawrence.
Jopl		Sept. 3		Screw, yacht, Rideau Canal.
Frontenac		Sept. 3		Screw, tug, R. St. Lawrence.
Princess Louise		Aug. 15		Screw, pass., Cornwall and Dundee.
Mary Ellen		Aug. 15		Screw, tug, R. St. Lawrence.
Annie Barrett			41	Screw, tug, Cornwall Canal. Screw, Cornwall and Stanley Island.
D. Stewart		Not register'd	7	Dredge, R. St. Lawrence.
Umbria		Aug. 15		Screw, tug, R. St. Lawrence.
John Hunter		Aug. 15		Screw, tug, R. St. Lawrence.
Chief		Sept. 1		Dredge at Cobourg.
Brant		Sept. 1		Screw, tug, at Cobourg.
Florence		Sept. 1	6	Screw, fish tug. Bay of Quinte.
Ella C			9	Screw, fish tug, Bay of Quinte.
Myra			73	Screw, tug, R. St. Lawrence.
M & W		Aug. 15	8	Screw, tug, R. St. Lawrence.
Wm. Johnson		Sept. 1	94	Screw, tug, R. St. Lawrence.
Blue Bell		Sept. 1	11	Screw, yacht, R. St. Lawrence.
Dredge No. 5			302	Dredge at Cobourg.
Mabel Macdonald		1910	41	Screw, tug, at Cobourg.
Scout		Mar. 9	196	T. Screw, buoy, boat, R. St. Lawrence.
Reserve		Mar. 10	48	Screw, buoy boat, R. St. Lawrence.
Total			28,040	

T. P. THOMPSON,

Steamboat Inspector.

 ${\tt Steam\ Vessels\ Inspected\ in\ Canada\ but\ Registered\ elsewhere\ for\ the\ year\ ended\ 31st\ March,\ 1909.}$

EAST ONTARIO DIVISION.

BOILERS AND MACHINERY.

Island Belle.	Name of Vessel.	Number of Passen- gers Allowed.	Date Certificate Expires.	Gross Tons.	Class of Vessel and where Employed.
New Island Wanderer 500 Apr. 9 123 Screw, L. Ontario and R. St. St. Lawrence St. Lawrence 866 May 29 312 Paddle pass., C. Vincent and Ft. Covingto Prince Rupert			1909		1
Outing	New Island Wanderer St. Lawrence Prince Rupert Bartlett Sirius Island Belle Catanet Riverside H. P. Bigelow, Niagara Arundel Uvira Virginia Vivian I Wonder Aida Outing	500 866 	Apr. 9. May 29. Apr. 1. May 14. May 21. June 2. June 24. June 10. June 29. May 20. Aug. 7. July 21. Sept. 18. Aug. 7.	123 312 1,908 328 22 89 54 90 46 35 339 44 20 95 16 37 15	Screw, L. Ontario and R. St. St. Lawrence. Paddle pass., C. Vincent and Ft. Covington. Screw, freight, Great Lakes. Screw, freight, Great Lakes. Screw, pass., St. Lawrence. Screw, pass., C. Vincent and Ft. Covington. Screw, pass., Tibbets Pt. and Ft. Covington. Screw, pass., St. Lawrence R. and Ogdensburg. Screw, pass., St. Lawrence River.

T. P. THOMPSON,
Steamboat Inspector.

STEAM VESSELS not Inspected for the year ended 31st March, 1909

EAST ONTARIO, KINGSTON DIVISION.

BOILERS AND MACHINERY.

Name of Vessel.	Gross Tonnage.	Registered Tonnage.	REMARKS Why not Inspected and Class of Vessel.
Geraldine Grenada Marmara Mary Ethel Jessie Hall Mystle Ogemah Waterwitch Nellie. Kilbernie	17.90 57.00 12.69 98.61 56.54 5.26 71.75 17.70 6.82 15.23	43.00 8.82 56.13 29.44 3.58 45.15 11.04 3.33	Screw, yacht not in commission. Screw, pass., not in commission. Screw, pass., not in commission. Paddle, pass., not in commission. Screw, tug, not in commission. Screw, tug, not in commission. Paddle, pass., not in commission. Screw, tug, not in commission.

T. P. THOMPSON,
Steamboat Inspector.

STEAM VESSELS Inspected for the year ended 31st March, 1909.

EAST ONTARIO, KINGSTON DIVISION.

HULL INSPECTION.

Name of Vessel.	Number of Passengers allowed.	Date Certificate Expires.	Gross Tons.	Class of Vessel and where employed.
		1909		
Rosedale, A. E. Ames. Wolfe Islander, Navajo.		Apr 8	1,507 1,637 224	Screw, freight, Duluth and Quebec. Paddle, pass., Kingston and Prescott.
Glenmount	P 350	. Apr. 16	179 1,031 1,957	Screw, freight Duluth and Quebec. Screw, freight, Lakes and Rivers.
Aletha			171 1,962	
Lloyd S. Porter Bothnia		Apr. 24	489 833	Screw, freight, Chicago and Quebec.
IndiaSimla		Apr. 24 Apr. 25	976 1,490	
D. D. Calvin	300	Apr. 25	750 863	Screw, freight, Chicago and Quebec. Paddle, pass., Charlotte and Quebec.
Reliance		Apr 27	239 266	Screw, freight, Toledo and Quebec.
Pierrepont	400	Apr. 29 May 1	252 228	Paddle, freight, Trenton and Prescott. Paddle, pass., Brighton and Prescott.
Wherenow	100	May 1	48 214	Screw, pass., Kingston and Prescott. Paddle,
Missisquoi	P 300	May 8	151	Screw, pass., Trenton and Montreal.
Jessie Bain Stranger	Not issued	May 13.	67 88	Screw. Screw, pass., Prinyers Cove and Napanee.
John Raddall	P 600	May 16	166	Screw, freight, Oswego and Ottawa.
America	M 400	May 18	521	Paddle, pass., Trenton and Montreal.
Niagara	250	Nov. 1 1909	396	Screw, pass., Trenton and Glenora.
Reindecr	125 39	May 19 May 21	58 59	Screw, pass., Napanee and Prinyers Cove.
D. B. Mulligan Victoria	40 350	May 21	77	Paddle, pass., Barry Bay and Havergal. Screw, pass., Pembroke and Allumet Isld.
Norway Belle	40 100	May 21 May 22	188 46	Paddle, pass., Des Joachim and Pembroke. Screw, pass., Sand Pt. and Norway Bay.
North King City of New York	525	May 23 May 27	25 873	Screw, pass., Kingston and Ottawa. Paddle, pass., L. Ont. and R. St. Lawrence.
Illecellewaet	M 25	May 28 May 29	292 16	Screw, freight, Toledo and Quebec. Screw, pass., Kingston and Prescott.
Annie Lake	200	June 5 June 3	19 222	Screw, pass., Trenton and Picton. Screw, pass., Trenton and Sprinyers Cove.
Varuna	B of Q 275 P 200	May 30	134	Screw, pass., Brighton and Prescott.
Prince Edward Ferry Rideau Queen	10 200	May 30 June 8	18 351	Paddle, pass., Glenora and Adolphustown. Screw, pass., Clayton, King. and Ottawa.
Verva Elgin L. Lewis	30 40	June 12 June 13	55 50	Screw, pass., Lake Wanhipati. Screw, pass., Sturgeon Falls and River.
Osprey Highland Belle	40	June 15	6 37	Screw, pass., Sturgeon Falls and River. Screw, pass., Sturgeon Falls and River.
Belle of Temagami		June 16	169 38	Screw, pass., Lake Temagami. Screw, pass., Lake Temagami.
Temagami	40 Not issued	June 16	18 39	Screw, pass., Lake Temagami. Screw, pass., Lake Temagami.
SpryChance	Not issued		13	Screw, pass., Lake Temagami. Screw, pass., Lake Temagami.
St. Antoine	40	June 18	14 11	Screw, pass., Latchford and Pork Rapids. Screw, pass., Pork Rapids and Flat Rapids.
Lena May		June 18	7	Screw, pass., Flat Rapids & Mountain Shute.
Adralexa		June 18 June 19	20 24	Secrw, pass., Mountain Shute & Elk City. Screw, pass., Pork Rapids & Flat Rapids
Gipsy	40	June 19 June 22	35	Screw, pass., Lake Temiscaming. Screw, pass., Lake Nippissing.
	40	June 22,	38	belew, pass., Dake hippissing.

STEAM VESSELS Inspected for the Year ended 31st March, 1909.

EAST ONTARIO, KINGSTONE DIVISION.

HULL INSPECTION.

Name of Vessel.	Number of Passen- gers Allowed.	Date Certificate Expires.	Gross Tons.	Class of Vessel and where Employed.
		1909		
C. J. Booth Mahimaga Jubilee	R 300 L 200 P 358 M 225 175 200 40 40 Wot issued 40 Not issued Not issued	June 22. Not issued. June 25. June 29. July 3. July 7. July 7. July 8. July 2. Aug. 7. 1908 Dec. 30. 1909 Aug. 13. Aug. 17.	8 222 27 957 191 237 58 101 26 20 9 700 26 30	Screw, North Bay and Calandar, Paddle, pass., L. Ont. & R. St. Lawrence. Screw, pass., Brighton and Montreal. Screw, freight, Fair Haven and Montreal. Screw, pass., Kingston and Prescott. Screw, pass., Prescott and Ogdensburg. Screw, pass., Cornwall and Dundee. Screw, pass., Kingston and Ottawa. Screw, pass., Kingston and Ottawa. Paddle. Screw, pass., Lake Temiskaming. Screw, pass., Lake Temiscaming. Paddle, Pork Rapids & Mountain Shute. Screw, Latchford and Montreal River. Screw, pass., Lake Temiskaming. Screw, pass., Lake Temiskaming.
Temiskaming Ville Marie. Clyde Alice Meteor	Not issued Not issued Not issued40.		32	Screw, pass., Lake Temiskaming. Screw, pass., Lake Temiskaming. Screw, pass., Lake Temiskaming. Screw, pass., Lake Keepawa. Screw, pass., Lake Temiskaming.

M. R. DAVIS,;

Hall Inspector.

Steam Vessels Inspected in Canada but Registered elsewhere for the year ended 31st March, 1909.

EAST ONTARIO, KINGSTON DIVISION.

HULL INSPECTION.

Name of Vessel.	Number of Passen- gers Allowed.	Date Certificate Expires.	Gross Tons.	Class of Vessel and where Employed.
		1909		
New Island Wanderer	500	Apr. 9	123	Screw, pass., River St. Lawrence.
St. Lawrence	866	May 29 1908	312	Paddle, pass., C. Vincent & Ft. Covington.
Aida	32	Sept. 18	37	Screw, pass., River St. Lawrence.
Castanet	175	June 2	54	Screw, pass., C. Vincent and Ogdensburg.
Niagara	40	June 12	36	Screw, pass., Tibbets pt. & Ft. Covington.
Arundell	400	June 10	339	Screw, pass., Lakes, Bays and Rivers.
H. P. Biglow	100	June 24	46	Screw, pass., S. Vincent & Ft. Covington.
Island Belle	400	May 21	89	Screw, pass., Tibbets Pt. & Ft. Covington.
Riverside	500	May 20	90	Screw, pass., Tibbets Pt. & Ft. Covington.
Sirius	15	May 14	22	
Orizaba	125	May 5	76	Screw, pass., Lakes and Rivers.
Uvira	27	June 29	44	Screw, pass., River St. Lawrence.
Virginia I Wonder		May 20	21	Screw, pass., River St. Lawrence.
Outing	25	July 21 Aug. 7		Screw, pass., River St. Lawrence. Screw, pass., River St. Lawrence.
Vivian		Aug. 7	95	Berew, pass., Miver St. Lawrence.

M. R. DAVIS,

Hull Inspector.

STEAM VESSELS Inspected for the year ended 31st March, 1909.

MONTREAL DIVISION.

Name of Vessel.	Number of Passengers allowed.	Date Certificate Expires.	Gross Tons.	Class of Vessel and where Employed.
		1909		
Longueil		Apr. 9.	365	Paddle, ferry, Montreal and Longeuil.
Boucherville	600 40	Apr. 9 Apr. 20	419 42	Paddle, ferry, Montreal and Boucherville. Screw, pass., Valleyfield and Lancaster. Screw, pass., Ottawa and Montreal.
Scotsman	20	Apr. 21	265 149	Screw freight, Lakes and Rivers.
Victoria	210	Apr. 21 Apr. 21 Apr. 21 Apr. 21	181 78	Screw, pass., Ottawa and Thurso. Screw, tug, Ottawa River.
Alex. Fraser		Apr. 22	320	Paddle, tug, Upper Ottawa, Paddle, tug, Upper Ottawa,
Rockland Alex, Fraser. E. II, Bronson. Pollux Castor. Hercules. C. B. Powell Sir Hector. Archie Stewart Dolphin G. H. Harris Florence Ottawan Hall. Welshman Deslile		Apr. 22	285 88	Paddle, tug, Upper Ottawa. Warp, tug, Upper Ottawa.
Castor		Apr. 22	88	Warp, tug, Upper Ottawa. Warp, tug, Upper Ottawa.
C. B. Powell		Apr. 22 Apr. 22	21 272	Warp, tug, Upper Ottawa. Paddle, tug, Upper Ottawa.
Sir Hector		Apr. 23	40 80	Paddle, tug, Upper Ottawa. Screw, tug, Ottawa River. Screw, tug, Ottawa River.
Dolphin		Apr. 23	70	Screw, tug, Ottawa River.
G. H. Harris		Apr. 23	87 62	Screw, tug, Ottawa River. Screw, tug, Ottawa River.
Ottawan,	40	Apr. 29	311	Scrow pass Ottawa and Montreal.
Welshman	40 25	Apr. 29	247 156	Screw, pass., Ottawa and Montreal. Screw, pass., Ottawa and Montreal.
Deslile		May 1		Screw, tug, Government tug. Screw, tug, Government tug.
Challenge		May 1		Government dredge.
Nipissing		May 1		Government dredge. Screw, Government tug.
Welshman Deslile St. Paul Challenge Nipissing Daisy Blanche		May 2		Screw, Government tug.
Dredge No. 2	Not issued	May 2	27 291	Screw, tug, Ottawa River. Screw, tug, Ottawa River.
Blanche Alva Alva Dredge No. 2. Dredge No. 3 Princess Lancaster Charlemagne. Nama Duchess of York G. B. Greene Albert G. B. Pattee II Mink Beatrice B Victoria D. B. Mulligan May Flower	Not issued	Mov. 5	206	
Lancaster	300	May 5	527 40	Screw freight, St. Lawrence River.
Charlemagne		May 9	76 42	Screw, tug, St. Lawrence River. Screw, yacht, St. Lawrence River.
Duchess of York	635	May 15	490	Paddle ness Montreal and Carillon.
Albert	600	May 18	255 269	Paddle, pass., Lake Deschenes. Screw, tug, Lake Deschenes.
G. B. Pattee II		May 18	51	Screw, tug, Lake Deschenes. Warp, tug, Lake Deschenes.
Beatrice B	150	May 18	14 59	Screw, pass., Lake Deschenes.
Victoria	350	May 19	188 77	Paddle, pass., Pembroke and Des Joachim. Screw, ferry, Pembroke & Calumet Isl'd.
May Flower	37	May 19	59	Stern wheel pass., Barry's B. & Havergall.
		May 20 May 20	110	Paddle, tug, Chats Lake. Warp, tug, Chats Lake.
Amable du Fond		May 20 May 20	17	Warp, tug, Chats Lake. Paddle, tug, Chats Lake.
Madawaska		May 20	320 18	Warn tug Chats Lake.
Norway Belle	4()	May 20	50 173	Paddle, ferry, Sand Pt. and Norway B. Screw, tug, Chats Lake.
Sampson		May 20	15	Warp, tug, Chats Lake.
Pembroke	800	May 21 May 21	194 678	Paddle, tug, Upper Ottawa. Paddle, pass., Ottawa and Grenville.
Pembroke	40	May 21	90	Screw, tug, Ottawa River. Screw, ferry, Ottawa and Gatineau Point.
duminy		Mary was	5	Screw, tug, Rivers and Canals.
			97 9	Screw, freight, Rivers and Canals. Screw, tug, Rivers and Canals.
Col. By. Dandy. Valleyfield		May 22	77	Screw, tug. Rivers and Canals.
Valleyfield	430 508	May 22 May 23 May 27	546	Screw, ferry, Montreal and St. Helen's Isld. Paddle, ferry, Montreal and St. Helen's Isld.
St. Louis	180	May 27	428	Paddle, ferry, Verdun and Cote St. Cather- ine.
Douglas II. Thomas W. J. Poupore	Not issued	May 30	212 47	Screw, pass., St. Lawrence R. & Gulf. Screw, pass., St. Lawrence R. & Gulf.

STEAM VESSELS Inspected for the Year ended 31st March, 1909.

MONTREAL DIVISION.

BOILERS AND MACHINERY.

NT (NT	Number of	Date	G	
Name of Vessel.	Passengers allowed.	Certificate Expires.	Gross Tons.	Class of Vessel and where Employed.
		1909		
D. P. Dey	Not issued		11	Screw, pass., St. Lawrence R. & Gulf.
Dredge Canada			100	Dredge, St. Lawrence River.
Grande Ligne		June 22	70	Screw, pass., St. Lawrence R. & Gulf.
Pocahontas Lady of the Lake John A	40	June 24	56	Screw, pass., Lake Massawippi.
Lady of the Lake	667	June 24	607	Paddle, pass., Newport and Magog.
			20 40	Screw, tug, L. Memphremagog. Screw, tug, St. Lawrence River.
Filgate	158	July 3	425	Paddle, pass., Montreal and Cornwall.
Chateauguay	297	July 4	222	Paddle, pass., Montreal and Chateauguay.
Beauharnois	280	July 4	167	Paddle pass. Montreal and Beauharnois
Isleway		July 6	14	Paddle, pass., Montreal and Beauharnois Screw, yacht, St. Lawrence River.
John Temiscamingue	10	July 7		Stern wheel ferry, Pt. Fortune & Carillon.
Temiscamingue	115	July 9	295	Screw, pass., Temiscamingue and New Liskeard.
Jubilee		Not issued	117	Screw, pass., Temiscamingue and New Liskeard.
Dora	Not issued			Screw, Government tug.
Dredge Queen	Not issued		[Government dredge.
Scotchman		July 10	21	Screw, pass., Lake Temiscamingue.
Mahigama	Not issued		20	Screw, pass., Lake Temiscamingue.
Wenona Ville Marie	40	July 11	26 32	Screw, pass., Lake Temiscamingue.
Blanche	95	July 11	30	Screw, tug, Lake Temiscamingue.
Ville Marie Blanche Gipsy St. Antoine S & Y Lena May. Aileen Adrelexa Wild Rose Colonial	40	July 11	35	Screw, pass. Lake Temiscamingue Screw, pass., Lake Temiscamingue.
St. Antoine	40	July 13	14	Screw, pass., Montreal River.
S & Y	35	July 13	11	Screw, pass., Montreal River.
Lena May	15	May 13	7	Screw, pass., Montreal River.
Aileen	40	July 13	24	Screw, pass., Montreal River.
Adrelexa	40	July 14	20	Screw, pass., Montreal River.
Wild Rose	*************	July 17	10	Screw, yacht St. Lawrence River.
Colonial	Not issued		-7.1	Screw, tug, Lake Kippewa.
D. Hundman		Aug.	26 93	Screw, tug, Lake Kippewa
R. Hurdman	Not issued	Aug. 1,	29	Screw, pass., Lake Kippewa.
Alexandria	not issued	A110 8		Screw, pass., Lake Kippewa. Paddle, tug, Lake Temiscamingue.
AlexandriaLady Minto		Aug 8	403	Screw, pass., Lake Temiscamingue.
Alert		Aug. 8	53	Screw, tug, Lake Temiscamingue.
Muskrat	Not register'd			, , , , , , , , , , , , , , , , , , , ,
Beaver		Aug. 8	13	Warp, tug, Lake Temiscamingue.
Meteor		Aug. 11	299	Screw, pass., Temiscamingue and New Liskeard.
Geisha	Not issued		20	Screw, pass., Larder Lake. Paddle, tug, Montreal River.
J. F. Booth		Aug. 14		Paddle, tug, Montreal River.
C. J. Booth	Not iggred	Aug. 14	86	Paddle, tug. Montreal River.
Spry	Not issued		13	Screw, pass., Lake Temagami.
Spry	Not issued		39	Screw, pass., Lake Tamagami. Screw, pass., Lake Temagami.
Temagami	40	Aug. 18	18	Screw, pass., Lake Temagami.
Bobs	40	Aug. 18		Screw, pass., Lake Temagami.
Belle of Temagami	175	Aug. 18	169	Screw, pass., Lake Temagami.
Emerald	133	Aug. 27	385	Paddle, pass., Montreal and Cornwall.
Sand King		Sept. 1	158	Screw, freight, Rivers and Canals.
Glide		G	80	Screw, tug, Ottawa and St. Lawrence R.
Idler		Sept. II	51 25	Stern wheel, tug, Ottawa River.
F. W. Avery		Sept. 11	25 14	Screw, tug, Ottawa River.
Bout de l'Ile	10	Sept. 12	15	Warp, tug, Ottawa River. Screw, ferry Calumet and L'Orignal.
Ruth		Sept. 15	36	Screw, ferry, Ottawa River.
To Osborne	Not issued		21	Paddle, ferry, Montebello and Alfred.
Agnes	30	Sept. 16	29	Screw, pass., N. D. de Salette & Bucking- ham.
MildredG. H. Notter	18	Sept. 16	15	Screw, pass., N. D. de Sallette& I
G. H. Notter		Oct. 2	14	Screw, tug, Ottawa River.
Total			_15,038	

W. LAURIE.

 $Steamboat\ Inspector.$

Steam Vessels Inspected in Canada but Registered elsewhere for the Year ended 31st March, 1909.

MONTREAL DIVISION.

BOILERS AND MACHINERY.

Name of Vessel.	Number of Passen- gers Allowed.	Date Certificate Expires.	Gross Tons.	Tonnage Dues and Inspection Fees. Paid.	Class of Vessel and where Employed.
		1909			
Dunelm		Apr. 24	2,319		Screw, freight Can. and for-
Trold		May 4	3,248		
Ockland		May 5	3,201		Screw, freight, Can. and for-
Dageid		May 8	1,253		Screw, freight, Can. and for- eign.
Norfolk		May 12	3,577		Screw, freight, Can. and for-
Havso		May 29	1,921		Screw, freight, Can. and for- eign.
Ocean		June 3	4,315		Screw, freight, Can, and for- eign,
Unique		June 4	2,037		Screw, freight, Can. and for-
Hermod		June 11	2,936		Screw, freight, Can. and for-
Kronprins Olav		June 15	3,924		Screw, freight, Can. and for- eign.
Fritzoe		June 18 June 23	3,954 380	20.40	Screw, pass., St. Lawrence
Cruizer			9		and Gulf.
Hermes		July 7	3,848		Screw, freight, Canadian and foreign.
Banta		July 20	732		Screw, freight, Canadian and foreign.
Sverre		July 21	3,565		Screw, freight, Canadian and foreign.
Ulubrand		July 30	2,011		Screw, freight, Canadian and foreign.
Total			43,479	\$30.40	
				,	

WM. LAURIE,
Steamboat Inspector.

STEAM VESSELS Inspected for the year ended 31st March, 1909.

MONTREAL DIVISION.

BOILERS AND MACHINERY.

Name of Vessel.	Number of Passengers allowed.	Date Certificate Expires.	Gross Tons	. Class of Vessel and where Employed.
		1909		
St. Petcr		Apr. 7	66	Screw, tug, and pass., Montreal Harbour.
Dredge No. 4				
Derrick No. 1	40	Apr. 7		
Alphonse Racine Derrick No. 3		Apr. 9		
John Kennedy Drill Boat		Apr. 9		
Assistance			100	
Aberdeen	40	Apr. 27	87	Screw, tug and pass., Montreal Harbour.
Maggie R. King	10	Apr. 29		Screw, tug, Soulanges Canal.
Frank Jackman			39 43	
Derrick No. 4		May 12	100	Derrick, Montreal Harbour.
Derrick No. 5		May 13	100	Derrick, Montreal Harbour.
Courier	12	May 15	12 29	Screw, tug and pass., Montreal Harbour. Screw, tug, Ottawa River.
Victoria	40	May 22 May 27	343	Screw, pass., Montreal and Pt. Fortune.
Robert Mackay			129	Screw, tug and pass., Montreal Harbour.
Grain Elevator No. 6 Grain Elevator No. 15		May 30	170	Screw, grain elevator, Montreal Harbour.
Grain Elevator No. 14		May 30	213 181	Screw, grain elevator, Montreal Harbour. Srew, grain elevator, Montreal Harbour.
Lib		June 1	31	Screw, tug, Ottawa River.
Grain Elevator No. 2 Grain Elevator No. 9			170	Screw, grain elevator Montreal Harbour.
Grain Elevator No. 12		June 2	172 183	Screw, grain elevator, Montreal Harbour. Screw, grain elevator, Montreal Harbour.
Abino	Not issued.		8	Screw, pass., Lake Nipissing.
Sea Gull			150	Screw, pass., Lake Nipissing.
Northern Belle	300	June 15 June 15	38 222	Screw, pass., Lake Nipissing. Screw, pass., Lake Nipissing.
Zephyr		June 16	3	Screw, tug, Lake Nipissing.
Hercules	Not issued.		15	Screw, tug, Lake Nosbonsing.
Sea FlowerOsprey	Not issued	June 19	$\frac{7}{6}$	Screw, tug, Lake Nipissing. Screw, tug and pass., Nipissing.
Mollie	Not issued		10	Paddle, tug, Nipissing.
Highland Belle		June 19	37	Screw, pass., Nipissing.
Elgin L. Lewis	40	June 19	50 38	Screw, pass., Nipissing.
Verva	Not issued.		55	Paddle, tug, Nipissing. Screw, pass., and tug, Lake Wanapitæ.
West arm		June 23	27	Screw, tug, Lake Nipissing.
Monarch	Not issued.	Tune 23	37 7	Paddle, tug, Lake Nipissing.
Hazel R				Screw, tug, Lake Nipissing. Screw, pass., Lake Nipissing.
Annie Laurie	Not issued.		3	Screw, yacht, Lake Nipissing.
Tadenac				Screw, tug, Trout Lake.
Grain Elevator No. 7		July 4		Screw, tug, Ottawa River. Screw, grain elevator Montreal Harbour.
Grain Elevator No. 17		July 4	215	Screw, grain elevator, Montreal Harbour.
Grain Elevator No. 18		July 4	214	Screw, grain elevator, Montreal Harbour.
Grain Elevator No. 13		July 6		Screw, grain elevator, Montreal Harbour. Screw, grain elevator Montreal Harbour.
St. Louis	J	July 14	40	Screw, tug, Ottawa River.
Beaver		Ance 6	41	Screw, tug, St. Lawrence River.
Roberval	lot issued.	rug. 0		Screw, freight, St. Lawrence River. Screw, tug, St. Lawrence River.
		_		occess, edg, be, immedice inver.
Total			5,647	
		ı	1	

LOUIS ARPIN,

Steamboat Inspector.

STEAM VESSELS not Inspected for the year ended 31st March, 1909.

MONTREAL DIVISION.

BOILERS AND MACHINERY.

N 6 N 1	Gross	Registered	REMARKS
Name of Vessel.	Tonnage.	Tonnage.	Why not Inspected and Class of Vessel.
	Tourinage.	- Tonnage.	Why not inspected and class of vesser.
White Squall	7	5	Not in commission.
Tit Willow	17	11	44
Sarto	18	11	44
St. Louis	29	20	
Annie C	6	4	"
Elsie	7	7	**
North River	14	7	
Hudson	45	37	"
Ruby	11	8	"
Bonenfant	21	12	14
Leon	15	12	46
Grain Elevator No. 1	165	102	i.e
Gain Elevator No. 4	188	118	44
Grain Elevator No. 5	80	47	i.
Grain Elevator No. 8	80	47	44
Grain Elevator No. 10	173	107	44
Grain Elevator No. 11	169	103	"
Honore	22	15	No application.
Mudpout	34	25	- 44
Bonito	17	12	и
Lyon C	19	13	44
Willie C	8	6	44
Monaco	10	6	46
Russell	76	45	44
Aid	25	15	44
Nokomis	25	7	и
W. P. Buckley	27	12	u
Maggie R. Mitchell	40	27	и
Quebec	108	60	и
Total	1,456	911	

WM. LAURIE, LOUIS ARPIN,

Steamboat Inspectors.

STEAM VESSELS Inspected for the Year ended 31st March, 1909.

SOREL DIVISION.

Name of Vessel. Number of Passengers allowed. Date Certificate Expires. Gross Tons. Class of Vessel and where Employed	aska.
Shamrock. Mar. 26. 236.73 Screw, attending buoys. Pierreville. 40 Apr. 16. 126.37 Paddle, pass. and freight, Sorel & Yam	
Shamrock. Mar. 26. 236.73 Screw, attending buoys. Pierreville. 40 Apr. 16. 126.37 Paddle, pass. and freight, Sorel & Yam	
Pierreville	
Pierreville	
Imperial	
F. Dupre	
Hiram Walker Apr 18 177 00 Screw freight, Montreal and Ste. Geney	ievre
Ethel. Apr. 20. 71.99 Screw, tug, St. Lawrence River. Alice. Apr. 20. 67.17 Screw, tug, St. Lawrence River.	
Alice	
Mathilda Apr. 20 144.00 Screw, tug, St. Lawrence River. Spray 15 Apr. 20 106.56 Screw, pass., and tug, Montreal and Qu Gertie Apr. 20 20.95 Screw, tug, Montreal Harbour.	ebec.
Gertie	
Laprairie 300 Apr. 21 599.75 Paddle, pass., Montreal and Laprairie Terrebonne 430 Apr. 21 663.00 Paddle, pass., Montreal and Sorel. St. Irenee 376 Apr. 21 2,094.00 Paddle, pass., Montreal and Chicoutin Murray Bay 415 Apr. 21 968.90 Paddle, pass., Montreal and Chicoutin Berthier 550 Apr. 21 933.77 Paddle, pass., Montreal and Three Riv Hervulus 444 Screw tur, Three Rivers Haphour	
St. Irenee	i.
Murray Bay 415 Apr. 21 968.90 Paddle, pass., Montreal and Chicoutin	ni.
Berthier	ers.
Hercule	
Prefontaine	al &
Quebec.	
Alaska	
Lucia	
Apr 23 25 70 Serew tug Montreal Harbour	
James Howden	
White Star 184 Apr. 24 624.14 Paddle, pass., Montreal and Quebec.	
De Levis	
Emilia	
Frontenac	e.
Rouville	uses,
Champlain	
Dredge No. 3 Not register'd Apr. 27 Government dredge	
Rival Apr. 28 125.00 Paddle, tug, Richelieu River.	
Hudson	c.
Florida	al &
Pierreville.	
Dredge No. 8	
Dredge No. 9. Not register'd Apr. 29. Government dredge, Dredge No. 2. Not register'd Apr. 30. Government dredge.	
Dredge No. 5	
Dredge No. 6 Not register'd Apr. 30 Government dredge.	
Carmelia May 2 62.72 Screw, tug, attending dredge. Portneuf Not register'd May 2	0
Cartier	dge.
Montcalm	dge.
La Canadienne	bec
Lac St Pierre Not register'd May 5	dao.
Jeanne D'Arc 40 May 6 104.00 Screw, ferry, Lachine and Cauchnawag	age.
Valeria 96 May 7 51.65 Serew, ferry, Sorel and Berthier.	
Jeanne D'Arc 40 May 6 104.00 Screw, ferry, Lachine and Cauchnawag Valeria 96 May 7 51.65 Screw, ferry, Sorel and Berthier. Willie C 8.00 Screw, attending dredge. Chateauguay Not issued 8.00 Screw, attending dredge. Registration not complete (dredge).	
Pontjac May 8 135 00 Spoon dredge	
Duke of York	
Pontiac. May 8 135.00 Spoon dredge. Duke of York May 9 144.00 Spoon dredge. Dredge No. 1 Not register'd May 9 Government dredge. Not served Not versiter'd Not versiter'	
Tim Doyle May 11. 58.00 Government, screw, Sorel Harbour.	
Jessie Hume May 11 58.00 Government, screw, Sorel Harbour. Tim Doyle May 11 55.00 Screw, attending dredge. Dredge No. 4 Not issued, Not registe'd Spoon dredge	

STEAM VESSELS Inspected for the Year ended 31st March, 1909.

SOREL DIVISION.

Name of Vessel.	Number of Passengers allowed.	Date Certificate Expires.	Gross Tons.	Class of Vessel and where Employed.
		1000		
		1909		
Verchères	Not register'd	May 12		Government, tug, St. Lawrence, Government dredge.
Hosannah	Not register a	May 14	89.00	Screw, tug, attending building of light-
				houses.
Larose	Not issued.		8.63 22.63	Screw, attending dredge. Screw, attending dredge.
Mary Laughlin		May 15		Government, serew, patrol yacht.
Alpha		May 16	20.00	Government, screw, attending building o lighthouses.
J. Morgan			19.00	Screw, attending dredge.
Adelard Beaupre	1.000	May 18	17.00 2,068.00	Screw, tug, Yamaska River. Paddle, pass., Montreal and Ste. Anne de
				Beaupre.
Jos. Paul		May 21	19.06 146.00	Screw, tug, Sorel Harbour. Screw, tug, Lake and coasting.
J. A. Paul	40	May 23	49.00	Screw, pass., Sorel.
Maria		May 25	31.00 18.00	Screw, attending dredge. Screw, attending dredge.
Montmorency	1,000	May 26	1,552.05	Paddle, pass., Montreal and Quebec.
Trois Rivieres	454	May 26	628.00	Paddle, pass., and Prescott. Screw, tug, attending dredge.
Prince Louis		May 27	23.00 28.00	Spoon dredge.
Prince Louis	Not issued.	Not register'd		Patrol yacht.
Prince Guy	658	May 28	261.00 4,282.00	Spoon dredge. Paddle, pass., Montreal and Quebec.
MontrealQuebecLady Grey	600	June 1	3,498.00	Paddle, pass., Montreal and Quebec.
Sorel	40	June 4	733.00 158.00	Twin screw, icebreaker. Paddle, ferry, Three Rivers and Nicolet
Glacial	40	June 18		Screw, ferry, Three Rivers and St. Angeles.
Victor			35.00 54.00	Screw, attending dredge. Screw, attending dredge.
Prince Willie	Register not			
Ferdinand	complete	July 2 July 3	76.39	Spoon dredge. Serew, pass., St. Antoine and Beloeil.
Cornwall	380	July 13	914.02	Paddle, pass., Montreal and Chambly.
Chicoutimi	Not issued.		992.00 40.00	Pleasure yacht.
Michael Davitt			28.00	Screw, tug, attending dredge.
St. Maurice		Aug. 7	45.00 94.00	Screw, pass., Grandes Piles and La Tuque. Twin screw, pass., Grandes Piles and La
Samson		Aug. 7	94.00	Tuque.
Ivan R	30	Aug. 8	66.00	Twin, screw, pass., Grandes Piles and La Tuque.
La Tuque	40	Aug. 18	110.00	Twin screw, pass., Grandes Files and I a
St. Louis	Not issued.		17.00	Screw, tug, Grandes Piles and La Tuque.
Alice	Not issued.			Serew, tug, Grandes Piles and La Tuque.
Radnor				Screw, tug, Grandes Piles and La Tuque. Public Works, alligator.
Annette	Not register'd	Aug 10		Twin screw, attending dredge,
Transcontinental	Not issued.	Ang 13	9,00	Serew, pass., La Tuque and Riviere au lait. Serew, pass., Almaville and Shawanigan.
Transcontinental Marie Louise Beatrice St. Maurice No. 3		Aug. 18	40.00	Paddle, tug, St. Maurice River.
St. Maurice No. 3 Blanford	Not register'd	Aug. 18	65.00	Twin serew, alligator, St. Maurice River. Paddle, tug, Three Rivers Harbour.
Radnor	Registration			
Arthur	not complete	Aug. 26	78.00	Paddle, tug, Sorel and Louiseville.
Capital	Registration	Sept. 2		
	not complete.	Sept. 11	22 00	Spoon dredge.
St. Maurice	Not register'd	Sept. 16	32.00	Screw, tug, attending dredge. Dredge, Public Works.
St. Maurice No. 2	Not register'd	Sept. 16		Paddle, alligator, St. Maurice River.

STEAM VESSELS Inspected for the year ended 31st March, 1909.

SOREL DIVISION

BOILERS AND MACHINERY.

Name of Vessel.	Number of Passengers allowed.	Date Certificate Expires.	Gross Tons.	Class of Vessel and where Employed.
		1909		
Florence	Not issued.		18.00	Twin screw, pass., Grandes Piles and La
St. Luc	Not issued.	Not register'd		Screw, pass., Batiscan and Ste. Genevieve.
Vermillion		Not register'd		Paddle, pass., Grandes Piles and La Tuque.
Maud	Not issued.		54.00	Paddle, tug, attending dredge.
Total,			\$27,927.33	

F. X. HAMELIN,
Steamboat Inspector.

STEAM VESSELS not Inspected for the year ended 31st March, 1909.

SOREL DIVISION

BOILERS AND MACHINERY.

Name of Vessel.	Gross	Registered	REMARKS
Name of Vessel.	Tonnage.	Tonnage.	Why not Inspected and Class of Vessel.
Hero	31.00		Screw, tug, removed out of district.
St. Roeli,	18.00		Serew, tug, no application.
Hamilton	938.00		Paddle, pass., laid up no application.
Chambly	535.00	474.00	Paddle, pass., laid up no application.
Dredge No. 6		Registration	
		not complete.	No application.
Total	1,522.00	1,261.00	

F. X. HAMELIN,
Steamboat Inspector.

STEAM VESSELS Inspected for the Year ended 31st March, 1909.

QUEBEC DIVISION.

				-
Name of Vessel.	Number of Passengers allowed.	Date Certificate Expires.	Gross Tons.	Class of Vessel and where Employed.
		1908		
		1908		
Natashquan	275	Apr. 4 1909	91	Screw, pass., Montreal and Gulf
Campana	300	Apr. 4	1,697	T. Screw, pass., Montreal and Pictou.
Gaspesian		Apr 15	490 126	Screw, pass, Montreal and Gaspe. Screw, tug, St. Lawrence and Great Lakes
Montmorency			28	Screw, Public Works, Quebec and Crane Isl.
Monitor			62 757	Screw, Public Works, Quebec & Crane Isl. Screw, pass., Montreal and Quebec.
Persia		May I	375	Screw, freight, Lakes and River.
FrontenacOrleansChampion	391	May 1	303 269	T. Screw, pass., Quebec and St. Romuald. Screw, pass., Quebec and Orleans.
Champion	142	May 1	482	Paddle, pass., Quebec and Berthier (en bas).
Iona Tadoussac	100	May 1	231 1,701	Screw, freight, Quebec and Chicago. Paddle, pass., Montreal and Chicoutimi.
J. H. Hackett		May 1	117	Screw, tug, Quebec and Great Lakes.
Challenger				Screw, Ottawa quarantine Station Quebec. Screw, tug, Quebec and Great Lakes.
J. G. Witherbee	52	Aug. 10	165	Screw, pass., R. Ouelle and Murray Bay.
J. G. Witherbee Lady Eileen Etoile	460 580	June 1	921 560	T. screw, pass., Gaspe and Campbellton. Paddle, pass., Montreal and St. Anne Beau-
				pre.
SouthAlice		May 1	349 402	Paddle, pass., ferry, Quebec and Levis. T. Screw, Ottawa quarantine station.
Lord Stratheona	36	May 13	495	T. Screw, pass., Montreal and foreign.
NorthRhoda	450	May 1		Paddle, pass, ferry, Quebec and Levis. Paddle, tug, Montreal and Father Point.
Restigouche		May 1	945	Screw, freight, Montreal and St. John, N.B
FlorenceBird	Not issued	May 8	117 280	Paddle, tug, Great Lakes & R. St. Lawrence Paddle, tug, Chicoutimi and Montreal.
St. Croix	550	May 16	505	Paddle, pass., Mont. & St. Anne Beaupre.
Glengarry		Nov. 30	732	Screw, freight Montreal Que. and Big Sodus
Diver		May 22	86	Screw, wrecking purposes Mont. & Gulf.
Woburn Peter Smith		May 25	1,550	Screw, freight, Mont. & foreign ports. Register not completed.
Denisa		June 5	38	Screw, tug, Quebec Harbour.
Belle Spray	38	June 15	82 21	Screw, tug, Quebec and Montreal. Screw, pass., Quebec Harbour.
Harold		June 7	7	Screw, tug, Lake Kiskisink.
Grace		June 10	9	Screw, pleasure yacht. Screw, tug, Lake Edward.
FernBlanche			2	Screw, pleasure yacht. Screw, tug, Lac au Sable.
Marlo		June 12	5	Screw, tug, Lac au Sable.
Ontaritze Ruth		June 13	18 9	Screw, tug, Iac St. Joseph. Screw, tug, pass., Lac St. Joseph.
Contest	Not issued		213	Not in commission.
Victoria	Not issued	June 18	51 427	Not in commission. Screw, pass., winter ferry Quebec & Levis.
Pilot Hope		June 22	19	Screw, tug, Quebec Harbour.
Johnnie H Foam		June 24	14 21	Screw, tug, Quebec Harbour. Screw, tug, Quebec Harbour.
St. Charles		June 30	23	Screw, tug, Quebec Harbour.
Ripple Wamponoag		July 1	15	Screw, ferry, River Ouelle. Screw, yacht, Quebec.
	complete	Tules 19	90	
Forest		July 12	26 11	Screw, tug, Saguenay River. Screw, tug, Saguenay River.
Marie Stella		July 12		Screw, tug, Saguenay River.
E. B. Eddy Ste. Anne		July 13	100	Screw, tug, Saguenay River. Paddle, ferry, Ste. Anne and Chicoutimi.
Aleyon	15	July 13	45	T. Screw, pass., River Chicoutimi.
Alcyon Marie Louise Storm King	32	July 13	99 108	Paddle, pass., Saguenay River. Screw, tug, attending dredges Public
				Works,

STEAM VESSELS Inspected for the Year ended 31st March, 1909.

QUEBEC DIVISION.

BOILERS AND MACHINERY.

Name of Vessel.	Number of Passengers allowed.	Date Certificate Expires.	Gross Tons.	Class of Vessel and where Employed.
		1909		
Arthur	6	July 14	15	Screw, pass., Roberval and St. Methode.
Nord		July 15	56	Screw, pass., Roberval and Peribonca.
Pikouagami	36	July 15	57	
Marie Alma				Screw, tug, Lake St. John.
Marie Louise				
St. Henric				Screw, pass., Lake St. John. Government dredge.
Le Colon				Paddle, tug, Lake St. John.
Peribonca				Paddle, tug, Lake St. John.
Roberval				Paddle, tug, Lake St. John.
Jack				Screw, tug, Montmagny.
Marie Josephine		Aug. 1	117	Screw, wrecking sch Montreal and Gulf.
Cuba		Aug. 1	931	Screw, freight, Oswego and Saguenay Riv.
Queen	450	Aug. 1		Screw, winter ferry, Quebec and Levis.
Amanda				Screw, tug, Quebec Harbour.
C. S. Parnell				Screw, tug, Quebec Harbour. Screw, pass., Megantic and Wobun.
Jubilee			23	
Macanamac			4	Screw, yacht, Lake Megantic.
White Wing			17	
Honkedorie			10	
Dot			10	Screw, tug, Lake St. Francis.
L'Ami		Laid up	16	
Dick				
Two Brothers		. May 1	. 23	
Bella	. 40	Sept. 11	43	
Frankie II	9.1	Sept. 11	. 17 . 35	
Aniou	Register not	Sept. II		
	complete			. Selen, Day deb charearb
Nellie, H		Sept. 13	. 8	Screw, pass., Gaspe Basin and Peninsula.
Premier				
	complete.			
Frank C. Batt	Not issued		. 33	Screw. tug, Gaspe.
Commodore Holliwell				Barachois.
Fearless				Pabos. Lac aux Saumons.
George W. Smith				Screw, tug, Metapadia, L.
Fraserville				Screw, tug, River du Loup.
Oneen	4.50	Oct 27	. 367	
Queen	. 450	Oct. 27	. 533	
Muriel				Screw, tug, Chicoutimi.
Kenogami		. Oct. 8	. 21	Screw, tug, Chicoutimi.
Escoumain				
St. Etienne	complete.	0 : 10	0.0	C Museum Paus
St. Etienne		Oct. 16	. 33	Screw, tug, Murray Bay. Screw, tug, Capucins.
Shirly		. Oct. 31	. 31	serew, tug, Capucius.
Total			. 20,576	3

J. SAMSON,

Steamboat Inspector.

STEAM VESSELS Inspected in Canada but Registered elsewhere for the year ended 31st March, 1909.

QUEBEC DIVISION.

BOILERS AND MACHINERY.

Name of Vessel.	Number of Passen- gers Allowed.	Date Certificate Expires.	Gross Tons.	Tonnage Dues and Inspection Fees. Paid.	Class of Vessel and where Employed.
King Edward	122	Apr. 3	355	28.40	Screw, pass., Montreal and Sydney.
Savoy	100	Apr. 16	348	27.84	Screw, pass., Montreal and Sydney.
Falken		May 1	94	7.52	Screw, whaler, Quebec and Gulf.
Theresa	· · · · · · · · · · · · · · · · · · ·	May 1	1,777		Screw, freight, Montreal and Foreign ports.
Thorsa		June 24	1,134		Screw, freight, Mont. and Foreign ports.
Triuidad	188	July 20	2,592	207.36	Screw, pass., Quebec and Foreign ports.
			for 1907	93.20	
Aranmore		Aug. 3	1,170		Screw, pass., Montreal and Foreign ports.
Carleton					Screw, freight, Montreal Lakes and Gulf.
Fornebo					Screw, freight, Montreal and Foreign ports.
Wacousta		Oct. 30	3,521		Screw, freight, Montreal and Foreign ports.
Total			17,239	458 32	

J. SAMSON,
Steamboat Inspector.

STEAM VESSELS not Inspected for the year ended 31st March, 1909.

QUEBEC DIVISION.

BOILERS AND MACHINERY.

Name of Vessel.	Gross	Registered	REMARKS
	Tonnage.	Tonnage.	Why not Inspected and Class of Vessel.
Activity Honfleur. St. Louis Metabetehouan. Mistassini. Total	22 19 30 235 306	13 20	Not in commission. Not in commission. Not in commission Not in commission.

J. SAMSON,
Steamboat Inspector.

STEAM VESSELS Inspected for the Year ended 31st March, 1909.

SOREL, MONTREAL AND QUEBEC DIVISION.

HULL INSPECTION.

				7
Name of Vessel.	Number of Passengers allowed.	Date Certificate Expires.	Gross Tons.	Class of Vessel and where Employed.
		1909		
Natashquan	275	Apr. 3	991	Screw, pass., Montreal and Natashquan.
Campana		Apr. 9	1,697	T. Screw, pass., Montreal and Pictou.
Gaspesian	100		490	
Ralph T. Holcomb			375	Screw, freight, Lakes and Rivers.
Iona			232	
Murray Bay St. Irenee		Apr. 16	969 2,158	
White Star	184	Apr. 17	629	
Imperial		Apr. 18	1,098	Paddle, pass., Montreal and Quebec.
Berthier		Apr. 18	934	Paddle, pass., Montreal and Three Rivers.
Terrebonne	430 300	Apr. 18 Apr. 20	636 600	Paddle, pass., Montreal and Chambly. Paddle, ferry, Montreal and Laprairie.
Valeria	40	Apr. 20	52	
J. A. Paul	40	Apr. 20	49	Paddle, pass., Montreal and Sorel.
Hudson	68	Apr. 28	158	Paddle, pass., and tug, Montreal and Que.
Spray Prefontaine	15	Apr. 21	107	Screw, pass., and tug, Quebec and Montreal.
Tadousac	38 490	Apr. 21 Apr. 23	899 1,052	T. Screw, pass., Montreal and Quebec. Paddle, pass., Montreal and Chicoutimi.
Champion	442	Apr. 24	482	Paddle, pass., Quebec & Berthier.
Frontenac	391	Apr. 24 Apr. 24	304	T. Screw, ferry, Quebec and St. Romuald.
Orleans	490	Apr. 24	269	Screw, ferry, Quebec and Orleans Island. Screw, pass., Montreal and Quebec.
South	150 450	Apr. 28 May 2	757 349	Paddle, ferry, Quebec and Levis.
North	450	May 4	289	Paddle, ferry, Quebec and Levis.
Princess	300	May 10	527	Paddle, ferry, Quebec and Levis. Paddle, pass., Montreal and Carillon.
Victoria Welshman	40 25	May 5	343	Screw, pass., Montreal and Pointe Fortune.
Ottawan	40	May 5 May 6	156 311	Screw, pass., Montreal and Ottawa. Screw, pass., Montreal and Ottawa.
Longueuil	300	May 6	385	Paddle, ferry, Montreal and Longueuil.
Boucherville	600	May 8	419	Paddle, ferry, Montreal and Boucherville.
Restigouche		May 7	945	T. Screw, pass., Montreal and foreign ports,
Prescott	658 454	May 15	4,282 1,107	Paddle, pass., Montreal and Quebec. Paddle, pass., Montreal and Prescott.
Rapids King	925	May 15	1,881	T. Screw, pass., Montreal and Prescott.
Beaupre	1,000	May 16	2,068	Paddle, pass., Montreal and Ste. Anne de
Trois Rivieres	1,000	May 16	1,552	Beaupre. Paddle, pass., Montreal and Three Rivers.
G. B. Greene	600	May 18	255	Paddle, pass., and tug, Aylmer and Lake
Banksin B	4 50	35 10	***	Deschenes,
Beatrice B	150 40	May 18	59 169	Screw, pass., Aylmer and Britannia. Screw, ferry, Ottawa and Gatineau Point.
Empress	800	May 18	678	Paddle, pass., Ottawa and Grenville.
Victoria	240	May 19	181	Screw, pass., Ottawa and Thurso.
Scotsman	22 40	May 19	265	Screw, pass., Montreal and Ottawa. Screw, pass., Montreal and Ottawa.
St. Laurent	508	May 19 May 19	247 546	Paddle, ferry, Montreal and St. Helens Ild.
Lady Eileen	460	May 20	417	T. Screw, pass., Campbellton and Gaspe
Valleyfield	430	May 20	417	T. Screw, ferry, Montreal and St. Helens
Duchess of York	635	May 20	678	Island. Paddle, pass., Montreal and Carillon.
Beauharnois		May 20	167	Paddle, pass., Montreal and Beauharnois.
Florida	40	May 20	201	T. Screw, pass., Montreal and Pierreville.
Alphonse Racine	40	May 21	121	Screw, tug, and pass., Montreal Harbor.
St. Peter	63 40	May 21	44 129	Screw, tug and pass, Montreal Harbour.
Courier	12	May 22	129	Screw, tug and pass., Montreal Harbour.
Aberdeen	40	May 22	87	Screw, tug and pass., Montreal Harbour.
Chateauguay		May 22	222	Paddle, pass., Montreal and Chateauguay.
Glacial		May 23 May 23	109 158	Screw, ferry, St. Angele and Three Rivers. Paddle pass Three Rivers and Nicolet
St. Croix		May 26	506	Paddle, pass., Three Rivers and Nicolet. Paddle, pass., Quebec and St. Croix.
Wobun		May 26	1,551	Screw, freight, Montreal and foreign ports.
Douglas H. Thomas St. Louis		May 27	29 428	Screw, pass., and tug, Halifax and coasting. Paddle, pass., ferry, Verdun & St. Catherine
Sc. Mulb.,	100	mady 24	428	radine, pass., lerry, verdun & St. Catherine

STEAM VESSELS Inspected for the Year ended 31st March, 1909. SOREL, MONTREAL AND QUEBEC DIVISION.

HULL INSPECTION

Name of Vessel.	Number of Passengers allowed.	III Date Certificate Expires.	Gross Tons.	Class of Vessel and where Employed.
		1909		
7	700		7.00	D. Idla man. Wantural and St. Anna da
Etorie		June 1	560	Paddle, pass., Montreal and St. Anne de Beaupre.
Quebec	600	June 6	3.498	Paddle, pass., Montreal and Quebec.
Pierreville	52	June 6 June 9		Paddle, pass., Louisville and Yamaska. Screw, pass., and tug, River Ouelle and Murray Bay.
Jeanne D'Arc		June 22	105	Screw, ferry, Lachine and Caughnawaga.
Brockville	550	June 22		T. Screw, pass., Montreal and Brockville. Paddle, pass., Montreal and Cornwall.
Filgate	133	June 23		Paddle, pass., Montreal and Cornwall.
Lady of the Lake	667	June 24	607	Paddle, pass., Newport and Magog.
Pocahontas	40	June 24	56	Screw, pass., Lake Massawipi.
Chaffey	40	June 26	42	Screw, ferry, Valleyfield and Lancaster.
Ferdinand	40	June 26		
RuthSpray	38	June 27 July 1	9 21	
St. Anne			100	Paddle, Chicoutimi and St. Anne.
Marie Louise	32	July 13	99	Paddle, pass., and tug, Saguenay River.
Nord	29	July 15	56	T. Screw, pass., Roberval and Peribonca.
Marie Alma	Not issued		52	Screw, Roberval and Peribonca.
Pikouagami			57	Stern wheel, Roberval and Peribonca.
Arthur		July 16		
St. Henri		July 16	101 45	T. Screw, pass., Chicoutimi and Les Terre Rompu.
Cornwall	380	July 20	714	Paddle, pass., Montreal and Quebec.
Contest	40	July 22 1908	274	Paddle, pass., not in commission.
Glengarry		1909	475	Screw, freight, Quebec and Big Sodus.
Cuba		Aug. 6	931	Screw, freight, Saguenay River and Oswego
St. Maurice Samson	40	Aug. 7	45 119	Screw, pass., Grandes Piles and La Tuque. T. Screw, pass., Grandes Piles and La Tuque.
Ivan R	30	Aug. 8	66	Screw, pass., Grandes Piles and La Tuque.
La Tuque	40	Aug. 8 Aug. 9	110	Screw pass. Grandes Piles and La Tuque.
Rose	Not issued			Screw, La Tuque and Riviere au lait. Screw, La Tuque and Riviere au lait. Screw, La Tuque and Riviere au lait.
North Star	Not issued			Screw, La Tuque and Riviere au lait.
Fabiola	Not issued			Screw, La Tuque and Riviere au lait.
Transcontinental	Not issued	Aug. 13	9	Screw, La Tuque and Riviere au lait. Screw, pass., Almaville and Shawenigan.
Jubilee		Aug. 28	25	Screw, pass., Megantic and Wobun.
Bella		Sept. 11		Paddle, ferry, Campbellton and Cross Point.
Otranto				Screw, pass., Bonaventure and Petit Ro- cher.
Nellie H. (gasoline)		Sept. 13	8	Screw, pass., Gaspe Basin.
John	10	Sept. 14	34	
Lotti Eva	Not issued		12 21	Screw, Cumberland and Buckingham. Paddle, Montebello and Alfred.
Agnes		Sept. 16		Screw, pass., Buckingham and N. D. de
	20		20	Salette.
Mildred	1	Sept. 16	1	Screw, pass., N. D. de Salette and High Falls.
Bout de l'ile		Sept. 17	15	Screw, pass., ferry, Calumet and L'Orignal.
Roberval			344	
Polaris		Oct. 15	533 427	Screw, pass., ferry, Quebec and Levis. Screw, pass., ferry, Quebec and Levis.
Queen		Oct. 16	367	Screw, pass., ferry, Quebec and Levis.
Scow ferry		May 22	52	Screw, pass., ferry, Quebec and Levis. Screw, Montreal Harbour.
G. T. D		June 5	285	Screw, pass., St. Lawrence R. and Guil.
Lord Stratheona		May 13 1908	495	T. Screw, pass., Montreal and foreign ports.
Rhoda	40	June 30	182	Paddle, pass., Montreal and River.
				PHILIPPE DUCLOS,

PHILIPPE DUCLOS,

Hull Inspector.

STEAM VESSELS Inspected in Canada but Registered elsewhere for the year ended 31st March, 1909.

SOREL, MONTREAL AND QUEBEC DIVISION.

HULL INSPECTION.

	~ -				
Name of Vessel.	Number of Passen- gers Allowed.	Date Certificate Expires.	Gross Tons.	Tonnage Dues and Inspection Fees. Paid.	Class of Vessel and where Employed.
		1909			
King Edward	122	Apr. 3	355	28.40	Screw, pass., Montreal and Sydney.
Savoy	100	Apr. 13	348	27.84	Screw, pass., Montreal and Sydney.
Carleton		Apr. 14	1,351		~
Fornebo		May 1	3,918		
Therese		May 4	1,777		Screw, freight, Montreal and Sydney.
Trold	• • • • • • • • • • • • • • • • • • • •	May 4	3,248		
Ockland		May 5	3,201		Screw, freight, Montreal and Sydney.
Dageid		May 8	1,253		Screw, freight, Montreal and Summerside.
Norfolk		May 14	3,775		Screw, freight, Montreal and Sydney.
Havso		May 30	1,921		Screw, freight, Montreal and Sydney.
Ocean		June 3	4,315		
Hermod:	• • • • • • • • • • • • • • • • • • • •	June 11	2,996		Screw, freight, Montreal and Sydney.
Unique			2,037	· · · · · · · · · · · · · · · · · · ·	Screw, freight, Montreal and Sydney.
Knon Prins Olavs		June 16	3,924		Screw, freight, Montreal and Sydney.
Fritzoe		June 18	3,954		Screw, freight, Montreal and Sydney.
Cruizer	40 3	June 25	380	30.40	Screw, pass., Montreal and coasting.
Thorsa		June 23	1,150		Screw, freight, Montreal and Sydney.
Yioko		,	10		Screw, pass., Derby and L Memphremagog.
Hermes	· · · · · · · · · · · · · · · · · · ·	June 17	3,848 ·		Screw, freight, Montreal and Sydney.
Trinidad		June 20	2,592	207.36	Screw, pass., Quebec and for- eign ports.
Bauta			732		Screw, freight, Montreal and Sydney.
Sverre			3,565		Screw, freight, Montreal and Sydney.
Ulabrand			2,011		Screw, freight, Montreal and Sydney.
Aranmore		Aug. 5	1,170		Screw, pass., Montreal and foreign ports.
Wacousta	· · · · · · · · · · · · · · · · · · ·	Det. 30	3,521		Screw, freight, Montreal and Canadian ports.

PHILIPPE DUCLOS,

Hull Inspector.

STEAM VESSELS Inspected for the year ended 31st March, 1909.

NOVA SCOTIA DIVISION.

Name of Vessel.	Number of Passengers allowed.	Date Certificate Expires.	Gross Tons.	Class of Vessel and where Employed.
		1909		
Seacrest		Apr. 6	18.01	Screw, fishing, coasting.
Bonavista	50	Apr. 2	1,306.33	Screw, pass., coasting.
Wasis		Apr. 6	1,450.78 480.47	Screw, freight, coasting.
Wasis		Apr. 6	38.14	Serew, freight, coasting. Serew, fishing, coasting.
Wanda				Screw, freight, coasting.
Nereid		Apr 9		Screw, fishing, coasting.
Prince Albert	160	Apr. 9	126.73	Screw, pass., coasting.
Prince Albert	39	Apr. 9	47.58	Screw, pass., coasting.
121 1001	99	Арт. 9	154.43	Screw, pass., coasting.
Edna R			49.66 80.06	Screw, freight, coasting. Screw, pass., coasting.
Percy Cann	100	Apr. 15	210.57	Screw, pass., coasting.
Anita			26.50	Screw, freight, coasting.
Harlaw	68	Apr. 22	451.36	Screw, pass., coasting.
Dartmouth	600	Apr. 23	311.23	Paddle, ferry, Halifax Harbour.
Amelia	48	Apr. 25	356.54	Screw, pass., coasting.
Amphitrite		Apr. 23	149.45	Screw, freight, coasting.
City of Ghent	50	Apr. 22	198.64 134.59	
Coban	22	Apr. 20		Screw, freight, foreign.
John Irwin			302.65	Screw, freight, coasting.
Grace			24.18	Screw, freight, coasting.
Cape Breton			1,764.19	Screw, freight, coasting.
Kilkeel			252.27	Screw, freight, coasting.
La Have	20		49.27 49.11	Screw, tug, coasting. Screw, pass., coasting.
Hiawatha	39	May 11	9.26	Screw, tug, coasting.
Mary Jane		May 11	25.86	Screw, freight, coasting.
Mary Jane	25	May 11	35.92	Screw, freight and pass., coasting.
Marion	370	May 13	478.79	Paddle, pass., Sydney and Mulgrave.
LOME			54.27	Screw, tug, coasting.
Fairy	100	May 13	16.06 153.93	Screw, tug, coasting. Screw, pass., coasting.
Weymouth	190	May 14	57.69	Screw, pass., coasting.
Peerless	360	May 14	94.27	Screw, pass., coasting.
C. M. Winch		May 14	87.72	Screw, tug, coasting.
Amethyst				Screw, freight, foreign.
Salvor			44.93 75.11	Screw, Lighter Halifax Harbour.
Shannon		May 15	43.94	Screw, tug, coasting. Screw, pass., coasting.
Halifax		Apr. 23	1,874.88	Screw, pass., foreign.
Goliah	15	May 15	146.83	Screw, pass., and tug coasting.
F. W. Robling		Apr., 19,	161.97	Screw, pass., and tug, coasting.
Chignecto		May 29	85.79	
Harland	300	May 28	44.81	Screw, pass., coasting. Screw, tug, coasting.
Alice Maud Alfreda Island Gem Ludovica		May 30	15.37.	Screw, fishing, coasting.
Island Gem		May 30	15.62	Screw, fishing, coasting.
Ludovica		May 30	16.72	Screw, fishing, coasting.
DOSTOIL	990	Julie 12		Screw, pass., foreign.
Markland			21.92	Screw, pass., coasting. Screw, tug, coasting.
Marina		June 12	72.23	Screw, freight, coasting.
Coastguard	600	June 16	578.48	Screw, ferry, Halifax Harbour.
A. C. Whitney		June 17	62.67	Screw tug coasting.
A. C. Whitney Bessie and Harry A. W. Perry Chester		June 18	22.49	Screw, water boat, Halifax Harbour.
A. W. Perry	100	June 9	1,601.19	Screw, pass, coasting.
Chester		June 25	79.50 56.56	Screw, tug, coasting.
Parrsboro		June 25		Screw, tug, coasting. Screw, tug, coasting.
Evangeline		June 25	13.86	line, con contract
Avon	90	June 25	64.66	
AvonFalmouth		June 25	43.08	Screw, tug. coasting.
Diamond		June 25	22.65	Screw, tug, coasting.

STEAM VESSELS Inspected for the Year ended 31st March, 1909

NOVA SCOTIA DIVISION.

. 					
Name of Vessel.	Number of Passengers allowed.			Gross Tons	. Class of Vessel and where Employed.
			1909		1
241111 77		1 -			- la
Millie K		June	e 25	19.85	
SusiePastime		June	e 26 20	26.83 67.71	
Acadia	40	July	29	74.21	
Acadia Pekin	10	July	4	84.91	
Ida Lue	39	July	8	44.51	
Glencoe	25	July	9	32.21	Screw, pass., Annapolis and Granville.
Moto	50	July	9	15.04	Screw, pass., Digby and Annapolis.
Dawson		. 11137	- 11	37 25	
Mascotte	39	July	13	35.40	
Daphne	29	July	13	11.21	
Trusty	39	July	13	57.60	
Mersey Cygnet	20	July	14	41.62 11.23	
Oneita		July	15	14.96	
D. D. Mann	30	July	16	130.41	Screw, pass., Lockport and Railway ter-
	00	July	101111	200.41	minus.
Oyama	39	July	16	44.25	Screw, pass., Barrington and Cape Island.
Annie		July	18	42.12	Screw, water boat, Halifax Harbour.
Water witch		July	30	90.38	Screw, water boat, Halifax Harbour.
Alexandra		May	13	33.67	Screw, tug, Sydney Harbour.
Canada		Apr.	21	704.29	Screw, pass and freight coasting.
Isaac N. Veasey		Aug.	4	88.96	Screw, fishing, coasting.
Isaac N. Veasey	300	Aug.	5	106.80 18.63	Screw, pass., Sydney and Bras d'Or Lakes.
Bolunda	30	Aug.	6	29.80	Screw, tug, Sydney Harbour. Screw, pass., Mira River.
BolundaVesta	55	Aug.	6	9.21	Screw, fishing, Mira River.
Mairetta		Aug.	6	7.04	Screw, fishing, Mira River.
Eleanor M. Cates		Aug.	7	58.81	Screw, tug, coasting.
Louisburg		May	29	1,815.60	Screw, freight, foreign.
Nelson		Aug.	7	64.34	Screw, tug, coasting.
Merrimac		Aug.	8	85.90	Screw, tug, coasting.
Gladiator		Aug.	8	70.40	Screw, tug, coasting.
Blue HillOlive	94	Aug.	8	195.83 35.49	Screw, pass., Baddeck and Lake ports. Screw, tug, coasting.
Malcolm Cann	86	Ang.	10	211.81	Screw, rug, coasting.
John L. Cann	100	Aug.	10	165.55	Screw, pass., coasting. Screw, pass., coasting.
Malcolm Cann	100	Aug.	11	132.11	Screw, pass., Mulgrave and Sydney.
		1	908		, , , , , , , , , , , , , , , , , , , ,
F. L. M. Paint	85 1	Nov.	11	88.18	Screw, pass., Mulgrave and ports Strait of Canso.
		1	909		of Canso.
Miner		Aug.	11	49.06	Screw, tug, coasting.
Alpha	· · · · · · ·	Aug.	15	61.20	Screw, tug, coasting.
Gambrinus	4	Δ 11 ce	26	28.63	Screw, Lighter, Halifax Harbour.
Commodore	· · · · · · · · · · · · · · · · · · ·	Aug.	26	12.84	Screw, Lighter, Nalifax Harbour.
Atlantic	· · · · · · · · · ·	Aug.	29		Screw, freight, coasting.
Collector	S	lag.	8		Screw, tug, coasting. Screw, Lighter, Halifax Harbour.
Collector	. 86 8	Sent.	9		Screw, pass., coasting.
					Screw, tug, coasting.
Senlac	100 S	Sept.	14		Screw, pass., coasting.
Cabot	S	Sept.	14	465.02	Screw, freight, coasting.
King Edward	A	luor 2	31	379.59	Dipper dredge.
Yarmouth	450	Jet.	8	1,451.92	Screw, pass., foreign.
Westport III	20.	ot.	8	26.49	Screw, tug, coasting.
Westport III	39 (oct.	99		Screw, pass., coasting. Screw, tug, coasting.
Bridgewater	C)et 9	27		Screw, tug, coasting. Screw, freight coasting.
Fred L. M. Paint	85 A	lug. 1	11		Screw, pass., Mulgrave and Strait of Canso.
Mahana	85 A 39 C	et. 1	6	126.70	Screw, pass., coasting.
Lottie and Marguerite		ury j			
Keremeos	J	uly 1	16	8.07	Screw, fishing, coasting. Screw, fishing, coasting.
Halifax	255 N	lov. 2	27	330.42 (Paddle, ferry, Halifax, Harbour.

STEAM VESSELS Inspected for the year ended March 31st, 1909.

NOVA SCOTIA DIVISION.

BOILERS AND MACHINERY.

Name of Vessel.	Number of Passengers allowed.	Date Certificates Expires.	Gross Tons.	Class of Vessel and where employed.
Rosemary Ralph E. S. Kathleen Mable K. Lady Sybil. Anticosti II. Mersey. Samson John Hancock. Harlaw Liberty Wobun City of Ghent Margaret Enterprise Defiance Bonavista John Irwin	100 20 39 39 60 40 39	Expires. 1909 Nov. 28 Nov. 28 Nov. 28 Nov. 28 Pec. 2 Dec. 2 Dec. 10 July 9 1910 Feb. 27. Feb. 21 Mar. 10 Mar. 10 Mar. 12 Mar. 17 Mar. 17 Mar. 10 Mar. 18	41.26 27.82 62.50 10.34 676.25 34.53 41.62 111.43 43.46 451.36 96.21 1,551.12 198.64 194.62 23.50 37.59 1,306.33 302.65	Screw, fishing, coasting. Screw, fishing, coasting. Screw, fishing, coasting. Screw, fishing, coasting. Screw, pass., coasting. Screw, fishing coasting. Screw, fishing coasting. Screw, pass., La Have and adjacent ports. Screw, pass., Annapolis and Granville ferry. Screw, pass., and freight coasting. Screw, freight, coasting. Screw, pass., and freight coasting. Screw, pass and freight, coasting. Screw, fishing, coasting. Screw, fishing, coasting. Screw, pass., and freight coasting. Screw, pass., and freight coasting. Screw, fishing, coasting. Screw, pass., and freight coasting. Screw, pass., and freight coasting.
Kilkeel	160		252.27 126.73 36,624.07	Screw, freight, coasting. Screw, pass and freight, coasting.

J. P. ESDAILE,

Steamboat Inspector.

STEAM VESSELS Inspected in Canada but Registered clsewhere for the year ended 31st March, 1909.

NOVA SCOTIA DIVISION.

BOILERS AND MACHINERY.

Name of Vessel.	Number of Passen- gers Allowed.	Date Certificate Expires.	Gross Tons.	Tonnage Dues and Inspection Fees, Paid.	Class of Vessel and where Employed.
		1909			
Prince, George Prince Rupert Prince Arthur Dominion Catalone Bornu Garibaldi Brownfield St. Pierre Miquelon Pors Annetta Venetia Annelia Bella Rosalind Tanke Sobo Bruce Felix Dahome Scotsman Ocamo Dacapo Oruro Ester Kamfjord Boston Sokoto Amanda Bornu	600 600 96 12 112 12 12 160 112 300 70 76 100	Apr. 29. Apr. 21. Apr. 23. Apr. 25. May 4. May 5. June 3. June 22. June 9. June 10. June 3. July 7. July 25. Aug. 4. Aug. 5. Aug. 18. Aug. 24. Aug. 27. Sept. 11. Aug. 5. Oct. 22.	1,158.44 2,014.17 4,021.17 3,788.37 768.60 2,385.67 844.95 579.23 1,293.52 2,987.07 1,271.21	92.64 163.28 259.04 67.60 103.52 238.96 101.68 101.76 205.44 292.16 92.40 11.28 146.16 153.52	Screw, pass., foreign. Screw, pass, foreign. Screw, pass, foreign. Screw, freight, foreign. Screw, freight, foreign. Screw, freight, coasting. Screw, freight, foreign. Screw, freight, foreign. Screw, freight coasting. Screw, pass., foreign. Screw, freight and pass., foreign. Screw, freight and pass., foreign. Screw, freight, coasting. Screw, freight, and pass., foreign. Screw, freight and pass., foreign.
Prince Arthur	600	Mar. 30	2,041.44	163.28	Screw, freight and pass., for- eign.
Total			56,740.82	3,246.96	

J. P. ESDAILE,

Steamboat Inspector

STEAM VESSELS not Inspected for the year ended 31st March, 1909.

NOVA SCOTIA DIVISION.

BOILERS AND MACHINERY.

Name of Vessel.	Gross Tonnage.	Registered Tonnage.	REMARKS Why not Inspected and Class of Vessel.
Robbie Burns George L Lenore Ethel Jean Ald Vulcan Meadow Flower Star Elsie Yuba Highland Mary Amherst	15.23 47.06 98.55 18.40 6.56 6.07 22.14	41.53 5.43 32.68 67.02 12.52 4.46 4.13 15.06 6.01 50.17	Laid up. Laid up. Laid up. Laid up. Out of district. Laid up.
Total	587.30	405,50	

J. P. ESDAILE,

Steamboat Inspector.

STEAM VESSELS Inspected for the year ended March 31st, 1909.

NOVA SCOTIA DIVISION.

HULL INSPECTION.

Name of Vessel.	Number of Passengers allowed.	Date Certificates Expires.	Gross Tons. Class of Vessel and where employed.
		1909	
Markland	20	Y 10	OI OO G
Chebucto	600	June 12	21.92 Screw, pass., Yarmouth Harbour.
A. W. Perry	300	June 17 June 23	578.48 Screw, pass., Halifax Harbour. 1,601.19 Screw, pass., foreign.
Avon	100		
Evangeline (not issued)	120		69.18 Screw, pass., coasting.
Ida Lue	39	July 8	44.51 Screw, pass., Weymouth and Sandy Cove.
Glencoe	25	July 9	32.21 Screw, pass., Annapolis and Granville.
George L	61	July 9	61.56 Screw, pass., Digby Basin.
Moto	50	July 9	15.04 Screw, pass., Digby Basin.
Trusty	200	July 13	57.60 Screw, pass., La Have River.
Daphne	29 39	July 13 July 14	11.21 Screw, pass., La Have River.
Mersey	20	July 14	35.40 Screw, pass., Lunenburg Coasting. 41.62 Screw, pass., and tug, Liverpool River.
D. D. Mann	39	July 16	130.41 Screw, pass., Lockeport Railway terminus.
Oyama	39	July 16	130.41 Screw, pass., Lockeport Railway terminus. 44.25 Screw, pass., Barrington and coasting.
Acadia	45	July 20	74.26 Screw, pass., and tug, coasting.
Pawnee	300	Aug. 4	106.80 Screw, pass., Sydney and North Sydney.
Volunda	39	Aug. 6	29.80 Screw, pass., Mira River.
Louisburg Sea Bird (not issued)		Aug. 7	1,815.60 Screw, freight, foreign.
Merrimac	39 13	Aug. 7	41.28 Screw, pass., and tug, coasting.
Blue Hill	94	Aug. 8	85.80 Screw, pass, and tug, Sydney and coasting, 195.83 Screw, pass., Baddeck and Bras d'or Lakes.
Malcolm Cann	85	Aug. 10	195.83 Screw, pass., Baddeck and Bras d'or Lakes. 211.81 Screw, pass., Straits of Canso and coast-
		10	ing.
John L. Cann	100	Aug. 10	165.55 Screw, pass., Straits of Canso and coasting.
F. M. L. Paint	88	Aug. 10	88.18 Screw., pass., Straits of Canso and coasting.
Richmond	100	Aug. 11	162.30 Screw, pass., Mulgrave Bras d'or Lakes.
Olive		Aug. 11	35.49 Screw, pass., Canso and coasting
Scotia	86	Sept. 9	376.09 Screw, pass., coasting.
TogoSenlac	40	Sept. 9	97.31 Screw, pass., and tug coasting.
Cabot	100	Sept. 14	1,010.74 Screw, pass. and freight.
Bonavista	50	Apr. 2	465.02 Screw, freight, coasting. 1,306.23 Screw, pass., and freight, coasting.
Cacouna		Apr 2	1,450.78 Screw, freight, coasting.
John Irwin		Apr. 3	302.65 Screw, freight, coasting.
wasis		Apr. 6	480.47 Screw, freight, coasting.
City of Ghent	50	Apr. 22	210.57 Screw, pass, and freight, coasting.
Harlaw. Coban.	68	Apr. 22	302.65 Screw, pass. and freight, coasting.
Cape Breton		Apr. 22	1,063.30 Screw, freight, foreign. 1,764.52 Screw, freight, foreign.
Dartmouth	975	Apr. 22	1,764.52 Screw, freight, foreign. 311.23 Paddle, pass., Halifax Harbour.
Amelia		Apr. 24	311.23 Paddle, pass., Halifax Harbour. [356.54 Screw, pass, and freight, coasting.
Magdalen		Apr. 24	134.59 Screw, pass, and freight, coasting.
Dufferin	100	Apr. 25	311.00 Screw, pass, and freight, coasting.
Prince Albert	160	Apr. 28	127.73 Screw, pass, and freight, coasting.
Percy CannLa Tour	35	Apr. 28	80.06 Screw, pass, and frieght, coasting.
Hiawatha		Apr. 29	154.43 Screw, pass. and freight, coasting.
May Queen		May 11 May 11	49.19 Screw, pass., Pictou Harbour. 35.92 Screw, pass., Pictou Harbour.
Marion		May 13	35.92 Screw, pass., Pictou Harbour. 478.49 Paddle, pass., coasting.
Weymouth		May 13	153.93 Screw, pass., coasting.
Peerless	300	May 14	94.27 Screw, pass., Sydney and North Sydney.
Hygeia		May 14	57.69 Screw, pass., Sydney and North Sydney.
Killkeel		May 16	252.27 Screw, freight, coasting.
Chignecto	20	May 18	1,357.26 Screw, freight, coasting.
Mikado	39 H 17 H	May 21 May 22	85.79 Screw, pass. and tug, coasting. 43.94 Screw, pass., Halifax Harbour.
Goliath	15	May 23	
F. W. Roebling	35 I	May 26	146.83 Screw, pass., and tug, coasting. 161.07 Screw, pass., and tug, coasting.
Halifax	500 I	May 22	1,874.88 Screw, pass., foreign.
Gertrude M	39 1	May 28	47.58 Screw, pass, and freight, coasting.
Harland	39 N	May 29	351.94 T. Screw, pass., coasting.

STEAM VESSELS Inspected for the year ended March 31st, 1909.

NOVA SCOTIA DIVISION.

HULL INSPECTION.

Name of Vessel.	Number of Passengers allowed.	Date Certificates Expires.	Gross Tons.	Class of Vessel and where employed.
		1909		
Boston	550	June 12	1.694.50	Screw, pass., foreign.
Yarmouth	450	Oct. 8	1,452.92	Serew, pass, and freight, foreign.
Westport III	148	Oct. 8	140.51	Screw, pass., coasting.
Mahone		Oet. 15	126.70	Screw, pass., Halifax and coasting.
Halifax	260	Nov. 28	339.42	Paddle, pass., Halifax Harbour.
Lady Sybil	100	Dec. 2	676.25	Screw, pass., foreign.
*		1908		
Samson	39	Dec. 10	111.43	Screw, pass., and tug, coasting
		1909		
Samson	39	Dec. 9	111.43	Screw, pass. and tug, coasting.
John Hancock		July 9	43.46	Screw, pass., Annapolis and Granville.
		1910		
Harlaw	60	Feb. 27	451.36	Screw, pass., and freight, coasting.
Margaret	39	Mar. 12	194.62	Screw, pass., and freight, coasting.
City of Ghent	40	Mar. 10	198.91	Screw, pass., and freight, coasting.
Bonavista	65	Mar. 12	1,306.33	Screw, pass., and freight, foreign.
Wobun		Mar. 27	1,551.12	Screw, freight, coasting.

C. W. SEELEY,

Hull Inspector.

STEAM VESSELS Inspected in Canada but Registered elsewhere for the year ended 31st March, 1909.

NOVA SCOTIA DIVISION.

HULL INSPECTION.

Name of Vessel.	Number of Passen- gers Allowed.	Date Certificate Expires.	Gross Tons.	Tonnage Dues and Inspection Fees. Paid.	Class of Vessel and where Employed.
		1909			
Renwick Bornu Catalone Dominion Garabaldi Broomfield Prince Rupert Prince George Prince Arthur Pois St. Pierre Miquelon Annetta Amelia Bella Rosalind Venetta Tranke Sobo Bruce Felix Dahome Scotsman	100 600 600 600 12 12 12 160 112 102 290	Apr. 20	664.18 3,237.77 3,788.37 4,021.17 786.60 2,385.67 1,158.43 2,040.14 2,041.14 579.23 844.95 1,293.52 1,271.21 1,772.44 2,567.70 2,987.05 749.75 3,652.44 1,154.59 1,857.29 2,469.74 140.67.	92.64 163.20 163.28 67.60 103.52 101.68 101.76 205.44 238.96 292.16 92.40	Screw, pass., foreign. Screw, freight, coasting. Screw, pass., foreign. Screw, pass., foreign. Screw, pass., foreign. Screw, freight, coasting. Screw, pass., foreign. Screw, togath, coasting. Screw, togath, coasting. Screw, tug and pass., coast.
Decapo Oruro Ocamo Ester Kamfjord Amanda Boson Sokoto	100 75 20 50	Sept. 18 Sept. 10 Oct. 22 Oct. 23 Nov. 4 Dec. 2 Dec. 24	724.84 1,909.07 1,826.54. 2,651.40 634.39. 1,170.11 1,168.05 3,091.92	153.52 146.16 	ing. Screw, freight, coasting. Screw, pass., foreign. Screw, pass., foreign. Screw, freight, coastwise. Screw, freight, coastwise. Screw, pass., foreign. Screw, pass., foreign.
Bornu Prince Arthur		1909 Mar. 26 Mar. 31	3,237.77 2,041.44		Screw, pass., foreign. Screw, pass., foreign.

C. W. SEELEY,

Hull Inspector.

STEAM VESSELS Inspected for the year ended March 31st, 1909.

NEW BRUNSWICK AND PRINCE EDWARD ISLAND DIVISION.

	Number of	Date		
Name of Vessel.	Passengers allowed.	Certificates Expires.	Gross Tons.	Class of Vessel and where employed.
		1000		
		1909		
Hercules		Apr. 9	87.11	Screw, tug, St. John R. and Harbour.
Champlain	391	Apr. 10	392.46 158.20	Screw, pass., St. John R. and Harbour. Paddle, tug, St. John R. and Harbour.
Admiral		Apr. 11	209.31	Paddle, tug. St. John R. and Harbour,
Hero		Apr. 14	127.63	Paddle, tug. St. John R. and Harbour.
Fred Glasier		Apr. 10	10.39	Screw, tug, St. John R. and Harbour, Screw, tug and pass., St. John River.
Flushing		Apr. 10	177.65 12.00	Screw, tug and pass., St. John River.
Kingsville		Apr. 11	36.59	Screw, tug, coasting.
Majestic Nereid	372	Apr. 10	274.63	Screw pass St. John River.
Nereid	• • • • • • • • • • • • • • • • • • • •	Apr. 13	30.03 74.89	Serew, tug, St. John R. and Harbour. Screw, tug, St. John R. and Harbour.
Wm. H. Murray		Apr. 13	34.05	Screw, tug, St. John R. and Harbour,
Elaine	442	Apr. 15	272.08	Screw, pass., St. John River.
Serena E		Apr. 14	24.94	Screw, tug, St. John River.
Clayton			42.62 182.88	Screw, tug, St. John River. Stern wheel, pass., St. John River.
Hampton Harbinger	203	Apr. 15	108.50	Screw, freight, coasting.
Hampstead		Apr. 15	234.52	Screw, freight, St., John River.
Maggie Miller		Apr. 18	104.66	Paddle, ferry, Kennebecasis River.
Victoria	802	Apr. 21	1,007.93 55.75	Paddle, pass., St. John River. Screw, tug, St. John River.
Brunswick		Apr. 21	184.27	Screw, pass., coasting.
Ruby L		Apr. 23	118.85	Screw, pass., coasting.
Sincennes	489	Apr. 23	228.42 190.14	Paddle, pass St. John River. Paddle, tug, St. John River.
Lillie		Apr. 25	71.64	Screw, tug, coasting.
Wilfred C		Apr. 29	99.26	Screw, pass., coasting,
Kennebecasis	10	May 1	9.55	Cable fast to each shore, Kennebecasis
Eldred		May 9	25.31	River. Screw, tug, St. John River.
G. K. King		May 9	45.48	Sercw, tug, St. John River.
May Queen		May 11	539.10	Paddle, pass., St. John River.
ArcolaScionda		May 18	2,598.82 77.60	Screw, freight, coasting. Screw, pleasure yacht, coasting.
Clymene		May 18	10.39	Screw, pleasure yacht, St. John Riyer.
G. D. Hunter		May 23	67.97	Screw, tug, St. John River.
James Holtby George L		May 21	31.21 61.06	Screw, tug, St. John River.
St. Nicholas	40	July 20	62.20	Screw, tug, coasting. Screw, tug and pass., coasting.
Granville	40	May 21	133.74	Screw, freight and pass., coasting.
Martillo		May 30	33.68	Screw, tug, St. John River.
Winnie		June 1 June 2	25.61 88.02	Screw, tug, St. John River. Screw, lighter and tug, coasting.
Quiddy		June 2	30.59	Paddle, St. John River.
Captain		May 9	68.43	Screw, tug. St. John River.
Western Extension Montague Enterprise	40	June 3 June 8	424.89 129.55	Paddle, ferry, St. John Harbour. Paddle, ferry, Georgetown and Montague.
Enterprise	100	June 8	210.57	Screw, pass., coasting.
Pioneer		June 8	15.27	Screw, tug, Morell River, P.E.1.
Fred M. Batt		June 8	59.90 54.40	Screw, tug, coasting, P.E.I. Screw, tug, coasting.
T. A. Stewart		June 10	35.94	T. Screw, tug, coasting.
Wm. Aitken	25	June 10	74.89	Screw, tug and pass., coasting.
Gipsy		June 12	16.70	Screw, tug and pass., coasting.
Bedique	35	June 12	50.45 35.11	Screw, ferry, Summerside Harbour. Paddle, tug, Richibucto River.
Marion Irving			40.64	Screw, tug, Buctouche River.
Dream			44.51	Screw, yacht, St. John River.
Victoria			67.65 3.66	Screw, tug and pass., St. Croix River. Screw, yacht, St. John River.
Annie Currier				Screw, tug, St. John River.
Eva Johnson		June 25	15.77	Screw, tug, St. John River.
Randolph		June 26	8.71	T. Screw, tug, St. John River.

STEAM VESSELS Inspected for the year ended March 31st, 1909.

NEW BRUNSWICK AND PRINCE EDWARD ISLAND DIVISION.

Name of Vessel.	Number of Passengers allowed.	Date Certificates Expires.	Gross Tons.	Class of Vessel and where employed.
		1909		
Peri		June 26	11.77	Screw, tug, St. John River.
Latona		June 26	22.68	T. Screw, tug, St. John River.
Ernest		June 26	12.58	Screw, tug, St. John River.
Smith Brothers		June 26	13.44	Screw, tug, St. John River.
Allan Sewell			11.59	Screw, tug, St. John River.
Springhill Help		June 30	189.05	Screw, tug, coasting.
Success		July 7 July 9	146.14 20.54	Screw, tug, coasting. Paddle, tug, Miramichi River.
Alexandra		July 9	200.72	Screw, pass., Miramichi River.
8t. Kilda		July 10	55.64	Paddle, tug, Miramichi River.
R. R. Call		July 10	23.16	Screw, tug and pass., Miramichi River.
Edith		July 10	21.55	Screw, tug and pass., Miramichi River.
Mary O'Neil		July 11	28.92	Screw, tug and pass., Miramichi River.
St. Andrew Sarcella		July 11	76.64 21.86	Screw, tug and pass., Miramichi River. Screw, tug and pass., Miramichi River.
Gray Loggie, dredge		July 11	99.20	Dredge, Miramichi River.
Rex		July 13	59.90	Paddle, tug, Miramichi River.
Bt. George		July 13	277.78	Paddle, tug and pass., Miramichi River.
Miramichi		July 13	75.18	Screw, pass., Miramichi River.
Arthur		July 13	4.99	Screw, yacht, Miramichi River.
wenonah		July 14	16.52	Screw, tug, Miramichi River.
ames Neilson		July 15 July 15	9.02 3 0.50	Screw, yacht, Miramichi River. Screw, tug, Miramichi River.
Sybella H		July 15	70.68	Paddle, ferry, Miramichi River.
Vm. M		Inlv 16	29.11	Screw, tug, Miramichi River.
Jazzid Ditabio		T.,1., 10	25.27	Screw, tug, Miramichi River.
Dorothy N		July 16	45.95	T. Screw and pass., Miramichi River.
ady Dufferin		July 16	47.48	Paddle, ferry, Miramichi River.
Dorothy N. ady Dufferin. Loyalist. Laura		July 16	17.57 13.55	Paddle, tug, Miramichi River.
rene:		July 16	10.29	Screw, tug, Miramichi River. Screw, tug, Miramichi iRver.
. Howard		July 16	16.38	Screw, tug, Miramichi River.
Bessie		July 16	5.18	Screw, fish boat, Miramichi River.
darshall W		July 17	5.52	Screw, tug, Miramichi River.
Frederick A		July 20	31.11	Screw, tug, St. John River.
Veptune St. Lawrence		July 21	71.15	Screw, tug and pass., St. John Harbour
Vyanza		July 28 July 28	50.82 83.21	Screw, tug, coasting, New Brunswick. Screw, tug and pass., New Brunswick.
Beaver		July 28	84.73	Screw, tug and pass., New Brunswick.
Torence		July 31	19.63	Scerw, ferry, Restigouche River.
st. Isidore		July 30	141.75	Paddle, tug, Restigouche River.
mperator		July 30	70.50	Screw, tug, coasting.
Victor		Aug. 3	45.51	Paddle, tug, Restigouche River.
hristina		Aug. 3	50.54 57.05	Paddle, tug, Restigouche River.
ord Wolsley		Aug. 5	72.91	Paddle, tug, Restigouche River.
entreville		Aug. 6	59.71	Screw, tug, St. John River. Screw, freight, coasting.
angent			35.74	T. Screw, tug, St. John River.
Dirigo		1909	70.13	Screw, tug, St. John Harbour.
eader		Apr 29 ·	29.32	Screw, tug, St. John Harbour.
harley M. Scott		Iuna 26	16.59	Screw, tug, St. John River.
Iudson Eva		Aug. 14	33.59	Screw, yacht, coasting,
Borrioboola Cha		July 29	18.01	Screw, tug, coasting, New Brunswick.
Borrioboola GhaIildred		Aug 24	95.77	Paddle, tug, Restigouche River.
1king		Aug 27	40.11 127.70	Screw, tug, St. John R. and Harbour.
Varing		Aug. 31	28.74	Screw, pass., and freight, St. Croix River Screw, tug, St. John Harbour.
ourist		Sept. 1	15.07	Screw, pass., Digby Gut.
Beryl Essie		Sept. 9	23.83	Screw, tug, coasting.
larguerite		1908		Serew, tug, St. John River.

STEAM VESSELS Inspected for the year ended March 31st, 1909.

NEW BRUNSWICK AND PRINCE EDWARD ISLAND DIVISION.

EOILERS AND MACHINERY.

Name of Vessel.	Number of Passengers allowed.	Date Certificates Expires,	Gross Tons.	Class of Vessel and where employed.
		1909		
E. Ross. Lord Roberts. Mikado Loretta Lolita Vacuna Ludlow Premier.		Oct. 5 Oct. 6 Oct. 19 Oct. 22 Oct. 23 Oct. 24 1908	35.98 80.09. 12.02 14.36 9.52 534.01	Screw, ferry, St. John River. Screw, tug and pass., St. John Harbour. Screw, tug and pass., coasting. Screw, yacht, St. John Harbour. Screw, yacht, St. John River. Screw, yacht, Schoodic Lakes. Screw, ferry, St. John Harbour. Paddle, ferry, St. John Harbour.
Aurora Bear River Admiral Togo Lord Kitchener Beatrice Himera		Nov. 1 Aug. 28 Oct. 1 Dec. 28 1908	103.86 5.44 161.24 711.56	Screw, pass., coasting. Screw, freight, coasting. Screw, ferry, Coles Pt. and Hopewell Cape. Screw, pass. and tug, coasting. Screw, freight, coasting. Screw, freight, foreign.
Total			18,604.30	

C. E. DALTON,

Steamboat Inspector.

Steam Vessels Inspected in Canada but Registered elsewhere for the year ended 31st March, 1909.

NEW BRUNSWICK AND PRINCE EDWARD ISLAND DIVISION.

BOILERS AND MACHINERY.

Name of Vessel.	Number of Date Passen- Certificate gers Expires. Allowed.	Gross Tons.	Class of Vessel and where Employed.
	1909		
Henry T. Eaton. Calvin Austin. Camden. Eastport. Lubec. Governor Cobb. Ravn.	1,000 May 18 1,000 May 12 188 Aug. 19 138 June 5 525 Oct. 10	240.04 3,826.25 2,153.00 64.29 50.94 2,522.15 1,259.79	Screw, freight, coasting. Screw, pass. Screw, pass., coasting. Turbine, pass., coasting. Screw, ferry, pass., Bay. Screw, ferry, pass., Bay. Turbine, pass., coasting. Screw, freight, coasting.

C. E. DALTON,
Steamboat Inspector.

STEAM VESSELS not Inspected for the year ended 31st March, 1909.

NEW BRUNSWICK AND PRINCE EDWARD ISLAND DIVISION.

BOILERS AND MACHINERY.

Name of Vessel.	Gross	Registered	REMARKS
Traine of Tesset.	Tonnage.	Tonnage.	Why not Inspected and Class of Vessel
Uana	305.11	101 01	Paddle, laid up waiting new boiler.
Hope	10.50		Screw, yacht, laid up.
Squirrel	13.11		Screw, tug, not applied for.
Rona	70.05		Screw, tug, not applied for.
Atlas	15.79		Screw, tug, laid up.
Bridgetown	14.66		Screw, tug, laid up.
Henrietta	19.12		Screw, tug, laid up.
Premier	8.70		Screw, tug, laid up.
Liberty	96.21	10.92	Serew, lighter, inspected in Nova Scotia.
Judge Moore	36.44	21.71	Screw, tug, not in commission.
City of London	515.77	273 08	Screw, pass., not in commission.
Electra	106.96	78.04	Screw, pass., not in district.
Fanchon	110.61		Paddle, tug, not in commission.
Alice	15.77		Screw, tug, hull condemned.
Wenola	25.10	17 10	Serew, tug, not in commission.
Eva (gasoline)	4.36	3.36	Screw, ferry, exempt under tonnage.
Bessie Ardella	17.42	11.85	Serew, tug, not in commission.
Natilus	26.58	18.07	Serew, yacht, not in cummission.
Calluna	22.26	15.14	Serew, tug, lost on Pictou Island.
Powerful	29.34	18.49	Paddle, tug, laid up for repairs.
Comet	20.85	13.51	Paddle, tug, laid up for repairs,
Dawn	5.00	3.41	Screw, yacht, exempt under tonnage.
Zuleika	15.87	10.79	Screw, yacht, gasoline motor installed.
St. Lawrence			Dredge, no application.
Lady Eileen	920.72		Out of district.
Yale			Turbine, pass., out of district.
Bay State	2,211. 00		Paddle, pass., out of district.
Activ	457.75	296.00	Screw, freight, out of district.
Total	8,825.55	4,580.35	

C. E. DALTON,
Steamboat Inspector.

 $\ensuremath{\mathrm{Steam}}$ Vessels Inspected for the year ended March 31st, 1909.

NEW BRUNSWICK AND PRINCE EDWARD ISLAND DIVISION.

HULL INSPECTION.

Name of Vessel.	Number of Passengers allowed.	Date Certificates Expires.	Gross Tons	. Class of Vessel and where employed.
		1909		
Champlain	391	Apr. 10	392.46	Screw, pass., St. John River.
Elaine	441	Apr. 15	272.08	
Hampstead	101	Apr. 15	234.52	
Hampton	293	Apr. 15	182.88	Stern, wheel pass., St. John River.
Harbinger	40		108.56	
Majestic	372 137		274.63	
Bay	40	Apr. 18	104.66	Paddle, ferry, St. John R. and coast.
Brunswick Minas Basin.	286	Apr. 21	184.27	Screw, pass., coastwise.
Excursion	94	p., 21,	101,21	belew, pass., coastwise.
Ruby L. Bay	40	Apr. 22	118.85	Screw, pass., coastwise.
Sincennes	489	Apr. 22	683.19	
Wilfrid C.	176	Apr. 28	99.26	
VictoriaFlushing	802	Apr. 21	1,001.93	Paddle, pass., St. John River.
May Queen	126 423	Apr. 10 May 11	177.65	
Bay	40	may 11	539.40	Paddle, pass., St. John River.
Granville Excursion	197	May 21	133.74	Screw, pass., coastwise.
Arcola		May 28	2,598.82	Screw, freight, coast and foreign.
Kennebecasis	10	May 1	9.55	Ferry, Gondola Pt. and Clifton.
Montague	40	June 8	129.55	Paddle, ferry, Georgetown, P. E. 1.
Enterprise	. 100	June 8	210.57	Screw, pass., Georgetown and coastwise.
Wm. Aitken Bedeque	25 35	June 10	74.87	Screw, pass., Charlottetown. Screw, ferry, Summerside. Screw, pass., St. Andrews.
Victoria	40	June 12 June 22	50.46 67.65	Screw, terry, Summerside.
Springhill	40	June 30	189.05	Screw, pass, St. Andrews.
Alexander	400	July 9	200.72	Screw, pass., coatwise. Screw, pass., Miramichi River.
Edith	25	July 10	21.55	Screw, pass., Miramichi River.
St. George	159	July 13 July 14	277.78	Paddle, pass., Miramichi River.
St. Nicholas	40	July 14	62.20	Screw, pass., Miramichi River.
Sybella H	40 100	July 15	70.68	Paddle, ferry, Miramichi River.
Miramichi River		July 13	75.18	Carran Minamishi Divor
Lady Dufferin	40	July 16	47.48	Screw, pass., Miramichi River. Paddle, ferry, Miramichi River.
R. R. Call	30	July 11	23.16	Screw, pass., Mira River.
James Neilson	22	July 15	30.50	Screw, pass., Mira River.
Dorothy N	144	July 16	45.95	T. Screw, pass., Mira River.
Neptune	40	T 1 04		
Western Extension		July 21 June 3	71.15	Screw, pass., St. John.
Nyanza		July 27	424.89 83.21	Paddle, ferry, St. John. Screw, pass., Bathurst.
Beaver		July 28	84.73	Screw, pass., Caraquet.
Florence	12	Aug. 1	19.33	Screw, pass., Dalhousie.
TogoN	ot issued		50.54	Paddle, Dalhousie.
Dirigo	36	Aug. 10	70.13	Screw, tug and pass., St. John.
Viking	228	Aug. 27	127.70	Screw, pass., St. Croix River.
Leader		Aug. 31 Aug. 10	28.74	Screw, pass., and tug, St. John River.
Tourist		Sept. 1	29.32 15.07	Screw, pass., and tug, St. John River. Screw, pass., Digby Basin.
Admiral Togo (gasoline)		Aug. 28	5.44	Screw, pass., Digby Dasin.
Vivian C. barge	125	Sept. 22	58.00	Screw, pass., ferry Dorchester. In tow pass., St. John River.
E. Ross	38	Sept. 20		Screw, pass., ferry, St. John River.
Himera		Oct. 5	3,605.54	Screw, freight coast and foreign.
Mikado Lord Roberts,	40 36	Oct. 6		Screw, pass., coastwise.
		Oct. 5 1908	55.98	Screw, pass., St. John River.
Premier	40	Dec. 31	56,25	Paddle, pass, ferry, St. John River.
Aurora	356	Oct. 17		Screw, pass., coastwise.
Ludlow	493	Oct. 24		T. Screw, ferry, St. John.
Bay Lord Kitchener River	40	0 + 04		
inteneder Miver	190	Oct. 24, 1909	161.24	Screw, tug, and pass., St. John.
Beatrice		Dec. 28	711.56	Screw freight constraint
Northumberland	584	Mar. 27		Screw, freight, coastwise. T. Screw, pass., Northumberland Strait.
Empress		Mar. 26		T. Screw, pass., Northumberland Strait.
				I. J. OLIVE.

I. J. OLIVE, Hull Inspector.

STEAM VESSELS Inspected in Canada but Registered clsewhere for the year ended 31st March, 1909.

NEW BRUNSWICK AND PRINCE EDWARD ISLAND DIVISION.

HULL INSPECTION.

Name of Vessel.	Number of Passen- gers Allowed.	Date Certificate Expires.	Gross Tons.	Class of Vessel and where Employed
Jenry F. Eaton	253	1909 Apr. 2	240.04	Screw, pass., St. Croix River.
Iarald		Apr. 18,	2,987.90	Serew, freight, coast and foreign.
alvin Austinamden		May 18		Screw, pass., St. John and Boston. Turbine pass., St. John and Boston.
ubec		June 5		Screw, ferry, Lubec Me.
asport				Screw, ferry, Lubec Me.
overnor Cobb				Turbine pass., St. John and Boston.
avn			1,259.79	Screw, freight, coastwise.
		1910		
ird		Jan. 25	1,151.61	

I. J. OLIVE,

Hull Inspector.

Steam Vessels Inspected for the year ended March 31st, 1909.

BRITISH COLUMBIA DIVISION.

BOILERS AND MACHINERY.

Name of Vessel.	Number of Passengers allowed.	Cer	Date rtificates Expires,	Gross Tons	class of Vessel and where employed.
			1909		
R. P. Rithet	125	Apr.	3	816.69	9 Stern wheel, Victoria and Fraser River.
R. P. Rithet Athens Iroquois Sechelt		. Apr.	3	23.2	
Iroquois	65	Apr.	3	195.49	
Alice	40	Apr.	7	104.60 34.65	
Alice. Trader. Edna Grace. Port Simpson	20	Apr.	13	167.18	
Edna Grace		. Apr.	15	42.00	
Port Simpson	150	Apr.	18	607.23	
Bermuda	20	Anr	20	72.03	River. Tug and pass., B. C. coast.
Elsie		Anr	20	32.92	
No Name		Apr.	20	113.17	
Faultless	• • • • • • • • • • • •	Apr.	27	144.63	
B. C. P. Stetson.		Apr. Mov	28	121.43 36.08	
Selkirk		May	1	141.63	
Daisy		May	1	60.10	Tug, B. C. coast.
Henriette	25	May	13	761.53	Freight and pass,. B. C. coast.
John P. Douglas	35	May	13	23.80	
John I. Douglas	40	May	8	237.23	Stern wheel, freight and pass., Fraser River.
Jack Stuart	30	May	15	36.34	Pass., motor boat, Harrison L.
City of Nanaimo	500	May	14	761.37	
Chieftain	25	May	18	64.80	
Nidge		May	1	323.03 57.91	
Craignower	90	May	23	16.56	
Amur		May	28	907.17	Screw, freight and pass., B. C. coast.
Marion		June	9	43.55	
Princess Royal	700	June	30.	77.40 1,996.62	
riaduoose	25	July	13	305.08	
J. C. Bruce	40	July	17	16.58	
Port Mellon Flyer Skeena.	40		16	14.69	
				515.00	Stern wheel, freight and pass., Skeens River,
Escort No. 2		July	17	192.00	
Aberdeen	250	July	7	554.04	Stern wheel, freight and pass., Okanagon
Okanagon	350	July	7	1.077.78	Lake. Stern wheel, freight and pass., Okanagon
				1,011110	Lake.
Maude Moore		July	7	8.68	
OrilliaYork	90	July	7 7	12.40 134.00	
York		July	7	65.38	
Alert		July	7	3.11	Screw, tug, Long Lake.
City of Vernon	50	July	7	19.28	
Androvei	30	лиу	15	176.50	Stern wheel, freight and pass., Thompson River.
Riffle		July	15	36.62	
C. R. Lamb		July :	15	191.98	Stern wheel, tug, Thompson River.
Ethel Ross		July :	15	82.05	Stern wheel, tug, Thompson River. Stern wheel, tug, Thompson River.
Maude Annis Proetor	30 .	July . July :	15	22.54 43.12	Screw, tug, Thompson River. Screw, freight and pass., Trout Lake.
Proetor Rossland	300	luly	15		Stern wheel, freight and pass., Columbia
Bionge		11			River.
Bioude		Inly 1	[5	32.64	
Archer		July 1	15	15.32	Screw, tug, Columbia River. Serew, tug, Columbia River.
Minto	200	July 1	5	828.91	Stern wheel, freight and pass. Columbia
Geo. F. Piper	40	Inla C	20		River.
Kootenay			20 20	1.117.00	Screw, freight and pass., Columbia River. Stern wheel, freight and pass., Columbia
	13000 11			1,111,09	River.

STEAM VESSELS Inspected for the year ended March 31st, 1909.

BRITISH COLUMBIA DIVISION.

BOILERS AND MACHINERY.

Name of Vessel.	Number of Passengers allowed.	Date Certificates Expires.	Gross Tons.	Class of Vessel and where employed.
		1909		
Moyie	250	July 20	831.81	Stern wheel, freight and pass., Kootenay Lake.
Kokance	200	July 20	347.50	Stern wheel, freight and pass., Kootenay Lake.
Pilot		July 20 July 20		Screw, tug, Kootenay Lake. Screw, tug, Kootenay Lake.
Creston		July 20	5 91	Stern wheel ferry Kootenay Lake.
Kaslo	300	July 20		Stern wheel, freight and pass., Kootenay Lake.
Argenta		July 20		Stern wheel, freight and pass., Kootenay Lake.
International	Not issued			Stern wheel, freight and pass., Kootenay Lake.
Nelson	50	July 20		Stern wheel, freight and pass., Kootenay Lake.
Ymir		July 20	69.74	Screw, tug, Kootenay Lake.
Valhalla		July 30	153.23	Screw, tug and pass., Kootenay Lake.
Enterprise		July 20	20.00	Serew, tug, Kootenay Lake.
Idler		July 20	3.88	Screw, yacht, Kootenay Lake. Screw, tug, Columbia River.
Yale, Snuggler		July 22	15.97	
Irene		July 22	28 05	Screw the Columbia River.
Slocan		July 22	604.66	Stern wheel freight and pass., Slocan Lake,
Sandon		July 22		Serew, freight and pass., Slocan Lake.
Arrow		July 22	4.50	Serew tug. Slocan Lake.
Adam Hall		July 22	144.61	T. Serew, tug, Columbia River.
Columbia		July 22	49.84	Serow, tug, Columbia River.
Ptarmigan		July 22		Stern wheel, freight and pass., upper Col- umbia.
Isabella McCormack			177.74	Stern wheel, freight, upper Columbia.
Revelstoke	150	July 22		Stern wheel, freight and pass., upper Col- umbia.
Cowiehan	200	Aug. 13	961.87	T. Screw, freight and pass., B. C. coast.
Joan			821 21	T Serew, freight and pass, B C, coast.
Kitimae	30		18.25	Pass., motor boat, Vancouver.
Cassiar		Aug. 14	597.18	Serew, freight and pass., B. C. coast. Screw, freight, B. C. and China.
Vadso		July 5 Oct. 2	1,304.04	Screw, freight, B. C. and China. Screw, freight and pass., B. C. coast.
Vadso Blanch		Nov. 13		
Distriction	10	1910		
Princess Charlotte.	1,500	Jan, 9	3,843.78	T. Screw, freight and pass., B. C. coast.
Alert		Jan. 24	43.81	Serew, tug and pass., inland waters.
Beaver		Mar. 11	. 38.26	Screw, tug, B. C. coastwise.
Hosmer		Mar. 20	. 153.93	Screw, tug, Kootenay Lake.
Mogul		. Mar. 23	. 105.54	Screw, tug. Columbia River.
Total			. 30,460.21	one!

A. THOMPSON, Steamboat Inspector.

Steam Vessels Inspected in Canada but Registered elsewhere for the year ended 31st March, 1909.

BRITISH COLUMBIA DIVISION.

BOILERS AND MACHINERY.

Name of Vessel.	Number of Passen- gers	Date Certificate Expires.	Gross Tons.	Tonnage Dues and Inspection	Class of Vessel and where Employed.
	Allowed.	Dapites.	10115.	Fees. Paid.	water Earping con
		1909			
		1908			
Thordis	25	Dec. 31	1,749.29	139.92	Screw, freight and pass., B. C. coast.
Princess Victoria	1,000	1909 May 1	1,943.22	155.44	T. Screw, freight and pass. B. C. coast.
Georgia	110	Apr. 30	2,796.60	223.76	Screw, freight and pass., Mexico and B. C.
Transit	550	1908 Dec. 31	1,691.99	135.36	Screw, freight and pass., B. C. coast.
		1909			C
President		Apr. 22	5,218.30		Screw, freight and pass., B. C. coast and foreign ports.
Spokane	287	June 4	2,036.20		Screw, freight and pass., B. C. coast and foreign ports.
Iroquois	400	Apr. 20	1,169.00		Screw, freight and pass., B. C. coast and foreign ports.
City of Puebla	426	May 23	2,633.88		Screw, freight and pass., B. C. coast and foreign ports.
Chippewa	750	June 11	996.20		Screw, freight and pass., B.
City of Seattle	456	June 20	1,411.05		C. coast and foreign ports. Screw, freight and pass., B.
Cottage City	373	July 2	1,885.11		C. coast and foreign ports. Screw, freight and pass., B.
Tartar	40	June 18	95.39	7.60	C. coast and foreign ports. Screw, freight and pass., B.
Governor	587	July 27	5 250 00		C. coast, T. Screw, freight and pass.
Queen		Oct. 6	,		B. C. and foreign ports. Screw, freight and pass., B.
•			,		C, and foreign ports.
Whatcom		Dec. 31			Screw, freight and pass., B. C. and foreign ports.
Santa Rose	360	May 1	2,417.00		Screw, freight and pass., B. C. coast and foreign ports.
Humboldt	291	1910 Feb. 22	1,075.00		Screw, freight and pass., B. C. and foreign ports.
Total			35,812.03	662.08	

J. A. THOMPSON,

Steamboat Inspector.

STEAM VESSELS Inspected for the year ended March 31st, 1909.

BRITISH COLUMBIA DIVISION.

BOILERS AND MACHINERY.

Name of Vessel.	Number of Passengers allowed.	Certi	ate ficates pires.	Gross Tons.	Class of Vessel and where employed.
		19	909		
Distributor			12	607.21 1,717.00	Stern wheel, freight and pass., Skeena River T. Screw freight and pass., Victoria and
Charlotte	30	July	9	207.06	Northern Ports. Stern wheel freight and pass., upper Fraser River.
Nannoose			13	$305.08 \\ 51.72$	Screw, tug, and pass., coastwise. Screw, tug, and pass., coastwise.
Farquhar		July .	01	44.48	
Hustler Saturna Morris		July .	21	22.05	
Saturba		July .	99	11.66	Screw, tug and pass., coastwise.
Sea Lion		July .	≨∂ 97	217.68	Screw, tug and pass., coastwise.
Tees		Aug.	7	679.15	Screw, tug and pass.; coastwise.
Fire Fly		Aug.	10	46.30	Stern wheel, tug, Fraser River.
Camiahan	200	Aug.	10	961.87	T. Screw, freight and pass., coastwise.
Cowichan	200	Aug.	1.1	597.18	Screw, freight and pass., coastwise.
Constance	±00	Aug.	13	22.97	Screw, tug, coastwise.
Red Fir				66.62	Screw, tug, coastwise.
Dominion				17.58	Screw, tug, coastwise.
Salvor				886.89	Screw, salvage vessel, coastwise.
	4.0			118.10	Screw, tug, coastwise.
Joan	500	Aug.	14	821.21	T. Screw, freight and pass., coastwise.
Forager		Aug	26	89.57	Screw, freight, coastwise.
Albion		Sept.	21	88.11	Screw, tug, coastwise.
Czar	30	Sept.	11	152.18	Screw, tug, coastwise.
Hope	12	Sept.	5	78.49	
Czar Hope Ellwood		Aug.	1	7.04	
Albert Lea		Sept.	22	18.67	Screw, tug, coastwise.
Troubadour		Sept.	23	17.61	
Tasmanian	20	Aug.	19	21.10	
					Stern wheel, freight and pass., Skeena River.
Shamrock			1		Screw, tug, coastwise.
Orion		Oct.	27	108.79	
Earl Mudlark		NOV.	4	14.18	Screw, tug, coastwise. Govt. dredge, non-propelling.
Dringer	Not mon-urad	Nov.	20	200.92	Screw, tug, Dominion Government.
	Not register'd				
Princess Beatrice			7	1,289.51	Screw, freight and pass., coastwise.
Madge		Dec.	8		Screw, tender, Dominion Quarantine.
					Screw, freight, coastwise. Screw, tug, coastwise.
		1	910		
Ajax Petrel	Not measure			124 19	Government, dredge, non-propelling. Screw, tug, Dominion Government.
Otter			18	365.97	Screw, freight and pass., coastwise.
		1	909		Serew, tug "
1301110			910	201.00	
Queen		Feb.	8	67.31	Screw, tug,
Charmer	500		15	1,044.41	Screw, freight and pass., "
Fern			1		Screw, tug,
Pilot			I5	279.05	Screw, tug,
Sadie	12	Mar.	2	60.10	Screw, tug,
Princess Ena.		Feb.	2		Screw, treight and pass.,
Caseade		Mar.	8		Screw, freight,
M. S. Dollar			1		Screw, freight and pass., foreign.
Oscar		Mar.	17		Screw, freight, coastwise.
Bute		Mar.	30		Screw, tug, coastwise.
Tussler	N	Mar.	30		Screw, tug, coastwise.
	Not issued.			141.06	
Total				18,245.98	

W. J. CULLUM.

Steamboat Inspector_

STEAM VESSELS Inspected in Canada but Registered elsewhere for the year ended 31st March, 1909.

BRITISH COLUMBIA DIVISION.

BOILERS AND MACHINERY.

Nume of Vessel.	Number of Passen- gers Allowed.	Date Certificate Expires.	Gross Tons.	Tonnage Dues and Inspection Fees. Paid.	Class of Vessel and where Employed.
		1909			
William Jolliffe Tartar, Umatilla	40	June 25 June 18 July 6	332.16 95.39	7.60	Screw, tug, B. C. coastwise. Screw, tug, B. C. coastwise. Screw, freight and pass., Vic-
St. Lawrence		Mar. 19	111.13	 .	toria and San Francisco. Screw, whaler, B. C. coastwise
Dolaura		1910	790.52		Twin, screw, yacht, foreign.
St. Denis	90	Feb. 24	515.60	41.28	Screw, freight and pass., B.C. coastwise.
Total		1	4,914.56	75.44	-

W. J. CULLUM, Steamboat Inspector.

STEAM VESSELS not Inspected for the year ended 31st March, 1909.

BRITISH COLUMBIA DIVISION.

BOILERS AND MACHINERY.

Name of Vessel.	Gross Tonnage.	Registered Tonnage.	REMARKS Why not Inspected and Class of Vessel.
Florence Carlin Lyacksen Ranger Bessie Dollar Edith	21.93	10.75 28.00 2,797.51	Stern wheel tug. Screw, tug. Employed far north out of reach. Employed, China coast, out of reach. Being extensively repaired and fitted with new boiler.
Total	4,589.34	2,952.45	

J. A. THOMSON,
W. J. CULLUM,
Steamboat Inspectors.

STEAM VESSELS Inspected for the year ended March 31st, 1909.

BRITISH COLUMBIA AND YUKON DIVISION.

BOILERS AND MACHINERY.

Name of Vessel. Number of Passengers Certificates Gross Tons. Class of Vessel and where employed.					,
Single	Name of Vessel.	Passengers	Certificates	Gross Tons.	Class of Vessel and where employed.
Sunbury			1909		
Robert Dunsmuir				47.64	Screw, tug, coasting, B. C.
Reliance					
Edna					
Table Apr. 22 13.45 Screw, tug. coasting B. C.	Edna		Apr. 9		
Superior	Tillicum		Apr. 22	13.45	Screw, tug, coasting B. C.
Superior	Hazelton	130	Apr. 23		
Peerless	Superior		May 15		
Peerless	Commodore	14	May 16		Screw, tug, and pass., coasting B. C.
Clayburn	Le Roi		May 19		Screw, tug, coasting B. C.
Belle	Peerless		May 22		Screw, tug, coasting B. C.
Belle	Fearless		May 26		Screw, tug, and pass., coasting B. C.
Topaz	Belle		May 26	94.17	Screw, tug, coasting B. C.
Phoenix					
Phoenix	Topaz	15	May 28	33.63	
St. Clair	Phœnix		May 29	87.18	
1 June 2	Cleeve		May 30		
Terra Nova	St. Clair	15			
Autolyeus.	Terra Nova	10	June 3		
Hilda	Autolycus		June 4		Screw, tug, coasting B. C.
Surprise	Daring		June 4		
Surprise	Sonoma	40	June 6		Screw pass ferry Fraser River.
Surprise	Kerland (gasoline)	25	June 8		Screw, pass., ferry, Fraser River.
Dolphin	Surprise		June 11		Screw, tug, coasting B. C.
St. George G00 June 14 544.22 Screw, ferry, Burrard Inlet. Imp	Dolphin	8	June 11		
Imp.	St. George	600	June 14		
Vina (gasoline) 18 June 24 16.36 Screw, pass, inland water. Charlie Gilley June 26 9.53 Screw, tug, Fraser River. Vera July 1 5.86 Screw, tug, Fraser River. Isaac July 4 8.35 Screw, tug, Fraser River. Clive July 6 34.11 Screw, tug, coasting B. C. Spray July 6 7.36 Screw, tug, coasting B. C. Native 20 July 6 51.51 Screw, tug, coasting B. C. Asawalgit July 6 16.23 Screw, tug, coasting B. C. Rover (gasoline) 25 July 7 18.65 Screw, tug, coasting B. C. Rover (gasoline) 25 July 8 19.43 Screw, tug, coasting B. C. Rustler July 8 12.89 Screw, tug, coasting B. C. Screw, tug, coasting B. C. Constance 8 July 9 11.17 Screw, tug, coasting B. C. Sea Foam 40 July 16 17.39 Screw, tug, and pass, inland waters. Sea Foam 40 July 18	Imp		June 16		Screw, tug, coasting B. C.
Vera. July 1. 5.86 Screw, tug, Skeena River. Isaac. July 4. 8.35 Screw, tug, Fraser River. Clive. July 4. 35.30 Screw, tug, Fraser River. Lottie N. July 6. 34.11 Screw, tug, coasting B. C. Spray. July 6. 51.51 Screw, tug, coasting B. C. Native. 20 July 6. 51.51 Screw, tug, coasting B. C. Asawalgit. July 7. 17.88 Screw, tug, coasting B. C. Rover (gasoline) 25 July 7. 18.65 Screw, tug, coasting B. C. Rustler. July 8. 19.43 Screw, tug, coasting B. C. Rustler. July 8. 12.89 Screw, tug, coasting B. C. Constance. 8 July 9. 11.17 Screw, tug, coasting B. C. Screw, 101, 201, 202 Screw, 102, 202 Screw, 102, 202 Beaver (gasoline). 40 July 10. 19.63 Screw, tug, coasting B. C. Screw, 102, 202 Screw, 102, 202 Screw, 102, 202 Gypsy. July 16. 19.63 Screw, 102, 202	Annie		June 24		
Vera. July 1. 5.86 Screw, tug, Skeena River. Isaac. July 4. 8.35 Screw, tug, Fraser River. Clive. July 4. 35.30 Screw, tug, Fraser River. Lottie N. July 6. 34.11 Screw, tug, coasting B. C. Spray. July 6. 51.51 Screw, tug, coasting B. C. Native. 20 July 6. 51.51 Screw, tug, coasting B. C. Asawalgit. July 7. 17.88 Screw, tug, coasting B. C. Rover (gasoline) 25 July 7. 18.65 Screw, tug, coasting B. C. Rustler. July 8. 19.43 Screw, tug, coasting B. C. Rustler. July 8. 12.89 Screw, tug, coasting B. C. Constance. 8 July 9. 11.17 Screw, tug, coasting B. C. Screw, 101, 201, 202 Screw, 102, 202 Screw, 102, 202 Beaver (gasoline). 40 July 10. 19.63 Screw, tug, coasting B. C. Screw, 102, 202 Screw, 102, 202 Screw, 102, 202 Gypsy. July 16. 19.63 Screw, 102, 202	Charlie Gilley		June 26		
Clive July 4 35.30 Screw, tug, Fraser River. Lottie N. July 6 34.11 Screw, tug, coasting B. C. Spray July 6 7.36 Screw, tug, coasting B. C. Native 20 July 6 51.51 Screw, tug, coasting B. C. Glen Rosa July 7 17.88 Screw, tug, coasting B. C. Rover (gasoline) 25 July 7 18.65 Screw, tug, coasting B. C. Rover (gasoline) 25 July 8 19.43 Screw, tug, coasting B. C. Rustler July 8 19.43 Screw, tug, coasting B. C. Rustler July 9 11.17 Screw, tug, coasting B. C. Scorostance 8 July 9 11.17 Screw, tug, and pass, inland waters. Dorothy July 10 19.63 Screw, tug, coasting B. C. Scap Foam 40 July 12 19.93 Screw, tug, and pass, inland waters. Scap Foam 40 July	Vera		July 1		Screw, tug, Skeena River.
Lottie N. July 6. 34.11 Screw, tug, coasting B. C. Spray. July 6. 7.36 Screw, tug, coasting B. C. Native. 20 July 6. 51.51 Screw, tug, coasting B. C. Asawalgit. July 6. 16.23 Screw, tug, coasting B. C. Glen Rosa. July 7. 17.88 Screw, tug, coasting B. C. Rover (gasoline) 25 July 7. 18.65 Screw, tug, coasting B. C. Nora. July 8. 19.43 Screw, tug, coasting B. C. Rustler. July 8. 12.89 Screw, tug, coasting B. C. Constance. 8 July 9. 11.17 Screw, tug, coasting B. C. Screw, tug, coasting B. C. Screw, tug, coasting B. C. Screw, tug, coasting B. C. Screw, tug, coasting B. C. Screw, tug, coasting B. C. Screw, tug, coasting B. C. Screw, tug, coasting B. C. Screw, tug, coasting B. C. Screw, tug, coasting B. C. Screw, tug, coasting B. C. Screw, tug, coasting B. C. Screw, tug, coasting B. C. Screw, tug, coasting B. C. Screw, tug, coasting B. C. Screw, tug, coasting B. C. Screw, tug, coasting B. C. Stern wheel, freight and pass., Yukon River.	Isaac	• • • • • • • • • • • • • • • • • • • •	July 4		Screw, tug, Fraser River.
Spray					
Native 20 July 6 51.51 Screw, tug, and pass, inland waters. Asawalgit July 6 16.23 Screw, tug, coasting B. C. Glen Rosa July 7 17.88 Screw, tug, coasting B. C. Rover (gasoline) 25 July 7 18.65 Screw, tug, coasting B. C. Nora July 8 19.43 Screw, tug, coasting B. C. Rustler July 8 12.89 Screw, tug, coasting B. C. Constance 8 July 9 11.17 Screw, tug, coasting B. C. Constance 8 July 10 19.63 Screw, tug, and pass, inland waters. Dorothy July 10 19.63 Screw, tug, coasting B. C. Screw, tuga, and pass, inland waters. Screw, tug, coasting B. C. Screw, tug, coasting B. C. Screw, tug, coasting B. C. Screw, tug, coasting B. C. Screw, tug, coasting B. C. Screw, tug, and pass, inland waters. Screw, tug, coasting B. C. Screw, tug, and pass, inland waters. Screw, tug, coasting B. C. Screw, tug, coasting B. C. Screw, tug, coasting B. C. Stern wheel, freight and pass, Yukon Ri	Spray				Screw, tug, coasting B. C.
Glen Rosa. July 7. 17.88 Screw, tug, coasting B. C. Rover (gasoline) 25 July 7. 18.65 Screw, pass., inland waters. Nora. July 8. 19.43 Screw, tug, coasting B. C. Rustler. July 8. 12.89 Screw, tug, coasting B. C. Constance. 8 July 9. 11.17 Screw, tug, and pass., inland waters. Dorothy. July 10. 19.63 Screw, pass., inland waters. Sea Foam. 40 July 16. 17.39 Screw, pass., inland waters. Sea Foam. 40 July 18. 26.53 Screw, tug, coasting B. C. Sylver. July 18. 26.53 Screw, pass., inland waters. Sylver. Screw, pass., inland waters. Screw, pass., inland waters. Screw, tug, coasting B. C. Sylver. Stern wheel, freight and pass., Yukon River. Stern wheel, freight and pass., Yukon River. Sylver. Stern wheel, freight, Yukon River. Stern wheel, freight, Yukon River. Senator. July 22. 678.26 Senator. July 23. 589.73	Native	20	July 6	51.51	Screw, tug, and pass., inland waters.
Rover (gasoline)	Asawalgit		July 6		
Rustler	Royer (gasoline)	25	July 7		
Rustler	Nora		July 8		
Beaver (gasoline).	Rustler		July 8	12.89	Screw, tug, coasting B. C.
Beaver (gasoline).	Dorothy	8	July 9		
Gypsy. July 18. 26.53 Screw, tug, coasting B. C. Selkirk. 225 July 18. 77.24 Stern wheel, freight and pass., Yukon River. Bonanza King. 120 July 20. 466.03 Stern wheel, freight and pass., Yukon River. Prospector. 150 July 21. 262.64 Stern wheel, freight and pass., Yukon River. Tyrrel not issued July 22. 678.26 Stern wheel, freight, Yukon River. Senator. July 22. 27.63 Screw, tug, coasting B. C. Casca. 150 July 23. 589.73	Beaver (gasoline)	40	July 12	19.93	Screw, pass., inland waters.
Gypsy. July 18. 26.53 Screw, tug, coasting B. C. Selkirk. 225 July 18. 77.24 Stern wheel, freight and pass., Yukon River. Bonanza King. 120 July 20. 466.03 Stern wheel, freight and pass., Yukon River. Prospector. 150 July 21. 262.64 Stern wheel, freight and pass., Yukon River. Tyrrel not issued July 22. 678.26 Stern wheel, freight, Yukon River. Senator. July 22. 27.63 Screw, tug, coasting B. C. Casca. 150 July 23. 589.73	Sea Foam	40	July 16	17.39	Screw, pass., inland waters.
Bonanza King 120 July 20. 466.03 Prospector. 150 July 21. 262.64 Tyrrel not issued July 22. 678.26 Senator. July 22. 678.26 Senator. July 23. 589.73 River. Stern wheel, freight and pass., Yukon River. Stern wheel, freight, Yukon River. Stern wheel, freight and pass., Yukon River.	Gypsy		July 18		
Bonanza King 120 July 20 466.03 Stern wheel, freight and pass., Yukon River. Prospector 150 July 21 262.64 Stern wheel, freight and pass., Yukon River. Stern wheel, freight and pass., Yukon River. Stern wheel, freight, Yukon River.	Doining	220	July 10	111.24	
Prospector 150 July 21 262.64 Stern wheel, freight and pass., Yukon River. Tyrrel not issued July 22 678.26 Stern wheel, freight, Yukon River. Senator July 22 27.63 Stern wheel, freight, Yukon River. Screw, tug. coasting B. C. Stern wheel, freight and pass., Yukon River.	Bonanza King	120	July 20	466.03	Stern wheel, freight and pass., Yukon
Tyrrel not issued July 22. 678.26 Stern wheel, freight, Yukon River. Senator. July 22. 27.63 Screw, tug, coasting B. C. Casca. 150 July 23. 589.73 Stern wheel, freight and pass., Yukon River.	Decementor				River.
Tyrrel not issued	rrospector	150	July 21	262.64	
Senator. July 22. 27.63 Screw, tug, coasting B. C. Casca. 150 July 23. 589.73 Stern wheel, freight and pass., Yukon River.	Tyrrel not issued		July 22	678.26	
River.	Senator		July 22	27.63	Screw, tug, coasting B. C.
	Uasca,,	150	July 23	589.73	
	Edith		July 24	47.22	

STEAM VESSELS Inspected for the year ended March 31st, 1909.

BRITISH COLUMBIA AND YUKON DIVISION.

BOILERS AND MACHINERY.

Name of Vessel.	Number of Passengers allowed.	Date Certificates Expires.	Gross Tons.	Class of Vessel and where employed.
		1909		
Pauline	40	July 25	145.17	Stern wheel, freight and pass., Yukon
Lightning not issued		July 25	556.91	
Dawson	225	July 26	778.75	
Quick		July 27	83.64	
White Horse	225	July 29	986.65	River. Stern wheel freight and pass., Yukon
Beaver	250	July 29	545.44	River. Stern wheel, freight and pass., Fraser River.
Caledonia	100	July 31	569.06	Stern wheel, freight and pass., Skeena River.
Clara Young			30.75 33.05	Screw, tug, coasting B. C. Screw, yacht, coasting B. C.
Belfast			105.15	Screw, freight coasting B. C.
Archie	1 ***	Aug. I	16.64	Screw, yacht, coasting B. C.
Gleaner	150	Aug. 4	241.09	Stern wheel, freight and pass., Taku Inlet.
			214.07	Stern wheel, freignt and pass., Atlin Lake.
Yukoner not issued		Aug. 6	781.31	Screw wheel, freight, Yukon River.
Canadian not issued	175	Aug. 7	716.42	Stern wheel, freight and pass., Yukon River.
Victorian		Aug. 7	716.39	Stern wheel, freight and pass., Yukon River.
Thistle not issued		Aug. 6	224.75	Stern wheel, freight and pass., Yukon River.
Strathcona	500	Aug. 25	596.28	Stern wheel, pass., Burrard Inlet.
Defiance	39	Aug. 30	89.88	Stern wheel, freight and pass., Howe
				Sound and Vancouver.
Swan		Aug. 21	30.14	Screw, tug, coasting B. C.
			13.20	Screw yacht, coasting B. C.
Carolina		Sept. 4		Serew yacht, coasting D. C.
Queen City	150	Sept. S	391.21	Screw, freight and pass., coasting B. C.
Newington	12	Sept. 9	193.33	Screw, tug, and pass., coasting B. C.
Queen City	18	Sept. 13	175.99	Screw, tug, and pass., coasting B. C.
Takara Maru		Sept. 16	30.22	Screw, tug, coasting B. C.
Canadian		Sept. 19	63.98	Screw, tug, coasting B. C.
Eva			34.99	Screw, tug, coasting B. C.
Ophir		Sept. 26	212.14	Screw, freight, coasting B. C.
Armoco		Oct. 2	46.47	Screw, tug, coasting B. C.
Jessie Mac		Oct. 2	56.99	Screw, tug, coasting B. C.
			14.90	Commer to g Process River
Delta		Oct. 13		Screw, tug, Fraser River.
J. E. Boyden		Oct. 13	121.93	Screw, tug, coasting B. C.
Flossie		Oct. 14	11.85	Screw, yacht, coasting B. C.
Nora			24.26	Screw, tug, coasting B. C.
Alice A			8.94	Screw, fishing, boat Fraser River.
Stella		Oct. 15	16.32	Screw, tug, Harbour.
Lorna Doone (gasoline)	36	Oet. 16	20.62	Screw, pass., inland waters.
Lorna Doone (gasoline) Newera not issued Fingal	20	Oct. 20	55.96	Screw, freight and pass, inland waters.
Fingal		Oct. 29	90.69	Screw, freight, coasting B. C.
Pender		Nov. 7	15.62	Screw, tug, coasting B. C.
Thames			20.37	Serew, yacht, coasting B. C.
Naiad			46, 29	Screw, tug, coasting B. C.
Clansman			72.40	
				Screw, freight, coasting B. C.
Kildonan			51.41	Screw, tug, coasting B. C.
Celtic			239.32	Screw, freight, coasting B. C.
We Two		Nov. 14	31.93	Screw, tug, coasting B. C.
North Vancouver	200	Nov. 16	103.83	Screw, ferry, Burrard Inlet.
Squid		Nov. 17	59.96	Screw, fishing boat, coasting B. C.
Progressive			87.81	Screw, tug, coasting B. C.
			51.30	Screw, freight, coasting B. C.
Mystery	10	Nov 27	64.80	Screw tug and pass., coasting B. C.
Staffa	175	Dec 1	250.79	Stern wheel, freight and pass., Fraser
nomona	170	176C. 1	200.13	River.

STEAM VESSELS Inspected for the year ended March 31st, 1909.

BRITISH COLUMBIA AND YUKON DIVISION.

BOILERS AND MACHINERY.

Name of Vessel.	Number of Passengers allowed,		Date rtificates xpires.	Gross Tons	. Class of Vessel and where employed.
			1909		
	Not register'd	Dec.	1		. Govt. snag boat, Fraser River.
Pile Driver					. Govt. Pile driver, Fraser River.
Nezko (gasoline)	36	Dec.	8	12.17	Screw, pass., Burrard Inlet. Screw, tug, coasting B. C.
English Bay Roamer	(gasoline) 65	Dec.	9		Screw, tug, coasting B. C. Screw, pass., inland waters.
McCullough	(gasonne) 05	Dec.	10		Screw, tug, coasting B. C.
					Screw, pass., Burrard Inlet.
Ariadne (gasoline) Etta White Comox Maple Leaf Cassiar Tyee.		Dec.	17		Screw, tug, coasting B. C.
Comox	60	Dec,	20		Screw, freight and pass., coasting B. C.
Maple Leaf		Dee,	24		Screw, tug, and pass., coasting B. C.
Cassiar,	21()	Dec.	29	597.18	
Tyee,		Dec.	31 1910	31.53	Screw, tug, coasting B. C.
Marvis		Jan.	6	68.55	Screw, tug, coasting B. C.
Storm King		Jan.	8	98.51	
Active	18				Screw, tug, and pass., coasting River.
King Edward					
					Screw, tug, coasting B. C.
		Jan.	12	33.00 21.26	Screw, tug, coasting B. C. Screw, tug, coasting B. C.
Stranger				37.03	Screw, tug, Fraser River.
Brunette Iris			23	37.70	Screw, tug, Fraser River.
Linda			1	36.86	Screw, tug, Fraser River.
Capilano			2	231.14	Screw, freight and pass., coasting B. C.
Coquitlam	78	F∈b.	6	256.33	Screw, freight and pass., coasting B. C.
Vigilant		Feb.	6	26.63	Screw, tug, coasting B. C.
Britannia			10	325.94	Screw, freight, Howe Sound.
Sendai			10	14.25	Screw, tug, Fraser River.
Claxton			21	84.12 29.24	Screw, fishing, boat coasting B. C. Screw, tug, coasting B. C.
Lily			2	7.37	Screw, fishing boat, coasting B. C.
Transfer			2	-264.16	Stern wheel, freight and pass., Fraser
Transit I	12(/	.,,,,,,,,,,,,,,,,,,,,,,,,,,,,,,,,,,,,,,	4	201.10	River.
Clarence			3	12.69	Screw, tug, coasting B. C.
Belgarra			4	252.64	Screw, freight and pass., Howe Sound.
Dauntless			5	138.02	Screw, tug, coasting B. C.
Scowlitz not issued			10	177.88	Stern wheel, tug, Harrison Lake.
Skwala not issued	30	mar.	10	164.56	Stern wheel, freight and pass., Harrison Lake.
Alice		Mar	11	34.62	Screw, tug, coasting B. C.
Clutha		Mar	12	27.80	Screw, tug, coasting B. C.
Clutha		Mar.	12	27.80	Screw, tug, Fraser River.
Skookum		Mar.	14	128.94	Dredge Harbour.
Sadie Hiltz (gasoline).	38	Mar.	17	17.39	Screw, pass., inland waters.
Milkmaid		Mar.	16	7.25	Screw, fishing boat, Fraser River.
				28.03	Screw, tug, coasting B. C.
Erin		Mar.	18	135.00	Screw, tug, coasting B. C.
Georgia		Mar.	.0	34.34	Screw, Govt. Fisheries cruiser, Fraser River.
			-	20 115	
Total				20,447.64	

II. C. ROBINSON,
Steamboat Inspector.

Steam Vessels Inspected in Canada but Registered Elsewhere for the year ended 31st March, 1999
BRITISH COLUMBIA AND YUKON DIVISION.

BOILERS AND MACHINERY.

Name of Vessel.	Number of Passen- gers Allowed.	Date Certificate Expires.	Gross Tons.	Tonnage Dues and Inspection Fees. Paid.	Class of Vessel and where Employed.
		1909			
Dolphin	219	Mar. 21	824.26		Screw, freight and pass.,
Camosun	350	June 18	1,369.22		Can, and foreign. Screw, freight and pass., B. C. coastwise.
Flamingo			266.09		Screw, fishing, coasting B. C. Stern wheel freight and pass.,
D. R. Campbell		July 17			Yukon River,
Robert Kerr		July 23	718.68		Stern wheel, freight Yukon River.
Chas, H. Hamilton	172	July 24	595.00		Stern wheel, freight and
Susie	275	July 28	1,211.00		pass., Yukon River. Stern wheel, pass., Yukon
Lavelle Young	125	July 19	506 24		River. Stern wheel, and pass., Yu-
Lonsdale		•			kon River.
		July 25	,		Screw, freight and pass., Can, and foreign.
Celestial Empire		Sept. 30	203.66		Screw, fishing, coasting B. C.
Camosun	350	Dec. 29	1,369.22	109.52	Screw, freight, and pass.,
		1910			coastwise.
Rupert City	450	Jan. 4	2,898.37	231.84	Serew, freight and pass.,
Ella	150	Feb. 4	3,510.00	280.80	Screw, freight and pass.,
Erna	147	Feb. 26	3,476.29	278.08	Can, and foreign. Screw, freight and pass., Can, and foreign.
Total	,,		20,836.57	1,267.36	

H. G. ROBINSON,
Steamboat Inspector.

STEAM VESSELS not Inspected for the year ended 31st March, 1909.

BRITISH COLUMBIA AND YUKON DIVISION.

BOILERS AND MACHINERY.

	Gross	Registered	REMARKS
Name of Vessel.	Tonnage.	Tonnage.	Why not Inspected and Class of Vessel.
my = =	24.51	16.67	Screw, tug, no application.
volvo	12.55	8.54	Screw, tug, no application.
vang line	13.86	8.97	Screw, yacht, no application.
wan	36.32	24.70	Screw, tug, no application.
lert	11.99		Screw, tug, no application.
esta	12.44	7.00	Screw, tug, no application.
dna W	14.55	9.99	Screw, tug, no application.
arnet	11.76	8.00	Screw, tug, no application.
Vellington	16.30	11.00	Screw, tug, to be inspected later.
lex * =	13.95	9.49	Screw, tug, no application.
Cambler	14.83	9.09	Screw, tug, no application.
hinook	34.23	23.28	Screw, tug, to be inspected later.
vergreen	39.32	26.74	Screw, tug, to be inspected later.
agasaki	15.13	10.29	Screw, tug, to be inspected later.
'epic	70.87	34.78	Screw, tug, and pass., under repairs inspected later.
chates	208.56	141.83	Screw, tug, to be inspected later.
ea Wolfe	29.10	19.79	Screw, yacht, under repairs to be inspected later.
Total	580.27	378.32	

H. G. ROBINSON,
Steamboat Inspector.

STEAM VESSELS Inspected for the year ended March 31st, 1909.

BRITISH COLUMBIA AND YUKON DIVISION.

HULL INSPECTION.

Name of Vessel.	Number of Passengers allowed.	Date Certificates Expires.	Gross Tons.	Class of Vessel and where employed.
		1809		
Bermuda	20	Apr. 2.		Tug and pass., coastwise.
R. P. Rithet		Apr. 3.	\$16.69	Freight and pass., Victoria and Fraser R
roquois ex Hattie	100	Apr. 3	195.49	Freight and pass., Inland coasting.
Sechelt, ex Hattie Hansen Frader	30	Apr. 7 Apr. 13		Freight and pass., coastwise, B. C. Freight and pass., coastwise B.C.
Port Simpson	1.50	Apr. 18		Freight and pass., Skeena River.
Voname	16	Apr 20	113.15	Tug and pass., coastwise.
Hazelton J. P. Douglas	130	Apr. 23	377.86	Freight and pass., Skeena River.
J. P. Douglas	40	May S.	237.23	Freight and pass., Harrison Lake.
Henriette.	25	May 13	761.53	Freight and pass., coastwise. Freight and pass., Inland waters.
City of Vansimo	500	May 13. May 13. May 13. May 14. May 15.	761 37	
Babine City of Nanaimo Jack Stuart	30	May 15.	36.34	Freight and pass., coastwise B. C. Pass., motor, inland waters, B.C.
Commodore.	14	May 16	317.92	Tug and pass., coastwise.
Chieftain	2.5	May 18	64.80	Pass., motor, inland waters, B.C. Tug and pass., coastwise. Tug and pass., coastwise. Freight and pass., coastwise. Freight and pass., coastwise, B.C. Tug and pass., coastwise, B.C. Pass., motor harbour. Tug and pass., inland coasting. Tug and pass., coasting B. C.
Amur	228	May 21	907.17	Freight and pass., coastwise.
Leebro Clayburn	10	May 21	323.03	Freight and pass., coastwise, B.C.
Clayburn Craigflower	90	May 22	16.50	Pass motor barbour.
Topaz	15	May 28	33,63	Tug and pass., inland coasting.
Ivanhoe	15	June 2	181.54	Tug and pass., inland coasting. Tug and pass., coasting B. C. Ferry, Fraser River. Pass., motor, Fraser River. Tug and pass., coasting. Freight and pass., Skeena River. Tug and pass., inland waters.
Sonoma	40	June 6	19.23	Ferry, Fraser River.
IvanhoeSonoma	25	June 8	10.50	Pass., motor, Fraser River.
Beatne	20	June 12	77.40	Tug and pass., coasting.
Dolphin	100	June 12	207.21	Tug and pass inland waters.
St. George	600	June 14.	544.22	Ferry Burrard Inlet.
Princess May	500	June 20	1,717.00	Freight and pass., Canadian and foreign.
Distributor Dolphin St. George Princess May Vina Yakato tow barge Lorne Princess Royal Hazel Dollar Native	18	June 24	16.36	Freight and pass., Skeena River. Tug and pass., inland waters. Ferry, Burrard Inlet. Freight and pass., Canadian and foreign. Gas motor, inland waters. Tow barge harbour. Tug and pass., coasting. Freight and pass., Canadian and foreign.
Yakato tow barge	7.5	June 27.	20.00	Tow barge harbour. Tug and pass., coasting. Freight and pass., Canadian and foreign. Freight and pass., Canadian and foreign. Tug and pass., Inland waters. Gas, motor, Tug and pass., " Gas, motor, Gas, motor, Freight and pass., Yukon River. Freight and pass., Yukon River. Freight, Yukon River. Freight, Yukon River. Freight, and pass., Yukon River. Freight and pass., Fraser River. Freight and pass., Fraser River.
Deinage Rosel	20	June 30	287.96	Tug and pass., coasting.
Hazel Dollar	100	June 30	1,996.62	Freight and pass., Canadian and foreign.
Native	20	July 7.	51.51	Tug and pass Inland waters.
Rafte Constance Beaver Sea Foam	2.5	July 7	18.65	Gas, motor,
Constance	9	July 9	11.17	Tug and pass "
Beaver	40	July 12	19.93	Gas, motor,
Z - Il-i mle	40	July 16	17.39	Gas, motor,
Bonanza King Prospector Turrell	120	July 15	166.03	Freight and pass Yukon River
Prospector	150	July 21	262.64	Freight and pass., Yukon River.
Tyrrell		July 22	678.26	Freight, Yukon River.
Cases	150	July 23	589.73	Freight, and pass., Yukon River.
Laghtning	60	July 25	556.91	Freight and pass., Yukon River.
Pauline	40	July 25	- 145.17	Freight and pass., Yukon River.
Dawson White Horse Beaver Caledonia Gleaner Scotia	227	July 26	118.75	Freight and pass., 1 ukon River.
Beaver	250	July 29	545 44	Freight and pass., Fraser River.
Caledonia.	100	July 31	- 569.06	Freight and pass., Skeena River.
Gleaner	150	Aug. 4	241.09	Freight and pass., Taku Inlet.
Scotia	100	Aug. 5	214.07	Freight and pass., Atlin Lake.
I mistre	9() Aug. 6	224.73	Freight and pass., Yukon River.
Yukoner	17	Aug. 7	716.19	2 Freight and pass, Tukon River.
Victorian	17	5 Aug. 7	716.3	9 Freight and pass., Yukon River.
Tees	17	5 Aug. 7	579.1	5 Freight and pass., coastwise B.C.
Spray	1) Aug. 22 .	118.10	O Tug and pass., coastwise B.C.
Salvor		Aug. 24.	886.8	9 Salvage, coastwise B.C.
Defiance	3	9 Aug. 30.	89.8	Freight and pass., Fraser River. Freight and pass., Skeena River. Freight and pass., Taku Inlet. Freight and pass., Atlin Lake. Freight and pass., Yukon River. Freight and pass., Coastwise B.C. Tug and pass., coastwise B.C. Salvage, coastwise B.C. Freight and pass., Vancouver and Ho Sound. Tug and pass., coastwise B.C.
Hope	. 1	2 Sept. 5.	-0 4	Sound. 9 Tug and pass., coastwise B.C.
Queen City		2 Sept. 5. 0 Sept. 8.	391 2	5 Freight and pass., coastwise B.C.
Newington	1	2 Sept. 9.	193.3	3 Tug and pass., coastwise B.C.
Czar		0 Sept. 11.		S Tug and pass, coastwise B.C.

STEAM VESSELS Inspected for the year ended March 31st, 1909.

BRITISH COLUMBIA AND YUKON DIVISION.

HULL INSPECTION.

Dola	Name of Vessel.	Number of Passengers allowed.	Date Certificates Expires.	Gross Tons	. Class of Vessel and where employed.
Ophir. Sept. 26. 212. 14 Freight, coastwise B.C. Vandso. 197 Oct. 2 998. 18 Freight, coastwise B.C. Lorna Doone. 36 Oct. 16. 20.62 Rainbow (tow barge). 288 Oct. 16. 54.31 Theight and pass, coastwise B.C. Newera. 20 Oct. 20. 55.96 Tow barge, Nanaimo Harbour. Freight and pass, Canadian and foreign. Princess Beatrice. 350 Nov. 7 1, 289.51 Freight and pass, Canadian and foreign. North Vancouver. 200 Nov. 16. 103.83 2.50 Blanene. 10 Nov. 27. 64.80 Freight and pass, Canadian and foreign. Nyaysery. 10 Nov. 27. 64.80 Freight and pass, Coastwise B.C. Ramona. 175 Dec. 3 250.79 Freight and pass, Coastwise B.C. Nezko. 36 Dec. 8 12.17 Gas, motor, Burrard Inlet. Lordande. 35 Dec. 11 18.31 Gas, motor, Burrard Inlet. Cassiar. 200 Dec. 29 101.17 Freight and pass, coastwise B.C. Cassiar. 1910 Freight and pass, coastwise B.C. Princess Charlotte. <td></td> <td></td> <td>1909</td> <td></td> <td></td>			1909		
Princess Charlotte	Ophir. Vandso Lorna Doone. Rainbow (tow barge). Newera. Princess Beatrice. Celtic. Blanche. North Vancouver. Mystery. Ramona. Maude. Nezko. English Bay Roamer. Ariadne. Comox.	197 36 288 20 350 	Sept. 26. Oct. 20. Oct. 16. Oct. 16. Oct. 26. Nov. 7. Nov. 12. Nov. 13. Nov. 16. Nov. 27. Dec. 3. Dec. 5. Dec. 10. Dec. 10. Dec. 11. Dec. 20.	212.14 908.18 20.62 54.31 55.96 1,289.32 2.50 103.83 64.80 250.79 174.99 12.17 18.31 13.88 101.17	Freight, coastwise B.C. Freight and pass., coastwise B.C. Gas, Motor, inland waters. Tow barge, Nanaimo Harbour. Freight and pass., inland waters. Freight and pass., Canadian and foreign. Freight, coastwise, B.C. Oil motor, inland waters. Ferry Burrard Inlet. Tug and pass., coastwise B.C. Freight and pass., Fraser River. Salvage coastwise B.C. Gas, motor, Burrard Inlet. Gas, motor, Burrard Inlet. Gas, motor, Burrard Inlet. Freight and pass., coastwise B.C.
Active. 18 Jan. 11. 171.74 Tug and pass, coastwise B. C. Charmer 500 Jan. 15. 1,044.41 Freight and pass, coastwise B. C. Otter. 70 Jan. 18. 365.97 Freight and pass, coastwise B. C. Alert 35 Jan. 24. 43.81 Tug and pass, coastwise B. C. Alert 35 Jan. 24. 43.81 Tug and pass, coastwise B. C. Capilano. 70 Feb. 2. 231.14 Freight and pass, coastwise B. C. Coquitlam. 78 Feb. 6. 256.33 Freight and pass, coastwise B. C. Coquitlam. 78 Feb. 10. 325.94 Freight and pass, coastwise B. C. Britannia. 300 Feb. 10. 325.94 Freight and pass, coastwise B. C. M. S. Dollar. 12 Mar. 1. 4,216.13 Freight and pass, coastwise B. C. Tug and pass, coastwise B. C. M. S. Dollar. 12 Mar. 1. 4,216.13 Freight and pass, coastwise B. C. Belcarra. 230 Mar. 4. 252.64 Freight and pass, Fraser River. Sadie. 12 Mar. 2. 60.10 Tug and pass, coastwise B. C. Belcarra. 230 Mar. 4. 252.64 Freight and pass, Howe Sound. 177.88 Tug, Harrison Lake. Scowlitz. Mar. 10. 164.56 Freight and pass, Harrison Lake. Sadie Hiltz. 38 Mar. 17. 1909				557.16	Tright and pass, coastwise B.O.
Strathcona	Active Charmer Otter Alert Princess Ena Capilano Coquitlam Britannia Pilot M S. Dollar Transfer Sadie Belcarra Seowlitz S'cwala	18	Jan. 11. Jan. 15. Jan. 18. Jan. 18. Jan. 24. Feb. 2. Feb. 2. Feb. 6. Feb. 10. Feb. 15. Jar. 1 1. Jar. 2. Jar. 4. Jar. 10. Jar. 10. Jar. 17.	171.74 1,044.41 365.97 43.81 1,368.10 231.14 256.33 325.94 279.05 4,216.13 264.16 60.10 252.64 177.88 164.56	Tug and pass., coastwise B. C. Freight and pass., coastwise B. C. Freight and pass., coastwise B. C. Tug and pass., Nanaimo Harbour. Freight and pass., coastwise B. C. Freight and pass., Canadian and forcign. Freight and pass., Fraser River. Tug and pass., coastwise B. C. Freight and pass., Howe Sound. Tug, Harrison Lake. Freight and pass., Harrison Lake.
	Stratheona	500 A	iug. 25	596.28	Freight and pass., Burrard Inlet.

J. C. KINGHORN,

Hull Inspector.

STEAM VESSELS Inspected in Canada but Registered elsewhere for the year ended 31st March, 1909.

BRITISH COLUMBIA AND YUKON DIVISION.

HULL INSPECTION.

Number of Passen- gers Allowed	Date Certificate Expires	Gross Tons	Tonnage Dues and Inspection Fees Paid	Class of Vessel and where Employed
	1908			
25		1,749.29	139.92	Freight and pass., B. C., eoast
550	Dec. 31	1,691.99	135.36	wise. Freight and pass., B. C.
	1909			wise.
219	Mar. 21	824.36		Freight and pass., Canadian and foreign.
400	Apr. 20	1,169.00		Freight and pass., Canadian and foreign.
429	Apr. 22	5,218.30		Freight and pass., Canadian and foreign.
110	Apr. 30	2,796.60	223.76	Freight and pass., Canadian and foreign.
1,000	May 1	1,943.22	155.44	Freight and pass., Canadian and foreign.
360	May 1	2,417.00		Freight and pass., Canadian and foreign.
426	May 23	2,623.88		Freight and pass., Canadian
287	June 4	2,036.20		and foreign. Freight and pass., Canadian
		332.16 996.20	26.56	and foreign. Salvage B. C. coastwise. Freight and pass., Canadian
350	June 18	1,369.22	109.52	and foreign. Freight and pass., B. C.
125	June 19	506.24		coastwise. Freight and pass., Yukon
427	July 6	3,069.76		River. Freight and pass., Canadian
199	July 17	718.00		and foreign. Freight and pass., Yukon
	July 23	718.68		River. Freight, Yukon River.
		595.00		Freight and pass., Yukon River.
50	July 25	3,170.54	253.60	Freight and pass., Canadian and foreign.
587	July 27	5,250.00		Freight and pass., Canadian and foreign.
275	July 28	1,211.00		Freight and pass., Yukon River.
380	Sept. 6	2,727.80		Freight and pass., Canadian and foreign.
250	Sept. 30	203.66	100 59	Fishing B.C. coast. Freight and pass., B. C.
				coastwise.
300		/10.00	* * * * * * * * * * * * * * * * * * * *	and foreign.
450		2,898.37	231.84	Freight and pass., B. C.
150	Feb. 4	3,510.00	280.80	coastwise. Freight and pass., Canadian
291	Feb. 22	1,075.00		and foreign. Freight and pass., Canadian
90	Feb. 24	515.60	41.28	and foreign. Freight and pass., B. C.,
147	Feb. 26	3,476.29	278.08	coastwise. Freight and pass., Canadian and foreign.
	of Passengers Allowed 25 550 219 400 429 110 1,000 360 426 287 350 350 125 427 199 172 50 587 275 380 300 450 150 291	of Passengers Allowed 1908 25 Dec. 31 550 Dec. 31 1909 219 Mar. 21 400 Apr. 20 429 Apr. 22 110 Apr. 30 1,000 May 1 360 May 1 360 May 1 370 June 6 750 June 19 125 June 19 1910 172 July 23 172 July 25 587 July 27 59 July 27 275 July 28 380 Sept. 6 Sept. 30 350 Dec. 29 300 Dec. 31 1910 450 Jan. 4 1910 450 Feb. 4 1910 450 Feb. 4 Feb. 22	of Passengers Allowed Date Expires Gross Tons 1908 25 Dec. 31. 1,749.29 550 Dec. 31. 1,691.99 219 Mar. 21. 824.36 400 Apr. 20. 1,169.00 429 Apr. 22. 5,218.30 110 Apr. 30. 2,796.60 1,000 May 1. 1,943.22 360 May 1. 2,417.00 426 May 23. 2,623.88 287 June 4. 2,036.20 30 June 6. 332.16 750 June 11. 996.20 350 June 18. 1,369.22 125 June 19. 506.24 427 July 6. 3,069.76 199 July 17. 718.00 July 23. 718.68 172 July 24. 595.00 50 July 25. 3,170.54 587 July 27. 5,250.00 275 July 28. 1,211.00 380 Sept. 6. 2,727.80 Sept. 30. 203.66 350 Dec. 29. 1,369.22 300 Dec. 31. 716.00 450 J	of Passers Allowed Date Certificate Expires Gross Tons Dues and Inspection Fees Paid 1908 25 Dec. 31. 1,749.29 139.92 550 Dec. 31. 1,691.99 135.36 219 Mar. 21. 824.36

J. C. KINGHORN,

... Hull Inspector.

STEAM VESSELS Inspected for the year ended March 31st, 1909.

KEEWATIN, MANITOBA, AND NORTH WEST TERRITORIES DIVISION.

BOILERS, MACHINERY AND HULL INSPECTION.

Name of Vessel.	Number of Passengers allowed,	Date Certificates Expires.	Gross Tons.	Class of Vessel and where employed.
		1909		
Standard	10 A	pr. 14	15.78	Screw freight, and pass., Winnipeg River
Dredge No. 8			414.72	Tow dredge, Thunder Bay,
Dredge No. 7			240.00	Tow dredge, Thunder Bay.
Dredge No. 5				Tow dredge, Thunder Bay. Tow dredge, Thunder Bay.
Dredge Dominion	A	pr. 18	595.08	Tow dredge, Tunder Bay.
James Whalen F. C. Bowan	40 A	pr. 20	313.14	Screw, tug, and pass., Thunder Bay.
Laura Grace	150 A	pr. 20	63.41 85.56	Screw, tug, Thunder Bay. Screw, tug and pass., Thunder Bay.
Inez	A	pr. 21	59.10	Screw, tug, Thunder Bay,
James Adams J. D. Morrison		pr. 21	50.97	Screw, tug, Thunder Bay.
J. D. Morrison	Not issued		116.00	Screw, tug, Thunder Bay.
Meaford Welcome	Α	pr. 22	1,888.73 21.23	Screw, freight, Montreal and Duluth. Screw, tug, Thunder Bay.
Kaministique	25 A	pr. 22	105.93	Screw, tug and pass., Lake Superior.
Kaministique Dredge, I. X. L	A	pr. 22	347.57	Tow dredge, Thunder Bay.
F. A. Bowman	A	pr. 23	113.32	Screw, tug, Thunder Bay.
Minnitaga	25 A	pr. 23 pr. 23	44.58 72.57	Screw, tug and pass., Thunder Bay. Screw, tug, Thunder Bay.
Eliza Williams	A	pr. 23	50.48	Screw, tug, Thunder Bay.
J. Dudley		pr. 24	52.47	Screw, tug, Thunder Bay.
Edward Fisk		pr. 24	68.78	Screw, tug, Thunder Bay.
J. Dudley. Edward Fisk. Curlew. Oreadia. Mary Hatch. Villeneuve. Empress.	A	pr. 25	84.60 25.86	Screw, fug, Thunder Day. Screw, fish, tug Lake Superior.
Mary Hatch	A	pr. 28	121.18	Screw, tug, Lake of the Woods.
Villeneuve	39 A	pr. 28	27.85	Screw, freight and pass., Winnipeg River.
Verbena	A	pr. 28	129.28	Screw, tug, Lake of the Woods. Screw, tug and pass., Lake of the Woods.
Mather	A		73.25 144.53	Screw, tug, Lake of the Woods.
Mikado	1.50 M	av 5	241.73	Screw, pass., and freight, Lake Winnipeg.
Tempest	M	ay 4	74.66	Screw, fish tug, Lake Winnipeg.
Wolverine	50 M		278.30 36.93	Screw, pass., and freight, Lake Winnipeg. Screw, fish tug, Lake Winnipeg.
Chieftain	M:	av 5		Screw, fish tug, Lake Winnipeg.
Frederick	15 M:	ay 6	35.77	Screw, fish tug and pass., Lake Winnipeg.
Rocket			55.61	Screw, fish tug, and pass., Lake Winnipeg. Screw, pass., and freight, Lake Winnipeg.
Premier Frank Burton	75 Ms 25 Ms		413.99 93.74	Screw, pass., and freight, Lake Winnipeg. Screw, pass., and freight, Lake Winnipeg.
Daisy	Ma		26.33	Screw, fish tug, Lake Winnipeg.
Majestic	M:	v 6	63.96	Screw, tug, Lake Winnipeg.
Highlander Fisherman	Ma	ay 7		Screw, fish tug, Lake Winnipeg.
Shamrock		y 8 y 9		Screw, fish tug, Lake Winnipeg. Screw, tug, Lake of the Woods.
Kenora				Screw, pass, and freight, Kenora and Rai-
2	.,	- 0		ny River.
Otter				Screw, fish tug, Lake of the Woods. Screw, tug, Winnipeg River.
Cygnet				Screw, fully, Williampeg Miver. Screw, fish tug, Lake Winnipeg.
[dell	Ma	y 27	53.92	Screw fish tug, Lake Winnipeg.
J. M. Snith	Ma	y 28		Paddle, freight, Red River.
Alexandra	250 Ma	y 28	163.57 27.96 27	Paddle, freight and pass., Red River. Serew, fish tug, Lake Winnipeg.
Lady of the Lake N	ot issued		201.43	Serew, Dominion Government fish patrol Lake Winnipeg.
Spray	39 Ju			Screw, pass, and freight Lake Winnipeg.
Argyle Wanderer		ne 4 ne 5	77.70 8	Screw, ferry, Kenora and Keewatin.
			20.38	Screw, pass, and freight, Kenora and Shoal Lake,
Gordon Gauthier	Jui	ne 15	26.38 \$	Screw, tug, Thunder Bay.
Ethel	10 Jui	ne 17		Screw, pass., Lake of the Woods,
				Serew, tug, Lake of the Woods.
Chistle Ethel Banning	Jui	ne 19		
Instle Ethel Banning Galatea Frank Marshall.		ie 19	37.54 8	Serew, tug, Lake of the Woods. Serew, pass, and freight Lake Wabegon.

STEAM VESSELS Inspected for the year ended March 31st, 1909.

KEEWATIN, MANITOBA, AND NORTH WEST TERRITORIES DIVISION.

BOILERS, MACHINERY AND HULL INSPECTION.

Name of Vessel.	Number of Passengers allowed.	Date Certificates Expires.	Gross Tons.	Class of Vessel and where employed.
		1909		
Oryden Bell		June 22.	15.20	Screw, tug and pass., Lake Wabegon.
Jajestic	Not issued		135.22	Screw, tug and pass., Rainy Lake.
Algoma			68.59	Screw, tug, Rainy Lake.
Grin		June 27	13.80	Screw, tug, Rainy Lake.
Fort Francis	10	June 27	3.54	Screw, pass., Rainey Lake.
Vinona	10	June 24	5.16	Serew, pass., Lake of the Woods Screw, pass., and freight, Rainy River.
Fort Francis Winona Roderick Alberta	6	June 27	51.88 315.40	Paddle, pass., Red River.
Daisy Moore	670	July 6	38.31	Screw, tug, Lake of the Woods.
Estell		July 9		Screw, tug, Thunder Bay.
Oreadia				Screw, fish tug, Lake Superior.
Pewabie				Screw, private yacht, Lake Nipigo.
Ombabika	100	July 14	75.69	Screw, pass., and freight, Lake Nipigo.
iper		July 18	53.63	Screw, tug, Rosport Bay.
Jim Pullar		July 18	53.36	Screw, tug, Thunder Bay. Screw, pass., and tug, Pt. Arthur and Ro
Superior	30	July 20	88.51	
(7'G. 1		T.,1., 07	76.74	port. Screw, tug, Lake of the Woods.
Kingfisher Lady of the Lake			10.62	Screw, pass., Lake Minnitaga.
Stratheona	Not issued			Paddle, freight, Saskatchewan River.
Stratheona		Aug. 14	141.14	Screw tug Saskatchewan River,
Saskatchewan	150	Aug. 14	224.88	Screw, freight and pass., Saskatchew
				River.
John Winton		Aug. 14	18.75	Screw, tug, Saskatchewan River. Screw, tug, Saskatchewan River.
Marion			31.54 145.15	Drodge Sackatchewan River.
Rachel	40	Aug. 18		Screw, pass., and freight, Last Mounta
gu appene	40	Aug. 18	02.19	Lake
Redwing		Aug. 22	23.14	Screw, Indian Dept. Lake of the Woo
Hunter				Screw, tug, Lake of the Woods.
Cruiser		Aug. 26	26.92	Screw tug. Lake of the Woods.
Clipper Helen S	. 39	Aug. 26	52.95	Screw, tug, and pass., Lake of the Woo
Helen S		Sept. 14	12.35	Screw, tug, Lake of the Woods. Screw, tug and pass., Lake of the Wood
Catherine S	. 25	Sept. 17	66.60 36.26	
Five Roses				Screw, tug, Rainey Lake.
Laura A	10	Sept. 22	25.64	Screw pass, and freight, Rainy Lake.
Laura A	10	Sept. 25	58.23	
J. H. Upham		Sept. 25	25.85	Screw, tug, Thunder Bay.
Gracie		Sept. 26	41.19	
				Island.
Nepigon		Sept. 26		Screw, tug and pass., Lake Helon.
Argo		. Sopt. 29	19.89	
Laura M				
Viking				
S°a Gull				
Alra		Not issued	70.89	Screw fish tug, Lake Superior.
Grebe			9,30	Screw, fish tug, Lake Superior.
Beatrice M		. Sept. 30	. 36.28	Screw, fish tug, Lake Superior.
James Story				Screw, fish, Thunder Bay.
Fire King				
Isabelle				
Manitou				Screw fish tug. Lake Winnipegosis.
Kathleen				
Winawa			171.56	
		Trot Mindell	1,1,00	
			. 11,844.02	-
Total				

J. P. PHILLIPS,

Steamboat Inspector.

STEAM VESSELS Inspected in Canada but Registered Elsewhere for the year ended 31st March, 1909

KEEWATIN, MANITOBA, AND NORTH WEST TERRITORIES DIVISION.

BOILERS, MACHINERY AND HULL INSPECTION.

Name of Vessel	Number of Passen- gers Allowed	Date Certificate Expires	Gross Tons	. Class of Vessel and where employed
America		May 19	681.37	Screw, pass., Duluth and Port Arthur.

G. P. PHILLIPS,

Steamboat Inspector.

STEAM VESSELS not Inspected for the year ended March 31st, 1909.

KEEWATIN, MANITOBA, AND NORTH WEST TERRITORIES DIVISION.

BOILERS, MACHINERY AND HULL INSPECTION.

Name of Vessel	Gross	Registered	REMARKS
Name of Vessel	Tonnage	Tonnage	Why not Inspected and Class of Vessel
lferbert	21.13	9.93	Serow, tug, no application.
Brothers	32.61	25.40	S rew, tug, no application.
Trophy	7.64	5.20	Serew, tug, no application.
Sport	16.26	11.64	Serew, tug, no application.
Rambler	25.83	17.56	Serew, pass., no application.
Pastime	14.82	11.45	Screw, yacht, no application.
Savage	24.29	16.98	S rew, tug, no application.
Rat Portage	14.63	9.95	S rew, tug, no application.
Day Star	13.47 33.05		Screw, tug. no application. Screw, tug. no application.
Jim Harty	6.65	4.53	Serew, tug, no application.
John Glenn	14.07	4.28	Paddle, alligator, no application.
Ninsongus	7.67	5.02	Paddle, alligator, no application.
Undine	9.64	3.02	
Marguerite	5.75	3.92	
Iceland	33.70	22.92	Screw, tug, no application.
Fern	16.46	12.00	
Victor	26.23	16.90	
Carbarry	61.72	41.02	Serew, tug, did not have time.
Marvyl	205.07	153.05	
PioneerLady Ellen	16.44 18.57	8.44 12.63	
Little Bobs	13.19	8.97	Serew, tug, did not have time.
James Hayhew	16.94	11.64	
Mikado	24.92	16.86	Serew, tug, did not have time.
Nelson River	9.79	6.66	Paddle, freight, did not have time.
Minnitaga	17.64	12.10	Serew, tug, and pass., did not have time.
Bessie B	53.43	36.34	Sorew, tug and pass., did not have time.
Eagle	11.76	8.00	Screw, tug and pass., did not have time.
Alice Mattes	120.62		Paddle, tug and pass., did not have time.
Muriel	16.25	11.05	
Archibald Wrigley	19.85 104.59	13.50	
Eva	49.89	66.96 28.44	Serew, pass, and freight, did not have time.
Cariboo	28.65	19.49	Serew, pass, and freight, did not have time.
St. Joseph	27.06	16.06	Paddle pass and freight, did not have time.
Graham	360.39	223.71	Paddle pass and freight, did not have time
Midnight Sun	125.72	84.13	Paddle pass and freight, did not have time.
Northern Light	102.88	69.96	Paddle, pass., and freight, did not have time.
Keewatin	20.23	13.83	Screw pass, and freight, did not have time.
Hudson Bay Messenger	8.00	5.72	Screw, pass. and freight, did not have time.
Providence	7.88	6.06	Serew, pass, and freight, did not have time.
Primrose	8.90 9.71	6.06 6.20	
Lulu M. Ray	32.64	25.40	Serew, tug, not in commission.
Nora	20.23	13.76	
Josie	12.42	6.96	
Northern Light	16.03	10.91	
Wm. Whyte	17.81	12.36	Serew, tug, not in commission.
Wm. Cross	21.66	16.31	Serew, tug, not in commission.
Keewatin	81.84		Screw, tug, not in commission.
Gracic B	20.19	13.73	Screw, tug, not in commission.
Agwinde		143 13	
Wapiti		12.23	
Pathfinder	22.84 61.96	15.54 42.14	
Despatch	12.66		Serew, tug, not in commission.
Ogema	29.84		Screw, tug, not in commission.
St. Charles	28.79		Serew, tug, not in commission.
John Bull	12.66		Screw, tug, not in commission.
		·	
Total	3,501.11	1,558.27	

9-10 EDWARD VII., A. 1910,

STATEMENT of the Number of Steam Vessels added to the Dominion during the Year ended 31st March, 1909 their Class and Horse Power, whether of Wood or Iron, their Gross and Registered Tonnage, where built, and where and how_employed.

WEST ONTARIO, TORONTO DIVISION.

Name of Vessel.	Horse- power		Wood, Iron or Steel.	Gross Tonnage	Registered Tonnage	Where built.	Where and how employed.
E. B. Osler	203.60	Screw	Steel	6,787	4,361	Bridgeburg,	
T	10.00	44	337 1		0.0	Ont	Freight Lakes.
Fannie L. Baker	10.80		Mood	54	33	U.S.A., not on register.	Tug, Welland Canal.
Geo. D. Morrison	4.80	"	46	23	16	Kincardine,	ing, wenana canar.
(100, 2), MOLLECOM:	1,00						Fishing, tug, Lake Huron.
Tim Healy	6.53		66	34	26	Sandwich., O.	Tug, Lake Ontario.
The Main				445	348	Welland, O.	Dredge, Victoria Harbour.
Jack C	2.70	Screw	Wood	19	13	Fesserton, O	Tug, Waubaushene and vicinity.
Owen	13.33	"	66	49	36	Detroit, Mich	Tug, Amherstburg, and vicinity.
St. Williams (gasoline)	1.25	**	"	11	8	St. Williams, Ont	Pass., Long Point Bay.
Verda Belle	4.80		44	34	23		Fishing tug, Lake Erie.
Winnanna W. E. Rooney	37.50		и	199			Tug, Georgian Bay.
W. E. Rooney	4.80		ш	11	6	Toledo, Ohio.	Tug, Wallaceburg, and vicinity.
(T) - 4 - 1				F 000	4 00"		
Total				7,666	4,995		

JOHN DODDS,

Steamboat Inspector.

WEST ONTARIO, TORONTO DIVISION.

		1					
Dragon Rouge	9.9	Dipper, drg	Wood	231	209	Toronto, Ont.	Dredge, Toronto Harbour.
Cherokee	41.35	Twin screw	Steel	328	160	Toronto, Ont.	Pass., Muskoka Ll:s.
City Dredge No. 3	24.47	Sand suck'r	66	412	306	Toronto, Ont.	Sand sucker,
•							Toronto Bay.
Glympse	2.6	Screw	Wood	9	6	Kingston, O.	Pass., Sparrow Lake.
Charles Lyon	161.32	Two screws	Steel	1,658	1,127	Toronto, Ont.	Pass., Prescott and
							Ogdensburg.
Ida II	8.9	Screw	Wood	17	11	Kingston, O.	Yacht, Muskoka
							Lakes.
Rosena	2.4		44	6	4	Gregory	Lakes. Yacht, Muskoka
							Lakes.
Total				2,661	1,823		

J. B. STEWART,

Steamboat Inspector.

STATEMENT of the Number of Steam Vessels added to the Dominion during the Year ended 31st March, 1909, their Class and Horse Power, whether of Wood or Iron, their Gross and Registered Tonnage, where built, and where and how employed.

WEST ONTARIO, COLLINGWOOD DIVISION.

Robert Downey	Name of Vessel.	Horse- Iro power Class, o	on Gross Tonnage	Regis- tered Tonnage	Where built.	Where and how employed.
Assinbola. Dredge No. 10. 9 Dredge Wood 433 354 Saginaw, Mich. Bon Ami. 24 Screw. " 245 142 Manitowoc, Screw, pass. Sau Ste. Marie, Marie River. Nobert Downey. 9 " " 37 25 Buffalo, N.Y. Screw, tug., Nort. Channel. D. C. Whitney. 89 " " 1,490 1,290 St. Clair, Screw, freight, Mich. Lakes & Rivers. Mystery. 6 " " 53 34 Lions Head, Screw, tug., Georgia Ont. Bay. Elsie M. 8 " " 28 15 Collingwood, Ont. Screw, fish tug. Georgian Bay. Cara. 4 " " 24 16 New York, Screw, pass. Pay. Francis W. 9 " " 43 41 Collingwood, Screw, tug., Midlanc Ont. and vicinity. Nipigon. 6 " " 36 24 " Screw, tug., Midlanc Ont. and vicinity. No gross tonuage on reg. No gross tonuage on reg. 10 Dredge on reg. 11 Screw Wood 42 29 Collingwood, Screw, fish tug. Ont. Lake Erie. Togo. 2 " " 15 8 Massey, Ont. Screw, fish tug. Ont. Lake Erie. Togo. 2 " " 15 8 Massey, Ont. Screw, fish tug. Ont. Lake Erie. Togo. 2 " " 15 8 Massey, Ont. Screw, fish tug. Ont. Lake Erie. Togo. 2 " " 15 8 Massey, Ont. Screw, fish tug. Ont. Lake Erie. Togo. 2 " " 15 8 Massey, Ont. Screw, fish tug. Ont. Lake Erie. Togo. 2 " " 15 8 Massey, Ont. Screw, fish tug. Ont. Lake Erie. Togo. 2 " " 15 8 Massey, Ont. Screw, fish tug. Ont. Lake Erie. Togo. 2 " " 15 8 Massey, Ont. Screw, fish tug. Ont. Lake Erie. Togo. 2 " " 15 8 Massey, Ont. Screw, fish tug. Ont. Lake Erie. Togo. 2 " " 15 8 Massey, Ont. Screw, fish tug. Ont. Lake Erie. Togo. 2 " " 15 8 Massey, Ont. Screw, fish tug. Ont. Lake Erie. Togo. 2 " " 15 8 Massey, Ont. Screw, fish tug. Ont. Lake Erie. Togo. 20 " " 66 45 " " " " " " " " " " " " " " " " " "	Keewatin	299 Screw Stee	1 3,856	2,740		Sound and Ft.
Mich. Marie River. Screw, pass. Sau Wis Screw, pass. Sau Wis Ste. Marie,	Assiniboia					
Wis	Dredge No. 10	9 Dredge Wo	od 434	354	Saginaw, Mich.	Dredge, Sault Ste. Marie River.
D. C. Whitney	Bon Ami	24 Screw "	245	142		
Mystery	Robert Downey	9 "	37	25	Buffalo, N.Y.	
Mystery 6 " 53 34 Lions Head, Ont	D. C. Whitney	89 " "	1,490	1,290		
Elsie M. S " 28 15 Collingwood, Ont. Georgian Bay. Cara. 4 " " 24 16 New York, Screw, pass. Parr Francis W. 9 " " 43 41 Collingwood, Ont. and vicinity. Nipigon. 6 " " 36 24 " Screw, tug, Midlanc and vicinity. No gross tonnage on reg. 269 Lachine, Que Dredge, Meaford Harbour. Hattie Berry 11 Screw. Wood 42 29 Collingwood, Ont. Lake Erie. Togo. 2 " " 15 8 Massey, Ont. Screw, fish tug, Spanish River. Alva W. 11 " " 39 27 Collingwood, Ont. Lake Erie. Elgin E. 20 " " 66 45 " Kingsford 7 Dredge " 270 Buffalo, N.Y. Dredge, Collingwood, Harbour.	Mystery	6 "	53	34	Lions Head,	Screw, tug, Georgian
Cara 4 " 24 16 New York, N.Y Screw, pass., Parr Sound & vicinity Francis W. 9 " 43 41 Collingwood, Ont Screw, tug, Midland and vicinity. Screw, tug, Nipigo River. No gross tonnage No gross tonnage 24 " Screw, tug, Nipigo River. Togo. 10 Dredge on reg. 269 Lachine, Que Dredge, Meaford Harbour. Hattie Berry 11 Screw. Wood 42 29 Collingwood, Ont Screw, fish tug, Ont Lake Erie. Togo. 2 " 15 8 Massey, Ont. Screw, fish tug, Spanish River. Spanish River. Screw, fish tug, Lake Erie. Cont Screw, fish tug, Lake Erie. Lake Erie. Screw, fish tug, Lake Erie. Cont Lake Erie. Screw, fish tug, Lake Erie. Cont Screw, fish tug, Lake Erie.	Elsie M	8 "	28	15	Collingwood,	Screw, fish tug,
Francis W. 9 " " 43 Ont	Cara	4 " "	24	16	New York,	Screw, pass., Parry
Nipigon 6 " 36 24 Screw, tug, Nipigo River. Togo 10 Dredge No gross tounage on reg. 269 Lachine, Que Dredge, Meaford Harbour. Hattie Berry 11 Screw. Wood 42 29 Collingwood, Ont Lake Erie. Togo 2 " 15 8 Massey, Ont. Screw, fish tug, Spanish River. Alva W 11 " 39 27 Collingwood, Ont Lake Erie. Elgin E 20 " 66 45 " Kingsford 7 Dredge " 270 Buffalo, N.Y. Dredge, Collingwood, Harbour.	Francis W	9 "	43	41	Collingwood,	Screw, tug, Midland,
No gross tonnage on reg. 269 Lachine, Que Dredge, Meaford Hattie Berry 11 Screw. Wood 42 29 Collingwood, Screw, fish tug, Ont Lake Erie.	Nipigon	6 "	36	24		Screw, tug, Nipigon
Togo. 10 Dredge tonnage on reg. 269 Lachine, Que Dredge, Meaford Harbour. Hattie Berry 11 Screw. Wood 42 29 Collingwood, Screw, fish tug, Ont Lake Erie. Togo. 2 " " 15 8 Massey, Ont. Screw, fish tug, Spanish River. Spanish River. Alva W. 11 " " 39 27 Collingwood, Ont Lake Erie. Elgin E. 20 " " 66 45 " Lake Erie. Kingsford 7 Dredge " 270 Buffalo, N.Y. Dredge, Collingwood, Harbour.			No gross			Itivei.
Hattie Berry						
Togo. 2 " 15 Ont	Togo	10 Dredge	on reg.	269	Lachine, Que	
Togo 2 " " 15 8 Massey, Ont. Screw, fish tug, Spanish River. Alva W. 11 " " 39 27 Collingwood, Ont Lake Erie Elgin E. 20 " " 66 45 " Kingsford 7 Dredge. " 270 Buffalo, N.Y. Dredge, Collingwood, Harbour.	Hattie Berry	11 Screw Wo	od 42	29		
Alva W. 11 " " 39 27 Collingwood, Screw, fish tug, Ont Lake Erie Elgin E. 20 " " 66 45 " " " Kingsford. 7 Dredge. " 270 Buffalo, N.Y. Dredge, Collingwood, Lake Erie Harbour.	Togo	2 "	18	8		Screw, fish tug,
Elgin E	Alva W	11 "	39	27		Screw, fish tug,
Kingsford	Elgin E	20 " ,	66	3 45	"	и
Total	The seal		10.77	- F F 4 F		

E. W. McKEAN, Steamboat Inspector.

STATEMENT of the Number of Steam Vessels added to the Dominion during the year ended 31st March, 1909, their Class and Horse Power, whether of Wood or Iron, their Gross and Registered Tonnage, where built, and where and how employed.

EAST ONTARIO, KINGSTON DIVISION.

Name of Vessel.	Horse- power	Class.	Wood, Iron or Steel.	Gross Tonnage	Regis- tered Tonnage	Where built.	Where and how employed.
Glenmount	147.50	Screw	Steel	1,957	1,246	Dumbarton, G. B	Freight, Great Lakes
Mary Louise				48	46	C11 X2	Freight, Rideau Canal.
Whirl	. \$3		44	9	6	Kingston, O.	Yacht, St. Lawrence River.
Total				2,014	1,298		

T P. THOMPSON,
Steamboat Inspector.

MONTREAL DIVISION.

C. J. Booth	8	PaddleSteel	86	55 Latchford, Ont.	Freight, Montreal River.
F. J. Booth		4 4 4	90 88	57 " 23 Pembroke, O.	44
			88	23 "	Ottawa.
CastorLib	4.8	Screw Wood	31		Tug, Rivers and Canals.
Total			383	173	
	,				

WM. LAURIE, LOUIS ARPIN, Steamboat Inspectors.

QUEBEC DIVISION.

		1					
Wamponoag	13.27	Triple Ex-					
		Expan.	Wood	37.99	21.69	Brooklyn,	Pleasure yacht, Que-
NT OG	00.10		~ .			N. Y	
No. 26	28.16	Compound	Steel	49.31	. 18		Tug, St. Anne des
Escoumain	16.6	66	Wood		42.00	Scotland Escoumain	Monts & Quebec. Tug, Escoumain.
Total				161.30	64.17		

J. SAMSON,
Steamboat Inspector.

STATEMENT of the Number of Steam Vessels added to the Dominion during the year ended 31st March, 1909 their Class and Horse Power, whether of Wood or Iron, their Gross and Registered Tonnage, where built, and where and now employed.

NOVA SCOTIA DIVISION.

Name of Vessel.	Horse- power		Wood, Iron or Steel.	Gross Tonnage	Regis- tered Tonnage	Where built.	Where and how employed.
Seacrest	6.00	Screw	Wood	18.01	11.71	Tancock, N.S	Screw, fishing
Hillford	8.16		64	38.14	25.93	66	eoasting.
Chienecto	16.6			85.79			Screw, pass. and freight, Parrsboro and coasting.
Harland	33.33		44	351.94	216.68	Shelburne,	Twin screw, pass., and freight, coasting.
Alfreda	8.16	, 44	44	15.37	10.46	Tusket Wedge	Screw, fishing,
J. A. Mumford	11.6		64	114.82	9.37	Spencer's Isl., N.S.	Screw, tug, coasting.
Lottic and Marguerite	8.16		6.5	32.28	21.95	Allendale, N. S	Screw, fishing, coasting.
Keremos	2.16		"	8.21	3.80	Yarmouth,	Screw, fishing, coasting.
Lady Sybil	93.5	"	Steel	676.25	351.83	Greenock, G. B	
Hugh D	23.3		Wood	70.72	19.56	N. S	
John Hancock	3.3	4	64	43.46	29.49		Screw, pass., Annap- olis and Granville Ferry.
John Irwin	51.00	44	Steel	302.65	79.98	Paisley, G.B.	Screw, freight, coasting.
Total				1,757.64	116.94		

J. P. ESDAILE, Steamboat Inspector.

NEW BRUNSWICK AND PRINCE EDWARD ISLAND DIVISION.

Kennebecasis (gasoline)	4	Paddle	Wood	9.55	9.55	Clifton, N.B.	As a cable ferry on Kennebecasis R.
Eldred	13.5	Screw	64	25.31	17.21	The Range Queens Co., N.B.	N. B., tug, St. John
Arcola	240.0		Steel	2,598.82	1,651.0	West Hart- pool, G.B.	Freight, foreign trade.
Winnie	9	**	Wood	25.61	17.41	Jemseg, Queens Co., N.B.	St. John River, towing.
Bedeque	13.5	"	46	50.45	34.31	Liverpool, N.S	Summerside Har- bour, P.E.I., as ferry.
Rexton	4.67	Paddle	44	35.11	22.12	Rexton, N.B.	Richibucto River, towing.
Marion Irving						N. B	Coasting, New Bruns wick and P.E.I., towing.
Charley M. Scott						York Co., N.B.	towing.
Himera	213.3		Steel	3,605.54	2,351.40	Port Glasgow G.B	Freight, foreign trade.
Total.				6,407.62	4,336.03		

STATEMENT of the Number of Steam Vessels added to the Dominion during the Year ended 31st March, 1909, their Class and Horse Power, whether of Wood or Iron, their Gross and Registered Tonnage, where built, and where and how employed.

BRITISH COLUMBIA DIVISION.

Name of Vessel.	Horse- power	Class.	Wood, Iron or Steel.	Gross Tonnage	Registered Tonnage	Where built.	Where and how employed.
Port Simpson	15.	Stern wheel		607.21		Victoria, B.C.	Freight and pass., Skeena River.
DistributorSkeena	$\frac{15,00}{8.00}$		"	607.21 515.00	379.23 310.42	Vancouver, B.C.	ш
Nanoose	63.00	Screw	Steel	305.08	165.50		Tug and pass., B.C., coastwise.
Farquhar	16.6		Wood	71.72	48.77	Vancouver, B. C.	Tug, B.C., coastwise.
NonameFaultless	$\frac{26.8}{39.1}$	46	"	113.17 144.63		New West-	
B.C.P	22.8	"	"	121.43		minster, B.C Vancouver, B.C.	46
John P. Douglas	3.3		"	237.23	149.46	**	Freight and pass., Fraser River.
Jack Stuart	6.6	Twin screw motor boat	"	36.34	18.00		Pass., Minor waters.
Leebro		$\operatorname{Screw}\dots$	66	323.03		Winter D.C.	Freight, B.C. coast.
Craigflower	$\frac{2.4}{21.9}$	Stern wheel	- "	$\frac{16.56}{77.40}$			Pass., Minor waters. Pass., and tug, B.C. coast.
J. C. Bruce	3.00	Screw, motor boat	"	16.58	11.23	Vancouver,	Pass., Fraser River.
Port Mellon Flyer	5.00		66	14.69	9.99	46	Pass., Vancouver to Port Mellon.
City of Vernon	5.4	Screw	u	19.28	13.12	Long Lake, B. C	Freight and pass., Long Lake, B.C.
Andover	8.00	Stern wheel	и	176.50	111.20	Kamloops, B.C	Freight & pass. North Thompson River.
(', R. Lamb	34.2	"	ec	191.98	120.95		Freight, South Thompson River.
Creston	1.00	и	46	5.24	3.31	Nelson, B.C.	Ferry, Kootenay Lake.
Clovelly	1.2	Screw	44	7.12	4.85	Vancouver, B.C	Ferry, Okanagan Lake.
Isabella McCormack	3.3	Stern wheel	- 44	177.74	111.98	Golden, B.C.	Freight, upper Columbia River.
Kitimac	2.5	Screw motor boat	εε	18.25	12.41	Vancouver, B.C.	Pass., Minor waters.
Cowiehan	130.00			961.87	520.16		Freight and pass. B.C., coastwise.
Princess Charlotte	795.00	"	}	3,843.78	1,999.25	Glasgow, Scotland,	46
Owen (Ex-Marion)	10.6	Screw	Wood	43.55	29.62	Tacoma, Wash.	Tug, B.C. coastwise.
Hosmer	36.5	46	"	153.93	104.68	Nelson, B.C.	Car, barge, tug, Kootenay Lake.
Mogul	27.3	45	44	105.54	71.77	Nakusp, B.C.	
Tussler	6.8		44	19.45	11.00	Ballard, Wash.	Tug, B.C., coastwise.
Total,				8,931.51	5,086.41		i

J. A. THOMPSON, W. J. CULLUM,

Steamboat Inspectors.

STATEMENT of the Number of Steam Vessels added to the Dominion during the Year ended 31st March, 1909, their Class and Horse Power, whether of Wood or Iron, their Gross and Registered Tonnage, where built, and where and how employed.

BRITISH COLUMBIA AND YUKON DIVISION.

						· -	
Name of Vessel.	Horse- power		Wood, Iron or Steel.	Gross Tonnage	Regis- tered Tonnage	Where built.	Where and how employed.
Ivanhoe	39.1	Serew	Wood	181.54	123.45	Vancouver, B.C	Tug and pass., coasting, B.C.
Imp	12.9		44	55.91	34.46	New West-	coasting, D.o.
						minster, B.C.	
Charlie Gilly	6.8		**	9.53	6.41	44	Tug, Fraser River.
Asawalgit	1.2		tt	16.23	11.04	Port Simpson	Tug, coasting B.C.
Nezko (gasoline)		"	46	12.17			Pass., Burrard Inlet.
English Bay Roamer (gasoline)	3.9	"	44	18.31	12.46		Pass., Inland waters.
Marvis	22.5	4	4.6	68.55	46.62		Tug. coasting B.C.
Scowlitz	17.00	Stern wheel	44	177.88	112.07	Harrison, BC.	Tug, Harrison Lake.
Skwala	13.00	46	44	164.56			Freight and pass.,
							Harrison Lake.
Sadie Hiltz (gasoline)	3.6	Screw	tt	17.39	11.83		Pass., Inland waters.
Shuswap			44	33.00			Tug, coasting. B.C.
Total				753.07	492.74		

H. G. ROBINSON,
Steamboat Inspector.

KEEWATIN, MANITOBA, AND NORTH WEST TERRITORIES DIVISION.

						- · Makes
1.86	Screw	Wood	16.11	10.96	Kenora, Ont.	Fish, tug, Lake of the Woods.
			31.64			Tug, "
			47.13	26.97	EE	Tug, Winnipeg, Riv.
3.03		61	51.88	30.64	Rainy River.	Pass. and freight,
						Rainy River.
			53.07	29.17	Duluth, Minn	Tug, Thunder Bay.
5.63			25.85	14.21	44	46
23.26		11	171.56	100.46	Lake Nepig'n	Freight and pass.
						Lake Nepigon.
			397.24	231.04		
2	07.00 2.07 3.03 23.02 5.63 23.26	77.00 "	2.07 " " " " " " " " " " " " " " " " " " "	17.00 " " 31.64 2.07 " " 47.13 3.03 " " 51.88 33.02 " " 53.07 5.63 " " 25.85 13.26 " " 171.56	77.00 " " 31.64 18.71 2.07 " " 47.13 26.97 3.03 " " 51.88 30.64 33.02 " " 53.07 29.17 5.63 " " 25.85 14.21 171.56 100.46	17.00 " " 31.64 18.71 " 20.97 " 3.03 " " 51.88 30.64 Rainy River. 13.02 " " 53.07 29.17 Duluth, Minn 14.21 100.46 Lake Nepig'n

G. P. PHILLIPS,
Steamboat Inspector.

STATEMENT of Steam Vessels Lost, Broken up or Laid up, as unfit for service in the Dominion during the year ending 31 March, 1909, and where and how last employed.

WEST ONTARIO, TORONTO DIVISION.

Name of Vessel.	Where and how last Employed.	Gross Tonnage.	Class of Vessel and Reason of Unfitness.
Wenonah Emulator St. George Equal Rights Jennie Wilson Vick Victoria Maud S Odessa Margherita Manolia	Freight, Lakes, etc. Freight, Burks Falls Tug, Burks Falls Tug, Toronto Bay. Tug, Lake of the Bays Tug, Muskoka Lakes Tug, Thames River Tug, Georgian Bay. Tug, Georgian Bay. Yacht, Georgian Bay Freight, Muskoka Lakes.	93 25 21 6 7 13 13	Screw burned. Screw burned. Screw dismantled.

JOHN DODDS,

J. B. STEWART,

Steamboat Inspectors.

WEST ONTARIO, COLLINGWOOD DIVISION.

Name of Vessel.	Where and how last Employed.	Gross Tonnage.	Class of Vessel and Reason ^a of Unfitness.
W. E. Gladstone. R. A. McLean J. G. Gidley Iroquois Canada Mizpah W. L. Davis Shamrock	Pass., Georgian Bay and L. Huron. Tug, Georgian Bay and L. Huron. Tug, S. S. Marie River. Pass., North Channel. Pass, North Channel. Pass, Georgian Bay. Yacht, Georgian Bay. Fish tug, Lake Super.or Fish tug, Lake Superior	59 30 57 240 312 18 46	Screw wrecked. Screw burned. Screw burned. Screw burned. Screw dismantled. Screw dismantled. Screw dismantled. Screw dismantled. Screw dismantled.

E. W. McKEAN,

Steamboat Inspector.

STATEMENT of Steam Vessels Lost, Broken up or Laid up, as unfit for service in the Dominion during the year ending 31 March, 1909, and where and how last employed.

EAST ONTARIO, KINGSTON DIVISION.

			1
Name of Vessel	Where and how last Employed.	Gross Tonnage.	Class of Vessel and Reason of Unfitness.
	Tug. Kawartha Lukes Tug. Bay of Quinte		Screw, hull destroyed by fire. Screw, hull used up.

T. P. THOMPSON.

Steamboat Inspector.

MONTREAL DIVISION.

Name of Vessel.	Where and how last Employed.	Gross Tounage.	Class of Vessel and Reason of Unfitness.
Union	Tug, Ottawa River	25	Serew dismantled. Screw, unfit for use. Paddle, destroyed by fire.
Total		216	

WM. LAURIE, LOUIS ARPIN, Steamboat Inspector.

SOREL DIVISION.

Name of Vessel. Where	Where and how last Employed.	Gross	Class of Vessel and Reason
	in to the time to the time of the	Tonnage.	of Unfitness.
Rodolphe Dream	Louiseville, Sorel		Paddle, tug, destroyed by fire. Serew, pass., destroyed by ice.
	Grandes Piles, La Tuque	27.00	Serew, pass., destroyed by ice.
Total		143.00	

F. K. HAMELIN
Steamboat Inspector

STATEMENT of Steam Vessels Lost, Broken up or Laid up, as unfit for service in the Dominion during the year ending 31 March, 1909, and where and how last employed.

QUEBEC DIVISION.

Name of Vessel,	Where and how last Employed.	Gross Tonnage.	Class of Vessel and Reason of Unfitness.
	Gaspe and CampbelltonQuebec and GulfBonaventure and Petit Rocher	355	Stranded in Bay des Chaleurs. Stranded in English Bay, Anti- costi Island. Screw lost.

J. SAMSON,

Steamboot Inspector.

NEW BRUNSWICK AND PRINCE EDWARD ISLAND.

Name of Vessel.	Where and how last Employed.	Gross Tonnage.	Class of Vessel and Reason of Unfitness.
Rustler	Freight, foreign trade Tug, Miramichi River. Tug, coasting, N. B. and N. S. Pass., St. John River.	$101.54 \\ 22.26$	Screw wrecked. Paddle, sunk by ice. Screw lost. Stern wheel burned.

C. E. DALTON,

Steamboat Inspector.

BRITISH COLUMBIA DIVISION.

Name of Vessel.	Where and how last Employed.	Gross Tonnage.	Class of Vessel and Reason of Unfitness.
Venture	Tug, Kootenay Lake Freight and pass., B. C. coast Towing, B. C. coast	812.45	Screw dismantled. Twin screw burned. Sunk after stranding, lost.

J. A. THOMSON, W. J. CULLUM, Steamboat Inspectors.

STATEMENT of Steam Vessels Lost, Broken up or Laid up, as unfit for service in the Dominion during the year ending 31 March, 1909, and where and how last employed.

BRITISH COLUMBIA AND YUKON.

			
Name of Vessel.	Where and how last Employed.	Gross	Class of Vessel and Reason
Transic of Vessess	The state of the s	Tounage.	of Unfitness.
Fraser	B. C. coasting	36.20	Screw, tug, requires new boiler and extensive repairs.
Burt	B. C. coasting	50.41	Screw, tug, broken up,
	B. C. coasting		Screw, tug, wrecked.
	Fraser River	256.58	Stern wheel freight and pass., wrecked.
Constance	B. C. coasting	49.52	Screw. tug, requires extensive repairs.
Hong Kong	B. C. coasting	35.76	Serew, tug, requires extensive repairs,
John P. Douglas	Harrison Lake, B.C	237.23	Stern wheel, freight and pass, lost, burnt.
Caledonia	Skeena River	569.06	Stern wheel, lost.
Surrey	Vancouver Harbour	263.00	Paddle, ferry, broken up.
Lapwing	B. C. coasting	150.73	Screw,freight, broken up.
Favourite	B. C. coasting	25.15	Screw, tug, laid up requires extensive repairs.
Royal City	B. C. coasting	38.38	Serew, tug, dismantled.
Muriel	B' C. coasting	44.13	Screw, tug, laid up.
Minto	Harrison River	36.19	Stern wheel laid up.
	Yukon River		Stern wheel laid up.
Ariadne (gasoline)	Burrard Inlet	13.88	Destroyed by fire.
Total		2,045.05	

H. G. ROBINSON,
Steamboat Inspector

KEEWATIN, MANITOBA AND NORTH WEST TERRITORIES.

Name of Vessel.	Where and how last Employed.	Gross Tonnage.	Class of Vessel and Reason of Unfitness.
City of Selkirk. Larkin. Osprey City of Medicine Hat Brandon. Queen Alma V.	Pass., Lake Winnipeg. Pass., Lake Winnipeg. Tug, Lake Winnipeg Tug, Lake Winnipeg Pass., Saskatchewan River. Pass., Lake of the Woods Tug, Lake of the Woods Freight, Winnipeg River.	457.82 21.71 21.02 249.84 176.05 31.65	Paddle wrecked.

G. P. PHILLIPS,

Steamboat Inspector

List of Certificates of Competency and Temporary Certificates granted to Engineers of Steamboats from April 1st. 1908, to March 31st., 1909.

NTo								
No. of								
cer-	Dat						3171	
tifi-			Name.	C	an do	Address	Where	
cate.			rame.	G	rade.	Address.	Examination	17
carc.	cat						passed.	Fee
)				
	190			1				
	April	21	Amede Parent	4th Class		. Sorel, P.Q	Sorel, P.Q	5 00
4881	"	21	Horace Matte	4th " .		. Sorel. P.Q	Sorel, P.Q	5 00
4882		28	John W. Glass	Temporar	у	. Sarnia, Ont	Sarnia, Ont	2 00
4883 4884		28	Thos. W. Boyden	14 h Cl	• • • • • • • •	Kenora, Ont	Kenora, Ont	2 00
4885		23	Carl S. Sjogrem	4th Class	• • • • • • • • •	Port Delhousis Ont	Toronto, Ont	5 00
4886			Guy E. Moorehouse	3rd "		Port Dalhousie, Ont Bear River, Digby, N.S.	St John N B	5 00
4887		5	Clifton Kingsley	Temporar	v	Kenora Ont	Kenora Ont	2 00
4888	16	5	Louis Neil	11		Kenora, Ont	Kenora, Ont	2 00
4889	"	5	Philippe Riverin			Murray Bay, P.Q		
4890		5	Didace Gendron	Temporar	y	Valleyfield, Que	Montreal, Que	2 00
4891	66	5	Olivier Caplette	4th " .		St. Pierre de Sorel, P.Q	Sorel, P. Q	5 00
4892	"	6	Albert Wright	Temporary	7	Montreal, Que	Montrel, Que	2 00
4893 4894	11		Albert Wright Thos. J. Mullen			Kenora, Ont	Menora, Ont	2 00
4895	44		Felix Geffroy			L'Orignal, Que Bonaventure, P.Q		
4896	44		James Lawrence			Owen Sound Ont	Owen Sound Ont	5 00
4897	46	21	Wm. H. Bermeister	Temporary	7	Vancouver B.C	Vancouver, B.C	2 00
4898	66	21	Wilfrid Humphery	"		Victoria, B.C	Victoria, B.C	2 00
4899	66		Arthur Seguin	и		Hudson, Que		
4900	- "		David A. Macfarlane	44		Bristol, Que		
4901	June "		Alfred E. Johnston	44		Port Carling, Ont		
4902	"		Richard Lowe			Ottawa, Ont		
4904	46		Cyrias Gagne	44		Fort Frances, Ont		
4905	66		Wm. H. Linton			Fort Frances, Ont		
4906	44		Harry Brooker			Kenora, Ont		
4905	44	6	John A. Anderson	3rd Class		Nelson, B.C	Victoria, B.C	5 00
4908		10	Charles E. Long	Temporary	·	Kenora, Ont	Kenora, Ont	2 00
4909	46	10	wm. H. Martin	и		Kenora, Ont	Kenora, Ont	2 00
4910 4911	46	10	John W. H. Clark	2nd Class,	U.K	Stratford, Eng	Vancouver, B.C	5 00
4912	44	13	David Pelceathly John R. Perkins	Temporary				
4913	44	13	Daniel O'Donnell	cc .		Toronto, Ont		
4914	44	13	Elsewood Leeman	**		Smiths Falls, Ont		
4915	44	25	Washington Langdon	64		Tonroto, Ont		
4916	44	25	Wm. F. Shurie	cc		Port Carling, Ont	Toronto, Ont	2 00
4917	44	25	Wm. E. Massez	44		Port Carling, Ont		
4918	"	25	Wm. M. Thompson	44		Hunstville, Ont		
4919	44	25	Allen H. Jenkins John F. McDougall	66		Orillia, Ont		
4921	46	25	Alex. Poitras	u		Corunna, Ont		
4922	66	25	Edward Brown	66		Roberval, St. John Vancouver, B.C		
4923	66	25	Robt. T. H. McCaw	64		Hunstville, Ont		
4924	44	25	Bert. McGregor	44		Orillia, Ont		
4925	July	8.	Louis W. Moraes	44		Victoria, B.C		
4926	14	8.	Adrien Larocque	11		Sturgeon Falls, Ont		
4097	u	0	Arthur Collons	,,			Ont	
4927 4928	и	8	Arthur Gallaucher	и		Montreal, Que		
4929	и		John McCaw	14		Dorset, Ont		
4930	"		Arthur E. Wanamaker	44		Calander, Ont		
4931	44	8.	Admo, P. Pitt	(6		Reeds pt., N.B		
4932	44	8	Melvin R. R. Ball	11		Sombra, Ont		
4933	16	- 8 (Geo. Wm. Jollimore	"		Pictou, N.S	Halifax, N.S	2 00
4934	46	8	John R. Christie	"		Pictou, N.S	Halifax, N.S	2 00
4935 4936	66	81	Seymour W. Critcher	"		Yarmouth, N.S	Yarmoutn, N.S	2 00
4937	66		Nelson L. Remy Arthur E. Noyce	"		Parry Sound, Ont	Toronto, Ont	2 00
4938	ш		Frederic Masters	64		Muskoka, Ont		
4939	11	8.	John Hannan	44		Niagara on the Lake, Ont Sturgeon Falls, Ont		2 00
						Langeon I talks, OHt	Ont	2 00
4940	"	15	Jesse Kennedy	"		Kenora, Ont		
4941	44	15]	P. Aurile Martel	= u		St. Raymond, P.Q	Quebec, Que	2 00
4942		15	William Morrison	ч		Toronto, Ont		

List of Certificates of Competency and Temporary Certificates granted to Engineers of Steamboats from April 1st, 1908, to March 31st, 1909

								_
No.								
of	Dat	е					Where	73
	of cert		Name	Grad	le	Address	Examination	Fee
tifi-	cgte						was passed	
cate								
_								
40.40	1908		a m W 1	<i>a</i>		D:1 O-+	Doint Abino Ont	2 00
4943	July		Geo. T. Michiner John W. Hayes	Temporary		Smith Falls, Ont	Kingston Ont	2 00
4945			Cletus Gonyea	46		Smith Falls, Ont	. Smith Falls, Ont.	2 00
4946			William Harries	66		Vancouver, B.C	. Vancouver, B.C	2 00
4947			Anton Akerberg	+6		Lund. B.C	. Vancouver, B.C	2 00
4948			Wm. E. Ellis	44		Digby, N.S	. Digby, N.S	2 00
4949			Adelard Morrisette	**		Mattawa, Ont New Liskeard, Ont	Now Lickeard	2 00
4950		10	Frederick Constable				Ont	2 00
4951	Aug.	11	Edward Caron	44		Parry Sound, Ont	. Toronto, Ont	2 00
4952	66		John Jos. Tobin	64		Morinus, Ont	. Gravenhurst, Unt.	2 00
4953			Albert F. Stanton	"		Sparrow Lake, Ont	. Severn, Ont	2 00
4954	- 14	11	Herbert J. Dutcher			Parry Harbour, Ont	Parry, Harbour, Ont	2 00
4955	44	1.1	Francis A. McCauley	4th Class		Bolton, Ont		
4956			John Wm. Beach					
4957			Adophus Latour	ш		Ville Marie, Que	. Temiscamingue,	0.00
							Ont	2 00
4958	44	11	Alfred T. Arbin	64		New Liskeard, Ont	Ont	2 00
4959		1.1	Thea I Mullen	46		L'Orignal, Que	L'orignal, Que	2 00
4960			Thos. J. Mullen	44		Temagami, Ont	. Temagami, Unt	2 00
4961			Jos. H. Desjardins	66		Lachine, Que	. Montreal, Que	2 00
4962		11	John Donaldson	6.		New Liskeard, Ont	. New Liskeard,	
40.00			a	44			Ont	
4963 4964			Charles Parisow	64		Aylmer, Que Pork Rapids, Ont	Montreal, Ouc	2 00
4965		1.1	Harry Pratt	44		Ottawa, Ont	. Aylmer, Que	2 00
4966		11	Henry R. Huxtable	2nd Class.	U.K	Darmouth, N.S	Halifax, N.S	o 00
4967		11	Thos. A. Waterman	1st Class. U	J.K	Halfax, N.S	. Halifax, N.S	0.00
4969		11	Charles Campbell	2nd "		Pictou, N.S	Halifax, N.S	2 00
4969	*		Frank Krafve	remporary		Annapolis, N.S	Annapolis, Royal,	_ 00
1010		1.1	rectiand b. Temey				N.S	2 00
4971		11	Robert A. Pnillips	££		Mira Gut, N.S	Halifax, N.S	2 00
4972			Robt. F. Clinton	44		Bridgewater, N.S	Bridgewater, N.S.	2 00
4973			Adhemar Duguay			Roberval, P.Q Roberval, P.Q	Roberval, P.O	2 00
4974 4975	Z.		Arthur Audet				. Chicoutimi, P.Q.	2 00
4976			Jos. A. Major				. Sturgeon Falls,	
							Ont	2 00
4977	7 "	11	John Kelso	66		Sturgeon Falls, Ont	Ont	2.00
4978	3 "	1.1	Arthur Barrow	64		Prince Rupert, B.C		
4976	,						C	2 00
4979	9 "	11	Edwin H. M. Dean	3rd Class		Prince Rupert, B.C	. Prince Rupert,	0.00
							B.C	2 00
4980		11	Thos. J. Robinson	Temporary		. Wabigeon, Ont	Kenora, Ulli	2 00
4981 4982			Francis M. Cook			Blind River, Ont	Blind River, Ont.	. 2 00
4983			Leman D. Kendall	46		Fairview, B.C	Vancouver, C.B	2 00
498-	4 "		Constant Lecoanet	46		. Nominingue, Que	Montreal, Que	2 00
498	5 "	22	Henri Massicotte	44		Grandes Piles, Que	. Grandes Piles,	
400	6 "	00	Honri Codorotto	44		Almaville, P.Q	Que,	2 00
4986	0		Henri Cadorette					
400			Timest Cotternia in the			the state of the s	P.Q	2 00
498		22	Frederick, Gorree	Temporary		Peterboro, Ont	Peterboro, Ont	2 00
4989	9 "	22	John Jas, Coones			Bobcaygeon, Ont	. Kingston, Ont	2 00
499			Albert J. Randall					2 00
499 499	1	22	Frank McG. Wagner	3rd Class		Hastings, Ont	. Halifax, N.S	5 00
499	-	25	James W. Wedlock	Temporary	7	Bensfort Ont	Kingston, Unt	2 00
499	4 "	25	Alfred Perreau			Mistassini Que	Robervai, Que	- ii 170
499		25	Frederick M. Young	. 4		Young's Point, Ont	Kingston, Unt	. 2 00

List of Certificates of Competency and Temporary Certificates granted to Engineers of Steamboats from April 1st, 1908, to March 31st, 1909.

-						
No.						
of	Dat					Where
cer-	of cer		Name	Grade	Address	Examination Fee
tifi-	cate	3				was passed
cate						
	100	0				
4006	190 Aug.		Pohort Pottorson	01 (1	O LUL DEI	TI 1:0 3:0
4997	nug.	26	Robert Patterson,	Tempo and man	Wistonia B.C.	Wistonia D. C. 15 00
4998	44	99	Reginald, Mitchell Norman McIvor			
4999	44		Geo. Mongrain		Larder City, Ont Kippewa, Que	
5000	44		Percy Soul			
5001	46		John S. Muskett		Latchford, Ont	
5002	и		Richard Trist		Dryden, Ont	
5003	14		Alex. R. Denson		Bankhead, Alta	
5004	44		Jas. L. Hyndman	"	Winnipeg, Man	
5005	Sept.	16	Wm. G. Chappell		Vancouver, B.C	
5006	É4	16	William Spicer		Newboro, Ont	
5007	44	16	Charles C. Pilkey			
5008	44	16	Kenneth W. Macdonald	4th Class	Esquimalt, B.C	Victoria, B.C 5 0
5009	"	25	Merille Larocque	Temporary	Point Fortune, Que	Montreal, Que 2 0
5010	44	25	Jules Desforges	"	Calumet, Que	Montrea, Que 2 0
5011	"		John A. Cook		Grenville, Que	
5012	1		Lional Demers	"	Buckingham, Que:	Buckingham, Que 2 0
5013 5014	ł.	25	Michael D. O'Leary	4th Class	Port Dufferin, N.S	Halifax, N.S 5 0
5014		٥	John C. Munro	3rd Class	Windsor, N.S	Halifax, N.S 5 0
5016		10	Win. A. Walton	Temporary	Magnetawan, Ont	Magnetawan, Ont 2 U
5017	14	10	Chas, W. Bowerman	445 Class	Port Perry, Ont	Lindsay, Ont 2 0
5018	и	19	Wm. N. LaRush Wm. J. Liver	and Class II K	Clas Castland	Cutler, Ont 5 0
5019	16	22	Lawrence Degan	Temporery	Cornwell Ont	Cornwall. Ont 2 0
5020	44	22	Joseph Bark	"	Cornwall Ont	Kingston Ont 2 0
5021	44	22	Joseph Gagnon	3rd Class	St. Anne de Chicoutimi	Quebec Que 5 0
5022	44	22	Patrick J. McMahon	4tn Class	Charlottetown, P.E.I	Charlottetown, 5 0
	1					
	}					P.E.I
5023	"	22	Edgar Finlayson	4th Class	u	
5024	"	22	Edgar Finlayson Frank McGuigan	4th Class	и	P.E.I " 5 0 5 0
5024 5025	u	22 30	Frank McGuigan Joseph Trottier	4th Class	" " St. Charles des Grondines	P.E.I " 5 0 " 5 0 Montreal, Que 5 0
5024 5025 5026	"	$\frac{22}{30}$	Frank McGuigan Joseph Trottier Septemus W. Beaumont	4th Class	" St. Charles des Grondines Bracebridge, Ont	P.E.I " 5 0 " 5 0 Montreal, Que 5 0 Gravenhurst, Ont. 2 0
5024 5025 5026 5027	<i>u u u</i>	22 30 31 31	Frank McGuigan	4th Class 3rd Class Temporary 4th Class	st. Charles des Grondines Bracebridge, Ont Village Lauzon, Que	P.E.I
5024 5025 5026 5027 5028	"	22 30 31 31 16	Frank McGuigan Joseph Trottier Septemus W. Beaumont Raoul, E. Roy William Turner	4th Class	" St. Charles des Grondines Bracebridge, Ont Village Lauzon, Que Vancouver, B.C	P.E.I " 5 0 " 5 0 Montreal, Que 5 0 Gravenhurst, Ont. 2 0 Quebec, Que 2 0 Vancouver, B.C 2 0
5024 5025 5026 5027 5028 5029	" " Nov.	22 30 31 31 16 16	Frank McGuigan Joseph Trottier Septemus W. Beaumont Raoul, E. Roy William Turner Larne A. McAlpine	4th Class. 3rd Class. Temporary 4th Class. Temporary 4th Class.	St. Charles des Groudines Bracebridge, Ont. Village Lauzon, Que Vancouver, B.C.	P.E.I
5024 5025 5026 5027 5028	" " Nov.	22 30 31 31 16 16	Frank McGuigan Joseph Trottier Septemus W. Beaumont Raoul, E. Roy William Turner Larne A. McAlpine Edward G. Hunter	4th Class. 3rd Class. Temporary 4th Class. Temporary 4th Class. 4th Class. 4th Class.	St. Charles des Grondines Bracebridge, Ont	P.E.I
5024 5025 5026 5027 5028 5029 5030	Nov.	22 30 31 31 16 16 16	Frank McGuigan. Joseph Trottier. Septemus W. Beaumont Raoul, E. Roy William Turner. Larne A. McAlpine Edward G. Hunter. George Varney	4th Class 3rd Class Temporary 4th Class Temporary 4th Class 4th Class 4th Class 4th Class	St. Charles des Grondines Bracebridge, Ont	P.E.I
5024 5025 5026 5027 5028 5029 5030 5031 5032 5033	Nov.	22 30 31 31 16 16 16 16	Frank McGuigan Joseph Trottier Septemus W. Beaumont Raoul, E. Roy William Turner Larne A. McAlpine Edward G. Hunter George Varney Jos. Desrochers	4th Class 3rd Class Temporary 4th Class Temporary 4th Class 4th Class 4th Class 4th Class 3rd Class	St. Charles des Grondines Bracebridge, Ont. Village Lauzon, Que Vancouver, B.C " Victoria, B.C St. Croix, Que	P.E.I
5024 5025 5026 5027 5028 5029 5030 5031 5032 5033	Nov.	22 30 31 31 16 16 16 16	Frank McGuigan Joseph Trottier Septemus W. Beaumont Raoul, E. Roy William Turner Larne A. McAlpine Edward G. Hunter George Varney Jos. Desrochers Geo, E. Cunningham	4th Class 3rd Class Temporary 4th Class Temporary 4th Class 4th Class 3rd Class 2rd Class 2nd Class	St. Charles des Groudines Bracebridge, Ont Village Lauzon, Que Vancouver, B.C " " Victoria, B.C St. Croix, Que Windsor, Ont	P.E.I
5024 5025 5026 5027 5028 5029 5030 5031 5032 5033 5034 5035	Nov. " " " " Dec.	22 30 31 31 16 16 16 16 16 9	Frank McGuigan. Joseph Trottier. Septemus W. Beaumont. Raoul, E. Roy. William Turner. Larne A. McAlpine. Edward G. Hunter. George Varney. Jos. Desrochers. Geo. E. Cunningham. Wm. J. Hambley.	4th Class 3rd Class Temporary 4th Class Temporary 4th Class 4th Class 4th Class 3rd Class 3rd Class Temporary	St. Charles des Grondines Bracebridge, Ont Village Lauzon, Que Vancouver, B.C " Victoria, B.C St. Croix, Que Windsor, Ont Sidney, B.C	P.E.I
5024 5025 5026 5027 5028 5029 5030 5031 5032 5033 5034 5035	Nov. " " " " Dec. "	22 30 31 31 16 16 16 16 16 9	Frank McGuigan Joseph Trottier Septemus W. Beaumont Raoul, E. Roy William Turner Larne A. McAlpine Edward G. Hunter George Varney Jos. Desrochers Geo, E. Cunningham	4th Class 3rd Class Temporary 4th Class Temporary 4th Class 4th Class 3rd Class 4th Class 4rd Class 3rd Class 7rd Class 7rd Class 7rd Class	St. Charles des Grondines Bracebridge, Ont. Village Lauzon, Que Vancouver, B.C. " Victoria, B.C. St. Croix, Que. Windsor, Ont. Sidney, B.C. Champlain, Que.	P.E.I
5024 5025 5026 5027 5028 5029 5030 5031 5032 5033 5034 5035 5036	Nov. " " " " " " " " " " " " " " " " " "	22 30 31 31 16 16 16 16 16 9 9	Frank McGuigan. Joseph Trottier. Septemus W. Beaumont. Raoul, E. Roy. William Turner. Larne A. McAlpine. Edward G. Hunter. George Varney. Jos. Desrochers. Geo. E. Cunningham. Wm. J. Hambley. Eugene Vezina. Thos. J. Mullen. Chas. M. Arnot.	4th Class 3rd Class Temporary 4th Class Temporary 4th Class 4th Class 4th Class 3rd Class 3rd Class Temporary 3rd Class Temporary 4th Class Temporary 4rd Class Temporary 4rd Class	St. Charles des Grondines Bracebridge, Ont. Village Lauzon, Que Vancouver, B.C. " Victoria, B.C. St. Croix, Que. Windsor, Ont. Sidney, B.C. Champlain, Que L'Original, Que Toronto, Ont.	P.E.I
5024 5025 5026 5027 5028 5029 5030 5031 5032 5033 5034 5035 5036 5037	Nov. "" Dec. ""	22 30 31 31 16 16 16 16 16 9 9	Frank McGuigan. Joseph Trottier. Septemus W. Beaumont. Raoul, E. Roy. William Turner. Larne A. McAlpine. Edward G. Hunter. George Varney. Jos. Desrochers. Geo. E. Cunningham. Wm. J. Hambley. Eugene Vezina. Thos. J. Mullen. Chas. M. Arnot. Arthur Wm. White	4th Class 3rd Class Temporary 4th Class Temporary 4th Class 4th Class 4th Class 3rd Class 3rd Class Temporary 3rd Class Temporary 3rd Class Temporary 3rd Class Temporary 3rd Class	St. Charles des Grondines Bracebridge, Ont. Village Lauzon, Que Vancouver, B.C. " Victoria, B.C. St. Croix, Que. Windsor, Ont. Sidney, B.C. Champlain, Que. L'Original, Que. Toronto, Ont.	P.E.I
5024 5025 5026 5027 5028 5029 5030 5031 5032 5033 5034 5035 5036 5037	Nov. a Dec. u u	22 30 31 31 16 16 16 16 16 9 9 9 9	Frank McGuigan Joseph Trottier Septemus W. Beaumont Raoul, E. Roy William Turner Larne A. McAlpine Edward G. Hunter George Varney Jos. Desrochers Geo. E. Cunningham Wm. J. Hambley Eugene Vezina Thos. J. Mullen Chas, M. Arnot Arthur Wm. White Edgar Cole.	4th Class 3rd Class Temporary 4th Class Temporary 4th Class 4th Class 4th Class 3rd Class 2rd Class Temporary 4th Class 3rd Class Temporary 3rd Class Temporary 3rd Class Temporary 4th Class Temporary 4th Class Temporary	St. Charles des Grondines Bracebridge, Ont. Village Lauzon, Que Vancouver, B.C. " Victoria, B.C. St. Croix, Que. Windsor, Ont. Sidney, B.C. Champlain, Que. L'Original, Que. Toronto, Ont. " Dorchester, N.B.	P.E.I
5024 5025 5026 5027 5028 5029 5030 5031 5032 5033 5034 5036 5037 5038 5040	Nov. a u u u u u u u u u u u u	22 30 31 31 16 16 16 16 16 16 9 9 9 9 9	Frank McGuigan Joseph Trottier Septemus W. Beaumont Raoul, E. Roy. William Turner Larne A. McAlpine Edward G. Hunter George Varney Jos. Desrochers Geo. E. Cunningham Wm. J. Hambley Eugene Vezina Thos. J. Mullen Chas. M. Arnot Arthur Wm. White Edgar Cole Hume B. Babington	4th Class 3rd Class Temporary 4th Class Temporary 4th Class 4th Class 4th Class 3rd Class Temporary 4th Class 3rd Class 3rd Class Temporary 3rd Class Temporary 4th Class 3rd Class Temporary 4th Class Temporary 4th Class Temporary 4th Class Temporary	St. Charles des Grondines Bracebridge, Ont. Village Lauzon, Que Vancouver, B.C. " Victoria, B.C. St. Croix, Que. Windsor, Ont. Sidney, B.C. Champlain, Que L'Original, Que Toronto, Ont. " Dorchester, N.B. Prince Rupert.	P.E.I
5024 5025 5026 5027 5028 5029 5030 5031 5032 5033 5034 5035 5036 5037 5038 5040 5041	Nov. " " " " " " " " " " " " " " " " " "	22 30 31 31 16 16 16 16 16 16 9 9 9 9 9 9	Frank McGuigan Joseph Trottier Septemus W. Beaumont Raoul, E. Roy William Turner Larne A. McAlpine Edward G. Hunter George Varney Jos. Desrochers Geo. E. Cunningham Wm. J. Hambley Eugene Vezina Thos. J. Mullen Chas. M. Arnot Arthur Wm. White Edgar Cole Hune B. Babington Wm. M. Pearson	4th Class 3rd Class Temporary 4th Class Temporary 4th Class 4th Class 3rd Class 3rd Class Temporary 3rd Class Temporary 4th Class Temporary 3rd Class Temporary 4th Class Temporary 4th Class	" St. Charles des Grondines Bracebridge, Ont. Village Lauzon, Que Vancouver, B.C. " Victoria, B.C. St. Croix, Que Windsor, Ont. Sidney, B.C. Champlain, Que L'Original, Que Toronto, Ont. " Dorchester, N.B. Prince Rupert. Bedale, England.	P.E.I
5024 5025 5026 5027 5028 5030 5031 5032 5033 5034 5035 5036 5037 5038 5040 5041	Nov. Dec. u u u u u u u u u u u u	22 30 31 31 16 16 16 16 16 9 9 9 9 9 9 9 10	Frank McGuigan Joseph Trottier Septemus W. Beaumont Raoul, E. Roy William Turner Larne A. McAlpine Edward G. Hunter George Varney Jos. Desrochers Geo. E. Cunningham Wm. J. Hambley Eugene Vezina Thos. J. Mullen Chas, M. Arnot Arthur Wm. White Edgar Cole Hume B. Babington Wm. M. Pearson Wm. T. Davie	4th Class 3rd Class Temporary 4th Class Temporary 4th Class 4th Class 4th Class 3rd Class 2nd Class Temporary 4th Class 3rd Class Temporary 3rd Class Temporary 4th Class Temporary 4th Class Temporary 4th Class 3rd Class Temporary 4th Class 4th Cl	St. Charles des Grondines Bracebridge, Ont. Village Lauzon, Que Vancouver, B.C. " Victoria, B.C. St. Croix, Que. Windsor, Ont. Sidney, B.C. Champlain, Que. L'Original, Que. Toronto, Ont. " Dorchester, N.B. Prince Rupert. Bedale, England Levis, Que.	P.E.I
5024 5025 5026 5027 5028 5030 5031 5032 5033 5034 5036 5037 5038 5040 5041 5042	Nov. "" "" "" "" "" "" "" "" "" "" "" "" "	22 30 31 31 16 16 16 16 16 9 9 9 9 9 9 9 10 10 10	Frank McGuigan Joseph Trottier Septemus W. Beaumont Raoul, E. Roy. William Turner Larne A. McAlpine Edward G. Hunter George Varney Jos. Desrochers Geo, E. Cunningham Wm. J. Hambley Eugene Vezina Thos. J. Mullen Chas. M. Arnot Arthur Wm, White Edgar Cole Hune B. Babington Wm. M. Pearson Wm. T. Davie John D. Denman	4th Class 3rd Class Temporary 4th Class Temporary 4th Class 4th Class 4th Class 3rd Class 3rd Class 2nd Class 2nd Class Temporary 3rd Class Temporary 3rd Class Temporary 4th Class 4th Cl	" " St. Charles des Grondines Bracebridge, Ont. Village Lauzon, Que Vancouver, B.C. " Victoria, B.C. St. Croix, Que. Windsor, Ont. Sidney, B.C. Champlain, Que L'Original, Que Toronto, Ont. " Dorchester, N.B. Prince Rupert. Bedale, England Levis, Que. Victoria, B.C.	P.E.I
5024 5025 5026 5027 5028 5030 5031 5032 5033 5034 5035 5036 5037 5038 5040 5041 5042 5043	Nov. u u u u u u u u u u u u u u u u u u	22 30 31 31 16 16 16 16 16 19 9 9 9 9 9 9 10 10 10 10	Frank McGuigan Joseph Trottier Septemus W. Beaumont Raoul, E. Roy William Turner Larne A. McAlpine Edward G. Hunter George Varney Jos. Desrochers Geo. E. Cunningham Wm. J. Hambley Eugene Vezina Thos. J. Mullen Chas. M. Arnot Arthur Wm. White Edgar Cole Hune B. Babington Wm. T. Davie John D. Denman Thos. E. Morrison	4th Class 3rd Class Temporary 4th Class Temporary 4th Class Temporary 4th Class 4th Class 3rd Class 3rd Class Temporary 3rd Class Temporary 3rd Class Temporary 4th Class	" St. Charles des Grondines Bracebridge, Ont. Village Lauzon, Que Vancouver, B.C. " Victoria, B.C. St. Croix, Que. Windsor, Ont. Sidney, B.C. Champlain, Que. L'Original, Que. Toronto, Ont. Dorchester, N.B. Prince Rupert. Bedale, England Levis, Que. Victoria, B.C. Victoria, B.C.	P.E.I
5024 5025 5026 5027 5028 5030 5031 5032 5033 5034 5036 5037 5038 5040 5041 5042	Nov. Dec. u u u u u u u u u u u u u	22 30 31 31 16 16 16 16 16 16 9 9 9 9 9 9 9 10 10 10 10 10 10 10 10 10 10 10 10 10	Frank McGuigan Joseph Trottier Septemus W. Beaumont Raoul, E. Roy. William Turner Larne A. McAlpine Edward G. Hunter George Varney Jos. Desrochers Geo. E. Cunningham Wm. J. Hambley Eugene Vezina Thos. J. Mullen Chas. M. Arnot Arthur Wm. White Edgar Cole Hume B. Babington Wm. M. Pearson Wm. T. Davie John D. Denmau Thos. E. Morrison John F. Henry	4th Class 3rd Class Temporary 4th Class Temporary 4th Class 4th Class 4th Class 3rd Class 2nd Class Temporary 4th Class 3rd Class Temporary 3rd Class Temporary 4th Class Temporary 4th Class 3rd Class Temporary 4th Class 3rd Class Temporary 4th Class 4th "	St. Charles des Grondines Bracebridge, Ont. Village Lauzon, Que Vancouver, B.C. " Victoria, B.C. St. Croix, Que. Windsor, Ont. Sidney, B.C. Champlain, Que. L'Original, Que. Toronto, Ont. " Dorchester, N.B. Prince Rupert. Bedale, England Levis, Que. Victoria, B.C. Victoria, B.C. Gravenheurst, Ont.	P.E.I
5024 5025 5026 5027 5028 5029 5030 5031 5035 5036 5037 5039 5040 5041 5042 5043	Nov. a u u u u u u u u u u u u	22 30 31 31 16 16 16 16 16 9 9 9 9 9 9 9 10 10 10 10 10 10 10 10 10 10 10 10 10	Frank McGuigan Joseph Trottier Septemus W. Beaumont Raoul, E. Roy. William Turner Larne A. McAlpine Edward G. Hunter George Varney Jos. Desrochers Geo, E. Cunningham Wm. J. Hambley Eugene Vezina Thos. J. Mullen Chas, M. Arnot Arthur Wm. White Edgar Cole Hune B. Babington Wm. M. Pearson Wm. T. Davie John D. Denman Thos, E. Morrison John F. Henry Earl W. Sparling	4th Class 3rd Class Temporary 4th Class Temporary 4th Class Temporary 4th Class 4th Class 3rd Class 3rd Class 2nd Class Temporary 3rd Class Temporary 4th Class 4th Class 1remporary 3rd Class Temporary 4th Class 3rd Class 4th C	" St. Charles des Grondines Bracebridge, Ont. Village Lauzon, Que Vancouver, B.C. " Victoria, B.C. St. Croix, Que. Windsor, Ont. Sidney, B.C. Champlain, Que. L'Original, Que. Toronto, Ont. " Dorchester, N.B. Prince Rupert. Bedale, England Levis, Que. Victoria, B.C. Gravenheurst, Ont. Collingwood, Ont.	P.E.I
5024 5025 5026 5027 5028 5029 5030 5031 5032 5033 5034 5035 5046 5042 5043 5044 5044 5044	Nov. a u u u u u u u u u u u u	22 30 31 31 16 16 16 16 16 9 9 9 9 9 9 9 10 10 10 10 10 10 10 10 10 10 10 10 10	Frank McGuigan Joseph Trottier Septemus W. Beaumont Raoul, E. Roy. William Turner Larne A. McAlpine Edward G. Hunter George Varney Jos. Desrochers Geo. E. Cunningham Wm. J. Hambley Eugene Vezina Thos. J. Mullen Chas. M. Arnot Arthur Wm. White Edgar Cole Hume B. Babington Wm. M. Pearson Wm. T. Davie John D. Denmau Thos. E. Morrison John F. Henry	4th Class 3rd Class Temporary 4th Class Temporary 4th Class Temporary 4th Class 4th Class 3rd Class 3rd Class 2nd Class Temporary 3rd Class Temporary 4th Class 4th Class 1remporary 3rd Class Temporary 4th Class 3rd Class 4th C	St. Charles des Grondines Bracebridge, Ont. Village Lauzon, Que Vancouver, B.C. " Victoria, B.C. St. Croix, Que. Windsor, Ont. Sidney, B.C. Champlain, Que. L'Original, Que. Toronto, Ont. " Dorchester, N.B. Prince Rupert. Bedale, England Levis, Que. Victoria, B.C. Victoria, B.C. Gravenheurst, Ont.	P.E.I
5024 5025 5026 5027 5028 5029 5030 5031 5032 5033 5034 5035 5040 5041 5042 5046 5047	Nov. a a a bec, a a a a a a a a a a a a a a a a a a a	22 30 31 31 16 16 16 16 16 16 19 9 9 9 9 9 9 10 10 10 10 10 10 10 10 10 10 10 10 10	Frank McGuigan Joseph Trottier Septemus W. Beaumont Raoul, E. Roy. William Turner Larne A. McAlpine Edward G. Hunter George Varney Jos. Desrochers Geo, E. Cunningham Wm. J. Hambley Eugene Vezina Thos. J. Mullen Chas. M. Arnot Arthur Wm. White Edgar Cole Hume B. Babington Wm. M. Pearson Wm. M. Pearson Wm. T. Davie John D. Denmau Thos. E. Morrison John F. Henry Earl W. Sparling Chas. W. Routley	4th Class 3rd Class Temporary 4th Class Temporary 4th Class 4th Class 4th Class 3rd Class 2nd Class 2nd Class Temporary 4th Class 3rd Class Temporary 3rd Class Temporary 4th Class 4rd Class 1st Class, U.K 4th Class, U.K 4th " 4th " 3rd " 4th "	" St. Charles des Grondines Bracebridge, Ont. Village Lauzon, Que Vancouver, B.C. " Victoria, B.C. St. Croix, Que. Windsor, Ont. Sidney, B.C. Champlain, Que. L'Original, Que. Toronto, Ont. " Dorchester, N.B. Prince Rupert. Bedale, England Levis, Que. Victoria, B.C. Gravenheurst, Ont. Collingwood, Ont. Windsor, Ont.	P.E.I
5024 5025 5026 5027 5028 5029 5030 5031 5032 5033 5034 5035 5036 5041 5042 5043 5044 5045 5044	Nov. a a a Dec. a a a a a b a a a a a a a a a a a a a	22 30 31 31 16 16 16 16 16 16 9 9 9 9 9 9 9 9 10 10 10 10 10 10 10 10 10 10 10 10 10	Frank McGuigan Joseph Trottier Septemus W. Beaumont Raoul, E. Roy. William Turner Larne A. McAlpine Edward G. Hunter George Varney Jos. Desrochers. Geo, E. Cunningham Wm. J. Hambley Eugene Vezina Thos. J. Mullen Chas. M. Arnot Arthur Wm. White Edgar Cole Hume B. Babington Wm. M. Pearson Wm. T. Davie John D. Denmau Thos. E. Morrison John F. Henry Earl W. Sparling Chas. W. Routley Calixte C. Berlinquette.	4th Class 3rd Class Temporary 4th Class Temporary 4th Class Temporary 4th Class 4th Class 3rd Class 2rd Class 2rd Class 2rd Class 2rd Class Temporary 3rd Class Temporary 4th Class 3rd Class Temporary 4th Class 4rd Cl	" St. Charles des Grondines Bracebridge, Ont. Village Lauzon, Que Vancouver, B.C. " Victoria, B.C. St. Croix, Que. Windsor, Ont. Sidney, B.C. Champlain, Que L'Original, Que Toronto, Ont. " Dorchester, N.B. Prince Rupert. Bedale, England Levis, Que. Victoria, B.C. Victoria, B.C. Gravenheurst, Ont. Collingwood, Ont. Windsor, Ont. Quyon, Que.	P.E.I
5024 5025 5026 5026 5027 5028 5030 5031 5033 5033 5033 5036 5036 5046 5047 5046 5047 5047	Nov. a a bec, a a a a bet, a a a a a a a a a a a a a a a a a a a	22 30 31 31 16 16 16 16 16 16 9 9 9 9 9 9 9 9 10 10 10 10 19 19 19 19 19 19 19 19 19 19 19 19 19	Frank McGuigan Joseph Trottier Septemus W. Beaumont Raoul, E. Roy. William Turner Larne A. McAlpine Edward G. Hunter George Varney Jos. Desrochers Geo. E. Cunningham Wm. J. Hambley Eugene Vezina Thos. J. Mullen Chas, M. Arnot Arthur Wm. White Edgar Cole Hume B. Babington Wm. M. Pearson Wm. T. Davie John D. Denmau Thos. E. Morrison John F. Henry Earl W. Sparling Chas. W. Routley Calixte C. Berlinquette Andrew Kerr	4th Class 3rd Class Temporary 4th Class Temporary 4th Class 4th Class 4th Class 3rd Class 2nd Class Temporary 4th Class 3rd Class Temporary 3rd Class Temporary 4th Class 3rd Class Temporary 4th Class 4th Cl	" St. Charles des Grondines Bracebridge, Ont. Village Lauzon, Que Vancouver, B.C. " " Victoria, B.C. St. Croix, Que. Windsor, Ont. Sidney, B.C. Champlain, Que. L'Original, Que. Toronto, Ont. " Dorchester, N.B. Prince Rupert. Bedale, England Levis, Que. Victoria, B.C. Victoria, B.C. Victoria, B.C. Gravenheurst, Ont. Collingwood, Ont. Quyon, Que. Collingwood, Ont.	P.E.I
5024 5025 5026 5027 5028 5029 5030 5031 5032 5033 5034 5035 5046 5047 5048 5046 5047	Nov. a a a a a a a a a a a a a a a a a a	22 30 31 31 16 16 16 16 16 9 9 9 9 9 9 9 10 10 10 10 10 10 10 10 10 10 10 10 10	Frank McGuigan Joseph Trottier Septemus W. Beaumont Raoul, E. Roy. William Turner Larne A. McAlpine Edward G. Hunter George Varney Jos. Desrochers Geo, E. Cunningham Wm. J. Hambley Eugene Vezina Thos. J. Mullen Chas. M. Arnot Arthur Wm. White Edgar Cole Hume B. Babington Wm. M. Pearson Wm. T. Davie John D. Denmau Thos. E. Morrison John F. Henry Earl W. Sparling Chas. W. Routley Calixte C. Berlinquette Andrew Kerr Moses Johnson	4th Class 3rd Class Temporary 4th Class Temporary 4th Class 4th Class 4th Class 3rd Class 2nd Class 2nd Class 2nd Class Temporary 4th Class 3rd Class Temporary 4th Class 4th Cl	" St. Charles des Grondines Bracebridge, Ont. Village Lauzon, Que Vancouver, B.C. " Victoria, B.C. St. Croix, Que. Windsor, Ont. Sidney, B.C. Champlain, Que. L'Original, Que. Toronto, Ont. " Dorchester, N.B. Prince Rupert. Bedale, England Levis, Que. Victoria, B.C. Victoria, B.C. Gravenheurst, Ont. Collingwood, Ont. Quyon, Que. Collingwood, Ont. Collingwood, Ont.	P.E.I
5024 5025 5026 5027 5028 5030 5031 5032 5033 5034 5035 5036 5037 5042 5043 5044 5045 5044 5045 5045 5045 5045	Nov. a a a Dec, a a a a a a b a a a a a a a a a a a a	22 30 31 31 16 16 16 16 16 19 9 9 9 9 9 9 10 10 10 10 10 10 10 10 10 10 10 10 10	Frank McGuigan Joseph Trottier Septemus W. Beaumont Raoul, E. Roy William Turner Larne A. McAlpine Edward G. Hunter George Varney Jos. Desrochers Geo, E. Cunningham Wm. J. Hambley Eugene Vezina Thos. J. Mullen Chas. M. Arnot Arthur Wm, White Edgar Cole Hune B. Babington Wm. T. Davie John D. Denman Thos. E. Morrison John F. Henry Earl W. Sparling Chas. W. Routley Calixte C. Berlinquette Andrew Kerr Moses Johnson Charlton Kniffen	4th Class 3rd Class Temporary 4th Class Temporary 4th Class Temporary 4th Class 4th Class 3rd Class 2nd Class 2nd Class Temporary 3rd Class Temporary 4th Class 4th Class 2nd Class 2nd Class Temporary 3rd Class 4th Cl	" St. Charles des Grondines Bracebridge, Ont. Village Lauzon, Que Vancouver, B.C. " Victoria, B.C. St. Croix, Que Windsor, Ont. Sidney, B.C. Champlain, Que L'Original, Que Toronto, Ont. " Dorchester, N.B. Prince Rupert. Bedale, England Levis, Que. Victoria, B.C. Gravenheurst, Ont. Collingwood, Ont. Windsor, Ont. Quyon, Que. Collingwood, Ont. Collingwood, Ont. Collingwood, Ont. Port Dover, Ont.	P.E.I
5024 5025 5026 5027 5028 5029 5030 5031 5032 5033 5036 5035 5044 5045 5044 5045 5046 5047	"" "" "" "" "" "" "" "" "" "" "" "" ""	22 30 31 31 31 16 16 16 16 16 19 9 9 9 9 9 9 10 10 10 10 10 10 10 10 10 10 10 10 10	Frank McGuigan Joseph Trottier Septemus W. Beaumont Raoul, E. Roy. William Turner Larne A. McAlpine Edward G. Hunter George Varney Jos. Desrochers Geo. E. Cunningham Wm. J. Hambley Eugene Vezina Thos. J. Mullen Chas, M. Arnot Arthur Wm. White Edgar Cole Hune B. Babington Wm. T. Davie John D. Denmau Thos. E. Morrison John F. Henry Earl W. Sparling Chas. W. Routley Calixte C. Berlinquette Andrew Kerr Moses Johnson Charlton Kniffen Chas. L. Holmes	4th Class 3rd Class Temporary 4th Class Temporary 4th Class 4th Class 4th Class 3rd Class 2nd Class Temporary 4th Class 3rd Class Temporary 4th Class 3rd Class Temporary 4th Class 1th Cl	" St. Charles des Grondines Bracebridge, Ont. Village Lauzon, Que Vancouver, B.C. " Victoria, B.C. St. Croix, Que. Windsor, Ont. Sidney, B.C. Champlain, Que. L'Original, Que Toronto, Ont. " Dorchester, N.B. Prince Rupert. Bedale, England Levis, Que. Victoria, B.C. Victoria, B.C. Gravenheurst, Ont. Collingwood, Ont. Windsor, Ont. Quyon, Que. Collingwood, Ont. Collingwood, Ont. Port Dover, Ont. Toronto, Ont.	P.E.I
5024 5025 5026 5027 5028 5029 5030 5031 5032 5033 5034 5035 5045 5045 5045 5045 5045	" " " " " " " " " " " " " " " " " " "	22 30 31 31 31 66 166 166 166 9 9 9 9 9 9 9 100 100 101 109 7 7 7 7	Frank McGuigan Joseph Trottier Septemus W. Beaumont Raoul, E. Roy. William Turner Larne A. McAlpine Edward G. Hunter George Varney Jos. Desrochers Geo, E. Cunningham Wm. J. Hambley Eugene Vezina Thos. J. Mullen Chas. M. Arnot Arthur Wm. White Edgar Cole Hume B. Babington Wm. M. Pearson Wm. M. Pearson John D. Denman Thos. E. Morrison John F. Henry Earl W. Sparling Chas. W. Routley Calixte C. Berlinquette Andrew Kerr Moses Johnson Charlton Kniffen Chas. L. Holmes Nelson Harris.	4th Class 3rd Class Temporary 4th Class Temporary 4th Class 4th Class 4th Class 3rd Class 2nd Class Temporary 4th Class 3rd Class 4th Class 4rd Cl	" St. Charles des Grondines Bracebridge, Ont. Village Lauzon, Que Vancouver, B.C. " Victoria, B.C. St. Croix, Que. Windsor, Ont. Sidney, B.C. Champlain, Que. L'Original, Que. Toronto, Ont. " Dorchester, N.B. Prince Rupert. Bedale, England Levis, Que. Victoria, B.C. Victoria, B.C. Gravenheurst, Ont. Collingwood, Ont. Windsor, Ont. Quyon, Que. Collingwood, Ont. Collingwood, Ont. Toronto, Ont. Toronto, Ont. Wallaceburg, Ont. Wallaceburg, Ont.	P.E.I
5024 5025 5026 5026 5027 5028 5030 5031 5032 5033 5034 5035 5042 5042 5042 5043 5044 5045 5046 5047 5046 5047 5046 5047 5046 5047 5046 5047 5046 5047 5046 5047 5046 5047 5046 5047 5046 5047 5046 5047 5047 5047 5047 5047 5047 5047 5047	Nov a a a bec. a a a a a a a a a a a a a a a a a a a	22 30 31 31 31 31 31 31 31 36 46 46 46 9 9 9 9 9 9 9 9 9 10 10 10 10 10 10 10 10 10 10 10 10 10	Frank McGuigan Joseph Trottier Septemus W. Beaumont Raoul, E. Roy William Turner Larne A. McAlpine Edward G. Hunter George Varney Jos. Desrochers Geo, E. Cunningham Wm. J. Hambley Eugene Vezina Thos. J. Mullen Chas. M. Arnot Arthur Wm. White Edgar Cole Hune B. Babington Wm. T. Davie John D. Denman Thos. E. Morrison John F. Henry Earl W. Sparling Chas. W. Routley Calixte C. Berlinquette Andrew Kerr Moses Johnson Charlton Kniffen Chas, L. Holmes Nelson Harris Wm. J. Graham	4th Class 3rd Class Temporary 4th Class Temporary 4th Class 4th Class 4th Class 3rd Class 3rd Class Temporary 4th Class 4th Class 3rd Class Temporary 4th Class 3rd Class Temporary 4th Class 4th Class Temporary 4th Class 4th "	" St. Charles des Grondines Bracebridge, Ont. Village Lauzon, Que Vancouver, B.C. " Victoria, B.C. St. Croix, Que Windsor, Ont. Sidney, B.C. Champlain, Que L'Original, Que Toronto, Ont. " Dorchester, N.B. Prince Rupert. Bedale, England. Levis, Que. Victoria, B.C. Gravenheurst, Ont. Collingwood, Ont. Windsor, Ont. Quyon, Que. Collingwood, Ont. Collingwood, Ont. Collingwood, Ont. Collingwood, Ont. Toronto, Ont. Wallaceburg, Ont. Sarnia, Ont.	P.E.I
5024 5025 5026 5027 5028 5027 5038 5032 5033 5034 5035 5044 5044 5044 5044 5044	Nov. a a bec, a a a a a a a a a a a a a	22 30 31 16 16 16 16 16 16 16 19 9 9 9 9 9 9 10 10 10 10 19 7 7 7 7 7 7	Frank McGuigan Joseph Trottier Septemus W. Beaumont Raoul, E. Roy. William Turner Larne A. McAlpine Edward G. Hunter George Varney Jos. Desrochers Geo. E. Cunningham Wm. J. Hambley Eugene Vezina Thos. J. Mullen Chas, M. Arnot Arthur Wm. White Edgar Cole Hune B. Babington Wm. T. Davie John D. Denman Thos. E. Morrison John F. Henry Earl W. Sparling Chas. W. Routley Calixte C. Berlinquette Andrew Kerr Moses Johnson Charlton Kniffen Chas. L. Holmes Nelson Harris Wm. J. Graham Wm. R. Hume Wm. R. Hume	4th Class 3rd Class Temporary 4th Class Temporary 4th Class 4th Class 4th Class 3rd Class Temporary 4th Class 3rd Class Temporary 4th Class 3rd Class Temporary 4th Class 1th Cl	St. Charles des Grondines Bracebridge, Ont. Village Lauzon, Que Vancouver, B.C. " Victoria, B.C. St. Croix, Que. Windsor, Ont. Sidney, B.C. Champlain, Que. L'Original, Que. Toronto, Ont. " Dorchester, N.B. Prince Rupert. Bedale, England Levis, Que. Victoria, B.C. Victoria, B.C. Victoria, B.C. Ofravenheurst, Ont. Collingwood, Ont. Windsor, Ont. Quyon, Que. Collingwood, Ont. Port Dover, Ont. Toronto, Ont. Wallaceburg, Ont. Sarnia, Ont. Vancouver, B.C.	P.E.I
5024 5025 5026 5026 5027 5028 5030 5031 5032 5033 5034 5035 5042 5042 5042 5043 5044 5045 5046 5047 5046 5047 5046 5047 5046 5047 5046 5047 5046 5047 5046 5047 5046 5047 5046 5047 5046 5047 5046 5047 5047 5047 5047 5047 5047 5047 5047	" " " " " " " " " " " " " " " " " " "	22 30 31 16 16 16 16 16 16 16 9 9 9 9 9 9 9 10 10 10 10 19 19 7 7 7 7 7 7 7 14 14 14 14 14 14 14 14 14 14 14 14 14	Frank McGuigan Joseph Trottier Septemus W. Beaumont Raoul, E. Roy William Turner Larne A. McAlpine Edward G. Hunter George Varney Jos. Desrochers Geo, E. Cunningham Wm. J. Hambley Eugene Vezina Thos. J. Mullen Chas. M. Arnot Arthur Wm. White Edgar Cole Hune B. Babington Wm. T. Davie John D. Denman Thos. E. Morrison John F. Henry Earl W. Sparling Chas. W. Routley Calixte C. Berlinquette Andrew Kerr Moses Johnson Charlton Kniffen Chas, L. Holmes Nelson Harris Wm. J. Graham	4th Class 3rd Class Temporary 4th Class Temporary 4th Class 4th Class 4th Class 3rd Class 2nd Class Temporary 4th Class 3rd Class Temporary 4th Class 3rd Class Temporary 4th Class 3rd Class Temporary 4th Class 4th Class 3rd Class Temporary 4th Class 3rd Class 4th Class 4th Class 4th Class 4th Class 4th Class 4th "	" St. Charles des Grondines Bracebridge, Ont. Village Lauzon, Que Vancouver, B.C. " Victoria, B.C. St. Croix, Que. Windsor, Ont. Sidney, B.C. Champlain, Que. L'Original, Que. Toronto, Ont. " Dorchester, N.B. Prince Rupert. Bedale, England Levis, Que. Victoria, B.C. Victoria, B.C. Gravenheurst, Ont. Collingwood, Ont. Windsor, Ont. Quyon, Que. Collingwood, Ont. Collingwood, Ont. Toronto, Ont. Windsor, Ont. Quyon, Que. Collingwood, Ont. Collingwood, Ont. Sarnia, Ont. Wallaceburg, Ont. Sarnia, Ont. Vancouver, B.C. Vancouver, B.C. Vancouver, B.C.	P.E.I

List of Certificates of Competency and Temporary Certificates granted to Engineers of Steamboats from April 1st, 1908. to March 31st, 1909.

		_					
No.	D. t.					7171	
of	Date		AT . ma o	Consider	4.13	Where	Б
cer-	of certi	П-	Name	Grade	Address	Examination	Fee
tifi-	cate					was passed	
cate	1						
***	1909			0. 1.01			
5058	Jan.	14	Alex, Ouzilleau	2nd Class	Village Beinville, Levis	Sorel, Que	5 00
5059	"	1.1	Osear Beaudette	4th "	Que. Ste. Jean Deschaillons, Q.	Sanal Our	= 00
5060	cc		Joseph Lepage		Village Lauzon, Que		
5061	+6		Pierre Marceau		Ste. Raymond, Que		
5062	"		Philippe Despres		Bienville, Que		
5063	"		Alfred Peruse	3rd "	Beauport, Cote des Peres		
					Que.		
5064	44		Jos. J. Harrald		Toronto, Ont	Toronto, Ont	
5065			Herbert J. Dutcher		Parry Harbour, Ont	Toronto, Ont	
5066 5067	64		Albert E. Taylor		Toronto, Ont	Toronto, Ont	
5068	Ì		Chas. Howard	Atti	Montreal, Que		
5069			Geo. E. Down		Sarnia, Ont	Toronto, Ont	
5070	66		Eugene Chariait	3rd "	Keewatin, Ont	Kenora, Ont	
5071	44		Jas. Ramesbottom	4tn "	Bying Inlet, Out	Toronto, Ont	5 00
5072	16		Philip F. Rooney		Pt. Dalhousie, Ont	Toronto, Ont	
5073	*6		Frank Stevens		Toronto, Ont		
5074			Edward T. O'Neil	4(11	Toronto, Ont	Toronto, Ont	
5075			Thos. M. Fader	51td	Yarmouth, N.S	Halifax, N.S	
5076 5077	44		Murdock, McNeil Otto E. Andernach		Canso, N.S		
5078			Wm. C. Paterson		Victoria, B.C Vietoria, B.C		
5079			Jas. A. McGill		Collingwood, Ont	Collingwood, Ont.	
5080			John O. McKellar		Sault Ste. Marie, Ont		
5081			George S. Harris		Moneton, N.B	St. John, N.B	
5082		14	McLean H. Glenn	2nd " U.K	Cheverie, N.S	St. John, N.B	
5083			Wilfrid Langlois		Village Bienville, Que	Quebec, Que	
5084			Rosario Casey		Village Bienville, Que	Quebec, Que	
5085	1		Ernest A. Williamson	±(11	Montreal, Que	Montreal, Que	
5086 5087	1		Chas, Copland	4011	Sparta, Ont	Toronto, Ont	
5088	1		Thos. J. Dryburgh Jean B. Chevalier		Toronto, Ont	Toronto, Ont Sorel, Que	5 00
5089			Alfred Charbonneau		Sorel, Que	Sorel, Que	5 00
5090			Chas. W. Alley		St. Joan, N.B	St. John, N.B	
5091			John C. Leary	3rd "	St. John, N.B	St. John, N.B	
5092			Wm. L. Hurder		St. John, N.B	St. John, N.B	
5093	1		Robt. Nieholson		Kingston, Ont	Kingston, Ont	
5094 5095			Edward Spencer		Kingston, Ont	Kingston, Ont	
5096	'		William Leslie William Tait	401	Kingston, Ont	Kingston, Ont	
5097			Peter Belanger		Cornwall, Ont	Kingston, Ont	
5098			Frederick Presley		Cobourg, Ont	Kingston, Ont	
5099			Timothy Whitred		Hastings, Ont	Hastings, Ont	
5100			Frederick Brian		Garden Island, Ont	Kingston, Ont	5 00
5101			Frank Rose		Meaford, Ont	Collingwood, Ont	
5102	1		Louis L. Crawford		Wiarton, Ont	Collingwood, Ont	
5103 5104	'		George S. Rae		Owen Sound, Ont	Collingwood, Ont	
5108			Wm. H. Shouldice William Owens		Spry, Ont	Collingwood, Ont Wiarton, Ont	
5106			Oscar N. McKee		Collingwood, Ont	Collingwood, Ont	
5107			Hubert R. Dixon		Collingwood, Ont	Collingwood, Ont	
5108			Alfred J. House	3rd "	Pt. Dalhousie Ont	Toronto, Ont	
5109			John C. Carr	2nd "	Pt. Dalnousie, Ont	Toronto, Ont	
5110			George Peel			Toronto, Ont	
5111	.		Wm. E. Gorhan	4(1)		Toronto, Ont	
5112	-		Albert J. Smith	4111		Vargouver BC	
5114	,		Thos. H. Tait	me	Vancouver, C.B	· Vancouver, B.C · Vanouver, B.C	
5113			Bryan II. Palmer			Vancouver, B.C.	. 5 00
5116			Wm. G. Muir		Vancouver, B.C	Vancouver, B.C.	
5117	Feby		Philip Spicer	2nd " U.K	Mountain Hill, P.Q	Quebec, Que	5 00
5118		.3	Tneodore Breton	3rd "	Levis, P.Q	Quebec, Que	5 00
5119			Narcisse Marchand		Champlain, P.Q	Quebec, Que	
5120	71	3	3 Jean Fiset	3rd "	Village Lauzon, P.Q	. Quebec, Que	15 00

List of Certificates of Competency and Temporary Certificates granted to Engineers of Steamboats from April 1st, 1908, to March 31st, 1909.

No. of certificate	Date of cert	ifi-	Name	Grade	Address	Where Examination was passed	Fee
£191	1909		Harbart C. Carra	91 CI	~		
5121	Feby.	3	Herbert S. Cowan	3rd Class	St, John, N. B	St. John, N.B	5 00
5123	**		Wm. John Gorman		St. John, N.B	St. John, N.B	5 00
5124	44		Wm. John Young	3rd "	Glenora, Ont	Kingston Ont	5 00
5125	44	3	Chas. Cuming	1st " U.K	Charlottetown, P.E.I	St. John, N.B	5 00
5126	**		Geo. W. McDonald	ard "	Penetanguishene, Ont	Midland, Ont	5 00
5127	16		John Doran	3rd "	Midland, Ont	Midland, Ont	5 00
5128 5129	и		Fred Chester	oru	Midland, Ont	Midland, Ont	5 00
5130	"		George Wismere		Midland, Ont		
5131	cc		John Alex. Smith		Wyebridge, Ont Midland, Ont		
5132	14		James McGregor	. 2nd "	Midland, Ont	Midland, Ont	5 00
5133	ee		Arthur Bugg	3rd "	Midland, Ont		
5134	44		Wm. J. Landrigan		Midland, Ont		
5135 5136	"		Wm. Black	2611	Sarnia, Ont		
5137	44		Thos. E. Hurl	Ttill	Waubaushene, Ont		
5138	66		Geo. Duncan, Adam		Kingston, Ont Owen Sound, Ont	Collingwood Ont	5 00
5139	££		Edgerton T. Caldwell	4.4	Collingwood, Ont		
5140	**	3	Wm. T. Rennie	3rd "	Collingwood, Ont		
5141	66		Wm. F. Lessard	. 4th "	Owen Sound, Ont		
5142			Fulton Thompson		Wiarton, Ont		
5143 5144	66	3		2 Hu	Chesley, Ont	Collingwood, Ont.	5 00
5145	44		John Tuttle		Kingston, Ont	Kingston, Ont	5 00
5146	44		Frank A. Collier	0 1 "	Picton, Ont		
5147	**		Henry Jas. Atkins	3rd "	Esquimalt, B.C		
5148	44		John Urguhart	2nd "	Toronto, Ont		
5149	44		Wm. J. Neil		Collingwood, Ont		
5150 5151	11	9	George A. Morton	4th "	Owen Sound, Ont	Collingwood, Ont.	5 00
0101		ð	Richard J. Riley	Temporary	Annapolis Royal, N.S		2 00
5152	"	9	Joseph Morrow	3rd "	Waubaushene, Ont	N.S Midland Ont	
5153	ee .		Archibald Grant		Midland, Ont	Midland, Ont	5 00
5154	ш		John Sheridan	4th "	Maisonneuve, P.Q	Montreal, Que	5 00
5155	14		Ezra L. Johns	4tn "	Toronto, Ont	Toronto, Ont	5 00
5156 5157	11		Sylvester McGrath		Pt. Dalhousie, Ont	Toronto, Ont	5 00
5158	ii.		Harry D. McDonald Darmon LaRue	2 1 "	Toronto, Ont		
5159	46		George B. Fleming	1 4 9 11	Kingston, Ont		
5160		9	Albert Carpentier	2nd "	Champlain, P.Q		
5161	66	9	Elzear Beaudoin	2nd "	Village Lauzon, P.Q	Quebec, Que	5 00
5162			Cleophas Samson	1st "	Village Lauzon, P.Q	Quebec, Que	5 00
5163 5164	44		George E. Price David Miller	Ttll	Waubaushene, Ont		
5165	44		Robt. S. Debernardi	*till	Hamilton, Ont		
5166			Peter J. Holland		Port Arthur, Ont Port Arthur, Ont	Port Arthur, Ont	5 00
5167	46		Alex. F. Macdonald		Port Arthur, Ont	Port Arthur, Ont.	5 00
5168	46	18	Richard R. Challans	. 3rd "	Port Arthur, Ont	Port Arthur, Ont	5 00
5169	66		Edward L. Williams	. 4tn "	Port Arthur, Ont	Port Arthur, Ont.	5 00
5170	46		Charles Saunders	. 3rd "	Port Arthur, Ont	Port Arthur, Ont.	5 00
5171 5172			GeoF. Mann		Vancouver, B.C	Vancouver, B.C	5 00
5173			Noe Chartier		Vancouver, B.C	Vancouver, B.C	5 00
5174	46	18	Philias Boulanger	4th "	Village Bienville, P.Q	Quebec, Que	5 00
5175	46		Rodolphe Cossette		Champlain, P.Q	Montreal. Que	5 00
5176			Thelesfore Brabant	. 4th "	Casades Pt, P.Q	Montreal, Que	5 00
5177	46		Nazaire Marchand	3rd "	Cnamplain, P.Q	Montreal, Que	5 00
5178 5179	1		Alphonse Laliberté	2111	Montreal, Que		
5180			Albert Madore	, ora	Ottawa, Ont	Montreal, Que	5 00
5181	"		Jonn, J. Rourke	atici	Greenwich Hill, N.B St. John West, N.B	St. John, N.B	5 00
5182		20	John O. Wilson	. 3rd "	St. John, N.B	St. John, N.B.	5 00
5183		20	Geo. T. Bagnell	. 3rd "	St. John, N.B	St. John, N.B	5 00
5184	"	26	Jas. W. Hopwood	2nd "	Woodstock, Ont	Toronto, Ont	5 00

List of Certificates of Competency and Temporary Certificates granted to Engineers of Steamboats from April 1st, 1908, to March 31st, 1909.

·						
No. of Da certificate	tifi-	Name	Grade	Address	Where Examination was passed	Fee
190						
5185 Feby.				. Toronto, Ont		
5186 "		ur S. Doran		. Toronto, Ont		
5187 " 5188 "		nan Toolebh Brooks		. Midland, Ont		
5189 "		ur E, Wanamaker		. Toronto, Ont		
5190 "		les Lowry	. 4th "	. Toronto, Ont	Toronto, Ont	5 00
5191 "	26 Willi	am H. Baker	. 1th "	. Goderich, Ont	Toronto, Ont	. 5 00
5192 "		ge A. Lanc	. 4th "	. Midland, Ont	Toronto, Ont	5 00
0130		A. Silverthorn		. Midland, Ont		
5194 " 5195 "		A. Murphydd E. MacLeod		. Midland, Ont		
5196 "				. Indiantown, N.B		
5197 "		y Barnes		. Kelowna, B.C		
5198 "				. Vancouver, B.C		
5200 "		am Fleming	. 3rd "	Pt. Hillford, N.S		
JiiOI		d Y, Tait		Halifax, N.S.		
5202 " 5203 "		amin Tynon D. Finn		Collingwood, Ont		
5204 "		W. Kaiser		Collingwood, Ont		
5205 "		F. Wilson	. 2nd "	. Collingwood, Ont		
5206 "		Gilbert		. Wiarton, Ont		
5207 "		Murray		Collingwood, Ont		
5208 " 5209 "		P. Howardhew Dory		Collingwood, Ont Garden Island, Ont		
5210 "		k Moyle		. Morrisburg, Ont		
5211 "		L. McFaul		. Desoronto, Ont		
5212 "		J. McKenna	. 3rd "	. Brewers Mills, Ont		
5213		k McAvoy		. Seeleys Bay, Ont		
5214 "		ael S. Murray	. D16.	Kingston, Ont	Kingston, Ont	. 5 00
5215 " 5216 "		H. Smith		Cornwall, Ont		
5217 "		H Larkin		Peterboro, Ont		
5218 "		les Stillson		. Boucks Hill, Ont		
5219 Mar.		ore Michaud		. Village Bienville, Que		
5220 " 5221 "		ppe Lanciault		Sorel, P.Q		
5221 " 5222 "		e Paulde Savallee	. oru			
5223 "		i Gaudette				
5224 "		ain Lippe				
5225 "	4 Sime	on Goyet	. 4tn "	Lanoraie, P.Q		5 00
5226 "		ic Beaudet		St. Emelie, P.Q		
5227 " 5228 "		h Moreau	. #611	Village Pienvilla (1)		
5229 " -		st Cantin Gray		Village Bienville, P.QGarden Island, Ont		
5230 "		W. Sauve		Garden Island, Ont		
5231 "	4 Georg	ge Sauve	. 3rd "	. Garden Island, On:	Kingston, Ont	5 00
5232 Mar.		s McKee		- Kingston, Ont		
5233 "		ence Black		Brockville, Ont		
5234 " 5235 "		ge Jarrell Davingnon	4th "	Kingston, Ont Sorel, Que	Sorel Oue	5 00
5236 "		Laviolette		Sorel, Que	Sorel, Que	5 00
5237 "		ard Sheridan		Sorel, Que		
5238 "		s Benoit		Sorel, Que		
5239 "		Henderson		Kingston, Ont		
5240 " 5241 "		rt Vince		Kingston, Ont Levis, Que		
5242 "		rat Beaulieu		Levis, Que		
5243 "		on Toupin	. 4th "	Gatinean Point, Que	Montreal, Que	5 00
5244 "	4 Josep	on H' Nelson	. 4th "	. Keewatin, Ont	Kenora, Ont	5 00
5245 "		L. Crnicshanks		Victoria, B.C	Victoria, B.C	5 00
5246 " 5247 "		erick C. Rowsan		Berdly, Ont		
5248 "				Lindsay, Ont		
5249 "		Mullin		Garden Island, Ont		
5250 "		B. Sellers		. Halifax, N.S		

List of Certificates of Competency and Temporary Certificates granted to Engineers of Steamboats from April 1st, 1908, to March 31st, 1909

No.					
of	Date		G 1	4.11	Where
	of certifi-	Name	Grade	Address	Examination Fee
tifi-	cate				was passed
cate					
		1			
	1909				
5251	March 18	Jas. Rushford		Sarnia, Ont	
5252		Archibald McLean		Sarnia, Ont	
5253		Milton Hookwith		Courtright, Ont	5 00
5254		John Taylor		Sarnia, Ont	5 00
5255		Alexander Ariel		Sarnia, Ont	5 00
5256		W. J. Craig		Sarnia, Ont	5 00
5257		J. A. Turner	4.111	Vancouver, B.C	
5258		Theodore M. Moillet		Kamloops, B.C Vancouver, B.C	
5259	10	Richard Haws	*till		" 5 00
5260					
5261	10	W. C. Stevenson Cvril J. Davy			" " " " " " " " " " " " " " " " " " " "
5262 5263	10	Frederick W. Somerville			
5264		Henry Olsen			
5264 5265	10	Alfred H. Evans			//
5266		Matthew Gray		,,,	
5267		Jas. H. W. Mawdesley		Thorald, Ont	
5268		W. M. Tompkins		Toronto, Ont	
5269		J. Aug. McKian			
5270		Jas. H. Poidevin		"	
5271		Jonn Shickluna	3rd "	Pt. Colborne, Ont	" 5 00
5272		Ernest W. Rudd	4th "	Toronto, Ont	" 5 00
5273	" 18	James A. Findlay	1st "		
5274		Herbert R. Adam			
5275	" 18	Arthur Boucher	4th "	Sorel, Que	
5276		Henri Drolet			
5277		David Brochu		St. Romuald, Levis, Que	
5278		Napoleon Benoit		Sorel, Que	
5279		Joseph Guenard	2HQ	Village Lauzon, Que	
5280		Jas. Jos. Anderson		Mulgrave, N.S	
5281		Edward A. Todd	ord	Hampton, N.B	
5282		Louis Devine		St. John, N.B.	
5283		Zotique Belanger	ora	Janesville, Ont	
5284		Daniel Soucy		Pembroke, Ont	
5285	5 " 18	Victor Lavigne	4th	Ottawa, Ont.	
5286		Romeo Desrocher		Pembroke, Ont	
5287	10	B Donald McKay	ara	Pembroke, Ont	
5288	18	Murdock, Chas. Lloyd	oru)r embroke, Om	Temproke, Ont 5 00





REPORT

OF THE

POSTMASTER GENERAL

FOR THE

YEAR ENDED MARCH 31

1909

PRINTED BY ORDER OF PARLIAMENT



OTTAWA PRINTED BY C. H. PARMELEE, PRINTER TO THE KING'S MOST EXCELLENT MAJESTY 1909



To His Excellency the Ri ht Honourable Sir Albert Henry George, Earl Grey, Viscount Howick, Baron Grey of Howick, in the County of Northumberland, in the Peerage of the United Kingdom and a Baronet; Knight Grand Cross of Our Most Distinguished Order of Saint Michael and Saint George, &c., &c., Governor General of Canada.

MY LORD:

I have the honour to forward to Your Excellency the accompanying Report of the Post Office Department of the Dominion of Canada, for the year ended March 31, 1909, which is respectfully submitted.

I have the honour to be,

M Lord,

Your Excellency's most obedient servant,

RODOLPHE LEMIEUX,

Postmaster General.

Post Office Department, Ottawa, October 5, 1909.



CONTENTS

OF THE

REPORT OF THE DEPUTY POSTMASTER GENERAL

FOR THE FISCAL YEAR ENDED MARCH 31, 1909.

	Page.
Report of the Deputy Postmaster General	хi
General Statement of Expansion of Postal Services.	
Surplus of Revenue over Expenditure	xi
Reduction of Drop Letter Rate in Cities	xi
Changes in Domestic Regulations respecting Newspaper Postage	xıi
Extension of Free Letter Carrier Delivery Service	xii
" Special Delivery Service	
Postage Stamps, Statistics relating to	xii
Issue of Tercentenary Series of Postage Stamps	ad xiii
Number of Post Offices in operation; also estimated number of letters and other articles of mail	
matter posted	xiv
Increase in number of letters carried	χV
Increase in Revenue, &c	χV
Surplus of Revenue over Expenditure for year ended March 31, 1909	χV
Net increase in number of Post Offices, in operation on March 31, 1909 and increase in ten years	xvi
Increase in numbers of Postal Note, Money Order and Savings Bank Offices; also yearly increase	
since 1899	xvi
Total amounts remitted by Money Orders and Postal Notes yearly since June 30, 1899	xvi
Post Office Savings Bank statistics	xvii
Mail Service by land routexvii and	l xviii
Railway Mail Service	xviii
New services by railway	
Changes in existing services	xix
Dead Letter transactions.	XX
Statement letters posted in the Dominion and unpaid letters sent to the	
Dead Letter Office	xxi
Postal Stores—Comparative statement of expenditure for years 1907–1908 and 1908–1909	xxii



CONTENTS OF APPENDICES.

			====
· · · · · · · · · · · · · · · · · · ·		Appendix.	Page.
APPENDIX A. FINANCIAL STATEMENT.			
Statement of Revenue	ir ended June 30, 1898,	A A A	2 3 4 4
APPENDIX B.			
Mail Transportation.			
By land. Detail of payments in the Prince Edward Island Postal I Nova Scotia New Brunswick Mew Brunswick Montreal Kingston Kingston Montreal Moses Jaw Moses Jaw Moses Jaw Calgary Calgary Vancouver Victoria By steamboats and sailing vessels By railways. Payments for mail bags, mail locks, &c ACCOUNTING POST OFFICES		8 8 8 8 8 8 8 8 8 8 8 8 8	3 to 9 10 to 366 37 to 52 53 to 69 70 to 86 87 to 101 102 to 109 110 to 132 133 to 148 149 to 163 164 to 171 172 to 181 182 to 190 191 to 197 198 to 206 207 to 210 211 to 213 214 to 215 216
Money Order and other Transact. General Statement of Money Order business Number and amount of Money Orders issued payable wit Number and amount of Money Orders issued payable wit Number and amount of Money Orders issued abroad and Money Order transactions with the United States. Establishment of additional Foreign Exchanges, &c Average value of Money Orders issued in Canada and thereon, 1896 to 1909 inclusive Receipts and Expenditure Gross sums received from the public for commissions Share of commission allowed to Postmasters of other tha Analysis of the Money Order business. Number of Money Order Offices in each Province for past Number and Amount of Money Orders issued in each Pr years Transactions between Canada and other countries from J 31, 1909, Transactions between Canada and United Kingdom and sions. Exchange of Money Orders between Canada and other c of 1907-1908 and 1908-1909. General operations in Canada from July 1, 1867, to Marc	thin the Dominion untries. payable in Canada d average commission un city offices t seven years rovince for past seven uly 1, 1867, to March other British Posses- ountries for the years		3 3 3 3 3 3 3 3 3 3 3 3 3 3 3 3 4 4 5 5 5 5

vii

_	Appendix.	Page.
APPENDIX C—Concluded. Money Order Transactions—Concluded. Statement showing Accounting Offices in operation; gross Postal Revenue; number and amount of Money Orders issued and paid and amount of commission thereon; value of Postal Notes paid, and compensation, salary and allowances paid to Postmaster of each office. In Ontario. Quebec. Nova Scotia.	C C C C C	22 to 51 52 to 73 74 to 81
New Brunswick Prince Edward Island. Manitoba Saskatchewan Alberta British Columbia. Yukon	0 0 0 0 0 0 0 0 0 0 0 0 0 0 0 0 0 0 0 0	82 to 86 87 to 88 89 to 95 96 to 101 102 to 105 106 to 111 112
Revenue, Salaries and allowances in Connection with Non-Accounting Post Offices.		
Names of offices alphabetically arranged	D	3 to 171
APPENDIX E.		
Post Office Savings Bank. Aggregate balance at credit of depositors; increase for year; average amount to credit of each depositor. Number of accounts opened during year; number of accounts closed; number open and increase at close of year. Number and amount of deposits Average amount of each deposit Number and amount of repayments. Average amount of each withdrawal. Interest paid to depositors. "made principal Increase in number of offices receiving deposits. "in claims to moneys of deceased depositors. Statement of Post Office Savings Bank transactions for year ended March 31, 1909, and of total amount then due to depositors Arrangements for transfer of depositors' accounts from, and to, the Post Office Savings Bank of the United Kingdom Statement of the business of Post Office Savings Bank yearly from April 1, 1868, to March 31, 1909. Chart showing amount of Deposits for each Fiscal Period from April 1, 1868, to March 31, 1909.	IC IC IC IC IC IC IC IC IC IC IC	3 3 3 3 3 3 3 3 3 4 to 5 6 to 11
POSTAL NOTES.		
Statement: revenue derived from commissions. Statement: number and value of Postal Notes received from American Bank Note Company and issued to Postal Notes received in Postal Note Division and value of Postage Stamps affixed thereto to permit of broken amounts being remitted. Statement: number and value of Postal Notes returned to Postal Note Division by Postmasters. Statement: number and value paid Postal Notes received year by year at Postal Note Division for the past eleven years.	F F F	2 3 4 to 5 6 7
Losses sustained in Collecting the Postal Revenue and in Conducting		4
THE MONEY ORDER, POSTAL NOTE AND SAVINGS BANK SYSTEMS. Statement: Nature and amount of losses	G	3 to 4

·	Appendix.	Page.
APPENDIX II.		
REPORT OF LOST LETTERS.		
Abstractions from, or loss of, letters containing money	n n	2 to 6 6
APPENDIX I.		
DEAD LETTER BRANCH.		
Statement: letters received at Dead Letter branches, contents and disposal Summary	I I	2 to 5 6 and 7 8 to 27
APPENDIX J.		
POSTAGE STAMP BRANCH.		
Statement: receipts and issues of Postage Stamps	J	2 and 3
Statement: comparative increase and decrease in issue of Postage Stamps 1907- 08 and 1908-09	J	4 to 5
APPENDIX K.		
Postal Stores.		
General summary of payments	К К К	3 3 3
Stock. Special printing. Stationery. Mail bags, locks, &c Stamping material, scales and weights, &c. Street letter boxes and miscellaneous articles. Uniforms for letter carriers, transfer agents, &c	K K K K K	6 and 7 8 and 9 10 and 11 12 13
APPENDIX L.		
Railway Mail Service.		
Statement: salaries of superintendents, railway mail'clerks, transfer agents, &c. also mileage paid to mail clerks years 1894-95 to 1908-09, inclusive Comparative statement of number of railway mail clerks and transfer agents, with classification, from 1896 to 1909, inclusive. Clerks assisting superintendents in their offices. Statement: number and extent of case examinations, November, 1898, to November, 1908, inclusive. Number of superintendents, railway mail clerks and transfer agents, July 1, 1880, to April 1, 1909. Additional miles of railway over which mails were carried during year.	L L L L	2 3 3 3 4 4
Statements: New service by railway and increased mileage Increases in frequency of railway mail service (existing services) Comparative statement: miles of railway in operation on which mails are carried; daily service by postal and baggage cars and distance travelled in	L L	4 5
miles from June 30, 1895, to March 31, 1909. Detail of service by postal and baggage car. Mail service mileage by water 1907-08 and 1908-09	L L L	6 7 8



REPORT

OF THE

DEPUTY POSTMASTER GENERAL

1908-1909.

Post Office Department, Ottawa, October 5, 1909.

To the Honourable

RODOLPHE LEMIEUX, K.C., M.P.,

Postmaster General of Canada.

I have the honour to submit for your consideration the several statements annexed hereto, comprising the report for the year ending March 31, 1909. These statements show that there has been a very considerable expansion both in the service and in the transactions of the Post Office during the year.

The main points of increase are as follows:-

In the number of	Post Offices, an increase	$ \text{of.} \ldots$	656
11	Postal Note Offices, an	increase	of680
11	Money Order Offices	11	196
11	Savings Bank Offices	11	18

There has been an increase of 2,034 miles in the extent of the system over which mails are carried by railway. The number of miles which mails have been carried by railway and water routes, and ordinary land routes is greater by 1,312,073 miles than it was for the year before.

The estimated increase in the number of letters and post cards sent during the year is 19,805,000, which is over 4 per cent more than the figures of 1908.

Owing to the growth of the service in the directions mentioned, the expenditure has increased by \$586,456.66, as compared with last year, but in spite of that fact there was a surplus from the operation of the service which amounts to \$809,237.53.

REDUCTION OF "DROP LETTER" RATE IN CITIES.

A greatly desired reduction was made in August, 1908, in the rate of postage on letters posted for local delivery in cities and other places having free letter carrier delivery service. The former rate was two cents per ounce; the present rate is one cent per ounce.

хi

CHANGES IN THE DOMESTIC REGULATIONS RESPECTING NEWSPAPER POSTAGE.

Some changes have been made in the regulations respecting newspapers and periodicals posted from the office of publication addressed to regular subscribers and newsdealers. (1) The former rate of $\frac{1}{2}$ cent per pound applicable to newspapers and periodicals which required to be transmitted a distance in Canada exceeding three hundred miles, or which were addressed for delivery in a place having Free Letter Carrier Delivery service has been abolished; and now all newspapers and periodicals published not less frequently than once a month can be posted from the place of publication to any place in Canada at the bulk rate of a quarter of a cent per pound. (2) The extent of the circular area in Canada within which newspapers and periodicals published no more frequently than weekly and no less frequently than monthly can be sent free of postage to regular subscribers has been increased from an area having a radius of 20 miles to an area having a radius of 40 miles, the centre of which may either be the place of publication or some place not more than 40 miles distant therefrom, according to the wish of the publisher.

EXTENSION OF FREE LETTER CARRIER DELIVERY SERVICE AND SPECIAL DELIVERY SERVICE.

Since the publication of the Report for the year ended 31st March, 1908, the Free Letter Carrier Service has been established at the following eight places:—

In Ontario: - Chatham, Fort William, Port Arthur, Sarnia and St. Thomas,

In New Brunswick :- Moncton,

In Saskatchewan :- Regina,

In British Columbia :- New Westminster,

and the Special Delivery Service, whereby the sender of a letter, on payment of a fee of 10 cents in addition to the ordinary postage, can have his letter delivered by special messenger daily, except Sunday, at any place where the Free Letter Carrier Delivery is in operation, has also been extended to these places.

POSTAGE STAMPS,

The issue during the fiscal year shows a continued and marked expansion.

From the figures given in the comparative statement, Appendix J, it will be seen that the value of the issue for 1908-09 was \$9,216,011.07 as against \$8,685,370.05 in the previous year,—an increase of \$530,641.02 or about $6\frac{1}{10}$ per cent, whilst in volume the issue made a total of 530,117,232 pieces as compared with 481,223,267 last year, the increase in that respect being 48,893,965 pieces or, say, $10\frac{1}{6}$ per cent.

The very large growth in the output of the 1c. stamp (51,326,200) was, doubtless, caused by the reduction in August of the city drop-letter rate. Although affecting the demand for the 2c. stamp, in which there was a comparative decrease of 6,887,100 stamps, this reduction in postage rate was practically offset in the total value of the year's issue by the extraordinary increase in respect of the 1c. stamp.

To meet what appeared to be a general wish a special series of postage stamps, which has come to be known as the Tercentenary Series, was introduced as a feature of the celebration in July, 1908, of the three hundredth anniversary of the founding of Quebec by Champlain. The first supply of these stamps was sent out to Postmasters

about the middle of that month, and was on sale to the public by the time His Royal Highness the Prince of Wales reached Quebec for the celebration. The demand for the new stamps was extraordinary, and for the better part of a month was steadily kept up. The interest taken in them was, in no small measure, due to the historic associations with which in design they were so happily linked, the subjects depicted in the several denominations of the series being in variety and appropriateness admirably adapted to the end in view,—popular recognition of an epoch-making event. The denominations and subjects of these stamps, the quantities constituting the series and the value thereof, were as follows:—

Denomina- tions.	Subjects.	Quantity.	Value.
$\begin{array}{c}1\\2\\5\\7\end{array}$	Prince-Princess of Wales. Cartier-Champlain. King-Queen. "L'Abitation de Quebec". Montcalm-Wolfe. Quebec in 1700. "Partement pour l'ouest" (Champlain setting out for the West). "Arrivée de Cartier-Quebec, 1535, "(Arrival of Cartier-Quebec, 1535). Totals.	2,000,000 22,530,000 35,100,000 1,200,000 700,000 500,000 300,000 304,200	$\begin{array}{c} 225,300 \ 00 \\ 702,000 \ 00 \\ 60,000 \ 00 \\ 49,000 \ 00 \\ 50,000 \ 00 \\ 45,000 \ 00 \end{array}$

The number of duly authorized stamp vendors, other than Postmasters in the Dominion, on the 31st March, 1909, was 2,283,—an increase of 962, as compared with the same date last year.

Table showing the number of Post Offices in operation; also estimated number of Letters and other Articles of Mail Matter posted in the Dominion of Canada during the year ended March 31, 1909.

										9-	10 E	-DW	AND V
Closed Closed Parcels for United Kingdom		and other countries.	34,600	15,140	5,200	2,600	130	12,750	8,270	3,650	4,100	200	86,640
le Dominion of	Fourth Class (Packets of	Merchandise open to examination.)	3,935,000	943,000	437,000	235,000	30,000	272,000	282,000	123,000	138,000	4,800	6,399,800
er posted in t , 1909.	ss Matter.	lc. per 4 oz.	4,431,000	1,905,000	415,000	355,000	45,000	634,000	543,000	239,000	267,000	10,000	8,844,000
and other Articles of Mail Matter post during the year ended March 31, 1909.	Third Class Matter	1c. per 2 oz.	42,203,000	12,008,000	1,957,000	1,736,000	422,000	3,280,000	4,615,000	2,027,000	2,260,000	99,000	70,697,000
her Articles og the year end	Ние	Letters.	9,068,000	1,675,000	586,600	358,000	69,000	590,000	685,000	304,000	337,000	14,000	13,686,000
etters and ot during	Registered	Letters.	4,085,000	2,015,000	522,000	377,000	75,000	793,000	838,000	368,000	413,000	18,000	9,504,000
Estimated Number of Letters and other Articles of Mail Matter posted in the Dominion of Canada during the year ended March 31, 1909.	Post Cards		26,005,000	6,400,000	2,069,000	1,530,000	202,000	1,578,000	2,253,000	990,000	1,103,000	49,000	42,179,000
	Metters		187,043,000	80,504,000	34,749,000	16,700,090	3,052,000	32,181,000	35,890,000	15,774,000	17,520,000	888,000	414,301,000
Number of Offices in	operation at end of fiscal year 1909.		3,694	5,269	1,938	1,397	465	517	289	009	861	191	12,479
	Province,		Ontario	Quebec	Nova Scotia	New Brunswick	Prince Edward Island	British Columbia	Manitoba	Alberta	Saskatchewan	Yukou.	Total.

INCREASE IN LETTERS CARRIED.

The estimated increase in the number of letters carried during the year (based on the sale of stamps) is 18,290,000. The increases for the years since 1899 have been as follows:—

1900 (2c. rate adopted)	27,917,500
1901	23,357,000
1902	21,978,000
1903	22,163,000
1904	23,399,000
1905	26,351,000
1906	38,103,000
1907 (for 12 months, on basis of fiscal 9 months)	40,451,000
1908	31,916,000
1909	18,290,000

INCREASE IN REVENUE, &c.

The net revenue for the fiscal year ended March 31, 1909, compared with the previous year, shows an increase of \$293,867.55.

PREVIOUS INCREASES.

1899	*\$344,878 77
1900	1,053 25
1901	237,208 02
1902	
1903	478,001 65
1904	286,196 99
1605	
1906	
1907	
1908	
	,

^{*}Decrease.

The surplus of revenue over expenditure for the fiscal year ended March 31, 1909, was \$809,237.53.

PREVIOUS RECORD.

	~ .
Deficit.	Surplus.
1896\$781,152 19	
1897 586,539 92	
1898 47,602 30	
1899 398,917 69	
1900 461,661 87	
1901	
1902	\$ 5,109 14
1903	395,268 11
1904	304,783 90
1905	490,844 89
1906	1,011,765 31
1907 (9 months to March 31, 1907)	1,082,301 59
1908	1,101,826 64
24—в	

Statement of Post Offices in operation in Canada on March 31, 1909, showing number of Post Offices closed during past year and net increase, also increase in number of Offices during the last ten years.

Number of Post Offices in operation on March 31, 1909	12,479
Number of Post Offices established from March 31, 1908, to	721
March 31, 1909 Number of Post Offices closed during same period	65
- Trumber of Fost Offices closed during same period	00
Net increase	656

INCREASE IN TEN YEARS.

	2110341511013 221 2321 232100	
Total number of Post	Offices in 1899	9,420
11	1909	12,479
Increase		3.059

INCREASE IN POSTAL NOTE OFFICES, MONEY ORDER OFFICES AND SAVINGS BANK OFFICES FOR THE YEAR.

Increase in number	of postal	note offices	680
"	- "	money order offices	196
66	6.6	savings bank offices	18

Yearly increase in number of offices established since 1899:

	Money Order.		Postal Note (Established 1898-99).
99. 00. 01. 02. 03. 04. 05. 06. 07 (9 months period).	40 68 57 162 59 89 280 182 115	24 9 48 20 19 27 28 22 32 41	520 596 1,245 1,183 918 841 780 355 546

TOTAL AMOUNT OF MONEY REMITTED BY MONEY ORDERS AND POSTAL NOTES.

Year ended	June 30,	1899	\$15,239,486 69
"	"	1960	17,499,045 81
66	66	1901	19,415,273 62
66	"	1902	25,251,871 92
4.6	66	1903	28,914,296 82
"	"	1904	32,551,562 70
6.6	"	1905	36,229,050 84
66	"	1906	42,063,237 25
"	"	1907	48,322,523 04
66	"	1908	55,284,595 41
"	"	1909	57,740,622 84

POST OFFICE SAVINGS BANK.

	Year ended March 31, 1908	Year ended March 31, 1909	Increase	Decrease
Number of offices. Number of deposits Amount of deposits. Number of withdrawals. Amount of withdrawals. Number of accounts opened. Number of accounts closed. Number of accounts remaining open. Balance to credit of depositors.	242,386 \$12,293,544.17 116,435 \$13,610,865,95 42,530 44,403 165,691	199,884 \$9,415,569,29 115,048 \$13,132,239,00 31,611 41,407	,	10,919. 2,996. 9,796.

MAIL SERVICES BY LAND ROUTES.

Number of Contracts let by tender—	
For services previously in operation	551
For New services	71
Aggregate amount paid on all contracts let during the	
year\$130	6,916 48
Amount to be paid additional on contracts re-let esti-	
mated for usual term of four years \$85	2,685 92

The following changes were made in frequency of mail service of Post Offices in operation during the year ending 31st March, 1909.

From semi-monthly to tri-monthly, 1 office.

From six single trips monthly to two trips per week, 2 offices.

From monthly to fortnightly, 3 offices.

From fortnightly to weekly, 4 offices.

From weekly to semi-weekly,, 213 offices.

From weekly to tri-weekly, 13 offices.

From weekly to four times weekly, 5 offices.

From weekly to daily, 13 offices.

From weekly to semi-daily, 2 offices.

From semi-weekly to tri-weekly, 151 offices.

From semi-weekly to four times weekly, 15 offices.

From semi. weekly to daily, 14 offices.

From semi-weekly to semi-daily, 5 offices.

From tri-weekly to four times weekly, 6 offices.

From tri-weekly to five times weekly, 1 office.

From tri-weekly to daily, 138 offices.

From tri-weekly to nine times per week, 1 office.

From four times weekly to daily, 7 offices.

From four times weekly to fourteen times weekly, 1 office.

From daily to seven times a week, 6 offices.

From daily to semi-daily, 42 offices.

Frem daily to fourteen times a week, 1 office.

From daily to three times daily, 2 offices.

From seven times a week to fourteen times a week, 5 offices.

From semi-daily or more frequently to a greater frequency, 107 offices.

 Mileage on stage routes.
 17,441,911

 Mileage of previous year.
 17,102,214

RAILWAY MAIL SERVICE.

During the fiscal years 1908-09, 2,033.95 miles of additional railway were utilized for mail purposes, making a total actual track mileage over which mails were carried on March 31, 1909, of 23,508.54 miles.

The following statement shows the details of such additional service:

Railway.	Terminal Points.	Distance in miles.	Service.
Canadian Northern Ry """""""""""""""""""""""""""""""""""	Searchmont-Superior Mines Brandon-Carberry Emerson-South Jct Fort Frances-Int. Boundary Kelwood-McCreary Jct. Parry Sound-Pickerel River. Pickerel River-Sudbury Sudbury-Sellwood Embro-Code Jct. Guelph Jct-Goderich. Kaiser-Wolseley Lanigan-Saskatoon. Moosejaw-Outlook. Saugeen-Walkerton. Saskatoon-Wilkie Toronto-Sudbury Chatham-Cedar Springs Galt-Berlin Winnipeg-Wainwright. Plum Coulee-Kronsgart. Bannerman-Brandon. Morden-Haskett. Dudswell JctLime Ridge Napierville-St. Constant Jct. New Westminster-Coverdals. Englehart-Matheson Matheson-Cockrane Jct. New Liskeard-Earlton Windsor-Leamington	102: 33: 4:9 95:3 23: 75:5 118:5 37:7 100:8 253:7 15: 16:5 666:4 7:2 65:74 13:2 4:3	B.C. daily ex. Sunday. B.C. tri-weekly. B.C. " R.P.O.daily ex. Sunday B.C. " B.C. daily ex. Sunday. R.P.O. " R.P.O. " R.P.O. " R.P.O. " R.P.O. " B.C. tri-weekly. B.C. daily ex. Sunday. B.C. tri-weekly. B.C. " B.C. Sunday.
		2,033 95	

RAILWAY MAIL SERVICE—Continued.

CHANGES IN EXISTING SERVICES.

During the year there have been established the following increases in the frequency of railway mail service:— \Box

Montreal—Ouebec 172.4 by B.C. B.C. service superseded by R.P.O.				
bee Ry. Montreal—St. Jerome. 73 2 Canadian Pacific Ry Castlegar Jct—Rossland. 29 3 " Cowansville—Sutton. 12 44 " Foster—Knowlton. 58 31	Railway.	Terminal Points.	in	Particulars.
bee Ry. Montreal—St. Jerome. 73 2 Canadian Pacific Ry Castlegar Jct—Rossland. 29 3 " Cowansville—Sutton. 12 44 " Foster—Knowlton. 58 31	0 11 27 11 0			
by B.C. Cowansville—Sutton 12-44 5-3 Grandes Piles—Trois Rivières 29-53 Grand Trunk Pacific Ry Grand Trunk Pacific Ry Grand Trunk Ry Levis—Richmond 25-48 Grand Trunk Ry London—Sarnia 15-49 Great Northern Ry Blaine—Vancouver 35-78 Great Northern Ry Blaine—Vancouver 37-8 Great Northern Ry Blaine—Vancouver 36-79 Great Northern Ry Blaine—Vancouver 37-8 Grand Trunk Ry Levis—File—Dudsee 24-79 Great Northern Ry Blaine—Vancouver 37-8 Grand Trunk Ry Levis—St. George 24-79 Great Northern Ry Blaine—Vancouver 37-8 Grand Trunk Ry Levis—Richmond 48-89 Great Northern Ry Blaine—Vancouver 37-8 Grand Trunk Ry Levis—File—Dudsee 24-79 Great Northern Ry Blaine—Vancouver 37-8 Grand Trunk Ry Levis—Richmond 48-89 Great Northern Ry Blaine—Vancouver 37-8 Great Northern Ry Blaine—Vancouver 37-8 Grand Trunk Ry Levis—File—Dudsee 48-89 Great Northern Ry Blaine—Vancouver 37-8 Great Northern Ry	Canadian Northern Que	Managal St. Lamma	mo.o	P.C. sowies supercoded by P.P.O.
by B.C. Cowansville—Sutton 12-44 5-3 Grandes Piles—Trois Rivières 29-53 Grand Trunk Pacific Ry Grand Trunk Pacific Ry Grand Trunk Ry Levis—Richmond 25-48 Grand Trunk Ry London—Sarnia 15-49 Great Northern Ry Blaine—Vancouver 35-78 Great Northern Ry Blaine—Vancouver 37-8 Great Northern Ry Blaine—Vancouver 36-79 Great Northern Ry Blaine—Vancouver 37-8 Grand Trunk Ry Levis—File—Dudsee 24-79 Great Northern Ry Blaine—Vancouver 37-8 Grand Trunk Ry Levis—St. George 24-79 Great Northern Ry Blaine—Vancouver 37-8 Grand Trunk Ry Levis—Richmond 48-89 Great Northern Ry Blaine—Vancouver 37-8 Grand Trunk Ry Levis—File—Dudsee 24-79 Great Northern Ry Blaine—Vancouver 37-8 Grand Trunk Ry Levis—Richmond 48-89 Great Northern Ry Blaine—Vancouver 37-8 Great Northern Ry Blaine—Vancouver 37-8 Grand Trunk Ry Levis—File—Dudsee 48-89 Great Northern Ry Blaine—Vancouver 37-8 Great Northern Ry	Conscient Posice Day	Contluces Let Readend		
Covansville—Sutton	Canadian Facine Ky	Castlegar Sct—Rossland	200	
Foster—Knowlton. Grandes Piles—Trois Rivières. Guelph Jet.—Toronto. Grande Stettler Montreal—Ottawa. Montreal—Ottawa. Montreal—Quebec. Orangeville—Teeswater. Reston Wolseley. St. Hyacinthe—St. Hugues. St. Hyacinthe—St. Hugues. St. Constant Jet.—Montreal. St. Constant Jet.—Montreal. Toronto—Romford Jet. St. Watrous—Wainwright. Grand Trunk Pacific Ry. Grand Trunk Ry. Levis—Richmond. Montreal—Dundee. Toronto—Romford. Montreal—Dundee. Toronto—Romford. St. Constant Ry. Levis—Richmond. Montreal—Dundee. Toronto—Romford. Montreal—St. Ry. Montreal—Dundee. Toronto—Romford. Montreal—Walone. Montreal—Balone. Montreal—Balone. Montreal—Malone. Montreal—Malone. Montreal—Malone. Montreal—Malone. Montreal—Malone. Montreal—Malone. Montreal—Malone. Montreal—Beauce Jet.—St. George. Madditional daily ex. Sunday service by B.C. Additional daily ex. Sunday service		Cowansville-Sutton	12:44	
Grandes Piles—Trors Riveres. Guelph Jet.—Toronto. Guelph Jet.—Toronto. Guelph Jet.—Toronto. Guelph Jet.—Toronto. Montreal—Ottawa. Montreal—Ottawa. Montreal—Ottawa. Montreal—Quebec. Termiskaming & Northern Ontario Ry. New Liskeard—Englehart. Guelph Jet.—Toronto. Grandes Piles—Troronto. Guelph Jet.—Toronto. Guelph Jet.—Toronto. Guelph Jet.—Toronto. Guelph Jet.—Toronto. Guelph Jet.—Toronto. Guelph Jet.—Toronto. Montreal—Ottawa. Montreal—Ottawa. Montreal—Quebec. 111 4 Additional daily ex. Sunday service by B.C. Additional tri-weekly service by B.C. Additional tri-weekly service by B.C. Additional weekly service by B.C. Additional weekly service by B.C. Additional weekly service by B.C. Additional daily ex. Sunday service by B.C. Additional daily ex. Sunday service by B.C. Additional daily ex. Sunday service by B.C. Additional weekly service by B.C. Additional weekly service by B.C. Additional weekly service by B.C. Additional daily ex. Sunday service by B.C. Additional weekly service by B.C. Additional weekly service by B.C. B.C. service superseded by R.P.O. Additional weekly service by B.C. Additional daily ex. Sunday service by B.C. A				11 11 11
Guelph Jct.—Toronto 39 2 Lacombe—Stettler 49 6 B.C. service superseded by R.P.O. Consider a Montreal—Ottawa 111 4 11 11				B.C. service superseded by R.P.O.
Lacombe—Stettler 49.6 111.4 Montreal—Ottawa 111.4 Montreal—Quebec 172.4 Additional daily ex. Sunday service by B.C. B.C. service superseded by R.P.O. Additional daily ex. Sunday service by B.C. B.C. service superseded by R.P.O. Additional daily ex. Sunday service by B.C.				
Montreal—Ottawa. 111 4 11 4 11 4 11 4 11 4 11 4 11 4 11 4 11 4 11 4 11 4 11 4 11 4 11 4 11 4 11 4 11 4 11 4 11 4 11 4 11 4 11 4 11 4 11 4 11 4 11 4 11 4 11 4 1 4 11 4 11 4 1 4 11 4 1 11 4 11 4 1 4 11 4 11 4 1 4 11 4 1 11 4 1 4 11 4 1 11 4 11 4 11 4 1 11 4 11 4 11 4 1 11 4 11 4 1 4 11 4 11 4 11 4 1 11 4 1 4 111				
Montreal—Quebec				
Montreal—Quebec				Additional daily ex. Sunday service
Orangeville—Teeswater		Montreal—Onebec	172:4	
Port Burwell—Ingersoll. Reston Wolseley. St. Hyacinthe—St. Hugues. St. Hyacinthe—St. Hugues. Saskatoon—Asquith. Strassburg Stn—Lanigan. St. Constant Jct.—Montreal. Toronto—Romford Jct. Strand Trunk Pacific Ry. Watrous—Wainwright. Grand Trunk Ry. Levis—Richmond. Montreal—Dundee. Blaine—Vancouver. Blaine—Vancouver. Blaine—Vancouver. Blaine—Vancouver. Blaine—Vancouver. Blaine—Vancouver. Blaine—Vancouver. Blaine—Vancouver. Montreal—Blaine. Wew York Central Ry. Montreal—Malone. Quebec Central Ry. Beacher Falls—Dudswell. Wontreal—Malone. Great Northern Ry. Beacher Falls—Dudswell. Beacher Falls—Dudswell. Beacher Falls—Dudswell. Wontreal—Malone. Coreat Northern Ry. Beacher Falls—Dudswell. Beacher Falls—Dudswell. Beacher Falls—Dudswell. Wontreal—Malone. Coreat Ry. Wew York Central Ry. Beacher Falls—Dudswell. Beacher Falls—Dudswell. Beacher Falls—Dudswell. Coreat Ry. Coreat R				Additional daily ex. Sunday service
by B.C. B.C. service superseded by R.P.O. Additional daily ex. Sunday service by B.C. Service. B.C. service superseded by R.P.O. Additional daily ex. Sunday service by B.C. Service. B.C. service superseded by R.P.O. Additional daily ex. Sunday service by B.C. Service. B.C. service superseded by R.P.O. Service. B		<u>.</u> ,		by R.P.O.
Reston Wolseley. St. Hyacinthe—St. Hugues. St. Galditional daily ex. Sunday service by B.C. Additional tri-weekly service by B.C. Additional daily ex. Sunday service by B.C. St. Hyacinthe—St. Hugue. Additional daily ex. Sunday service by B.C. Additional daily ex. Sunday service by B.C. Additional daily ex. Sunday service by B.C. St. Hyacinthe—St. Hugue. Additional daily ex. Sunday service by B.C. Additional dail	11 11	Port Burwell—Ingersoll	35.	
St. Hyacinthe—St. Hugues Saskatoon—Asquith Saskatoon—Asquith Strassburg Stn—Lanigan Strassburg Stn—Lanigan St. Constant Jct.—Montreal Toronto—Romford Jct Strand Trunk Pacific Ry. Watrous—Wainwright Grand Trunk Ry Levis—Richmond Montreal—Dundee Blaine—Vancouver Great Northern Ry Blaine—Vancouver Blaine—Vancouver Blaine—Vancouver St. Hyacinthe—St. Hugues 13:39 Additional daily ex. Sunday service by B.C. Service. B.C. service superseded by R.P.O. Service. B.C. service superseded by R.P.O. Moditional daily ex. Sunday service by B.C. Service. B.C. service superseded by R.P.O. Moditional daily ex. Sunday service by B.C. Service. Additional daily ex. Sunday service by B.C. Service superseded by R.P.O. """ Additional daily ex. Sunday service by B.C. Service. B.C. service superseded by R.P.O. """ Additional daily ex. Sunday service by B.C. Service. B.C. service superseded by R.P.O. """ Additional daily ex. Sunday service by B.C. B.C. service superseded by R.P.O. """ Additional daily ex. Sunday service by B.C. B.C. service superseded by R.P.O. """ Additional daily ex. Sunday service by B.C. B.C. service superseded by R.P.O. Service. B.C. service superseded by R.P.O. Additional daily ex. Sunday service by B.C. Additional daily ex. Sunday service by B.C. B.C. service superseded by R.P.O. Additional daily ex. Sunday service by B.C. Additional daily ex. Sunday ser		Poston Wolseler	100 - 1	
by B.C. Additional weekly service by B.C. Additional weekly service by B.C. Additional daily ex. Sunday service by B.C. Additional weekly service by B.C. Additional daily ex. Sunday R.P.O. Service. B.C. service superseded by R.P.O. Service. B.C. service superseded by R.P.O. Service superseded by R.P.O. B.C. service sup				
Saskatoon—Asquith. Strassburg Stn—Lanigan. St. Constant Jet.—Montreal. St. Constant Jet.—Molditional tri-weekly service by B.C. Additional daily ex. Sunday Service. B.C. service superseded by R.P.O. Service. B.C. service superseded	11 11	or. Hyacinthe—or. Hugues	10 00	
Strassburg Stn—Lanigan St. Constant Jct.—Montreal St. Constant Jct.—Montreal Toronto—Romford Jct """ Victoria—Nanaimo Grand Trunk Pacific Ry. Watrous—Wainwright Grand Trunk Ry Levis—Richmond """ Additional daily ex. Sunday service by B.C. Additional daily ex. Sunday R.P.O. Service. B.C. service superseded by R.P.O. Service. B.C. service superseded by R.P.O. """ Additional daily ex. Sunday R.P.O. Service. B.C. service superseded by R.P.O. B.C. service superseded by R.P.O. """ Additional daily ex. Sunday Service by B.C. B.C. service superseded by R.P.O. Additional daily ex. Sunday Service by B.C. B.C. service superseded by R.P.O. Additional daily ex. Sunday Service by B.C. Additiona		Saultatoon - Acquith	21.5	
St. Constant Jet.—Montreel. Toronto—Romford Jet. St. Constant Jet.—Montreel. Toronto—Romford Jet. St. Constant Jet.—Montreel. Toronto—Romford Jet. St. Constant Jet.—Montreel. St. Constant Jet.—Modditional daily ex. Sunday service by B.C. B.C. service superseded by R.P.O. Additional daily ex. Sunday Service by B.C. B.C. service superseded by R.P.O. St. Constant Jet.—Moditional daily ex. Sunday Service by B.C. St. Constant Jet.—Moditional daily ex. Sunday Service by B.C. St. Constant Jet.—Moditional daily ex. Sunday Service by B.C. Service. B.C. service superseded by R.P.O. St. Constant Jet.—Moditional daily ex. Sunday Service by B.C. Service. B.C. service superseded by R.P.O. Additional daily ex. Sunday Service by B.C. Additional daily ex. Sunda				
by B.C. — Coronto—Romford Jet. 99:				Additional daily ex Sunday service
Grand Trunk Pacific Ry. Watrous—Wainwright. 258 4 Grand Trunk Ry. Levis—Richmond. 265 50 "" London—Sarnia 258 95 "" Montreal—Dundee 37 8 Great Northern Ry. Blaine—Vancouver. 37 8 Maine Central Ry. Beechers Falls—Dudswell. 48 88 Maine Central Ry. Beauce Jct.—St. George. 24 24 24 24 24 24 24 24 24 24 24 24 24	11 11	int. Constant oct. Indutted	10	by B.C
Grand Trunk Pacific Ry. Watrous—Wainwright. 258*4 Grand Trunk Ry. Levis—Richmond. 90*50 Levis—Richmond. 50*50 Great Northern Ry. Blaine—Vancouver. 37*8 Lotbiniere & Megan. Ry. Lyster St'n—Deschaillons. 30* Maine Central Ry. Beauce Jct.—St. George. 24* Quebec Central Ry. Beauce Jct.—St. George. 24* Quebec & Lake St. John Railway. La Tuque—Riviere à Pierre. Temiskaming & Northern Ontario Ry. Wew Liskeard—Englehart. 26* Windsor, Essex & Lake Grand Trunk Pacific Ry. Watrous—Wainwright. 258*4 90*50 Additional daily ex. Sunday R.P.O. service. B.C. service superseded by R.P.O. 48*8 No. Service superseded by R.P.O. 10* Additional daily ex. Sunday service by B.C. 24* Additional daily ex. Sunday service by B.C. Additional service five times a week by B.C. Additional service five times a week by B.C. Additional tri-weekly service by B.C. Additional tri-weekly service by B.C.	11 11	Toronto-Romford Jet	99:	11 11 11
Grand Trunk Ry. Levis—Richmond. 96°50 "" " London—Sarnia 58°95 Great Northern Ry Blaine—Vancouver 57°8 Lotbiniere & Megan. Ry. Lyster St'n—Deschaillons. 30° Maine Central Ry Beechers Falls—Dudswell. 48°8 New York Central Ry Beauce Jct.—St. George. 24° Quebec & Lake St. John Railway. La Tuque—Riviere à Pierre. 22° Temiskaming & Northern Ontario Ry. New Liskeard—Englehart. 26° Windsor, Essex & Lake	11 11	Victoria-Nanaimo	73	Additional weekly service by B.C
Grand Trunk Ry. Levis—Richmond. 96°50 "" " London—Sarnia 58°95 Great Northern Ry Blaine—Vancouver 57°8 Lotbiniere & Megan. Ry. Lyster St'n—Deschaillons. 30° Maine Central Ry Beechers Falls—Dudswell. 48°8 New York Central Ry Beauce Jct.—St. George. 24° Quebec & Lake St. John Railway. La Tuque—Riviere à Pierre. 22° Temiskaming & Northern Ontario Ry. New Liskeard—Englehart. 26° Windsor, Essex & Lake	Grand Trunk Pacific Ry.	Watrous-Wainwright		0 0
great Northern Ry. Blaine—Vancouver. 37.8 New York Central Ry. Beauce Jct.—St. George. 24. Quebec & Lake St. John Railway. Central Ry. Beauce Jct.—River & Pierre. Temiskaming & Northern Ontario Ry. New Liskeard—Englehart. Windsor, Essex & Lake London—Sarnia. 58.95 74.20 37.8 30. 31. 32. 33. 34. 35. 36. 39. 36. 39. 39. 30. 31. 31. 32. 34. 35. 39. 30. 31. 32. 34. 35. 39. 31. 34. 36. 39. 39. 30. 31. 31. 32. 34. 35. 39. 31. 31. 32. 34. 34. 35. 36. 39. 31. 32. 34. 34. 35. 36. 39. 31. 32. 34. 34. 34. 34. 34. 34. 34. 34. 34. 34	Grand Trunk Ry	Levis-Richmond	96:50	Additional daily ex. Sunday R.P.O.
Great Northern Ry. Lyster St'n—Deschaillons Maine Central Ry. Beechers Falls—Dudswell. New York Central Ry. Quebec Central Ry. Quebec & Lake St. John Railway La Tuque—Riviere à Pierre. Ontario Ry. New Liskeard—Englehart. New Liskeard—Englehart. 74-20 37-8 Additional daily service by B.C. B.C. service superseded by R.P.O. 48-8 74-20 37-8 Additional daily service by B.C. B.C. service superseded by R.P.O. Additional daily ex. Sunday service by B.C. Additional daily ex. Sunday service by B.C. Additional service five times a week by B.C. Additional tri-weekly service by B.C. Additional tri-weekly service by B.C.				service.
Great Northern Ry. Lotbinier & Megan. Ry. Lyster St'n—Deschaillons New York Central Ry. Quebec Central Ry. Quebec & Lake St. John Railway Temiskaming & Northern Ontario Ry. Windsor, Essex & Lake Great Northern Ry. Blaine—Vancouver. Lyster St'n—Deschaillons Beachers Falls—Dudswell. Beac				B.C. service superseded by R.P.O.
Lotbiniere & Megan. Ry. Lyster St'n—Deschaillons				11 11 11 11
Maine Central Ry. Beechers Falls—Dudswell. 48-8 New York Central Ry. Montreal—Malone. 50-9 Quebec Central Ry. Beauce Jet.—St. George. 24- Quebec & Lake St. John Railway. La Tuque—Riviere à Pierre. 22- Temiskaming & Northern Ontario Ry. New Liskeard—Englehart. 26- Windsor, Essex & Lake				Additional daily service by B.C.
New York Central Ry. Montreal—Malone. 65.9 Quebec Central Ry. Beauce Jct.—St. George. 24 Quebec & Lake St. John Railway. La Tuque—Riviere à Pierre. 22 Temiskaming & Northern Ontario Ry. New Liskeard—Englehart. 26 Windsor, Essex & Lake New Liskeard—Englehart. 26 Montreal—Malone. 65.9 24 24 Additional daily ex. Sunday service by B.C. Additional service five times a week by B.C. Additional tri-weekly service by B.C.				
Quebec & Lake St. John Railway La Tuque—Riviere à Pierre 22: Temiskaming & Northern Ontario Ry New Liskeard—Englehart 26: Windsor, Essex & Lake Quebec & Lake St. John Railway 22: Additional dally ex. Sunday service by B.C. Additional service five times a week by B.C. Additional tri-weekly service by B.C.	Maine Central Ry	Beechers Falls—Dudswell		
Quebec & Lake St. John Railway La Tuque—Riviere à Pierre 22: Temiskaming & Northern Ontario Ry New Liskeard—Englehart 26: Windsor, Essex & Lake Quebec & Lake St. John Railway 22: Additional dally ex. Sunday service by B.C. Additional service five times a week by B.C. Additional tri-weekly service by B.C.	New York Central Ry	Montreal—Malone		0 0 0
Quebec & Lake St. John La Tuque—Riviere à Pierre. 22 by B.C. Additional service five times a week Temiskaming & Northern Ontario Ry. New Liskeard—Englehart. 26 Additional tri-weekly service by B.C. Windsor, Essex & Lake Additional tri-weekly service by B.C.				A 2 22 1 1 1 1 1 1 Chandle of continu
Railway La Tuque—Riviere à Pierre 22: Additionai service five times a week by B.C. Temiskaming & Northern Ontario Ry New Liskeard—Englehart 26: Additional tri-weekly service by B.C. Windsor, Essex & Lake	Quebec & Lake St. John			by B.C.
Ontario Ry New Liskeard—Englehart 26 Additional tri-weekly service by B.C. Windsor, Essex & Lake	Railway	La Tuque—Riviere à Pierre	55.	Additional service five times a week
Windsor, Essex & Lake	Ontario Ry	Now Liekeard Fralchert	96.	Additional tri-weekly service by B.C.
			20	The state of the centry of the of the centry
			5.	11 11 11

DEAD LETTER OFFICE.

The transactions of the Dead Letter Branch of the Department during the year ended 31st March, 1909, were as follows:—

Number of letters originating in Canada, returned as undelive	red (dead)—
By British Post Office	46,175
By United States Post Office	151,515
By British Colonies and Foreign Countries	7,225
	204,915
Less—Registered letters included in above and	
transferred to registered class	2,642
	202,273
Books, packets, &c., received from Foreign Countries	92,188
	294,461
Dead letters, circulars, postal cards, &c., returned from	
Canadian Post Offices	1,532,055
Dead letters registered found to contain value Dead Letters, Circulars, postal cards, &c., sent to the	27,541
Dead letter office for special reasons, such as insuffi-	
ciently address, non-payment of postage, &c	*463,580
	2,023,176

^{*} Of these letters &c., 23,366 contained articles of value or were registered.

STATEMENT showing the estimated number of letters posted in the Dominion of Canada' and the number of unpaid letters sent to the Dead Letter Office, with their relative proportions, during the period from July 1, 1876 to March 31, 1909.

Year.	of letters posted in Canada during	Number of unpaid letters sent to the Dead Letter Branch during the same period.	Proportion
876	41,000,000	114,610	One in 364
877	41,510,000	97,470	tt 425
878.	44,000,000	77,740	n 570
879	43,900,000	44.020	u 997
	45,800,000	41,666	4 000
880 881	48,170,000	42,123	9 9 10
		41,260	* 000
882	56,200,000		
883	62,800,000	41,410	1,510
884	66,100,000	42,319	11 1,562
885	68,400,000	41,267	1,660
386	71,000,000	44,166	1,607
387	74,300,000	47,553	n 1,562
388	80,200,000	47,371	11 1,694
889	92,668,000	48,648	11 1,904
890	94,100,000	29,041	rr 3,239
891	97,975.000	27,304	3,581
892	102,850,000	28,603	н 3,595
893	106,200,000	28,311	H 3,754
894	107,145,000	27,820	ıı 3,851
895	107,565,000	27,178	11 3,957
896	116,028,000	27,389	11 4,236
397	123,830,000	35,590	4,339
898	135,975,000	29,253	4.614
599	150,375,000	36,253	4.147
000	178,292,500	40.254	4,429
001	191,650,000	40,361	4,748
902	212,628,000	44,982	4,749
903	235,791,000	54,889	4,296
004.	259,190,000	58,502	1 100
	285,541,000	59,663	4 69 5 90
005			
006	323,644,000	72,532	1 4,462
907 (for 9 months)	273,071,000	67,304	4,057
908	396,011,000	91,746	4,316
909	414,301,000	91,108	4,547

POSTAL STORES.

Comparative Statement of Expenditure for the Fiscal Year ended March 31, 1908, and the Fiscal Year ended March 31, 1909.

Items of Expenditure.	1907-1908.	1908-1909,	Increase 1908-1909.	Decrease 1908-1909.
Inside service—	\$ cts.	\$ cts.	\$ cts.	\$ ets.
Printing	19,390 83	18,898 66		492 17
Stationery	9,579 44	15,016 33	5,436 89	
Totals	28,970 27	33,914 99	5,436 89	492 17
Increase Inside service.			4,944 72	
Outside service—				
Printing	62,151 29	86,993 01	24,841 72	
Stationery	36,752 44	42,259 46	5,507 02	
Total printing and stationery	98,903 73	129,252 47	30,348 74	^
Mail bags, mail locks, &c.	65,608 17	79,026 80	13,418 63	
Miscellaneous, stamping material, scales, letter boxes, rural mail delivery boxes, letter carriers' uniforms, &c.	82,744 34	126,092 41	43,348 07	
Total	247,256 24	334,371 68	87,115 44	
Increase Outside service			87,115 44	
Total expenditure Inside and Outside service		368,286 67		
Total increase Inside and Outside service			92,060 16	

Detailed statements of the transactions of the Branch during the year, also the balance of stores in stock on March 31, 1908, and on March 31, 1909, will be found in Appendix 'K'.

I have the honour to be, sir,

Your obedient servant,

R. M. COULTER,

Deputy Postmaster General.

APPENDIX A

FINANCIAL STATEMENT.

POSTAL STORES.

Comparative Statement of Expenditure for the Fiscal Year ended March 31, 1908, and the Fiscal Year ended March 31, 1909.

1907-1908.	1908-1909.	Increase 1908-1909.	Decrease 1908-1909.
\$ cts.	\$ cts.	\$ cts.	\$ ets.
19,390 83	18,898 66		492 17
9,579 44	15,016 33	5,436 89	
28,970 27	33,914 99	5,436 89	492 17
		4,944 72	
62,151 29	86,993 01	24,841 72	
36,752 44	42,259 46	5,507 02	
98,903 73	129,252 47	30,348 74	
65,608 17	79,026 80	13,418 63	
	126,092 41	43,348 07	
247,256 24	334,371 68	87,115 44	
		87,115 44	
	368,286 67		
		92,060 16	
	\$ cts. 19,390 83 9,579 44 28,970 27 62,151 29 36,752 44 98,903 73 65,608 17 82,744 34 247,256 24 276,226 51	\$ cts. \$ cts. 19,390 83 18,898 66 9,579 44 15,016 33 28,970 27 33,914 99 62,151 29 86,993 61 36,752 44 42,259 46 98,903 73 129,252 47 65,608 17 79,026 80 82,744 34 126,092 41 247,256 24 334,371 68	\$ cts. \$ cts. \$ cts. \$ cts. \$ cts. \$ 19,390 83 18,898 66

Detailed statements of the transactions of the Branch during the year, also the balance of stores in stock on March 31, 1908, and on March 31, 1909, will be found in Appendix 'K'.

I have the honour to be, sir,

Your obedient servant,

R. M. COULTER,

Deputy Postmaster General.

APPENDIX A

FINANCIAL STATEMENT.

APPENDIX A

REVENUE.

STATEMENT of the Revenue of the Post Office Department for the Year ended March 31, 1909.

	\$	cts.	\$	cts
Balance due by postmasters on revenue account on March 31, 1908. Postage, stamps, post cards, &c., sold. Postage paid in cash on newspapers. Postage paid in cash on third class (printed) matter. Rents of letter boxes and drawers. Commission received on money orders. Commission received on postal notes. Profit in exchange on money order business with other countries. Transit charges on correspondence from other countries. Postage on parcels from other countries. Void money orders, that is money orders issued between April 1, 1907, and March 31, 1908, payment of which had not been claimed up to March 31, 1909. Miscellaneous revenue			27,16 8,945,05 133,77 153,21 119,42 335,69 55,98 29,58 24,08 88,06	7 3 2 6 3 6 10 8 9 6 6 2 4 6 3 5 6 0 0 0 0 0 0 0 0 0 0 0 0 0 0 0 0 0 0
			9,927,91	3 9
Deductions.				
Salaries, forward allowances, allowances toward rent, fuel and light, compensation on money order and postal note business and commission on box and drawer rents. Discount to stamp vendors and postmasters and compensation to messengers for special delivery of letters. Losses by fire, burglary, &c. Balance of commission paid to other countries on money order business. Transit charges on correspondence for other countries. Postage on parcels for other countries. Balance due by postmasters on revenue account on March 31, 1909	2,371,88 59,7 2,88 30,48 19,78 14,58	23 19 18 09 32 05 32 91 28 40 93 78 61 61		0 0
			7,401,62	3 93

APPENDIX A-Continued.

EXPENDITURE.

STATEMENT of Expenditure of the Post Office Department of the Dominion of Canada for the Year ended March 31, 1909,

PAID BY CHEQUE FROM PARLIAMENTARY APPROPRIATION.	\$ ets.
Conveyance of mails by land	1,508,849 07
n railways	1,750,017 76
steamboats,	161,338 53
Making and repairing mail bags, locks, &c	79,022 80
Cost of rural mail boxes.	23,998 58
Total	3,523,226 74
Salaries pald by cheque	2,305,114 73
Travelling expenses	19,235 14
Manufacturing postage stamps	104,305 66
Tradesmen's bills	89,911 26
Stationery, printing and advertising	136,269 91
Miscellaneous disbursements paid by cheque	278,728 83
Maintenance of the service in the Yukon and Atlin districts	135,594 13
Total	6,592,386 40

9-10 EDWARD VII., A. 1910

The following table shows the net Revenue, Expenditure and Deficit or Surplus, as the case may be, of the Post Office for each Fiscal Year since Confederation:—

Year ended June 30.	Net Revenue.	Expenditure.	Deficit.	Surplus.
	\$ cts.	\$ cts.	\$ ets.	\$ cts.
868	808,857 84	785,298 55		13,559 29
869	758,182 03	864,954 55	106,772 52	
.870	788,904 78	933,398 67	144,493 89	
871	803,637 17	994,876 00	191,238 83	
872	916,418 34	1,092,519 03	176,100 69	
873	1,093,516 07	1,240,135 95	146,619 88	
874	1,151,269 83	1,370,542 41	219,272 58	
875	1,172,381 38 $1,106,736$ 74	1,509,113 29	336,731 91	
876	1,120,224 26	1,581,608 72 1,694,708 18	474,871 98 574,483 92	
877	1,120,224 26 1.224.912 17	1,715,255 36	490,343 19	
879	1,117,364 50	1,750,267 17	632,902 67	
880.	1,179,677 89	1,818,271 05	638,593 16	
881	1,344,969 85	1,876,657 96	531,688 11	
882	1,543,309 21	1,980,567 25	437,258 04	
883	1,753,079 22	2,176,089 09	423,009 87	
884	1,712,318 85	2,312,965 27	600,646 42	
885	1,790,494 90	2,488,315 36	697,820 46	
886	1,852,155 00	2,763,186 41	911,031 41	
887	1,964,062 17	2,818,907 22	854,845 05	
888	2,322,728 68	2,889,728 59	566,999 91	
.889	2,220,503 66	2,982,321 48	761,817 82	
890	2,357,388 95	3,074,469 91	717,080 96	
891	2,515,823 44 2,652,745 79	3,161,675 72 $3,316,120$ 03	645,852 28 663,374 24	
892. 853.	2,773,507 71	3,421,203 17	647,695 46	
894.	2,809,341 06	3,517,261 31	707,920 25	
895.	2,792,789 64	3,593,647 47	800,857 83	
896	2,971,652 93	3,752,805 12	781,152 19	
897	3,202,938 42	3,789,478 34	586,539 92	
898	3,527,809 69	3,575,411 99	47,602 30	
899	3,182,930 92	3,581,848 71	398,917 79	
900	3,183,984 17	3,645,646 04	461,661 87	
901	3,421,192 19	3,837,376 18	416,183 99	
902	3,888,126 10	3,883,016 96	[5,109 14
903	4,366,127 75	3,970,859 64		395,268 11
904	4,652,324 74	4,347,540 84		304,783 99
1905	5,125,342 67	4,634,527 78		490,844 89
906	5,933,342 53	4,921,577 22		1,011,765 31
1907	5,061,858 93	3,979,557 34		1,032,301 59 1,101,826 64
908	$\begin{bmatrix} 7,107,756&38\\7,401,623&93 \end{bmatrix}$	6,005,929 74 $6,592,386$ 40		809,237 53
300	1,401,025 55	0,002,000 40		000,201 00

STATEMENT of the amount of Postage Stamps, &c., sold during the year ended June 30, 1898, and each of the succeeding years.

Year.	Amount.	Year.	Amount.
1898 1899 1900 1901 1902 1903.		1904. 1905. 1906- *1907. 1908. 1909.	\$ cts. 5,605,713 73 6,134,297 35 6,972,355 93 5,858,258 18 8,556,036 80 8,945,057 37

^{*} Nine months.

Accountant.

R. M. COULTER,

Deputy Postmaster General.

W. J. GLOVER,

APPENDIX B

MAIL TRANSPORTATION



APPENDIX B.

MAIL TRANSPORTATION.

PRINCE EDWARD ISLAND POSTAL DIVISION.

DETAIL of all payments for Mail Transportation in Prince Edward Island Postal Division, made within the fiscal year ended March 31, 1909.

Name of Route.	Name of Contractor.	Distance in Miles.	No. of Trips per Week.	Period.	Amount.
Abney Lot 64 and Railway Station. Abram's Village and Cape Egmont. Abram's Village and Maxiamville. Afton Road and Mount Stewart. Albany and Railway Station. Albany and Tryon. do do Alberton and Kildare. Alberton and Mill River East Alberton and Railway Station. Alliston and Hailway Station. Alliston and Peters Road. Alma and Lauretta. Alma and Lauretta. Appin Road and Hampton. Argyle Shore and Bonshaw Arlington and Richmond. Armadale and Monticello. Armadale and Railway Station. Augustine Cove and Cape Traverse' Avondale and Railway Station.	J. D. J. Gallant. G. Arsenault A. McEachern. A. Noonan R. Lord J. C. McInnis. J. R. Oliver L. J. Gallant J. T. Millman A. E. Smith J. Johnston J. O'Brien A. Mountain J. Gillespie S. Beaton P. Cameron J. A. Carter A. McCornack A. McCornack A. Sherren	5 3 3 16 6 6 6 12 5 17. 1. 2 2 17. 17. 18. 2 2 17. 17. 18. 2 2 2 17. 17. 17. 18. 2 2 17. 17. 18. 2 2 2 17. 17. 17. 18. 2 2 2 17. 17. 18. 2 2 2 17. 17. 18. 2 2 2 17. 17. 18. 2 2 2 17. 17. 18. 2 2 2 17. 17. 18. 2 2 2 17. 18. 18. 2 2 2 17. 18. 18. 2 2 2 17. 18. 18. 2 2 2 17. 18. 18. 18. 18. 18. 18. 18. 18. 18. 18	3 3 3 2 12 6 6 6 3 3 3 3 6 6 6 3 3 3 3 6 6 3 3 3 3 6 6 3 3	9 days (to April 9, '08) 12 months	\$ cts. 0 64 82 48 50 00 31 25 100 16 81 00 108 40 158 00 70 00 128 40 404 43 37 50 25 00 40 00 26 00 81 60 81 60 29 99 125 00 54 60
Bear River and Railway Station Beaton's Mills and Railway Station. Bedeque and Fernwood Bedeque and Summerside do do do Bedford Station and Donaldston Bedford Station and Dunstaffnage.	D. Robbins J. McEachern C. Coffin W. F. Harris S. Jordan L. McDonald J. A. McIsaac D. McInnis Chas. McLean W. A. Wright L. Court E. Binns L. McCallum F. Berrigan D. A. McDonald D. Mullin M. Martin B. Martin B. Martin B. Martin B. Martin H. F. McDonald F. Peters P. Griffin J. O'Halloran F. P. Peters	1431022 - 999.811 512912258 4	3 & 6 6 6 6 6 3 3 3 12	12 " 12 " 12 " 12 " 12 " 12 " 12 " 12 "	24 00 79 24 29 60 110 00 56 48 28 51 20 00 34 58 80 00 66 49 132 98 19 00 3 12 34 32 40 00 77 48 27 30 170 00 78 25 87 00 55 00 45 00

APPENDIX B—Continued.

Detail of all payments for Mail Transportation in Prince Edward Island Postal Division, &c.—Continued.

Name of Route.	Name of Contractor.	Distance in Miles.	No. of Trips per Week.	Period.	Amount.
Bonwell and Churchill do do Boughton Island and DeGross Marsh Brackley Beach and Winsloe Stat'n. Breadalbane and Mill Vale. Breadalbane and Rew London. Breadalbane and Railway Station. Breadalbane and Rillevay Station. Bridgetown, and Mount Hope. Bridgetown and Strathcona. Bridgetown and Upton. Bristol and Railway Station Brookfield and Railway Station. Brudenell and Railway Station.	D.J. McCormack T. Diamond R. Mackay J. Warren M. Matheson P. M. Fay W. Burhoc E. L. Burdett Chas. Stewart G. Hume A. Beaton G. Johnston G. H. Myers G. H. Myers	$\begin{array}{c} 4\\ 4\\ 4\\ 3\\ 21\\ 7\frac{1}{2}\\ 10\frac{1}{3}\\ 8\frac{1}{3}\\ 3\frac{1}{3}\\ 1\\ 2\\ 2\\ \end{array}$	3 & 6 2 6 24 r. t. 6 2 3 3 12	12 "	33 33 65 00 225 00 72 00 350 00 115 74 315 00 14 71 33 93 20 12 68 64 88 25 28 86
Caledonia and Lewes, Lot 60 Caledonia and Railway Station Cape Traverse and Railway Station Cape Traverse and Searletown Cape Traverse Boat House & Railway Station Cape Traverse Boat House & Railway Station	w. Mutart	04	as req.	10 " (from June 1, 08.) 12 " 12 " 12 " 12 " Season 1908-09.	124 00 75 12 130 20 49 50
way Station. Cape Wolfe and Lot 4 Cape Traverse Boat House & Sun- merside. Cardigan Bridge and Martinvale. Cardigan Bridge and Head of Car-	A. C. McInnis	15 8	as req.	12 months	
digan Bridge and Launching Place. Cardigan Bridge and Lot 56. Cardigan Bridge and Railway Sta-	W. McLeod	8 26 R. T. 16	3 6	3 " (fr. April 1, '08.) 12 "	15 00 265 00 500 80
Cardigan Bridge and St. Georges. Cavendish and Hunters River. Central Bedeque and Middleton. Charlottetown and Cherry Valley. Oharlottetown and Long Creek. Charlottetown and Marshfield. Charlottetown and Railway Station	J. Foley. J. Beaton. W. Roberts. F. McKenna. S. T. Curry. Wm. Miller R. A. McFarlane P. Stewart.	12 ⁸ 29 R. T. 2 10 27 43 43 43	3 6 6 6 6 3	Season 1908	67 36 406 00 189 72
Charlottetown Special Xmas delivery. Charlottetown & Street Letter Boxes Charlottetown and Winter Steamer. Charlottetown and Victoria. Cherry Grove and New Harmony. Cherry Valley and Earnseliffe. Clear Springs and Railway Station. Clermont and Kensington. Clinton and Mew London. Clinton and Margate. Clyde Station and Railway Station Coleman and Railway Station. Coleman and Western Road. Commercial Road and Peter Road. Crapaud and Gamble's Corner. Oulloden and Railway Station.	Sundry Persons. J. E. Dalziel P. Stewart N. H. McNevin. P. Powers. F. M. Vessey. J. D. Gillis. J. J. Gillis. C. McGregor H. Woodside. N. McLead	$\begin{array}{c} 24 \\ 2 \\ 7\frac{1}{2} \\ 8 \\ 3 \\ 2\frac{1}{2} \\ 3 \\ 1 \end{array}$	6 2 6 3 3 3 6 3 12 3 9	12 months Special trips 12 months 12 m 12 " 12 " 12 " 11 " (to April 30, '08) 11 " from " 12 " 12 " 13 " 14 " (from Oct. 1, '08, '6 " (to Sept. 30, '08)	241 00 27 00 636 17 24 00 130 00 132 60 68 00 2 79 46 27 17 00 58 75 167 98 15 00 21 00

APPENDIX B-Continued.

Detail of all payments for Mail Transportation in Prince Edward Island Postal Division, &c .- Continued.

Name of Route.	Name of Contractor.	Distance in Miles.	No. of Trips per Week.	Period.	Amount.
					\$ cts.
Darlington and Railway Station Darlington and Stanchel Darnley and Kensington De Blois Station and Railway Sta-	W. R. Mann	$7\frac{\frac{3}{4}}{15}$	6 3 6	12 months	51 14 104 12 465 00
tion Donaldston and Railway Station Dromore and Railway Station Dunstaffnage and Railway Station. Duvar Road and Mill River	S. Bernard. L. Court. J. Logan. E. M. Binns.	$\begin{array}{c} 1 \\ 3 \\ 8\frac{1}{2} \\ 1\frac{1}{2} \\ 2 \end{array}$	3 2 3 6 *3	12 "	24 00 19 00 108 00 37 68 50 00
East Baltic and Red Point East Point and Souris East. Ebbsfeet and St. Louis. Ebenezer and Wheatley River Egmont Bay and Wellington Stn. Elliot's Mills and Railway Station Elliotvale and Peak's Station Ellis River and Miscouche. do do Elmira and South Lake. Elmsdale and Railway Station Elmwood and New Haven. Emerald and Found's Mills Emerald and Railway Station. Emerald and Shamrock Emerald and Summerside. Emerald and West Newton Ennore and Railway Station.	J. Gaudet	$\begin{array}{c} 4 \\ 15 \\ 4 \\ 2\frac{1}{3} \\ 11\frac{1}{2} \\ \frac{1}{3} \\ 1$	3 3 3 6 6 2 3 3 3 6 6 2 3 3 3 4 r. t. 3 3 3 3 4 7 3 4 r. t. 3	12 " 12 " 12 " 12 " 12 " 12 " 12 " 12 "	45 00 240 00 60 00 40 00 234 00 30 00 47 50 108 75 39 80 26 00 20 00 40 00 93 07 177 50 48 00 5 00 60 00 94 80
Fanning Brook and Pisquid Railway Station. Farmington and Five Houses Flat River and Railway Station. Forest Hili and Head of St. Peter's Bay Fredericton Station and Railway Station Freetown and Lower Freetown. Freetown and Railway Station.	B. Jay T. Burge D. J. Ross R. Matheson H. Rockham S. Burns	2123942 22342 32 6	2 3 6 3 6 3 12	12 " to June 30, '08 12 " 12 " 12 "	40 00 15 00 62 60 68 00 37 56 64 00 90 00
Gaspereaux Cross Roads and Panmure Island. Georgetown and Railway Station Georgetown and Steamer 'Minto'. Gladstone and Murray River Glenfinnan and Hillsboro, Lot 48. Goose River and Head of St. Peter's Bay Gowan Brae and Souris East Grandview and Valleyfield Greenfield and Summerville do Greenvale and Little Harbour	W. Jamieson R. R. Jenkins do G. Mabey H. T. Cummiskey F. Cummings P. Manning M. C. Gillis Jas. Ennis Jas. Doyle	$\begin{array}{c} 2^{\frac{1}{2}} & 2^{\frac{1}{2}} \\ 2^{\frac{1}{2}} & 2^{\frac{1}{2}} \end{array}$	as req. as req. 3	12 "	44 00 178 35 23 80 45 00 136 66 79 00 43 68 14 14 10 00 45 00 34 00
Greenwich and Head of St. Peter's	×.		2	12 "	54 52

APPENDIX B—Continued.

Detail of all payments for Mail Transportation in Prince Edward Island Postal Division, &c.—Continued.

Name of Route.	Name of Contractor.	Distance in Miles.	No. of Trips per Week.	Period.	Amount.
Haliburton and Maddock	J. Stewart	2 3,	3 3	12 months	\$ cts. 39 00 37 48 35 00
Hazelbrook and Railway Station Head of Hillsboro and Mount Stewart		$\frac{1}{2}$ $5\frac{1}{2}$	6 2	12 "	55 00
Stewart	E. Cropley	$2\frac{1}{2}$	3	12	25 00
Head of St. Peter's Bay and Railway Station Hermitage and Railway Station	D. O Hamily	1 1	24 6	12 " 12 "	85 60 25 00
High Bank and Murray Harbour South	J. Hill	6	3	9 days to April 9, '08	2 56
Hillsboro, Lot 48, and Railway Stn. Hunter's River and North Rustico.	L. Giddings G. McKenzie W. McKenzie	$\begin{array}{c} 6 \\ 5\frac{1}{2} \\ \frac{1}{16} \\ 28\frac{1}{8} \end{array}$	3 6 12 6	4 mos. and 21 days from April 9, '08 7 " (from Sept. 1, '08) 12 "	54 74
Hunter's River and Railway Stn	stein	16	24	12 "	152 64
Inverness and Railway Station Iona and Railway Station	M. P. Kilbride B. Martin	$\frac{2\frac{1}{2}}{\frac{7}{2}}$	3 6	12 " 12 "	53 04 31 30
Johnston's River and Hillsboro Lot 48	J. T. Began	5	3	12 "	59 00
Kelly's Cross and New Wiltshire Kelven Grove and Summerside Kensington and Railway Station Kensington and Sea View Kildare Capes and Tignish Kensington and North River Kinkora and Maple Plains do do do Kinkora and Railway Station Kinross and Lyndale Kinross and Railway Station	H. Waugh G. Glover J. A. Thompson. J. Richard R. H. Simmons	$ \begin{array}{c} 11 \\ 6 \\ 17 \\ 5 \\ 4 \\ 31 \\ 31 \\ 4 \\ 3 \\ 4 \end{array} $	6 3 24 6 2 6 2 2 12 2 12	12 "	450 00 35 00 100 00 4 00 27 24 49 92
Leoville and DeBlois Railway Stn. Linkletter and Summerside. Little Sands and Port Wood. Little Sands and Railway Station. Little Tignish and Tignish Little York and Stanhope. Little York and Railway Station. Locke Road and Mill River Lot 4 and Railway Station. Lorne Valley and Railway Station. Lot 10 and Railway Station. Lot 11 and Railway Station. Lot 12 and Railway Station. Lot 56 and Sailors Hope. Lyndale and Montagne	T. W. Murray. D. A. Simons. J. Fraser. J. Chaisson. H. Hardy. M. Lawson. M. Howard. G. McKay. W. McLeod H. Ritchie. P. Kilbride. W. Hayes, sr. J. Swallow J. Mahar.	23 3 4 3 5 1 4 2 2 3 5 4 4 4 1 1 5 4 5 4 7 7 7	3 3 3 3 3 3 6 2 3 & 6 6 3 3 3 6 6 18 3 3 3 6 6 18 3 3 3 6 6 18 6 6 18 6 6 6 6 6 6 6 6 6 6 6 6 6	12 "	75 00 34 30 85 00 26 00 270 88 64 00 62 40 76 36 52 50 38 42 141 75 168 80 70 00 100 00
McNeill's Mills and Railway Stn Maple Leaf and Railway Station	J. A. McNeill J. Sandersou	16 5	6 3	12 "	20 20 80 00

APPENDIX B—Continued.

Detail of all payments for Mail Transportation in Prince Edward Island Postal Division, &c.—Continued.

Name of Route.	Name of Contractor.	Distance in Miles.	No. of Trips per Week.	Period.	Amount.
Marion and Railway Station Milburn and Railway Station Mill River and Railway Station. Mill River and Roxbury. Mill View and Railway Station Milton Station and North Milton. Milton Station and Railway Stn Miscouche and Railway Station Montague and Murray Harbour	do	5 9900 16040 2	3	1 month(from Mar. 1,'09) 12 months 12 " 12 " 12 " 12 " 12 " 12 " 12 "	\$ cts. 1 25 101 00 40 00 88 92 63 00 37 68 31 30 51 38
do do do . Montague and Railway Station	J. Fiels A. Kennedy	37½ 37½ 8	6 6 24	9 " (to Dec. 31, '08). 3 " from " . 12 "	304 16 102 50 84 80
Montague and Cardigan Railway Station	A. Kennedy J. Mahar P. J. Hughes G. Coffin M. O'Brien	5½ 3 2½ 16 7 & 9	3	Season of 1908-09	53 00 8 33 20 00 20 25 73 00
Mount Carmel and Wellington Stn. Mount Hope and Railway Station Mount Stewart and Pointede Roche. Mount Stewart and Railway Station do Mount Stewart and Savage Harbour Mount Vernon and Railway Station	ern P. Blacquire T. Burge P. McCormack H. Smallwood D. Jay G. Gunn J. L. Morrison.	$ \begin{array}{r} 3 - \overline{16} \\ 5 \\ 4 \overline{13} \\ \hline 47 \\ \hline 7 \\ 2 \end{array} $	24 r. t. as req.	12 " (from July 1, '08) 12 " to June 30, '08	35 00 23 36
Muddy Creek and St. Nicholas Railway Station Murray Harbour and Railway Stn. Murray River and Railway Station	J. W. Beairsto A. W. Clements.	11/2	6 12 12	12 "	70 00 75 12 46 95
New Acadia and Railway Station. New Annan and Railway Station. New Argyle and New Haven. Newton Cross and Railway Station. New Perth and Railway Station. New Wiltshire and Railway Station. Northam and Railway Station. Northam and Railway Station. Northam and Victoria West. North Lake and Souris East. do do North St. Eleanors and Summerside	W. B. Bowness. J. Corrigan. A. Morrisey. R. G. MacLaren. E. Easter R. Morrow. J. E. Yeo. W. W. Enman. R. Kickham.	14-5894-14-14-14-14-14-14-14-14-14-14-14-14-14	3 6 12	12 "	22 48 75 00 59 36 21 84 137 72 100 16 23 40 40 00 85 80 113 33 219 52 1 54 165 47
Oceanview and Railway Station O'Leary's Station and Railway Stn. O'Leary's Station and West Cape Orwell and Orwell Cove Orwell and Railway Station	R. Ellis J. Jelly A. B. Macdonald	12 3 1	24 3 6	12 "	25 00 160 50 145 00 77 72 100 00
Palmer Road and St. Louis Peakes Station and Railway Station Peakes Station and Ruskin do do Peakes Station and St. Patrick's	L. Murnaghan E. Ronaghan J. McInnis	81 93 115	12 2 2	12 "	83 04 40 00 22 75 64 56
Road	D. McBride	$3\frac{1}{3}$	2	12 "	24 00

9-10 EDWARD VII., A. 1910

APPENDIX B—Continued.

Detail of all payments for Mail Transportation in Prince Edward Island Postal Division, &c.—Continued.

8-1-1-1-1-1-1-1-1-1-1-1-1-1-1-1-1-1-1-1						
Name of Route.	Name of Contractor.	Distance in Miles.	No. of Trips per Week.		Period.	Amount.
						\$ cts.
Pisquid and Railway Station Pinsville Station and Rosebank Pinsville Station and Pinsville Rail-	B. Jay S. Gallant	$\frac{1\frac{1}{2}}{3}$	$\begin{bmatrix} 2\\2 \end{bmatrix}$	12 mor 12 "	nths	30 00 21 00
way Station	S. Milligan A. Mathews	$2^{\frac{1}{6}}_{\frac{1}{2}}$	6 3 6 3	12 " 12 " 12 " 5 "	and 0 days from	10 00 - 32 56 15 00
Portage and Woodbrook	W. Adams	22	3	5 11	and 8 days from Oct. 24, '08	17 50
Port Hill and Railway Station Pownal and Village Green	J. H. Yeo L. Carver	$\begin{array}{c}4\\3\frac{1}{2}\end{array}$	24 2	12 " 12 "		218 00 30 00
Richmond and Railway Station Richmond and St. Chrysostome Rolls Bay East and Souris East	I. O. Gallant	7^{16} 2^{1}_{2}	12 3 3	12 " 12 " 12 "		52 00 92 16 40 00
St. Andrews and Railway Station St. Charles and Railway Station St. Louis and Railway Station St. Louis and Woodville	J. McIsaac J. Perry J. Beairsto	8 8 5 3		12 " 12 " 12 " 12 "		33 25 73 44 15 60 24 00
Road East	J. A. McGee A. Bradley H. Curran J. A. McDonald. P. A. Doyle P. Dougherty N. Gallant J. Heartz A. Ferguson J. Richard J. D. Weatherbee A. M. Carver.	$\begin{array}{c} 2^{\frac{1}{2}} \\ 2^{\frac{1}{2}} \\ 3^{\frac{1}{2}} \\ 10^{\frac{1}{2}} \\ 1^{\frac{1}{2}} \\ 1^{\frac{1}{2}} \\ 4 \\ 4 \\ 4 \end{array}$	6 3 3 2 2 2 2 2 4 2 2 2 18 6	12 " 12 " 12 " 12 " 12 " 12 " 12 " 12 "	(to Oct. 31, '08.). from (to June 30, '08.)	25 00 78 25 30 00 22 61 50 00 31 00 90 00 203 30 30 00 282 72 75 00 43 33 54 16 32 50
Tarantum and Webster's Corner Ten Mile House and Railway Station Thorndyke and Railway Station Tignish and Railway Station Tracadie Cross and Railway Station Travellers Rest and Railway Station	T.H.Cummiskey D. Mullen S. R. Prowse J. W. Green J. A. McDonald. T. Townsend	2½ 1½ 1½ 1½ 1¼ 14	2 3 24 3	12 " 6 " 12 " 12 " 12 " 12 "	(to Sept. 30, '08.)	30 00 27 30 25 00 120 90 50 00 51 73
Union Road and Railway Station.	C. Mallett	1	3	12 "		45 00
Valleyfield and Valleyfield East Vernon River and Railway Station do do do Vernon River Bridge and Railway	A. E. Smith J.D.Weatherbee A. M. Carver	$1rac{1}{2}$	6 12 12	9 11 6 11	(from July 1, '08) (to Sept. 30, '08). from "	36 36 25 12 24 96
Station	D. J. McDonald.	18	12	12 "		35 00
Webster's Corner and Railway Sta- tion Webster's Corner and Railway Sta-		63	6	6 11	(to Sept. 30, '08).	67 50
tion	A. McEachern P. Ayers	$\frac{63}{12}$	6 2	6 "	from "	76 44 20 00

APPENDIX B-Continued.

Detail of all payments for Mail Transportation in Prince Edward Island Postal Division, &c.—Continued.

Name of Route.	Name of Contractor.	Distance in Miles.	No. of Trips per Week.	Period.	Amount.
					\$ cts.
Wellington Station and Railway Station West Devon and Railway Station West Road and Railway Station West St. Peters and Railway Station Winsloe Station and Railway Sta-	F. T. Arsenault. W. R. McNeil H. J. Reid J. McDonald	116	$ \begin{array}{c} 24 \\ 6 \\ 2 \\ 3 \end{array} $	12 months	54 54 25 00 15 00 50 00
Wood Island North and Railway	R. Good		12		91 20
Station	D. M. McLeod.	1	3	12 "	31 40
Station	A. J. McMillan.	-		12 "	85 00
Cape Tormentine	J. B. Allen			Winter service, 1908-09 Special-winter, 1908-09 Winter 1908-09	$\begin{array}{c} 60 \ 00 \\ 4 \ 00 \\ 109 \ 45 \end{array}$
II II	W. H. P. Irwing			11	60 00
Total	l •••••••				\$23,741 82

APPENDIX B-Continued.

NOVA SCOTIA POSTAL DIVISION.

Detail of all payments for Mail Transportation in Nova Scotia Postal Division, made within the fiscal year ended March 31, 1909.

						
Name of Route.	Name of Contractor.	Distance in Miles.	No. of Trips per Week.		Period.	Amount.
						\$ cts.
Advocate Harbour and Eatonville.	H. F. Warne J. A. Campbell. T. L. Turple J. Rector B. M. Elliott	$ \begin{array}{c c} 5 \\ 2\frac{3}{4} \\ 20 \\ 10 \\ 4 \\ 4 \\ 12 \\ 32 \end{array} $	2 12 3 6 6 6 6 3 6	12 mon 12 " 12 " 12 " 11 " 11 " 12 " 12 "	(to April 30, '08). from "	68 00 100 00 23 23 336 74 8 25 137 50 165 00 800 00
vocate. Afton and Back Lands. Afton and Bayfield. Afton and Railway Station Afton Station and Railway Station. Albany Cross and New Albany.	W. Boyle do J. McDonnell	2 5 2 1 2 1 2 1 7	3 1 6 12 6 3	12 " 12 " 12 " 12 " 12 " 12 "		50 00 25 24 66 64 36 36 35 00 142 00
Albert Bridge and Mira Ry. Station Alder Point and Little Bras d'Or Alexander and Blackstonedo do do	M. Ferguson V. Theriault F. Beaton D. McDonald F. Beaton	8 6 3 3 6 ¹ / ₂ 1 ¹ / ₂	3 2 3 2 6	10 " 12 " 1 " 11 " 12 "	(from June 1, '08) (to April 30, '08). from "	211 78 60 00 4 91 29 33 98 91 53 22
Alexander and Railway Station Allandale and Railway Station Alton and Railway Station Amherst and Amherst Point Amherst and Northport. Amherst and Oxford Amherst and Railway Station, Street	M. C. Arnold B. Hood C. N. Coates J. R. Lamy	$ \begin{array}{c} 1_{\overline{2}} \\ 200 \text{ yds.} \\ 75 \text{ yds.} \\ 4_{\overline{2}} \\ 20_{\overline{2}} \\ 26 \end{array} $	6 6 6 6 3	12 "		49 99 40 00 197 00 629 00 649 99
and Station Letter Boxes	J. P. Baxter	Dist'nce varied.	as req.	12 "		570 99
Amherst and Railway Station (Night train) Amherst and Rockwell Settlement. Amherst and Upper Nappan. Annapolis Royal and Dalhousie W. do Annapolis Royal and Granville Ferry	do J. R. Lamy T. Read J. Gormley do	$\begin{array}{c c} & \frac{1}{4} \\ & 22 \\ & 3\frac{1}{2} \\ & 16 \\ & 16 \end{array}$	7 6 2 1 2	12 " 12 " 12 " 3 " 9 "	(to June 30, '08).	365 00 618 98 50 00 23 00 138 00
do do Annapolis Royal and Mochelle Annapolis Royal and Perotte Settle-	spoon B. Dolan	$\frac{1}{1}$ $\frac{1}{3\frac{1}{2}}$	6 6 3	9 " 11 12 "	(to Dec. 31, '08). from "	$\begin{array}{c} 168\ 75 \\ 62\ 50 \\ 110\ 00 \end{array}$
ment Annapolis Royal and Perotte Settle-	C. Gormley	9	1	1 "	(to April 30, '08).	3 91
ment Annapolis Royal and Railway Sta-	do	9	2	11 "	from "	86 16
tion Letter Box	A. D. Thomas H. Cochran A.J.McGillivray J. S. McEachern A. McDonald	$\begin{vmatrix} \frac{1}{15\frac{1}{2}} \\ 15\frac{1}{2} \\ 11 \\ 22\frac{1}{2} \\ 22\frac{1}{2} \\ 6 \\ 26 \end{vmatrix}$	12 6 3 6 6 1 3	12 " 12 " 12 " 8 " 4 " 12 " 12 "	(to Nov. 30, '08). from "	166 49 290 00 150 00 722 50 408 33 30 00 100 00
Antigonish and Brophy'sAntigonish and Glen Uig Pleasant Valley			3	6 "	(to Sept. 30, '08).	35 00

APPENDIX B-Continued.

Name of Route.	Name of Contractor.	Distance in Miles.	No. of Trips per Week	Period.	Amount.
	0				S ets.
Antigonish and Glen Uig Pleasant Valley	J. D. McDonald. T. J. Sears. C. McNeil	7 53 23	3 6 6	6 mos, from Sept. 31,'08. 12 "	62 00 2,360 03 880 01
Antigonish and Lower West River. Antigonish and North Grant	H. Smith	$\frac{3\frac{1}{2}}{3}$	3	3 " and 5 days (to July 5, '08)	49 80 18 45
Antigonish and Railway Station and Station Letter Box	T. J. Sears	34	13	3 " (to June 30, 08).	26 54
Antigonish and Sherbrooke	J. O'Leary	$40^{\frac{3}{4}}$	24, 18 6	9 " from " 12 "	104 00 1.073 00
Antigonish Harbour, South Side and Lower South River Antrim and Gay's River Apple River and West Apple River Areadia and Pinkney's Point Areadia and Railway Station Argyle Head and Railway Station Arichat and Petit de Great Bridge. Arichat and Podville Arichat and Podville Arichat and Podville Arichat and Robins do do Arnold and Swansburg Ashdale and Upper Glen Road Ashfield and Orangedale Ashmore and Gilbert's Cove Askilton and West Bay Road Aspen and James River Station Athol and Railway Station Athol and Railway Station Athol and Robins Auburn and Reenwood Auburn and Reenwood Auburn and Railway Station Avondale Station and Ry. Station Avondale Station and Ry. Station Avonport Station and Ry. Station Avonport Station and Ry. Station Avonport and Avonport Station Avonport and Harmony Aylesford and Harmony Aylesford and Railway Station Aylesford and Railway Station Aylesford and Railway Station Aylesford and Morden Aylesford and Railway Station Aylesford and Wictoria Harbour Aylesford and Weston	C. J. Fraser W. Blades. G. Landigan M. Edgett J. B. Surette F. A. W. Hatfield H. Nickerton J. Parker J. E. Jean W. Benoit J. A. Ringer V. Chisholm P. R. McDonald W. E. McKeen A. A. Archibald W. E. McKeen Co D. F. Archibald C. W. Blenkhorn E. Neily G. O. Jacques G. Stark M. Forrestall R. W. McDonald J. B. Newcombe L. F. Fuller H. S. Brennan	29 3 1	2 2 6 3 3 2 12 12 12 6 6 6 3 3 3 3 3 12 2 6 6 6 12 1 1 2 2 3 3 12 3 3 12 3 3 12 3 3 12 3 3 12 3 3 12 3 3 12 3 3 12 3 3 12 3 3 12 3 3 12 3 3 3 12 3 3 3 3	12 "	86 00 104 00 950 00 60 60 60 74 99 30 00 37 52 80 00 50 00 48 75 20 00 43 75 75 00 60 00 120 00 119 16 38 99 78 25 65 00 70 00 349 81 200 00 60 00 54 99 130 00 60 70 60 00 54 99 130 00 60 00 56 72 70 00 16 45 100 16 80 00 150 00
Baccaro and Barrington Back Shore and Pictou. Baddeck and Englishtown do do Baddeck and Forks Baddeck Baddeck and Iona do do Baddeck and Ross Ferry Baddeck and Upper Baddeck River	W. Rice	$\begin{array}{c} 12\\27\\21\\21\\7\\12\\1,\frac{2}{10\frac{1}{2}}\\14\end{array}$	6 3 6 6 1 1 6 12 3 2	12 "	384 00 277 54 134 50 434 50 40 00 132 50 107 50 275 00 140 00

APPENDIX B-Continued.

Name of Route.	Name of Contractor.	Distance in Miles.	No. of Trips per Week.	Period.	Amount.
					\$ cts.
Baddeck and Upper Middle River. Baddeck and Whycocomagh	J. G. Dunlop	$\frac{19\frac{1}{2}}{30}$	3 6	12 months	200 00
do do	do	27	6	June 22, '08) 9 " and 8 days (from June 22, '08 and	215 35
Baddeck Bay and Plaister Mines Baddeck Bay and Rear of Baddeck	J. McIver	4	3	12 " arrears	777 05 39 48
BayBaddeck River North Branch and	A. McKay	$3\frac{1}{2}$	1.	12 "	23 47
Forks Baddeck	N. Buchanan	5	2	12 "	48 00
(Queen's) do do Baleine and Main-a-Dieu	D. Weagle A. Weagle R. J. Burke	5-8 5-8 41	3-1 3-1 1	3 " (to June 30, '08) 9 " from do 12 "	27 50 89 25 20 90
Ballantyne's Cove and Livingstone's Cove	J. McKinnon	4	3	3 " and 5 dys. (to July	
Balmoral and Grand Ansedo do do	do	5	2 3	5, '08)	15 82 4 16 68 75
Balmoral Mills and Tatamagouche. Barney's Brook and Elmsdale Barney's River and Marsh.	E. T. McLeod	$ \begin{array}{c c} 21\frac{1}{2} \\ 4 \\ 8\frac{1}{2} \end{array} $	6 2 3	12 "	387 00 30 00 134 16
Barney's River and Railway Station Barney's River and Rossfield Barra Glen and Iona	J. G. Clunis R. P. McNeil	51 43 43 43	12 1 3	12 "	164 32 52 00 75 00
Barrington and Brass Hill	H. A. Watson F. Ryer	$\begin{bmatrix} 2\frac{1}{2} \\ 3 \\ \frac{1}{2} \end{bmatrix}$	12 6 12	12 "	$\begin{array}{c} 234 \ 00 \\ 93 \ 00 \\ 157 \ 00 \end{array}$
Barrington Passage and Lower Shag HarbourBarrington Passage and Orion	J. E. Trefry	7	6	12 "	173 00
Wharf Barrington Passage and Seal Island	T. W. Robertson C. Thomas	$\frac{6}{2}$	6	12 " Season service 1968	450 00 208 00
Barrios Beach and Big Tracadie Barss' Corner and New Germany	J. W. Langille	4 3	3 6	12 months	60 00 118 99
Barss' Corner and Parkdale Barss' Corner and Stanburn	J. F. Langille	$\frac{26}{6}$	$\frac{3}{2}$	12 "	312 00 50 00
Barton and Railway Station Bass River and Londonderry	W. J. Gavel L. Davidson	3 14	12 6	12 " & arreare	187 80 461 14
Bass River and Londonderry Baxter's Harbour and Canning. Bay St. Lawrence and Meat Cove Bay St. Lawrence and Neil's Har-		11½ 8½	3	12 "	127 78 85 45
Bayside and White's Lake	J. R. McNeil M. Burke	$25\frac{1}{4}$ $3\frac{1}{2}$	6 5	12 "	927 53 75 00
Bear Cove Cheticamp and Metaghan Bear River and Lansdowne	F. W. Purdy	4	$\frac{2}{3}$	12 "	40 00 84 00
Bear River and Morganville Bear River and Railway Station	F. W. Purdy	7 5	6 & 12	12 "	25 00 119 32
Bear River and Morganville. Bear River and Railway Station. Bear River and Victory. Beauly and St. Andrews do do	J. W. Simpson C. Chisholm W. Chisholm	$ \begin{array}{c c} 11\frac{1}{2} \\ 6 \\ 6 \end{array} $	1 2 3	12 " & arrears 2 " (to May 31, '08.) 10 " from "	71 85 17 00 75 00
Bank and North Beaver	W. T. Lively	8 95 mls	2	12 "	100 00
Beaver Bank and Railway Station Beaver Cove and Railway Station Beaver Cove and Rear of Beaver	J. H. McKinnon	25 yds.	12 6	12 "	68 88 62 60
Cove	A. Gillis S. Jewers	$ \begin{array}{c} 4\frac{1}{2} \\ 3\frac{1}{2} \\ 15 \end{array} $	1 3 3	12 "	$\begin{array}{c} 26 & 00 \\ 52 & 52 \\ 230 & 00 \end{array}$

APPENDIX B-Continued.

Detail of all payments for Mail Transportation in Nova Scotia Postal Division, &c.—Continued.

Name of Route.	Name of Contractor.	Distance in Miles.	No. of Trips per Week.	Period.	Amount.
					\$ ets.
Bedford and Railway Station Bedford and Upper Sackville Beech Hill and Chester Basin	A. Peverill	18 6	$\frac{6}{1}$	12 months	153 37 298 00 65 65
Beechmont and North West Arm Beechville and Railway Station Bellefontaine, and Harboursaus	H. McSween W. Bishop	6 & 4 300 yds.	1 & 1	12 "	44 00 30 00
BoucheBelle Marche and Eastern Harbour Belleville and Railway Station	D. P. Benoit	$\frac{2\frac{1}{2}}{2}$	3	12 "	45 00 33 00
Belleville and Railway Station	J. A. Potier	1 3	12	12 "	45 00
Belmont and Debert Station Belmont and Railway Station	A. L. Stevens	15	$\frac{2}{12}$	12 "	50 00 74 99
Benjamin's Mills and Falmouth					
Station Berry Hill and Upper Stewiacke	T. M. Martin	19 5	$\frac{6}{2}$	12 "	540 00 50 00
Berwick and Berwick West	H. M. Keddy	3	3	12 "	94 99
Berwick and Berwick West. Berwick and Grafton. Berwick and Morristown.	O. F. Bishop	18 14	$\frac{6}{2}$	12 "	440 00 104 00
			6	12 "	75 00
Big Beach and Catching Post	D. A. McNell	3	6	12 "	62 40 27 25
Big Bras d'Or and Black Rock Big Bras d'Or and Ross Ferry	H. McLeod	$14\frac{1}{2}$	3	12 "	232 00
Big Brook and River Dennis Station	H. A. Archibald	5	2	12 "	45 00
Big Glen and Big Pond. Big Harbour Island and Malagawateh	P. J. McCuish. M. McKay	$16\frac{1}{2}$ 3	3 2	12 "	224 61 48 52
Big Intervale Cape North and Cape			_		
North	W. A. McLen-	5	2	12 "	65 00
Big Intervale, Margaree and North		13	3	11 (to Feb. 28, '09)	104 75
East Margaree					
East Margaree	D. Tompkins	13 3–13	3 2	1 " (from ")	15 48 80 00
Big Island and Merigomish Big Lorraine and Louisburg	J. Jewell	3	2	12 11	30 00
Big Marsh and Maryvale	D.J. MacDonald	3	2	12 " (to Apl. 30, '08)	45 00 2 69
Big Pond and Glengarry Valley do do	do	4	2	11 " (to Apl. 30, '08)	59 25
Big Port L'Hebert and Little Port	D. T. T.	01	2	12 "	30.00
L'Hebert	E. J. Lloyd J. Mattie	$\frac{2\frac{1}{2}}{8}$	2	12 "	65 00
Big Tracadie and Mattie Big Tracadie and Railway Station	F. Morin	3	12 & 6	9 " (to Dec. 31, '09)	60 00 6 67
do do	E. Cotie J. Mattie	1	6	1 " (from ") 2 " from Feb. 1, '09	16 66
Billtown and Sheffield Mills	P. E. Sweet	15	3	12 "	182 00 31 30
Bishon Vountain and North King.	C. Long		6	12 "	01 00
ston	J. Mapplebeck	$6\frac{1}{2}$	1	12 "	40 00 89 99
Bishopsville and Hantsport. Blacketts Lake and Sidney Forks.	T. Riley	6 4		12 " 12 "	S0 00
Black Point and Railway Station	A N Hubley	1 +	12	12 "	109 00
Black Rock and Parrsboro	W. Phinney	6 20	1 3	12 "	70 99 404 00
Blanchard Road and New Glasgow. Blanche and Cape Negro.	S. S. Smith	4	3	12	100 00
Blandfords and Hubbards. Blandford and Tancock Island.	C. C. McLean.	93 13	$\frac{3}{2-1}$	12 "	189 00 162 99
Blandford and Tancock Island Blockhouse and Maitland Forks	C. Barry	$8\frac{3}{4}, 4\frac{3}{4}$ $8\frac{1}{2}$	1	5 mos. and 24 days to	
			12	Sept. 24, '08	22 50 125 00
Blockhouse and Railway Station Blockhouse and Sweetland	M. Vienotte	6	12	12 months	
			2	Oct. 24, '08	13 12 49 00
Bloomington and Nietaux Falls	H. Dunn	3	2	12 months	10 01

9-10 EDWARD VII., A. 1910

APPENDIX B-Continued.

Name of Route.	Name of Contractor.	Distance in Miles.	No. of Trips per Week.	Period.	Amount.
			-		\$ cts.
Blue Mountain and East River St. Marys Blue Mountain and Greenvale Blue Mountain and New Glasgow. Blue Rocks and Lunenburg Blue's Mills and Iron Mines Boisdale and Railway Station do do Boisdale and Rear of Boisdale Boulardarie and Little Bras d'Or	D. J. McIntyre. J. McIntyre.	$\frac{2}{5}$	6 2 6 2-3 3 12 12 1	12 months	468 00 20 00 302 99 140 00 45 99 18 75 56 24 30 00
Boutilier's Point and Railway plat-	non	14-6	2-3	12 "	. 288 18
formBowsers Station and Railway Stn Boyd's and Fraser's Mills. Boylston and Milford Haven Bridge Boylston and Mulgrave.	A. Bowser. A. A. Boyd W. Imlay	50 yds. 2	12 12 3 12	12 "	. 100 00
Boylston and South Manchester. Boylston and Tracadie Road. Brazil Lake and Gardner's Mills. Brentwood and Railway Station. Brichton and Railway Station. Bridgeport and Electric Tramway Bridgetown and Centralia.	sureties. J. Cody. J. A. McMaster J. A. McPherson C. E. Nickerson M. Brenton. P. G. Banks. A. O. McDonald E. Messenger.	31	2 3	9 " .(to Dec. 31, '08 3 " .(from " . 12 "	. 120 00 87 50 40 00 123 50 74 99 70 19 . 40 00 31 25 65 62
do do	J. F. Titus	10 28 14 6	6 2 6 2	12 "	400 00 130 00 369 00 25 00
Bridgetown, Hampton and Parker's	C. R. Poole	$7\frac{1}{2}$ -3	4-1	12 "	. 190 65
Cove Bridgetown, Hampton and Parker's	C. E. Dunn	$26, 12\frac{1}{2}$	2-1	9 " (to Dec. 31, '08	131 82
Cove Bridgetown and Railway Station Bridgeville and Railway Station Bridgewater and Lunenburg do do do Bridgewater and Mill Village	N. Grant. F. Crosskill. S. Cameron. D. J. Wile. T. Ramey. J. B. Hatt	$ \begin{array}{c c} 26, & 12\frac{1}{2} \\ & & 1\frac{1}{4} \\ & & 12 \\ & & 12 \\ & & 12 \\ & & 39\frac{1}{2} \end{array} $	2-1 12 12 3 3 3	3 " (from " 12 "	131 25
Bridgewater and Baker Settlement and Pleasant River Bridgewater and Railway Station do do Bridgewater and Stauley Section Brighton and Railway Station Briley's Brook and Railway Station	S. I. Feindel S. I. Feindel do C. D. Walker C. Marr A. McDonald	1/4	2-3 36 24 2 6 6	12 " (to Oct. 31, '08 5 " (from " 12 "	225 00 218 75 113 19 220 00 203 45 93 90
Broad Cove Chapel and McEachen's Mills	D. McEachen	$2\frac{1}{2}$	2	12 "	. 40 00
Broad Cove Marsh and Main Post Road	A. McDougall	2	2	12 "	. 20 00
Road Broadway and West Meregomish Railway Station Brookfield and Forest Glen Brookfield and Green's Creek Brookfield and Railway Stn	H. B. Benjamin A. Boomer W. S. Hamilton	$\begin{array}{c c} 12\frac{1}{2} \\ 13 \\ 8 \\ \hline 4 \end{array}$	3 2 2 24	12 "	
Brookfield and Upper Stewiackedo do	J. Taylor, Surety T. Cox	18 18	6 6	6 " (to Sept. 30, '08 6 " (from "	343 50 249 50

APPENDIX B—Continued.

ac.—continueu.							
Name of Route.	Name of Contractor.	Distance in Miles.	No. of Trips per Week.	Period.	Amount.		
					\$ cts.		
Brookfield and Malaga Gold Mines	F. Wyatt	6	6	12 months	. 229 99		
Brookfield and South Brookfield Railway Station	A. W. Freeman.	1 2	12	7 " (to Oct. 31, '08	58 31		
Brooklyn and Ry. Station Brooklyn and Yarmouth. Brook Village and Centreville East Brook Village and Rosedale Broughton and Railway Station	do G. Gray do A. Godfrey N. Murphy N. McAskill M. McKinnon.	$\begin{bmatrix} \frac{1}{2} \\ 3 \\ 3 \\ 200 \text{ yds.} \\ \frac{4}{5} \\ \frac{2}{3} \\ 3 \end{bmatrix}$	6 2 3 12 3 2 2 12	5 " (from " 10 10 10 10 10 10 10 10 10 10 10 10 10	55 00 65 00 74 98 77 99 45 00		
Brown's Mountain and Marshy Hope Brule and Denmark Brule Shore and Tatamagouche Bryon Island and Leslie Buckfield and Main Post Road Burlington and Victoria Harbour Burntcoat and Noel	D. McEachern J. McCoul G. Henderson W. C. Leslie H. Wynott	$\begin{array}{c} 5\frac{1}{2} \\ 5 \\ 7 \\ 9 \\ 1 \\ 16 \\ 4\frac{1}{2} \end{array}$	1 6 3 2 1 1 6	12 "	86 98 66 38 300 00 11 00 74 98		
Caledonia and Cameron Settlement Caledonia and Main Post Road Caledonia and Liverpool Caledonia and Maitland do do Caledonia and New Germany	& J. A. Cameron W. McKeeu B. F. Godfrey A. J. Douglas I. C. Cushing	$\begin{array}{c} 9 \\ 1\frac{1}{2} \\ 30 \\ 30 \\ 30 \\ 25 \end{array}$	3 3 6 6 6 3	12 " Special Trips	8 50 949 00 395 50 43 75		
Caledonia and Railway Station do do do Caledonia and West Caledonia Caledonia and Westfield Caledonia and Whiteburn Mines	do J. McGinty R. Johnson H. McGuire	$\frac{\frac{1}{2}}{3}$ $\frac{3}{6\frac{1}{2}}$	12 6 3 2 3	Feb. 6, '08 (to Oct. 31, '08). from " """ """ """ """ """ """ ""	57 16 27 50 85 00 44 00		
Caledonia Mines and Electric Tram-	M. McNeil	10	12	12 "	40 00		
Cambridge Station and Condon Settlement	J. Caldwell	12	2	12 "	110 00		
Cambridge Station and Kinsman's Corner. Cambridge Station and Railway	H. Porter	$15\frac{1}{2}$	6	12 "	185 00		
Station Camphell and Railway Station Campbell Mountain and Whycoco-	J. Caldwell T. J. McKim A. R. Graham	8 21 21	12 3 6	12 n			
magh. Camperdown and Italy Cross Canaau and Kentville Canaau and Tusket.	J. D. McAskill J. Z. Wamboldt.	7 4 6	1 2 6	12 "	50 00 220 50		
Canada Creek and Grafton Cauning and Lower Blomidon Canning and Medford Canning and Railway Station. Cauning and Scott's Bay. Canoe Lake and Gabarouse Canso and Guysboro. Canso and Hazel Hill.	den G. Bolser B. West J. W. Newcomb C. W. Dickie G. R. Jess A. Munro G. W. Myers J. & W. Arms-	31 7 & 5 9 9 13 & 15§ 4 34	1 6	12 "	189 99 165 00 68 00 240 60 20 00 1,818 00		
0.4 . 0.1	worthy	2	6	7 and 10 days to Nov. 10, '08	76 40		

APPENDIX B-Continued.

Name of Route.	Name of Contractor.	Distance in Miles.	No. of Trips per Week.	Period.	A moun t.
					\$ cts.
Cape Augnet and Robins	W. Benoit	$egin{array}{c} 2_2^1 \end{array}$	3	12 months	14.00
Cape Fourchu and Yarmouth Oape George Harbour and St. Peters	D. McDermid A. B. Crosby K. McKenzie	$\begin{array}{c c} 4\frac{1}{2} \\ 3 \\ 8 \end{array}$	2 6 3	Season service	
Cape Negro Island and North East Harbour Cape North and Dingwell Cape Sable Island, south side, and	G. Perry N. McPherson	3 4	2 3	12 " 12 "	78 00 57 00
Orion Wharf Carleton and Richfield Carleton Village and Railway Stn	A. B. Smith E. C. Gavel R. J. Munroe	$\begin{array}{c} 5\frac{1}{2} \\ 9 \\ 1\frac{1}{2} \end{array}$	6 2 6	12 " and extra trips 12 " 12 "	
Musquodoboit	N. Stewart M. McLean J. Carroll R. Gamble	$\begin{array}{c} 8\\ 3\frac{1}{2}\\ 19\\ 16 \end{array}$	6 2 2 2	12 "	104 00
do do do Catalone and New Boston Catalone and Railway Station Catalone Gut and Railway Platform	A. Gamble D. J. McDonald do	16 5 2 1 1 2	2 2 3 3	9 " from " 12 " 12 " 12 "	82 49 80 18
Centennial and Long Point Central Argyle and Railway Station Central Burlington and Cheverie Central Burlington and Cognagin	D. McDonald H. W. Forbes L. Sanford	$\frac{4}{8\frac{1}{4}}$	3 12 1	12 "	60 00 93 90 48 00
River. Central New Annan and Tatama-	C. L. Sanford	5	1	12 "	26 00
gouche	T. E. Bonyman. A. A. Campbell.	$\frac{5}{4\frac{1}{2}}$	2 3	3 " (from Jan. 1, '09)	46 25 75 00
bour Road	R. Thorpe C. M. Roscoe	11 & 23 \frac{1}{3}	1 & 2 18	12 "	120 97 64 58
ing	S. Fraser L. A. Dean	$\begin{array}{c}4\\2\frac{1}{2}\end{array}$	2 3	12 "	52 00 74 98
	L. Greeno W. N. Baker	3 2	6	12 "	45 00 109 99
Charles Cove and Guysboro. Charles Cove and Whitehead do do Chebogue Point and Yarmouth	F. Fougere	$\begin{array}{c} 27 \\ 11\frac{1}{2} \\ 11\frac{1}{2} \end{array}$	6 7 4 3	12 " to April 30, '08 11 " (from ")	687 00 19 91 292 10 98 98
Cherryfield and Railway Station Chester and Railway Station	S. Meisner J. H. Robar	$\begin{array}{c c} 12 \\ 3^{\frac{1}{2}} \\ \frac{1}{2} \end{array}$	3 2 12	12	48 36 60 00 89 99
Chester and Windsor. Chester Basin and New Ross Chester Basin and Railway Station.	J. Webber L. H. Meister	35 15	2 2 12	12 "	345 00 240 00 71 99
Cheverie and Newport	M. Rathbun L. Brown	$17\frac{1}{4}$ 12 $3\frac{1}{2}$	6 6 6	12 "	680 00 385 00 233 99
Chignecto and Macean. Chimney Cor. and Dunvegan. Chipmans Brook and Lakeville. Chipman's Corner and Kentville.	A. Pineo .	$\begin{array}{c} 7 \\ 10 \\ 2\frac{1}{2} \end{array}$	3 2 6	12 "	77 99 84 84 100 00
Chipman's Corner and Kentville Christmas Island and East Bay Christmas Island and Railway Stn Churchover and Railway Station	J. Bryden J. McDougall G. Mahoney	$\frac{31}{2\frac{1}{2}}$	3 12 6	12 "	520 00 55 00 109 99
Churchover and Railway Station Church Point and Railway Station. Churchville and New Glasgow Claremont and River Philip do do do	V. Thibodeau J. J. McMillan . F. S. Bent C. Brenton	$2\frac{1}{2}$ 6 4 14	12 3 2 3	12 "	149 99 100 00 41 60 100 00
do do	C. Brenton	14	3	6 " (from ")	100 00

APPENDIX B-Continued.

Name of Route.	Name of Contractor.	Distance in Miles.	No. of Trips per Week.	Period.	Amount.
Clark's Harbour and The Hawk	S. L. Nickerson	3	6	5 mos. and 10 days from	S cts.
Clark's Road and Louisburg Clarkeville and Railway Station Claverhouse and Kenloch	J. Maclean A. E. Clark A. McCormack A. D. Gillies C. W. Trimper E. Rawding T. E. Milner F. T. Wright J. V. McLellan	100 yds. 13½ 27 4 3½ 3½ 4 1	$\begin{bmatrix} 1 \\ 6 \\ 3 \\ 13 \\ 6 \\ 6-12-6 \\ 2 \\ 2 \\ 6 \\ 12 \\ 2 \end{bmatrix}$	Oct. 21, '08 12 " 3 " to June 30, '08 9 " (from ") 12 "	44 56 29 00 20 00 34 84 175 49 130 00 84 39 24 00 30 00 140 00 149 00 80 00
way Station Clyde River and Upper Clyde River	". Oranam	$\begin{array}{c} 2\frac{1}{2} \\ 25 \\ 4\frac{1}{2} \end{array}$	12 1 2	12 "	$\begin{array}{ccc} 231 & 62 \\ 132 & 00 \\ 50 & 00 \end{array}$
Road	J. M. Coady T. S. McLeod E. E. Porter	7 6 4 6	3 2 12 3	12 "	20 00 129 74 94 55 58 48
ton	G. Nix C. W. Teed	$12\frac{1}{6\frac{1}{2}}$	3 3	12 "	124 00 113 99
Comeau's Hill and East Chebogue. Comeauville and Little Brook Rail-	J. K. Chapman . H. VanHorn	8 8	6 2	12 "	198 98 89 99
Concession and Railway Station Conn's Mills and Railway Station Conquerall Mills and Hebb's Cross. Cook's Brook and Little River	J. D. De Mings. C. Kaulbach	$\begin{array}{c} 2\frac{3}{4} \\ 1\frac{1}{2} \\ 2\frac{1}{2} \end{array}$	12 15 6 3	12 "	174 98 60 00 58 98 60 00
Musquodoboit Copper Lake and North Lochaber. Corberrie and Weymouth. Cow Bay and Dartmouth. Coxheath and Main Post Road. Craigmore and Railway Station. Cranton Section and Frezzleton. Craignish Rear and Railway Station Crossburn and Hastings Junction Railway Station	G. W. Prime G. Richard M. D. Lewis A. Cameron O. Ingraham A. McMaster The Davison	$\begin{array}{c} 6\\ 4\frac{1}{4}\\ 14\\ 20\\ 2\\ 1\frac{3}{4}\\ 3\frac{1}{2}\\ 4\\ \end{array}$	2 6 6 3 1	12 "	109 00 73 34 285 00 150 00 125 00 89 99 41 99 25 99
Cross Roads Country Harbour and Forest Hill.	Lumber Co L. Mason	$\frac{10\frac{1}{2}}{9}$	6	26 days from Mar. 6, '09. 12 months	I 00 100 00
Cross Roads, Leitche's Creek and Leitche's Creek.	D. Johnson	3	3	12 "	34 98
Cross Roads, Leitche's Creek and	A. D. Clark	11/2	6	12 "	60 00
Railway Station Cross Roads, Ohio and Donnybrook Cross Roads, Ohio and James River	H. Stewart	716		12 "	62 60 30 00
Station Cross Roads, Rogers Hill and Main	J. J. MacLean.	10	6	12	245 25
Post Road Crousetown and Petite River Bridge.	W. S. McKean . S. Hilton	3	2	2 " (and 25days from Jan. 7, '09)	$\frac{12}{48} \frac{00}{00}$

9-10 EDWARD VII., A. 1910

APPENDIX B-Continued.

Detail of all payments for Mail Transportation in Nova Scotia Postal Division, &c.—Continued.

Name of Route.	Name of Contractor.	Distance in Miles.	No.of Trips per Week.		Period.	Amount.
						\$ cts.
Crowell and Barrington Passage Railway Station	J. P. D. Crowell	$\frac{1\frac{1}{8}}{16}$	12	12 mo	nths	131 66 69 99
Cummings Mountain and Sunny Brae.	J. R. McIntosh.	3	2	12 "		40 00
Dalhousie Road and Springfield	J. Forrestall	5	2	12	(4- O.4 91 200)	60 00
Railway Station do do	do	102 62 16	3, 6, 12	5 ;	(0 0 0 100)	285 83 203 47
Dalhousie Settlement and Scotsburn Station Danesville and Railway Station	C. A. McIntosh. W. J. Wambolt. R. B. Maclean	$\frac{11\frac{1}{2}}{2}$	3 3 18	12 12 12		168 08 77 99 225 00
Dartmouth and Halifax. Dartmouth and Montague Gold Mines.		1 1 7	3	12		149 99
Dartmouth and Musquodoboit Har- bour	.}	34	3	3	' T 90 100)	146 00
do do Dean and Shubenacadie	J. Chisholm W. H. Guild	34 34 36	3 6 6	3 6 12 12	(to Sept. 30, '08). (from Sept. 30, '08)	146 00
Debert Station and Masstown Debert Station and Railway St'n Deep Brook and Railway Station Deep Brook and Walded Lips	G. W. Vance J. Cottam J. R. Vroom	75 yds. 185 vds.	6 12 12			154 98 60 00 36 00
Deep Brook and Waldeck Line Deep Cove and Gabarouse	R. Thomas A. J. McLellan.	5 2	1 6 2	12 6 12 12	(to Sept. 30, '08).	35 00 10 00 75 00
Denmark and Railway Station Denmark, Earltown and Truro Descouse and Lennox Ferry	K. R. McLean B. McNutt	12 & 21	12	12 12 6	(to Sept. 30, '08,	728 00
do do Decouse Poirierville and Rocky	do	35	6	6 1	& extra trips). (from ")	
Decouse, Poirierville and Rocky Bay. Devon and Goffs. Digby and Port Wade. Digby and Railway Station Digby and Westport	J. P. Gruchy J. G. Kerr	$6\frac{1}{2} & 2\frac{1}{4} \\ 7$	3 & 3	12 12		69 23 77 99
Digby and Port Wade Digby and Railway Station	J. W. Mussels E. Turnbull	8 200 vds.	2 12	12 12		49 00 100 00
Digby and Westport Digby Wharf, Railway Station and	L. B. Eldridge	43	6	12 ,		1,050 00
Station Letter Box Dominion No. 4 and Electric Tram-	C. Winchester		as req.	12		80 00
Dominion No. 6 and Glace Bay	J. Gilday D. McIntosh	20 yds. 5	12 6	12 12		40 00 252 52
Doucetteville and North Kange Corner	J. Zeigler S. M. Giffin	8 3	3 4	12 1	19 dys (from Oct.	
Duncan and East Chester Station. Duncan's Corner and Main Post	t	1	6	12	12, '08)	50 30 49 00
Road Duncan's Corner and Main Post Road	D. Connors	1	4	6 1	(to Sept. 30, '08).	25 00
Road	C. Holland	1 33	4 2	6 12	,	24 99 39 47
Dunmaglass and Maple Ridge Dunmore and McPherson	H. McGillivray.	11	3	$\frac{12}{12}$		29 52 35 00
Dunvegan and Margaree Island Earltown and West Earltown	D. R. MacKay	5	$\begin{bmatrix} 1\\2\\2 \end{bmatrix}$	12		69 99
East Amherst and Hastings East Bay and Glen Morrison	D. Morrison	$\frac{2}{4\frac{1}{2}}$	$\begin{vmatrix} 2\\2 \end{vmatrix}$	4.0	·	

APPENDIX B—Continued.

Name of Route.	Name of Contractor.	Distance in Miles.	No. of Trips per Week.	Period.		Amernt.
						S cts.
East Bay and McAdam's Lake East Bay and Rear of East Bay	D. A. McAdam. A. McIsaac	7 1 33	2 2	12 months 12 "		104 75 45 00
	J. W. Pettepas	3	3	12 "		28 00
East Chezzetcooke and Lower East Chezzetcooke East Dover and McGraths Cove East Dover and Peggy's Cove Eastern Harbour and Little River	U. Roast J. McGrath	38 3 4	3 3 3	10		60 00 40 00 100 52
Cheticamp	P. Poirier	$2\frac{1}{2}$	2	3 " (to June	e 30, '08).	7 50
Cheticamp	P. T. Chiasson	$2\frac{1}{2}$	2	9 " (from	11 .	21 75
Eastern Harbour and Margaree Harbour Eastern Harbour and Pleasant Bay	T. B. Shaw	23	6	12 "		525 00
East Inglesville and Lawrencetown. East Jeddore and Jeddore Oyster	and A. Camue. H. Daniels	27 5	2 2	12 " 12 "	• • • • • • • • •	397 99 104 00
Ponds	F. H. Stoddard.	$4\frac{1}{8}$	3	12 "		60 00
East Kemptville and Brazil Lake Station	O. P. Ryerson R. G. Harrison	20 6 6 2	3 3 3 12	6 " (to Sept	t. 3, '08)	209 08 62 00 62 00 137 99
East Margaree and Main Post Road East Mountain and Valley Station. East Pubnico and Railway Station. East River and Railway Station East River St. Mary's and Greens	J. Meisner	34-48-43	12 12 6	12 "		74 98 75 10 74 98
Brook East River Sheet Harbour and	T. Green	$5\frac{1}{2}$	2	12 "		58 75
Lewiston East Port L'Hebert and Port Joli East Side of Ragged Island and	G. E. M. Lewis. W. McDonald	-	6 2	12 " 12 "		197 99 80 00
Rockland East Southampton and Railway Sta-	J. Matthews	2	3	12 "		80 00
tion East Southampton and South Brook Eastville and Upper Stewiacke East Wenworth and Wenworth Sta-	J. Bird J. W. Brown G. Dickie	$\frac{1}{5}$ $18\frac{1}{2}$	12 2 6			101 00 49 99 269 00
tion Edwardsville and North West Arm. Eel Brook and Lower Eel Brook Eel Brook and Tusket Railway Sta-	D. G. Whidden. J. McDonald J. T. Lurette	$\begin{array}{c} 5_{10}^{9} \\ 6_{2}^{1} \\ 2 \end{array}$	3 3 6	12 "		79 76 169 00 75 72
tion. Eel Cove and Main Post Road Eel Creek and Oxford	W. H. Lent D. McLeod G. S. Tait	$2\frac{1}{2}, 1\frac{1}{4}$ $19^{\frac{1}{3}}$	6-12 6 3	12 "		149 99 15 00 161 99
Eight Island Lake and Main Post Road. Road. Ellershouse and Hartville. Ellershouse and Newport Ellershouse and Railway Station. Elmsdale and Railway Station. Elmsdale and UpperNine MileRiver Emerald and Main Port Road do Enfield and Goffs.	J. R. Sutherland S. Swinehammer C. Reick J. McDonald H.R. Whitehead	$\begin{array}{c} 1\frac{1}{2} \\ 2 \\ 50 \text{ yds.} \end{array}$	3 6 6 24 18 3 2	12 " 12 " 12 " 12 "	e 30, '08).	25 00 89 99 94 98 75 00 101 55 201 24 10 00 41 23
Enfield and Goffs. Enfield and Railway Station. Enfield and Renfrew. Englishton and Ingonish Ferry. Englishtown and North Sydney.	ald	$\begin{array}{c} 6\frac{1}{2} \\ 80 \text{ yds.} \\ 7 \\ 25\frac{1}{2} \\ 28 \end{array}$	$\frac{2}{6}$	12 " 12 " 12 "		$\begin{array}{c} 117 & 00 \\ 100 & \bar{0}0 \\ 100 & 00 \\ 100 & 00 \\ 1,448 & 00 \\ 1,320 & 00 \\ \end{array}$

APPENDIX B-Continued.

Name of Route.	Name of Contractor.	Distance in Miles.	No. of Trips per Week.		Period.	Amount.
Entry Island and Havre Aubert. Erinville and Guysboro Erinville and Roman Valley Erinville and South River Lake. Essex and Railway Station. Estmere, Alba & Railway Platform Etakg des Caps and L'Anse à la	J. J. Cassidy J. E. Lawlor P. E. Farrell D. McNeil D. Cameron W. J. Kennedy	$\begin{array}{c} & 8 \\ & 16 \\ & 7 \\ & 12 \\ & 3 \\ 4\frac{1}{2} & & 2 \end{array}$	1 3 1 3 1 6 & 3	12 mont	servicehs	\$ cts. 50 00 222 75 32 80 200 00 40 00 90 00
	J. Cormier J. Pattan A. McKenzie H. Grant	3 24½ 2¼ 4 4 1	2 as req. 3 24 6	12 mont	1908hs.	50 00 125 00 78 00 100 00 20 00
Fairview Station and Railway Station	P. V. Hayes	$250 \text{ yds.} \\ 3\frac{1}{2}$	6 2	12 u 12 u	• • • • • • • • • • • • • • • • • • • •	77 99 48 00
tion. Fauxburg and Lunenburg. Feltz South and Rose Bay. Fenwick and Nappan Station	R. A. Backman. W. Mosher G. C. Smith	12 y ds. 6½ 6¼ 3½	12 1 & 2 3 3	12 " 12 " 12 " 12 "		60 00 81 00 161 99 65 99
Ferry Landing and Little Narrows	D. Ferguson M. J. McAskill.	5½ 1¾	6 3	12 " 12 "		$\begin{array}{ccc} 25 & 00 \\ 45 & 00 \end{array}$
Ferry Landing and Alba Railway Platform. Fifteen Mile Stream and Hopewell. Fisherman's Harbour and Port	K. McLennan J. McNaughton.	$\frac{5\frac{1}{2}}{34}$	6	12 "		100 16 260 00
HilfordFive Islands and Great Villagedodo	S. F. Fletcher A. Chisholm	$\begin{array}{c} 11 \\ 28\frac{1}{2} \\ 28\frac{1}{2} \end{array}$	3 6 6	12 11 19 11 3 11	(to Dec. 31, '08) from	200 00 524 25 174 73
Five Islands and Lower Five Islands	D. Corbett A. F. Durning R. S. Walker W. March J. McKeligan W. C. McLean .	2 2 2	6 6 3 1 6 6 12	12 " 12 " 12 " 12 " 10 " 2 " 12 "	(to Jan. 31, '09) from "	80 00 369 99 180 00 30 00 99 12 20 83 40 00
Folly Village and East Mines Railway Station			12	12 "		325 00
Forbes Point and Lower East Pubnico. Forest Glade and Margaretsville. Forties Settlement and Fraxville. do do	J. L. Amiro C. McLean L. Hiltz A. J. Legge	9	6 6 2 2	12 " 12 " 3 " 9 "	(to June 30, '08).	217 49 117 99 10 00 52 49
Fort Lawrence and Railway Station	J. Corkum C. E. Baker	5 & 12	1 &1 12	12 "		101 68 126 21
Fort Lawrence and Upper For Lawrence	I. Chapman	$2\frac{1}{2}$	3	3 "	(to June 30, '08).	20 00
Lawrence and Opper For Lawrence Fort Louisburg and Louisburg Fourchu and Gabarouse Fourchu and Grand River	M Pope	1 34	3 2 3 6	9 11 12 11 12 11 4 11	from " 11 days (to Aug.	120 00 34 98 209 99
do do	. do	30	3	7 "	11, '08) 20 days (from	276 74
Fourteen Mile House and Ry. Stn	E. B. Hubley	350 yds	. 12	12 "	Aug. 11, '08) from	$\begin{array}{c ccccccccccccccccccccccccccccccccccc$

APPENDIX B-Continued.

Name of Route.	Name of Contractor.	Distance in Mi es.	No. of Trips per Week.		Period.	Amount.
						8 cts.
Fox Harbour and Wallace	A. McQueen A. McDougall L. McNeil	$\begin{array}{c c} 4-13 & \\ 12 & \\ 5 & \\ 5 & \\ 1\frac{1}{2} & \\ \end{array}$	3 2 1 1 1	12 mons 12 m 12 m 12 m 12 m 12 m	ths	94 98 100 00 25 00 46 00 12 00
tain	W. Flynn	5	2	12 0		35 32
tain Frenchvale and Northwest Arm Frizzleton and Marsh Brook	M. H. Gouthro O. Ingraham	$\frac{7}{4\frac{1}{2}}$	3	12 "		80 00 29 99
Gabarouse and Gabarouse Barrachois Gabarouse and Gull Cove	E. Bagnell D. McRae A. Munro do	1½ 4 27 27 14	2 1 3 3 3	12 " 12 " 3 " 9 " 7 " 11	(to June 30, '08). (from " 17 days (from Aug. 15, '08).	40 00 45 00 125 00 373 49 263 64
Middle River	N. Nicholson	4		12 "		40 00
Gardners Mines and Old Bridgeport Garry and Middle River	D. Grant	$\frac{1\frac{1}{2}}{3}$		12 n 12 n		85 00 30 00
Gaspereaux and Vesuvius Gaspereaux and Wolfville Gay's River and West St. Andrews Gegoggin and Liscomb	J. D. Martin M. Cleveland M. Andrew	$\begin{array}{c} 21_{\frac{2}{3}} \\ 2_{\frac{1}{2}} \\ 7_{\frac{1}{2}} \end{array}$	6	12 · · · · · · · · · · · · · · · · · · ·		87 00 96 00 90 00
do do	E. Croft	6 <u>8</u>	1	6 11	(to Sept. 30, '08). (from "	$\begin{array}{ccc} 25 & 00 \\ 25 & 00 \end{array}$
Georges River and North Sydney Junction Station Georges River and Scotch Lake Georges Piver and Love	Luke Day J. McLeod	2 1 ³ / ₄	12 6	12 n		200 00 104 00
Georges River Station and Long Island Main	D. B. O'Handley W. Almon D. A. McInnis	80 yds. 7 7 5	2 3 1 1 6	12 m 12 m 5 m 7 m 3 m	(to Aug. 31, '08). (from " . 5 days (to July 5, '08)	74 98 25 00 14 58 19 48 40 86
Georgeville and Marar	J. A. Gillis	$2\frac{1}{2}$	3	3 н	5 days (to July 5, 08)	12 34
Gerrard's Island and Pope's Harbour Gilbert's Cove and Railway Station.	C. White	2½ 3¼	3 12	12 "		73 99 169 99
Gilbert Mountain and Halfway River Station	D. Atkinson	8	2	12 "		78 48
Gillander's Mountain and Middle River Gillis Cove and Orangedale Glace Bay and Electric Tramway do Glace Bay and Railway Station Glace Bay and Street Letter Boxes.	P. McLellan D. Merlin do L. A. Petrie	1	1 2 30 36 6 as req.	12 " 12 " 3 " 9 " 12 "	(to June 30, '08). from " 16 days (from Oct. 16, '08)	21 00 49 99 114 33 347 01 75 00
Glasgow and Shunacadie	J. B. McDonald. A. McDonald. X. Cameron J. McGrath. J. McDonnell. D. McKay J. H. Matheson O. Dauphinee	11 4 100 yds.	6 6 3 2 12	12		35 00 8 00 244 00 60 60 149 00 30 67 51 61 241 99 178 38 199 00
Railway Station	w. Manar	10	, 0	- Lau 11		2470 00

APPENDIX B—Continued.

•					
Name of Route.	Name of Contractor.	Distance in Miles.	No. of Trips per Week.	Period.	Amount.
					\$ ets.
Glenora and Main Post Road Glenora Falls and Mabon Glenville and Willowbank Glenwood and Argyle Railway Sta-	A. D. Campbell. D. D. MeLellan.	$\begin{bmatrix} 2\frac{1}{2} \\ 3 \\ 1\frac{3}{4} \end{bmatrix}$	3 3	10 mos. from June 1, 1908 12 "	29 16 72 49 30 00
tion Glenwood and Robert's Island Goldboro and Richardson's Mines. Goldbrook and Upper Middle River. Goldenville and Sherbrooke. Gold River and Railway Station	G. H. Frost G. H. Frost F. A. Sweet J. McRea M. McGrath A. S. Keddy	4	12 2 6 2 3 12	12 "	353 15 46 78 123 48 100 00 70 00 150 24
tion	T. Clarke	$\begin{bmatrix} 5\\ 27\\ 41\\ 40,46,33\\ \frac{11}{2}\\ 23 \end{bmatrix}$	6 3 3 1-1-1 12 1	12 " 12 " 12 " 12 " 12 " 12 " Season 1908-09	200 00 440 00 444 41 332 17 100 00 80 00
Grand Entry and Old Harry Grand Greve and Main Post Road Grandique Ferry and Lennox Ferry. Grandique Ferry and Grand Anse Railway Station	T. Quinn	$\begin{array}{c c} 6 & 13 \\ & 1 \\ & 1 \\ & 1 \\ & 2\frac{3}{4} \\ & 2\frac{1}{2} \end{array}$	2 6 6 6 6	Season 1908-09 and arrears Season 1908	81 47 50 00 600 00 120 00
Grandique Ferry and West Arichat Grand Lake Station and Railway		11	6	12	494 98
Station. Grand Narrows and Railway St'n. Grand Prè and Long Island. Grand Prè and Melanson. Grand Prè and Railway Station. Grand River and Grand River Falls. Grand River and Lewis Cove Road. Grand River and Lower L'Ardoise. Gratton and Westville. Grantville's and MeIntyre's Lake.	S. C. Fiske	$\frac{2^{\frac{1}{2}}}{3}$	12 12 3 3 12 2 2 3 6 3 3	12 "	35 00 35 00 39 00 120 00 125 00 60 00 2 04 33 69 297 00 234 00
Granville Ferry and Victoria Beach.	C. W. Chisholm.	17	6	12 "	398 98
Great Village and Londonderry Ry Station Greenfield and Valley Station Greenfield and Middlefield Green Harbour and Jordan Bay,	A. J. McKenzie.	5 5	12 & 24 18 & 24 2 6	12 "	385 95 90 98 145 99
East SidesGreen Hill and Westville	H. A. McIntosh. J. D. Cameron.	4 6	3	12 "	133 00 156 00
Greenville Station and Henderson Settlement		6	3	12 11	132 50
Greenville Station and Railway Sta-	W. C. Brown	100 yds.	12	9 " to Dec. 31, 1908.	37 50
Greenville Station and Railway Sta- tion Greenwich, Port William and	L. Wilson	100 yds.	12	3 11 from 11 11	12 50
Lower Canard	A. K. Forsyth A. Harvey	6½ & 1 12 yds. 11	6 & 12 24 3	12 "	266 03 62 60 66 93
Nord South Beach	J. Patten C. Miousse	5	4	Season 1908	175 00 50 00 328 26

APPENDIX B—Continued.

,					
Name of Route.	Name of Contractor.	Distance in Miles.	No. of Trips per Week.	Period.	Amount
Grosvenor and Railway Station Gunning Cove and McNutts Island. Gunning Cove and Railway Station. Guysboro and Heatherton Guysboro Intervale and North In-	W. L. Muir G. Snow M. O'Connor	$\frac{3\frac{1}{2}}{28}$	1 1 6 6 6	12 months	\$ cts. 125 99 48 00 31 30 1,314 98 48 00
tervale	D. J. McDongan	3	3	12 "	48 00
Half Island Cove and Lower White Haven	S. Hendsbee S. Pyke	13	6 2½ 2	12 "	378 00 36 00
son Settlement	I. Fullerton	6	2	12 "	95 38
grew Settlement	F. Fullerton	41258		12"	85 00 50 00
Halifax and Lower Prospectdo do do Halifax and Mahone BayHalifax and ProspectHalifax and Railway Station Halifax and Sambro	Tramway Co H. Little E. Cowan McLean Bros J. Doherty J. McGrath & Co J. N. Smith, jr	$\begin{array}{c} 22\frac{1}{2} \\ 22\frac{1}{2} \\ 62 \end{array}$	as req. 3 as req.	12 " and arrears	$\begin{array}{c} 420 \ 00 \\ 112 \ 50 \\ 112 \ 50 \\ 60 \ 00 \\ 225 \ 00 \\ 2,826 \ 25 \\ 200 \ 00 \end{array}$
Halifax and Street Letter and Parcel Boxes. Halifax Special Christmas Delivery do do Halifax and Wharf. Halifax and Wharf. Halifax Wharf and Mail Steamers. Halifax and West River Sheet Har. Hantsport and Lochartville Hantsport and Railway Station. Harbour au Bouche and Ry. Station Harbourville and Berwick Ry. Stn. Havra Aubert and House Harbour, Havre Aubert and L'Anse à la	W. Creighton. F. Hughes J. A. Hunt. F. Hughes Intercolonial Ry R. Stoddard. G. King. S. H. Mitchner. J. E. Corbett. G. Collins J. A. Brasset.	18, 3½, 20 	3 & 3 3 24	Tare of scasons 1000, ov.	2,678 53 62 50 6 00 10 00 444 90 1,849 31 77 99 68 00 73 99 300 00 118 00
Cabane	W. Cormier J. Gillis D. A. Beaton	8½ 4 4	$\begin{array}{c} 4 \\ 2 \\ 2 \end{array}$	Season 1908	148 00 7 00
Hawthorne and Glencoe Ry. Stn		$2\frac{1}{2}$	3	Feb. 15, '09) 1 " and 13 days (from	28 25
Hay Cove and Loch Lomond		$12\frac{1}{2}$	6	Feb. 15, '09)	5 50
do do	do	13	6	Aug. 14, '08) 7 and 17 dys. (from	173 11
Hays River and Mount Young Hazel Hill and Little Dover	P. Sampson	$\frac{1\frac{1}{2}}{4}$	3 2	Aug. 14, '08)	301 56 30 00 60 00
Head Jeddore and Lower West Jeddore Head Jeddore and Myer's Point Head of Jordan River and Ry. Stn. Head of Riv. Hébert and Riv. Hebert do do	N. Dooks C. J. Myers I. B. Turner J. O. Scott	9 21 11 5 5	3 3 12 3 6	12 "	118 98 40 00 147 11 33 33 133 33
Head of St. Margaret's Bay and Railway Platform Heathbell and Scotsburn Station Heatherton and Railway Station	D.D. Harrington	50 yds.	12 3 12	12 "	$\begin{array}{c} 100 \ 00 \\ 70 \ 98 \\ 56 \ 36 \end{array}$
Hebb's Cross and Micmac Gold Mines		31	3	12 "	89 99

APPENDIX B-Continued.

					,
Name of Route.	Name of Contractor.	Distance in Miles.	No. of Trips per Week.	Period.	Amount.
Hebron and Port Maitland Hebron and Railway Station Hemford and Railway Station Hemford and Railway Station do do do do Hemlord and Simpson's Corner Helden and Railway Station Hill Grove and Railway Station Hillside and Mira Ry. Station Hodson and River John Homeville and South Port Morien Hopewell and Lorne Hopewell and Railway Station Hartonville and Railway Station Hartonville and Railway Station	J. A. Biackadar. H. W. Awalt do do J. Wynn C. Dorman J. Amero. M. Ferguson D. E. Logan E. Shepard. R. W. Cunning- ham F. Proudfoot. F. G. Curry	8 14 50 yds. 16 17 6 3 16 3 12 12 10 12	3 3 1 3 12 12	12 months	\$ cts. 62 60 100 00 75 10 40 00 30 33 14 59 100 00 75 10 101 01 85 00 49 99 154 43 49 99 100 00
Hubbard's Cove and Ry. Station Humes Rear and St. Patrick's Channel Hunter's Lodge and Springfield	D. McAskill	2½ 8	12 3 1	12 "	37 56 30 00 25 00
Indian Harbour Lake and Sherbrooke. Indian Harbour Lake and Sherbrooke. Indian Point and Mahone Bay. Ingonish Ferry and New Haven. Inverness and Railway Station Inverness Asylum and Ry. Station. Inverness Asylum and Ry. Station. Iona and Lower Washabuck. Iona and Railway Station. Irish Cove and Lake Uist. Irish Cove and St. Peters. Irish Cove and Sydney. Iron Ore and Sunnybrae Iron Rock and Railway Station. Itonville and Barrachois Ry. Station Italy Cross and Railway Station.	S. J. Hingley. W. B. McLane. E. Mosher S. S. Burke. A. J. Campbell. J. D. McEachen. A. F. Beaton. D. D. McNeil. E. A. McNeil. P. W. McDougall	34 18 5 97	3 6 2 6 12 2 6 3 12 2 6 6 6 12 2 2 6 6 12 2 2 6 1 2 1 2	6 mos. (to Sept. 30, '08). 6 m from " 12 " 12 " 12 " 13 " 14 " 15 " 16 To Oct. 31, '08). 17 " 18 " 19 " 19 " 10 " 11 " 11 " 11 " 11 " 11 " 11 " 11	116 50 225 00 74 98 948 00 75 10 70 00 43 75 440 00 44 52 917 99 1,400 00 45 00 60 00 60 00 29 99
Jersey Cove and Main Post Road Joggin Bridge and Railway Station Joggin Mines and Lower Cove	P. McDonald J. McDonald M. McDonald S. Bonin H. Faulkner J. Montgomery. H. J. Woodman. C. Melanson	$ \begin{array}{c} 2\frac{1}{2} \\ 5 \end{array} $ 4 350 yds. $ \begin{array}{c} 1\frac{1}{2} \\ 3 \end{array} $	6 2 12 3 2 3 6 12 6	12 " 12 " 12 " 12 " 12 " 12 " 12 " 12 "	100 00 49 99 80 00 50 00 90 00 40 00 15 00 137 71 198 98
Joggin Mines and Railway Station. Jordan Bay and Sandy Point Shel- burne	L. Hipson	5-22	12 3-3	12 "	81 40 294 98
Jordan Bay, East Side and Railway Station. Jubilee and McKinnon's Harbour. Judique and Melford.	D. McNeil	6§	12 3 2	12 "	46 95 88 89 120 00

APPENDIX B-Continued.

		ie ceretic co.			
Name of Route.	Name of Contractor.	Distance in Miles,	No. of Trips per Week.	Period.	Amount.
Judique and Railway Station Judique and Upper South West Mabou		1 10	12 2	12 months	\$ cts. 45 00 100 00
Kemptville and Brazil Lake Railway Station. Kenloch and Scottsville. Kennetcook Corner and Noel. Kennetcook Corner and Ry. Station Kennington Cove and Louisburg	J. W. Crosby A. McQuarrie J. Murray T. Barron	$ \begin{array}{c} 12\frac{1}{2} \\ 7\frac{1}{2} \\ 20 \\ 200 \text{ yds.} \\ 6 \end{array} $	2	12 "	169 99 60 00 80 00 31 32 14 90
Kentville and Lakeville. Kentville and New Ross. Kentville and Railway Station. Kerrogare and Sunny Brae. Kewstoke and Whycocomagh. Kingsburg and Lunenburg. King's Head and New Glasgow. Kingsport and Medford. Kingsport and Railway Station. Kingsport and Railway Wharf. Kingston Station and Lacy Road. Kingston Station and Melvern. Square.	L. M. Murphy. J. H. Hiltz. A. McL. Sinclair A. McQueen S. Knickle. M. McKenzie. W. West. E. C. Wall J. D. Ells E. Neily.	18 112122 31122 2144	2 36 2 1 6 3	12 " 12 " 12 " 12 " 12 " 12 " 12 " 12 "	297 00 348 00 149 99 46 00 45 00 500 00 150 00 42 80 100 00 52 50
Square. Kingston Station and North Kingston Kingston Station and Railway Stn. Kingston Station and Tremont do do Kingsvilleand McIntyre's Mountain Kinsman's Corner and Waterville.	E. Neily	145, 16 4 5		12 "	134 98 31 32 46 80 30 28 60 00 313 86
La Have Island and West Dublin. Lake Annis and Railway Station Lake Killarney & Shinimeas Bdge. Lakelands and Railway Station do do Lake Munro and Milford Lake Pleasant and Springfield. Lake Ramsay and New Ross Lakevale and West Lakevale Landor and Lower Stewiacke Lansdowne Stn. & Pleasant Valley. Lansdowne Stn. & Railway Station Lapland and Newcomb Latties' Brook and Railway Station	G. A. Cossar E. Wood. J. E. Brown W. K. Gilbert. R. Wentzill W. S. Saunders N. Keddy R. R. Boyd. W. R. Jeffers S. McKay A. McLeod	5 18 12 12 12 12 12 12 12 12 12 12 12 12 12	6 2 & 3 3 3 2 6 2 3 12	12 "	109 59 50 00 30 00 83 33 72 91 60 50 49 99 41 99 60 00 300 00 50 00 80 00 187 18
Lawrencetown and Nictaux Corner School House. Lawrencetown and Railway Stn Lawrencetown and West Inglesville Leamington and Spring Hill do do do	J. E. Nelson R. Gilrov	16 4 4 4		12 "	251 25 80 00 56 00 42 50 42 50
Leitches Creek and Upper Leitches Creek. Lewis Bay West and Victoria Bdge Lewis Mills and Mount Uniacke. Lewis Mountain and Whycocomagh Bay North Side. Lexington and Port Hastings	A. Beaton A. A. Gillis W. Glassey N. Martin	5 4 8	1 3 2 2 3	12 "	35 00 45 00 120 00 48 52 62 98

9-10 EDWARD VII., A. 1910

APPENDIX B—Continued.

Detail of all payments for Mail Transportation in Nova Scotia Postal Division, &c.—Continued.

		E.	s :		
Name of Route.	Name of Contractor.	Distance Miles.	No. of Trips per Week.	Period.	Amount.
Linden Pugwash and West Linden Lingan and Sydney Linwood and Railway Station Liscomb and Little Liscomb. Liscomb Mills and West Liscomb. Little Bass River and Pleasant Hills Little Bras D'Or and Point Aconi. Little Harbour and Reidway Little Judique and Railway Station Little Lorraine and Main-à-Dieu do do Little Mabou and Port Hood Little Port L'Hebert & Sable River	J. O'Callaghan. H. De Coste E. Rudolph E. Meisner D. McLaughlin J. C. Brewer S. J. Reid A. J. McDonald J. McDonald A. H. McIsaac.	36 ¹ / ₄ 2 3 6 5	3,3,3 6 12 2 2 2 1 1 1 6 2 3 3 1 2	12 months 12 " 12 " 12 " 12 " 12 " 12 " 11 " (to April 30 11 " from do 12 " 12 " 13 " 14 " from do 15 " 15 " 16 " 17 " 18 " 19 " 10 " 10 " 11 " from do 12 " 12 " 13 " 14 " 15 " 16 " 17 " 18 " 19 " 10 " 10 " 11 " from do	700 00 74 22 33 00 69 99 41 00 63 65 65 00 86 99 77 99 18 00
Little River Musquodoboit and Lower Meaghers Grant Liverpool and Milton Liverpool and Port Medway. Liverpool and Railway Station Liverpool and Western Head Livingstone'sCove and Point of Cape Lochaber Mines and Main PostRoad Loch Broom and Railway Station Lockport and Lydgate Londonderry and Railway Station. do do	R. Bayer W. T. Stafford. C. Johnson J. L. Bain W. T. Stafford. D. McDougall. J. S. McCarthy. J. McDonald J. T. Walls.	$\begin{array}{c} 7^{\frac{1}{2}} \\ 3^{\frac{1}{3}} \\ 13 \\ 1 \\ 7 \\ 4 \\ 1^{\frac{1}{4}} \\ 2^{\frac{1}{4}} \\ 2^{\frac{1}{4}} \\ 2^{\frac{3}{4}} \end{array}$	3 12 6 12 3 1 6 24, 18	12 "	120 00 147 00 389 99 194 9 129 9 19 0 35 0 30 0 164 0 66 1
Londonderry Station and Railway StationLong Point and Railway Station Louisburg and Railway Station	J. S. Giddens C. Chisholm	200 yds. $1\frac{1}{2}$	12 6 12	12 "	65 0 60 0
do Louisdale and Railway Station Louisdale and River John. Lourdes and Railway Station Lovat and West River. Lower Argyle and Morris Island. Lower Argyle and Railway Station Lower East Pubnico and Railway	B. Wilson A. A. McDonald J. W. Fraser J. Babine	3	18 6 3 12 3 1, 2 12	'08	1 do 170 2 35 0 63 0 54 9 134 9
Station. Lower Five Islands and Lynn Lower L'Ardoise and Point Mi-	C. V. Amiro D. B. Lewis	50 yds.	12 2	12 "	mo 0
chaud Lower L'Ardoise and St. Peter's	M. J. Sampson. L. Flaherty	4 11	2 6	12 "	100 0
Lower Meaghers Grant and Middle Musquodoboit	J. Higgins	32	3	12 "	230 0
Lower Meagher's Grant and Mus- quodoboit Harbour	W. Usher	14	1	12 "	52 0
Lower Northfield, Feener Corner	D. McRae	34	6	12 "	20 0
and West Northfield Railway Station Lower Onslow and Trurodo do do Lower River Hebert and Maccan Lower River Inhabitants and Rail	N. C. Feener G. A. Barnhill R. McMullan J. McAloney	7-22 7-22	3-2-1 3-3 3-3 3-3	12 "	
way StationLower River Inhabitants and Walk	D. H. McCarthy	1 1	6	12 "	30 0
erville		3	3	12 "	69 9

APPENDIX B-Continued.

Name of Route.	Name of Contractor.	Distance in Miles.	No. of Trips per Week.	Period.	Amount.
					8 ets.
Lower Saulnierville and Saulnierville. Lower Ship Harbour and Ship Har-	J. J. T. Comeau	$1\frac{1}{2}$	6	12 months	100 00
bour Lake Lower Stewiacke and Ry. Station. do do do Lower Stewiacke and Wittenburg. do do	J. W. Webber	$ \begin{array}{c} 25 \\ \frac{1}{8} \\ \frac{1}{8} \\ \frac{1}{8} \\ \frac{1}{8} \\ 23\frac{1}{2}, 20\frac{1}{2} \\ 23\frac{1}{2}, 20\frac{1}{2} \end{array} $	6 2 36 36 36 2-1 2-1	12 " (to May 31, '08) 1 " (to June 30, '08) 9 " (from ") 9 " (to Dec. 31, '08) 3 " (from "	369 25 15 08 11 31 112 80 112 50 62 90
Lower Wedge, Salem and Yar- mouth	D. D. LeBlanc	$1, 12\frac{1}{2}$	8-6	12 "	549 99
Lower Wentworth and Wentworth Railway Station	J.H. Livingstone	8-1	6-12	12 "	338 98
Head	J. Worthen	9	6	9 " (to Dec. 31, '08)	268 00
do do do	P. B. D'Entre- mont	9	6	3 " (from ")	81 00
Lower Woods Harbour and Railway Station	A. C. Homer	1/4	12	12	45 00
Lower Woods Harbour and Upper Woods Harbour Low Point and Railway Station Lucasville and Middle Sackville Lunenburg and Railway Station Lunenburg and Second Peninsula. Lunenburg and Street Letter Box. Lynch River and Main Post Road Lyon's Brook and Railway Station.	D. H. Blades A. H. Master G. H. Lucas R. A. Backman. D. H. Zink J. M. Anderson. M. Coffey	21/2 ·	24 1	12 "	120 00 50 00 30 00 300 00 40 00 41 60 40 00 50 07
McAdams Lake and Steele's Lake McAulays's and Peter's Brook McCallum Settlement and Upper	A. McLeod	4 3	1 1	12 " 12 "	22 00 30 00
North River. McClure and Mattatalls Lake. McClure and Railway Station. McIntyre's Lake and Millville. McIntyre's Lake and Railway Stn. McKay's Corner and Ry. Crossing. McKiunon's Harbour and Railway	L. B. McCallum. J. Tattrie A. Bonyman G. McQuarrie. C. B. McIntyre M. McKay	25 yds. 3 ³ / ₄	3 3 6 3 6 12	12 " 12 " Season 1909. 12 months 12 " 12 "	80 00 128 00 1 00 100 00 56 25 156 52
Station	J. Y. Gillis.	5	6 3	12 " and 20 days from	
Mabou and McKinnons Brook. Mabou and North East Mabou. Mabou and Railway Station. Mabou and Upper Glencoe. Mabou and West Mabou Harbour. Mabou and Whycocomagh.	A. J. Beaton. L. McNeil D. T. Campbell A. Mullans J. McNeil	11½ 2½ 1 14 4 18	$ \begin{array}{c c} 3 \\ 1 \\ 12 \\ 3 \\ 2 \\ 6 \end{array} $	Oct. 12, '08 12 " 12 " 12 " 12 " 12 " 12 " 12 " 12 " 12 " 13 " 14 " 15 " 16 " 17 " 18 " 19 " 10 " 11 " 11 " 12 " 12 " 13 " 14 " 15 " 16 " 17 " 18 " 19 " 10 " 10 " 11 " 11 " 12 " 12 " 13 " 14 " 15 " 16 " 17 " 18 " 19 " 10 " 10 " 11 " 11 " 12 " 12 " 13 " 14 " 15 " 16 " 17 " 18 " 19 " 10 " 10 " 11 " 12 " 12 " 13 " 14 " 15 " 16 " 17 " 18 " 19 " 19 " 10 "	191 66
Transfers. Mader's Cove and Mahone Bay Mahone Bay and Railway Station do do	R. J. Harrison J. W. Langilles. J. W. Langilles. do	3	36 6 24 18	12 "	145 50 93 00 96 83 57 87
Mahone Bay and Walden	J. W. Langilles. C. A. Nass	13 14	3	12 "	157 00 92 00
Main-à-Dieu and Catalone Railway Station Main-à-Dieu and Scatarie Island Maitland and Noel	A. McDonald	7	3 1 6	12 "	189 99 114 48 400 00

9-10 EDWARD VII., A. 1910

APPENDIX B-Continued.

Name of Route.		Name of Contractor.	Distance in Miles.	No. of Trips per Week.			Period.	Amount.
								\$ ets.
Maitland and Shubenacadie		F. Miller.	1 20	6	112	mon	ths	720 00
Maitland Forks and Railway I	lat-							
form		C. Barry	2	2	6	11	and 6 days from Sept. 25, '08	26 12
Malagash Point, Wallace Ridge	and	~					Dep. 20, 00	
Malagash Railway Station Malignant Cove and Maryvale.		G. A. Ross	$3, \frac{2\frac{1}{2}, 22\frac{1}{2}}{4}$	6 3	$\begin{vmatrix} 12 \\ 3 \end{vmatrix}$	11	3 days to July 3,	575 00
						"	'08	41 00
Malignant Cove and Merigomi	sh	A. R. McAdam.	$22\frac{1}{2}$	6	7	11	16 days to Nov. 16, '08	873 50
do do		do	$22\frac{1}{2}$	6	4	11	and 14 days from	
Manganese Mines and Valley S	hn	A R Freser	31	2	6		Nov. 16, '08 to Sept. 30, '08	368 26 19 50
do do Marble Mountain and Militia P		F. McLellan	$3\frac{1}{2}$	$\frac{2}{2}$	6	11	(from ")	24 00
Marble Mountain and Militia P Marble Mountain and West	oint	M. McLeod	$7\frac{3}{4}$	3	12	Ħ		72 52
Road Railway Station		D. Beaton	18	6	12	11		589 00
Margaree Forks and North Margaree.	East				12			130 80
Margaree Harbour and Inver	ness			6		11	• • • • • • • • • • • • • • • • • • • •	150 50
Railway Station		A. J. Campbell.	24 10	6	$\frac{12}{12}$	11		1,164 98 249 00
Margaretsville and Morden		J. Redgate	133	$\frac{6}{1}$	12	11		39 60
Marion Bridge and Trout Brook Marion Bridge and Victoria Br	·	W. Lamond	5	1	12	11		25 00
do do do	age	A. D. McDonald	$\frac{32}{32}$	3 3	8	11	to July 31, '08 (from ")	78 00 157 03
Marion Bridge and Woodbine.		W. A. McLean.	6	2 6	12	11		40 00
Marriott's Cove and Kanway Sta	tion	G. Mass	25	6	12 12	11	••	150 24
Marshalltown and Railway Sta Marshville and River John		A. B. Langilles.	3½ 3½	12	12	11		120 00 57 99
Marshville and River John Marshy Hope and Railway Sta	tion	J. W. Dewar	1	3	12	11		26 00
Martin's Point and Railway Sta Mavilette and Yarmouth do do	tion	H. Thurston	$\frac{2^{4}_{2}}{21}$	$\frac{12}{6}$	$\frac{12}{6}$	11	to Sept. 30, '08	166 64 225 00
do do		E. H. Porter	21	6	6	11	(from ")	224 99
Meadows Road and Sydney Fo Meadowsville Station and Mur	rks.	S. A. Gillis,	$5\frac{1}{2}$	2	6	11	'from ")	77 00
field		J. A. Ross	7	3	12	11		135 00
Meadowsville Station and Rail Station	way	P. McConnell	1	10	12			54 36
Meadowsville Stn. and Sundrid	ge	G. Clarke	48	$\frac{12}{3}$	12	11		69 00
Meiklefield and Main Post Roa Meiklefield and North Meiklefield	d	J. D. Meikle	2 2	. 3	9	11	(to Dec. 31, '08).	20 25
Meiklefield and Woodfield	3101	do	5	$\frac{3}{2}$	$\frac{3}{12}$	11	from 11	$\begin{array}{c} 6 & 75 \\ 62 & 49 \end{array}$
Meisners and New Germany		B. Conrad	5	$\bar{2}$	12	11		75 00
Milford and River Dennis Rail Station	way	K. McKenzie	61	6	12	11		178 98
			ดโ	2	12	11		24 00
Milford and Victoria Line		K. McLennan	$\frac{2\frac{1}{2}}{35}$	3 3	10 12	11	(from June 1, '08)	25 00 464 00
Merigomish and Railway Statio	11	W. Copeland	50 yds.	12	12	11	***************************************	80 00
Milford and Victoria Line Melrose and Sunny Brae Merigomish and Railway Statio Metteghan and Railway Statio Middle Rest Publica and Rail	1	W. German	$5\frac{1}{2}$	12	12	11	***********	197 99
Middle East Pubnico and Rail Station.								
		mont	1/3	12	12	11		60 00
Middle Musquodoboit and M River Gold Mines			14	3	12			233 99
Middle Musquodoboit and Mur	chy-							
ville. Middle Musquodoboit and So	outh	W. McCurdy	10	2	12	11		43 48
Branch Tales and Y		W. Dicky	$14\frac{1}{2}$	1	12	11		75 40
Middle Musquodoboit and So Branch	· · ·	F. Lapierre	3	3	12	11		23 10

APPENDIX B—Continued.

Name of Route.	Name of Contractor.	Distance in Miles.	No. of Trips per Week	Period.	£	Amount.
Middleton and Nictaux Falls Middleton and Outram Middleton and Port George Middleton and Railway Station and	W. Mosher	8 12½ 8	6 3 6	12 months 12 " 12 "		\$ cts. 260 00 106 00 156 00
Station Letter Box Milford Station Railway Station Mill Road and New Ross Millsville and Scotstown Station Millsville and Six Mile Brook Mill Village and Railway Station Minesville and Main Post Road Minudie and River Hebert, West	O. Wheelock A. J. Reid E. M. Boylan G. Young J. D. Sillars H. H. Mack A. T. Crook	5 6 4 2 2	12 1 1	12 "		166 63 62 60 24 52 41 60 138 98 150 24 42 98
Side	L. E. Brian. J. R. McAulay. do A. Smith P. J. Landry. R. W. Prest W. Dempsey. R. Morrison	$\begin{array}{c} 7 \\ 25 \\ 22 \\ 3 \\ 31 \\ 2 \\ 13 \\ 35 \\ 4 \\ \end{array}$	6 1 1 3 3 3 1 2	12 " (to Nov. 4 " from 12 "	30, '08).	249 00 82 00 36 08 60 00 62 98 200 00 28 50 65 00
Harbour	W. H. Parlee N. Mosher do J. Walker E. S. Knox H. Langille	32½ 7 7 100 yds.	3 6 12 2 6 2 6	9 " & 16 dys 12 " 12 "	days to 4, 08 from do	907 68 6 29 48 46 73 99 25 00 31 00 80 00
Mount Denison and Railway Stn Mount Thom and Salt Springs Mount Uniacke and Railway Stn Mulgrave and Railway Station Munroe's Bridge and Orangedale Murphy and North East Margaree. Murray and St. Ann's.	R. D. McGilliv- ray	$\frac{1\frac{1}{2}}{4}$	3	12 "		158 98 117 37 100 00 25 00 30 00 10 00
do do	M. D. McDonald J. R. Power	1, water. 8, land. 2½	2	9 n from 12 n		150 00 64 00
peswick Harbour. Musquodoboit Harbour and Pleasant Point. Musquodoboit Harbour and West	R. J. Stevens	5½ 11	3	12 "		81 00 165 00
Petpeswick		4½ 75 yds.	12	9 " (to Dec.		60 00
	J. E. Bird		12 2 2	3 " from 7 " (to Oct. 3	11	35 00 18 75 12 91
New Albany and Railway Station . New Cumberland and West L'Have		34	12 3	12		40 00 40 52 28 32
Ferry New Edinburgh and Weymouth New Elm and Pleasant River New Germany and Northfield. New Germany and Railway Stn New Glasson and Pailway Str	W. Lohnes C. Feindel	6 6 4 7 12		12 "		28 32 163 66 32 52 89 99 96 00
New Glasgow and Railway Station and Station Letter Box	T. W. Church	1	as req	.12		710 50

APPENDIX B—Continued.

		· · · · · · · · · · · · · · · · · · ·			
Name of Route.	Name of Contractor.	Distance in Miles.	No. of Trips per Week.	Period.	Amount.
					\$ ets.
New Glasgow and Street Letter Box New Glasgow and Trenton New Harbour and Main Post Road. New Harbour and New Harbour	C. Fraser J. Gerrior	$\frac{3\frac{1}{2}}{1\frac{1}{2}}$	12 12 3	12 months	240 00 254 98 160 00
West New Harris and New Harris Forks.	J. McKenzie	5 ³	$\frac{3}{2}$	12 "	30 00 50 00
New Harris Forks and Main Post Road	M. Stewart	300 yds.	12	12 "	12 00
Chester Station. Newport and Newport Landing Newport and Railway Station Newport and Railway Station Newport and Suth Rawdon Newport and Upper Newport Newport and Walton. Newport Stn. and Railway Stn. Newport Stn. and Railway Stn. Newport Station and St. Croix New Ross and Vaughan. Newton and South Lochaber do do Newville and Railway Station. Nictaux Falls and Nictaux South do Noel and Shubenacadie. Noel and Walton. North Brookfield and Railway Stn.	J. H. Treen, Surety M. Quillen J. F. Rathbun R. Gibson do A. Chambers L. A. H. Sweet. J. Burgess E. M. Boylan. R. A. McLean. R. Archibald S. Spicer A. L. Sproule. E. Dunn T. J. Woodworth B. Faulkner G. L. Harlow.	12 yds. 1½—20 15 6 6 20 yds. 3½ 3½ 34	$\begin{bmatrix} 2 & 6 & 12 & 12 & 12 & 12 & 12 & 12 & 1$	2 12 "	193 99 250 00 74 98 77 99 52 00 557 99 42 10 200 00 133 00 22 13 9 50 25 00 48 75 14 50 208 00
North East Margaree and Upper Middle River	J. McRae	13	3	12 "	127 52
North Gut, St. Ann's and Mair Post Road	G. A. Stewart	54	12 3	12 "	30 00 87 52
North Ogden and Ogden Northport and Wayford North Range Corner and Railway	W. K. Peers J. Worth E. Kirby	$\frac{1}{2\frac{1}{2}}$	3 3	12 "	29 16
Station North River Bridge and Oregon Glen	K. McLean	$\frac{1}{2}$	12	2 " (to May 31, '08).	68 86
North Salem and Shubenacadie North Shore St. Margaret's Bay	J. W. Densmore.	5	1	12 "	
and Railway Station	. G. A. Durling.	$\begin{array}{c} 2 \\ 2\frac{1}{2} \\ 2\frac{1}{2} \end{array}$	6 6	12 " to Oct 31, '98. 1 " and 21 day from Feb. 8, '09.	S
North Sydney and Railway Station do do .	. do		13 24	3 mos. to June 30, '08.	. 60 53
North Sydney and Street Lette Boxes	D. R. McKenzie Cape Bretor Electric Co.	,	18	12	
North Sydney and Steamer Servic North Sydney—Transfer of Mails. North-West Harbour and Green	Ltde.J. Cogan Intercolonial Ry	$\begin{array}{c} 5 \\ 1\frac{1}{2} \end{array}$	3	12 " Season 1908-09	200 00 158 05 267 00
wood Railway Station Norwood and Railway Station Nyanza and West Side Middle Riv	. E. P. Greeuwood	1 3½ 100 yds. 4		12 months	

APPENDIX B-Continued.

Name of Route.	Name of Contractor.	Distance in Miles.	No. of Trips per Week.	Peri.	Amount.			
					S cts.			
Oakfield and Railway Station Oban and St. Peters Odin and Cross Roads Old Bridgeport and Electric Tram-	F. H. M. Laurie J. R. Morrison A. Johnson	10½ 8¾	2	12 months	40 00 81 00 94 98:			
Onslow Station and Railway Station Orangedale and Orangedale East	A. McCurdy N. McRitchie	30 yds.	12 12 3	12 "	40 00° 84 00° 30 00°			
Outer Island, Port Hood, and Port Hood	D. McLennan	5	3	Season 1908	60 00			
Oxford and Oxford Junction Railway Station. Oxford and Railway Station. Oxford and Rockly. Oxford and West Hansford. Oxford Junction and Railway Stn.	E. Lefurgy C. C. Knight	$ \begin{array}{c} 3\frac{1}{2} \\ 1 \\ 10 \\ 3\frac{1}{5} \\ 150 \text{ yds.} \end{array} $	24 2 3	12 months	124 86 374 39 89 00 73 00 30 00			
Paradise and Port Lorne	C. Hudson H. W. Longley.	8100044 84412 7 5 3 12 14444		12 " 12 " 12 " 12 " 12 " 12 " 12 " 12 "	14 00 140 23 85 00 30 00 125 99 49 00 48 00 360 00 197 80 388 44			
Pictou, Railway Station and P.E.I. Steamers. Pictou and Street Letter Boxes Pictou and West River Station Piedmont Valley and Railway Stn. Pine Tree and Railway Station Pinevale and Salt Springs Piper Glen and Upper Margaree Pleasant Bay and Pollett's Cove Pleasant Lake and Railway Station	C. English. W. McDonald. F. Miller. J. A. McDonald. W. Weir D. Giliis. J. Stewart J. A. Moore R. Earl	$\frac{1_{\frac{1}{2}}}{26}$	12 6 6	Season, 1908-09. 12 months 12 " 12 " 12 " 12 " 12 " 12 " 12 " 12 "	97 50 156 52 625 00 48 00 81 48 78 98			
Pleasant River and Railway Crossing.	J. W. Veinot	1	12	7 " to Oct. 31, '08	58 33			
Pleasant River and Railway Crossing.	do	1	6	5 " from " .	28 06			
sing. Pleasant Valley Corner and South Ohio Pleasant Valley Corner and South	J. C. Pitman	7	3	6 " to Sept. 30, '08.	62 50			
Plympton and Railway Station Point Tupper and Port Richmond. Point Tupper and Railway Station.	C. M. Melanson. J. W. Malcolm. H.K. McDonald	9 8 8 12 14 8	3 12 3 12	6 " from " 12 " 12 "	160 00 340 00			
Polsons Brook and Upper South River Pomquet and Railway Station			7	12 "	36 36 72 00			
Port Caledonia and Port Morien Port Clyde and Upper Port Latour. Port Hastings and Railway Station.	G. Webb D. A. McLellan.	10	6 6 24	12 " 12 m. 2 days to May 2, '08 12 mos	35 00 274 98 128 50			
Port Hastings and Point Tupper Railway Station	H. A. Archibald A. C. Chisholm	$\frac{6\frac{1}{2}}{18}$	us req.	Special trip	2 75 210 00			
Port Hawkesbury and Railway Station	A C Chisholm	1	24	12	125 26			
Port Hawkesbury and Point Tupper Railway Station 24—A3½	J. Embree	13	1	3 " to June 30, 1908.	5 10			

9-10 EDWARD VII., A. 1910

APPENDIX B-Continued.

Name of Route.	Name. of Contractor.	Distance in Miles.	No. of Trips per Week.		Period.	Amount
						\$ cts.
Port Hawkesbury and Point Tupper Railway Station Port Hood and Port Hood Island Port Hood and Railway Station Port Hood and Railway Station Port Joli and Railway Station Port Joli and St Catharines River. Port Joli and St Catharines River. Port Medway and Railway Station. Port Morein and Railway Station. Port Moreton and Railway Station. Port Moreton and South West Port	R. McDougald. J. Campbell. J. E. Pazant. A. Smith.	35 5 5	$\begin{bmatrix} 6-1\\ 3\\ 12\\ 1\\ 6\\ 1\\ 2\\ 12\\ 6-12\\ 12\\ \end{bmatrix}$	12 " 12 " 12 " 12 " 4 " 8 " 12 "	to July 31, 1908. from July 31, 1908.	78 00 84 00 20 00 274 98 13 33
M outon	T. LISHEL	41/2	2	4 "	to July 31, 1908.	20 00
Mouton Port Royal and West Arichat. Port Saxon and Railway Station Port William and Town Plot Preston and Main Post Road Princeport and Truro, etc. Prince's Lodge and Railway Plat	P. Fisher B. Sampson L. McLean C. A. Lockwood A. Deloughrey	$\begin{array}{c} 350 \text{ yds.} \\ 6\frac{1}{2} \\ \frac{1}{2} \end{array}$		8 " 12 " 12 " 12 " 12 " 12 " 12 " 1	from July 31, '08	60 00 86 64 53 21 85 00 50 00 478 98
form. Pubnico Head and Railway Station. Pugwash and Pugwash River Pugwash and Pugwash River Pugwash and Railway Station. Pugwash and Stone House. Pugwash and Wallace Bay.	E. Koch	$\frac{7}{9^{\frac{1}{2}}}$	6 12 3 3 12 3 6	12 " 12 " 1 " 11 a 12 " 12 " 12 "	to April 30, 1908. from Apl 30, '08. and extra trips.	46 92 8 64 119 15 62 59 156 00
Pugwash Junction and Railway Station			12	12 "		74 98
Rawdon and South Rawdon Rear of Black River and West Bay. Rear of Black River and West Bay. Rear of Little Judique and Glencoe	J. N. Wood J. McInnis J. McInnis	14 4 4	I 1 3	10 " 5 " 7 "	from June 1, '08. to Aug. 31, 1908. from Aug. 31, '08	50 00 25 00 52 50
Railway Station	A. J. McIsaac	31/2	2	12 "	• • • • • • • • • • • • • • • • • • • •	40 00
River Bourgeoise and Sporting	F. McKeegan	10 yds.	12	12 "		40 00
Mountain Railway Station Riverdale and Weymouth Riverdale and Weymouth	J. E. Wagoner. J. E. Wagoner.	6 115 13	6 2 3	12 n 3 n 9 n	to June 30, 1908. from June 30, '08	300 00 28 48 141 69
River Dennis Station and South Side of Basin River Dennis River Hebert and Railway Station. River John and Railway Station River John and Welsford. River John and Welsford. River John and Westerly River John and Westerly Riversdale and Railway Station Riverside and Upper Kemptown Riverside and West Bay Road Riverside Corner and Railway Sta-	J. J. McPhail J. O. Scott D. E. Logan B. S. Langille C. A. Cellars A. Bain R. A. McLean D. McDonald	1 3 3 5	6 12 18 3 6 3 12 2 3	12 " 12 " 12 " 6 " 12 " 12 " 11 " 11 " 1	to Sept. 30, 1908. from Sept. 30, '08	345 00 185 00 58 52 45 00 70 00 89 50 44 00 161 99 54 98
tion	E. Williams P. Shea A. McDougall .	$\begin{array}{c} 3\\ 2\frac{3}{4}\\ 15 \end{array}$	12 3 3	12 " 12 " 12 "		$\begin{array}{c} 300 \ 00 \\ 50 \ 00 \\ 273 \ 00 \end{array}$
Rockingham Station and Railway Station Roman Valley and St. Andrews Roseburn and Whycocomagh	C. S. Davison	1 15 8		12 " 12 " 12 "		151 47 198 98 48 00

APPENDIX B-Continued.

DETAIL of all payments for Mail Transportation in Nova Scotia Postal Division, &c.—Continued.

Name of Route.	Name of Contractor.	Distance in Miles.	No. of Trips per Week.	Period.	Amount.
Roseway and Railway Station Ross Ferry and Upper Kempt Road Round Bay and Railway Station Round Hill and Railway Station do	D.M. McFarlane E. Guimond	18 3 21 12 12 12 12 12 12 12 12 12 12 12 12		12 months	. 204 30
St. Andrews and Upper Springfield St. Ann's and South Gut St. Ann's. St. Ann's and Tarbot St. Ann's, North River Bridge and	N. Carmichael	$ \begin{array}{c} 10 \\ 8\frac{1}{2} \\ 10\frac{1}{2} \end{array} $	6	12 "	. 284 00
Tarbot St. Paul's and Railway Station St. Peter's and Railway Station Sable River and Railway Station	A. McLean W. McDonald F. G. McAskill -	3 & 5½ 4 4 14 14		2 " from " 12 "	36 33 60 00 48 00 249 99
Sable River West and Railway Sta- tion	A. F. Harlow	300 yds.	6	5 " 5 d. to Sept. 5,"	S 17 00
tion	W. O. Logan.	2	12 2	6 " & 25 d. (f. " 12 "	44 25 40 00
way Station	W. J. Foley	8	6	12	. 246 98
Salt Springs Station and Railway Station	A. Howlett	20 yds.	12	6 " (to Sept. 30, '08). 15 00
Station	B. G. Harrison L. B. Comeau	350 yds. 1 ³ / ₄	12 12	6 " from " 12 "	. 14 99 105 00
Station			6 3	12 " 12 "	. 31 32 25 00
Railway Station. Scotch Village and Railway Station Scotch Village & Upper Burlington Scotch Village and Woodville. Scotsburn Station and Railway Sta-	S. Logan R. Northrup J. Northrup A. H. Cochrane.	2 1 6 10	3 12 2 1	12 "	74 98 40 00 48 48 53 00
tion	D. McKay	50 yds.	12	12	. 93 90
Scotsburn Station and Upper Scots- burn. Scotsburn Station and West Branch	G. W. Campbell.	4	2	12	. 52 00
River John. Seal Island and Yarmouth Shag Harbour and Railway Station Sheet Harbour and Sherbrooke Sheet Harbour and Upper Mus-	J. Rae H. Cann & Sons. J. A. Nickerson. J. S. Cameron.		6 1 12 3	12 " Season 1908. 12 months. 5 " (from Nov. 1, '0)	. 100 00 50 08
quodoboit	G. Farnell J. H. Beckwith.	28 38 38	$\begin{array}{c c} & 3 \\ 12 \\ 12 & 10 \\ 2 \end{array}$. 74 98 . 174 76
Sherbrooke and West River Sheet Harbour. Short Beach and Yarmouth. Shubenacadie and Railway Station. Shunacadie and Railway Station. Sissiboo Falls and Railway Station. do do Six Mile Road and Wallace Station Skye Mountain and Whycocomagh. do do Sluice Point and Tusket Smith's Cove and Railway Station.	M. McGrath J. Bain J. C. Gass D. S. McKinnon C. Wagner G. W. Tebo A. Benjamin H. McKinnon	100 yds. 100 yds. 3 3 4 74	3 3 3 1 1	12 "	361 48 143 66 30 00 15 64 56 23 49 92 5 07 21 00 179 84

APPENDIX B—Continued.

						:
Name of Route.	Name of Contractor.	Distance in Miles.	No. of Trips per Week.		Period.	Amount.
						\$ ets.
Sober Island and Watts Section Sheet Harbour	E. Harnish	6	3	12 mo	nths	75 00
Somerset and Berwick Railway Str Southampton and Railway Station. South Branch and Upper Stewiacke	G. S. Davison W. Cox	$\begin{array}{c c} & 2\frac{3}{4} \\ & \frac{3}{4} \\ & 18 \end{array}$	3 12 3	12 m 12 m		78 50 80 00 120 00
South Farmington and Railway Station and Station Letter Box. Soute Farmington, Torbrook East. South Farmington and Torbrook do do South Harbour and White Point South Maitland and Ry. Station South Ohio and Railway Station South Ohio and Springdale	T. E. Banks A. R. Saunders J. Mcl'herson J. P. Mosher J. P. Delorey J. E. Allen	11 x 02		12 m 6 m 6 m 12 m 12 m 12 m 12 m 12 m 12 m	(to Sept. 30, '03). from "	80 86 142 43 58 50 45 00 95 00 143 98 34 98 40 69 207 67
South Side Whycoconnagh Bay and Main Post Road South Uniacke and Railway Station	A. McDonald	2	3	12 112		35 00 30 00
South West Mabou and Mabou Ry. Station	A. McDonald	3	3	5 11	(from Nov. 1, '08)	33 33
	J. J. Smith	26	3	12 "		457 99
South West Port Hood and Glencoe Railway Station	J. A. Campbell.	11	6	12		40 00
Springhill and Railway Station Springhill and Street Letter Boxes.	dinning	$\frac{1}{2}$	42	12		265 99
Springhill and Windham Hill Springhill Junction and Ry. Station Springville and Railway Station Spry Bay and Taylor's Head	R. P. Bragg H. A. MacKenzie D. McDonald J. W. McCarthy	7 1000	12 12			275 00 85 28 71 70 47 00 45 00
Stellarton and Railway Station and Station Letter Box Stoddart and Railway Station. Stony Island and North East Point	J. D. McDonald C. W. Stoddart.	14-8	as req.	12 m		382 40 35 32
Wharf Cape Sable Island Streets Ridge and Thomson's St'n	G. E. Atkins G.F.H.Rushton. J. Treen	9 & 13 21 21	6 6 6	12 " 6 " 6 "	(to Sept. 30, '08).	313 75 152 50 152 50
Point Railway Station Sunny Brae and Railway Station Surette Island and Main Post Road. Swansburg and Sable River Rail-	W. H. Farquhar T. M. Chisholm.	$\begin{array}{c} 2\frac{1}{2} \\ 300 \text{ yds.} \\ 2\frac{1}{2} \end{array}$	6 12 4	12 " 12 " 12 "		$\begin{array}{c} 165 \ 00 \\ 60 \ 00 \\ 140 \ 00 \end{array}$
way Station Sydney and Electric Tramway. Sydney and I. C. Railway Station. Sydney and S. & L. Ry. Station. Sydney and Street Letter Boxes. Sydney and Whitney Pier Sydney Mines and Railway Station.	A. Swansburg J. C. McNeil S. M. Logue do J. C. McNeil H. McLellan J. Vickers	9½ 50 yds. 734 38 4	18&24	12 m 12 m 12 m 12 m 12 m 12 m 12 m		174 98 164 04 371 21 80 00 349 99 246 48 145 00
Sydney Mines and Street Letter Boxes Sylvan Valley and Railway Station. do Sylvester and Railway Station	M W Ross	5 120 yds. 120 yds. 50 yds.	6 12 12 6	7 11 6 11 12 11	(from Sept. 1, '08) (to Sept. 30, '08). from "	91 29 10 00 10 00 10 00
Tatamagouche and Railway Station	G. Henderson	1/3	12	12 "		74 98
Tatamagouche and Tatamagouche Mountain	D. Menzies	$18\frac{1}{2}$	3	12 "		200 00

APPENDIX B-Continued.

	ac.—00	пиниеш	•			
Name of Route.	Name of Contractor.	Distance in Miles,	No. of Trips per Week.		Period.	Amount.
						S ets
Tatamagouche and West New Annan The Hawk and Main Post Road	T. E. Bonyman.	$18\frac{1}{2}$	3 6		s. (to Dec. 31, '08). and 20 days (to Oct. 20, '08)	66 78 41 58
Thibeauville and Railway Station. Thompson Station and Ry. Station. Thompson Station and Westchester Three Mile Plains and Ry. Platform Tracadie and Railway Station. Troy and Railway Station. Truro, Railway Station and Street	G. Laidlaw	1	3 & 6 12 2 6 12 6	12 " 12 " 12 " 12 " 12 " 12 "		44 85 49 99 149 99 50 00 60 00 60 60
Letter Boxes Truro and Midland Railway Station Truro and Upper Brookside Tupperville and Railway Station	I. G. Miller S. Clifford		as req. 12 2 12	12 11 12 11 12 11 12 11		429 99 100 00 40 00 60 00
Upper Clements and Railway Stn.	J. F. Williams	1/8	12	12 "		50 00
Upper Dyke Mills and Sheffield Mills Railway Station Upper Grand Mira and Victoria	R. Ells	3	12	12 "		234 75
Bridge	N. Campbell	5	3	12		25 00
Upper Kennetcook and Patterson's Railway Station	W. G. Clarke	$\frac{1}{2}$	12	12 "		93 59
Upper Musquodoboit and West River Sheet Harbour	G. Farnell L. Dimock	$\frac{28}{1\frac{1}{2}}$	3 1	6 "12 "	to Sept. 30, '08	237 50 28 00
Valley Station and Railway Station	A. Christie	600 yds.	12	12 "		93 90
Wallace Bridge and Wallace Railway Station	D. McLeod	4	12	12 "		275 42
way Station Wallace Highlands and Wallace	J. McNeil	200 ft.	6	12 "		30 00
Station P. O. Wallace Station and RailwayStation Waterville and Railway Station. Waterville and South Waterville. do do	J. F. Allen, E. Pineo	$\begin{array}{c} 6\frac{1}{2} \\ 100 \text{ yds.} \\ 11 \\ 12\frac{1}{2} \end{array}$	3 6 12 1 3	12 " 12 " 12 " 6 " 5 "	5 days to Oct5, '08 and 26 days from Oct. 5, '08	71 64 40 56 50 00 16 43 53 06
Waverley and Windsor Junction Wellington Station and Railway		3	6	12 "		154 98
Station Station and Railway Station. Wellington Creek and Railway Stn. Wentzells Lake and Railway Plat-	E. J. Largie	Cheft mess	6	12 " 12 "		100 00 49 99
form		1	3	12 "		30 00
form. Westbrook and Railway Station. Westbrook Mills and Railway Stu. Westchester and Westchester Stn. Westchester Station and Railway	D. H. Kennedy. E. C. Dickinson. E. G. Lewis	$ \begin{array}{c} 2\frac{1}{2} \\ 1 \\ 19\frac{1}{2} \end{array} $	12 12 2	12 " 12 " 12 " 12 "		29 99 100 16 50 00 134 98
Station	H. G. Purdy	100 yds.	12	12 "		31 30
Station. West Lawrencetown and Main Post	R. F. Brison	3	6	12 "		126 98
Road		. 1	6	12		50 00

APPENDIX B—Continued.

Name of Route.	Name of Contractor.	Distance in Miles.	No. of Trips per Week.		Period.	. Amount.
						\$ cts
West Mirigomish and Railway St West River Station and Railway S Westville and Railway Station and	n A. Fraser	75 yds.	6 12		nths	50 00 69 99
Station Letter Boxes	D. Morrison M. Hamilton	1 1 1 2 1 2 1	42 42 12	6 "	to Sept. 30, '08 . (from ") and 6 days to	120 00 120 00
	W. Murray	$\frac{2\frac{1}{4}}{2\frac{1}{4}}$	12	_	Oct. 6, '08	14 95
Weymouth and Railway Station.		1 1	12	12 "	Oct. 6, '08	72 55 99 48
Weymouth North and Weymout Railway Station	th	21	12	12 "	and arrears	246 84
Whiteside and Railway Station Whycocomagh and Orangedale Ra	. J. T. Shannon	1	6	12 "		35 00
way Station	J. P. Smith	9	12	12 "		313 00
Mount	N. A. McDonald t-		1	12 "		34 98
form		100 yds.	6	5 "	and 8 days from Oct. 24, '08	21 87
Willowbank and Strathlorne Ra way Station Wilmot and Railway Station Windsor and Railway Station Windsor and Windsor Forks	C. Kennedy A. P. Bowlby W. G. Goudge F. Patmer	$\begin{array}{c} 2\frac{1}{2} \\ 1\frac{1}{8} \\ \frac{1}{2} \\ 8\frac{1}{2} \end{array}$	12 24 4	12 " 12 " 12 "	and extra trips	149 00 128 34 282 36 158 98
Windsor Junction and Railway St Windsor Junction and Transfer Mails	of	20 yds.	36 asreq.	12 "		80 00 60 00
Windsor Railway Station and tran- fer of mails	s-		asreq.		periods	7 14
Wolfville and Government Whar Wolfville and Railway Statio.n	f. T. E. Hutchinson	$\frac{1}{28}$	6 24 24	8 mos	s. (to Dec. 31, '08) (to Feb. 28, '09) from do	31 50 128 33 11 67
Woodburn and Railway Station. Yarmouth and D. A. Ry. Station	R. Ballantine J. Bain	1 1 1 2 1 2 1 2 1 2 1 2 1 2 1 2 1 2 1 2	2 12			50 00 349 00
Yarmouth and Halifax and Sou Western Railway Station Yarmouth and Street Letter Boxe	. do	5 8	12	12 "		217 50
a annouth and other Letter Doxe	Ry. Co., Ltd	4	` -	Total	Total	
	Less amount	withdray	vn troi	n Guara	intee Fund	
						174,455 66

APPENDIX B—Continued.

NEW BRUNSWICK DIVISION.

Detail of all payments for Mail Transportation in New Brunswick Postal Division, made within the fiscal year ended March 31, 1909.

				, , , , , , , , , , , , , , , , , , , ,	
Name of Route.	Name of Contractor.	Distance in Miles.	No. of Trips per Week.	Period.	Amount.
Annidale and Railway Stationdo do Apohaqui and Erb Settlement Apohaqui, Collina and Millstream Apohaqui and Railway Station Arnustrong and Waterford. Armstrong's Brook, Jacquet River and Railway Station Arostook Junction, Four Falls and	G. Goguen J. Daigle. G. H. Perry P. Arsenault. L. Nadeau. B. Conner I. Woodworth. M. J. Daigle. J. Gneguen W. Somers D. Connelly W. W. Kinnie. W. A. Dickey E. A. Robinson T. Elliott. W. W. Hieks L. L. Everett. A. W. Sisson. J. A. Perley P. Lynch J. P. Leonard F. E. Leonard J. P. Leonard G. H. Secord G. H. Secord G. H. Secord B. F. Myles T. J. Ultican. D. Murchison F. McCoombs.	1 1 1 4 & 15 4 & 15 4 & 9 6 & 11 100 yds. 8 14 & 21	1 2 2 1 2 2 6 12 2 1 2 2 2 2 1 2 3 & 2 2 3 3 3 1 6 & 3 18 1 1 1 1 1 2 2 6 6 4 12 12 & 6		\$ cts, 187 20 47 50 40 60 30 00 59 46 10 43 749 00 40 00 30 00 52 00 39 00 26 00 25 00 90 00 25 00 123 76 54 85 50 00 93 75 47 50 85 00 15 00 16 00 17 00 18 00
Back Bay and St. George Baie Verte and Jolicure Baie Verte and Railway Station Baillie and Meredith Bairdsville and Beaconsfield Bairdsville and Kilburn Bairdsville and River de Chute Bald Hill and Wickham Barnaby River and Railway Station Barnaby Riv, and Semiwagan Ridge Barrettsholme and Elgin Bartholomew and Blackville Battibog and Chatham Bartibog Station and Railway Station Bartlett's Mills and Railway Station Bartlett's Mills and Railway Station	A. A. Copp. W. H. Prescott. J. W. Mann. R. M. Baird J. W. Howlett. B. H. Baird G. E. Monteith, T. Dalton M. Meagher. S. Garland. S. McCarthy. J. Doyle. J. Doyle.	12 50 yds.		12 "	80 00 47 00 106 25 72 92 23 18 8 33 35 00 40 00 15 63 20 00

APPENDIX B—Continued.

Name of Route.	Name of Contractor.	Distance in Miles.	No. of Trips per Week.		Period.	Amount.
						\$ rts.
	Keys Brothers . J. Campbell J. H. O'Donnell Thos. Bohan F. O'Conner . J. DeGrace	$\begin{array}{c} 17 & \& 18 \\ 10 & \& 25 \\ 13\frac{1}{2} \\ 14\frac{1}{2} \\ 7\frac{1}{2} \\ 2 \\ 4 \\ 1\frac{1}{3} \\ 15 \end{array}$	6 2 3 3 12 2 24 2 24 & 18 2	12 " 12 " 12 " 12 " 12 " 12 " 12 " 12 "	(from July 1, '08)	757 00 300 00 156 00 165 00 100 00 52 00 297 40 40 00 150 00 112 50
Bathurst Village and Youghall. Bay du Vin and Chathamdo do Bay du Vin and Point Escuminac.	A. F. Kane A. Anderson T.H. Fitzpatrick W. J. Groat	5	1 3 3 3 3	3 " 12 " 3 " 9 " 12 "	(to June 30, '08) (to June 30, '08) from "	12 50 50 00 74 50 223 50 300 00
Bayside and Fitzpatrick. Bayside and St. Andrews. Bayswater and Long's Cove. Beaufort and Glassville. Beaumont and Rockland	M. Allen J. Williston B. F. Snell F. E. Currie A. Scott. S. J. White.	$\begin{array}{c} 5 \\ \frac{1}{2} \\ \frac{1}{2} \\ 5 \\ 7 \\ 3 \\ 11 \\ 2\frac{1}{2} \end{array}$	1 6 6 1 3 3 3 6	12 " 6 " 6 " 12 " 12 " 12 " 12 " 12 " 12	(to Sept 30, '08) from "	27 74 63 75 64 75 28 00 135 00 63 70 145 60 112 00
Beaver Brook Station and Railway Station Beaver Dam and Rusagornis. Beechwood and Mineral. Beechwood and Railway Station Belledune and Railway Station Belledune River and Hodgins Siding Belledune River and Turgeon. Bellefleur and Railway Siding	W. R. Steeves W. Haining E. E. Kearney do J. McCurdy M. Curry F. J. Guitar	100 yds. 5 11½	6 1 3 12 6 6 3 12	12 " 12 " 12 " 12 " 12 " 14 " 19 " 1	(to Apl. 30 '08) from Aug. 1, '08. (to July 31, '08). and 6 days (from June 25, '08).	1 00 40 40 7 92 25 00 60 00 46 66 18 75 28 50
Belleisle Creek and Collina Belleisle Creek and Imlah	W. M. L. Keirstead	$\frac{6}{2}$	2	12 "		60 00 17 00
Benton and Railway Station. Benton and Speerville. Beresford and Railway Siding. Bertrand and Theriault Big Cove and Narrows Biggar Ridge and Foreston Biggar Ridge and Sparkle. Birch Siding and Railway Siding. Blacklands	stead. E. G. Scovil John Gallagher. T. Hughes M. H. Mott A. Gaunie J. C. Boyer E. M. Laverty do F. Christie Amos Theriault J. Glendinning. W. H. Staten J. E. Barter E. Steeves	3 1 2 5 3 3 4 1 19 50 yds. 5 6 4 8 4 6 6 75 yds.	1 12 1 1 12 2 2	12 " 12 " 12 " 12 " 12 " 12 " 12 " 12 "	from Oct. 1, '08 faom Dec. 1, '08. from June 1, '08.	95 00 37 56 64 00 12 50 25 00 118 74 69 00
Blacklands, River Charlo and Railway Station Black Point and Railway Station. Black River, Chatham and Laketon Black's Harbour and Railway Sta-	S. Laughlan R. McNaughton.	3 & 1 1 12&21	6 & 12 6 2 & 3	12 " 12 " 6 "	from Oct. 1, '08	181 54 68 46 212 00
tion	G. F. Paul	13	6	12 "		400 00

APPENDIX B-Continued.

DETAIL of all payments for Mail Transportation in New Brunswick Postal Division, &c.—Continued.

Name of Route.	Name of Contractor.	Distance in Miles.	No. of Trips per Week.		Period.	Amount.
						\$ ets.
Blackville, Railway Station and						
Underhill	E. J. McKenzie.	1 & 2	12 & 3	12 mor	ths	100 00
Eel River Rrossing	R. H. Wright W. L. Burk	9& 16 11		12 " 12 "		183 60 170 00
Bloomfield Station and Central	B. C. Williams.	31/2	3	12 "		59 40
Bocabec and St Andaews Boiestown and Hayesville	R. McCullough C. W. Green		3 2	12 "		158 00 189 33
Boiestown and Parker's Ridge	J. A. Pond	. 5	2	12 "		70.00
Boiestown and Railway Station Boishebert and St. Isadore	M. M. Campbell L. Losier	916	12	12 "	* * * * * * * * * * * * * * * * * * * *	20 00 60 00
Bon Accord and Kincardine	D. Niddrie	212 5	3	12 0		82 50
Bon Secours and Coal Branch Sta	R. W. Robinson.	7	2	12 "		96 00
Bonney River Station, Elmcroft and						
Railway Station	J. P. Sullivan N. Martin	4 & 6	12 & 1	12 0		150 00 25 00
Bosse and Plourd	M. D. Cormier	9	2	12 11		99 00
Boundary Creek, Railway Station and Steeves Mountain	P. C. Weldon	1 & 33	12 & 2			107 00
Bourgeois and Grandique	J. T. Arsenean .		1 & 2	12 "	(to Sept. 30, '08).	42 00 15 00
Braenut and West Glassville do do	J. C. Darrah A. H. Darrah	3	2	6 11	(from Sept. 30, '08)	24 00
Briggs' Corner and North Fork-	I A Cumpio	4	2	12 "		45 00
Salmon Creek	J. A. Currie W.A. Hanington	9	6	12 "		325 00
Bristol and Railway Station	S. Giberson	$22^{\frac{1}{2}}$	12	12 "		81 25 265 00
Brockway and Harvey Station Brooklyn Road and Midgie Station	W. McCulloch H. L. Richardson	-	3	12 "		45 00
Brookville Station and Railway Stn		1/3	12	12 "		50 00
Brownsville, Railway Station and West Scotch Settlement	W.M. Northrup.	1 & 71	3	12 "		125 00
Bryenton and Railway Station	A. Bryenton	12	12	12		$\frac{40\ 00}{175\ 00}$
Buctouche and Coate's Mills	C. A. Girouard.	12	6	6 11	(to Sept. 30, '08), (fromSept.30, '08)	245 00
do do Buctouche and Railway Station	F. J. Cormier	1	12	12 "		50 00
Buctouche and Richibucto Buctouche and Ste. Anne de Kent	A. T. LeBlanc	18	3	6 "	(from Oct. 1, '03)	179 00 60 00
Buctouche and St. Edouard	M. L. Jamett	0.5	2	12 "		60 00
Buctouche and St. Jean Baptiste	A. Robiehaud	11/2	6	12		65 00 30 00
Buctouche and Shediac Bull Moose Hill and Springfield	H. F. Legere		6	12 "		775 00
Bull Moose Hill and Springfield Burnt Church and New Jersey	J. H. Pickle	5 4	1 6	12 "		30 (H) 105 (H)
Burtt's Coroner, Doon Ridge and						
Railway Station Butternut Ridge and Forks	E. Burtt	1 & 5 6	2 & 12	12 11		$\frac{100\ 00}{124\ 80}$
Butternut Ridge, Hicksville and						
Railway Station		1 & 6	6 & 2 3	12 "	(to Dec. 31, '08).	80 00 56 25
do do	C. D. Perry	5	3	3 11	(from Dec.31, 08)	17 25
Cain's River, Railway Station and		1 0 -	0 0 4	1.0		94 00
Galedonia and Turtle Creek	C. Steves.	‡ & 7 18	3 & 1	12		103 90
Glen Porter. Caledonia and Turtle Creek Calhoun and Railway Station California and Econ Falls	T. B. Calhoun	3	12	12		25 (R)
California and Four Falls	D. Murchison	105	2 6	12 · · · · · · · · · · · · · · · · · · ·		67 20 310 00
Cambridge and Lakeview	R. Black	3	3	12 0		56 00

9-10 EDWARD VII., A. 1910

APPENDIX B—Continued.

Co O Diviniuous.							
Name of Route.	Name of Contractor.	Distance in Miles.	No. of Trips per Week.		Period.	Amount.	
						\$ cts.	
Cambridge and Month of Jemseg Cambridge and White's Point Cameron's Mills and St. Louis de	A. Kelly	17 3	6 3	12 mor	aths	593 29 62 90	
Kent	I. Landry	7 & 11	6 & 3	12 "		209 63	
Campbell's Settlement and Lower Southampton Campbellton and McKendrick Campbellton and McKinnon's Hill. Campbellton and Railway Station. Campbellton and Shives Athol Canaan Rapids and Coles Island	G. W. Grant C. LeBlanc J. Callaghan G. Cummings do	$\begin{array}{c} 8\frac{1}{2} \\ 10\frac{1}{2} \\ 3 \\ 1 \\ 3 \\ 3\frac{1}{2} \end{array}$	2 3 2 30 3 2	12 " 12 " 6 " 12 " 12 " 5 "	(from Oct. 1, '08) (and 16days from Oct. 16, '08)	99 00 162 00 36 71 273 00 75 00	
Canaan Station and McLean Canaan Station and Railway St'n. Canaan Station and St. Paul's Canobie and Clifton. Canouse and Oak Hill Canterbury Station and Dow Settle-	J. Gotro I. LeBlanc J. Sealy W. E. Spearin	$ \begin{array}{c} 17 \\ 7 \\ 3 \\ 5 \end{array} $	12 14 2 2	12 " 12 " 12 " 12 " 12 "		98 00 42 00 69 00 49 00 75 00	
ment	S. H. Dow S. Foster	5 22	2 3	12 "		50 00 449 80	
Canterbury Station and Railway Station	J. S. Law	1 16	12	12 "		60 00	
Siding Cape Bald and Le Blanc Cape Bald and Lower Cape Bald	S. L. Dow S. M. Richard D. Vantour	4 7 2	2 2 3	12 11 12 11 3 11	(from Jan. '09).	50 00 70 00 15 00	
Cape de Moiselle Creek and Railway Station. Cape Spear and Railway Station. do do Cape Tormentine and Railway St'n Cap Lumiere and Richibucto Village Caraquet and Lower Caraquet. Caraquet and St. Simon. Caraquet and Tracadie. Carlisle and Howard Brook. Caron Brook and Lake Baker. Carrol's Crossing and Railway Stn. Central Blissville and Ry. Siding. Central Hampstead and Hiberma. Central Waterville and Temperance	J. A. Outton J. R. Trenholm. J. R. Barry S. F. Richard J. R. Chiasson J. Lautéigne T. S. Barry M. W. Sherwood H. Caron. A. O'Donnell E. A. Lowe W. J. Nickerson	1 1 1 1 1 1 1 1 1 1 1 1 1 1 1 1 1 1 1	12 3 3 12 2 6 1 6 & 2 3 6 12 6 & 12 6 & 12	12	(to Aug. 31, '08).	25 00 39 50 54 50 40 00 30 00 165 00 21 67 162 00 16 00 68 00 46 19	
Vale	R. Murdoch	33	2	12 "		37 50	
Central Waterville and West Waterville. Centreville and Charleson. Centreville and Good's Corner. Centreville and Knoxford Centreville and Railway Station Centreville and Royalton Chamber's Settlement and Foster's	A. Beckwith do C. Wilkinson A. Beckwith	$\begin{array}{c} 3\frac{1}{5} \\ 5\frac{5}{2} \\ 4 & 7 \\ 4 \\ 5 \\ 6 \end{array}$	2 3 3 3 6 3	12 112 112 112 112 112 112 112 112 112		40 00 100 00 100 00 70 09 154 88 79 00	
Channer's Settlement and Foster's Croft Chance Harbour and Lepreaux Charlo Station and Upper Charlo Chatham and Douglasfield. Chatham, Black River and Laketon. Chatham and Railway Station	E. McShane M. Mawhinney. W. Craig T. King R. McNaughton	12 & 21	1 3 6 1 2 & 3	3 11 12 11 11 11 12 11 6 11	(to Feb. 28, '08).	7 25 280 00 68 75 25 00 212 00	
Chatham and Street Letter Boxes. Chatham and Tracadie. Chelmsford and Railway Station. Cherryfield and Moncton.	do W. Gav	1 2 551	30 12 6 12 2	12 12 12 12 12 12 12		226 48 125 00 1,185 00 50 00 50 00	

APPENDIX B—Continued.

DETAIL of all payments for Mail Transportation in New Brunswick Postal Division, &c.—Continued.

Name of Route.	Name of Contractor.	Distance in Miles.	No. of Trips per Week.	Period.	Amount.
· ·					\$ ets.
Chipman and Dufferin	P. McAllister	4 8 12 16	2 2 3 12	12 months	. 40 00 75 00 188 52
Chipman, Gasperaux and Upper Gaspereaux	A. Darrah	5 & 8	6 & 3	12 "	. 190 12
Chocolate Cove, Fairhaven and Lord's Cove	J. A. Bayley	$4 & 11$ 2 $4\frac{1}{3}$	6 & 4 2 2 12	12 "	. 20 00
Clairville and Jailletville Clarendon Station and Railway Stn. Clark's Corner and Sheffield Clarkville and Railway Station Clearview and Railway Station Clifford Vale and Railway Siding Clifton and Grey's Mills do do Clifton and Rothesay Cliton and Perry's Point Clinch's Mills and Gooseberry Cove.	G. S. Lacey. E. Randall. B. Anderson. S. Bishop. A. L. Clifford. J. Rodgers. do G. S. Pettingell. T. Scribner. R. J. Ferguson.	$\begin{array}{c} 6 \\ 11 \\ 7\frac{1}{2} \\ 3 \\ 6 \\ 15 \\ 15 \\ 7\frac{1}{2} \\ 4 \\ \end{array}$	1 6 2 & 3 2 6 3 6 6 6 6	12 "	26 00 40 00 88 94 85 00 140 00 20 00 69 50 175 75 294 00 0 54 00 65 00
Clinch's Mills and Railway Crossing do do Cloverdale East and Coldstream Cloverdale East and Smith's Corner. Clover Hill and Sussex	C. Spinney S. Mason	$ \begin{array}{c c} & \frac{1}{5} \\ & 10 \\ & 6 \\ & 15\frac{1}{2} \end{array} $	12 12 3 3 2	11 " (to Feb. 28, '09) 1 " from " 7 " (from Sept. 1, '08) 5 " (to Aug. 31, '08) 12 "	$\begin{array}{cccccccccccccccccccccccccccccccccccc$
Coal Branch Station and Railway Station. Coal Creek and Coal Mines. Coal Creek and Railway Station. Coal Creek and Upper Coal Creek. Coates' Mills and St. Cyrville. Cocagne and Cocagne Cape. Cocagne and Notre Dame. Cody's and Cole's Island.	J. T. Swift	4 116 4 3½ 1 6 6 & 13	12 2 12 1 2 2 3 6	12 "	. 26 00 10 00 25 00 40 00 70 00 90 00
Cody's and Jenkins'	ton	2	3 12	12 "	. 39 50
Coldstream and Hartland	S. S. Page J. N. Bulyea T. C. Clark E. B. Estabrooks J. W. Hatfield	5 5 8	3 6 3 3 3	May 15, '08 5 " (to Aug. 31, '08 7 " from Sept.1, '0 7 " to Aug. 31, '09 7 " from Sept.1, '0 7 " from Sept.1, '0	. 35 00 37 50 8 115 50 72 33 . 195 00
Coles Island and Forks College Bridge and Railway Station Collette and Rogersville. Connell and Florenceville. Connors and Month of St. Francis. Cork Station and Railway Station.	ington D. F. Richard M. Gionet W. A. Taylor M. Ouellet W. Murphy	17 12 4 31 18	12 3 3 3 3	12 "	
Cormier's Cove, St. Joseph and Railway Station	V. J. Laundry R. H. Rouse G. Bishop D. Bowmaster	1, 12	12, 2 2 3 3 2	12 "	. 160 00 . 41 60 . 35 00 9 1 67

APPENDIX B—Continued.

Name of Route.	Name of Contractor.	Distance in Miles.	No. of Trips per Week.	Period.		Amount
Coughlan and Railway Siding	D. Coughlan			12 months 4 " 15 d		\$ cts.
Cowan's Creek and South River	H. Cowan	$\frac{1}{2\frac{1}{2}}$	2	Nov.	16, 08	20 71 30 00
	H. O. Brans- combe	3, 6	3, 6	12 "	20. 1	169 65
Cross Creek and Green Hill Cross Creek, Jewett's Brook and	_	4	2	Oct.	23 days to 23, '08	40 00
Upper Williamsburg Cumberland Bay and Railway Stn.		$6\frac{3}{4}, 8\frac{3}{4}$	2		8 days Oct. 24, '08	77 43
Currieburg and Stanley Curryville and Railway Stations	A. L. Currie	6 1 1 8	6 2 2	12 "		72 00 80 00 45 00
Dalhousie and Maple Green Dalhousie and Railway Station Dalhousie Junction & Railway Stn. Damascus and Smith Town Debec and Maxwell. Debec and Railway Station Derby and Railway Station.	J. Duncan T. Robinson W. B. Smith	2 3 21 ³ , 14 ³ + 14 14 14 14 18	24 12 1	12 " 12 " 12 " 12 "	days from 15, '08	55 00 139 41 100 0 30 00 275 31 49 74 60 00
Derby Junction and Railway Stn Doaktown and Railway Station Dobson's Corner and Petitcodiac	I. H. Swim	T 16	12		15, '08	$\begin{array}{ccc} 21 & 25 \\ 24 & 00 \end{array}$
Donegal, Waterford and Sussex Dorchester and Fairview Dorchester and Middleton do do Dorchester and Railway Station do do Dorchester, Railway Station and	pittsG. M. HayesS. T. BlenisH. T. BuckE. W. WeldonS. W. TingleyR. Read	$ \begin{array}{c c} 13 \\ 8, 12 \\ 3\frac{1}{2} \\ 2 \\ 2 \\ 12 \end{array} $	1, 3 1, 3 1 6 6 30 3	12 " 12 " to A ₁ 11 " from 12 "	pl. 30, '08.	270 00 201 20 19 00 10 00 73 33 291 67 190 80
Scadouc. Douglas and Railway Station. Douglastown and Newcastle. Dover and Moncton. Downeyville and Hatfield Point. Downeyville and Tooleton. Doyles Brook and Railway Station.	P. J. Melanson A. Currie. D. Doyle. J. W. Beatty E. Kellier. S. W. Merritt. J. Gratton	$\begin{array}{c} \frac{1}{2}, 2\frac{1}{2} \\ \frac{1}{16} \\ 5 \\ 15\frac{1}{2} \\ 7 \\ 13 \\ 4\frac{1}{2} \end{array}$		12 " 12 " 12 " 12 "		103 84 30 00 250 00 224 00 115 00 85 60 70 00
Doyles Settlement, Lorne and River Louison Dugas and Grand Anse	T. Hayes M. Dugas	3, 7	$1, \frac{2}{2}$	4.3		54 00 30 00
Dumbarton Station and Railway Station. Dundce and Eel River Crossing Dungiven and Memramcook. Durham Bridge and McElwain Durham Bridge and Railway Stn Durham Centre and Jacquet River.	W. Saunders R. H. Wright E. W. Toole R. McElwain	3	3 1 2 12	12 " 12 " 12 "		40 00 75 00 25 00 49 00 35 00 95 00
East Brighton and Lower Brighton East Florenceville and Upper Peel. East Glassville and Highlands East Waterville and Temperance	Nancy Kitching	1	2 6 3	12 "		72 50 40 00 48 00
Vale	f, Pike	$2\frac{1}{2}$	2	12 "		30 00

APPENDIX B—Continued.

DETAIL of all payments for Mail Transportation in New Brunswick Postal Division, &c .- Continued.

Name of Route.	Name of Contractor.	Distance in Miles.	No. of Trips per Week.	Period.	Amount.
					\$ ets.
Edmundston and Levesque Edmundston and Railway Station. Edmundston and Temiscouata &		7	2 12	1 month from Mar. 1, '09	6 93 95 00
C. P. Ry Edmundston and Up. Madawaska. Eel River Crossing and Ry, Station Eel River Crossing and Up. Bal-	F, Albert	3 1 ¹ 8	6 & 12 6 12	12 "	47 92 60 00 50 00
moral Elgin and Fir Grove Elgin and Kerry Elgin and Mapleton Elgin and Meadows Elgin and Pleasant Mount Elgin and Pleasant Mount Elgin and Railway Station Ellenstown and Millerton Elm Hill and Upper Otnabog Elmsville and Railway Station Elm Tree and La Plante Elm Tree and Madram Elm Tree and Madram Elm Tree and Fallway Station Emerson and Ford's Mills Ennishore and Grand Falls Ennishore and Grand Falls Enniskillen Station and Ferris Enniskillen Station and Ry. Station Evangeline and Scotch Settlement	T. Carty	$\begin{array}{c} 9\\ 4\\ 15\frac{1}{5}\frac{1}{2}\\ 4\\ 6\\ 5\\ \frac{1}{2}\frac{1}{4}\frac{1}{2}\\ 3\\ \frac{1}{3}\frac{1}{3}\frac{1}{2}\\ 3\\ \frac{1}{2}\frac{1}{4}\frac{1}{2}\\ 3\\ \frac{1}{2}\frac{1}{4}\frac{1}{2}\\ \frac{1}{2}\frac{1}{2}\frac{1}{2}\\ \frac{1}{2}\frac{1}{2}\frac{1}{2}\frac{1}{2}\\ \frac{1}{2}\frac{1}{2}\frac{1}{2}\frac{1}{2}\frac{1}{2}\\ \frac{1}{2}\frac{1}{2}\frac{1}{2}\frac{1}{2}\frac{1}{2}\\ \frac{1}{2}\frac{1}{2}\frac{1}{2}\frac{1}{2}\frac{1}{2}\\ \frac{1}{2}\frac{1}{2}\frac{1}{2}\frac{1}{2}\frac{1}{2}\\ \frac{1}{2}\frac{1}{2}\frac{1}{2}\frac{1}{2}\frac{1}{2}\\ \frac{1}{2}\frac{1}{2}\frac{1}{2}\frac{1}{2}\frac{1}{2}\frac{1}{2}\\ \frac{1}{2}\frac{1}{2}\frac{1}{2}\frac{1}{2}\frac{1}{2}\frac{1}{2}\\ \frac{1}{2}\frac{1}{2}\frac{1}{2}\frac{1}{2}\frac{1}{2}\frac{1}{2}\\ \frac{1}{2}\frac{1}{2}\frac{1}{2}\frac{1}{2}\frac{1}{2}\frac{1}{2}\\ \frac{1}{2}\frac{1}{2}\frac{1}{2}\frac{1}{2}\frac{1}{2}\frac{1}{2}\frac{1}{2}\frac{1}{2}\\ \frac{1}{2}\frac{1}{2}\frac{1}{2}\frac{1}{2}\frac{1}{2}\frac{1}{2}\frac{1}{2}\frac{1}{2}\frac{1}{2}\\ \frac{1}{2}1$	$\frac{2}{2}$	12 " fron May 1, '08 12 " 12 " 12 " 12 " 12 " 12 " 12 " 12 " 12 " 12 " 12 " 12 " 12 " 12 " 12 " 12 " 12 " 13 dys. from Feb. 16, '09 10 " 11 " 13 dys. from Feb.	117 00 39 00 161 48 42 09 60 00 35 00 38 50 48 00 18 50 60 00 50 00 12 80 20 00 28 00
Exmoore and Red Bank	H. Murphy	3	1	12 "	53 15
Fairville and Railway Station. Fairville and Randolph. Ferguson's Pt. and Main Post Road Fern Dale and Hillside Flatlands and Railway Station. Flint Hill and Meadows. Florencefield and Greenfield. Florencefield and Railway Station. Florencefield and Summerfield. Flume Ridge and Lawrence Station Foley Brook and Salmonhurst. Forest City and North Lake. Forks and Ida. Four Roads and Inkerman. Fox Creek and Moncton Fredericton and Hamtown. Fredericton and Hamtown. Fredericton and Letter Boxes Fredericton and Lower St. Mary's. Fredericton and Meductic. Fredericton and Meductic. Fredericton and Railway Station do	W. Ferguson. G. Bannister. W. J. Gillis J. W. Garland. T. B. Wakem. H. B. Taylor. G. Green. P. J. Anderson. H. P. Sorensen. A. Kinney C. Keirstead M. Gibbs L. T. Le Blanc S. Bird. T. Powers W. J. McGinn. H. J. Phair. J. C. Maxon. D. D. Jones C. J. Kelly W. H. Walker	$\begin{array}{c} \frac{1}{8} \\ \frac{2}{3} \\ \frac{4}{4} \\ 6 \\ 1 \\ 13 \\ 8 \\ 7 \\ 8 \\ 5 \\ \frac{1}{2} \\ \frac{2}{2} \\ 10 \\ \frac{2}{3} \\ \frac{3}{3} \\ \frac{3}{5} \\ \frac{1}{2} \\ \frac{1}{2} \\ \frac{2}{1} \\ \frac{1}{2} \\ \frac{1}{$	6 1 6 2 3 3 12 4 2 2 & 3 1 1 2 2 3 3 1 2 2 2 3 3 1 2 2 3 3 1 2 2 3 3 3 3	12 " Special trip 12 "	162 50 2 00 40 00 20 00 60 00 40 00 124 80 176 88 104 00 25 00 25 00 134 (0) 25 00 134 (0) 40 88 55 90 025 00 137 375 398 (0) 250 75
Fredericton, Nashwaak and St. Mary's Ferry. Fredericton Junct, and Ry. Station do do do	M. W. Ryan J. Shehan Estate of J. She-	1 & 3 25 yds.	6 & 1: 24	2 12 " (to Sept. 30, *08)	156 51 20 00
Free Grant and Robertville French Village and Ry, Station	han J. P. Grant	25 yds. 8½ 4	24 1 2	6 " (from ") 1 " (from Mar, 1, '09) 12 "	20 00 3 50 60 00
Gagetown and Upper Gagetown		10		Sea, of 133 d, to June 1, '08 10 months (from "")	51.74 125.00

APPENDIX B—Continued.

Name of Route.	Name of Contractor.	Distance in Miles.	No. of Trips per Week.	Period.	Amount.
					\$ ets.
Gagetown and Welsforddo doGagetown and WestfieldGallagher and Railway StationGaspereaux and Lakestream	J. Allingham T. T. H. Scovil. J. T. Price A. L. Fleming	28 28 24 2 12	3 3 6 2 1	9 mos. (to Dec. 31, '08). 3 " from " 12 "	
Gaspereaux Station and Railway Station	J. Mooney	1	6	12 "	60 00
Gaspereaux Station and Scott's Brook	W. H. Jones G. Buchanan B. H. Babbitt	6 6 1	2 2 24	12 "	44 44 65 00 80 00
Gilks, Railway Station, Blissfield and Moran	A. Willett K. McIntosh. D. P. Fitzgerald W. G. McBrine, W. Campbell. J. Prescott. F. Pilkie. I. Craig. J. Rolston M. Kehoe J. Buggy. S. Poirier D. M. Hamm J. P. Mulherin H. Murchison F. Page J. B. Powers J. B. Powers A. Dakin H. W. B. Smith J. Stewart P. F. Melanson T. Ballentine G. A. Fournier	$\begin{bmatrix} 1 & 3 & 2 & 2 \\ 9 & 4 & 3 \\ 3 & 2 & 7 \\ 7 & 8 & 15 \\ 6 & 3 & 4 \\ 1 & 1 \\ 2 & 8 & 8 \\ 8 & 8 & 1 \\ 1 & 2 \\ 4 & 1 \\ 1 & 6 \\ 1 & 1 \\ 2 & 4 & 2 & 2 \\ 1 & 1 \\ 1 & 1 \\ 2 & 4 & 2 & 2 \\ 2 & 1 & 1 \\ 2 & 1 & 2 \\ 2 & 1 & 2 \\ 2 & 1 & 2 \\ 2 & 2 & 2 \\ 2 & 2 & 2 \\ 2 & 2 & 2$	12 & 6 3 3 3 3 3 3 3 3 3 3 3 4 2 2 2 4 6 6 2 2 2 2 6 6 2 2 2 2 6 6 2 2 2 2 6 6 2 2 2 2 6 6 2 2 2 2 6 6 2 2 2 2 2 6 6 2 2 2 2 2 6 6 2 2 2 2 2 2 2 6 6 2	12 " (and extra trips) 12 " (to Sept. 30, '08). 6 " from 6 " 10 d. f. Sep. 21, '08 12 " (to Sept. 30, '08). 6 " from 12 " (to Sept. 30, '08). 7 " from 12 " (to Dec. 31, '08). 8 " from 12 " (to June 30, '08). 9 " from 12 " (to June 30, '08). 9 " from 12 " (to June 30, '08). 9 " from 12 " (to June 30, '08). 12 " (to June 30, '08). 13 " (to June 30, '08). 14 " (to June 30, '08). 15 " (to June 30, '08). 16 " (to June 30, '08). 17 " (to June 30, '08). 18 " (to June 30, '08). 19 " (to June 30, '08).	66 00 21 67 132 50 38 69 75 00 30 00 37 40 68 00 48 00 44 00 25 75 77 25 400 00 101 25 200 00 145 00 35 00 31 67 698 00 40 00
Green River Station & Railway Stn Guimond and St. Louis de Kent	A. De villiers	5 ¹ 6	12 2	12 "	25 00 40 00
Halcomb and Red Bank Hammond Vale and Londonderry. Hampton and Ossekeag Hampton and Urquharts Hanford Brook and Upham Harcourt and Lakestream Harcourt, Ry. Stn. and Richibucto Harewood and Salisbury Harrisville and Lewisville Hartland and Railway Station do do do Hartland and Victoria Harvey Station and Railway Station	W. Fowler J. W. Smith J. Bovaird J. Tracy L. J. Wathen J. B. Miller W. W. Wilson J. L. Lockhart J. D. Shaw S. Sipprell J. McGee	8 8 1 13 5 22 ½ & 27 15 3 ½ 25 22 22 25	$\begin{array}{c} 2\\1\\6\\3\\2\\1\\6&4\\3\\2\\12\\12\\6\end{array}$	12 "	120 00 52 00 90 00 187 49 43 31 160 00 909 00 292 31 25 00 18 18 54 55 233 50
Harvey Station and Yoho	ning	50 yds. 8 10 10 19 19 19 19	12 2 6 6 3 3 6 6	12 "	100 00 90 00 166 67 214 67 92 37 93 75 125 00 405 42

APPENDIX B-Continued.

	&C.—C0	nunuea	•		
Name of Route.	Name of Contractor.	Distance in Miles.	No. of Trips per Week.	Period.	Amount.
Head of Millstream and Perry					\$ cts.
Settlement Head of Tide and Railway Station Head of Tide and Robinsonville Hebert and Sweenyville Heron Island and New Mills Hillsborough and Lower Cape Hillsborough and Railway Station.	W. S. Mason H. C. Gillis do A. Le Blanc W. Maxwell H. Hawkes	22 <u>5</u> 4 3 9	6 2	12 months	206 00 43 33 36 00 272 00
do do .	do	16	12 & 24		
do do Hillsborough and Rosevale Hillsborough and Steeves Mills Hillsdale and Mackville Hillsdale and Sussex Holderville and Millidgeville	W. E. Jonah M. McIntyre	3	3 2 1	July 23, '08, 6 " from Oct. 1,'08 12 "	40 00 158 00 124 00 30 00 228 00
do do Hopewell, Hopewell Hill and Rail	Capt. R. White.			7 extra trips	
way Station Hopewell Cape and Railway Stn Hopewell Hill and Memel Hopper and Salisbury.	J. D. Newcomb. W. E. Calhoun R. S. Woodworth A. W. Leeman	$7 & 5^{\frac{1}{2}}$	6	12 months. 12 " 12 " 12 " 12 "	
Hoyt Station and Juvenile Settle ment	D. Hamilton A. W. Mersereau	13 & 17½	2 12	12 "	129 91 70 00
Indian Mountain and Moncton Iroquois and Railway Siding Irishtown and LeBlancville Irishtown Railway Station and		19 5		12 " 12 " 12 " 12 " 12 " 12 " 12 " 12 "	189 00 1 00 43 77
Irishtown, Railway Station and McLaughlan Road Iron Bound Cove and Railway Stn	. do	1½ & 16 4		12 "	227 00 10 00
Jacquet River and McMillan Jemseg and Young's Cove Road Jolicure, Westmoreland Point and	L. D Ferris	7 19		12 "	52 49 558 00
Railway Station	C. E. Brownell H. Belyea	$7 & 1 \\ 10 \\ \frac{1}{2}$	6 & 12 1 6	3 " from Jan. '09	18 75
Kanes and Teteagouche River Kent Junction and Railway Station Kent Lake and Railway Siding Kilburn and Kintore Kilburn and Railway Station Kingselear and New Market	B. Kilburn J. McDermott	434 4 1 1 6 5 5	3 12	12 "	30 00 30 00 100 00 35 00 25 00
do do Kingseroft and Railway Siding Kingst m, Reed Point, and Rail way Station Kingston and The Bluffs	-	14	6	9 " (to Dec. 31, '08)	10 00 162 09
Kirkwood and Railway Station			3	5 and 16 d. from Oct. 16, '08	35 79
Knoxford and Upper Knoxford Kouchibouguae and Kouchibouguae Beach	R. Longstaff	4	3	12	100 87
Beach	J. Sullivan	9	2	12 "	86 00

APPENDIX B-Continued.

Name of Route.	Name of Contractor.	Distance in Miles.	No. of Trips per Week.	Period.	Amount.
Kouchibouguac and Laketon Kouchibougnac and Point Sapin do do Kouchibougnac and Richibucto Lake Edward and New Denmark. Lake George and PrinceWilliam Stn do do do Lemeque and Miscou Light House. Lemeque and Shippigan Landry and Upper Packmouche Lawrence Station and Ry. Station. Ledge and St. Stephen	W. H. Wathen H. Howlett A. McLean do R. Moody J. Brown D. E. Savoy L. G. Landry P. J. Anderson	6 21 \(\frac{1}{4}\) 21 \(\frac{1}{4}\) 21 \(\frac{1}{2}\) 22 22 22 22 27 7 5 \(\frac{1}{8}\) 2	6 1 12 2 in S	months	\$ cts. 20 00 49 00 98 00 230 00 106 75 78 25 47 50 375 00 208 50 23 00 90 00
Legace Settlement and New Jersey. Legre and Portage River. Lepreaux and New River Mills Lepreaux and Railway Station. Lever and Oak Bay. Lime Hill and Main Post Road. Limekiln and Stanley. Lincoln and Oromocto. Lisson and Markhamville. Listerville and River-de-Chute. Little Lake and Tracey Station. Little Salmon Riv. and Shepody Rd. Loggleville and Railway Station. Long Point and Springfield. Lorneville Ry. Stn. and SeaView.	L. Manzerall F. Dickson H. P. Reynolds: W. Robinson T. Scribner: W. Pringle R. Brennan T. Lisson S. Bishop J. Duplisea S. H. White W. R. Edge E. Kellier M. Driscoll	5	3 1 2 1 1 24	12 months. 12 months. 12 n	9 35 30 00 75 00 40 00 80 00 25 00 65 00 20 00 30 00 60 00 50 00 48 88 93 00 225 00
Junction and Pembroke Lower Derby and Railway Station. Lower Millstream and Parlee Settle-	E. Dickinson M. Amos	3 & 8	12	12 "	170 00 40 00
ment Lower Nappan and Point-au-Car Lower Neguac and Price Settle-		6 & 5 5 ³ / ₄	2 2	12 · · · · · · · · · · · · · · · · · · ·	78 00 52 32
Lower TurtleCreek and TurtleCreek	M. H. Murray	61/4	1	16 dys. (from Jan. 16, 09) 12 months	20 00
Lower Newcastle and Russell Settlement. Ludlow and Railway Station. Lynch and Railway Station. McAdam and Railway Station. McCluskey and Main Post Road. McDougall and Railway Station. McGivney Junction and Ry. Siding McKee's Mills and Railway Station. McKee's Mills and Ry. Siding. McKinleyville and Ry. Siding. McLaggan and Ry. Siding. McNairn and Marie de Kent. McNamee and Railway Station. Malakoff and Scadouc. Malden and Railway Station. do Maltais and Seven Mile Ridge. Manners, Sutton and Tweedside. Manplewood and Millville.	S. Duthie	3 12-22-14-15 1-12-22-14-15	12 3 2 12 2 3 3 & 6 3 3	12 months 3 " (from Jan .1, '09). 12 " from do 12 " 6 " (from Oct1, '08) 12 " 12 " 12 " 13 " (to June 30, '08) 9 " (from July 1, '08 12 "	50 33 40 00 290 00 35 00 7 50 20 00 22 00 25 00 12 50 41 00 65 00 8 25 46 75 37 50 99 50

APPENDIX B-Continued.

DETAIL of all payments for Mail Transportation in New Brunswick Postal Division, &c.—Continued.

ac.—Continuea.							
Name of Route.	Name of Contractor.	Distance in Miles.	No. of Trips per Week.	Period.	Amount.		
Martin's and Railway Station Marysville and Railway Station Maugerville and Upper Maugerville	G. W. Foster.	5 in S 3 in W	12 24 6	12 months	\$ ets. 78 25 60 00 310 75		
Meadows and Railway Station Meadows and Tower Hill. Meductic and Woodstock. Melrose and Railway Station Menyagogk and Menyagogok	G. A. Lindsay G. W Jackson J. Barry	20 yds. 2 12 12	$\begin{array}{c} 12 \\ 2 \\ 6 \\ 6 \end{array}$	12	20 00 52 52 300 00 75 00		
Meuranacook and Memramacook East. Memramacook and Memramacook W. Menramacook and Ry. Station Mercer and Norton. Middle Simonds and Peel Tank. Midgic Station and Ry. Station Mill Brook and Narrows Millidgeville and St. John. Millerton and Railway Station	J. F. Richard P. T. Richard T. D. Melanson. G. A. Langell H. H. Hatfield C. Hicks E. L. Hughes J. B. Hamm G. R. Vanderbeck	3½ 1 40 yds. 4 4	2 6 30 1 6 6 2 6 12	12 " 12 " 12 " 12 " 12 " 12 " 12 " 12 "	45 00 59 00 120 00 18 00 135 00 10 00 52 00 148 67 60 00		
Mill Settlement and Mill Settlement West	R. Wooden D. Fenwell W. E. McAlona.	$ \begin{array}{c c} 2\frac{1}{2} \\ 5 \\ 2 \end{array} $	2 2 18	12 " 12 "	26 00 71 76 150 00		
perance Vale	H. McKenna D. Reed	$\frac{1}{8} & 7\frac{1}{2} \\ 14 & 16$	$^{12\&3}_{\ \ 2}$	12 " (to Sept. 30, '08).	180 00 99 00		
Millville, Springfield and Up. Hay- nesville	C. Woodland D. C. Kennedy . N. Nightingale .	$\begin{array}{c} 14,16,4 \\ 9\frac{1}{2} \\ 21 \\ 6 \end{array}$		12 "	170 00 150 00 459 37		
Mispec and St. John	J. B. Hamm E. Hogan A. J. Steeves	9 9 8½	1 in W. 6 6	12	55 00 163 34 116 66 131 00		
Letter Boxes	P. A. Belliveau H. W. Gaskin S. Carson R. Bateman do H. C. McKay M. McKinney	18 16 16 6 6 14	1 3 3	12 " (to June 30, '08). 9 " from " 1 " (to April 30, '08). 11 " from " 12 "	213 75 3 33		
Morehouse, Upper Blackville and Railway Station	H. Morehouse	2	6	6 " (to Sept. 30, '08).	31 13		
Railway Station Mountain Brook and Upper Charlo. Mountain Daleand Snider Mount'in Mount Carmel and St. Lazare. Mount Prospect and Smith Town.	J. C. Davidson W. McIntyre G. H. Keirstead. M. F. Martin	2 4 7 4		12 months	49 75 45 00		
Mount View and Upper Sackville Mountville and Railway Station	C. A. Wheaton. A. Butterfield. W. H. Downey. H. F. Dumphy. C. Yerxa. E. Ebbett. W. J. Miller	3 12 & 13 60	2 12 12 12 12 2	Oct. 8, '08) 12	21 84 43 02 5 00 15 00 60 00 325 00 680 00 20 00 30 00		
Nashwaak Bridge and Ry. Station. Nashwaak Village and Ry. Station. $24-A4\frac{1}{2}$			12 12	12 "	60 00 100 00		

APPENDIX B—Continued.

Name of Route.	Name of Contractor.	Distance in Miles.	No. of Trips per Week.	Period.	Amount.
					\$ cts.
Newcastle and Red Bank	M. Whelan M. O. McKenzie do D. Doyle do T. Foley C. Ryan	$\begin{bmatrix} & & & & & & \\ & 4^6 & & & & \\ & 6 & & & & \\ & 12 & & & \\ & 1 & & & \\ & 1 & & & \\ & 1 & & & \\ & 1 & & & \\ & 15 & & & \\ & 15 & & & \\ & 25 & & & \\ \end{bmatrix}$	12 2 2 12 1 30 30&42 30 3 3 & 6	6 " (from Oct. 1, '08') 6 " (to Sept. 30, '08) 6 " from " . 6 " and 28 days (to	48 00 26 00 67 00 25 00 56 25 78 13 102 52 156 26 150 00 225 00
do do	O. McGowan	25	1	Oct. 28, '08) 18 days from Oct. 29 (to Nov. 15, '08)	92 15 12 00
Newcastle and Trout Brook	do	20	1	4 months and 15 days fr. Nov. 15, '08.	
Newcastle Bridge and Ry. Station. Newcastle Centre and Newcastle	K. Yeomans	$\frac{1}{2}$	6	12	20 00
Creek New Mills and Railway Station Newtown and Sussex Newtown and White Mountain	J. D. Barton A. Gaunieux T. M. Durham Estate M. Han-	2½ 10 & 13	12 3	12 "	25 00 60 00 175 61
Nictan and Plaster Rock Nigade and Railway Station. Nixon and Turtle Creek Northfield and Railway Station. North Head and Seal Cove North Renous and Pineville.	ley E. F. Wetherly. R. F. Doucet L. A. Wilson S. McLeod W. N. McLean.	$\begin{array}{c} 3\\ 34\\ 4\\ 1\frac{1}{2}\\ 12\\ 4\end{array}$	1 3 12 2 2 5 & 4 2	12	40 00 55 00 15 00 250 00
North View and Plaster Rock Notre Dame and Poirier	J. Gueguen	$\begin{bmatrix} 7 \\ 6 \\ 6 \\ \frac{1}{2} \end{bmatrix}$	3 1 2 12	Oct. 16, '08	149 50 7 50
Oak Bay and Railway Station Oakham and Railway Station Oakland Railway Siding and Stick-	J. Hickson	1 2	12 3	12 "	65 00 24 00
ney. Oakville and Weston Oakville and Woodstock. Olinville and Round Hill	H. M. Hunter S W. Porter T. F. Troy	$ \begin{array}{c ccccccccccccccccccccccccccccccccccc$	3	12 "	260 00 113 75
do do do Oromocto and Shirley Settlement. Oromocto and Upper Gagetown. Oromocto and Wassis Railway Stn. Oromocto and Woodside.	A. Graham. C. Richards. R. Brennau. J. M. Kelley J. Malone F. Goodine	$ \begin{array}{c c} 18\frac{1}{2} \\ 18 & \frac{1}{2} \\ 4 \\ 21 \\ 6 \\ 18 & 22 \end{array} $	3 3 1 6 6 & 8 2	Jan. 31, ³ 09. 2	8 50 20 00 1,035 25 268 50
do do	do	22	3	Oct. 15, '08 5 and 16 days from	
Ortonville and Railway Siding Ossekeag and Railway Station Ossekeag and Upperton	R. H. Smith	$19^{\frac{1}{6}}_{\frac{5}{2}}$	$\begin{array}{c} 12 \\ ext{as req.} \\ 3 \end{array}$	12 "	
Painsec and Railway Station	G. Comeau E. T. Bourque	. 2	2 2	6 " (to Sept. 30, '08).	

APPENDIX B-Continued.

	ac. 007	everence.				
Name of Route.	Name of Contractor.	Distance in Miles.	No. of Trips perWeek.		Period.	Amount.
Parents and Railway Station	M. Lebel	200 yds.	12	12 moi	nths	\$ cts. 50 00
Passekeag, Railway Station and	J. MacVey	1 & 5	12 & 1	12 "		90 00
Sherlock	E. A. Harmon C. Albert	$\frac{1}{16}$ $\frac{1}{2\frac{1}{2}}$	12 3	12 " 5 "	and 11 days from	20 00
Penisa and Railway Station	C T Weade	1/2	12	12 "	Oct. 31, '08	26 77 60 00
Peniac and Railway Station Pennfield Ridge and Seeley's Cove Penobsquis and Railwry Station Penobsquis and Roxburgh	J. Bright	42	2	12 "		39 00
Penobsquis and Railwry Station	S. M. Freeze	22	12 12	12 5 11		75 00 154 92
Perth and hallway Station	MI. Latrice	100		12 "		135 00
Perth and Tilley	E. Lovely	171 & 8	2	12 "		187 51
Petitcodiac and Railway Station Petersville Church and South Clones	J. Chittick	16 4	$\frac{36}{2}$	12 "	and 15 days to	100 00
do do do .	dο	4	3	5 11	Oct. 15, '08 and 16 days from	28 25
Dutit Pashon and Pailway Station	F.C. Bondrean	11	12	12 u	Oct. 15, '08	35 68 80 00
Petit Rocher and Railway Station. Piccadilly and Sussex Corner Pigeon Hill and Shippigan	E. Brown	$\frac{3^{\frac{1}{2}}}{18}$	3 s. &	12 "		30 00
		91	2 w.			139 33 45 00
Pine Ridge and St. Norbert Plaster Rock and Railway Station .	D. Fraser	$2\frac{1}{4}$	3 12	12 "		15 00
Pleasant Point and Railway Station	J. Irvine	$3\frac{\circ}{2}$	12	12 11		250 00
Pleasant Point and Railway Station Plourd and St. Jacques. Pointe de Chêne and Railway Stn	T. McGrath	$\frac{3}{\frac{1}{8}}$	3	12 " 12 "		75 00 50 00
Point la Nim and Railway Station.	S. Nolan	1	6	12 "		75 00
Portras and Powers Creek Pollet River and Prosser Brook	L. Poitras	$\frac{2\frac{1}{2}}{10}$	2 3	12 "		40 00 150 00
Pollett River and Railway Station	L I Eletcher	-l-	6	12 "		30 30
Port Elgin and Railway Station	G. Siddall	17 & 15	12	12 "		90 64 483 60
Portonand Riceville	M. Dickinson	5	2	12 n		60 00
Port Elgin and Railway Station Port Elgin and Spence Portonand Riceville Powers Creek and Railway Station Prince of Wales and Railway Cross-				12 "		50 00
Prince William Station and Rail-	J. Cains W. G. Hatch	1 2	6	12 "		31 00 100 00
way Station	A. C. Fox	$6\frac{1}{2}$	3	6 "	(from Oct. 1, '08)	41 00
Queenstown and Upper Otnabog Read and Railway Station Red Bank and Wayerton	W T Allen	$ \begin{array}{c} 2\frac{1}{2} \\ 2\frac{1}{2} \end{array} $	3 6	12 11		11 00 31 30
Red Bank and Wayerton	H. Murphy	13	i	5 11	and 15 dys, (from	
Red Pine and Railway Station	E M Branch	25 yds.	6	12 "	Nov. 15, '08)	37 50 20 00
Red Rapids, Railway Station and Birch Ridge	C. Roberts	1 & 5	3	12		125 00
Red Rapids Bridge and Railway Siding Red Rapids Bridge and Three Brooks Rees and Youngs Cove. Renous Bridge and Railway Station	S. Gallop	50 yds.	12	12 "		25 00
Rees and Youngs Cove	A. McInnis R. Holmes	8 9	6 3 12	12		200 00 78 00 40 00
Renous Bridge and Rallway Station Renton, Jardineville and Richibucto Village	J. Jardine	13 & 6	12 & 6	12 1		225 00
Renton, Jardineville and Richibuctovillage. Rexton and Railway Station. do Reynolds and Railway Station. Richibucto and Railway Station. Richibucto and St. Charles. Richmond Corner and Woodlawn. Riverbank and Railway Siding.	W. S. Malley J. Jardine	1 1 2 1 2 1 2 2 1 2 2 2 2 2 2 2 2 2 2 2	12 12	9 1	(to Dec. 3, '08)	60 00 18 75
Reynolds and Railway Station	M. Power	200 ft.		12 n		
Richibucto and St. Charles	T. Richard	84	3	12 ,		82 50
Richmond Corner and Woodlawn. Riverbank and Railway Siding	P. Fitzpatrick. B. C. Tompkins	20 ft.	3 6			$ \begin{array}{r} 200 & 00 \\ 15 & 00 \end{array} $

APPENDIX B-Continued.

Name of Route.	Name of Contractor.	Distance in Miles.	No. of Trips per Week.	Period.	Amount.
					\$ cts.
River-des-Caches and Savoy	T. Jones B. W. Kay J. Currie R. Brimsacle D. W. Stewart G. W. Gunter F. Christie M. F. Bondreau	$\begin{array}{c} 5\\ 4\\ 7\\ 7\\ 3\\ 3\\ 3\\ 4\\ 4\\ 15\\ 10\\ 4 \end{array}$	$\begin{array}{c} 2 \\ 12 \\ 3 \\ 3 \\ 1 \\ 2 \end{array}$	6 mos. (to Sept. 30, '08) 12 " 12 " 12 " 12 " 12 " 12 " 12 " 11 " 11	13 00 25 00 200 00 75 00 88 00 80 00 38 87 120 00 22 92 135 00
		4₹ & 6	6 & 12		901 00
Rogersville, Railway Station, Vien- neau, &c	F. Richard A. A. Richaod	59 & 1 10	2 & 24 2 2	12 "	186 00 90 00 30 00 33 00
tion and Sorrell Ridge	H. Toal	6 & 16	12 & 2	? 6 " and 15 days (t Oct. 15, '08)	
tion and Sorrell Ridge	M. Robichaud W. Hamilton G. S. Pettingell. J. R. Robertson. J. B. Carpenter. A. F. Speight.	74 & 4½ 50 yds.	30	5 " and 16 dys. (from Oct. 15, '08) 12 " 12 " Special service 12 months 12 " 12 "	. 104 11 . 45 84 . 175 00 . 12 60 . 75 00
Rusagornis and Waasis Railway Station	J. Malone	3	3	12 "	. 48 50
Rusagornis Station and Railway Station	A. Mott		12	12 " 12 "	. 15 00 50 00
St. Andrews and Railway Station. St. Anne de Madawaska and Rail		1/2	as req.	12 "	. 111 40
way Siding St. Anthony, Puellering and Re	J. B. Martin	1	12	12	20 00
nauds Mills. St. Anthony and Railway Station. St. Croix and Railway Station St. George and Railway Station St. Isidore and Tracadie. St. John Letter Carriers Service	L. J. LeBlanc T. Langes M. J. Tracy G. McGee F. Poulin St. John Railway	11	12 6 12 3	12 "	72 00 100 00 109 74
do do	Co. St. John Railway	·	as req.		į
St. John Xmas Parcel Delivery St. John and Railway Station	Co E. Hogan J. B. Hamm		as req.	. 3 " and 15 days (t	
do do	E. Hogan	1/2	as req.	July 15, '08).	n
St. John, P.Q., and Railway Station, N.B.S.	R. M. Crossin		12	July 15, '08). 4 " (from Dec. 10'08)	104 00
St. John (Weighing of Mails) St. John and St. John West	J. B. Hamm I. E. Smith	· · · · i ·	30	Arrears 12 months:	79 50

APPENDIX B-Continued.

DETAIL of all payments for Mail Transportation in New Brunswick Postal Division, &c.—Continued.

Name of Route.	Name of Contractor.	Distance in Miles.	No. of Trips per Week.	Period.	Amount.
St. John and St. Martin's St. John and Sand Point Road St. John Street Letter Boxes, Parcel	D. Peacock	30 3	6 3	12 months	781 75 40 00
Boxes and Indiantown	E. Hogan	8,6,4,3&2	37	12 "	821 00
St. John West and Street Letter Boxes St. Leonard Stn. and Railway Stn	D. O. Bourgoin	13 4	12 12	12 "	$\begin{array}{ccc} 125 & 00 \\ 36 & 00 \end{array}$
St. Leonard Station and Van Buren. (Me). St. Martin's and Salmon River. St. Martin's and Wood Lake St. Stephen and Calais (Me). St. Stephen and Railway Station. do do N.B.S. St. Thomas and Wilmot. Sackville and Railway Station. Sackville and Railway Station. Sackville and Upper Sackville. Sackville and Wood Point Salisbury and Railway Station. Salmondale and Railway Station. Salmondale and Railway Station. Salt Springs and Titusville. Scotch Settlement and Railway Stn. Seal Cove and Wood Island. Sea Side and Railway Station. Shediac and Railway Station. Shediac Bridge and Shediac Island. Shediac Bridge and Shediac River. Shediac Road and Railway Station. Shediac Bridge and Shediac River. Shediac Road and Railway Station. Shediac Bould and Shediac River. Shediac Road and Railway Station. Shediac Bould and Waterford. do do Shinnickburn and Upper Blackville.	do J. Kennedy. R. Hosford. W. E. McAlona. do J. E. Green. J, H. McInnis. A. W. Dixon. J. Amos. D. Wheaton M. Goodwin G. W. Gagnon W. D. Patterson D. McKinnon P. Green S. Laughlan J. D. Weldon F. Fongère. P. Babineau J. Walker O. Sears do	$\begin{array}{c} 1 \\ 9\frac{1}{2} \\ 6 \\ 1 \\ 1 \\ 8 \\ 5 \\ 6 \\ 6 \\ 1 \\ 1 \\ 2 \\ 2 \\ 1 \\ 2 \\ 2 \\ 1 \\ 2 \\ 2$	1 12 24 12 34 42&48 1 6 6 24 3 2 6 2 & 3 6 48	12 "	75 00 310 00 30 31 125 00 250 40 124 80 63 00 532 46 45 00 200 00 287 00 117 37 41 00 79 75 25 00 122 00 40 79 96 00 33 33 25 00 47 00 48 75
Shippigan and Shippigan Gully Siegas and Railway Station Silver Beach and Railway Station Sonier and Tracadie	M. Lynch A. Green	4	2 12 4 3	12 "	40 00 60 00 24 00 41 17
South Bay and Railway Section South Nelson and Railway Station. South Tweedside and Tweedside Spruce Lake and Railway Crossing.	E. Long A. Corrigan T. McFarland M. Watson	16 16 31 2	12 18 3 6	12 "	16 00 80 00 62 40
do do Stanley and Railway Station Stanley and Tay Falls Stanley and Woodlands Stone Ridge and Railway Station Sussex and Railway Station Sutton and Railway Station	L. L. Stone M. Reardon L. Brewer H. Cunningham.	6 5 17	6 2	12	23 75 6 25 165 00 60 00 133 00 20 00 116 67 20 00
Tankville and Railway Siding Tapley's Mills and Railway Crossing Taymouth and Railway Station Tobique River and Railway Siding. Tracey Station and Railway Station. Tracey Station and Traceyville. Turgeon and Railway Station Turtle Creek and Railway Station.	M. Murray W. Munroe D. Curry O. Tracy O. A. Tracy		4 12 3 12		23 75 35 90 24 24 20 00 40 00 24 00 82 50 62 40

APPENDIX B—Continued.

Name of Route.	Name of Contractor.	Distance in Miles.	No. of Trips per Week.	Period.	Amount.
Upper Brighton and Railway Stn Upper Cape and Railway Station Upper Charlo and Railway Station. Upper Derby and Railway Station. Upper Keswick and Railway Stn Upper St. Bazil and Railway Stn Utopia and Railway Station	D. R. Polley W. Craig F. Parks C. W. Esty P. Clavet	100 yds.	3 12 12 12 12 12	12 months 12 "	\$ cts. 15 00 124 80 6 25 40 00 40 00 80 00 37 50
Walkers Settlement and Waterford. do do Wapske and Railway Siding Washadomoak and Ry. Station Waterside and Railway Station Waweig and Railway Station Westford and Railway Station Westfield and Railway Station Westfield Centre and Railway Stn. Williamston and Woodstock Wilson's Beach and Wharf. Wiseley and Railway Station Woodstock and Railway Station Woodstock and Railway Station Woodstock and Street Letter Boxes Woodstock and Woodstock Road Station	J. Robinson A. E. Vessey J. Hetherington T. H. Stevens W.E. Armstrong H. Johnston L. Lingley R. T. Ballentine A. Gilman H. G. Babcock F. T. Rowan T. Baker C. D. Johnston	3 3 220 yds. 52 yds. 52 yds. 15 & 30 1 1 1 1 1 1 1 1 1 1 1 1 1 1 1 1 1 1	6 6 12 15 12 12 6 2 2 36 12	12 "	12 17 6 08 16 07 11 47 475 00 120 00 172 92 25 00 900 00 71 50 52 00 247 50 108 00
Young's Cove Road and Railway Station	L. D Ferris	50 yds.	6	12 "	25 00
Zealand Station and Railway Stn	D. Jewett	14	12	12 "	30 00
Taking Charge of Mails at Chatham Junction	R. Dunbar			12 "	25 00
Fredericton Junction	A. L. Nutter			12 "	60 00 105 00 45 00
				Total	\$83,263 92

QUEBEC POSTAL DIVISION.

DETAIL of all payments for Mail Transportation in Quebec Postal Division, made within the Fiscal Year ended March 31, 1909.

				·	
Name of Route.	Name of Contractor.	Distance in Miles.	No. of Trips per week.	Period. 2	Amount.
					S ets.
Adstock and Robertson Station, Agnes and Railway Station(C.P.R.) do do (Q.C.) Agnes and Woburn	J. Beauchêne do L. Lavigne		6 18 12 3	12 months	348 00 56 34 112 68 30 22
do do Alain and Railway Station	do	18 100 vds.	3	5 (from Nov. 1, '08)	189 60 32 50
Albanel and Doucet	P. Doucet	7	2	12 "	55 00
Albertine and Railway Station Allard and Nouvelle Station	F. J. Albert	100 yds.	12	5 " (from Nov. 1, '08)	49 89 60 00
Allens Mills and Railway Station.	D. Vir	100 yds.	6	12 "	31 30
Almaville and Shawenegan Falls	J. Veilleux	1 5	6 2	12 "	119 70 60 00
Amqui and Couturval	L. A. Pouliot	100 yds.	12	12 "	60 00
Amqui and St. Leon le Grand	P. Levesque		3 6	12 "	150 00
Ancienne Lorette and Champigney. Ancienne Lorette and Les Grands	I. N. Drotet	1	()	12 "	50 00
Deserts		$11 - 3\frac{1}{2}$	6 & 3	12 "	420 00
Armagh and Marceauville	E. Laforest	6 3	6	12 "	90 00 120 00
Armagh and St. Philomon	T. Rov	9	6	12 ,	139 00
Armagh and St. Raphael East Armand and Railway Station	L. Boulanger	12	6	12 "	146 00
	1. Lebel	3	12	12 "	140 00
Armstrong and St. Theophile	J. Riehard	$\frac{2\frac{1}{4}}{22}$	6	12 "	100 00 $299 00$
Arthabaska and North Hamdo do do	E. Deneault	22	6	6 " to Sept. 30, '08 6 " (from ")	299 00
Arthabaska and Railway Station'	P. Bergeron	21	24	12 "	176 00
Arthabaska and Victoriaville . Ashnapmouchouan and Condé	A. Fraser	$\frac{2\tilde{4}}{3}$	6 2	5 and 13 days from	78 00
				Oct. 19, '08	22 55
Ashnapmouchouan and St. Primes. Assametguaghan and Mail Catching	,'	-1	2	12 "	40 00
Post	M. L. Routhier.	250 yds.	6	12	50 00
Aston Junction and Ranway Stn Atlanta and Lorette.	J. Daigle	15 yds,	3	12 "	50 00 75 00
Audet and Ferry	J. Côté	$3\frac{3}{4}$	3	2 " and 15 days to	
do do	do	33	6	June 15, '08 9 u and 15 days from	31 25
			0	June 15, '08	192 99
Auvergne and Portneuf Station Avignon and L'Immaculée Concep-		11½	6	12 "	224 00
tion	A. Guenette	6	2	12 "	50 00
Avignon and Matapedia Avignon and St. Francois d'Assise.	R. Poirier	7 8	6 2	12 "	250 00 80 00
Avon and New-Ireland		1	3	12 "	40 00
Bagotville and Grande Baie	C. Levesque	3		. Season 1908	44 40
Bagotville and Steamer Landing. Baie de la Trinité and Cariboo Id	J. B. Comean	75	as req		22 20 81 (0
Baie de la 1 rinité and Pont des	8				
Monts Baie St. Paul and Clairvaux de	J. A. Fafard	81	asreq		142 00
Charlevois	E. Boivin	$\frac{7\frac{1}{2}}{12}$		12 months	90 00
Baie St. Paul and Isle aux Coudres	E. Dufour	9	, 3	12	325 00

APPENDIX B—Continued.

Name of Route.	Name of Contractor.	Distance in Miles.	No. of Trips per Week.	Period.	Amount.
					\$ ets.
Baie St. Paul and La Petite Rivière St. Francois	E. Bouchard O. Tremblay	8 30 27	6 6	12 months	299 00 1,368 50 1,319 00
Charlevoix. Baie St. Paul and Steamer Landing Balliargeon and Craig's Road Stn Bakerbrook and Railway Station. Bakerbrook and Mail Catching Post Barachois de Malbay and Bridge-	T. Tremblay E. Consée	9 3 3 6 100 yds.	6 as req. 3 12 12	12 "	150 00 105 12 90 00 262 91 62 36
ville	F. H. Hodgins	3	6	12 "	150 00
ville	of Canada F. Blondin	4 8 4 1‡ & 200	4 2 3	Part of season 1908-09 12 months	84 00 99 50 69 09
Batiscan and St. Pierre les Becquets Beauce Junction and Ry. Station. Beauce Junction and Sts. Anges. Beauceville Est and Mathieu. Beauceville Est and Riv. des Plantes do do Beauceville Ouest and Ry. Station. do Beauceville Ouest and Ry. Station. Beaudein and St. Ferdinand. Beaulieu and Ste. Famille. Beaumont and St. Joseph de Levis Beauport and Beauport Est. Beauport and Laval	O. de Moras V. Bilodeau E. Fontaine J. Gregoire A. Rancourt A. Plante F. X. Rodrigue P. Latulippe L. N. Beaudoin P. Pichette , jr T. H. Vien	yds. 3 64 yds. 64 5 31 31 31 31 31 31 31 31 31 31 31 31 31	18 12&6 24&36 6 2 3 3 24 30 2 6 6 6 6 6 6 6 7 7 8 8 8 8 8 8 8 8 8 8 8	12 " 12 " 9 " (to Dec. 31, '08). 3 " from " 9 " (to Dec. 31, '08). 3 " froin " 12 " 12 " 12 " 12 "	125 00 408 00 76 98 250 00 69 50 37 50 24 75 96 61 37 50 59 00 489 00 425 00 70 00
Beaupre, St. Fereol and Riviere des RochesBeaurivage and ParkhurstBeausejour and Rimouski.Becancour and St. Gertrade	M. Giguere. N. Brennan. J. Gagnon P. Pellerin. N. Dorion J. F. Therien J. Leduc R. Bennett. J. Trudel. G. Remillard J. E. Flamand D. Emond D. Malouin D. Miller	$\begin{array}{c} 13\frac{1}{2} \\ 9 \\ 3 \\ 4 \\ 10\frac{1}{2} \\ 9 \\ 9 \\ 4\frac{1}{2} \\ 3 \\ 1 \\ 3\frac{1}{2} \\ 37 \\ 15 \\ 99 \\ \end{array}$	6 6 6 6 3 6 12 3	12 "	225 00 175 00 59 92 150 00 150 00 150 00 40 00 217 50 73 00 90 00 75 00 1,400 00 59 50 1,974 00
leans. Berthier en bas and Ry. Station Bic and Railway Station Bic and St. Valerien de Rimouski Bishop's Crossing and Dudswell	F. X. Lepage J. Blais J. Gagnon	$\begin{array}{c} 3\frac{1}{2} \\ 2\frac{1}{2} \\ 200 \text{ yds.} \\ 3\frac{1}{2} \end{array}$	$ \begin{array}{c} 3 \\ 18 \\ 26 & 24 \\ 6 \end{array} $		70 00 105 00 232 04 98 00
Centre. Bishop's Crossing and Ry. Station. Black Cape and Querry. Black Cape and Railway Station. Black Lake and Railway Station. Black Lake and Richardville. Black Lake and St. Ferdinand.	J. R. McFadden T. LeBlanc H. M. Johnston.	$\begin{array}{c} 2\\ 125 \text{ yds.} \\ 4\frac{1}{2}\\ 1\\ 100 \text{ yds.} \\ 7\\ 15\frac{1}{4} \end{array}$	24 3 12 24 6		95 00 100 00 60 00 90 77 120 95 250 00 320 00

APPENDIX B-Continued.

			· 			
Name of Route.	Name of Contractor.	Distance in Miles.	No. of Trips per Week.	Pe	riod.	Amount.
Blanchet and St. Lambert de Levis		67	$\begin{vmatrix} 12\\2 \end{vmatrix}$		l 17 days(from	\$ cts. 55 00
Blandford and Bourbon		45	1 & 2	l I	Tay 15, '08)	65 93 48 69
Blandford and Goupil. Blandford and Stanfold. Blouin and d'Artagnan. Boissonnault and Ste. Agathe de	N. Kirouac	91 3	6 3	12		194 75 60 00
Boivin and St. Elzear de Beauce	H. Champagne.	4	3 2	12 "		75 00 48 00
Bolduc and St. George Station do do Bolduc and St. Gedeon Beauce	J. Poulin	$13\frac{1}{2}$ $13\frac{1}{2}$	6	7 " (to 5 " fro	Oct. 31, '08).	160 67 114 33
Bonaventure East and Catching		8	6			178 00 75 75
Post	G. Aubert	3 11	3S 1 W	12		125 00 150 00
		n î	3 2	12 " 12 "		74 00 35 00
Boug Louis and Railway Station Bracken and Inverness	J. Gray T. McK. Hogge.	$ \begin{array}{c} 3 \\ 7\frac{1}{3} \\ 3\frac{1}{2} \end{array} $	6 3	12		75 00 145 00
Bonaventure River and Thivierge. Bougainville and St. George Malbay Boug Louis and Railway Station. Bracken and Inverness Breaklyville and Railway Station Breault's Mills and Railway Station Breaklydels and Catching Post	G. Breakey E. Richer	180 ft.	12 6	12	om Feb. 1, '09)	24 64 17 50 30 00
Broadlands and Catching Post Broadlands and Kempt Road Hill Broughton Station and Ry. Station. Broughton Station and West	J. Jamieson A. Fortier	5	2 24	12		52 00 100 00
Broughton	L. Gingras	$\frac{6\frac{1}{2}}{3}$	3 & 4			108 00 65 27
land	N. Laflamme J. N. Blanchet	9 200 yds.	6 12	12 "		175 00 40 00
Bureau du Moulin and Morin Bureau du Moulin and Ry. Station Cabano and Railway Station Caccupa and Caccupa South	A. Langlois F. Lessard	3 200 yds.	12 12	12 "		25 00
Cacouna and Cacouna South Cacouna and Railway Station Calmon and Black Lake Station	A. Levesque	$\begin{array}{c} 1\frac{1}{4} \\ 2 \\ 2\frac{1}{4} \end{array}$	6	Season 1908	} 	150 00 40 00 169 34
Calmon and Black Lake Station Campbell Corner and Inverness	T. H. Crabtree . J. Campbell	$\frac{1}{4}$	12	12 "		169 23 50 00
Campbell Corner and Inverness Campbellton and Cross Point Candiac and St. Foye	I'. Nameet	4	1 12	Season 1908	3	75 20 175 40
Canté and St. Louis Ry. Station Canton Taché and St. Louis Nazaire	J Dosse	3 2	12 3	5 " and	17 days (from	60 00 23 10
Cap à l'Aigle and Mount Murray Cap Laurentides and Ry. Station		20 vds	12 6	Season 1908	t. 15, ³ 08)	178 97 10 00
Cape Cove and Grand River Cape Cove and Percé	A. Methot B. Couture			Special trip)S	3 00 3 00
Cap Laurentides and Ry. Station Cape Cove and Grand River Cape Cove and Percé Caplin River and Railway Station. Caplin Riv, and St. Alphonse Caplin Cap Madeleine and Three Rivers do do Cap Rouge and Quebec Cap St. Lenge and Ry. Station	A. Audet A. Landry	1 81 81	6	12 months	June 30, '08)	150 00 316 24
Cap Madeleine and Three Rivers	M. Arcand H. Vaillancourt.	5 5	6 6	3 " (to e	June 30, 08) a do	43 75 138 75 175 00
Cap St. Ignace and Ry. Station Cap St. Ignace Stn. and Du Guislin.	T. Guimond D. Bernier	$\frac{9}{15}$	6 13 3	12	17 days (from	90 00
Cap Santé and Les Ecureuils	J. Godin	41	6	12 "	t. 15, '08)	144 13 198 00
Carleton Centre and Ry. Station	E. Savard	5 2‡	12 12	12		248 00 136 00
Caron Brook and Railway Station. Carrier and St. David de Servis Casault and Railway Station	P. Begin	200 ft. 11/2	12 2 3	12		70 00 35 00 40 00

APPENDIX B—Continued.

Name of Route.	Name of Contractor.	Distance in Miles.	No. of Trips per Week.	Period.	Amount.
Castlebar and Danville	E. Theriault A. Gauthier	6 1 1 1 2 2 1 1 1 3 3 3	6 12 12 2 14 12 3 3	12 months	\$ cts. 190 00 85 00 60 00 50 00 87 23 75 00 4 18
Champigny and Railway Station Champlain and Railway Station Charlesbourg and Railway Station. Charlesbourg and Rivière Jaune Charlesbourg Ouest and Ry. Stat Charny and Railway Station Chaudière Basin and St. Romuald	F. Jobin J. M. Lemieux	1 1½ 1 5 200 yds. 300 yds.	6 18 24 2 18 24	12 "	36 00 88 50 100 00 31 18 50 00 50 00
Etchemin Chaudière Curve and Ry. Station Chaudière Mills and Ry. Station Chaudière Station and Ry. Station Chaumont and St. Agapit du do Chemin Taché, St. Francois Xavier	A. Couture J. E. Routhier G. Breakey C. F. Coleman F. Rousseau A. Paquet	$\frac{3\frac{1}{2}}{300 \text{ yds.}}$	$\begin{bmatrix} & 6 \\ 24 \\ 6 \\ 12 \\ 3 \\ 3 \\ \end{bmatrix}$	12 "	101 00 80 00 75 52 60 00 24 50 22 00
de Viger and Viger. do do Chevrefils and Wotton. Chicoutimi and Chicoutimi Ouest. Chicoutimi and Grande Baie. Chicoutimi and Laterriere. Chicoutimi and Railway Station Chicoutimi and Rivière du Moulin Chicoutimi and Rivière du Moulin Chicoutimi and Tremblay. Chlorydormes and Fox River Chlorydormes and Fox River Chlorydormes and Petite Madeleine Choquette and Montmagny. Chrysotile and Coleraine Station. Chute Panet and St Raymond Chute Peribonca and Peribonca.	A. Desbiens F. Perreault. E. Charland E. Belley. J. Levesque L. Maltais T. Desbiens. T. Villeneuve T. Desbiens. L. Boucher. A. Dugas M. Richard A. Marois J. Philippon H. Plamondon J. Bouchard	6 & 12 2 114 13 91245554-58.12 20 26 4 5 3 9	6 14 6 6 13&15 as req. as req. 13 3 3 3 6 6 6 3	6 " from do 9 " from July 1, '08. 12 " 12 " 12 " 12 " 12 " 13 " 14 mos. 15 mos. 17 " 18 " 19 " 19 " 10 " 11 " 11 " 11 " 11 " 11 " 11 " 11	142 50 142 50 56 25 116 64 468 06 279 00 212 40 20 80 57 00 249 00 75 00 1,000 00 75 00 100 00 156 50
Chute Peribonca and Taillon. Clair and Railway Station Clapham and Hill Crest. Clapham and Inverness Clapham and Jamieson. Clapperton and Mail Catching Post	J. Long	7 610 ft. 3½ 13½ 2 75 yds.	12 2 3 3	12 "	316 00 75 00
Clark and Denonville	C. Paré	3	2	Aug. 15, 1908 Season 1908 Special Service	40 00 10 04 52 00
tion Coleraine Station and Wolfstown Connor and Railway Station. Coocoocache and La Tuque Copperfield and West Broughton Cerris and Railway Station. Cortéréal and Fontenelle	P. Boucher W. Skene P. Landry J. U. Messier	$\begin{array}{c} 9\\ 48\\ 2\frac{1}{2}\\ 100 \text{ ft.} \end{array}$	12 6 12 1 3 12 3	12	49 00 37 50
Coté's Mills and St Fortunat Craigs Road Station and Railway Station	L. Lemay	$2\frac{1}{2}$	3 12	15, 1908 12 "	49 84 49 00 24 00

APPENDIX B-Continued.

Name of Route.	Name of Contractor.	Distance in Miles.	No. of Trips per Week.	Period.	Amount.		
Crockett and Railway Station Crockett and Railway Station Culdaff and St Joseph, Beauce Culdaff and St Joseph, Beauce Cumberland Mills and Taschereau	A. Lessard	50 yds. 50 yds. 14 14 8	6 6 6 6	6 mos. to Sept. 30, 1908. 6 " from " 6 " to Sept. 30, 1908. 6 " from "	\$ ets. 12 50 25 00 220 00 335 00 55 00		
Dalmas and Peribonca. Danville and Pinnacle. Danville and Railway Station. Danville and St Camille. D'Artagnan and St Henri, Levis. Davelneyville and Railway Station. Delagrave and St Pierre Station. Delagrave and St Pierre Station. Delisle and St Joseph d'Alma. Delisle and Taillon Demeules and St Felicien. Denison Mills and Richmond Denison Mills and Richmond Dequen and Railway Station. Deschaillons and Railway Station. Deschaillons and Remelie Lothi.	M. Beauchesne. E. J. Connolly. V. Bolduc A. Davelney E. Laverdière. P. Letourneau E. Renaud F. Larouche P. Jalbert N. Ward. N. Ward. T. Menard W. Robitaille.	17 1 1 1 12 12 13	3 3 30 6 6 18 12 12 6 6 6 3 6 12&14 12	12 "	117 00 80 00 68 75 380 00 67 50 150 00 7 50 22 50 230 25 250 50 90 00 54 00 192 53 130 49		
Deschaillons and St Emelie Lotbinière. Deschaillons and St Pierre les Becquets. Deschambault and Railway Station Dimock Creek and Maria. D'Israeli and Railway Station. D'Israeli and St. Fortunat. Douglastown and Douglas West. Dudswell Junction and Railway Sta	F. Perusse R. Lafleur A. Perrault A. Cormier J. D. Adam	$ \begin{array}{r} 5\frac{7}{8} \\ 6 \\ 2\frac{1}{2} \\ 5 \\ 120 \text{ vds.} \end{array} $	6 18 6 24&25 6 2 12	12 "	150 00 75 00 97 50 96 76 280 00 28 00		
do do East Broughton and Railway Stn East Magdala and Ste. Anastasie.	do J. Vallée. L. Jeffrey do F. Hebert S. Duval. J. Ouellette. D. Gampbell. D. Glover S. Pike, Sr.	41 " 1 1 2 4 5 4 4 5 8 8 5 yds. 85 yds.	24 1, 2 2, 3 12 3 6 2	July 14, '08 8 and 17 days from July 14 12	7 35 35 45 180 00 35 97 88 38 80 00 35 00 310 00 72 00 68 00 100 16 1,221 40 250 00		
Father Point and Railway Station Fanvel and Mail Catching Post Fer à Cheval and Railway Crossing. Fir Gtove and St. Odilon Fontenelle and Peninsula Cape Fossambanlt and St. Catherine Fox River and Grande Grève Frampton and Mount Robson Frampton and Ste. Hénédine Frampton and Springbrook Fiancourville and St. Felix de Kingsey Frontenac and Railway Station	G. Marsh V. Pross J. Laflamme. W. Raby V. Villeneuve H. Synott P. Roy P. Turgeon W. Miller	6 13 4	3 2 6 2 6 3 6	12 months. 12 " 3 days to Oct. 13 " 3 days to Oct. 12 " 12 " 12 " 12 " 12 " 12 " 12 " 12 " 12 " 12 " 12 " 12 " 12 " 12 " 12 " 12 " 12 " 12 " 12 " 12 " 12 " 12 " 12 " 12 " 13 "	190 00 69 59 12 70 175 00 150 00 37 50 800 00 50 00 59 00 29 08 225 00		

APPENDIX B—Continued.

$ \begin{array}{c ccccccccccccccccccccccccccccccccccc$	20 00 30, 03. 12 00 12 00 120 00 50 00 88 77 737 0 6ra trips 6res) 3,154 4 125 0 30 0
Garthby Station and Garthby West do	. 30, '08. 49 00 . 20 00 . 30, 03. 12 00 . 54 00 . 50 00 . 88 7: . 737 0 . 50 00 . 88 7: . 125 0 . 3154 4 . 125 0 . 30 03
Garthby Station and Garthby West A. Grenier 3 2 3 1 to June 3 2 9 1 from 3 2 9 1 from 3 2 9 1 from 3 3 2 1 2 1 3 3 3 3 3 4 4 3 3 3	. 30, '08. 49 00 20 00 30, 03. 12 00 50 00 50 00 88 77 737 0 673 trips (es) . 125 0 0 30 00 30 00 00 10 10 10 10 10 10 10 10 10 10 10
Garthby Station and Railway Stn., Garthby Station and Vezina Corner Gaspé and Gaspé Bay South. A. Coulombe 8 1 12 " Gaspé and Grapé Bay South. C. F. Eden 4½ 3 12 " Gaspé and Percé. T. J. Miller. 15 6 12 " and ext Gaspé and Pointe à Naveau. I. Morin 5 3 12 " Gaspé and Sandy Beach Centre. T. H. Pye 2½ 1 Season, 1908 Gaspé and Sunny Bank G. F. Patterson 7 3 12 months Gentilly and Marchildon W. Toutant 3 3 12 " Gentilly and St. Pierre les Becquets D. Delisle 10 6 12 "	"
Garthby Station and Vezina Corner A. Coulombe 8 1 12 " Gaspé and Gaspé Bay South C. F. Eden 4½ 3 12 " Gaspé and Grande Grève T. J. Miller 15 6 12 " Gaspé and Pointe à Naveau I. Morin 5 3 12 "	50 00 88 73 737 00 573 trips (es) 3,154 44 125 00 30 00
Gaspé and Pointe à Naveau I. Morin 5 3 12 less fin Gaspé and Sandy Beach Centre T. H. Pye 2½ 1 Season, 1908 1 Season, 1908 3 12 months 1 12 months 12 months 1 1 12 months 1<	737 0 cra trips des)
Gaspé and Pointe à Naveau I. Morin 5 3 12 less fin Gaspé and Sandy Beach Centre T. H. Pye 2½ 1 Season, 1908 1 Season, 1908 3 12 months 1 12 months 12 months 1 1 12 months 1<	3,154 4 125 0 30 0
Gaspé and Sandy Beach Centre. T. H. Pye 2½ 1 Season, 1908 Gaspé and Sunny Bank. G. F. Patterson. 7 3 12 months Gentilly and Marchildon. W. Toutant. 3 3 12 months Gentilly and St. Pierre les Becquets D. Delisle 10 6 12 months Gentilly and Trois Rivières. J. L. Poisson. 16 6 3 m to June	
Gentilly and Marchildon	
Gentilly and Trois Rivières J. L. Poisson 16 6 3 " to June	54 9
do doS. Nault 16 6 9 " from	30, '08. 93 7: 281 2
Gingras and St. Antoine Lotbinière L. Roger 3 3 12	40 0
Gosford and St. Raymond C. Moisan 3 2 12 "	$\begin{array}{c ccccccccccccccccccccccccccccccccccc$
Grande Baie and La Deconte des Fenmes	115 0
	550 0
and Wharf. C. Simard Special trlps. Grande Baie and Otis. P. Potvin 15 2 Season, 1908.	48 0
and Wharf. C. Simard. Special trlps. Grande Baie and Otis. P. Potvin. 15 2 Season, 1908. Grand Cascapedia and Railway Stn. B. Robertson. 60 yds. 12 12 months. Grand Fond and Murray Bay. J. Otis. 8 1 12 "	72 0 37 5
Grandmère and Grandmère Village Laurentide Pa-	31 3
Grandmère and Lac à la Tortue do 2½ 12 12 "	
Grandmère rnd Railway Station do $1\frac{1}{4}$ 12 12 12 Grand Metis and Leggat's Point A. Robertson 5 2 5 from No Gand Metis, Metis Point and	ov. 1, '08 109 9 24 5
Campbell House F. Chamberland. 6 6 Season, 1908	
Grand Pabos and Grand Pabos Ouest J. Roy	52 0
Grandes Piles and Lae la Pêche W. H. Parker 10 6 Season 1908	150 0
Grandes Piles and Railway Station. A. Crête 18 24&24 12 months Grandes Piles and Rivière aux Rats. P. Chandonnet. 47½ 1 & 2 7 4 (to Oct. 3 Grandes Piles, Rivière Makinac and	31, '08) 302 0
St. Joseph Makinac A. Gagnon 15 & 10 1 7 " to " do do E. Doucet 25 3 5 " from "	$\begin{array}{cccccccccccccccccccccccccccccccccccc$
Grandes Piles and St. Jean des Piles. U. Nault $\frac{1}{2}$ 6 Season 1908–9 Grande Rivière and Newport Point. G. Beaudoin	75 0
do do J. Cormier Special trips	
Green River and Railway Station L. Desrosiers 54 6 12 " (less fit	nes) 324 4 149 0
Grenier and St. Elzear Beauce A. Grenier 4½ 2 12 "	
$ \begin{array}{cccccccccccccccccccccccccccccccccccc$	
$ \begin{array}{cccccccccccccccccccccccccccccccccccc$	87 5
Hadlow Cove and Railway Station. N. Veilleux 1 6 12 "	

APPENDIX B-Continued.

			•		
Name of Route.	Name of Contractor.	Distance in Miles.	Number of Trips per Week.	Period.	Amount.
HamiltonCove and Les Escoumains. Hauteur and St. Gabriel Rimouski. Hebert and Main Post Road. Hebertville and Lac Sec. Hebertville and Railway Station. Hendersonvale and Millfield. Heronville and Railway Station and Railway Stn. Hocquart and St. Clement. Honfleur and St. Anselme. Hopetown and Railway Station.	L. Desrosiers A. Hebert A. Hudon A. Tremblay F. Little N. Roberge W. Bellemare A. Ouellet J. Fournier	28 6 2 9 3½ 5 200 yds. 200 ft. 8 6 4	2 3 3 12&14 2 as req. 12 6	12 "	\$ cts. 500 00 44 00 50 00 123 60 99 17 45 00 60 00 20 00 200 00 150 00 315 00
Indian Lorette and Lake St. Charles Inverness and St. Julie Station Inverness and Woodside do do Isle auv Coudres and La Baleine Isle auv Coudres and Pointe des Roches Isle aux Grues and Montmagny Isle Verte and Netre Dame de l'Isle Verte Isle Verte and Railway Station Isle Verte and St. Paul de la Croix.	E. Dufour N. LeBel G. Marquis G. Ouellet J. Côté	5 6 1	7 3 3 3 3 2 24&26 4 & 6	12 "	100 00 200 00 80 00 108 00 45 00 55 00 303 00 138 00 180 50 284 30
Jetté and Railway Station Joly and Lotbinière Jonquières and Jonquières Sud Jonquières and Railway Station Jonquières and St. Cyriac Julien and Mail Catching Post	N. Beauchemin . A. Hamel P. Bergeron E. Gagnon N. Potvin	$\begin{array}{c} 1\frac{1}{2} \\ 6\frac{1}{2} \\ 6\frac{1}{2} \\ 4 \\ 10 \\ 2\frac{1}{2} \end{array}$	$\begin{array}{c} 3 \\ 2 \\ 12\&14 \\ 2 \end{array}$	12 "	72 00 130 00 76 56 52 00 98 10 104 09 50 00
Kamouraska and Railway Station. Kelly's Mills and Railway Station. Kempt Station and Mail Catching Post. Kenogami and Railway Station. King's Corners and Kinnear's Mills. Kingsey Falls and Lorne. Kingsey Falls and Hobson. Kinnear's Mills and Robertson Stn. Kiskissink and Railway Station. do do La Barre and Railway Station. La Brie and St. Charles Bellechasse La Brosse and Riv. Ste. Marguerite Lac à la Tortue and Proulxville. Lac à la Tortue and Railway Stn. Lac à Laurent and L'Anse au Foin. Lac aux Sables and Lac aux Sables	P. Kelly T. Thereault W. Larouche B. E. King T. Corriveau O. Blake R. H. Scott N. Simoneau R. B. Manning T. Lavoie E. Fournier J. Vezina L. Massicotte A. Brunelle, ir.	20 yds. 250 yds. 20 yds. 20 yds. 4 4 9 11 14 33 300 yds. 15 5 10 13 9	12 6 6 2 12 2 & 3 6 6 & 8 6 & 8 12 & 7	12 " (to June 30, '08). 9 " from "	260 00 15 00 25 00 10 00 70 00 117 92 390 00 12 90 45 73 21 51 45 00 66 66 150 00 50 00 52 00
Station. Lac aux Sables Stn. and Ry. Stn Lac au Saumons and Railway Stn Lac Bouchette and Railway Stn Lac Clair and Tremblay Lac des Commissaires and Ry. Stn	J. Potvin J. Boulianne	18 41	12 12 1 1	12 "	123 00 40 00 36 00 83 52 55 00 17 50 33 20

APPENDIX B—Continued.

		ecenata.			
Name of Route.	Name of Contractor.	Distance in Miles.	No. of Trips per week.	Period.	Amount.
Lachevrotière and Lotbinière do do Lachevrotière and Railway Stn do do Lac Humqui and St. Leon le Grand Lac Marquis and Railway Station do do Lac St. Joseph and Railway Station Lac St. Pacome and St. Pacome La Décharge and Tremblay Lagacé and Matapedia Lagacé and St. André, Restigouche	do I. Sauvageau. G. Trottier J. St. Gelais J. E. Lauzier A. Côté J. L. Piché O. Ouellet A. Sheehy P. Lagacé L. LeBlang	200 yds.	2 6 6 4 3 4 3	9 months (to Dec. 31,'08) 3 " (from " 12 " less fines 12 " 1 " (to Apr. 30,'08) 11 " (from " 12 " 1 " and 17 d. from Oct. 15,'08 12 " 12 " 13 " 14 " 15 " and 17 d. from Oct. 15,'08	164 72 93 00 48 00 50 00 2 06 22 94 58 32
Lake Aylmer and Lake Weedon. Lake Beauport and Quebec Lake Edward and Railway Station Lake Etchemin and Langevin do clake Etchemin and Standon Lake View House and Lake St. Joseph Hotel and Railway Stn Lake Weedon and Railway Station Lamartine, St. Cyrille de l'Islet and	A. Proteau. E. Brown A. J. Turner A. Brochu J. Bissonnette F. Hébert C. White R. Fortin	12 13 10 10 10 10 2½ & 3 60 yds.	$ \begin{array}{c} 2 \\ 4 & 12 \\ 6 \\ 6 \\ 6 \\ 6 \end{array} $	12 " and season '08. 12 " (to Dec. 31, '08) 3 " (from " .) 12 " Season 1908	
Railway Station. Lambton and Railway Station. L'Anse à Giles and Railway Stn. L'Anse à Giles Stn. and Ry. Stn. L'Anse au Foin and Rivière du Moulin. L'Anse St. Jean and Petit Saguenay La Ratière and Railway Station. La Renardière and St. Pierre Mont- La Renardière and St. Pierre Mont-	J. Poitras L. Langlois O. Langelier T. Théberge H. Tremblay T. Bouchard J. Perron	$\begin{bmatrix} 2\frac{1}{4} & 5\frac{1}{4} & 5\frac{1}{4} \\ 7\frac{5}{8} & 2 \\ \frac{1}{3} & 3 \\ & 12 \\ & 2 \\ & 2\frac{1}{2} \end{bmatrix}$	1 & 2	12 "	340 19 200 00 56 00 50 00 280 00 100 90 62 43 50 00
Laurerville and Railway Station Lavergne and Mail Catching Post Le Bras and Railway Station Leeds Village and Lemesurier. Leeds Village and Lyster Station Leeds Village and Wilson's Mills Lemieux and Railway Station. Le Rapide and St. Casimir Les Bluets and Railway Siding	J. A. Paquin. J. Paquet. J. W. Cliche. P. Lapointe. P. Larivière. M. Bolduc. W. C. Ross. A. H. Magaury. H. McCutcheon. J. W. Beaudet. P. Trottier. L. Tremblay.	1 1 1 1 1 1 1 1 1 1 1 1 1 1 1 1 1 1 1	$\begin{bmatrix} 12 \\ 24 & 26 \\ 24 \\ 12 & 6 \\ 6 \\ 12 \\ 3 \\ 6 \\ 6 \\ 12 \end{bmatrix}$	3 " (to June 30, '08) 9 " (from ") 12 "	30 79 135 50 48 00 25 00 89 50 544 00 100 00 20 00 60 00
Les Eboulements and Quai des Eboulements Les Eboulements and St. Hilarion. Les Eboulements and Wharf. Les Escoumains and Tadousac. Les Escoumains and S.S. 'Montcalm' Lessard and St. Elzear de Beance. Levis, Branch Post Office and Street Letter Boxes.	E. Tremblay O. Tremblay E. Tremblay A. Girard E. Caron N. Langlois.	$\begin{array}{c} 5\\27\\ \vdots\\ \frac{1}{2} \end{array}$	as req.	Season 1908-09 12 months Season 1908 12 months less fine 2 trips 12 months	110 00 224 00 159 50 645 00 1 50 34 00
Levis and Railway Station	A. Ouellet G. Chamberland	14114	as req. as req.	12 "	300 00 142 00 200 00 290 00

APPENDIX B-Continued.

	ac.—60					
Name of Route.	Name of Contractor.	Distance in Miles.	No. of Trips per Week.		Period.	Amount.
						\$ cts
Lime Ridge and Railway Station	J. H. Barker	600 ft.	12	8 m	os. 17 dys. from July 15, '08	1
Lime Ridge and St. Adolphe de Dudswell	H. Talbot	2 600 yds.	6 24	12 12	u	60 00 120 00
Linière, St. Zacharie and Metger- mette	J. Tardif	91 & 4	6 & 3	12	11	400 00
Linière, St. George Station and St. George Est	A. Blais	10, \frac{3}{4} & \frac{1}{2}	6	9	17 dys to Jan. 17	000 10
do do	J. Boily	10, 3 & 1	6 & 7	2	'09 '' 14 dys. ''	280 13 74 62
Linière and U. S. Boundary Line L'Islet and Railway Station L'Islet Station and Railway Station	A. Leclerc	21½ 2¼ 4	6 & 3 18 6	12	compensation ir	
Little Metis and Railway Station. Little River East and St. Isidore do do do do Lorette and Railway Station. Lorne and Railway Station. Lotbinière and Rivière Bois-Clair Lotbinière and St. Croix Lotbinière & Ste Emelie Lotbinière Lourdes and Railway Station	A. Marquis. S. Lancup A. Lancup J. B. Linteau J. A. Pard P. Belanger M. Laliberte A. Belanger A. Lafond	6 5 5 5 5 5 5 8 14 5 4 ¹ / ₂		6 6 12 12 12 12 12 12	notice. Season 1908 to Sept. 30, '08 (to " (from "	12 80 110 25 25 00 25 00 50 00 138 88 68 00 264 00 375 00 200 00 124 00
Lourdes du Blanc Sablon and Blanc Sablon	J V Le Gresley	3	as req.	12	m	50 00
Lourdes du Blanc Sablon and Natashquan. Lower Ireland and Thetford Mines. Lyster Station and Railway Station do do	J. Hebert J. Bullard F. Baker	304 12½ 75 yds. 75 yds.	4 2 24 12	0	Season 1908-09 ii (to June 30, '08' iii (from "	99 84
Manseau and Railway Station Marcil and St. Godfroi Maria and Maria Station Maria Capes and Mail Catching	L. Huard A. LeBlanc	500 ft. 63 3	12&18 3 12	12	and arrears	61 42 80 20 72 00
Post	B. De Grace	1/3	12	12		S0 00
Station. Matane and Railway Station. Matane and Ste. Anne des Monts.	L. Thibodean T. Gagné	33 ¹ / ₄ 57	12 6 6	12 12 9	(to Dec. 31, '08	
do do Matane and St. Luc Matane Matapedia and Railway Station do do do Matapedia and Runnymede Mercier and Notre Dame du Rosair Métabéchouan and Railway Statio Métabéchouan and St. Hilaire du	J. Lawlor P. Morin. E. Singelais	57½ 7 200 yds. 200 yds. 12 6 4	12 2 6 12&1- & 12	12 12 12 12	and arrears) (from ")	1,484 79 493 75 78 00 120 00 60 00 150 00 158 00
Lac St. Jean	A. Michaud	131	3	10		180 00
Lotbinière Michaud and Mail Catching Post Miguasha and St. Jean l'Evangeliste Miguasha West and St. Jean l'Evan	T. Morin	8 100 yds. 5	12 2	5	(from Nov. 1, '03)	178 00 41 58 115 00
geliste	M. Norton	4	1	12	m)	30 00

APPENDIX B-Continued.

Name of Route.	Name of Contractor,	Distance in Miles.	No. of Trips per Week.	Period.	Amount.
Millstream and Railway Station Milnikek and Mail Catching Post. Mission St. Louis and St. Omer. Mistassini and Normandin Montagne Ronde and Tring Juct. Montauban and Railway Station do do Mont Carmel and Railway Station. Montmagny and Railway Station. Montmagny and Rocher de la Cha-	N. Piché. H. Nadeau. P. Piquette L. Langlois. E. Lagueux. J. Roussille, E. Petitclerc A. Langelier. A. Ganache	250 yds. 6 20 130	$\begin{bmatrix} 6 \\ 2 \\ 3 \\ 10 \end{bmatrix}$		$\begin{array}{c} 40\ 00 \\ 12\ 25 \end{array}$
pelle Montmagny and Grosse Isle	G. Laurendeau J. B. Derome	3 3	3 • 1	7 " 17 d. f. Aug. 15,'08 Season 1908	47 47 100 00
Moulin Cantin and Tingwick Moulin Desbiens and Railway Stn. Moulin Dubois and Main Post Road Moulin Fontaine and Weldon Stn. do do Moulin Mignault and Railway Stn. Moulin Tétu and St. Agapit Stn Murray Bay and Cap-à-l'Aigle	O. Tremblay A. Cantin M. Boivin F. Simoneau N. Gagnon L. A. Lussier O. Mignault C. Gagnon	200 yds. 1 5 5 75 yds.	3 6 3 3 6 6	12 months	100 00 36 40 60 00 25 00 21 25 96 00 25 00 103 50 2 00
Murray Bay and St. Agnes de Char- levoix	J. Gaudreault N. Dassylva L. Trudel	$\begin{array}{c} 9\\20\frac{1}{2}\\3\end{array}$		12 months	234 00 544 50 486 50
New Armagh & St. Sylvester West Newbois and Scott Junction New Carlisle and Railway Station . New Liverpool and St. Romuald	P. Delage	4 11 ⁵ / ₇ 586 yds.	6	12 "	52 00 300 00 149 00
d'Etchemin Newport Point and Percé	H. McCready N. Langlois	38	12	From April to Dec., '08, (broken period) less	135 00
do do	E. Stevens G. Beaudoin Grand Pabos	38 38	6	fines	964 19 349 61 510 75
Newport Point and Port Daniel	Lumber Co	38	6	8 days (from Oct. 24, '08)	7 39
New Richmond and New Richmond	G. McDonald	19		12 months, less fines	1,331 36
Centre New Richmond and New Richmond	W. McColm	$3\frac{1}{2}$		12 "	113 00
Station. NewRichmond and PetitCascapedia Nicolet and Ralway Station Nicolet and St. Grégoire Normandin and St. Felicien do do North Ham and Vezina Corner North Wolfstown and Wolfstown. Notre Dame de Rimouski & Ry. Stn Notre Dame du Lac and Ry. Station Notre Dame du Lac and St. Eusèbe Notre Dame du Portage and Ry. Stn Notre Dame du Portage and St.	N. Leblanc. P. Houle. J. Page. T. Larouche A. Richard. L. Juneau D. Larkin A. Parent E. Cloutier J. St. Pierre E. Michaud.	7 8 18 18 18 8 3 1 ² / ₁ 2 8 7	2 12 12 6 6 1 3 12 12 3 6	12 " (from Feb. 1, '09) 12 " (12 ") 12 "	298 00 15 08 73 00 96 504 00 8 00 74 00 55 00 75 00 172 00 196 95 193 00
Patrick Nouvelle and Catching Post	O. Pelletier J. Keays	31/4		Season 1908	36 00 60 00

APPENDIX B—Continued.

Name of Route.	Name of Contractor.	Distance in Miles.	No. of Trips per Week.	Period.	Amount.
					\$ ets.
Oak Bay Mills and Ry. Station O'Farrell and St. Malachie Old Lake Road and Railway Stn Ouiatchouan and Railway Station	P. O'Farrell A. Belanger	150 yds. 5 1 3	3	12 months	75 00 75 00 60 00 62 69
Panet and St. Magloire	J. Bilodean	9	9	12 "	125 00
Parisville and Railway Statien Parkhurst and St. Sylvester Ouest. Paspebiac West and Railway Stn. Pelletier's Mills and Railway Stn.	J. Rivard,	." }		12 "	40 00
Parkhurst and St. Sylvester Ouest	N. Brennan	4		4 " (from Dec. 1, '08)	50 14
Pelletier's Mills and Railway Stn.	W. Young	586 yds.		12 "	187 80 170 00
Penticost River and Pointe aux			1		
Anglais Perthuis and Railway Station Petit Bonaventure & Catching Post Petite Madeleine and Rivière à	C. G. Godin J. Gallagher	500 ft.	12	Season 1908	75 00 50 00 30 00
Claude.	L. Lemienz & Sons	28		12 "	625 00
Petit Village & St. Ephrem de Tring do do	W. Pomerleau J. Pomerleau	21		9 (to Dec. 31, '08) 3 from	52 50 18 75
Pintendre and St. Henri Station	J. Carrier	$\frac{2^{4}_{4}}{2}$		12 "	92 00
Plessisville Railway Station and		1 0 1	018.10		0.0.00
Plessisville and St. Feedinand	T. Huard.	1 & \frac{1}{3} 15\frac{1}{5}	24 & 12	12 "	2 0 0 0 347 00
Plessisville and St. Pierre Baptiste.	C. Boulanger	135	6	9 11 (to Dec. 31, '08).	275 31
Letter Box. Plessisville and St. Ferdinand. Plessisville and St. Pierre Baptiste. do do Pointe à la Garde and Railway Stn.	E. Pouliot	135	6	3 n from n	109 50
Pointe à la Savanne and Taillon	S. Gaudreault	-93	2	12 "	88 40
Pointe aux Orignaux and Rivière			0.0	ıta.	95 00
Ouelle Pointe aux Trembles and Pointe aux	A. Michaud	4	2-6	12 11	ag tig
Trembles Ouest	A. Morrissette	3	3	12 "	40 00
Pointe aux Trembles and Belair Str. Pointe Bleue and Roberval		$\frac{10\frac{1}{2}}{5}$	6 3	12 "	200 00
Pont de la Noreau and Portneuf					
Station		2 34	as req.	12 "	138 00
Station	E. Sweetman	$\frac{1}{2}$	as req.	12 "	20 50 100 16
Fortneut and Railway Station	S. Brière	1	12 18	12 "	111 00
Precieux Sang and Railway Station	O. Primes	$3\frac{1}{2}$	6	12 "	80 00
Price and St. Octave Station	H. Deschene	3 3	12 12	3 " (to June 30, '08). 9 " from "	44 50 133 50
Precieux Sang and Kailway Station Price and St. Octave Station do do	R. Plante	41/2		12 "	55 12
		1			
	1				
Quai de Rimouski and Rimouski Quebec Branch Post Offices and	P. Fonrnier	2	6	12 "	95 00
Street Letter Boxes	A. Gagné	282	as req.	12 "	4,474 27
Quebec and Immigration Letter Box	: J. Dery ,	1	as req.	Season 1908	50 00
Quebec Letter Carrier's Service	QuebecRy, Light & Power Co	111		12 months	750 00
Quebec Railway Stations and					
WharvesQuebec and Seven Islands	A. Gagné	97	as req.	12 " Special varying	3,964 50 5 59
Quebec, St. Jean and St. Francois				Special service	
d'Orleans	E. Chabot	22	6	12 months	1,002 15 250 00
d'Orleans Quebec and Sillery Quebec and Stoneham	W. Craig.	6 17		12 "	140 00
24—A5½			_		

APPENDIX B—Continued.

Name of Route.	Name of Contractor.	Distance in Miles	No. of Trips per Week.	Period.	Amount.
			1		\$ ets.
Radnor Forges and Railway Station Rang Mathias and Railway Station. Rang St. Achille and St. Ubalde Ravignon and Ste. Rose de Watford	G. Harvey J. Frenette	200 ft. 5 81	24 12 3 1	12 months	100 00 25 00
Restigouche and Cross Point Rail-		02			
way Station Richmond and Railway Station Richmond and St. Felix de Kingsey	J. E. Olscamp S. Cross F. X. Decoteau.	15 15	12 18 6	12 "	$\begin{array}{c ccccccccccccccccccccccccccccccccccc$
Rimouski and Railway Station	P. Lambert P. Fournier	$\frac{15}{\frac{1}{2}}$	as req.	3 " from " .	99 50
Rimouski and St. Blandine	C. Martin	9	6	12 "	
River Gilbert and Railway Station. River Gilbert and St. Benjamin	C. Perras	$\frac{200 \text{ yds.}}{11\frac{1}{2}}$	as req.	12 "	250 00
River St. Francis and Sydenham Place	J. H. Moore	$3\frac{1}{2}$	3	3 " (from Jan. 1, '09	18 75
Monts	W. Deschenes	35	3	12 "	000 00
Rivière à l'Ours and Ry. Crossing Rivière à Pierre and Railway Stn	J. Perion	4	$\frac{4}{20}$	12 "	233 33 150 00
Rivière au Doré and St. Felicien	A. Fraser	12	3	3 " (to June 30, '08)	56 25
Rivière aux Graines and Steamer Service	C. Savard M. Langlois	as req.	3	9 " from " . Season 1908	
Rivière aux Pins and St. Gabriel					
Station	J. Perron	9	3	12 months	124 61 60 00
Rivière du Loup, Railway Station					
and Letter Box		$\frac{1\frac{1}{2}}{1\frac{1}{3}}$	as req.	12 "	100.00
Railway Station					
du Loup Wharf		$\frac{2\frac{1}{2}}{32\frac{1}{2}}$		Season 1909	
Rivière Noire and Railway Station	N. Germain N. Gingras	.01	$\frac{1}{12}$	5 months (from Nov. '08	. 30 00
Rivière Ouelle and Railway Station Rivière Ouelle Junction and Ry. Str	S. LeBrun	50 yds.	$\begin{array}{c c} 12 \\ 12 \end{array}$	12 "	300 00
Rivière Ouelle Wharf and Railway Station	A. Guy	1 2	12	12 "	00.00
Rivière Ste. Marguerite and Ta- dousac	P. Hervieux	163	4	12 "	300 00
Rivière Trois Pistoles and Ry. Stn.	C. Morency	1 1	12	12 "	29 00
Robertson Station and Railway Str Robertson Station and Sacré Cœur			24	12 "	100 00
Roberval and Railway Station	J. Bilodeau J. Bolduc	3	as req.	12 "	
Roberval and Roberval Ouest Roberval and St. Felicien	F. Chiasson	7	$\begin{vmatrix} 2 \\ 6 \end{vmatrix}$	12 "	80 00 360 00
Robitaille and Mail Catching Post.	E. Quinn	19	12	12 "	59 00
Rousseau's Mills and Railway Station	F. Lavoie	30 yds.	3-6	12 "	. 10 00
Ruisseau LeBlanc and Mail Catching Post	J. G. Cyr			12 "	35 00 22 06
St. Adelbert and St. Pamphile St. Adelphe de Champlain and St.		1	1	4 " (from Dec. 1, '08	
Thecle Station St. Adolphe de Dredswell and Mar	N. Trepanier		6	12 "	
bleton Station		$\frac{3\frac{1}{2}}{13\frac{1}{2}}$	$\begin{array}{c} 24 \\ 6 & 1 \end{array}$	12 "	

APPENDIX B-Continued.

Name of Route.	Name of Contractor.	Distance in Miles.	No. of Trips per Week.		Period.	Amount.
۳						S ets.
St. Agapit Station and Railway Station	G. Oliver	600 ft.	6	1 mc	onth and 13 days (to May 13, '08)	3 54
St. Agapit and Railway Station St. Agapit and St. Sylvester East Ste. Agathe de Lotbinière and Ste.	M. Vaillancourt.	20 3	24 6		onths	96 00 490 00
Agathe East	J. Boulanger T. Allard	$\frac{4\frac{1}{2}}{7}$	3 12	4.0	H	75 00 300 00
Railway Station	T. Barbeau	1/4	18	12		60 00
St. Alexandre de Kamouraska and St. Eleuthère	M. Blier	24	2	9	Jan. 14, 09)	
St. Alexandre de Kamouraska and St. Eleuthère	A. Levasseur	24	2	2	and 17 dys. (from Jan. 14, '09)	
St. Alexis Station and Railway Station	S. Poirier	300 yds.	12	8	(from Aug. 1, '08	33 29
St. Anaclet and Railway Station St. Anastasie and Railway Station . St. André de Kamouraska and Rail-	A. Banville L. Jeffrey	$1\frac{9}{14}$ $1\frac{1}{2}$	12 12	12 12	H	110 00 99 86
way Station		5	12	12	11	321 00
St. André Station and Railway Station	J. Albert	. 3	7	12	· · · · · · · · · · · · · · · · · · ·	40 83
Station	A. D. Thibodeau	1	12	12		50 00
Joseph de Lepage Ste. Anne de la Pérade and Railway	A. Levesque	64	6	12		250 00
Station	A. Picard	$\frac{1}{2}$	18	12	"	54 00
Prosper	F. X. Cossette	7	6	12	9	150 00
way Station	C. Ouellet L. V. Bernier	1	3 24	12 12	11	242 47 176 00
St. Antoine Lotbinière and Railway Station	X. Lafleur	870	6	12	я	208 00
St. Antonin, Railway Staticn and Old Lake Road Ste. Apolline de Paton and St. Paul	N. Thibault	41/2	6	12	11	123 24
du Beeton	J. Bernier	12	3 12	10	n	
St. Arsène and Railway Station St. Arsène and Viger	do	7	6	12	H	149 00
St. Aubert and Railway Station St. Aubert and St. Pamphile	P. St. Pierre M. Vaillancourt.	$\frac{1\frac{1}{2}}{31}$	18 6	12 12	H	$\begin{array}{c} 150 & 00 \\ 749 & 00 \end{array}$
St. Bazile Portneuf and Railway Station St. Bazile Station and Railway Sta-	F. Paquet	$2\frac{1}{2}$	18	12	II	240 00
rion	J Leetere	250 yds.	6	12		40 00
St. Benoit Labre and St. Ephrem Station. St. Brigitte des Jaults and Railway	G. Busque	6	6	12	11	145 00
Station	J. Parenteau	$4\frac{1}{2}$	7	12	u	145 83
St. Pruno de Kamouraska and St. Pascal	O. Bonenfant	7	6	3	" (to June 30, '08).	35 00
Pascal St. Bruno du Lac St. Jean and Rail-	C. Lebrun	7	6	9	n from n	120 00
way Station	A. Tremblay		5 1	12 12	и	122 00 58 00

APPENDIX B-Continued.

Name of Route.		Name of Contractor.	Distance in Miles.	No. of Trips per Week.			Period.	Amount.
								\$ ets.
St. Camille de Bellechasse and St. Magloire St. Comille de Bellechasse and St.	T.	Morin	8	3	11	mos	. (to Feb. 28, '09)	137 08
Magloire. St. Casimir and Railway Station. St. Casimir and St. Thuribe. St. Casimir and St. Ubalde. St. Catherine and Railway Station. St. Catherine Station and Railway	A. T.	Genest	$\begin{array}{c} 8\\ 4\frac{1}{2}\\ 4\frac{1}{2}\\ 11\\ 1 & 6 \end{array}$	6 18 6 6 8 12	1 12 12 12 12 12	11	from "	18 51 126 00 255 00 190 00 92 36
Station St. Cecile de Leveard and St. Pierre	1	do	20 yds.	14	12	11		11 66
les Becquets St. Celestin and Railway Station St. Charles de Bellechasse and Rail-	E. E.	Paquin Arseneau	5 1‡	6	12 12	11		153 00 60 00
way Station . St. Charles de Caplin and Caplin	J.	Lapointe	1	6	12	11		45 00
Station. Ste. Claire and St. Anselme Rail-		Bourdages	$\frac{1}{2}$	12	12	11		59 00
way Station Ste. Claire and St. Malachie St. Clement and St. Eloi Ste. Clothilde and Victoriaville Ste. Croix and Laurier Railway Stn.	A. L. J. E.	Langlois Turgeon Roy Poisson Fraser	$ \begin{array}{c} 5 \\ 10 \\ 12 \\ 18 \\ 8\frac{1}{2} \end{array} $	6 6 6 6	12 12 12 12 12	11		100 00 139 00 434 48 189 00 219 00
St. Cyr and Railway Station St. Cyrille de l'Islet and St. Marcel de l'Islet		St. Pierre		12	12	11	• • • • • • • • • • • • • • • • • • • •	50 00
St. Damase de Rimouski and St. Moise Station.		Belanger Paquet	15	$\begin{bmatrix} 6 \\ 6 \end{bmatrix}$	12			550 00 160 00
St. Damien de Buckland aud St. Lazare de Bellechasse		Larochelle	9	6	1		to April 30, 1908.	12 36
St. Damien de Buckland and St. Lazare de Bellechasse		Blouin	9	6	11		from "	174 34
St. David de Levis Railway Station and Hadlow Cove	N.	Begin	3 & 1	6	12		and extra trip	125 00
St. Denis de la Bouteillerie and Railway Station.		Paradis	41	18	12	11		217 48
St. Donat and St. Gabriel de Ri- nnonski St. Donat and Ste. Luce Station Ste. Elizabeth de Warwick and	F. J.	Charest G. Berubé	$\frac{9}{6\frac{1}{2}}$	6 6	12 12			250 00 189 00
Warwick St. Eloi and Railway Station St. Elzear do Beauce and Ste, Ma-	W J.	. Cantin	7 3	6 6	12 12			140 00 74 00
rie, Beauce. St. Ephrem de Tring and Ry. Stn do do do Tring and Three	J.	Rouleau A. Hamel Gagnon	3 3-25 yds. 3-25 yds.	6 12 12	12 6 6	11 11 11	to Sept. 30, 1908.	140 00 11 98 11 98
Rivers St. Eulalie and Railway Station		St. Onge Lupien	3	6	3 t	rips mos.	and 17 days from Aug. 15, 1908.	7 50 75 32
St. Evariste de Forsyth and Railway Station.	X.	Blais	2	12	12	11		130 00
St. Évariste de Forsyth and St. Hi- laire de Dorset	A. F.	Begin Boucher	$\frac{8\frac{1}{2}}{1}$	1 12	12 12	11		45 00 100 00
St. Flavie, St. Flavie Station and Railway Station St. Flavie Station and St. Joseph	L.	Levesque	$3\text{-}200\mathrm{yds}$	8 & 26	12	и		314 73
de Lepage St. Flavien and Laurier Ry. Stn Ste. Florence and Beaurivage Stn	A.	Côté	$ \begin{array}{c c} 1\frac{1}{4} \\ 2\frac{1}{2} \\ 50 \text{ yds.} \end{array} $	6 6 6	12 12 12	11		59 00 99 00 49 00

APPENDIX B-Continued.

Name of Route.	Name of Contractor.	Distance in Miles.	No. of Trips per Week.	Period.	Amount.			
Ste. Flore Station and Ry. Station.	M. Marcouillier.	150 yds.	12	12 months	\$ cts.			
St. François de Madawaska and Ry. Station	N. St. Pierre	3	12	12 "	90 00			
St. François de Montmagny and Railway Station St. Françoise and Trois Pistoles	A. Jean M. Bérubé	11/2 72	18 6	12 "	120 00 173 00			
St. François Xavier de Viger and Viger.	J. B. Chouinard.	6	4	12	125 00			
Viger. St. Frederic and Tring Junction Station St. Gabriel Station and Ry. Station St. Gédéon and Railway Station	L. Toutant	3 3 1	$\frac{6}{12}$ $12&14$	12 "	175 00 100 00 145 72			
St. Geneviève de Batiscan and Ry. Station		4	12	12	125 00			
St. Geneviève de Batiscan and St. Stanislaus de Champlain	G. Déry	8	6	12 "	120 00			
St. George East and St. Prosper de Dorchester. St. Germain de Kamouraska, Rail-	J. Boily	$12\frac{1}{2}$	6	12 "	400 00			
way Station and Pointe Sèche	J. Potvin	21 & 4	12 & 6	12 11	90 00			
St. Gertrude and St. Joseph de Ni- colet St. Gervais and St. Lazare de Belle-	G. Lavigne	21/4	3	12	38 00			
chasse. St. Gervais and Railway Station St. Gilbert and Deschambault Stn St. Godfroy and Railway Station	A. Belanger H. Paquin J. Gagnon	$ \begin{array}{c} 6 \\ 5\frac{1}{2} \\ 5 \\ 3\frac{1}{2} \end{array} $	6 12 6 12	12 "	74 00 125 00 118 00 90 00			
Ste. Hélène de Chester and St. Norbert d'Arthabaska		91	6	12 "	300 00			
Ste Hélène de Kamouraska and Ry. Station \(\). Ste. Hénédine and Railway Station. St. Henri de Levis and Ry. Station. St. Henri, Levis and St. Lambert	G. Caron J. Corriveau F. X. Ferland	1997 1971 1921	18 24 24	12 "	52 50 73 32 100 00			
de Levis St. Henri Station and Ry. Station St. Hilaire and Railway Station St. Irénée and St. Irénée les Bains.	J. A. Bourget O. Vallières H. Cyr G. Girard	10 100 yds. 1	6 18 12 12	12 "	200 00 105 00 20 80 57 10			
St. Irénée les Bains and Steamer Landing	G. Girard	1	13		24 60			
St. Isidore de Dorchester and Railway Station. St. Jacques and Railway Station. St. Jean Chrysostôme and St. Ro-	H. Guay J. A. Charest	$\begin{array}{c} 6 \\ 2\frac{1}{2} \end{array}$	6 12	12 months	139 00 75 00			
muald d'Etchemin. St. Jean de Dieu and Trois Pistoles St. Jean l'Evangeliste and Ry. Stn. St. Jean Port Joli and Ry. Station. St. Joachim de Montmorency and	J. Carrier A. Morency J. Nadeau J. Pelletier	3 13 1 1 ₂	12	12 "	95 00 375 00 64 00 147 00			
St. Tite des Caps. St. Joseph d'Alma and Ry. Station St. Joseph de Beauce and Ry. Stn. do do St. Leandre and Tessierville St. Léonard d'Aston and Ry. Stn. St. Léonard de Portneuf & Ry. Stn.	L. Filion J. Tremblay T. Nolet A. Lessard J. Bérubé J. Hébert L. Lesage	$\begin{array}{c} 7\\ 9\\ \frac{\frac{1}{2}}{2}\\ 11\\ 600 \text{ yds.} \\ 1\frac{1}{2} \end{array}$	7 24 30 3 12	12 " 12 " 12 " 15 " 16 " 16 " 17 " 17 " 17 " 17 " 17 " 17	468 00 251 85 67 50 120 40 202 12 50 00 70 00			
St. Louis de Ha Ha and St. Louis Church Station	Témisconata Railway Co	3		12 "	150 00 64 40			

APPENDIX B-Continued.

Name of Route.	Name of	nce in es.	No. of Trips per Week.	Period.	Amount.
Name of Itoute.	Contractor.	Distance Miles.	No. o per	1 eriod.	Amount.
	J. Côté	$\begin{array}{c} 2\\17\frac{3}{4}\\17\frac{3}{4}\\11\\8\end{array}$	$\begin{array}{c c} & 6 \\ 6 \end{array}$	12 months 9 " (to Dec. 31, '08). 3 " from " 12 "	\$ cts. 225 00 236 25 78 75 250 00 159 34
St. Malachie and St. Lazare Buckland St. Malachie and Standon St. Marie Beauce and Railway Stn. St. Marie de Brandford and Ry. Stn St. Mathieu and Railway Station St. Maurice and Railway Station St. Maxime aud Scott Junction St. Michel de Bellechasse and R. S. St. Modeste and Railway Station St. Moise and Railway Station St. Moise Station and Railway Stn St. Monique de Nicolet and Ry. Stn St. Narcisse and Railway Station. St. Nérée and St. Raphael East St. Nicolas and Railway Station	J. Gregoire E. Boudreault A. Théberge F. Thibodeau F. Morin J. Martineau J. Proulx C. St. Amand J. Michaud V. Proyencher	$\begin{bmatrix} 8 \\ 13 \\ \frac{1}{3} \\ 4 \\ 3 \\ 1 \\ 1 \\ 1 \\ \frac{1}{2} \\ 2 \\ \frac{1}{3} \\ 2 \\ \frac{1}{3} \\ 3 \\ \frac{2}{3} \\ \frac{1}{3} \\ 6 \\ 2 \\ \frac{3}{4} \\ \frac{1}{3} \\ 1$	$\begin{bmatrix} 6 \\ 24 \\ 6 \\ 6 \\ 6 \\ 6 \\ 12 & 18 \\ 6 \\ 6 \\ 6 \\ 6 \\ 12 \\ 12 \\ 12 \\ 6 \\ \end{bmatrix}$	12 " 12 " 12 " 12 " 12 " 12 " 12 " 12 "	125 00 46 00 195 00 150 00 148 00
St. Neolas and St. Nicolas Est St. Norbert d'Arthabaska and Stanfold	E. Juneau N. Arseneau M. S. Pelletier J. Chamberland. J. B. Bernier J. Lebel	200 ft. 4	6 12 6 18 14	12 " 12 " 12 " 12 " 12 " 12 " 12 " 12 "	145 00 142 50
Montmagny St. Pierre les Becquets and Ste. Sophie de Levrard St. Pierre Montmagny and Ry. Stn. St. Raphael Est and Railway Stn do do do St. Raymond and Railway Station. St. Remi de Tingwick and Warwick St. Roch de Quebec and Stadacona. St. Romuald d'Etchenin & Ry. Stn. St. Rosaire and Railway Station. Ste. Rose de Watford and Lac au	A. Godbout. E. Gallibois C. Angers. J. Beland O. Matte. J. B. Lambert. E. Beaudoin	$\begin{array}{c c} & 13 \\ & 1\frac{1}{2}\frac{5}{2}\frac{4}{4}\frac{1}{2} \\ & 6\frac{4}{2}\frac{1}{4}\frac{1}{2} \\ & 14\frac{1}{2}\frac{1}{2} \\ & 1 \\ & 5 \end{array}$	$egin{array}{c} 18 \\ 12 \\ 12 \\ 25 \\ 6 \\ 6 \\ 12 \\ \end{array}$	12 " (to Sept. 30, '08) 6 " from " 12 " (12 " 12 " 12 " 12 " 12 " 12 " 1	50 00 182 42 400 00 75 00
Vase Post Road Ste. Rose du Dégélé and Ry. Stn St. Samuel de Horton and Ry. Stn. St. Samuel Station and Railway Stn	J. Lamontagne A. Soucy D. Bergeron J. Rodrique	7	12	12 "	130 00 90 00 248 00 24 00
St. Sauveur de Quebec and Sans Bruit	L. Guignard S. Boutin L. Proteau P. Marceau	3	12 12	12 " (to Dec. 31, '08) 3 " from " 12 "	90 00 78 00 12 06 60 00
St. Severin de Beaurivage and Tring Junction Station. St. Simeon and Tadousac St. Simeon de Rimouski and Rail	H. Lachance D. Savard	$\begin{array}{c} 5\frac{1}{2} \\ 25\frac{1}{2} \end{array}$	6 4 & 3	12 "	180 00 900 00
way Station	E. Caron F. Faucher	192 yds.	12 6 12 12	12 "	95 00 240 00 40 00 42 50

APPENDIX B-Continued.

Name of Route.	Name of Contractor.	Distance in Miles.	No. of Trips per Week.	Period.	Amount.
St. Tite and Railway Station		1 3	12	12 months	\$ cts. 80 00
St. Valère de Bulstrode and Rivière Noire Station. St. Valier and Railway Station	N. Dureault E. Chabot	$\frac{4\frac{1}{2}}{3}$	$\begin{array}{c} 6 \\ 12 \end{array}$	12 "	115 00 100 00
St. Victor de Tring and Railway Station St. Wenceslas and Railway Station Sayabee and Railway Station Go do Go Sellarville and Mail Catching Post. Shannon and St. Gabriel Station. Shenley East and Railway Station Shegawake and Railway Station Shegawake and Railway Station. South Dudswell and Weethury	R. Plante T. Frechette. L. Joubert G. Garon N. Henri H. Sellars J. Griffin J. Blais L. Hnard	1 3 15 15 15 15 15 15 15 15 15 15 15 15 15	12 12 12 18 18&24 6 1 6 12	12 "	50 00 125 00 75 00 8 65 96 35 80 60 13 00 305 00 180 00
South Dudswell and Westbury Basin Station South Ham and Weedon Station South Quebec and Railway Station. Stanfold and Railway Station Stoneham and Tewkesbury Sybil Cove and Steamer Landing Tadousac and Steamer Landing Thetford Mines and Railway Stn Thetford Mines West and Railway	J. Lepitre J. Camire P. Bernier N. Lecourse G. Falardeau A. Lorrain H. Marquis	7 5	2	12 "	100 00 243 00 83 32 72 00 65 00 1 00 103 95 302 40
Station. Thetford Mines West and Railway Station. Thibaudeau and Railway Station. Touffe de Pin and Catching Post Tring Junction and Railway Station. Trois Pistoles and Railway Station. Trois Pistoles Est and Railway Station. Trois Rivières and Valmont Trois Saumons and Railway Station Valcartier and Railway Station. do do Van Bruysel and Railway Station Verret and Mail Catching Post Village des Aulnaies and Railway Village des Aulnaies and Railway	J. G. Routhier. A. Couture. N. Mathieu. E. Laguenx. T. Paradis. H. French. H. Sigman. F. Caron. J. McBain. R. Goodfellow. F. Faure. J. Verret, Jr.	500 yds. 500 yds. 5 400 ft. $\frac{1}{4}$ 100 yds. 15 $\frac{2}{6\frac{1}{2}}$ 100 ft. 600 ft.	6 6	1 " from March 1, '08 12 "	50 00 172 00 20 80 90 00 127 15
Village des Aulnaies and Railway Station Villeroi and Railway Station Vilneroi and Railway Station Walker's Cutting and Railway Station Warwick and Railway Station Weedon Station and Railway Station Weedon Station and Railway Station Transfer of Mails at Levis Transfer of mails at Matapedia Transfer of mails at Nichmond Station and Station and Station of S	A. Jalbert. E. F. Roy L. Dessureault. E. C. Labrecque A. Cantin J. H. Bourget J. D'Amour J. E. D'Anjou P. Healy E. F. Roy L. Langlois F. N. Piché	188 yds. 200 yds. 225 yds.	12 13 12		48 21 185 79 15 00 173 88 32 00 36 00 45 71 30 00 608 00 192 00 192 00 15 00 9 53 3 25 9 00
_	Less amount	withdraw	n from	Total Guarantee Fund	$ \begin{array}{c ccccccccccccccccccccccccccccccccccc$

APPENDIX B—Continued.

MONTREAL POSTAL DIVISION.

Details of all payments for Mail Transportation in Montreal Postal Division, made within the Fiscal Year ended March 31, 1909.

Name of Route.	Name of Contractor.	Distance in Miles.	No. of Trips per Week.	Period.	Amount.
					\$ ets.
Abbotsford and Pauline		3	3	12 months	68 00
Abbotsford and Papineau d'Abbots- ford	A. Rainville	3	6	12 "	100 00
Abbotsford and Railway Station Abenakis Springs and St. François		2	12	12 "	72 00
Abercorn and East Pinnacle	M. P. Galer	$\frac{2\frac{1}{2}}{3\frac{1}{2}}$	18	12 "	300 00 94 00
Abercorn and Railway Station Acton Vale and Railway Stations		34	12	12 "	80 00
C. P. & G. T	J. Bousquet	$\frac{1}{7}$	18	12 "	75 00 134 16
Adamsville and Railway Station Ahuntsic and Point Viau	D. Larivée A. Primeau	34075	12 12	12 "	89 00 60 00
Aird, Clarenceville and Miranda	M. L. Burwort	4-7-6	4	1 " 10 days (to May 10, '08)	15 38
do do	do	4	6	10 21 dys.(fromMay 10, '08)	244 78
Allan's Corners and Railway Stn Alva and Sutton	P. Barr	1 31	12 3	12 "	80 00 78 00
Anderson's Corners and Dewittville. Ange Gardien and Railway Station.	H. B. Coulter	4	3 12	12 "	100 00
Angeline and St. Alphonse de Granby		6 4	6	**	114 58
do do Arundel and Crystal Falls	D. Fortin	4 7	6 3	1 ii from ii	10 42 150 00
Arundel and Railway Station	W. Thomson	$1\frac{1}{2}$	6	12 "	93 60
Arundel and Rouge Valley		$5\frac{1}{2}$	2	12 " 20 days (to May	75 00
do do	J. E. Rousseau			20, '08)	8 25
Ascot Corner and Railway Station.	E. L. Darche	1	24	12 " 21, '08)	51 75 110 00
Ascot Corner and Westbury Athelstan and Railway Station	S. E. Lothrop W. Saunders	$\frac{4}{1\frac{1}{8}}$	3 6	12 "	48 00
do do	do	118	12	12, '08 4 19 days (to Dec.	14 67
do do	J. H. Eno	11	6	31, 308)	30 65 37 50
Avoca and Pointe aux Chêne Ayer's Cliff and Kingscroft		$\begin{bmatrix} 7 \\ 6 \end{bmatrix}$	3	12 "	100 00 3 84
do do		6	6	11 months, 16 days (from Apr. 14, '08)	192 30
Ayer's Cliff and Railway Station	A. E. Hurd	18	12&18		67 50
Baie d'Urfe and Railway Station	A. Vallee	. 94	12	Season 1908	20 00
Baldwin's Mills and Corliss	W. K. Baldwin.	3	6	12 months	100 00
Barbue de St. Cesaire and St. Cesaire		4	3	8 " 26 days (from July 6, '08)	55 23
Bas de Ste. Rose and Ste. Rose	F. Gascon	4	2	12 "	50 00

APPENDIX B—Continued.

		ii	dips ek.		
Name of Route.	Name of Contractor.	Distance Miles.	No. of Trips per Week.	Period.	Amount.
					\$ cts.
Bas du Sault and Sault au Recollet. Bayonne and Ste. Elizabeth Beaconsfield and Railway Station	O. David F. X. Joly C. Legault	$\frac{3}{3\frac{1}{2}}$ 100 yds.		12 months	80 00 145 00
Beauharnois and Melocheville Beauharnois and Railway Station	D. Brunet	3		12 "	25 00 140 00 125 00
Beaurepaire and Railway Station. Beaver and Railway Station. do do Bedford and Mystic. Bedford and Railway Station Beebe Plain and Railway Station. Beith and Trout River Station. Belisle's Mills and Railway Station. Bellerive and Valleyfield. Beleeil Station and Railway Station.	M. Hamilton I. Deschamps E. Rapin	7 ⁵ 150 ft. 18 acres.	12	12 " Season 1908 6 months(to Sept. 30, '08) 6 " from " 6 " (to Sept. 30, '08). 12 " 12 " 12 " 12 " 13 " 12 days (to July	179 00 50 00 15 00 15 06 62 50 40 00 75 06 303 00 35 00 98 00
	A. Charbonneau.		30	12, 08) 8 " 19 days (from	18 3
Belœil Village and St. Hilaire Stn. do do Belœil Village and St. Marc	F. Ledue N. Auclair L. Collette	1 11 9	12 18 12	July 12, '08) 4 " (to July 31, '08) 8 " from " 4 " 15dys.(fromNov.	37 99 65 (H 133 33
Berauger and Dunham Berthier and Berthier Junction Berthier and Railway Station Berthier and St. Ignace Berthier and Sorel Berthier and Sorel Berthier Junction and Ternetville Bethany and Roxton Falls Birchton and Railway Station Birchton and Sand Hill Bishop's Crossing and Brookbury Bissonnette and Railway Station Bue Bounets and Railway Station Bois Blanc and Railway Station Boisbriand. Woodlands and Rail	S. Cook F. X. Piche do P. Moreau F. Crepeau L. Brissette. W. Lancaster. R. Bridgette R. E. Labaree. J. H. Leonard. E. Brouillette. M. Dore E. Lafreniere.	$\begin{array}{c} 4 \\ 2\frac{1}{2} \\ 2\frac{1}{2} \\ 3\frac{1}{2} \\ 5\frac{1}{2} \\ 5\frac{1}{2} \\ 1 \\ 7\frac{1}{2} \\ 1 \text{ acre} \\ \frac{1}{2} \end{array}$	7 w 12s 6 3 12 3 6	16, 08)	177 00 70 00 13 00 126 40 130 00 617 85 75 00 100 00 75 00 93 60 245 00 12 00 26 25 31 25
way Station Bois de Filion and Rosemere Bolduc's Siding and Ry. Station Bolton Forest and Eastman Bolton Glen and Knowlton do do Bonseel, Carmel and Ry. Station Bondville and Foster	P. Picard. M. Chapleau W. Watson A. Dingman M. H. Hunt. E. E. Cousins C. Boisvert W. M. Hillhouse	6 4 2 4 4 3½ & 3½ 4	3 3 6&12	12 " (from July 1, '08)" 9 " (from July 1, '08)" 12 " (to Sept. 30, '08). 6 " fron: " 12 "	130 00 40 00 18 75 50 00 70 20 100 00 225 00 187 48
Bord à Plouffe and Bord à Plouffe Ouest Bordeaux and Railway Station Bordeaux and St. Dorothée Bordeaux and Sault au Recollets Botraux and Ormstown Boutchiville and Railway Station. Boulevard St. Paul and St. Paul Boulogne and St. Eugène Bourlamaque and Railway Station. Bourlamaque and Railway Station. Bournival and St. Barnabé Bout de l'Isle and Maisonneuve	O. Lavoie. G. Picard R. Seers A. Prevost O. Bergevin A. Bemeur A. Daoust L. Carpentier J. Camire M. Grenier Montreal Ter	133 yds, 133 yds, 4 ¹ / ₂ 30 acres 3	24 12 12 2 24 12 6 12 3	12 "	50 00 53 32 479 00 296 82 42 06 96 00 80 00 114 99 12 00 75 00
Boynton and Brown's Hill	minal Ry. Co., J. E. Lavers	11	12 3 3	12 "	500_00 75_00 95_00

APPENDIX B—Continued.

Name of Route.	Name of Contractor.	Distance in miles.	No. of Trips per Week.	Period.	Amount.
Boynton and Railway Station Bown and Robinson Brigham and Farnham Centre Brigham and Railway Station Britannia Mills and Ry. Station Britonville and Hazel Land. Britonville and Morin Flats	A. Monast N. Guilbert J. Pollock T. Pollock	$\frac{2\frac{1}{3}}{3\frac{1}{2}}$	12 3 6 12 12 2 3	12 months	. 118 00 100 00 71 99 25 00 34 32
Brodeur and St. Cesaire Brome and Railway Station Brome and Rurkey Hill Brome Centre and West Brome Brompton and Bromptonville Bromptonville and Cote St. Joseph. Bromptonville and Ry. Station Brosseau Station and Ry. Station. Brownsburg and Mount Maple. Brownsburg and Roussillon	J. Viens. O. Lachambre G. Pettes . E. Devlin H. Addison	5 5 4 5 400 yds. 10 acres 31 11	3 6 3 6 3 12 12 12 4	12 "	. 109 55 75 00 250 00 80 00 114 93 99 00 45 00
do do Brownsburg and Staynerville Bulwer and Railway Station	P. Lalonde	1\frac{1}{4} 3\frac{1}{2} 30 yds.	4 & 6 6 12	Sept. 20, '08) 6 " and 10 days (fro Sept. 20, '08) 6 " and 20 days (fro Sept. 11, '08). 12 "	20 20 50 13 69 20
Cabane Ronde and Ry. Station Cairnside and Railway Station Call's Mills and West Brome Calumet and Railway Station Canterbury and Scott's Town Capelton and Eustis Capelton and Railway Station Cap St. Martin and Village Belan-	W. J. Cairns	$\begin{array}{c} 2\frac{1}{2}\\ 2\frac{1}{2}\\ 100 \text{ yds.} \\ 5\\ 2\frac{1}{4}\\ 550 \text{ yds.} \end{array}$	6 6 6 24 3 12 24	12 " 12 " 12 " 12 " 12 " 12 " 12 " 12 "	95 00 60 00 60 00 120 00 153 00
ger Carillon and Lachute Carillon and Monolea Carillon, Point Fortune and Ry. Stn do do Carillon and St- Andrews Carlin's Corners and Pine Hill. Cartier and Emard. Cartier and Valleyfield Cascades Point and Vaudreuil Stn.	A. Pages. M. Campeau T. Allard O. Desjardins A. Larocque M. Campeau T. Carlin C. Daoust	$ \begin{array}{c c} 1 \\ 10\frac{1}{2} \\ 2 \\ 1 \end{array} $	$ \begin{array}{c} 12 \\ 6 \\ 2 \\ 11 & 6 \\ 11 & 6 \\ 6 \\ 1 \\ 2 \\ 2 \end{array} $		52 00 148 50 45 00 90 60 39 00
Caughnawaga and Adirondack Jct. Caragnol and Como Caxton and St. Barnabe. Cazaville and Dupuis Corners	tigny N. A. Giasson N. Castonguay C. Garceau F. Dupuis	$5\frac{1}{2}$ 3 $5\frac{1}{2}$ $1\frac{1}{4}$	12 · 6 3 3 3	12 "	70 00 37 50 90 41
Cazaville and Maybank	J. McGibbon. J. T. Dupuis. A. Poirier A. Allard. P. Metivier. G. Masson O. Seguin R. C. Cairns A. Lauzon	214 412 3 14 14 14 1 142 9	12 18 18 18 6 24 2 6	Oct. 15, '08) 12 "	60 00 116 00 148 00 70 00 100 00 137 50 144 00 80 00 195 00
teuil	A. Desparois	1.1	3 18	12 "	. 46 00 170 00

APPENDIX B—Continued.

Name of Route.	Name of Contractor.	Distance in Miles.	Number of Trips per Week.	Period.	Amount.
Cherry River and Magog	D. Gelinas I. Gosselin. M. J. Ladd. J. Meade A. Huot C. G. Johnson H. A. Channell M. W. Leehy H. Laberge N. Castonguay M. Chipman	12 234 112 11 11 20 112 11 3	6 3 12 18 3 & 6 3 6 3 12 6 6 12 6 12 12	12 months	\$ cts. 132 30 30 00 60 00 31 00 112 49 142 62 50 00 315 00 85 00 48 00 45 00 219 00 37 50 28 26
do do Compton and Martinville Compton and Railway Station Contreceur and Railway Station Cookshire and Flanders. Cookshire and Flanders.	C. Demers U. St. Jean A. J. Harvey	$ \begin{array}{c c} 1 \\ 6 \\ 1\frac{1}{2} \\ 7 \text{ acres.} \\ 4\frac{1}{2} \\ 10 \end{array} $	24 3	8 " and 13 days (from July 18, '08)	63 91 180 00 46 95 160 00 65 00 174 00
Cookshire and Island Brook	J. Bouchard J. C. Gordon M. George A. Dumesnil E. Gauthier E. Meilleur	$\begin{bmatrix} \frac{1}{2} \\ 2 \\ 6 \\ 2 \\ 6\frac{3}{4} \\ 1\frac{1}{4} \\ 4 \end{bmatrix}$	30 & 36 2 6 2 24 25 6 & 12 3	12 " ' ' ' ' ' ' ' ' ' ' ' ' ' ' ' ' ' '	116 59 30 00 70 00 76 00 186 00 195 00 232 20 25 00
Côte St. Emmanuel & Pont Chateau Côte St. Louis and Villeray Côte St. Thérèse and Railway Stn. Covey Hill and Vicars Cowansville and Railway Station do	O. Besner D. Lanoix N. Lanctot M. V. Orr R. Curley P. E. Hauver	5 5 5 5 5 5 5 5 5 5 5 5 5 5 5 5 5 5 5	6 6 3 6 12 6 24 24 24	6 " (to Sept. 30, '08) 6 " from do 12 "	112 00 137 00 35 00 108 00 40 00 109 54 12 00 132 00 65 00
Crabtree Mills and Railway Station Crossbury and Robinson	Sons	3 3	12 2 2	12 "	49 00 30 00 10 00
Dalesville and Louisa	J. Graham W. Watchorn.	6 6 5	6 6 2	6 " (to Sept. 30, '08) 6 " from " 12 "	84 00 84 00 52 00
Dalhousie Stn. and Railway Stn	W. Gagne	11	2	12 "	110 00
Dalling and Valcourt Danby and St. Christine Dauville and St. George de Windsor D'Argenson & St. Francois de Sales Davidsons Hill and South Durham Dell and Scotstown	T. Cartin. F. Grise. L. Roy. A. Maisonneuve. J. Proulx.	120 yds. 81 41 112 4 73	24 3 6 6 3 3 3	12 " 12 " 12 " 12 " 12 " 12 " 12 " 12 "	130 00 165 00 200 00 390 00 100 00 124 00 112 00

APPENDIX B—Continued.

do. Outvinuod.								
Name of Route.	Name of Contractor.	Distance in Miles.	No. of Trip per Week	Period.	Amount.			
Drummondville and Railway Stndo Drummondville & St. Bonaventure. Drummondville and Wickham Falls Duncan Station and Railway Stn Dundee and Railway Station Dundee Centre and St. Agnes Stn.	J. U. Provost H. A. Channell J. Holiday N. Breault B. R. Balddwin A. Vadnais M. Descary do N. Paré S. Palin I. Simoneau J. Côté P. H. Blanchette do do P. Paul J. Tyo T. Rowley	5 acres 114 124 24 24 24 24 25 3 3 2 2 2 2 3 3 3 3 3 3 3 3 3 3 3 3	31 & 38	12 "	49 58 75 00 100 60 65 00 60 00 12 00 150 00 16 66 40 00 300 00 100 00 50 00 143 10 325 00 78 00 20 00			
Dunham, Stanbridge Station and Upper Bed ord			6 6	12 "	526 00 300 00 75 00			
Eastman and Railway Stn., O.M Eastman Junction & Railway Stn Eastman and St. Etienne de Boltor East Angus and Linda East Angus and Railway Station East Bolton, Bolton Centre and	P. DeCelles D. B. Hall J. A. Planche.	5 113	6 3	12 "	540 00 150 06 50 00			
Channell	do J. Bailey. M. A. Pollender W. E. Hall J. A. Laverdière H. H. Winslow J. P. Jones J. O. Messier E. Morrisette J. Ponton J. Kennedy J. Posourdy J. E. Brousseau P. Landry J. Barriere W. J. Frazer H. A. Tilson E. C. Inglis	$\begin{array}{c} 8_{\frac{3}{4}}^{3} \\ 2_{\frac{1}{2}}^{\frac{1}{2}} \\ 6_{\frac{3}{4}}^{\frac{3}{4}} \\ 1 \\ 1 \\ 1_{\frac{1}{2}} \\ 250 \text{ ft.} \\ 6 \\ 5 \\ 5 \\ 200 \text{ rods} \\ 6 \\ 6 \\ 2_{\frac{1}{2}} \\ \frac{1}{8} \end{array}$	6 6 6 12 4 2 2 60 6 2 6 6 24	12 " 12 " 12 " 13 months. 12 months. 12 " 19 " to Dec. 31, 1908 3 " from " 12 " 12 " 12 " 12 " 13 " 14 " 15 " 16 " 17 days from May 25, 1908.	35 50 288 22 147 11 255 00 140 00 55 00 120 00 25 00 18 75 70 00 145 00 18 (0 200 00 48 00 128 50 40 00			
Franklin Centre and Hemmingford Franklin Centre and Huntingdon Franklin Centre and Starnesboro Frelighsburgh and North Pinnacle. Frelighsburgh and St. Armand Stn. Frelighsburgh and Railway Station Frost Village and Waterloo	G. M. Martin G. Hawes S. Shea. F. X. Robert E. Chevalier W. L. Sager	$ \begin{array}{c c} 16\frac{3}{4} \\ 20\frac{1}{2} \\ 6\frac{1}{2} \\ 16 \\ \frac{1}{4} \end{array} $	6 6 6 6 6 12	12 n 12 n 12 n 12 n	375 00			

APPENDIX B-Continued.

DETAIL of all payments for Mail Transportation in Montreal Postal Division, &c.-Centinued.

de.—c (niinueu.								
Name of Route.	Name of Contractor.	Distances in Miles.	No. of trips per week.		Period.	Amount.		
-								
Fulford and Laroche	H. Booth	1 5	12	12 "	ths	\$ cts. 74 00 60 00		
Galson and Gould	M. Morrison	51	2 & 3	12 "		55 00		
	Ecceminant	o acres.	24	12 .		10 00		
Gasparine and Holton.	F. Delage	31	0	12 "		34 00 75 00		
trenoa and St. Hermas	the Crordon	3\frac{3}{2}		12 "		0.00		
Georgeville and Magog	I. Merrill.	51		12				
Georgeville and Smith's Mills	L. C. Stowell	12		12 "		400 00		
Georgeville and Whart	D. D. Bullock	100 yds.	12		1905	15 00 32 00		
Geraldine and Stockwell	J. Jackson	3½ 70 vds.	2 12	12 mon	ths	24 (0)		
Glen Sutton and Railway Station	S. Conrser	10 102.	12	12 "		100 00		
Glen Sutton and Railway Station . Glen Iver and Sherbrooke	J. McIver	- 1 - 1 - 1 - 2	6	12 "		175 00		
Golden Bay and Railway Station. Gore and Railway Station. Gould and North Hill.	H. Hawk.	125 ft.	6	1 "	from Mar. 1, '08.	1 66 7 25		
Gore and Railway Station	F. W. Burrill	3	12	12 "	to June 30, 190s.	16 25		
do do	nn nn	4.5	4	9 .,				
Gould and Red Mountain	A. G. McKav	5	0	3	from and 17 days to			
					July 17, 1708	17 77		
do do	do	5	12	8 4	and 14 days from	63 34		
Gould and Scotstown	A. Morrison	7 <u>1</u>	6	6 "	July 17, 1908 and 11 days to			
do do	do	71	12	5	Oct. 11, 1908 and 20 days from	180 70		
C 14 C 4 D .!! C	T. MaT.com	1	12	12 "	Oct. 11, 190s	273 13 60 00		
Graham and Railway Station	W. Graham	12 acres.	12	12 .		60 00		
Granboro and Granby	P. Goyette	$12\frac{1}{2}$	3 & 6	12 "		115 10		
Gould Station and Railway Station Graham and Railway Station Granboro and Granby	T. A. Lynch	- 3	. 19	12 "		200 00		
Granby and Ste. Cecile de Melton Granby and Shefford Mountain	G W Williams	93 64	6	12 "		115 00		
Grand Bernier and St. Jean	E. Moreau	31	3	12		75 00		
Grand Chicot and St. Eustache	S. Legault	1	2	12 "	aud 25 days from	60 00		
Grande Freniere and St. Benoit	U. S. Amand	6	6	9 "	and 25 days from June 6, 1908	189 67		
Grande Ligne and Ste. Blaise	J. Perron	1	12			90.00		
Grandmere and Ste. Flore	B. Lampron	4	6	12 "		148 00 50 00		
Greenlay and Windsor Mills Station	S Caillian Sr	99 <u>\$</u>		12 "				
Grenville and Harrington East Grenville and Railway Station Hallerton and Hemmingford Halls Stream and Hereford	L. Champagne	2	12&18	3 12		145 46		
Hallerton and Hemmingford	W. Kenney	43	3	12		75 00		
Halls Stream and Hereford	W. J. Ellis	5-2	20			104 56 5× 54		
Halls Stream and Railway Station Hardwood Flat and Red inson	J. Heath	30 rods. 33	18	12		60 60		
Hardwood Mills and Windsor Mills	E. Desaulniers.	5	3		from Aug. I. US.	60 (ii)		
Harwood and Vandreuil Station	L. Daoust	2	6	8 "		75 (0)		
Harrington and Rivington	D. McIntosh	5		19 11		75 00 200 00		
Hatley and Massawippe Station Hatton and Ogilvie's Corner	I. D. Hunter	31	6	12	to Sept. 30. '08			
Helena and White's Station	H. J. Donnelly	4	6	6 "	("	72 (9)		
do do	H. A. Donnelly.	4	6	6 11	(from	20 00		
Helena and White's Station do do Hemmingford and Roxham Hemmingford and Railway Station	A. Tennyson	В,	3	12 "		61 45		
Hemmingford and Railway Station	G. M. Martin	2	6 6			46 95 200 00		
			18	12		147 (0)		
Henryville and Railway Station High Forest and Sawyerville	R. J. McRae	4	3	12		GH Oct		
High Water and Railway Station.	C. Gilman	D acres	12	6 -	from Oct. 1, 08)			
Holton and St. Clothilde Honoreville and St. Cesaire	F. Dextras H. Neven	3	6 3	12 12		90 00 75 00		

APPENDIX B-Continued.

Name of Route.	Name of Contractor.	Distance in Miles.	No. of Trips per Week.	Periods. A	mount.				
Howard Valley and Morin Flats Howick and St. Chrysostome Huberdeau and Railway Station Hudson and Railway Station Hudson, Hudson Heights and Rail-	H. Gamelin J. Plouffe A. Vipond	4 91 8 acres	24 & 12	12 "	\$ ets. 50 00 563 06 50 00 60 00				
way Station. Huntingdon and Rv. Station, G.T. Huntingdon and Kelvin Grove. Huntingdon and St. Anicet. Huntingdon and Railway Station,	J. W. Mullan J. E. Taylor D.A. Macfarlane Z. Richer	3 & 1 32 13	24 24 6 6	12 "	86 34 166 64 100 00 399 00				
X. Y. C	F. Allard	1/3	6 & 12	12	162 28				
Iberville and Railway Stations Iberville Junction and Ry. Station.	A. Courteois U. Laurion	1374	36 12		187 50 21 77				
Iron Hill and West Shefford Island Brook and New Mexico Isle aux Noix and St. Valentin Isle Bizard and Railway Station Isle Perrot and Ste. Anne de Belle-	A. W. Beard H. McNaughton W. Hetier I. Boileau	614 412 3 312		12 "	200 00 59 60 102 00 300 00				
Vue	X. Monpetit	51	9	12	184 00				
Jetté and La Visitation Jognes and St. Pie Johnville and Railway Station Joliette and Railway Station do do do do do do Joliette and Ste. Melanie Joliette and St. Paul d'Industrie Joliette and Street Letter Boxes	D. Fontaine A. Lindsay. A. Tremblay. J. Desormiers. A. Tremblay G. Perreault A. Perreault	1 5	6 3 12 24 12 12 12 12 6 6 18	12 " (to July 31, '08) 8 " (from ") 12 "	183 00 75 00 48 00 150 00 125 00 84 00 83 33 347 00 60 00 150 00				
Katevale and Magog	C. G. Tremblay. D. McLennan	6 8 <u>1</u>	6 3	12 " 11 dys. to May 11, 08	190 00 14 64				
do do	C. Morrison	81/2	3	10 - 20 dys from May 11, '08	194 33				
Kierskoski and St. Charles Railway Station Kilbourne Siding and Ry. Station	C. Charron	5	3	10 " from June 1, '08	83 33				
Kilbourne Siding and Ry. Station. Kildare and St. Beatrix Killowen and St. Hermas Kingsbury and Melbourne Ridge do do Kingsbury and New Rockland Kingsbury and Railway Station Knowlton and Railway Station Knowlton and Sutton Junction Knowlton and West Bolton Knowlton Landing & South Belton Knowlton Landing and Wharf	neau. A. Dalphond. D. Lalande. E. Migneault. R. Crouch. R. Crack. J. M. Robinson G. G. Maciarlane S. P. Stone. H. G. Lane.	1-3:5:5:22	3 6 6 12 18 & 24 6 3 6	6	14 58 384 64 222 00 75 00 112 50 98 00 45 00 153 66 281 70 65 00 270 00 30 00				
La Baie and Nicolet La Baie and Pierreville La Baie Shawenegan and Ry. Stn	D. Martel D. Thibodeau	9 9 114	6	12 months	129 00 213 36 130 00				

APPENDIX B-Continued.

DETAIL of all payments for Mail Transportation in Montreal Postal Division, &c .- Continued.

Name of Route.	Name of Contractor.	Distance in Miles.	No. of Trips per Week.	Period.	Amount.
					S cts.
La Baronie and Railway Station	J. E. Wessier.	. 1	€	5 mos, and 17 days from	
				Oct. 15, 1908	46 19
La Bataille and L'Acadie Station Laberge and Primeauville	J. B. Primeau.	$\frac{41}{27}$	6 3	12 " and 10 days to	250 00
			3	Oct. 10. 1908	29 16
	L. Prud'homme.	53		5 " and 21 days from Oct. 10, 1998	31 25
L'Acadie and Railway Station Lac Bellemare and Shawenegan	F. Bourgeois	16 acres.	12	12 " 12 " 12 " Part of Season 1908	90 00 300 00
La Chapelle and Railway Station.	N. Bouvrette	3	6	12 "	100 00
Lac Charlehois and Lac Leroux	A. Gregoire	11	0	I all to of coason lever	6 25
Lac Charlebois and Lac Masson Lachenaie and Terrebonnedo do do	P. Gauthier	ā	6	Season 1908	75 00
do do	L. Angustin	11/2 11/2	6	6 months to Sept. 50, '09 6 " from	67 50 67 50
Lachine Station and Street Letter					01 00
Boxes. Lachine Rapids and Railway Stn	Z. Rousseau			12 "	724 31
			Ь	12 "	100 00
Railway Station. Lachute and Lachute Mills Lachute and Lakefield Lachute and Railway Station.	W. E. Boves	12	1.0	12 "	30 00
Lachute and Lachute Mills	J. Quesnel	1	13	12 0	175 00
Lachute and Lakefield	R. Evans	9	3		125 00
Lachute and Sh eweshury	G. B. Robinson	15 141	3	12 "	72 00 156 00
Lachute and Sh.ewesbury Lac Manitou and Railway Station	D. Lavert	20 acres.	6	12 "	50 00
Lac Manitou South and Railway Stn	A. Lallier	4	6	Season 1905	80 00
Lac Marois and Shawbridge Lac Masson, Lac Charlebois and St.	C. St. Amour	6		do	80 00
Emile de M	L. Poudrier	15	4-6	12 months	281 66
Emile de M Lac Masson and Railway Station	W. Lacasse	41/2	6	12 "	120 00
Lac Mercier and Railway Station. Lac Nantel and Railway Station	J. Dufour	50 yds.	6	12 "	30 00
Lac Tremblant and Railway Station	A. Robert	100 yds.		12 " Season 1908.	32 00
Lac Tremblant and Railway Station Lacolle and Odelltown Lacolle Station and Railway Station	W. J. McCrea	201 201 311	3	12 months	65 00
Lacolle Station and Railway Station	J. C. Boudreault	300 yds.			45 (0)
La Guerre and Carrs Crossing Lake Aylmer and Winslow South	J. Duheme	5	6	12 " and 16 days from	350 (0)
Lake Ayliner and While South	L. Dergeron	7	-	5 " and 16 days from Sept. 15, 1908.	35 53
Lake Megantic and Railway Station Lake Megantic and Railway Station	L. Beauchesne	1	18	12 "	145 00
Lake Megantic and Railway Station	J. Bérubé	300 yds.	12	12 "	62 (0)
Lake Megantic Station and Mail Car	S Kerr	21		12 "	100 00 50 00
Lakefield and North Gore	H. Beaudin	2	3	12 "	50 00
Landreville, Ormstown and Railway					
Station	W. J. Cleland	4- <u>5</u> 6	24-18	12	272 72 75 (ii)
Lanoraie and Railway Station L'Annonciation and L'Ascension	J. Lacroix	12		12	332 80
La Patrie and Notre Dame des Bois	J. St. James	63	6		200 (*)
La Patrie and Scotstown			12		350 00
La Plaine and Railway Station	J. Lambert	3 1 5 <u>3</u>	1 12		12 00 72 00
La Plaine and Railway Station Laprairie and Railway Station	J. Brisson	KSF	12	12	193 64
La Presentation and St. Hyacinthe.	L. Desmarais.	6	6	12	300 00
La Presentation and Salvail. L'Artifice and St. Chrysostome	J. Audette	11			41 66
L'Assomption and Railway Station	S. Renaud	$5\frac{1}{2}$	6	12	150 00
$((\hat{\tau}, \hat{N}_*))$	H. Thouin	1	24		150 (w)
L'Assomption and St. Sulpice. La Trappe and Oka. Laurel and Lost River.	J. Giard	5		12	195 (10)
Laurel and Lost River	M. Fauteux	3½ 6	6-19	12 "	125 00
Lawrence and Ruisseau St. George.	L. J. A. Robill'rd	9	3	7 to Oct. 3, 1005	25 00
do do	H. Durand	2	3	7 to Oct. 3, 1008 5 fr m d	25 00
24—A6					

APPENDIX B—Continued.

000000000								
Name of Route.	Name of Contractor.	Distance in Miles.	No. of Trips per Week.	Period.	Amount.			
Laurentides and Railway Station Lavaltrie and Railway Station Lavaltrie Station and Railway Stat. Lawrenceville and Railway Station. Lawrenceville and Rochelle Leadville and Mansonville Lennoxville and Milby. Lennoxville and Railway Station C.P. & G.T Lennoxville and Railway Station C.P. & B.M Lennoxville and Spring Road Leopold and Morin Flats L'Epiphanie and Ry. Stations. L'Epiphanie and St. Roch Les Dalles and St. Jacques Les Erables and Sabrevois.	A. Perreault. J. E. Lasalle. P. Hamel. M. Guilmain. W. S. Brown. E. Burton. W. H. Abbott. do W. J. Parnell. J. Riddell. A. Gagné. C. Perrault.	8 acres. 8 8 40 yds. 12 4 10 34 6 4 34	12 6 12 12 3 3 6 12 2 2 12 6 6 6 6	12 months	175 00 18 00 38 00 160 00 155 00 150 00 . 60 00 . 144 00 . 65 64 . 60 00 . 240 00 . 250 00 . 156 48			
Les Hurons and Rivière des Hurons. Longueuil and Railway Station Longue Pointe and Ry. Station Lost River and Weir. Louiseville and Nancy Louiseville and Railway Station Louiseville and St. Paulin Louiseville and St. Ursule	A. Trudeau J. Chevalier A. Larose R. Caron P. Lefebvre A. Paille	$\begin{bmatrix} 2\frac{1}{2} \\ \frac{3}{2} \\ 10 \\ 6 \\ 16 \text{ acres.} \\ 15 \\ 5\frac{1}{2} \end{bmatrix}$	6 24 12 3 2 19&36 6 6	Nov. 16, '08). 2 " (from Feb. 1, '06 12 " " " " " " " " " " " " " " " " " " "	31 25 125 00 250 00 130 00 50 00 202 63 230 00			
McLeod's Crossing and Ry. Station. McNeil's Crossing and Ry. Station. Mabel and Ogdensburgh. Mabel and Staynerville. Macdonald College and Ry. Station. Magog and Railway Station. Maisonneuve and Montreal. Malmaison and Notre Dame de Stanbridge. Malmaison and Railway Station. Malvina and Railway Station.	O. W. McNeil F. Lahaie do J. Robertson Greene & Sloan. J. B. Desrochers	5 acres. 21/2 3 3 4 4 4 7 32 3 7 acres.	6 3 3 3 36 12 18 6 12 6	12 " and 12 days(from Oct. 20, '08) 12 " 12 " 12 " 12 " 12 " 12 " 12 " 12 " 12 " 12 " 12 " 13 " 14 " 15 " 16 " 17 " (from Sept. 1, '08)	8 85 105 00 45 00 90 00 100 00 900 00 900 00			
Mandeville and St. Gabriel de Brandon Mansonville and Railway Station. Mansonville and Vale Perkins. Mansonville Station and Ry. Station Maple Leaf and Sawyerville. Marieville and Railway Station. Mar'ington and Stanstead Junction Mascouche and Mascouche Rapids. Mascouche and Railway Station. Melbourne and Richmond. Melbourne and Upper Melbourne. Menard's Corners and St. Jean. Menardville and Railway Station. Milan and Railway Station. Milan and Valracine. Milan and Whitwick Mile End and St. Jean de la Croix. Milette and Railway Station. Mille Isles and St. Jerome Minton and North Hatley.	A. Bussière S. H. Botterill. G. W. Jewett. C. Gilman C. H. Loveland. A. M. Hubert W. H. Gay. J. Carmichael. J. Briere. S. Cross. W. Davis E. Granger. C. Lamoureux. J. D. Morrison. B. Michaud. M. N. McDonald M. A. Campeau. M. A. Murray. W. Elliott	15 ⁴ 9 5 3 143 yds. 12	18 12 13 3 6 12 6 2 6	12 "	$\begin{array}{c ccccccccccccccccccccccccccccccccccc$			

APPENDIX B-Continued.

DETAIL of all payments for Mail Transportation in Montreal Postal Division, &c.—Continued.

Mirabel and St. Hermas Station M. Desrosie Mitchell Station and Ry. Station Mongenais, Ste. Justine and Railway Station	ers 1 3 & 1	No. of Trips per Week.		eriod.	Amount.
Mitchell Station and Ry. Station. J. Beaulieu. Mongenais, Ste. Justine and Rail-	3 &		12 months		
Mitchell Station and Ry. Station. J. Beaulieu. Mongenais, Ste. Justine and Rail-	3 &		12 months		0 .4
way Station S. Lanthier] 1		12 "		\$ ets. 64 60 40 00
Montcalm and Railway Station Montalm and Rawdon Montfort and Railway Station Montreal and Bonaventure Station Montreal Receiving House and	6	12 6 8. 12	12 " 12 " 12 "		$\begin{array}{c} 234\ 00 \\ 151\ 06 \\ 200\ 00 \\ 36\ 00 \\ 1,204\ 61 \end{array}$
Street Letter Boxes Can. Transfe Montreal Letter Carriers' Service Montreal S	treet			•••••	15,599 60
Montreal—Transfer of mails at Bon-			12 "		4,000 00
aventure Depot	k Ry4 beau. 2	24	12 "		$\begin{array}{c} 600 \ 00 \\ 625 \ 00 \\ 5,151 \ 00 \\ 720 \ 00 \\ \end{array}$
Montreal—Amas Delivery J. H. Galar	neau3	6	12 months		549 15 75 00
Montreal and Rosemount			1 " an	d 12 days (to May 12, '08)	
Montreal Post Office Transfer Can. Trans.				d 19 days from May 12, '08	536 22 101 50
Montreal, Mile End and St. Laurent L. Lamoure Montreal and St. Laurent do	eux 6-12 6	6-3			800 00 400 00
Montreal and St. Leonard de Port Maurice. A. Desautel Montreal and Station B. Can. Trans. Montreal and Station C. W. Heelan. Montreal and Youville. J. Richard . Montreal South and Railway Stn. Montreal West and Railway Station Mentreal West and Upper Kensing-	s 8 Co 5 nette. co 230 yd	6 3 0 12 24	12 "	8	275 00 1,875 00 1,878 00 182 00 80 00 40 00 100 00
ton	14 acre 6 acre 1 20 yd. 20 yd. 5 acre	12 13 6 6	55 trips 6 mos. (from 12 most) (to 6 most) (to 12 most	om Oct. 1, '08). o Sept. 30, '08). om "	75 00 68 75 15 00 48 00 10 00 10 00 60 00 98 54
Moulin St. Croix and St. Calixte de Kilkenny	14 acre 2 5 acre	2 & 3 s 11 6 s 12	12 " 12 "	om Sept. 1, '08)	97 50 59 70 81 25 29 16
Napierville and Stottville P. Bourgeoi		12		19 dys.(toJuly 9, '08)	65-86
		12	8 11 an	d 22 dys. (from July 10, '08)	54 41
New Erin and Railway Station J. Walsh New Glasgow and Railway Station. F. Langlais. North Georgetown and Railway Station B. A. Bloss North Hatley and Reed's Crossing. J. H. Turne North Stanbridge and Railway Stn. do do do 24—A6½	om 12 er 12 acre	3188 W 12 8 12	12 " 12 " 12 " 12 " 12 " 3 " (to	June 30, '08).	60 00 71 06 60 00 200 00 40 00 23 50 70 50

APPENDIX B-Continued.

Name of Route.	Name of Contractor.	Distance in Miles.	No. of Trips per Week.	Period.	Amount.
					\$ cts.
No.th Stukeley and Railway Stn North Sutton and West Brome	J. Marchessault. M. E. Darbe	$1\frac{1}{3}$	12 3	12 months	125 00 65 00
Norton Creek, St. Remi and Rail- way Station	D. Tremblay	$9\frac{1}{2}$	24	12 "	450 00
Notre Dame de l'Esperance and Ste. Julie.	N. William	5	2	12 "	50 00
Notre Dame de la Mercie and Ste. Lucie de D Notre Dame de Stanbridge and	C. Creneau	10	3	12 "	160 00
Railway Station	L. Belisle	3	6	9 " and 23 dys. (from June 8, '08)	81 31
Noyau and Railway Station	A. A. Derick	1	12	12 "	156 48
Paquette and Railway Station do do Pare Laval and Railway Station Pearceton and Stanbridge East	A. Beauchemin. D. Vanier	13 13 50 yds.	6 6 12 &18	6 " (to Sept. 30, '08). 6 " from " 12 "	50 00 44 50 65 27
Railway Station Petit Bois and St. Lambert. Petite Cote Ste. Rose and Ste. Rose Petite Mascouche and Railway Stn. Peveril and St. Justine Station. Pielmost and Railway Station. Pielmost and Pierreville Mills. Pierreville and Pierreville Mills. Pierreville and Railway Station. Pierreville and Railway Station. Pierreville and St. Zepherin. Pincourt and Terrebonne. Piopolis and Echo Vale Ry. Station Pointe à Calumet and St. Joseph du Lac. Pointe an Chêne and Ry. Station. Pointe an Chêne and Ry. Station. Pointe an Trembles and Rivière des Prairies.	A. Barber J. A. Deschenes. D. Labelle E. Gagnon D. Menard F. Cadorette P. Charbonneau. L. C. Gauthier. A. Gill D. Chassé A. Gauthier P. Goupil & W. Dorval V. Labelle A. Mathews F. Roy, jr	3 100 ft. 2½ 2½ 2½ 500 yds. 13 4 8 8 2 33 yds. 6¼	2 & 3 12 6 12 12 7 12 6 2 6 12 6 6 12 6 6 6 12 7 12 6 6 6 6 6 6 6 6 6 6 6 6 6	12 " " " " " " " " " " " " " " " " " " "	80 00 30 61 36 00 100 00 190 00 100 00 233 32 208 58 475 00 48 00 75 00 30 00
Pointe Claire and Railway Station. Point du Jour and St. Thomas d'Aquin	A. Chabot J. Seguin	18s&12w 3½ 7 25 acres. 2 9 acres. 5	2 1 12 6 18	12 "	90 00 45 00 52 00 40 00 84 00 115 00 150 00
Pont Mousseau and St. Rock l'A-chigan Pratte and Windsor Mills	A. Brien F. Gagnon	$\frac{3_{4}^{3}}{10}$		1 (from Mar 11, '09)	\$ 08 392 00
Racine and Railway Station. Racine and South Ely. Rang de Dusseau and Railway Stn do do Rang Portage and St. Didace. Rawdon and St. Theodore. Renaud and Petite Rivière. Repentigny and St. Paul l'Ermite. Riceburg and Railway Station. Rigaud and Railway Station Rigaud and St. Redempteur. Rigaud and Val des Eboules.	N. Darby. A. Goyette. H. Duquette C. Coutu G. Mason. T. Renaud J. Larose M. C. Chrysler J. Charlebois A. Quesnel	355 355 355 14 35 14 35 64	6 2 3 6 6 6 6 24 6	12 " (to June 30, '08). 9 " from " 12 " 9 " (from July 1, '08) 5 " 17 d. f. Oct. 15, '08 12 " 12 " 12 " 11 " (from May 1, '08)	$\begin{array}{c} 37 50 \\ 75 00 \\ 372 57 \\ 27 71 \\ 94 66 \\ 40 00 \\ 100 00 \\ 198 30 \\ \end{array}$

APPENDIX B-Continued.

DETAIL of all payments for Mail Transportation in Montreal Postal Division, &c.—Continued.

Name of Route.	Name of Contractor.	Distance in miles.	No. of Trips per Week.		Period,	Amount.
						\$ c.
Rivière Baulé and Ste. Famille Stn Rivière des Feves and St. Urbain.	Z. Bergevin	5 2		12 moi 12 m	iths	60 00 85 00
Rock Forest and Suffield	J. Gladu H. J. Wayland. J. Simpson E. U. Gariepy. E. E. Bean.	210 10 10 10 10 10 10 10 10 10 10 10 10 1	$\begin{array}{c} 12 \\ 6 \\ 6 \\ 3 \end{array}$	9 " 3 " 12 "	(from Dec. 31, '08) (to Dec. 31, '08) from "	41 66 75 00 30 42 10 14 91 00 75 00
Rocque Brume and St. Lazare Rolland and Railway Station Rosemere and Hailway Station Roxton East and Roxton Falls Rougemont Station and Ry. Station Roxton Falls and Acton Ry. Stn Roxton Falls and Railway Station	J. O. Proteau A. Labelle E. Dalpé	200 yds. 5 3 4 6	12 12 6 6 6	12 " 6 " 12 " 12 " 12 " 12 "	(to Sept. 30, '08.	15 00 25 00 180 00 50 00 300 00
Roxton Falls and Railway Station. Roxton Pond and Granby Station. Ruisseau Plat and St. Didace Russelltown and Chrysostome	E. Lussier E. Trudelle	7 1 1 1 1 1 1 1 1 1 1 1 1 1 1 1 1 1 1 1	6 2	12 " 12 " 9 " 12 "	(from July 1, 08).	40 00 300 00 75 00 80 00
St. Adèle and Railway Station	J. L. Aubert	$1\frac{1}{2}$	12&18	12 "		140 00
St. Adolphe de Howard and St. Agathe des Monts	C. Corbeil N. Meunier	7 2034	6s-3w 24	12 " 12 "		200 00 325 63
Ste. Agathe des Monts and St. Agricole. Ste. Agathe des Monts and Ste.	M. Piehé	15	2	12 "		200 00
St. Aimé and Railway Station St. Alexander and Railway Station St. Alexander and Railway Station St. Alexis des Monts and St. Paulin Ste. Angele de Monnoir and R. Str Ste. Anne de Bellevue and Ry. Str Ste. Anne des Sorel and Sorel	G. Grenner. E. Danis J. Gagnon F. Lambert. J. E. Boulais. A. Lavigne F. X. Gaudette C. Baron.	1 1	12	12 " 12 " 12 " 12 " 12 " 12 " 12 " 12 "		352 48 68 00 150 00 240 00 60 00 93 90 75 00 85 00
St. Barbe and St. Stanislaus de Kostka. St. Barnabé and Railway Station. St. Barnabé and Yamachiche St. Barthélémi and Railway Stn. St. Barthélémi Stn. and Ry. Stn. St. Bazile le Grand and Ry. Stn.	A. Raymond C. Langelier I. Pelletier T. Julien M. Lemarbre E. Lalumière	12 miles.	12 6 18	12 " 12 " 12 " 12 " 12 " 12 " 12 "		$\begin{array}{c} 120 \ 00 \\ 30 \ 00 \\ 312 \ 00 \\ 127 \ 48 \\ 25 \ 00 \\ 50 \ 00 \\ \end{array}$
St. Bonaventure and St. François du Lac	A. Lachapelle M. Bourgeois P. Saurette W. McCormiek. A. Hebert	12 12 13 1 1 6	6 6 12 12 7	3 " 9 " 12 " 12 " 12 " 1	(to June 30, '08). from "	$\begin{array}{c} 94 \ 50 \\ 283 \ 50 \\ 150 \ 00 \\ 20 \ 00 \\ 175 \ 00 \\ \end{array}$
St. Calixte de Kilkenny and St. Lin Station. Ste. Cécile de Whitton and Ry. Stn. Ste. Cécile Stn. and Railway Stn St. Césaire and Railway Station St. Césaire and Rougemont	G. Therrien J. Belleau F. Leblond E. A. Robidoux. do	10½ 4 150 yds.	12 12 12	12 m 12 m 12 m 12 m 12 m		$\begin{array}{c} 346 \ 00 \\ 60 \ 00 \\ 20 \ 00 \\ 40 \ 00 \\ 140 \ 00 \end{array}$
St. Charles, St. Hilaire Station and St. Denis. St. Charles and St. Marc.	H. Audette E. Fontaine	10-6	12-6 12	12 "	15 days (to Nov.	600 00 86 25
St. Charles de Montealm and St. Theodoredo do St. Cleophas and Railway Station	L. Cadieux E. Rivet	5 5 3	2 2 12	8 " 1 " 12 "	15, '08) (to Feb. 28, '09) from	50 00 6 25 66 00

APPENDIX B-Continued.

Name of Route.	Name of Contractor.	Distance in Miles.	No. of Trips per Week.	1	Period.	Amount.
						\$ cts.
St. Clet and Railway Station St. Clet and Ste. Marthe St. Columbian and St. Scholastique St. Côme and St. Emélie St. Constant and Railway Station St. Cuthbert and Railway Station St. Cyrille de Whitton and Ry. Stn. St. Cyrille de Whitton and Ry. Stn.	M. Besner. H. Campeau M. J. Phelan. G. Grignon E. Lougtin A. Lessard N. Adam F. Bourgeois	8 14 9 3 3 5 acres. 3 acres.	$\begin{bmatrix} & 6 \\ 6 \\ 6 \end{bmatrix}$	12 mor 12 " 12 " 12 " 12 " 12 " 12 " 12 " 12 "	nths.	90 00 240 00 405 00 279 00 100 00 200 00 20 00 120 00
St. Cyrille de Whitton and St. Joachim de C	A. Yergeau	$7\frac{1}{2}$	3	12 "		98 00
Lucien	D. Salois M. Choiniere	10	4 12	12 " 12 "		283 00 60 00
St. Damase de Brandon and St. Emelie de l'Energie	Ede Graudpré	15	6	12 "		350 00
St. Damien de Brandon and St. Gabriel de Brandon St. David and Yamaska East St. Denis and Contrecceur Ry. Stn.	J. Tellier, jr J. Langlais E. Fontaine	6 6 8‡	6 6 18	12 " 12 " 12 "		$\begin{array}{c} 147 \ 00 \\ 120 \ 00 \\ 470 \ 24 \end{array}$
St. Didace and St. Gabriel de BrandonSt. Dominique and St. Hyacinthe	L. Jacques R. Paradis	6 53	6 & 7	12 "		141 14 327 80
St. Dominique des Cedres and St. Dominique Station St. Dominique Stn. and Ry. Stn. St. Donat de Montcalm and Ste.	H. Constant A. Seguin	350 ft.	3 12	12 " 12 "	arrears	50 00 42 50
Lucie de Doncaster	C. Villeneuve	1 5	3W6S	12 "		513 00
St. Edmond de Berthier and St. Gabriel de Brandon St. Edouard and St. Michel de N	Remi Lauzon V. Poissant	$\frac{9}{4\frac{1}{2}}$	3 6	12 "	8 days (to July 8,	147 00 45 83
St. Edouard and Railway Station	I. Bombardier	11/4	12	8 11	'08 and arrears. 22 days (from	
St. Elie and Railway Station St. Elizabeth and Railway Station.	M. Garceau M. Jourdain	$\frac{4\frac{1}{2}}{10 \text{ acres.}}$	6 12	12 "	July 10, '08)	49 33 203 24 72 00
St. Elzear de Laval and St. Martin Junction	O. Ouimet	2	6	12 "		115 00
St. Emelie de l'Energie and St. Jean de Matha	A. Ducharnie	121	6	12 "		249 00
St. Emelie de l'Energie and St. Michel des Saints Ste. Emelie Junction and Ry. Stn. St. Esprit and Railway Station St. Etienne des Grés and Ry. Stn. St. Eugene de Gratham and Ry. Stn.	A. Robillard H. Duquette E. St. Onge	33 5 $1\frac{1}{2}$ $3\frac{1}{2}$		12 " 12 " 12 " 12 " 12 "		574 00 35 00 125 00 150 00 180 00
St. Eugene de Gratham and St.		8	6	9 "		223 50
Guillaume	F. Taillon				(to Dec. 31, '08).	
Guillaume Station	V. Labelle A. Paré N. Belanger A. Poirier G. Gravel	8 6 acres. 11 30 acres. 4 acres. 4 acres.	$\begin{bmatrix} 6 \\ 24 \\ 6 \\ 6 & 12 \\ 6 \\ 6 & 12 \\ 24 \end{bmatrix}$	3 11	(to June 30, '08) from do	70 00 96 00 300 00 150 84 6 25 26 48 200 00
Mathado do do St. François de Sales and Ry. Stn.	B Ducharme	8 8 8 150 vds	6 6 6 12	3 " 6 " 3 " 12 "	(to June 30, '0S) (to Dec. 31, '0S) from do	37 25 74 50 37 25 45 00
St. François de Sales and Ky. Stn. St. François de Brempton and Windsor Mills		4	6	12 "		150 00

APPENDIX B—Continued.

DETAIL of all payments for Mail Transportation in Montreal Postal Division, &c.—Continued.

Name of Route.	Name of Contractor.	Distance in Miles.	No. of Trips per Week.		Period.	Amount.
						S ets.
St. Gabriel de Brandon and Ry. Stn. St. Genevieve and Saraguaville St. Gerard de Yamaska and Ry. Stn. St. Germain de Grantham and Ry.	E. Beausoleil	$\begin{bmatrix} \frac{1}{2} \\ 3 \\ 2 \end{bmatrix}$	24 3 6	12 mc 12 m 12 " 12 "	onths	180 00 50 00 100 00
Station St. Guillaume and Ry. Station Ste. Hélène de Bagot and Ry. Stn. St. Henri de Montreal and Ry. Stn. St. Herbert and Railway Station St. Hermas and Railway Station St. Hermonegilde and Vilette St. Hilaire Station and Ry. Station. St. Hilaire Station and St. Jean	J. B. Breault A. David J. Lacombe C. Morin	30 yds. 12 4 3	12 12 12 42 7 6 3 42	12 " 12 " 12 " 12 " 12 " 12 " 12 " 12 "		72 00 100 00 30 00 233 32 65 00 118 75 74 00 116 64
Baptiste de Rouville	E. Lemonde	5	12	12 "		225 00
St. Hilaire Village and St. Hilaire Station	F. Leduc	34	12	8 11	(from Aug. 1,'08).	97 49
St. Hippolyte de Kilkenny and Shawbridge	A. Houle I. Phaneuf M. Cordean	C14-457-457-457-457-457	6 18 & 24 24 18 6 12 14	12 " 6 " 6 " 12 " 11 " 12 " 12 " 1	(to Sept. 30,'08) from do (from May 18,'08) and special trip	262 48 72 95 78 00 175 00 65 81 49 00 85 20
	M. Cordeau	101	18 6	12 " 12 "		120 00 50 00
Boxes. St. Ignace du Lac and St. Zenon St. Isidore and Railway Station St. Isidore Junction and Ry. Stn St. Jacques and St. Marie Station.	do I. Charette J. A. Gregoire F. Baillargeon G. Forest	12 12 100 ft. 12	12 1 & 2 18 12 12	12 11 12 11 12 11 12 11 12 11		206 00 157 13 108 00 28 00 487 50
St. Jacques le Mineur and St. Philippe St. Jacques Nord and Ry. Station. St. Janvier and Railway Station. St. Jean and Street Letter Boxes. St. Jean and Ry. Stns., C.V. & C.P. St. Jean and St. Luc. St. Jerome and Ry. Station, C.P. do G.N. St. Jerome Transfer of Mails be-	A. Duchene C. Pelletier	5 1 18 acres.	62	12 " 12 " 10 " 12 " 11 " 11 " 11 " 11 "	(from June 8, '08).	168 00 90 00 60 09 161 25 599 92 256 64 100 00 293 16
tween C. P. and C. N. R. do St. Jerome Junction and Ry. Stn St. Joachim de Berthier and Ry. Stn. St. Joachim de Shefford and Warden St. Joseph de Sorel and Sorel St. Jovite and Railway Station do do	ern Quebec Ry. E. Cadieux, C. Taillon J. Allard M. B. Bachand. F. Peloquin W. Desormeau A. Belec	1 1 1 1 1 1 1 1 1 1 1 1 1 1 1 1 1 1 1	12 12 12 6 6 12 12	2 " 1 " 7 " 12 " 12 " 12 " 12 " 2 "	(to Aug. 31, '08) (to Sept. 30, '08) (from Sept. 1, '08) (to Dec. 31 '08) from "	36 00 23 00 43 75 39 00 260 00 50 00 82 50 27 50
St. Jovite Station and Railway Station	I I ononno	83 yds.	6	2 "	(to June 30 '08)	5 00
St. Jovite Station and Railway Station. St. Jude and Railway Station Ste. Julienne and Railway Station. St. Justine de Newton and Rail	R. G. Brown F. X. Leblanc D. Ethier	83 yds. 5 ac. 1½	6 12 12	9 11 12 11 12 11	from "	15 00 50 06 147 14
Ste. Justine de Newton and Railway Station	S. Lanthier D. I. Davies	13	6 12	4 " 12 "	2 daysto Nov.14'08	26 75 36 00

APPENDIX B—Continued.

Name of Route.	Name of Contractor.	Distance in Miles.	No. of Trips per Week		Period.	Amount.
_						\$ cts.
St. Laurent and Street Letter Boxes St. Lazare and Railway Station	E. Themens I. Pilon	2 1±	$\begin{array}{c c} 2 \\ 18 \\ 12 \end{array}$	12 "	onths	$\begin{array}{c} 150 \ 00 \\ 210 \ 00 \\ 140 \ 00 \end{array}$
St. Ligouri and Railway Station St. Louis de Bonsecours and Rail-	T. Lapointe			10		
way Station	A. St. Martin	9 ac.	12		• • • • • • • • • • • • • • • • • • • •	40 00
way Station. St. Louis Station and Railway	H. Pinsonnault.		12	12 "		270 00
Station Ste. Madeleine and Railway Station St. Malo and Railway Station St. Marcel and Railway Station St. Marguerite Station and Rail-	A. Roy I. D. Rainville J. P. Perras G. Dumaine	110 yds. $\begin{bmatrix} 3\frac{1}{4} \\ 4 \end{bmatrix}$	12 18 6 6	12 " 12 " 12 " 12 "		35 00 90 00 95 00 199 48
way Station	H. Carlin	150 ft. 20 ac. 7 31	12 24 3 6	12 " 12 " 8 " 12 "	(from Aug. 1'0)	$\begin{array}{c} 12\ 00 \\ 115\ 52 \\ 93\ 33 \\ 125\ 00 \end{array}$
St. Michel de Rouville and Railway	C. Ostigney	70	12	12 "		80 00
St. Michel Station and Railway Station. St. Morigeau and Railway Station. St. Nazarre and Railway Station. St. Norbert and Railway Station do do St. Ours and Railway Station	O. Vertefeuilles.	200 ft. 2 3 & 2 3 3 21	6 6 7 & 12 12 12 12 18	12 " 12 " 12 " 1 " 11 " 12 "	(to April 30, '08) from "	30 00 130 00 162 30 14 41 158 59 112 48
St. Ours Lock and St. Ours St. Paul and Railway Station St. Paul l'Ermite and Railway	A. Proulx E. Latour	$1^{\frac{3}{4}}_{4}$	6 18	12 11	•••••	75 00 120 00
St. Paulin and Railway Station St. Philippe d'Argenteuil and Rail-	P. Giguere	10 ac. 1-2	24 12-6	12 "		150 00 150 00
way Station	E. Raymond	1	18 & 24	12 "		175 91
way Station Ste, Philomene and Railway Station St. Pie and Railway Station St. Pierre de Sorel and Sorel St. Placide and St. Scholastique. St. Polycarpe and Railway Station, St. Polycarpe Junction and Rail-	J. Laperle S. Salvail B. Groulx S. Daoust	$\begin{array}{c} 6 \text{ ae.} \\ 2\frac{5}{1} \\ 3\frac{1}{2} \\ 11\frac{1}{2} \\ 2 \end{array}$	18 6 12 2 6 24	12 " 12 " 12 " 12 " 12 " 12 "		$\begin{array}{c} 72\ 72 \\ 93\ 48 \\ 36\ 00 \\ 50\ 00 \\ 299\ 00 \\ 70\ 00 \end{array}$
way Station St. Robert and Railway Station St. Romain and Railway Station Ste. Rosalie and Railway Station Ste. Rose and Railway Station St. Sauveur and Railway Station	F. Brouillard H. Dupré A. Collette D. Vertefeuille. N. Charette	100 yds. 5 ac. 8	12 12 6 12 18 12	12 " 12 " 12 " 12 " 12 " 12 "		15 00 30 00 160 00 65 00 65 00 37 00
St. Scholastique and Railway Station	A. Cyr	18 ac.	24	12 "		80 00
tion. St. Sebastien and Venice St. Simon and Railway Station Ste. Sophie du Lac and Railway	A. Trahan T. Hunter J.A. Beauchamp	$ \begin{array}{c} 6\frac{1}{2} \\ 3\frac{1}{2} \\ 30 \text{ ac.} \end{array} $	12 2 12	12 " 12 " 12 "		445 00 ,50 00 135 00
Station	P. Traversy	5 ac.	12	12 "		61 07
way Station St. Telesphore and Railway Station. St. Théodosie and Vercheres St. Thérèse and Railway Station	A. Raymond E. Daoust W. Chagnon	5 ac. 14 6 8	12 12 6 29	12 " 12 " 12 " 12 "		$\begin{bmatrix} 40 & 00 \\ 140 & 00 \\ 160 & 00 \\ 180 & 00 \end{bmatrix}$

APPENDIX B-Continued.

	WC.—C07	uunucu.			
Name of Route.	Name of Contractor.	Distance in Miles.	No. of Trips per Week.	Period.	Amount.
					\$ ets.
St. Thomas de Joliette and Railway Station St. Timothée and Railway Station St. Urbain and Railway Station do do do	C. Lebeuf, jr	10 acres. 1‡ 4 4	12 18 6 12	12 months	133 48 8). 116 25
St. Victoire and Sorel.	A. Paulhus	9	6	Dec. 14, '08.	
St. Vincent de Paul and Railway Station. St. Zotique and Railway Station. Sabrevois and Railway Station. Savages Mills and Railway Station. Sawyerville and Railway Station. Scotch Weedon and Weedon Stn. Scotstown and Railway Station. Shawbridge and Railway Station. Shawenegan and Railway Station. do do do	A. M. White H. T. Tamlin H. H. Hunt D. T. McDonald R. B. Scott	5 acres.	18 6 12 & 18	12 "	100 00 75 00 70 00 91 47 78 00 75 00 95 00 3). 112 50
Shawenegan Falls and Railway Station, G.N.	T. Lambert	1 5	18	12 "	025 05
Shawenegan Falls and Railway Station, St. M. V	do	1 2	12	12 "	105.00
Shawenegan Junction and Railway				12 "	405 :0
Station. Sherbrooke, Railway Stns., Street Letter Boxes, &c Sherbrooke and Stoke Centre Sherbrooke Xmas Parcel Delivery	J. Malenfant	91	as req.	12 "	893 82 260 00
Sherrington and Railway Station.	(to pay) F. X. Tremblay.	$2\frac{1}{2}$	12	12 "	2 50 84 00
Sixteen Island Lake and Railway Station	T. Gandon	2 acres.	12	6 " (to Sept. 30, '0	8). 5 00
Station Slatington and Windsor North. Smith's Mills and Railway Station. Sorel and Railway Station, M. & S. do do do M. & S. do do do Q. & S. Sorel and Street Letter Boxes. South Roxton and Railway Station. South Stukely and Railway Station. Spring Hill and Railway Station. Spring Hill and Railway Station. Spring Hill and Railway Station. Stanbridge East and Railway Station. Stanstead and Railway Station. Stanstead Junction and Railway Stanstand	A. Houle P. Brouillard C. O. Jenkins. J. B. Cournoyer A. Thibodeau, jr J. B. Cournoyer A. Thibodeau, jr G. A. D. Savage W. R. Johnston D. M. McDonald C. Bourque R. Kidd H. A. Channell	75 yds. 250 yds. 9 43 rods.	12 24 24 12 12 18 12 6 12 6 12 25	12 "	63 00 111 10 111 10 8). 50 00 50 00 50 00 60 00 60 00 40 00 228 00 80 00 52 08
Station	N. Leclair	30 yds.	24 18 6 3	12 "	18 00 359 98
Stornoway and Tolstoi Strathmore and Railway Station Summerlea and Railway Station Sutton and Railway Station. Sutton and West Sutton. Sutton Junction and Railway Stn Sweetsburg and Railway Station do do	J. S. Bickford J. B. Strong A. W. Westover J. Powers	31 yds.	12 & 18 3 12 12	12 " and arrears 12 " and arrears 12 "	43 00 16 66 75 00 76 87 78 00 75 00 75 00 75 00 75 00 75 00 75 00

APPENDIX B—Continued.

Name of Route.	Name of Contractor.	Distance in Miles.	No. of Trips per Week.	Period.	Amount.
Terrebonne and Railway Station Tetraultville and Railway Terminal. Titus Station and Railway Station. Three Rivers and Railway Station. Three Rivers and Street Letters Boxes Three Rivers Station and Night Mail Train	T. Ward T. Chevalier	1 acre.	24 12 12 12 49 &55	12 "	\$ cts. 133 32 35 00 50 00 416 85 223 56 90 00
Valcourt and Railway Stationdo do do Valcourt and West Ely	H. Balthazer. N. Moffatt. E. Rapin. J. B. Laniel E. H. Dunham P. G. Valois. A. Malo. M. Turcotte E. Gauthier. L. Dulude N. Choquette Z. Bissette J. Marchand	7 34 19 acres. 3½ 1½ 3 acres. 5 acres. 12 acres. 12 acres. 12 acres. 15 acres.	12 12 12 24 6 12	3 " (to June 30, '08). 9 " from " 12 " 12 " 12 " 12 " 12 " 12 " 12 " 12	112 50 170 00 99 48 18 48 157 13 125 20 60 00 98 64 100 00 70 00 96 00 68 64 67 56 74 00
Warden and Railway Station	J. P. Heath F. E. Hotham C. M. Davis C. E. Pettes	50 yds.	12 24 12 6 12	12 "	30 00
West Shefford and Railway Station do White's Station and Railway Stn Wickham West and Railway Stn Windsor Mills and Railway Station Windsor Mills and Ry. Station G.T. do do O.M. Woodland and Railway Station	dry. A. Beaudry. M. Moriarty. F. Cormier. P. L. McCabe M. Pye.	100 ft. 5 acres. 400 ft. 400 ft.	12 12 6	3 " (to June 30, '08 9 " (from " 12 "	37 50 25 00 45 00 125 20 64 00 180 00
Yamashiche and Railway Station Yamaska and Railway Station Yamaska East and Ry. Station	A. B. Robidoux. A. Lasalle	6 acres. 10 acres.	18	12 "	45 00
Total Less amount with	al lrawn from Guara	ntee Fun			$ \begin{array}{c ccccccccccccccccccccccccccccccccccc$

APPENDIX B-Continued.

OTTAWA POSTAL DIVISION.

Detail of all payments for Mail Transportation in Ottawa Division, made within the Fiscal Year ended March 31, 1909.

Name of Route.	Name of Contractor.	Distance in Miles.	No. of Trips per Weck.	Period.	Amount.
Algonquin and Glenmore do do do Algonquin Park and Ry. St'n (G.T) Alice and Pembroke Allumette Island and Pembroke. Almonte and Clayton Almonte and McKinley. Almonte and Railway Station. do do Althorpe and Maberley. Angers and Cousineau. Angers and Railway Station. Apple Hill and Martintown Apple Hill and Martintown Apple Hill and Railway Station. Appleton and Carleton Place Archer and Bouck's Hill. Argentite and Railway Station. Arklan and Rosetta. Arnpriorand Railway Station (G.T) do do (C.P.)	R. Munhall. A. H. Dewar M. McLeod. A. J. McDonald O. Larocque H. Pilon J. Chamberland. A. Throop J. Chamberland. A. Throop S. H. Whitmore. C. J. Johns S. H. Whitmore. G. Bartlett. A. Stresman M. J. McGuire. J. B. Proctor T. Dutrisae. R. Cochran do W. J. Norris L. Campeau V. Moncion M. J. McMartin J. D. McDonald D. Grant E. Kilts J. Warren J. R. Morin T. Young J. J. Graee do A. J. Campbell. A. McNab T. Brydges W. T. Burrows, N. H. Conn H. A. Switzer N. Ouellette A. Wodtke. J. W. Hamilton W. Pruner M. Hanefee E. Alguire E. Warner	6 11 9 1 11 12 3 4 10 10 10 10 10 10 10 10 10 10 10 10 10	3 6 6 6 18 6 6 6 12 12 2 & 3 3 6 48 2 2 12 12 13 24 12 2 2 2 2 2 2 3 3 6 6 6 6 6 6 6 6 6 6 6	12 months 12 " 12 " 12 " 13 m.& 12 d. to July 12, 08 8 " 19 d. from " 3 " 13 d. to July 13 '08 8 " 18 d. from " 12 " 13 months 14 " from Dec. 1, '08 15 m. and extra trips 17 " 18 m. and extra trips 19 m. and extra trips 10 m. and extra trips 11 m. and extra trips 12 " 13 m. and extra trips 14 m. from Dec. 1, '08 15 m. and 27 d. from Oct. 16 m. and 27 d. from Oct. 17 m. and 27 d. from Oct. 18 m. and 27 d. from Oct. 19 months 10 months 11 months 12 " 12 months 12 months 12 months	31 20 140 00 318 09 195 00 464 33 25 00 450 00 100 00 0 27 156 00 70 00 185 28 75 00
Bainsville and Carry Hill	D. D. McCuaig. W. McFarlane J. Holly	3 5 1 3 & 9 40y	3 4	12 "	80 00 120 00 70 00 40 00 239 68

APPENDIX B—Continued.

			•		
Name of Route.	Name of Contractor.	Distance in Miles.	No. of Trips per Weck.	Period.	Amount.
Bassin du Lièvre and Ry. Station. Bayard and M. C. Post, C. P. Beachburg and Cobden Station do do do Bearbrook and Vars Bearn and Lorrainville Bell's Corners and Ottawa do do do Bell Mount and Otter Lake. Bell Rapids and Purdy Belmeade and Vernon Berwick and Glenpayne Berwick and Glenpayne Berwick and Railway Station Bishop's Mills and Prescott Bissett Creek and Railway Station Blackburn and Orleans Blackburn and Orleans Blackburn Almes and Ste. Rose de Lima. Black Donaldand Mount St. Patrick Black River Depot and Dumoine. Blakeney and Railway Station Blanche and Echo Beach Blue Sea Lake and Ry. Station C.P. Boileau and Vernet Boileau and Vernet. Bois Franc and Maniwaki Bonfield and Chiswick. Bonfield and Railway Station and Six Portages. Bouck's Hills and Froatburn Bowesville and Ry. Station C.P. Braeside and Railway Station C.P. Braeside and Railway Station and Six Portages. Bouck's Hills and Froatburn Bowesville and Ry. Station C.P. Braeside and Railway Station G.P. Braeside and Railway Station G.T. Brightside and Hopetown Brisson and Embrun Ry. Station Bristol Mines and Wyman Bristol Mines and Wyman Bristol Mines and Wyman Bristol Mines and Wyman Bristol Ridge and Caldwell Britannia Bay and Ry. Station, C.P. Brockville and Railway Transfers, G.T. & C.P.	R. Smith. J. B. Nault. J. B. Nault. J. B. Nault. J. E. Troche. J. E. Thacker G. E. Strong. F. Armstrong. L. Savard L. Savard L. W. Benn. G. A. Wilson J. J. Dagenais J. Hicks. J. D. McPhail J. W. Hutt. E. E. Slack A. J. Stewart A. Charlebois H. L. Forbes J. Moore R. A. Ralph R. F. Stewart A. Snalian F. A. Tétu H. Lagarde O. Charon H. Dufour B. Perron M. Cahill W. A. George J. R. Booth T. Vachon F. K. Nault A. Froats Gillies Bros. (Ltd) J. Leroux E. Kelly C. Campeau J. Therren M. Smith W. G. Craig P. Brisson J. Laird J. Ade S. A. W. Horner L. Wood L. Wood	$ \begin{array}{c} 36 \\ 36 \\ 36 \\ \frac{1}{2} & \frac{1}{4} & \frac{1}{2} \\ 14\frac{1}{2} & \frac{1}{2} \\ 10 \\ 10 \\ 12 \\ 8 \\ 4 \\ \frac{3\frac{1}{2}}{3} \\ \frac{1}{3} \\ \frac{1}{3} \\ 16 \\ 200 \text{yds.} \\ 3 \\ 16 \\ 200 \text{yds.} \\ 3 \\ 11\frac{2}{4} \\ \frac{1}{4} \\ 10 \\ 22 \\ \frac{9}{4} \\ 4 \\ 5 & 2 \\ 4 \\ 2 \\ \end{array} $	2 3 3 12 2 & 3 6 6 6 3 24 6	12 months 12	\$ cts. 40 000 62 60 62 60 87 50 87 50 87 50 87 50 12 91 192 000 195 00 197 50 312 00 75 00 75 00 75 00 75 00 125 01 197 50 197 5
Brockville and Street Letter Boxes, G.T. & C.P	do	20 yds.	asreq.	12 "	25 00

APPENDIX B-Continued.

Name of Route.	Name of Contractor.	Distance in Miles.	No. of Trips per Week.	Period.	Amount.
					\$ cts.
Prochaille and Street Tetter Pauce	,				0 000.
Brockville and Street Letter Boxes, G.T. & C.P	J. McKenny	33	12	12 months	150 00
Brodie and Glen Robertson	V. Roussin	5	6	11 and 26 days (from April 6, '08)	
Bromley and Douglas	A. W. Ross	23	3	7 (to Oct. 31, '08)	
Brownley and Douglas	M. Neville	$\frac{2\frac{3}{4}}{2\frac{3}{4}}$	3	7 " (to Oct. 31, '08) 5 " from Oct. 31, '08.	54 17 49 00
Brooke and Wermyss Brudwell and Killaloe Station do do	T. Hagerty	3 9 ₄	6	5 " (to Aug. 31, '08).	162 50
do do	W. A. George	93	6	7 " from ".	227 50
Brule Lake Station and Railway Station.	T F Ramot	150 vds	12	12 "	30 00
Bryson and Portage du Fort	J. Brownlee	8	- 6	12 "	120 00
Bryson and Railway Station	J. Brownlee	5		12 "	99 DO 80 00
Buchanan and Chalk River	I. J. Walker	10 8	1 3	12 " (Jan. 31, '09)	124 42
Buckingham and MayoBuckingham and Notre-Dame de la	o curing itum.				
Salette	N. Boisvenue	18	6s&3w	Part of season '08	181 77
Buckingham and Notre-Dame de la Salette.	G. Bothwell	18	6	do	350 45
Buckingham and Railway Station	C. W. Pearson	3	24	12 months	300 00
Budd's Mills and Golden Lake	J. W. Budd	$4\frac{1}{2}$	2	12 "	85 (H)
Burks Corners and North Nation Mills	J. Bricault	5	1 & 2	12 11	71 25
Burnstown and Renfrew	R. J. McGowan.	8		12 "	260 00
Rurritte Ranide and North Mon		l .	3	12	115 00
tague Calabogie and Railway Station Calabogie and White Caldwell and McKee	H. Thompson	7	2	12	
Calabogie and Railway Station	F. H. Baxter	$12\frac{\frac{1}{4}}{2}$	12	12 "	$ \begin{array}{cccccccccccccccccccccccccccccccccccc$
Caldwell and McKee	M. J. Stanton	125	6	12 "	
Caldwell's Mills and Railway	in or sounding.				
Caldwell's Mills and Railway Station. Caledonia Springs and Railway Station.	H. B. Gray	34	12	12	75 00
Station Springs and Kanway	I. Lalonde	350 yds.	24	12 · u · · · · · · · · · · · · · · · · ·	
Latedonia Springs and Ritchance	(10)	1.5		12 "	
Calumet Island and Dunraven Calumet Island and Railway Station		5 1 1 3		12 "	00 00
Calvin and Wilsons Spur	J. Wilson	250 yds.		12 "	
Calvin and Wilsons Spur Campbell's Bay and Railway Station. Campbell's Pay and Swith's Company	T F Monocon	40 yds.	24	12 "	50 00
Campbell's Bay and Smith's Corners	D. D. Smith	40 yus.	2	12 11	
Cambridge and Railway Station		FO 1	0	1.0	25 00
N. Y. & O Canaan and Sarsfield		50 yds. 3	6	12 "	
Cannamore and Chesterville	M. Robinson	11	6	12 "	300 00
Cannam and Sarsheid Cannamore and Chesterville. Cantley and Kirk's Ferry. Cautley and Lucerne. Cardinal and Railway Station, G. T.	M. Reid.	3		12 0	. 100 00
Cardinal and Railway Station G T	W Dillon	$\frac{16\frac{1}{2}}{4}$	14	12 "	4.00 FA
Cardinal and Shanley	J. N. G. Rylance	81		12 "	300 00
Carleton Place and McCreary	D. Sinelair	4 3	6 48	12 "	
do do	P. P. Salter	03 403(403)4	6	3 n (to June 30, '08).	19 50
Cardinal and Railway Station, G.T. Cardinal and Shanley Carleton Place and McCreary Carleton Place and Ry. Stn., C.P. do do do Carlsbad Springs and Ry. Station Carp and Huntley do Carp and Railway Station, G.T do Carsonby and North Gower	J. McFarlane	10	6	10 months	94 00 165 96
Carp and Huntley	W. H. Bleeks	$\frac{12}{4\frac{1}{2}}$	18	12 months	105 (9)
do	F. A. Boucher.	41/2	6	3 " from "	35 00
Carp and Railway Station, G.T	W. H. Bleeks	1 1	12 12	9 " (to Dec. 31, '08).	61 36 20 02
Carsonby and North Gower	B. Eastman	31	6	12 "	100 00
Carswell and Railway Station Cascades and Railway Station, C.P.	A. Stewart	500 yds.		12 u	50 00 156 00
Cascades and Railway Station, C.P.	S. E. Wilson	1	as req.	12	190 110

APPENDIX B—Continued.

Cashion Gien and Cornwall						
Cashion Gren and Cornwall T. LaPlante 12\frac{1}{4} 3 12 months 282 80	Name of Route.	of	Distance in Miles.	No. of Trips per Week.	Period.	Amount.
Combermere and Craigmont. J. P. O'Brien. 7 3 12 1 50 00 50 00 12 50 50 00 50 00 12 50 12	Castleford and Castleford Station. Castleford Station & Ry. Stn. (C.P.) Castleford Station & Ry. Stn. (C.P.) Cawood and Danford Lake. Cedar Hill Lake and Pakenham. Chalk River and Railway Station. Chapten and Waltham Station Charlon and Railway Station. Charlton and Railway Station. Charlton and Manes. Charlton and Manes. Charlton and Manes. Charlton and Manes. Charlton and Mayan. Chelsea and Old Chelsea. Chelsea and Railway Station (C.P.) Chemin Gouin and Nominingue. Cheneville and Duhamel. Cheneville and Papineauville Cheneville and Chrysler. Chesterville and Morrisburg. Chesterville and Railway Station. do do do (C.P.) Chichester and Nichaban. Christy's and Manion. Chute Leon and Lac des Ecorees. Clarence and Thurso Railway Stn. Clarence Creek and Orient. Clarence Creek and Vinette. Claybelt and Ry. Stn. (T. & N.O). Clayton and Galbraith. Clayton and Railway Station. Cobden and Virght. Clontarf and Cormae. Cobalt and Railway Station. Cobden and Railway Station. Cobden and Railway Station. Cobden and Railway Station. Cobden and Railway Station. Cocharnee and Craigmont. Combermere and Craigmont. Combermere and Craigmont. Combermere and Railway Station. Cornwall and Railway Station (C.P.) Cornwall and Railway Station (C.P.) Cornwall and Cornwall Island. Cornwall and Railway Station (C.P.)	T. LaPlante S. Lalonde. J. Leroux A. Lalonde. J. Ouimet. T. Mullin. do W.J. Humphries G. McLaren. G. Foster. J. Connery. T. Field. A. S. Maloney. M. J. Brown. C. H. Burnham. E. Thib. E. F. Manes. S. Harrison. E. Chartrand. J. Nelson. H. B. Prentiss. A. C. Miquelon. J. D. Larose. J. L. Lisette. D. J. Empey. R. McDonnell T. Flynn. G. W. Shenley. F. Dwyer. J. Dunn A. D. Chaplin. S. Pilon. W. Lavergne. E. Labonté. E. Vinette. P. A. Cochlin. W. Lavergne. E. Labonté. E. Vinette. P. A. Cochlin. W. J. Rintoul T. Clement. R. Millroy. J. J. Edwards. J. F. Presley. W. Jamieson. M. T. Bates. J. Ross. J. E. Thaeker. E. Fauqnier J. J. Colquhoun. J. P. O'Brien. J. Stubbs. J. C. Hudson. M. Nelan. L. Benedict. J. McFarlane. L. MeFarlane.	124	3 3 3 24 66 3 66 122 2 % 33 1 -2 66 66 66 66 66 66 66 66 66 66 66 66 66	11	282 80 45 83 220 00 40 00 240 00 33 38 114 98 190 00 60 00 127 04 105 00 50 00 590 00 204 50 1 166 225 00 120 00 120 00 150 00 204 50 1 166 00 75 00 120 00 120 00 120 00 120 00 120 00 120 00 150 00 120 00

APPENDIX B-Continued.

ac.—Convinueu,							
Name of Route.	Name of Contractor,	Distance in Miles,	No. of Trips per Week.	Period.	Amount.		
Cornwall and Street Letter Boxes do do do Cornwall Centre and Milleroches Cote St. Pierre and Lac Grosleau Couttsville and Thornloe. Cross Lake and Madawaska Crysler and Railway Stn.(N. Y. &O.) Culton and Douglas Cultlon and Douglas Culton and Railway Stn. (C.P.) do do Curran and Railway Station (C.P.) Curran and Railway Station (C.P.) Curran and Westminster Cushing and Little Rideau Cyrville and Ottawa. Dacre and Esmonde. Dacre and Esmonde. Dacre and Railway Station Dalkeith and Railway Station Dalkeith and Railway Station Dane and Larder Lake do do Dane and Railway Station. Danford Lake and Kazabazua Stn. Daniston and Ottawa D'Arcyville and Micaville Davidson and Railway Station(C.P.) Davis Mills and Pembroke. Deux Rivières and Halfway do Stn. (CP.) Diamond and Kinburn Diver and Railway Station (T.N.O.). Dixon and Wales do Dixon's Corners and Dundela Dodd Lake and Post Road Dominionville and Railway Station Doherty and Rutledge Douglas and Railway Station (G.T.) do do (C.P.) Doyle and Shunborough Duclos and Bast Oldfield Duclos and Wakefield Dunbar and Grantley	G. Brownrigg. J. W. Crawford. J. G. Gallinger P. Tyo. D. Seguin. T. Thwaites F. Coutts. W. Pilgrim G. Raeine P. Cull. D. N. McDonald E. J. Paquette. N. Lalonde. do J. Little, jr. A. Cyr. P. Curry J. Varrin J. Legree A. McLeod W. Gohr J. McLaughlin W. Gohr H. Heeney L. Proulx E. P. Kelly F. W. Burman R. E. Davis R. W. Sweezey T. Legge. J. McMillan R. J. Crouch G. Green. H. B. Bartle I. Dixon A. Boucher A. Seguin D. Doherty T. Enright. T. Neville M. Meers C. Diotte	34 44 24 24 24 35 5 36 18 9 4 4 18 18 10 6 35 ft. 8 10 yds. 12 12 14 13 14 14 14 14 15 16 16 16 16 16 16 16 16 16 16 16 16 16	12 12 12 3 3 3 6 6 1 24 2 12 12 12 12 12 12 12 12 12 12 12 12 1	4 " (to July 31, '08). 8 " from " 12 " " " 6 mos. from Oct. 7, '08 5 m. 25 dys. fr. Oct 7, '08. 12 mos 12 " 12 " 19 " to Dec. 31, '08 3 " fr. do 12 " 24 dys. from Mar. 8, '09 12 mos 12 " 11 m. & 11 ds. fr. Apl. 20'08 12 mor 12 " 12 " 2m. & 22 ds. to Nov. 22, '08 4 m. & 8 dys. fr. do 9 mos, frem July 1, '08 12 " 12 " 12 " 12 " 12 " 12 " 12 " 12 "	\$ cts. 189 75 37 50 75 00 150 00 68 00 68 00 12 50 75 00 174 00 70 00 146 25 74 75 150 00 83 59 200 00 249 00 18 75 150 00 30 50 20 174 50 20 66 67 157 50 20 60 18 75 150 00 30 00 18 75 150 00 30 00 18 75 150 00 30 00 18 75 150 00 30 00 18 75 150 00 30 00 18 75 150 00 30 00 18 75 150 00 30 00 18 75 150 00 30 00 18 75 150 00 30 00 18 75 150 00 19 00 10		
Duclos and Wakefield do Dunbar and Grantley Dunrobin and Railway Station. Dyer and Moose Creek Earlton and Hilliardton. do do	J. Smyth. F. McRae. A. T. Schelp. R. C. Kerr	20 & 25	3 3 2 2	12 " 12 " 12 " 12 " 12 " 14 " 15 " 15 " 16 " 17 m. & 5 ds. to Nov. 5, '08 4 m. & 25 ds. fr. Nov. 5, '08	433 73 50 00 45 00		
Earlton and Ry. Stu. (T. & N. O.) Easton's Corners and Ry. St. (C.P.) do Wolford Centre do do	A. E. Brasher D. Polley W. H. Gardiner M. Minish	3 5 5 5 5 5	2 2 2 12 2 12 12 12	and extra trips. 12 months. 12 " 9 " to Dec. 31, '08. 2 " to Feb. 28, '09. 1 " fr. do 12 " 12 " 12 " 12 " 12 "	102 00 180 00 175 00 58 50 13 00 6 50 110 00 100 00 50 00 96 00		

APPENDIX B-Continued.

			<u> </u>	
Name of Route.	Name of Contractor.	Distance in Miles.	No. of Trips per Week.	Period. Amount.
				\$ cts
Eganville and Perrault	M. Power	$6\frac{1}{2}$	1 & 2	10 months (from June 1,
Eganville and Railway Station, G.T.	J. Bulger	$1\frac{1}{2}$	12	12 "
do do C.P. Elk Lake and Earlton	B. P. Hartney	$\frac{1}{4}$	12	12 " 58 5
do do	R. C. Kerr	25	2	4 months 20 0
Elk Lake and Gowganda Elk Lake and Latchford	Upper Ontario	33	6 S.	3 " 42 0
	Steamboat Co.	50	3	6 " 5 days (to Nov. 15, '08) 340 8
Elk Lake and Railway Station	R. C. Kerr	33	6	1 4 days (from Feb.
Eluside and Railway Station		$3\frac{1}{2}$	6	12 11 125 0
Elm and Fifth Line Crossing Embrun and Longtinville	R. A. Carruthers L. Maheu	$3\frac{1}{2}$	3 6	$egin{array}{cccccccccccccccccccccccccccccccccccc$
Embrun and Ry. Stn., N. Y. & O Emmett and Killaloe Station	J. Bruyere	5 <u>1</u>	$\frac{24}{2}$	12 "
Englehart and Larder Lake	J. H. Brown	20^{2}	3	1 " 14 days (to May
do do	McLaughlin, Guilfoyle & Co.	20	3	3 " 17 days (to Aug.
Englehart and McDougall Chute	S. Gibson	66	3	31, '08) 225 0 15 days (to Apr. 15, '08) 16 4
Englehart and Ry. Stn., T. & N. O. Ettyville and Pendleton	E. McLeod	400 yds.	12&19	12 months
		$12\frac{1}{2}$	2	
Fabre and Ville Mariedo do do	D. Samson	$12\frac{1}{2}$	3	6 ii from ii 108 7
Fairfield East and Railway Station. Fallowfield, Richmond West and		16	3	12 " 35 0
Railway Station Farmers Union and Ry. Siding, C.P. Farm Point and Railway Station	J. Todd W A Lafaver	$7\frac{1}{3}$ -6	6 6	$\begin{bmatrix} 12 & " & & & & & \\ 12 & " & & & & & & \end{bmatrix}$
Farm Point and Railway Station	S. H. Cross	350 yds.	6	1 20 dys.(fromFeb.
Farran's Point and Osnabruck Centre	J. A. Cameron	6	6	12 " 190 0
Farran's Point and Ry. Stn., G. T Farrelton and Railway Stn., C. P	E. M. Farrell	312	12 12	$egin{array}{cccccccccccccccccccccccccccccccccccc$
Farrelton and Stagsburn	A. Cruikshank .	5	12	12 "
Ferme Neuve and Kapide de	a'	1	3	, , ,
Porignal. Feronia and Railway Stn., T. & N. O. Fieldville and Venosta	S. J. Daly	200 yds.	6	12 11 25 0
Fieldville and Venosta Finch and Goldfield	P. Mahoney J. McMahon	5\\\\\\\\\\\\\\\\\\\\\\\\\\\\\\\\\\\\\	2 3	12 " 35 0 12 " 65 0
Finch and Goldfield	D. G. McMillan.	1 3 1 3	12 24	12 " 90 0
Fitzrov Harbour and Galetta	S.R. Learmonth.	4	6	12
Fitzroy Harbour and Woodlawn Flower Station and Railway Stn	H. Weatherden.	10	$\frac{6}{12}$	$\begin{bmatrix} 12 & 11 & \dots & 303 & 0 \\ 12 & 11 & \dots & 25 & 0 \end{bmatrix}$
Fitzroy Harbour and Woodlawn Flower Station and Railway Stn Folger Station and Railway Station. Forest Lea and Pembroke.	A. T. Stewart	1 16 6	12 2	$\begin{bmatrix} 12 & 1 & & & & \\ 12 & 1 & & & & \\ \end{bmatrix}$
Fort Coulonge and Leclair	C. Germain	43	2	12 " 61 7
Fort Coulonge and Leclair. Fort Coulonge and Ry. Stn., C.P Fort William and Pembroke. Fort William and What	A. S. Maloney	22 ³	24 6	12 " 245 0
			12	Season 1908
Foymount and Railway Stn., G T. Foymount and Wolfe	H. Gorlitz	9	3	12 " 95 0
Franktown and Railway Station Fraser Ridge and Routhier	A. Duval	$\frac{1\frac{1}{2}}{5}$	12	12 " 150 0 10 " 27 dys.(from May
				5, '08)
Gagnon and McAuley's Siding	O. Gagnon	300 ft.	6	112

APPENDIX B-Continued.

Name of R ute.	Name of Contractor.	Distance in Miles.	No. of Trips per Week.	_	Period.	Amount.
						§ cts.
Galbraith and Middleville	S. W. Beswick	1	12 12 12	12 mor 2 '' 10 ''	(to May 30, '08) from "	60 00 9 88 49 59
		W.	1	12 "		300 00
Gillies Depot and Ry. Stn., T.&N.O. Glasgow Stn. and Ry. Stn., G.TGlen Brook and WilliamstownGlen Robertson and North Landerson and Morth Landerson and Street Company.	D. McCrimmon.	45	12 12 6	12 " 12 " 12 "		1 00 62 60 125 00
caster	Donald	245	6	12 "		428 10
Glen Robertson and Railway Stn Glen Smail and Prescott Glen View and Smiths Falls	vray E. Ellis Jr	100 yds.		12 " 12 " 12 "		115 00 117 00 80 00
Glen View and Smiths Falls Golden Lake and Railway Station Colden Lake and Zadow	J. C. Theer	1 5		12 "		94 00 85 00
Golden Lake and Zadow	M. Flynn	3	3	12 "		60 25
Gorman and Shamrock	E. Mercier	5 12	1 & 2	12 "		95 00 97 14
Gracefield and McBean	J. L. Childs	4 8	3 6	12 "		78 00 200 00
Gracefield and Point Comfort	C. Ross	2s. 1w.	13	8 "	and 29 dvs. (from	
Gramout and Namur	D. Desfosses	5	3	5 "	July 3, '08) and 14 dys. (from	260 60
Grant and Railway Station do do	A. Charlebois J. Pilon	3 3	6	3 11	Oct. 17, '08) (to June 30, '08). from	57 65 37 50 112 50
Greenfield and Railway Station (G.	A. Boulanger	44	24	12 "		110 00 85 14
Green Valley and Railway Station	o. o. Cameron	1				
T.) Green Valley and Railway*Station (C.P.) Green Valley and St. Raphael West do do	V. 1 alaue	4.5	24 6 6	12 n 3 n 9 n	(to June 30, '08) from ".	72 00 42 25 113 25
Grey Siding and Railway Siding (T. & N. O.)	R. Peverley	500 ft.	12	3 "	(to June 30, '08).	25
Grey Siding and Railway Siding (T. & N. O.) Griffith and Matawatchan	W. Marshall	500 ft.	12	7 "	from Sept. 1, '08. (to Sept. 30, '08).	58
(10) (10)	OO.	1.0	2 3	6 "	from " .	82 50 123 75
Groveton and Spencerville. Guiges and Ville Marie Haileybury and Railway Station	A. Henderson I. Lafrenière	3	3 6	12 "	from May 1, '08.	90 00 395 83
(T. & N. O.)	R. R. Tough	$19.15^{\frac{1}{2}}$	24	12 "		310 00
Haileybury and North Temiskaming	P. Gibbons, jr. {	21s.16w.	} 3	2	and 10 dys. (to Sept. 30, '08)	67 53
Haileybury and Sullivan's Landing	Haileybury Navigation Co	22	6	Season	1908	44 00
Haileybury, Silver Centre and		221	1			30 00
Wharf Haileybury and Ville Marie	A. Fleury	13	6	12 mor	ths	800-00
Haleys Station and Oneous Line	J C Anderson	6	$\frac{2}{10}$	12 "		60 00 151 50
Halverson and Masham Mills Hammond and Railway Station Hanbury and New Liskeard	J. Roy	13	12	12 0		100 00
do do do	do	6	3 6	6 11	(to Sept. 30, '08). from "	75 00 150 00
Hardwood Lake and Palmer Rapids do	A. Liedke	11 11	5	6 "	(to Sept. 30, '08). from "	52 00 52 00
Harrisons Corners and Railway Station (N. Y. & O.)	J. J. Cleary	1/4	6	12 "		68 86

APPENDIX B—Continued.

icOntinued.								
Name of Route.	Name of Contractor.	Distance in Miles.	No. of Trips per W.	Period.	Amount.			
Hawkesbury and L'Orignal do do do Hawkesbury and Calumet. Hawkesbury and Railway Station. Hawkesbury and Stepney.	E. U. Smith	$\begin{array}{c} 6 \\ 6 \\ 5 \\ 2\frac{1}{2} \end{array}$	12 12 6 24 6	2 mos, (to May 31, '08) 10 " from " . 12 "	\$ cts 39 17 195 83 400 00 125 20 100 00			
Hawthorne and Railway Station (N. Y. & O.). Hazeldean and Stittville	J. A. Cummings	$3\frac{7}{2}$ $3\frac{1}{2}$ 3 $4\frac{1}{2}$	6 6 12 3 3	12 "	$\begin{array}{c} 73\ 00 \\ 210\ 00 \\ 120\ 00 \\ 50\ 00 \\ 100\ 00 \\ \end{array}$			
tion	P. Pichette	$\frac{7}{2}$ 2 2 2 2 2 2 2 2 2 2 2 2 2 2 2 2 2 2	6 6 6	12 "	176 55 90 00 100 00			
Hilliardton and New Liskeard Hopetown and Lanark Huberdeau and St. Remi d'Amherst Hull and Simmons. Hull, Railway Station and Ottawa. Hull and Street Letter Boxes. Hunters Point and Kippewa.	Steamboat Co. T. Stewart F. Leroux B. A. Simmons E. Masson do	$\begin{array}{c} 33\frac{1}{2} \\ 7 \\ 9 \\ 8 \\ 1-2 \\ 24\text{w}.26\text{s}. \end{array}$	$\begin{bmatrix} 3 \\ 6 \\ 6 \\ 2 \\ 24-66 \\ 12 \\ 1 \end{bmatrix}$	Season 1908 12 months 12 " 12 " 12 " 12 " 12 "	125 00 235 00 270 00 90 00 699 99 150 00 195 00			
Inkerman and Suffel's Crossing Inlet and Thurso Innisville and Perth Ireland and McCarthys Mills	J. Berndt	$\begin{array}{c} 2\\ 20\frac{1}{2}\\ 20\\ 5 \end{array}$	24 3 6 2	12 "	266 00 390 00 425 00			
Irena and Rowena	W. J. Mullin J. L. Cyr B. Larabee J. Boyd J. Ault	$ \begin{array}{c} 3 \\ 11\frac{1}{2} \\ 15 \\ 15 \end{array} $	6 12 6 & 3 6 6	July 15, '08) 12 " 12 " 12 " 9 " (to Dec. 31, '08) 3 " (from "	283 52			
Jarnac and Ripon Jasper and Railway Station, C.P Jessop Falls and Plantagenet	J. B. Lacombe H. S. Moffatt F. McKinnon	8 4	1 12 6	12 " 12 " 11 " 8 dys. to Mar. 8,	75 00 45 00			
do do Jocko River and Ry. Station, C.P. Jockvale and Ottawa	C. Watt	9 7 1 ¹ / ₄ 16	6 6 6 6	'09 20 dys. to Mar. 28, '09 3 dys. from " 12 months	16 63			
Johnston's Corners and South Glou- cester	M. Stackpole J. Millar, sr D. Joynt	$\begin{vmatrix} 2\\ 8\\ 9\frac{1}{5}\\ 9\frac{5}{2}\\ 3\frac{1}{2} - 50 \text{ ft.} \\ 10 \end{vmatrix}$	3S 1W 3 3	12 " 12 " 9 " (to Dec. 31, '08) 3 " (from " 68 trips 12 months	45 00			
Kazabazua and Railway Station	T. Marks. H. Hutchins. J. Purcell W. White R. H. Dunlop. A. W. Powell S. C. Patterson.	$\begin{bmatrix} 2\frac{1}{2} \\ 2 \\ 2 \\ 19\frac{1}{2} \\ 11\frac{1}{4} \end{bmatrix}$	6 24 24 6 6 6 3 18	12 "	49 92 625 00 370 00 120 00			
Station		24 24	150 y. 150 y.					

APPENDIX B—Continued.

Name of Route.	Name of Contractor.	Distance in Miles.	Number of Trips per Week.		Period.	Amount.
						\$ ets.
	N. Nantel, jr P. Filiatrault	12 14	3 2		(from Jan. 1, -09) (from ")	52 50 48 75
Killaloe Station and Railway Station, G.T	M. Holly	100 yds.	12	12 "	* * * * * * * * * * * * * * * * * * * *	62 60
Killaloe Station and Ruby Kilmarnock and Smith's Falls	W. H. Hunter	6 7	$\frac{3}{2}$	12 "		95 00 96 00
Kinburn and Limestone Kinburn and Panmure	J. Findlay	4 14	2 6	12 it		$\frac{50}{215} \frac{00}{00}$
Kinburn and Railway Station Kingsmere and Ry. Station, C. P	do	1	12	12 "	Season 1908	62 60
Kingsmere and Ry. Station, C. P Kingston and Ottawa	W. P. Murphy Rideau Lakes	4	6		Season 1908	50 00
	Navigation Co.	146	3 & 2	Part of	season 1908	200 00
Kippewa and Railway Station, C.P	J. D. Fraser		12 & 0	11,	'08	60 38
Kirk's Ferry and Ry. Station, C.P.	M. Reid	8 2	12 1		ths	40 00 15 40
Klock and Railway Station, C. P	J. H. Maybee	1 8	6	12 "		26 61
Kirwan and Lorrainville	J. Menard F. Kruger	225 yds. 500 ft.	6 2	12 ,	(from Dec. 1, '08)	25 00 8 33
200000000000000000000000000000000000000					(, , , , , , , , , , , , , , , , , , ,	
Labelle and MinerveLabelle and Railway Station	A. B. Desmarteau	141	2	12 "		175 00
Lac des Ecorces and St. Gerard de			12	12 "		100 00
Montarville La Conception and La Conception Station	N. Nantel, jr	12	3	9 11	(to Dec. 31, '08)	157 50
Station La Conception and Railway Station Lac Windigo and St. Emile de Suf-	B. St. Jean	300 yds.	6	12 "		135 00 60 00
folk	G. Nantel	$15\frac{1}{2}$ 17	1 1	6 11	(to Sept. 30, '08) (from ")	50 00 51 52
Ladysmith and Martin's Lake	do M. J. Larose	5	1	12 "		40 00
Lake Dore and OsceolaLake St. Mary and Lemay	M. Dick.,	$\frac{9\frac{1}{2}}{3}$		12 11		266 25 60 00
Lake St. Mary and Railway Stn	B. Emond	100 23	$\frac{6}{12}$	12 "	/to Sout 20 '08\	224 00 50 00
Lake Talon and Railway Station do do	H.L. Duniouchel	100 yds.	12	4 11	(to Sept. 30, '08) Jan. 31, '09	33 33
Lalement and North Temiskaming.	J. Morin	12	1	4 11	14 dys.from Nov. 17, '08	37 23
Lalonde and Plantagenet	H. Roy	5	3 & 6	12 "		90 00 26 00
La Macaza and Railway Station do do	V. Legault	$\frac{2\frac{3}{4}}{2\frac{3}{4}}$	6	3 " " 7 " "	(to June 30, '08) (to Aug. 31, '08)	26 00
do do Lammermoor and Lavant Station		$\frac{2\frac{3}{4}}{14}$	6 3	7 " 12 "	(from 11)	72 92 235 00
Lanark and Middleville Lanark and Perth	M. Miller	7	6	12 "		189 00
Lanark and Watson's Corners	M. Murphy G. Fair	12 7	12	12 "		744 00 160 00
Lancaster and McGillivray Bridge.	A. Major	81	6 12	10 u 12 u	(from June 1, '08)	276 25 125 00
Lancaster and Williamstown	A. Major	5	6	2 11	(to May 31, '08).	32 50
L'Annonciation and Ry. Stu, C.P L'Annonciation and Ste Veronique	E. Danis P. Chalut	145	12	12 " 12 "	less fine	100 00 197 00
Lanark and Watson's Corners Lanark and Watson's Corners Lancaster and McGillivray Bridge. Lancaster and South Lancaster. Lancaster and Williamstown. L'Annonciation and Ry. Stn, C.P. L'Annonciation and Ste. Veronique. La Passe and Westmeath.	E. Bertrand	15	3	12 "		195 00 75 00
Larder Lake and Reddick Bay Latchford and Portage Bay	J. A. Lake	81 S. &	6 S. &	9 11	from July 1, '08.	75 00
, and the second		5½ W.	1 W.	11 "	and 19 days (to Macrh 19, 1909.	120 83
Latchford and Ry. Stn. T. & N.O.	H. McNeil	90 yds.		3 11	(to June 30, '08).	25
do do	R. Burton	300 yds.	24	7 "	and 20 days from Aug. 12, '08	79.48
Laverlochère and Lorrainville	J. Archambault.	9	3	12 "		156 00

APPENDIX B-Continued.

Name of Route.	Name of Contractor	Distance in Miles.	No. of Trips per Week.	Period.	Amount.
					\$ ets.
Lefaivre and St. Thomas d'Alfred Letter Kenney and Rockingham Limebank and Manotick Station Link and Railway Station Linden Bank and Railway Station.	J. Callagher G. M. Brown	$\begin{array}{c} 2\frac{1}{2} \\ 6 \\ 3\frac{1}{2} \\ 25 \text{ yds.} \\ 3\frac{1}{2} \end{array}$	6 1 3 12 3	12 months	. 79 00 . 1 00
Lochaber Bay and Ry. Stn, C.P Lock Winnoch and Castleford Stn Lodore and Watsons Corners L'Orignal and Railway Station Lord Mills and Prescott Lorainville and Ville Marie do do Low and Railway Station Lumsden Mills and Railway Stn Luskville and Railway Station, C.P.	A. J. Lindsay J. Lorimer T. Hunault J. Weir J. Bellehumeur I. Dufresne.	$\begin{bmatrix} \frac{1}{21} \\ 3\frac{1}{4} \\ 7 \\ 3 \\ 9 \\ 6 \\ 6 \\ 1\frac{1}{4} \\ \frac{1}{4} \\ 2 \end{bmatrix}$	6 3 2 6 3 3 3 4 6 12 6 & 12 6	12 " 12 " 12 " 12 " 12 " 12 " 11 " (to April 30, '0 11 " from "	42 00 90 00 65 00 350 00 140 00 12 50 165 75 72 00 . 40 25
McBean and Whitefish Lake	F. LalondeW. LerouxE. DeschampsA. Lafrenière	50 ft. 12 12 12 12 4	6 6 6 6 1	12 " (to Sept. 30, 70 3 " (to Dec. 31, '08 3 " from " 12 " arrears	87 25
McDonald's Corners and Snow Stn. McCool and Milberta McDougall Chute and Railway Stn. do do	loch, Jr F. Miller	$\begin{array}{c c} 24 & \\ 5\frac{1}{2} & \\ & \frac{1}{2} \end{array}$	6 2 6	12 "	52 00
do do Mackey's Station and Ry. Station McKee and Railway Station, C.P McMillan's Corners and Strathmore	Capt. M. Smith. B. Barlow M. J. Stanton D. McIntosh	$\frac{1}{2}$ 50 yds.	6 6	Dec. 31, '08) 3 " from " 12 "	25 00 20 00 20 00
McReynold's Corners and Oxford Station. Maberley and Pratt Corners. Maberley and Railway Station. Madawaska and Ry. Station, G.T., Malakoff and Railway Station. Maniwaki and Monteerf. Maniwaki and Railway Station Maniwaki and River Joseph. Manotick and Railway Station. Maple Ridge and Railway Station. Maple Ridge and Railway Station. Maple Ridge and Railway Station.	P. McReynolds. W. Warrington. J. Manders. W. G. McKay. A. Haggins. J. B. Nault. A. A. Rochon. L. Levesque. W. A. Wilson. do F. McKee.	$\begin{bmatrix} 7 \\ 1\frac{3}{4} \\ 60 \text{ yds.} \\ 12 \\ 15 \\ 8 \\ 3\frac{1}{2} \\ 3 \\ 1\frac{3}{4} \end{bmatrix}$	3 1 6 12 6 6 24 1 12 3 6	12 " 12 " 12 " 12 " 12 " 12 " 12 " 12 "	30 00 109 55 20 00 235 00 200 00 170 00 54 00 260 00 75 00
Mark Crossing and Railway Crossing C.P. Maryland and Railway Station. Maryland and Rutledge Maryland and Weirstead. Masson and Railway Station. Mattawa and Railway Station, C.P. Mattawa and Town Hall Station. Marionville and St. Onge. Marvelville and St. Onge.	J. S. Labelle S. Smith, Jr P. Flaherty C. S. Cosgrove Z. Chenier J. B. Belanger	150 ft. 40 ft. 11 3 13 14 15 9 1812	$\begin{bmatrix} 3 \\ 12 \\ 2 \\ 1 \\ 12 \\ 20 \\ 6 & 15 \\ 6 \\ 6 \end{bmatrix}$	3 " from Jan. 1, '0 3 " and 13 days (20 00 85 00 20 00 38 00 324 07 128 82 0. 75 00
Maxville and Ry. Station (G.T.) Maxville and Riceville Meach Lake and Railway Station Melvin and Winchester	S. A. Doueett W. H. Metcalfe. J. Nelson		18& 12 6 3 3	July 13 '08)	78 47 150 00 597 00 74 35

APPENDIX B-Continued.

		i.i.	of per		
Name of Route.	Name of Contractor.	Distance Miles.	Number Trips 1 Week.	Period.	Amount.
					\$ ets.
Merrickville and Railway Station Metcalfe and North Osgoode Metcalfe and Ottawa Metcalfe and Russell Metcalfe and Vernon Micaville and Perth Melberta and New Liskeard Milleroches and Railway Station Missonla and Waltham Station Monckland Station and Ry. Station	H. A. Morrisson J. Simpson J. Watt E. Biccum L. S. Byrne J. Newton G. W. Kezar A. Donlan	5	3 6 6 6 4 3 12	12 months	316 00 100 00 500 00 356 43 190 00 187 00 330 00 60 00 1 63 100 00
Monckland Station and Ry, Station Montebello and Ry, Station (C.P.). Montebello and Ste. Amédée	E. McCluskey	1 1	2	12 "	100 00 100 00
Montpelier and Ripon	A. Lemerie	26 W. 25 S.	W. S. 3 & 6	12 "	52 28 200 00
Moose Creek and Railway Station.		34	18	6 months to Sept. 30, '08 and extra trips	57 75
do do Moose Creek and Sandringham Morehead and Railway Station	do do D. Clarke	427-0	24 6 6	6 m. from 11 12 months	72 50 119 00 20 00
Morrisburg & Waddington N. Y. & O Morrisburg and Winchester. Moulinette and Railway Station. Mountain and Railway Station(C.P) Mountain and Reid's Mills. Mountain and South Mountain do do	D. Roach W. Ross A. Foley		$\begin{bmatrix} 6 \\ 6 \\ 12 \\ 24 \end{bmatrix}$	12 "	$\begin{array}{c} 100\ 00 \\ 310\ 00 \\ 60\ 00 \\ 106\ 42 \\ 163\ 63 \\ 32\ 50 \\ 47\ 50 \end{array}$
Mountain and Vancamp Mount St. Patrick and Ry. Station Mowat and Railway Station (G.T.) do Muldoon, Railway Station and Steels Murrells and Radford	T. J. Hunt J. S. Fraser T. J. Manion J. J. Muldoon	34 84 14 14 14 14 34 & 5	6 3 12 12	6 " from " 12 "	83 75 148 00 40 00 80 00 214 40 52 00
Navan and Railway Station (C.P.), Nesto and Ry. Station (T. & N.O.).	J. Clarke Hawkesbury Lumber Co. & W.C. Edwards		12	'2 "	100 00
Newington and Ry.Stn. (T. & N.O.).	& Co	25 ft.	24	3 m. 9 d. from Dec. 23, '08 12 months	$\begin{array}{r} 00 & 27 \\ 150 & 24 \end{array}$
New Liskeard & North Temiscaming	P. Gibbons Jr {	19 & 21 S 15&16 W		3 m. & 22 d. to July 22, '05	107 47
do do		19&21 S. 15&16 W	3 }	6 months from Oct. 1, '08	175 00
New Liskeard and Railway Station (T. & N.O.). New Liskeard and Sutton Bay Nipissing Junction and Railway	J. Masson G. Tiglie	1 8	24 3	12 " 12 "	438 20 125 00
Station (C.P. & G.T) Noniningne and Ry. Station (C.P.) do	I. C. Ritchie	10 34 34 34	12 12 12	12 "	$\begin{array}{r} 62 \ 60 \\ 18 \ 75 \\ 112 \ 50 \end{array}$
Nominingne & Rapide de L'Orignal. do do North Augusta and Railway Station	E. Sabourin N. Charette	$ \begin{array}{c} 35^{\circ} \\ 35 \\ 4\frac{1}{2} \end{array} $	3 3 6	9 m. toDec.31, 08(less fine) 3 m. fr. Dec.31 08 spc. trips 12 months	672 50 290 00 149 00
North Augusta and Snowdons Cor-		7 S 11 W	3	5 " from Nov.1 '08	62 50
North Bay and Railway Station (C. P. & G. T.) North Bay and Ry. Stn. (T. & N.O.)	M. L. Cabill	1	44 24	12 " 12 "	531 22 200 00
do do Fransiers	Canadian Pacific Railway Co			12 "	795 60

APPENDIX B—Continued.

			•		
Name of Route.	Name of Contractor.	Distance in Miles.	No. of Trips per Week.	Period.	Amount.
					\$ ets.
North Branch and Russell North Cobalt and Railway Station	P. A. Harrison	$2\frac{1}{2}$	6	4 months to July 31, '08.	25 00
T. & N.O)	J. C. Ferguson	$\frac{1}{2}$	6	8 m. and 10 d. from April	
North Cote and Railway Station	J. M. Briscol	<u>5</u>	6	15, '08 (broken period). 12 months	$\begin{array}{c} 12 & 71 \\ 90 & 00 \end{array}$
Northfield and Railway Station (N.Y. & O)	J. W. West	2	6	12 "	100 00
North Gower and Reeve Craig	T. Salter	3		12 "	75 00
North Low and Railway Station North Onslow and Quyon	J. O'Donnell	$\frac{4}{6}$		12 "	152 00 80 00
North Nation Mills and Railway Station, C.P	D. Landriau	$\frac{1}{3\frac{1}{2}}$	6	12 "	176 00
North Valley and Osnabruck Centre North Wakefield and Railway	O. H. Grandaw.	4	3	12 "	60 00
Station C P	J. Blair		12	12 "	50 00
North Wakefield and Rupert Norway Bay and Sand Point Stn	A. Macfarlane	$\frac{5\frac{1}{2}}{3}$	6 12	12 " Season, 1908	150 00 20 00
Notre Dame de la Salette and Notre		$32\frac{1}{2}$	3	12 months	540 00
Dame du Laus	M. Cummings	7	3	12 "	106 66
Notre Dame du Laus and Wabassee	P. Filiatrault	26 26	$\frac{1}{2}$	3 " to June 30, '08.	62 50 317 39
do do Nosbonsing and Railway Stn., C.P.	A. Audet	20	3	7 " and 17 days from	
				Aug. 15, '08.	25 11
Opeongo and Railway Station Osgoode Station and Railway Stn	W. A. Cameron.	$\frac{4\frac{1}{2}}{40 \text{ yds.}}$	3 12	12 "	90 00 50 00
Ottawa, Railway Station, Wharf			12		
and conveyance of letter carriers.	Ry. Co	$1\frac{1}{2} \& \frac{3}{4}$	as req.	12 "	8,091 00
Ottawa P.O., and Railway Station.	Elec. Trans. Co.	120 vds			$\begin{array}{c ccccccccccccccccccccccccccccccccccc$
Ottawa and Post Office Department do do Ottawa and Street Letter Boxes Ottawa Christmas parcel delivery	J. Graves	120 yds.	as req.	12 "	724 68
Ottawa and Street Letter Boxes Ottawa Christmas parcel delivery	Elec, Trans. Co.	$23\frac{1}{2}, 20\frac{3}{2}$	18, 15	Special service	2,105 25 5 00
Otter Lake and Shawville	S. Howes	24 24	6 6	9 months to Dec. 31, '08.	$\frac{450\ 00}{150\ 00}$
Oxford Station and Railway Station,					56 00
C.P	A. J. Sanderson	17	6	12 "	30 00
Pakenham and Railway Stn., C.P.,	F. H. Stevens	1	24	12 "	175 28
Palmer Rapids and Rockingham	M. Scully	12 111		12 " (extra trips)	202 25 143 75
Palmer Rapids and Rockingham Palmer Rapids and Quadville Pana and Railway Stn., N.Y. & O. Papineauville and Railway Station, C.P. Pembroke and Railway Station, C.F. do da G.T. Pambroke and Shada Nock	J. B. Adnams	150 ft.	6	12 "	10 00
C.P.	A. D. Belanger.	1	24	12 "	$120\ 00$ $362\ 00$
do da G.T.	do	75 yds.	14 6	12 "	20 00
Pembroke and Shady Nook Pembroke and Westmeath	II. INDACK	0.5	3 6	12 "	
Pendleton and Railway Station	Н. Roy	17	6	11 " and 8 days to	
Pendleton and Railway Station Perkins and Ste. Rose de Lima	J. Seguin	1		Mar. 8, '09	150 00
Perretton and Government Road	B	73	6	3 n to June 30, '08	
Crossing	J. Russell	$\frac{3\frac{1}{2}}{14}$	6 6	12 "	173 32 400 00
Perth and Playfair Perth and Railway Station Perth and Rideau Ferry	W. J. Plunkett	14	26	12 "	311 88
Ferth and Kideau Ferry	JW. King	6	6	112 "	225 00

APPENDIX B—Continued.

Name of Route.	Name of Contractor.	Distance in miles.	No. of Trips per Week.		Period.	Amount.
Perth and Tennyson Petawawa and Railway Station Piperville and Railway Station Plantagenet and Railway Station Plantagenet and Rockdale Tower Point Alexander and Railway Station Point Gatineau and Railway Stn. Point Gatineau and Railway Stn. Point Gatineau and Railway Stn. Portage du Fort and Railway Stn. Portage du Fort and Ross. Port Emsley and Ry. Stn. (C.P.) Prescott and Ogdensburg (N.Y.) do do Prescott and Railway Station Prescott and Street Letter Boxes Prescott and Throoptown. Proulx and Routhier	M. Darragh H. Gunning C. Ross M. Gahagan T. Gagnon J. E. Dolan D. McLaren D. McTavish W. McInnis C. P. Car., and Pass, Trans.Co. W. McInnis W. McInnis W. McInnis F. J. McMahon & J. N. Botham	$\begin{array}{c} 10 \\ 14 \\ 6\frac{1}{2}\frac{1}{2} \\ 7 \\ 3 \\ 1\frac{1}{2} \\ 2 \\ 2\frac{1}{5} \end{array}$	2s. 1w. 2 12 12 12 3 6 18 18 24 18	12 " 12 " 12 " 12 " 12 " 12 " 12 " 11	from Aug. 1, '08 and 2 days to July 2, '08 (less fine)	156 00
Quyon and Railway Station Radford and Shawville	S. Armstrong R. Ramsay. W. Meitz. E. McGee. J. Bertrand. T. Marion R. White, sr. J. Harris. J. Dumbar. T. E. Rielly	11 3561	66 66 33 66 11 12 24 14 14 12 3	12 mor 12 " 12 " 12 " 12 " 12 " 12 "	1908 iths	150 00 110 00 40 00 185 00 280 00 35 00 35 00 149 00 125 10 250 00 70 43 170 00 78 00 25 00
River Desert and Railway Station. Rochon and Railway Crossing. Rockingham and Railway Station. Rockingham and Wingle. do do Rockland and Railway Stn. (G.T.). do do (C.P.). Rockliffe and Railway Stn. (C.P.). Rose Corners and St. Isidore de Prescott. Rose Corners and St. Isidore de Prescott Rose Havern and Suffels Crossing.	V. Simoneau. F. X. Trepanier J. P. Motan T. Ryan A. Molkentin L. Dehaitre. do E. McKay. B. Rousselle. O. Hebert A. Deeks	50 yds. 10 17 17 25 50 yds. 4	66 24 12 66 22 12 66 66 66 66 1	12 " " 12 " " 12 " " 12 " " 13 " " 14 " " 15 " " 15 " " 15 " " 15 " " 15 " " 15 " " 15 " " 15 " " 15 " " 15 " " 15 " " 15 " " " 15 " " " 15 " " " 15 " " " 15 " " " 15 " " " 15 " " " 15 " " " "	(to Nov. 30, '08) from " ths (to Dec. 31, 08)	200 00 150 00 20 00 309 00 150 00 75 00 100 00 25 04 30 00 25 00 350 00
Rowanton and Stubbs Bay	J. Binda	100 yds.	11	112 m 2 2 m 3 12 m	(from Feb. 1, '09)	81 38 16 67 634 92 175 00

APPENDIX B—Continued.

Name of Route.	Name of Contractor.	Distance in Miles.	No. of Trips per Week.	Period.	Amount.
St. Eugene and Railway Station St. Gerard de Montarville and Wabassee St. Onge and Railway Station St. Onge and Ste. Therese. St. Rose de Lina and Ry. Stn Sand Point and Railway Station Sarsfield and Railway Station Scobie and Railway Station Sellwood and South Gowganda Sellwood and South Gowganda	P. Filiatrault J. B. Bourgie J. B. Bourgie N. Beauchamp J. R. McDonald N. Daoust T. Scobie L. O'Connor.	$14 \\ 9 \\ \frac{1}{4} \\ \frac{1}{16} \\ \frac{1}{16} \\ \frac{1}{2} \\ 1$	24 24 24 6 12 12 12 2 3	12 months	60 00 109 55 140 00 24 89
Shamrock and Whelan Lake. Shawville and Railway Station Shawville and Starks Corner's. Shields and Railway Crossing. Skye and Railway Station. Skye and Railway Station. do do do South Indian and Ry. Stn. (G.P.). South March and Ry. Station, G.T. Spencerville and Railway Station. Stafford and Railway Station.	A. Richardson. H. M. Shields. D. J. McIntosh. J. J. Cameron. H. Carley. C. O'Rielly. H. Carley P. A. Gagné. J. Smyth. W. Lawson. R. Childerhose.	$ \begin{array}{c} 0 \\ 90 \text{ ft.} \\ 10\frac{1}{2} \\ 10\frac{1}{2} \\ \frac{1}{2}	24 3 6 6 24 13 13 24	12 " 12 " 12 " 15 " 15d. to Sep. 15, '08 6 " 15d. f. " 12 " 8 " (to Nov. 30, '08). 4 " from " 12 " 12 " 12 " 13 " 14 " and 14 days (to Oct. 14, '08).	190 00 100 00 50 00 135 73 216 30 318 75 180 00 90 00 110 00 90 00 150 00
do do Stewartville and Railway Station Stillsville and Railway Station Summerstown and Summerstown Station Summerstown Station and Ry. Stn.	W. W. Mann	3 120 yds.	$\begin{bmatrix} 3 \\ 6 \\ 12 \\ 6 \\ 12 \end{bmatrix}$	5 " and 17 dys. (from Oct. 14, '08) 9 " (to Dec. 31, '08) 12 "	$ \begin{array}{c ccccccccccccccccccccccccccccccccccc$
Temagami and Ry. Stn., T. & N.O. Temiskaming and Ry. Station, C.P. The Brook and The Lake The Brook and Ry. Station, C.P. Thornloe and Ry. Station, T. & N.O. Thurso and Railway Station, C.P. Thurso and Valencay. Tomiko and Railway Station Tomstown and Railway Station Tomstown and Wendigo Toyes Hill and Winchester Springs. Trout Mills and Railway Station.	J. A. Larochelle. S. Ouellette. E. Rouleau. R. J. Brittain C. Ouellette E. Rochon. J. Ferguson G. B. Scott J. Wilson. G. Carter.	500 yds. 5 90 yds. 134 5 acres. 3 6 3 1 2	12 12 12 4 12 6 3 3	12 "	75 00 147 07 75 00 260 00 1 00 253 00 50 00 56 00
Ullda and White Lake Uno Park and Railway Station	T. Jones A. D. Hermiston	5	2 12	12 "	50 00 190 00
Vanbrugh and Woermke	D. Haveron	1	1 & 2 24 12 24 6 6 7	6 " (from Oct. 1, '08 12 "	112 68 78 25 80 00 26 00
Wah-Tay-Beg and Railway Station.	R. J. McNabb	1/2	3	10 days (fr. Mar. 22, '09)	. 2 08

APPENDIX B-Continued.

Name of Route.	Name of Contractor.	Distance in Miles.	No. of Trips per Week.	Period.	Amount.
do do do do do do Wales and Railway Station Waller and Harney's Crossing do do Waltham Station and Ry. Station, C.P Wennyss and Railway Station, C.P West Aylwin and Ry. Station, C.P Whitney and Ry. Station, G.T Widdifield Station and Railway Station, T. & N.O Widdifield Station and Railway Station, T. & N.O Wilson & Bay and Sabourin's Crossing Winchester and Osgoode Station Winchester and Railway Station	A. Vaillancourt. F. Perron A. Vaillancourt. F. Warren. P. Harney P. Sullivan. J. Spottiswoode. D. McFarlane H. St. Pierre D. Litle J. A. Devenney A. New do A. Slomenski D. St. Amand W. Ross. A. Barriger P. Hitsman.	14 4 4 4 4 4 4 4 4 4 4 4 4 4 4 4 4 4 4	12 12 12 12 12 12 12 12 12 12 12 12 12 1	9 " and 11 days (t	25 00 25 00 12 50 6 69 65 27 32 7 68 80 00 55 60 250 00 10 00
Wylie and Railway Station, C.P Wyman and Railway Station Less amount withdrawn from	E. A. Pritchard.		\mathbf{T}_0	12	\$9 00 35 00 106,339 95 56 00 106,283 95

APPENDIX B--Continued.

KINGSTON POSTAL DIVISION.

Detail of all payments for Mail Transportation in Kingston Postal Division, made within the fiscal year ended March 31, 1909.

Name of Route.	Name of Contractor.	Distance in Miles.	No. of Trips per Week.	Period.	Amount.
Actinolite and Tweed. Addison and Bell's Station. Adolphustown and Bath. Adolphustown and Napanee. Albert and Marysville. do do Albury and Rednersville Allisonville and Consecon. Allsaw and Minden.	W. Peterson S. E. Gallagher. do M. Corrigan R. W. Finnegan W. Weese	$\begin{bmatrix} 5 \\ 10 \\ 14 \\ 2\frac{1}{2}, \\ 11\frac{1}{8}, \\ 4 \\ 8 \\ 11 \text{ miles} \end{bmatrix}$	12 6 6 6 6 6 6 6 6	12 months	\$ ets. 249 00 350 60 279 00 676 00 186 75 84 37 140 00 270 00
Ameliasburg and Belleville Anson and Railway Station Apsley and Coe Hill	C. Cunningham. A. MeMullen. Jno. Blackburn. A. Blaekburn. P. Kennedy. H. White.	& 140 rds 10 200 yds. 21 21 31 7	2 6 6 2 2 3 1 1	12 "	336 00
Apsley and Mount Julian Apsley and Pandash Ar ien and Dead Creek Arden and Elm Tree Arden and Railway Station Athens and Brockville Athens and Eloida Athens and Oak Leaf	P. Kennedy H. White P. Gaylord N. H. Hinchey J. E. Hayes C. Mullen Wm. Henderson	16 14 7 6 1 14	6 1 2 2 6 6 3 6	3 " (to Sept. 15, '08). 9 " (to Dec. 31, '08). 12 " 12 " 12 " 12 " 12 " 10 "	112 00 43 50 99 00 65 00 35 00 350 00
Athens and Plumb Hollow Athens and Railway Stn. (B. & W.) Atkinson and Washburn Bailiebors and Millbrook. Ballantyne's Station and Railway Station. Bancroft and Beechmont	W. B. Newsom. J. H. Aekland. J. Atkinson. R. J. Porter. C. J. Hysop C. Plumley	$\begin{bmatrix} 6 \\ 3\frac{1}{2} \\ 7 \end{bmatrix}$	6 24 3 6 2 1	12 "	$\begin{bmatrix} 178 & 00 \\ 130 & 00 \\ 121 & 20 \\ 198 & 00 \end{bmatrix}$ $\begin{bmatrix} 26 & 00 \\ 38 & 00 \end{bmatrix}$
Bancroft and Bronson. Bancroft and Monk Road. Bancroft and Paudash. Bancroft and Railway Station Bancroft and Wood. Bannockburn and Railway Station. Barrett and Sharp Corners. Bath and Ernestown Station.	Ed. Kerr. A. Patterson. W. Kennedy. E. Kerr. S. MeEwen. L. W. Fox.	$\begin{array}{c c} & & & & \\ & & 21 & & \\ & & 9\frac{1}{2} & \\ & & 5\frac{1}{2} & \\ \end{array}$	2 1 1 12 1 6 2 12	12 " (to Dec, 31, '08) . 3 " (from Jan. 1, '09) . 12 " (to Dec. 31, '08) . 12 " 12 " 12 "	125 00 22 50 85 00 70 00
Bath and Stella. Battersea and Keelerville Battersea and Kingston Bayside and Belleville. Bedford Mills and Newboro Belleville and Albert College	W. J. Beaubien S. J. Lake G. A. MeFarlane & G. Stoness J. E. Rathbun Jas, Moulton W. P. Dyer	$ \begin{array}{c c} 6\frac{1}{5} \\ 16 \\ 6 \\ 6 \\ 1\frac{1}{2} \end{array} $	6 5 3 6	12 "	469 50 81 00 400 00 120 0 101 0 25 0
Belleville and Frankford Belleville and Point Anne Belleville and Railway Station Belleville and Street Letter Boxes. Belleville and Tweed	D. McDonald G. E. Sills J. Lafferty	5½ 1½	$\begin{bmatrix} & 3 \\ & 6 \\ & 36 \\ & 12 \\ & 6 \end{bmatrix}$	12	120 0 469 5 700 0

APPENDIX B-Continued.

		-	ø		
Name of Route.	Name of Contractor.	Distance in Miles.	No. of Trips per Week.	Period.	Amount.
Belleville Junction Transfers	T. H. Coppin	[6	12 months	8 ets.
Bellview and Railway Station and	E. L. VanLuven	95		.12	150 00 85 00
Transfer of Mails Bensfort and Smith Bank. Bensfort and South Monaghan Bessemer and L'Amable Railway	J. Lucy	3 6	6 & 12	6 dys. from Oct. 1, '08 12 months	40 00 215 00
Bewdley and Port Hope	E. Davidson	13 & 16 5 1	6 6 2 6	12 "	1 00 486 67 104 00 40 00
Birds Creek and New Carlow Birds Creek and Railway Station Black River Bridge and Pictou Blairhampton and Carnavon Blairton and Havelock Bloomfield and Chisholm Bloomfield and Crofton	R. McNab J. E. Finnigan J. Dainard Neil McPhaden. M. J. Wood S. S. Henderson.	18½ 40rd 7½ 4 8 4 11	12 3 3 3 3 13	12 " 12 " 12 " 12 " 12 " 12 " 12 " 19 " (to Dec. 31, '08) 9 " (to Dec. 31, '08)	270 00 51 05 175 00 115 90 141 00 82 50 168 75
do do Bloomfield and Railway Station Bobcaygeon and Nogies Creek Bobcaygeon and Silver Lake Bogart and Otter Creek Bogart and Tweed Bouqard's Corners and Pictou	J. Covert C. Thompson Q. Moore E. Harrison	11 11 5 9 31 4	6 24 3 2 2	3 " from do 12 "	99 91 100 16 120 00 126 24 40 00 125 00
Boulter and Fort Stewart. Brighton and Campbellford. Brighton and Lovett. Brighton and Pesquile Point. Brockville and Railway Station. Burgess Mines and The Corners.	J. N. Plumton J. A. Marshall W. M. Ketchum P. J. Venney W. Maekie	$\begin{bmatrix} 10\frac{1}{2} \\ 3 \\ 20 \\ 6 \\ 4\frac{3}{4} \\ 1 \\ 4 \end{bmatrix}$	6 6 6 6 24 3	12 " (from May 1, '08 12 " (to Aug 31, '08) 12 "	214 00 64 35 265 38 267 28 25 00 313 00 75 00
Burnbrae and Hoard's Railway Station.	W. C. Wallace.	5	6 3 3	12 "	187 88 117 00 140 00
Campbeliford and Havelock do do	H. Coveney Geo. E. Hay	12 12	3 3 3 6 6	10 " (from June 1, '08). 12 " (to May 31, '08) 10 " from do 9 " (to Dec. 31, '09) 3 " from do	32 50 50 00 16 25 81 24 221 25 73 75 93 90
Campbellford and Railway Station. Campbellford and Street Letter Boxes Carmel and Castleton Catcheoma and Hall's Bridge Centreton and Grafton Centreville and Newburgh Chaffey's Lock and Elgin	B. Mulhearn A. Vansicklen J. Westlake W. Taylor E. Lyons.	$\begin{array}{c} 3 \\ 16 \\ 27\frac{1}{2} \\ 7\frac{1}{2} \end{array}$	3 2	12 " (from June 1, '08). 12 "	62 50 94 20 145 00 550 00 275 00
do do	do	100 yds	2 4	12 "	70 65 25 00
Chantry to Philipsville and Railway Station. Chatterton and Foxbors. Cheddar and Pusey. Cherry Valley and Point Pitre	J. V. Philips S. P. Morden A. Southworth	$\frac{3\frac{1}{2}}{10}$	3 2	12 months	$\begin{array}{c} 325 \ 00 \\ 100 \ 00 \\ 81 \ 24 \\ 77 \ 00 \end{array}$

APPENDIX B—Continued.

Name of Route.	Name of Contractor.	Distance in Miles.	No. of Trips per Week.	Period.	Amount.
Cherry Valley and Salmon Point Clarina and Norwood Cloyne and Bon Echo Cloyne and Harlowe Cloyne and Harlowe Cloyne and Railway Station Cobourg and Harwood Cobourg and Railway Station Cobourg and Street Letter Boxes. Coe Hill and Striklow Station. Coe Hill and Frinklow Station. Coe Hill and Railway Station. Colborne and Lakeport. Colborne and Warkworth. Colborne and Warkworth. Colebrook and Yarker. Collins Bay and Railway Station. Combermere and Fort Stewart Combermere and Maynooth. Consecon and Railway Station. Cooper and Madook. Copes Falls and Tory Hill. Corbyville and Railway Station. Cordova Mines and Havelock. do do do Cordova Mines and Havelock. do do Cordova Mines and Vansickle. Cottesloe and Norwood. Cramworth and Portland Crosby and Grennon. Crow Lake and Sharbot Lake. Crydon and Napanee.	C. Crowe. H. W. Spencer. W. Thompson. L. Roluf. I. E. Callaghan. J. R. O'Neil T. Ingham J. Fox do Alex. Watt. W. Neal Alex. Watt. W. Neal Alex. Watt. W. M. Hoskin, sr P. Cockburn P. Hart J. J. Losee J. Stubbs J. Maddock F. A. Cory W. West J. W. Cope S. M. Doughan J. G. Covert T. Morrow R. Curry E. W. Cole J. Newall Jas, Wilson E. J. Grennon J. W. Knapp G. Deline	$\begin{array}{c} 6\\ 12\\ 3\\ 16\\ 16\\ 2\\ 16\\ 20\\ 10\\ 8\\ 8\\ 8\\ 8\\ 8\\ 8\\ 8\\ 29\\ 10\\ 3\\ 3\\ 2\\ 10\\ 3\\ 3\\ 2\\ 10\\ 3\\ 3\\ 2\\ 1\\ 10\\ 3\\ 3\\ 2\\ 1\\ 10\\ 3\\ 3\\ 2\\ 1\\ 10\\ 3\\ 2\\ 1\\ 10\\ 3\\ 2\\ 1\\ 1\\ 1\\ 1\\ 1\\ 1\\ 2\\ 2\\ 2\\ 2\\ 1\\ 10\\ 10\\ 3\\ 4\\ 1\\ 1\\ 1\\ 1\\ 1\\ 2\\ 2\\ 2\\ 1\\ 10\\ 3\\ 3\\ 4\\ 1\\ 1\\ 1\\ 1\\ 2\\ 2\\ 1\\ 10\\ 3\\ 3\\ 4\\ 1\\ 1\\ 1\\ 1\\ 2\\ 2\\ 2\\ 2\\ 1\\ 10\\ 3\\ 3\\ 4\\ 1\\ 1\\ 1\\ 1\\ 2\\ 2\\ 2\\ 1\\ 10\\ 4\\ 3\\ 4\\ 2\\ 1\\ 1\\ 1\\ 1\\ 2\\ 2\\ 2\\ 2\\ 1\\ 1\\ 1\\ 1\\ 2\\ 2\\ 2\\ 2\\ 2\\ 2\\ 1\\ 1\\ 1\\ 1\\ 2\\ 2\\ 2\\ 2\\ 2\\ 2\\ 2\\ 2\\ 2\\ 2\\ 2\\ 2\\ 2\\$	3 & 2 2 6 6 6 6 6 12 2 6 6 6 8 3 6 8 3 12 2 6 6 6 6 6 2 2 3 1 2 2 2 2 2 2 2 2 2 2 2 2 2 2 2 2	12 months	34 40 91 00 315 00 288 00 40 05 40 46 26 277 38 166 65 125 00 43 75 315 00 62 50 195 00 344 00 75 00 191 40 108 00 89 06 61 80 156 50 40 50 162 99 69 00 196 25 36 60 30 30 33
D'Arcy and Kingston Deer Lake and Highland Grove Deloro and Railway Station Delta and Hailway Station Denbigh and Griffith. Denbigh and Plevna Denbigh and Slate Falls. Dereronto and Street Letter Boxes. Desert Lake and Hartington. Desmond and Moscow Station. Donaldson and Wilbur Station Drummond Stn. and Railway Stn.	T. J. Driscoll A. W. Wilhs. H. N. Darling. P. A. Jackson. A. Lockwood. N. McCrimmon. S. Rodgers. The Rathbun Co. W. Snook. J. W. Stewart.	$\begin{bmatrix} 14 \\ 23 \\ 6 \\ 2 \\ 9 \\ 2\frac{1}{2} \end{bmatrix}$	3 12 12 24 2 3 2 19 2 3 3 6	12 " 12 " 12 " 12 " 12 " 12 " 12 " 12 "	32 00 110 00 206 58 128 00 425 00 52 00 166 00 150 00
East Hungerford and Erinsville Eldorado and Empey Elgin and Railway Station Ellisville and Lyndhurst Elzevir and Flinton	J. D. Wetherell.	8.5		12 "	$\begin{array}{c ccccccccccccccccccccccccccccccccccc$

APPENDIX B-Continued.

Name of Route.	Name of Contractor.	Distance in Miles,	No. of Trips per Week.	Period. Amount.
Ennismore and Peterboro. Empey Hill and Selby Enterprise and Trafford. Enterprise and Wilkinson Essonville and Tony Hill. Ewan and Furnace Falls Railway Station	D. Martin C. Whelan A. C. Finn H. Maguire	91 81 4	6 2 1 3 3 3 3	12 months
Fellows and Odessa and Violet Fernleigh and Plevna Fish Lake and Green Point Flinton and Kaladar Station Forest Mills and Overton Fort Stewart and L'Amable Rail-	D. W. Shea. A. Lyons. C. E. Shortt. W. Parfit. J. Schamehorn.	$\frac{8}{3\frac{1}{2}}$	6 6 3	12 "
way Station Fowlers Corners and Bests Railway Station	R. Maitland	19 1 1 1 5	6	12 ,
Foxboro and Railway Station. Freeland and Portland. do do Frankford and Maple View Frankford and Railway Station. Fraserville and Railway Station Frankville and Irish Creek Station. Fuller and Moira.	L. M. Wanna- maker. G. W. Cannon. C. R. Cannon. A. W. Simmons. F. Spencer. Allen Kidd. J. A. Brunton.	1½ 3 3 6 & 2 200 yds.	3 & 6 12	12 " 162 70 1 " (to April 30, '08). 8 33 11 " from " 91 67 12 " 74 70 12 " 33 10 3 " and 30 dys. (from Dec. 2, '08) 98 73
Gananoque Junction and Railway Statien. Gananoque and Seeley's Bay Gananoque and Street Letter Boxes Gananoque and Wilstead Gardenville and Wellers Bay Sta- tion.	E. A. Dorman, J. Sherby D. E. Jackson G. T. Kyes J. Dymond	15 23 54 1	18 3 13 3	12 " 15 00 12 " 300 00 12 " 145 00 12 " 200 00 12 " 40 00
Gilead and Pouchers Mills. Gilmour and Railway Station Glaumire and Millbridge. Glenburnie and The Corners. Glenfield and Vennacher Glen Millar and Trenton Glen Ross and Railway Station. Glenvale and Sharpton Godfrey and Reynoldston. Gooderham and Hadlington Gooderham and Hadlington. Gooderham and Ursa. Gosport and Napanee. do do Greenview and Maynooth. Grenadier Island and Poole's Resort Grafton and Railway Station Guerin and Railway Station Gull Creek and Tanworth. do do Gunter and McCrae. Gunter and St. Ola Railway Station	W. Člare. Chas. Gunter H. E. Lummiss. S. Shurtleff H. W. Snider. T. H. Sweetman C. Hoard S. J. Swain. Wm. Alport Jas. Patterson. E. A. Gould S. Kettle. S. W. Spencer. B. Outwater P. Fitzgerald D. E. Williams S. Howard S. Murphy A. McKinn A. H. Jones	$\begin{bmatrix} 3\\100 \text{ yds.} \\ 7\\4\\4\\3\frac{1}{8}\\60 \text{ rods} \\ 4\\7\\11\\\frac{1}{2}\\6\\19\frac{3}{4}\\19\frac{3}{4}\\19\frac{3}{4}\\19\frac{3}{4}\\7 \end{bmatrix}$	2 12 1 1 2 1 6 6 6 2 2 1 1 2 1 3 3 3 3 3 3 3 3 3 3 3 3 3 3	12 "

APPENDIX B—Continued.

Name of Route.	Name of Contractor.	Distance in Miles.	No. of Trips per Week.		Periods.	Amount.
Haliburton and Railway Station. Haliburton and Wicksteed. Halloway and Railway Station. Hall's Glen and Lakefield. Hall's Glen and Lakefield. Hall's Glen and Lakefield. Hall's Lake and Winden Harcourt and Kennaway. Harcourt and Railway Station. Harrowsmith and Sydenham. Hartsmere and Hermon. Hastings and Railway Station. do do Hastings and Rosemeath Havelock and Oak Lake. Havelock and Railway Station. Hermon and McArthur's Mills. do do Hiawatha and Peterbero. Highland Grove and Ry. Station. Hillier and Railway Station. Hillier and Rosehall Hoard's Station and Railway Stn.	O. H. Anderson. Etta Rose. D. Madill D. H. Little W. J. Cooper. W. Scott. D. Davis. F. C. Martin W. Wade. T. J. O'Neil A. Grumley. J. Braithwaite jr. S. Hubble D. D. Hogg. H. W. Roche. A. McArthur R. Harvie W. W. Cowie J. F. McMdlan W. W. Post R. H. Pettingell	13\\\\\\\\\\\\\\\\\\\\\\\\\\\\\\\\\\\\	1 2 3 3 2 1 6 6 6 2 6 6 6 6 2 2 4 4 2 6 6 6 2 4 4 2 4 4 4 4	12		\$ cts. 60 00 55 00 124 80 105 77 105 77 210 00 52 00 48 00 16 67 40 00 30 83 120 00 126 99 47 00 25 00 148 13 50 00 120 00 141 88 25 00
Indian River and Railway Station Ingle and Roblin. Irondale and Railway Station Ivanhoe and Railway Station Ivy Lea and Lansdowne Ivy Lea and Summer Resorts	J. Crawford P. A. Barr P. Sine M. H. McNeil	l l	12 2 12 12 12 3-6 6		Season 1908	75 00 50 00 62 60 180 00 97 00 129 00
Jellyby and Railway Station Jermyn and Lang Jones Falls and Morton. Judgeville and Toledo	M. Muchmore	300 yds. 4 3 4 ¹ / ₄	3 6 3 & 6 2	12 m 12 m 12 m 8 m	(from Aug. 1, '08)	50 00 120 00 79 00 50 00
Kilbirnie and Kingston Mills Kingston and Portsmouth, &c do do	J. Stewart. J. Lawless. T. C. Wilson. C. Quinn.	$\begin{array}{c} 1\frac{1}{2} \\ 1\frac{1}{2} \\ 4\frac{1}{4} \\ 2\frac{1}{4} \\ 2\frac{1}{4} \end{array}$	12 12 3 12 12	9 11 12 11 11 11	(to Dec. 31, '08) (from ") (to June 30, '08) (16 dys. to Aug. 16, '08)	37 50 24 64 162 50 40 00 40 00
Kingston and Newburgh Kingston and Perth Road	B. McConville C. H. Finkle W. Silver	$ \begin{array}{c c} 2\frac{1}{4} \\ 37 \\ 18 \end{array} $	12 6 6	7 " 12 " 12 "	(15 ds. from Aug. 16, '08	194 77 400 00 504 00
Kingston P.O. and Queen's University	J. J. Coyle E. R. Martin G. S. Vanorder . F. T. Stafford & E. F. Riuley	18 18 18	12 6 6 6		(15 ds. from Aug. 17, '08	1,092 00
Kingston and Willetsholme Kingston Station and G.T. Junction Kinmount and Mount Irwin Kinmount and Union Creek	H. M. Wenborn J. P. Hauley T. Peacock	$16\frac{1}{2}$	$\begin{array}{c c} 3 \\ 26 \\ 3 \end{array}$		(from Oct. 1, '08)	400 00 36 00 150 00 45 00

APPENDIX B-Continued.

Name of Route.	Name of Contractor.	Distance in Miles.	No. of Trips per Week.	Period.	Amount.
Lakefield and Lakeburst Lakefield and Railway Station. Lakefield and Young's Point Lake Opinicou and Perth Road. L'Amable and Bronson Station. Lang and Railway Station. Lansdowne and Melcombe. Lansdowne and Rockfield. Lansdowne and Railway Station. Lansdowne and Sand Bay Latimer and Wolf's Corners. Leinster and Overton. Leland and Oates. Lillies and Lyn Line Lake and Marlbank. Lochlin and Railway Station Long Lake and Mountain Grove. Lyn and Railway Station (B. & W. Lyn and Railway Station (G. T.)	W. H. Wallis E. Patience M. E. Travers J. Shamehorn	$11\frac{\frac{1}{2}}{16}$ 1 6	6 3 3 3	12 months. 12 " Season 1908-9. 12 " 12 " 12 " 12 " 12 " 12 " 12 " 12	8 cts, 480 00 103 29 200 01 120 00 100 00 93 75 135 00 62 60 152 18 62 50 88 00 65 60 100 00 100 60 40 00 112 50
Lyndhurst and Morton and Ry. Stn	R. Brownbridge.	23 & 31	6 12 & 6	12 "	55 00 94 50 345 00
McIntosh Mills and Mallorytown. McKenzie Lake and Madawaska Station. McLean and Parham Madoc and Queensboro. Madoc and Railway Station (C.O.). Madoc and Railway Station (C.P.). Madoc and Railway Station (G.T.). Mallorytown and Pooles Resort. Mallorytown and Rockport Mallorytown and Sherwood Springs Malone and Railway Station Manhard and Clarke's Crossing Maple Lake and Minden. Maple Lake and West Guilford Marmora and C.O. Ry. Junction.	J. Carswell H. Wood. E. Groves. G. Alcombrack. J. Henderson. W. J. Atkins. W. E. Williams. A. Dickey, Jr., W. A. Empey W. D. Nickle. T. Goodison.	14 81 81 81 61 61 71 61 71 71 71 71 71 71 71 71 71 7	1 2 6 2 19 24 6 & 3 6 3 6 3 6 3 2	12 " 12 " 12 " 12 " 13 " 14 " 15 " 15 " 16 " 17 " 18 " 19 " 19 " 10 " 11 " 11 " 11 " 11 " 11 " 11 " 11	94 00 89 00 300 00 187 80 295 00 125 00 321 31 150 00 80 00 40 00 270 00 65 00
Marmora and Shanick. Marmora and Stirling Maynooth and Railway Station Millbudge and Railway Station Minden and Railway Station Minto and Sine	M. Sheridan W. Hulin J. Haryett C. Donaldson A. E. Stinson	$ \begin{array}{c c} & 3 \\ & 16 \\ & 1\frac{1}{4} \\ & 7\frac{1}{2} \\ & 3 \end{array} $	12 2 6 6 6 12 3	12 " 12 " 12 " 12 " 12 " 12 " 12 " 12 "	146 26 80 00 385 00 140 85 95 00 206 58 70 00
Moira and West Huntingdon Railway Station. Moneymore and Roslin Morven and Napanee. Mountain Grove and Railway Stn. Mountain View and Rossmore. Mount Julian and Burleigh Road. Murray and Railway Station.	A. McDonald C. H. Clark P. Kennedy	100 rods.	1 6 12 6 3 24	12 " 12 " 12 " 12 " 12 " Season 1908-9. 12 months	39 00 152 56 40 40 300 00 49 97 185 00
Napanee and Street Letter Boxes Napanee and Switzerville Naphan and Poncher's Mills Newbliss and Irish Creek Station Newboro and Railway Station New Dublin and Bellamy's Station.	P. E. R. Miller. J. D. Naphan Geo. Pepper J. H. Butler	$ \begin{array}{c} 1\frac{1}{2} \\ 6 \\ 12\frac{1}{2} \\ 5 \end{array} $	18 3 2 6 24 6	12 "	75 00 96 00 72 12 109 22 149 48 150 00

APPENDIX B-Continued.

Name of Route.	Name of Contractor.	Distance in Miles.	No. of Trips per Week.		Period.	Amount.
Norwood and Railway Station		$\frac{1}{2}$	26	12 mo	nths	\$ cts.
Norwood and Warkworth and Hastings Railway Station	Chas. McDonald	16 & 6	6	12 "	•••••	460 00
Odessa and Railway Station Ormsby and Railway Station Ormsby and Thanet	S. Clark J. McKenzie W. Mackillican.	1 \$	12 12 2	12 " 7 " 9 "	(to Nov. 1, '08)	260 00 35 00 29 25
Parkhouse and Railway Station Parma and The Pines	J. B. LeBarge. W. E. Buck	72	3 3	12 "	3 45 3	31 20 71 83
Perth and Westport Peterboro and Railway Station Peterboro and Street Letter Boxes.	A. Reid	23 \frac{1}{2} & \frac{1}{4} 18 \text{ miles}	92 92	12 "		190 00 833 95
Peterboro and Warsaw Petworth and Yarker Phillipston and Poucher's Mills Picton and Port Milford.	J. Crowe J. C. Wallace	& 70 ft. 16 4 5	$\begin{bmatrix} 18 \\ 6 \\ 6 \\ 3 \end{bmatrix}$	12 " 12 " 11 " 12 "		150 00 85 00
Picton and Prinyer	F. C. Powers	$ \begin{array}{c c} & 19 \\ & 15 \\ & 17\frac{7}{2} \\ & 1 \end{array} $	$\begin{bmatrix} & 6 \\ & 6 \\ 24 \\ & 6 \end{bmatrix}$	12 " 12 " 12 " 12 "	Aug. 10, '08	304 62
Picton and Solmesville. Picton and South Bay. Picton and Street Letter Boxes. Picton, West Lake and West Point.	W. V. Pettet	$19\frac{1}{2}$	6 12	12 "		
Plevna and Clarendon Station Plevna and Lavant Station Point Traverse and South Bay Portland and Crosby Railway Stn Portland and Smith's Falls. Preneveou and Rylstone	H. Martin J. W. King P. M. Rosabeck. H. H. Henderson	& 50 rds. 22 17 8 5	3 3 3 12 6	12 " 12 " 12 " 12 " 12 " 12 "		
Pusey and Railway Station		& 400 ft.		12 "		131 24 50 00
Read and Shannonville		$\frac{13\frac{3}{4}}{3}$	6 2	12 "		267 50 25 00
St. Lawrence and Wolfe Island Sharbot Lake and Railway Station. Sharbot Lake and Zealand Sidney Crossing and Railway Stn	H. J. Thompson. H. J. Thompson.	$\begin{bmatrix} \frac{1}{8} \\ 5\frac{1}{2} \end{bmatrix}$	$\begin{bmatrix} 2 \\ 20 \\ 2 \end{bmatrix}$	12 " 12 " 12 "		175 00 208 60 75 00
Sillsville and The Pines	voort	1 7	6 6	12 "	and 15 days from	
Simcoe Island and Wolfe Island Soperton and Railway Station South Monaghan and Wallace Point	H. J. Cardwell	31 12 12 32	6 3	12 " 12 " 10 "	/6 T 1 100	104 00 50 00
Springville and Fraserville Railway Station Stirling and Railway Station Stirling and Street Letter Boxes	D. V. Trew J. G. Richards	3	6 18 6	12 " 12 " 12 "		100 00 93 90 15 65
Toledo and Forthton Station	G. Pepper	10	6	12 "		244 00

APPENDIX B-Continued.

Name of Route.	Name of Contractor.	Distance in Miles.	No. of Trips per Weck.	Period.	Amount.
					\$ cts.
Toledo and Irish Creek Station	do	9	6	1 month and 17 days to	34 01
Tory Hill and Railway Station Trenton and Railway Station Trenton and Wooler	J. E. Rathbun	10 rods.	36	Dec 2, '08' 12 months 12 "	
Tuftsville and Madoc Junction Tweed and Railway Station	S. Tufts	$320 \mathrm{yds}^{\frac{1}{15}}$		12 "	24 00 254 17
Unfraville and Turriff Railway Stn.	J. McCabe	4	3	12	117 00
Villiers and Railway Station	J. Hastie	2	6	12 "	123 00
Wellington and Railway Station	G. Pettingill	1 1	24	12 "	90 00
Wellman's Corner's and Railway Station West Huntingdon and Railway Stn.	T. Hubble A. Adams	2		12 "	150 00 50 00
Westport and Railway Station (B. & W.)	J. H. Whalen	1	24	12 "	156 50
(K. & P.) Westwood and Railway Station Willbur and Railway Station	S. Doherty	$\frac{20}{2\frac{1}{2}}$	6	12 "	$\begin{array}{c} 268 & 00 \\ 142 & 24 \\ 10 & 00 \end{array}$
Conveyance of Letter Carriers at Kingston	Kingston, Ports- mouth and Ca- taraqui E. Ry.			12 " Total	150 00 \$55,148 06

APPENDIX B-Continued.

TORONTO POSTAL DIVISION.

Detail of all payments for Mail Transportation in Toronto Postal Division, made within the year ended March 31, 1909.

Name of Route.	Name of Contractor.	Disrance in Miles.	No. of Trips per Week.	Period.	Amount.
Allanburg and G.T. Ry. Station Allandale and Holly Allandale and Painswick Allandale and G.T. Ry. Station Allan Park and C.P. Railway Station and Letter Box Allensville and G.T. Railway Catch Post	J. A. Bissell W. Lambert R. H. Johnson R. Veitch H. Bartz M. Sullivan P. R. Owens G. C. McGuire M. Savard M. Middaugh W. Bloxham E. A. Averill F. Adams G. Herd M. McNicol	133 177 312 4 1034 1 12 6 6 144 33 312 188	3 6 3 6 6 2 12 12 12 12 12 12 12 12 12 12 12 12 1	12 months	\$ cts. 156 00 500 00 112 48 64 75 156 24 75 00 124 00 62 50 62 50 150 00 140 00 125 00 38 50
Alliston and Elmgrove	J. H. Johnston.	$ \begin{array}{c c} 11\frac{1}{2} \\ 9 \end{array} $	6 24 6	12 "	202 00 87 64 234 72 31 30
Train Alloa, Snelgrove and Snelgrove and Railway Station Alport and Bracebridge Alsaee and Nipissing Alsfeldt and G.T. Railway Station Alton and G.T. Ry. Mail Catch	W. Gambell H. F. Bickmore. J. Gerber, sr H. Ziegler R. Clark	3½ 4 7 1¼ ½	6 3 3 6 12	12 " 12 " 12 " 12 " 12 " 12 " 12 " 12 "	200 00 75 00 94 00 100 16 115 00
Post		11	12	8 " and 5 days (from July 27, '08)	149 10 80 80
Amber and Milliken G.T. Railway Station. Anigari and Railway Station. Ancaster and Hamilton. Angus and Baxter. Angus and Railway Station. Ansonia and Thessalon. Anten Mills and Catch Post. Antioch and Grassmere.	G. A. Prentice. A. B. Hurrell. D. Morrison W. Pearce. H. L. TarBush A. Brandon. J. McLaughlan G. Field	$\begin{array}{c} 12\frac{1}{2}\frac{1}{18}\\ 7\\ 7\\ 1\frac{1}{2}\frac{1}{18}\\ 8\\ 10\\ 10\\ \frac{34}{4}\\ \end{array}$	6 18 12 3 24 1 6 1 1 6	12 " 12 " 12 months. 12 " 12 " 12 months. 12 " 10 months. 10 " 10 months 12 " 12 months 12 " 13 months 14 months 15 months 16 months 17	290 00 97 48 555 02 140 00 48 00 49 00 60 00 17 55 76 02
Appleby Corner and Warren Apto and Phelpston Ry. Station Ariel and Catch Post	J. O'Neill	7 6 3 11	6 6	12 "	$\begin{array}{c} 125 & 00 \\ 200 & 00 \\ 24 & 61 \end{array}$

APPENDIX B-Continued.

DETAIL of all payments for Mail Transportation in Toronto Postal Division, &c.—Continued.

Name of Route.	Name of Contractor.	Distance in Miles,	No. of Trips per Week.	Period.	Amount.
Athlone and Tottenham	E. House J. Murray D. Smith W. R. Brock E. Shaw E. Horn C. Mitchell G. Fallis J. Storry E. Lanigan do do C. P. Skelly J. Sundy Strasler Bros H. Evans	13 8 1 1 1 1 1 1 1 1 1 1 1 1 1 1 1 1 1 1 1	12 12 3 3 2 6 6 6 3 6 6 24 30 24 6 6 12 24 6 6 6 12 12 12 13 14 14 15 16 16 16 17 18 18 18 18 18 18 18 18 18 18 18 18 18	9 mos. and 16 dys. (from June 15, '09). 12 " 12 " 12 " 12 " 12 " 12 " 12 " 13 " (to June 30, '08) 3 " (to Sept. 30, '08) 6 " (fr. Sept. 30, '08) 12 " 12 " 12 " 13 " and extra trips.	\$ cts. 51 60 59 47 127 48 180 00 86 00 48 00 160 00 49 92 183 64 25 55 27 38 43 82 289 00 120 49 253 16 391 25
Avening and G.T. Railway Station Axe Lake and Sprucedale. Ayton and Hampden. Ayton and Nenagh. Ayton and G.T. Railway Station. do Azilda and Railway Station	E. A. Pringle. J. McPherson. H. Byers. W. Umbach. W. Kenna. do O. Ranger.			12 " 12 " 12 " 12 " 10 m. 13 d. (to Feb. 13 '09) 1 m. 15 d. (fr. Feb.13, '08) 12 months Seasons 1908-09 12 months	120 00 237 00 140 40 52 00 74 53 14 92 125 00 60 00 241 45 52 00
Balsam Lake and Glen Arm. Banda and Glencairn Ry. Station. Barday and Stroud. Bardsville and Falkenburg Station. Barkway and Washago. do do Barnesdale and C.N. Ry. Station. Barnesdale and Mc on Falls. Barrie and Hillsdale. Barrie and Hillsdale. Barrie and G.T. Railway Station. Barrie and G.T. Railway Station. Barrie Island and Gore Bay. Bar River and C.P. Railway Station Batchawana and Goulais Bay.	J. Copp R. C. Webster. R. J. Hargrave. H.Smiddle Brook G. Barclay R. Goltz. F. Plewis. F. H. Nichols. F. J. Bradley. D. Sweet. W. J. Shanahan J. W. Cook. E. Sevigny. W. Armstrong. J. Jeffkins. J. W. Collings. A. S. Chapman.	$\begin{bmatrix} 6^2 \\ 6 \\ 4\frac{1}{4} \\ 2\frac{1}{2} \\ 3 \\ 6\frac{1}{2} \\ 21 \\ 21 \\ 14 \\ 16 \\ 5 \\ 10 \\ 5 \\ 12 \\ 23 \\ 4 \\ 4 \\ 23 \\ 4 \\ 4 \\ 4 \\ 6 \\ 5 \\ 12 \\ 23 \\ 4 \\ 4 \\ 4 \\ 6 \\ 5 \\ 12 \\ 23 \\ 4 \\ 4 \\ 6 \\ 6 \\ 6 \\ 7 \\ 8 \\ 8 \\ 10 \\ 10 \\ 8 \\ 8 \\ 10 \\ 10 \\ 1$	3 24 24 6 6 12 2 2 2 6 6 6 3 3 3 12 1 6 6 6 73 18 1 2 3 6 6 6 3 6 6 6 6 6 6 6 6 6 6 6 6 6 6	12	275 00 250 40 120 00 250 00 18 75 77 00 13 00 72 00 148 48 125 00 150 00 150 00 150 50 107 227 108 00 168 30 17 20 180 00 181 83 194 48 118 39 41 00 59 41
Batteau and G.T. Railway Station. Baysville and Bracebridge Baysville and Dorset Baysville and Newholm. Beamsville and Campden. Beamsville and Tintern do Bear Cave and Rosseau Beaumaris and Hutton House 24—A8½	M. S. Jackson	16	6 6 2 6 6 6 1	12 months. 12 " 12 " 12 " 12 " 13 " (fr. July 1, '08) 3 " (to June 30,'08) 9 " (from "	93 90 302 00 379 00 80 00 165 00 101 25 303 75 47 48

APPENDIX B-Continued.

Continued.							
Name of Route.	Name of Contracteur.	Distance m Miles,	No. of Trips per week.	Period.	Amount.		
Beaverdale and Markdale Beaverton and C.N. Railway Station Beaverton and G.T. Ry. Station	J. Lyttle G.H. Williamson	10	$\begin{bmatrix} 3 \\ 12 \\ 24 \end{bmatrix}$	12 months	\$ c. 145 00 75 12 97 00		
Belfountain and C.P. Ry. Station. Bell Front and Lefter (L.T. Pail	W. C McCut- cheon W. Ramsay	$1\frac{3}{4}$	24 12	12 " 12 "	235 00 135 00		
Belwood and Craigholme. Bellwood and Deacon Belwood and C. P. Ry. Station Bent River and Utterson. Berkeley and Gloscott. Berkeley and Harkaway. Berkeley and C. P. Ry. Station. Berriedale and Catch Post. Berthaville and Verner. Bethaney and G. T. Ry. Station Bexley and Head Lake. Bexley and Kirkfield. Binbrook and Glanford G. T. Ry.	J. Hanna. J. Greer, jr. R. English A. Clark. E. Sargent. A. Legendre. J. Hadden. S. J. Ryan F.R.J. McKague	$\begin{array}{c} 1\\ 3\frac{3}{4}\\ 11\\ 2\\ 14\frac{1}{2}\\ 15\\ 47\\ 6\\ 9\frac{1}{2}\\ \frac{1}{2}\\ \frac{1}{2}$	3 2 12 3 2-3 6 12 3 1 12 3 6	12 "	94 40 37 50 20 00 100 00 72 00 50 08 370 43 141 66 330 00 110 09 31 20 50 00 83 00 495 00		
Station Binkham and Erin Biscotasing and C. P. Ry. Station. Black Bank and Lisle Ry. Station. Black Creek and Railway Station. Blackstock and Purple Hill.	J. Harrison A. Cowan G. T. S. Train A. Duffin C. H. Jenks W. Bartley P. J. Harrison	$\frac{4\frac{1}{2}}{300 \text{ ft.}}$	2	12 " 12 " 12 " 12 " 12 " 12 " 12 " 19 " 15 d. (from June	203 45 69 00 60 00 351 08 40 00 48 00		
Blackwater and G. T. Ry. Station. Blind River and C. P. Ry. Station.	D. Ferguson J. Allin F. D. Pepin J. O'Leary R. Garlick M. Thomas W. J. Thomas T. McArthur	$\begin{bmatrix} 4 & 4 & 4 & 4 & 4 & 4 & 4 & 4 & 4 & 4 $	3 3 24 14 14 3 18 2 2 6	16, '08) 2 " (to May 31, '08) 10 " (frem do) 12 " 12 " 12 " 6 " (to Sept. 30, '08) 6 " (from do) 12 "	93 00 15 83 100 00 100 16 237 25 156 00 105 48 37 50 37 50 250 00		
Mount Hope Bolton and C. P. Railway Station. Roothville and Proton Station Bourdeau and Whitehall Bowling Green and Laurel C. P.	R. Cronin	$\begin{array}{c} 5\frac{1}{2} & & 11\frac{1}{2} \\ & 10\frac{3}{4} \\ & 5 \end{array}$	3-6 24 3 3	12 "	$\begin{array}{c} 285 \ 00 \\ 23 \ 00 \\ 199 \ 00 \\ 72 \ 00 \end{array}$		
Bowmanville Caesarea. Bowmanville and Courtice. do do Bowmanville and G. T. Ry. Station Bowmanville and Tyrone. Boyle and Fenwick Bracebridge and Fraserburg Bracebridge and Gravenburst.	C. Williams C. W. Lent J. Walter W. G. Glover W. H. Moore W. H. Smith W. H Stonehouse D. Kernaghan	11	6 6 6 6 12 6 6 2 6	12 " (12 " (12 " (13 " (14 " (219 00 525 00 32 82 98 46 70 00 200 00 125 00 150 00 81 20		
Bracebridge and Hutton House Bracebridge and Point Kaye Bracebridge and Railway Station Bracebridge and Utfington	J. Kave	$ \begin{array}{c c} 18\frac{1}{2} \\ 21\frac{1}{2} \\ 12 \end{array} $	$\begin{array}{c} 1 \\ 2 \\ 37 & 25 \\ 3 \end{array}$	Seasons 1908-09	42 00 82 00 197 67 160 00		

APPENDIX B-Continued.

DETAIL of all payments for Mail Transportation in Toronto Postal Division, &c .- Continued.

ac. — Continueu.							
Name of Route.	Name of Contractor.	Distance in Miles,	No. of Trips per Week.	Period.	Amount.		
Bracebridge and Wharf Bracebridge and Ziska Brackenrig and Port Carling Bracondale and Wychwook Park Bradford and Newton Robinson Bradford and G. T. Ry. Station Brae Lake and South River. Brampton and Huttonsville Brampton and C. P. Railway Stn Brechin and G. T. Railway Stn Brechin and G. T. Railway Stn Brentwood and Bridgeburg and Railway Station Bridgeburg and Shipyards. Bridgeburg and Transfer of Mails. Brisbane and Coningsby Britainville and Long Bay.	J. Killen A. Ennis C. Webb C. Melbourne C. Melbourne W. L. Taylor M. O. Hyatt T. Thauburn E. Vickers J. Coster S. C. Warner D. I. Hawkinson W. J. Brown	4	12 2 3 12 6 6 24 42 6 6 3 6	Season 1908 do 12 months 12	\$ cts. 70 60 58 50 138 84 125 00 365 00 75 00 90 00 150 00 265 00 265 00 262 48 295 00 93 96 229 16		
Bronte and G. T. Railway Station. Brookfield and C. P. Railway Stn. Brookholm and Owen Sound Brookholm and Shouldice. Brooklin and G. T. Railway Stn. Brougham and Markham Brougham and Whitby Brown Hill and Railway Station. Brown's Nurseries and Ridgeville. Bruce Mines and Cloudslee Bruce Mines and C. P. Railway Stn	sureties J. S. McDonald, M. Topp J. D. Stoddart T. Skinner J. Pile H. Bennett J. Scott J. Merchant E. C. Morris N. McEwen	$\begin{array}{c} 5\\ 1_{\frac{1}{4}}^{\frac{1}{4}}\\ 2\\ 7_{\frac{1}{2}}^{\frac{1}{4}}\\ 26_{\frac{1}{4}}^{\frac{1}{4}}\\ 12\\ 1_{\frac{1}{4}}^{\frac{1}{4}}\\ 5 \end{array}$	6 2	12 "	50 00 106 40 50 00 75 00 115 00 112 68 400 00 340 00 62 60 158 00 52 00		
Bruce Wines and Pudal Bank and	way Co	2	14	12 "	175 00		
Burk's Falls and Doe Lake	J. Gillespie J. Gray T. Thorn W. Healey J. Burr C. Williams	$\begin{array}{c} 11\frac{1}{2} \\ 8 \\ 8 \\ 12 \\ 1\frac{3}{4}\frac{1}{4}\frac{1}{2} \\ 4\frac{1}{2}\frac{3}{2}\frac{1}{8}\frac{1}{4} \\ 9\frac{1}{2} \\ 29 \\ 1 \end{array}$	1 2 6 6 6 12 12	3 " 23 d. f. Dec. 9, '08 12 "	142 50 80 00 17 18 110 00 38 50 12 50 183 33 6 25 68 75 224 00 579 12		
Barnaby and Railway Station Burnside and Uhthoff do do Burnt River and G. T. Ry. Stn Bury's Green and do Byng Inlet North & Byng Inlet R. S do Byng Inlet North and French River	J. Bryon. W. Bamford H. Bray. M. Hubbert W. A. Kinnard J. Shelswell T. McKinley S. Suddaby Y. Smith A. Germain W. E. Bigwood A. Germain H. Cleland	1 12 14 1 14 1 14 1 14 1 14 1 14 1 14 1	36. 2 6 12 12 6 12 2 12 6 2 2 12 2 3 3 3 3	12 "	540 72 46 46 90 90 15 00 87 68 75 00 14 33 62 60 45 00 48 00 118 20 10 00 91 35		

APPENDIX B-Continued.

	. N.	e in	per .		
Name of Route.	Name	Distance Miles.	Number Trips Week.	Period.	Amount.
	Contractor.	Dis	N I	İ	
					\$ c.
Cache Bay and Field	L. G. Parent	13	2-3	12 months	
Cache Bay and Veuve River	M. Steep	700 yas.	24	12 "	
Cache Bay and Veuve River Caistorville and Canfield	J. Harkins	8 3	6 3	12 "	
Calderwood and G.T. Railway Str Caldwell and Caledon	. W. J. Brown	52	6	12 "	
Caledon and C. P. Karlway Station), do	, 5	24	12 "	
Caledon East and G.T. Ry. Station	I. J. W. Phillips	500 yds.	6	4 " 17 days (to Aug	20 00
do do .	. do	500 yds.	12	17, '08)	m
Caledonia and Empire	J. W. McMillan	163	6	Aug. 17, '08)	44 89
Callender and G.T. Railway Stn. Callender and Wisawasa. Cambray and Lindsay.	. G. L. Bailey	$\frac{108}{19}$	24	12 "	200 00
Callender and Wisawasa	T. Whyte	$\frac{2\frac{3}{4}}{10\frac{3}{4}}$	6	12 "	
Cameron and G.T. Railway Stn.	P. Northeott	104	12	12 "	75 00
Cameron and G.T. Railway Stn., Camilla and Granger	. W. J. Dynes	$6\frac{7}{2}$	3 3	12 "	
Camilla and Whittington	. H. Patten	1 6	2	12 "	
Campbelleroft and G.T. Ry. Stn.	A. Smith	70 ft.	6	12 "	. 40 00
Campbelleroft and G.T. Ry. Stn., Campbellville and C.P. Ry. Stn., Camperdown and G.T. Railwa	. M. Beattie	18	6-12	11 " 11 days (fro Apr. 20, '08)	m 116 86
Uatch Post	- Id. Barelay	1 4 rds.	12	12 "	
Canfield to Darling Road and Canboro to Warner Cannington and G.T. Railway Str	J. G. Cline	6, 23	6-3	12 "	273 84
Cannington and G.T. Railway Str	ı. J. H. Francis	5, 24	24	12 "	. 125 00
Cannington and Wilfrid	U. Kogers	84	$\frac{6}{2}$	12 "	
Carden and Dalrymple	P. McCarthy	5	2	12 "	62 48
Carluke and Hamilton	. G. Morton	131	6	12 "	
Cartier and C.P. Railway Station	. L. MaeMillan	.	14	12 "	
Cashtown and Creemore Castlemore and Kleinburg Ry. Str	L. J. Colomboun	9	6	12 "	
Cataract and C.P. Railway Stn	. A. H. Van Wyck	14	$\frac{6}{12}$	12 "	
Cataract and C.P. Railway Stn Cedar Brae and C.N. Railway Str. Cedar Dale and G.T. Railway Str. Cedar Valley and C.N. Ry Str.	n. F. Cain	200 yds.	12	12 "	
Cedar Valley and C.N. Ry. Stn	H. Widdifield.	300 vds	$\frac{3}{12}$	12 "	
Cedarville and Mount Forest	. C. Robinson	11-21	6	12 "	499 00
Chantler and Catch Post	E. S. Keenan P. A. Mulligan	200 ft.	6 14	12 "	
Chatsworth and Chesley	. J. Sinelair	24	6		800 00
Chatsworth and Durham do do	J. Creasor	$\frac{20}{20}$	6 6	12 " (to Feb. 28, '08	595 83 54 17
Chatsworth and C. P. Railway St.	ı. G. J. Blyth	1	24	112 "	. 206 58
Chatsworth and Walter's Falls Chelmsford and Hanmer Chelmsford and C. P. Railway Str	. A. Abercrombie.	$12\frac{1}{3}$ $17\frac{1}{3}$	6 6	12 "	
Chelmsford and C.P. Railway Str	S. Irwin	1/3	14	12 "	291 64
Cheltenham to Campbells Cros	S,		10.0		194 00
and Cheltenham to Railway Str Cheltenham and G.T. Railway Str	n. P. Ferguson		12-6	12 " (to Sept. 30, '08	3). 424 00 23 50
do do Christian Island and Lafontaine.	. A. Frame	2 2	6	6 " from "	23 50
Christian Island and Lafontaine. Christian Valley and Nipissing	R. Rowlandson	$\frac{8}{2\frac{1}{2}}$	2 3	12 "] 200 00 m
				Jan. 19, '09).	15 20
Churchill and Railway Station Churchill and C.P. Railway Stn.	L. M. Kearney	$\frac{2\frac{1}{2}}{2}$	12 6	12 "	
Claremont and C.P. Railway Stn	R. Besse	10004	12	12 "	156 50
Clarke and Newtonville Rv. Str.	W. Rutherford	$\frac{65}{8}$	6	12 "	$\begin{array}{c ccccccccccccccccccccccccccccccccccc$
Churchill and C. P. Railway Stn. Claremont and C. P. Railway Stn Clarke and Kendal. Clarke and Newtonville Ry. Stn. Clarksburg and Duncan.	.J. Howard	10	6	12 "	400 00

APPENDIX B-Continued.

ac.—Continueu.						
Name of Route.	Name of Contractor.	Distance in Miles,	No. of Trips per Week.	Period.	Amount.	
Coldwater and G. T. Railway Stan. Coleman and G. T. Railway Station Collingwood and Gibraltar Collingwood and Gibraltar Collingwood & Street Letter Boxes Colling's Inlet and Killarney Colwell and G. T. Railway Station. Commanda and Restoule Concord and Thornhill Railway Station. Conniston and Catch Post Connor and Palgrave Cookstown and G. T. Railway Stn. Cookswille and C. P. Railway Stn. Copetown and Orkney Copper Cliff and C.P. Railway Stn. do Copper Cliff and Sudbury Corbetton and C. P. Railway Stn. Corwhin and Campbellville Ry. Stn do Coulson and Orillia Craigie Lea and Gregory Craigie Lea and Wharf Craigie Lea and Wharf Craigie Lea and Wharf Craigie Lea and G. T. Ry. Stn	Isaac Thompson E. M. Clarkson M. Perkins A. Taplin F. C. Fielding R. J. Woodcock R. C. Reid W. H. Lovering W. C. Richardson G. Barr do S. D. Eplett J. McCulloch H. & J. McLean J. S. Duncan J. S. Duncan J. S. Duncan G. S. Rowe J. Atchison J. L. McDonald D. O'Brien H. Wallace H. Coleman C. F. Colwell A. P. Thompson R. A. Watte R. Gegear J. M. Kelly J. L. McEll J. M. Kelly J. L. McLen R. Gegear J. M. Kelly J. L. McLen R. Gegear J. M. Kelly J. L. McLen J. L. Meters J. Maters Anne Campbell A. Leitch T. Waters A. Fleming J. Teasdale S. Anderson G. G. Smith	16 525 66 66 66 66 11 12½ 33 33½ 33 10 500 yds. 12, 13, ¼ 13 30 rds. 10 75 yds. 16 50 yds.	6 12 12 3 6 6 6 6 2 3 3 3 3 24 24 18 8 2 12 2 12 6 6 3 3 -1 2 2 6 6 3 6 6 6 6 6 6 6 6 6 6 6 6 6 6 6	12	\$ cts. 313 00 390 00 80 00 60 60 60 60 243 00 121 24 595 00 450 00 117 60 74 00 143 98 199 00 235 00 350 00 140 00 223 00 81 38 5 68 156 50 75 00 298 00 205 00 150 24 180 00 205 00 150 24 180 00 205 00 150 24 180 00 205 00 150 24 180 00 205 00 150 24 180 00 205 00 150 24 180 00 205 00 150 24 180 00 205 00 150 24 180 00 205 00 150 24 180 00 205 00 150 24 180 00 205 00 150 24 180 00 25 00 25 00 25 00 26 00 27 30 28 00 28 00 29 00 20 5	
Creemore and G. T. Ry. Station. Creighton Mines and Railway Stn. Creswell and Manilla Jct. Ry. Stn. Creswell and Salem Corners. Crieff and Puslinch. Crossland and Phelpston. do do do Crowland and Welland. Cruickshank and Shallow Lake. Crystal Beach and G. T. Ry. Stn. Crystal Beach and Wharf. Cutler and C. P. Railway Station. Dam Creek and Railway Station. Darlington and G.T. Ry. Station. do do	H. M. Johnston. N. Sinelair D. McDonald. M. Langman E. Hayes L. Shanahan H. L. Pratt. D. Cameron E. A. Buck E. A. Buck J. O'Driscell	2½ 3 19 19 19 11 1½ 1½ 1½ 1½ 1½ 1½ 1½ 1½ 1½ 1½ 1½ 1½	24 6 12 3 3 6 3 12 12 14 3 12 12 14 12 12	12 " 12 " 12 " 12 " 12 " 12 " 12 " 12 "	93 90 31 20 60 00 100 00 150 92 246 80 250 00 75 00 89 55 25 00 215 80 90 00 90 00	

APPENDIX B-Continued.

Name of Route.	Name of Contractor.	Distance in Miles.	No. of Trips per Week.	Period.	Amount.
Dunchurch and Parry Sound Dunchurch and Whitestone Dundalk and Hopeville. Dundalk and Kingscote. Dundalk and Kingscote. Dundalk and McIntyre. Dundalk and C.P. Railway Station. Dundas and Street Letter Boxes. Dundas and Sheffield Dunedin and Lavender. Dunn's Valley and Ophir Dunnville and G.T. Railway Stn. Dunnville and Welland Port. Dunsford and Pleasant Point Dunsford and Pleasant Point Dunsford and C.P. Railway Station. Dintroon and Maxwell. Duntroon and Russell. Durham and C.P. Railway Station. do Durham and G.T. Railway Station. do Durham and G.T. Railway Station. do Durham and Walkerton. Dwight and Fox Point.	W. J. Beharriell W. Rowan. R. Baynes H. R. Nesbitt. J. K. Meredith. R. Robertson. J. P. Quinn. W. Gager A. Thompson. G. Tough. J. C. White. J. L. Lewis. M. Peacock. C. Downey. M. D. Morgan. P. Sterne. W. W. Ramage. J. Curry H. Wood. R. A. Creasor. J. E. Cox. J. H. Scott. T. Marrie. M. McIntyre. E. Hanbury. G. Brown. G. W. Hendrie. W. J. Weatherall A. Cooper. J. J. McGraw. W. H. Fluelling. C. Hore. W. Gordon. W. Seutt. T. Brown. M. McI. Russell. W. A. Tucker. W. Lougheed. W. Lougheed. V. Hendrie. W. Lougheed. V. Lougheed.	14½ 1,143, 100 yds. 200 yds. 3½ 5,12 6 6 5,15 5,15 8 9 14½ 1,19¾ & 204 1,13 1,10 1,10 1,10 1,10 1,10 1,10 1,10	3 12 3 2 3 6 6 6 6 3 6 6 3 6	12 months	\$ cts. 80 00 149 00 140 00 182 00 48 00 50 00 80 80 80 8 46 350 00 92 00 304 00 150 00 100 31 300 00 75 00 300 00 150 00 230 00 125 20 81 44 425 00 123 77 52 00 187 80 456 48 201 00 78 24 217 58 118 75 313 00 384 48 31 64 15 65 172 15 347 68
Eagle Lake and Sunbridgedo do do Earnsclifle and Rosemont. Ebordale and Markdale Echo Bay and C. P. Railway Stn Echo Bay and Sylvan Valley	A. Towle R. Bradley M. Smith D. Robertson	$\begin{bmatrix} 7 \\ 7 \\ 5\frac{1}{5} \\ 12\frac{1}{5} \\ \frac{1}{6} \\ 6\frac{1}{2} \end{bmatrix}$	$\begin{bmatrix} 2 \\ 2 \\ 6 \\ 3 \\ 12 \\ 3 \end{bmatrix}$	9 " (to Dec. 31, '08) 3 " from " 12 " 12 " 12 " 12 "	56 25 18 75 200 00 250 00 156 50 164 25

APPENDIX B—Continued.

		nunuea	•				
Name of Route.	Name of Contractor.	Distance in Miles,	No.of Trips per Week,	Period.		Amount.	
							\$ ets.
Eden Mills and Guelph Edenvale and Minesing Edgar and Hawkesbury G. T. Rail-	J. Elliott	16 6	6 6	12 1	non'	ths	350 00 73 50
·	T. W. Montgom- ery	12,131	6	12	11		482 98
Edgeley and Thornhill G. T. Railway Station	R. Sawdon	2	12	12	17		195 00
Egbert and G. T. Railway Catch Post	G. Thompson	3	6	3	**	(to June 30, '08)	22 50
do do	M. Mullin E. Hartnett	3	6 3	9	11	(from ") (to April 30, '08)	82 50 10 33
do do	H. Hunsburger .	10	3	11 12	11	(from "	113 66 60 00
Elder and Mono Centre Elder's Mills and C. P. Ry. Station	G. P. Elder	41/2	6	12	11		60 00
Elia and G. T. Railway Station Elizabethville and Port Hope	J. F. Beatty	$32^{\frac{1}{2}}$	6	$\frac{12}{12}$	11		90 00 500 00
Elmbank and MaltonElmvale and Gibson	J. Harrison	20	6 3	12	11	11 dys. to Oct.	379 32
do do	W. W. Spring	12	6	5	11	11, '08	79 43
Elmvale and G. T. Railway Station	T. Mathewson	1/2	18	12	11	1, 68	282 06 99 48
Emberson and Huntsville	G. T. Young	10	2	$\frac{12}{12}$	11		156 00 100 00
Emery and C. P. Railway Station. Emsdale and G. T. Railway Station Ennis and Loretto	F. W. Brooks	270 yds.	12	12 12	ы		90 00 50 00
Ennismore and Frankhill	C. Lowes	6	1	12	11		70.00
Epping and Meaford Erin and Guelph	W. H. Carton W. Chisholm	$\frac{17\frac{1}{2}}{20}$	6	12 12	17		$610 00 \\ 400 08$
Erin and C. P. Railway Station Espanola and Catch Post	The Spanish Riv-	1	12	12	11		93 90
	er Pulp & Pa- per Co	11	14	12	11		153 33
Espanola Station and C. P. Railway Station			6	4	11	(from Dec. 1, '08)	16 66
Etwell and Huntsville	A. Robinson	8	3	5	11	(dys. from Oct. 23, '08)	85 00
Excelsior and Kagawong	H. L. Corbier	10	1	12	11	20, 00,	78 00
Valabalan and Danner A Cont	4 337	0.1		10			100.00
Fairbairn and Davenport Station Fairbairn and Fenelon Falls Fairholme and Lorimer Lake Fair Valley and Warminster	T. E. Tiers	$\frac{3\frac{1}{2}}{8}$	6 2	12 12	11		160 00 105 00
Fair Valley and Warminster	W. C. Ferris J. Thornton	7 4	3 3	12 12	11		127 48 100 00
Falkenburg Station and Ry. Stn	M. Kankin	11	12 12	12 12	17		313 00 78 25
Falkenburg and Windermere	D. Fife	171	3	12	11		404 00
Fawkham and Washago Ry. Station Fenelon Falls and G. T. Ry. Stn.	H. Brook	31	18	12 12	11		150 24 89 19
Fenwick and T. H. & B. Rv. Stn.	E. Rice	5 1 5 5		12 12	**		78 25 275 00
Fenwick and River Bend Fenwick and St. John's West	J. A. McQueen .	9	6	12 12	11		275 00 480 00
Fenwick and Welland. Fergus and Living Spring. Fern Glen and Railway Station.	W. Marshall	$\frac{10}{6}$	2	112	11		75 00
reasemon and G. I. hv. Station.	E. Jancowski	11/3	3 24	12 12	11		70 20 112 68
Fetherston and Parry Harbour	M. A. Peake	12.15 rds	3 6	12 12	11		$\frac{100}{234} \frac{00}{00}$
reversham and Lady Bank	J. G. Myers	5	2	12	11		64 00 85 00
Finger Board and Sonya		$\begin{array}{c} 2\frac{1}{2} \\ 2 \end{array}$		12 12	11		100 00

APPENDIX B—Continued.

			· 		
Name of Route.	Name of Contractor.	Distance in Miles.	No. of Trips per Week.	Period.	Amount
					\$ cts.
Flesherton and Kimberley	DOM	$\begin{bmatrix} 10\frac{1}{2}, & 6\frac{1}{2} \\ 10\frac{1}{2}, & 6\frac{1}{2} \\ 1\frac{1}{4} \\ 1\frac{1}{4} \\ 7\frac{1}{4} \\ 100 & \text{ft.} \\ 14\frac{3}{4} \end{bmatrix}$	$\begin{bmatrix} & & & & & & & & \\ & & & & & \\ & & & & & & \\ & & & & & \\ & & & & & & \\ & & & & & \\ & & & & & \\ & & & & & \\ & & & & & \\ & & & & & \\ & & & & & \\ & & & & & \\ & & & & & \\ & & & & & \\ & & & & & \\ & & & & & \\ & & & & & \\ & & & & & \\ & & & & & \\ & & & \\ & & & & \\ $	12 months	697 00 149 00 583 32 60 00 250 40 70 00 179 00
Freelton and Mountsberg	J. Mount	3_{2}^{1}	6	12 "	170 00
Freeman and Railway Station French River and Pickerel River Railway Station		10	30	12 "	125 20
				Sept. 11, '08)	435 00
Galt and SheffieldGamebridge and Railway StationGarden River and Railway Station	J. Ramchirel D. McBain	$\begin{array}{c} 6 \\ 1\frac{1}{2} \end{array}$	6 12	12 "	162 00 100 00
	ham	11	7	12 "	182 50
Garry Owen and Owen Sound Garson and Sudbury	A. McIntyre	$\frac{10}{11\frac{1}{2}}$	3 3	12 " (to April 30, '08)	196 00 27 08
do do	R. H. Carmichael		3	2 " and 22 days (to July 22, '08	67 11
do do	A. McIntyre	$11\frac{1}{2}$	3	8 " and 11 days (from	
Gasfield and Stromness Station	G. Rinker	134	6 6	July 22, '08)	207 88 80 00 80 00
Gas Line and G. F. K. Catch Post. Geneva Park and Longford Mills . Georgetown and Glen Williams	C. J. Atkinson	$\frac{2}{2}$	$\begin{vmatrix} 6 \\ 12 \end{vmatrix}$	Season 1908	$egin{array}{cccccccccccccccccccccccccccccccccccc$
Georgetown and Railway Station	N. A. McCallum	$\frac{1}{2}$	18	12 "	175 00
Georgina Island and Virginia Germania and Gravenhurst	J. E. Rosgar	$\frac{4}{13\frac{1}{2}}$	2 3	12 ""	$\begin{vmatrix} 40 & 00 \\ 275 & 00 \end{vmatrix}$
Gertrude Mine and Ry. Station Gilchrist and Shanty Bay	A. McDonald	10 yds. 4	$\begin{bmatrix} 6 \\ 6 \end{bmatrix}$	12 "	24 00 185 00
Gilford and G. T. Ry. Station	J. A. Blain	18	24	12 "	62 60
Glamorgan and Millbrook		$\frac{6}{\frac{1}{2}}$	2 6	12 "	125 00 68 86
Glenarm and Woodville	S. Dumond	22	6	12 "	425 00
Glencairn and Railway Station Gleneden and Mount Forest	R. Clark	5	6 3	12 "	60 00 100 00
Glenelg Centre and Pomona	W. H. Arrow-	23	3	30 days (from Mar. 2, '09)	6 25
Glen Huron and Railway Station	J. R. Hamilton.	$1\frac{1}{2}$	6	12 months	140 00
Glenila and Maple Island		5	1	11 and 27 days to Mar. 27, '09	64 27
Glen Major and Myrtle Glen Orchard and Redwood. Glen Orchard and Whiteside Glenila and Newmarket Goldenburgh and Sowerby. Goodwood and Railway Station. Gowden Bay and Pailmay Station.	C. Hartle	7 23	$\begin{vmatrix} 6 \\ 3 \end{vmatrix}$	12 "	187 00 48 00
Glen Orchard and Whiteside	do	$\tilde{1}\frac{1}{2}$	3	Season 1908	33 60
Glenila and Newmarket	T. Somerville	$\frac{3\frac{7}{2}}{6}$	$\begin{bmatrix} 6 \\ 1 \end{bmatrix}$	12 months	120 00 78 00
Goodwood and Railway Station	J. Jarvls	1 8	12	12 "	40 00
troition Day and Italiway Station.	Ter a lite a little tile t a	TOO FUS.	12	12 "	78 25 130 00
Gordon Lake and Leeburn	J. W. Alderson.	10	- 3	6 " (to Sept. 30, '08).	114 70
do do .	D. Jones	10	3	6 " from "	114 70
Gore Bay and Ice Lake	W. Cosby	7 12	3	Season 1908 Seasons 1908-09	82 00 132 00
Gore Bay, Meldrum Bay and Silver Water. Gore Bay and Poplar	W. Priddle	51 & 35	2 2	12 months	700 00
The state of the s			,		,

APPENDIX B-Continued.

N	ame of F	Coute.	Name of Contractor.	Distance in Miles.	No. of Trips per Week.	Period.	Amount.
							\$ cts.
Gore Bay a	nd Provi	dence Bay	J. Mastin	291	2	6 mos, and 20 days to	
		_				Oct. 20, '08	166 30
do Gore Bay a	nd Spani	do ish River Rail	. do	$29\frac{1}{4}$	3	5 " 11 days (from Oct. 20, '08)	200 54
way Stati	On		J. Purvie	24 & 33	3 & 6	Seasons 1908-09	872 00
Goring and	Rocklyn		R. Williamson R. Campbell A. McAuley R. Dickson	4 22½	3	12 months	70 00
Goulais Bay	y and Sau	alt Stè. Marie.	A. McAuley	26	1	12 "	404 00
Grand Vall	ey and P	eepabun	. R. Dickson	31/2	2	12 "	40 00
Grand van	ey and A	anway Station	. J. & F. Sargent. R. Boyle	1	24	12 "	130 00 $244 00$
Granite Hil	ll and Ma	ndeville.	A. McLaren	5	2	12 "	50 00
Grassie and	Kimbo.	· · · · · · · · · · · · · · · · · · ·	W. Newnham J. O. Moore	45		12 "	90 00
Grassie and	t and Ra	Station	W. H. Johns	10 2014		12 "	80 00 234 72
Gravenhurs	t and Wa	alker's Point	W. H. Johns H. Bradley	14	1	Seasons 1908-09	90 00
						12 months	125 00
Gravennurs Greenbank	and Blac	hari Ict	I. Passmore. S. Dusty. W. Stovin. L. W. Ferguson.	13 53	12	Seasons 1908-09 3 months (to June 30, '08)	69 12 33 75
do	tyrici 17100	do	W. Stovin	53	6	9 " from "	142 50
Green Bay	and Sheg	uindah	L. W. Ferguson.	7		12 "	100 00
Green Vive	r and Na	nway Station.	M. R. Hoover C. J. Tracey	$\begin{array}{c c} & 1\frac{1}{2} \\ & 2\frac{1}{2} \end{array}$	12	12 "	155 00 112 50
		vay Station an				10 17	112 00
Letter Bo	7.0		C M Grinton	1	24	Season 1908	52 50
Station L	etter Bo	, and Railwa	W_{\cdot}^{\parallel} W. Woods	350 vds.	12	11 mos. and 11 days from	
						April 20, '08	136 48
Guelph and	Hamilto	n	J. Foster	31½ 15¾		12 "	700 00
Guelph and	Street L	etter Boxes	J. Foster	5	13	12 " and 17 days to	590 00
						Aug. 17, 08	61 47
do	do	do	. do				6 14
do	do	do	. W. Hoban	17 miles		14 dys. from Aug. 17, '08	0 14
0 1 1	10 D			& 620 ft	as req.	8 mos. (from Aug. 1, '08)	466 66
Guthrie and	d Oro Rai	ilway Station.	W. Mitchell	$3\frac{1}{5}$	6	12 months	165 00
		er Street Rail					
way Stati	Юп		Transfer Co		48	12	225 36
Hamilton a	nd Kilbri	ide	. W. Small	15‡	6	12 "	197 00
		Street Railwa					
			Transfer Co	1 3	12	12 "	50 00
Hamilton	Conveya	nce of Lette	r:				
Carriers .			Hamilton Street				1,000 00
Hamilton a	nd Moun	t Hamilton	W. J. Winn	11	6.		1 25 00
Hamilton a	nd Street	Letter Boxes.	E. Pratt	$17\frac{1}{2}$, $5\frac{5}{2}$	11824	3 mos. (to June 30, '08).	500 00
do		do .	G. Pittock	$17\frac{1}{2}$, $5\frac{1}{2}$	1 18 24	3 " (to Sept. 30, '08).	500 00
Q.O				ft. 107,		3 mos. (to June 30, '08). 3 " (to Sept. 30, '08).	
				2887 ft.	1 18 24	6 " from " .	1,748 10
Hamilton	SIMOIO	Christmas De	J. Hughes	1	12, 3	12 "	49 35
livery	· · · · · · ·	· · · · · · · · ·	S. Vaughan N. E. Bennet				53 00
Hamlet and	C.N. Ra	ailway Station	N. E. Bennet	$10\frac{\frac{1}{2}}{1}$	12	12 months	125 08
itampsmre	Minis and	a Orima	C. Baird B. G. Stevens	10%	6	12 "	632 00 95 00
I-con a	WILLIE		o. oterens		U	Aw 11	

APPENDIX B—Continued.

Name of Route.	Name of Contractor.	Distance in Miles.	No. of Trips per Week.	Period.	Amount.
	,				\$ cts.
Hanover and C.P. Ry, and Station Letter Box Hanover and Street Letter Box Hanover and Louise	G. Klemmer W. Wendorf C. Wendorf	1 240 yds. 28	12 24 6	3 mos. (from Jan. 1, '09) 12 "	38 50 25 00 217 50
Hanover and Mulock	W. Wendorf	11	3	6 " and 13 days (to	
Hanover and G.T. Ry. Station Hatherton and Maxwell Hawkestone and Railway Station Hekkla and Rosseau Hereward and Belwood C.P. Rail-	M. Scilly	$\begin{array}{c} \frac{1}{2} \\ 4\frac{1}{2} \\ \frac{1}{4} \\ 6 \end{array}$	18 2 6 1	12 "	87 68 93 91 60 00 46 95 51 63
way Station. Heron Bay and C.P. Ry. Station. Hewitt and C.S. Railway Station. Highfield and Catch Post. Hillsburgh and C.P. Ry. Station Hillsdale and Hobart. Hillsdale and Mount St. Louis. Himsworth and Powassan. Hindon Hill and Peterson's Corners Hoath Head and Owen Sound. Hockley and Mono Centre. Hogg and Lindenwood. Holland and C.P. Railway Station. Holland Landing and G.T. Railway	J. Smith. J. Carmichael C. E. Smith S. Shanahan D. Himsworth D. Taylor, sr. J. Fisher.	$egin{array}{c} 4rac{1}{1} & \frac{1}{1} & \frac{1}$	3 3 2 2 2 6 1	12	113 00 97 50 45 00 65 00 80 00 200 00 75 00 100 00 80 00 100 80 401 16 40 00 135 00
Holstein and Orchard. Holstein and G.T. Railway Station. Honey wood and Railway Station Honora and Little Current.	J. Mark A. Doupe J. Grummett	$\begin{array}{c c} & \frac{1}{4} \\ 4 \\ 12 \\ 13 \\ 9 \\ 6 \\ 6 \\ 8 \\ \end{array}$	6 2 1 3 2	12 " 12 " 12 " 12 " 12 " 12 " 12 " 12 "	$\begin{array}{c} 150 \ 24 \\ 150 \ 00 \\ 130 \ 00 \\ 274 \ 00 \\ 260 \ 00 \\ 35 \ 00 \\ 7 \ 41 \\ 100 \ 00 \\ 221 \ 00 \\ \end{array}$
Railway Station	J. McConnell A. J. Barth do The Huntsville, Lake of Bays,	$\frac{1}{333 \text{ yds.}}$	12 24 24 24	12 "	150 00 137 48 30 00
Huntsville and Portage	and Lake Simcoe Navigation Co The Huntsville, Lake of Bays,	20½	3, 6,S. 2,3,W	Seasons 1908-09	1,739 96
Huntsville and G.T. Ry. Station		10 \\\\\\\\\\\\\\\\\\\\\\\\\\\\\\\\\\\\	3 & 6 36, 24, 36	3 months	25 00 306 96
Huntsville and Ravenscliffe	J. Patterson J. M. Scott S. Higgins A. Hinds T. E. Sullivan	$\begin{bmatrix} 5\frac{1}{2} \\ 5\frac{1}{2} \\ 8 \\ 19 \\ 19 \\ 7\frac{1}{2} \\ 5 \end{bmatrix}$	2 2 12 3 3 3 2, 3 2	9 " (to Dec. 31, '08). 3 " from " 212 " 5 6 " to Sept. 30, '08 6 " from "	25 25 56 25 21 25 78 00 157 50 162 50 112 00 74 72

APPENDIX B—Continued.

	NT.	e ii.	rips eek.		
Name of Route,	Name of Contractor.	Distance Miles.	No. of Trips per Week.	Period.	Amount.
					\$ ets.
Isbester and C.P. Ry. Catch Post Islington and C.P. Railway Station Ivy and Thornton G.T. Ry. Station	J. W. Dunn		18	12 months	62 60 313 00 200 00
Jackfish and C.P. Railway Station.	P. A. Nicol	1		12 "	50 00
Jackfish and C.P. Railway Station, Jackson and Owen Sound Jackson's Point and Ry. Station	W. Caswell W. S. Morton	100 vds.	. 6 24	12 " Season 1908	188 00 100 00
Jackson's Point and Sutton West	do	2	6	4 m. 18 d. from Nov.13, 08	59 50
Jackson's Point and Sutton West James Bay Jet. and Ry. Station Janetville and Pontypool Jarlsberg and Railway Station	W. Foster	250 yds. 29		12 months	$\frac{32}{380} \frac{71}{00}$
Jarlsberg and Railway Station	A. F. Burkland.	18 12	12	12 ,,	110 00
Joselyn and Outlook	P. Mansfield	42		12 "	43 48 52 00
Jorelyn and Outlook	S. Henry	$14\frac{1}{2}$	2	12 "	130 00
John Island and Cutter C.P.Ry. Stil	ber Co	6	7	Seasons 1908-09	100 00
Jordan and G.T. Railway Station.	A. S. Moyer	11 11		12 months	95 00 75 00
Jordan and Vineland. do do Jordan Harbour and Jordan Stn. PO	do	15	6	Season 1908	39 60
Jordan Harbour and Jordan Stn.PO Juddhaven and Port Carling	G. Oliver	$\frac{2^{1}_{2}}{14}$	6 3	12 months	125 00 150 00
Katrine and Orange Valley	F. H. White	6	2	6 m. 19 d. to Oct. 19, '08 6 m. 22 d. to Oct. 22, '08,	41 37
Katrine and G.T. Railway Station.	p. g. Sutherland	118	0	and 3 m. pay in lieu of	
Vatains and Catab Boot	I W Suthanland	CO v. J.	19	notice	63 75 50 08
Katrine and Catch Post Kearney and Railway Station	R. McConkey	60 yds.	18	12 "	139 48
Kearney and Railway Station Kearney and Orange Valley Kearney and Sand Lake Keldon and Shelburne.	F. H. White	6 11		2 m., 12 d. to Dec. 31, '08 12 months	$\begin{array}{r} 14.87 \\ 195.00 \end{array}$
Keldon and Shelburne	W. McBride	10		12 "	200 00
Kells and Powassan	H. Anderson	9	$\frac{3}{12,612}$	12 "	$\frac{180}{102} \frac{00}{87}$
Kemble and Wolseley	W. G. Vanstone	57	2	6 m. 6 d. to Oct. 6, '08	57 63
Kaswiels and Roche's Point	D V Von Von	$5\frac{7}{8}$	3	5 m. 18 d. from	87 55
Kettleby and Aurora and Schomberg Railway Station Kilgorie and Horning's Mills. Killarney and Little Current. Killean and C.P. Railway Station Killean and C.P. Railway Station	man	3		12 months	260 00
berg Railway Station	C. Shropshire	1½ 4½		12 "	300 48 60 00
Killarney and Little Current	A. McIvor	20^{-2}	3	Seasons 1908-09	328 30
Killean and C.P. Railway Station. Kilmanagh and Mono Road Station.	M. Ferguson	$\frac{1\frac{1}{2}}{3}$		12 months	125 20 69 00
Kilworthy and Catch Post	J. A. Lehmann.	200 yds.	12	12 "	60 00
Kilworthy and Morrison Lake Kilworthy and Sparrow Lake	J. Lalande M. Wianake	8 41	$\begin{bmatrix} 6, 2, 3 \end{bmatrix}$	12 "	65 00 114 00
King and G.T. Railway Station. King and Strange.	J. A. McDonald		6	12 "	110 (B)
King and Strange. Kinghurst and Mooresburg.	A. McDonald	4 ³ / ₄ 5 ¹ / ₅		12 "	300 00 60 00
Kinmount and G.T. Ry. Station	G. Train	4	12	12 "	60 00
Kinmount and G.T. Ry. Station Kipling and Verner Kirkfield and Lorneville Station	S. Dumond	173		12 "	202 48 590 00
Kirkfield and Rohallion Kirkwall and Rockton	R. Whalen	17½ 7½ 17½ 17½	9	12	80 00
Kleinburg and C. P. Railway Stn	J. Harper	175	$\frac{6}{12}$	12 "	295 00 150 00
Kleinburg and C. P. Railway Stn . Knatchbull and Speyside	A. McDonald	$9\frac{1}{2}$	3	12	197 00
do do	J. Wilson	55 55	6	6 " (to Sept. 30, '08). 6 " from "	88 00 95 00
do do Koshee and Catch Post	A. McPherson	125 yds.	12		32 08

APPENDIX B—Continued.

Name of Route.	Name of Contractor.	Distance in Miles.	No. of Trips per Week.	Period.	Amount.
Lafontaine and Penetanguishene Laird and McLennan Lake Charles and Oxenden Lambton Mills and C. P. Ry. Stn Landerkin and Town Line Corners. Larchwood and C. P. Railway Stn. Leaside Junction and C. P. Ry. Stn Leaskdale and Railway Station Lee Valley and Massey Station Lefaive's Corners and G. T. Catch	A. Venn F. J. Crysler F. Cornish R. Donald D. J. Hennessy J. H. Lea W. H. Oliver		18 3 18 3 6 12 6 3	12 months 12 " 12 " 12 " 12 " 12 " 12 " 12 " 12 "	\$ cts. 275 00 78 00 150 00 225 00 90 00 120 00 12 00 425 00 165 00
Post Lefroy and G. T. Railway Station. Lemonville and Stouffville Leskard and Newcastle. Leskard and Miller Lewisham and Washago. Lily Lake and Manitowaning Lindsay and C. P. Railway Station do G. T. do Lindsay and Street Letter Box Lindsay and Wharf. Linton and Kleinburg C. P. Ry. Stn Lisgar and C. P. Railway Station. Lisle and G. T. Railway Station. Little Britain and G. T. Ry. Stn Little Britain and Valentia Little Current and Manitowaning. Little Current and Massey Ry. Stn Little Current and Massey Ry. Stn Little Current and Sheguindah. Little Current and Thessalon. Livingstone Creek and Thessalon. Lloydtown and Aurora and Schomburg Railway Station. Lloydtown and G. T. Railway Stn Long Branch and G. T. Railway Stn Long Branch and G. T. Railway Stn Longford Mills and G. T. Ry. Stn Loring and Spring Creek.	P. Brasseur J. G. Douse R. Chappell S. W. Jackson. R. Miller W. J. Ruttan E. Norton W. W. Workman P. O'Reilly. A. F. Palen H. F. McGuire. F. Marshall. R. H. Little L. Sparks D. J. Sharpe. W. H. Hurlburt E. Mackie W. Caughell C. McPhee A. McKiggan. J. Baird J. Baird J. Baird J. Coulton A. F. Cooper	$\begin{bmatrix} 2\frac{4}{7} \\ \frac{1}{2} \frac{1}{12} \frac{1}{2} \frac{1}{2} \\ 6\frac{1}{12} \frac{1}{12} \frac{1}{4} \\ 1\frac{1}{12} \frac{1}{4} \\ 1\frac{1}{2} \frac{1}{2} \\ 2\frac{1}{2} \frac{1}{2} \\ 2\frac{1}{2} \\ 8 \\ 4 \\ 6 \end{bmatrix}$	6 6 2 2 3 3 1 1 18 48 18 18 6 6 6 18 6 18 6 18 12	12 " 12 " 12 " 12 " 12 " 12 " 13 (less fines). 12 " 19 Season 1908. 12 nonths 12 " 12 " 13 " 14 " 15 " 16 seasons 1908-09. 17 " 18 " 18 " 19 months 19 months 10 months 11 " 12 " 12 " 13 months 14 " 15 " 16 months 17 " 18 " 19 " 19 " 10 " 11 " 11 " 12 " 12 " 13 " 14 " 15 " 16 months 17 " 18 " 19 " 19 " 10 " 10 " 11 " 11 " 12 " 12 " 13 " 14 " 15 " 16 " 17 " 18 " 19 " 19 " 19 " 10 " 10 " 11 " 11 " 12 " 12 " 13 " 14 " 15 " 16 " 17 " 18 " 19 " 19 " 19 " 10 " 10 " 10 " 10 " 10 " 10 " 10 " 10	200 00 143 00 112 48 225 00 200 00 98 00 60 00 60 00
	J. Kyle	42	3 12 24 6 6	30, '08) 12 " 12 " 12 " 12 "	25 27 600 00 75 00 125 20 85 00 156 50
McFarlanc Lake and Sudbury McMurrich and Sprucedale McNab and St. Catharines MacLennan and Railway Station Macville and C.P. Railway Station. Magnetawan and Spence	D. Burns. W. Bogardus A. Christenson. A. Hope R. Brown.	$\begin{array}{c} 8 \\ 6\frac{1}{2} \\ \\ 6 \\ 5\frac{1}{2} \\ \\ 7 \\ \end{array}$	2 3 6 6 6 6 3	12 " 14 days (from Nov. 15, '08) 12 " 12 " 12 " 12 " 15 days (to Jan. 15, '08) 2 " 16 days (from	292 33 297 35 60 00
do do	S. Sanguine	7 4 22 1 ¹ / ₄ 1 ² / ₄ 42 ³ / ₄	$\begin{array}{c c} & 3 \\ & 2 \\ & 6 \\ & 12 \\ & 12 \\ & 2 \end{array}$	2	$\begin{bmatrix} 19 & 79 \\ 75 & 00 \\ 445 & 00 \\ 100 & 00 \\ 122 & 07 \end{bmatrix}$

APPENDIX B—Continued.

Name of Route .	Name of Contractor.	Distance in Miles.	No. of Trips per Week.	Period.	Amerrt.
					S cts.
Manitowaning and Wikwemikong. Mansewood and G.T. Railway Stn. Manvers and C.P. Railway Station. Maple and Railway Station. Maple and Vellore. Maple Lane and Yeovil via Robb. Marden and G.T. Railway Station. Markdale and C.P. Railway Stn. Markham and Mt. Joy. Markham and G.T. Railway Stn.	I. Wooding W. Porter R. Rumble do J. Spicer J. Hurley J. C. Shute	13	6 6 18 6 3	12 months	117 00 50 00 80 00 134 48 250 00 146 00 125 20 140 40 100 00
Markstay and C.P. Railway Stn Marksville and Milford Haven Marksville and Desbarats C.P.	N. Ray B. Garside	8	24 12 2, 3	12 "	85 00 150 00 209 60
Railway Station	B. Jondreau H. Steinberg F. Bolt R. Haymes T. Carruthers D. Baker W. N. H. Bowers	9 t 15	12 6 6 14	7 " (to Oct. 31, '08) . 5 " from " 12 "	353 05 208 33 230 00 195 00 248 80 91 182 50 175 00
Meaford and Railway Station Meaford and Walter's Falls Mecunoma and Rye. Melancthon and C.P. Catch Post Melville Cross and Railway Station. Merriton and Railway Station Michipicoten River and Grassett Michipicoten River and Ry. Stn	J. Ufland J. Murray W. Haufschild J. Brown H. Scott M. A. Schooley	rds.	12 24 3 3 12 6	12 "	385 00 100 00 288 00 80 00 100 16 46 92 39 36 2,750 00
Midland and G.T. Railway Station.	R. Barry	1/2	24	arrears	360 00
Midland Railway Station and Penetang Railway Station Midland and Vasey Midlothian and Royston Millorook and Mt. Pleasant Millorook and G.T. Railway Stn. Millington and Uptergrove.	J. L. Byam	5 10 8 8 8 8 34 34	6 6 3 6 36 36	12 "	200 00 470 00 156 00 223 00 225 36
do do	do	$3\frac{1}{4}$	6	8 " 15 days (from July 7, '08)	19 50
Milton West and Mount Nemo Milton West and Railway Station Mimico and G. T. Ry. Station	J. W. Collings. J. A. Davidson. R. H. Skelton.	$10\frac{1}{2}$ $\frac{1}{2}$, $\frac{1}{4}$ 300 yds.	12, 24 6	12 " 12 " 2 " 7 dys. to June 7,	108 98 322 94 365 00 9 33
do do	do	300 yds.	12	9 " 23 dys. from June	81 22
Mimico and Ortondo	do	41 41 42	3 6	7, '08	5 16 187 66
Mineral Springs and I. H. & B. Ry. Station. Minesing and G. T. Ry. Station. Minesing and Russellton Missanable and Railway Station. Moffatt and C. P. Ry. Station and	C. Sharp A. Ronald, Jr S. Elliott B. W. Dickison.	200 ft. 2 6 30 ft.	6	12 "	25 00 125 20 220 50 93 75
	L. McFerran	1	12	11 " 11 dys. from April 20, '08	70 35

APPENDIX B-Continued.

-					
Name of Route.	Name of Contractor.	Distance in Miles.	No. of Trips per Week.	Period.	Amount.
Mound and Victoria Mines Monetville and St. Charles Monetville and Rutter Mono Centre and Orangeville Mono Mills and C. P. Ry. Station. do do Mono Mills and Caledon East Stn	A. Monnette H. Lahie J. A. Henry R. Arlow G. R. Stark	$\begin{array}{c} 2\frac{1}{2} \\ 23 \\ 17 \\ 24\frac{1}{2} \\ 9 \\ 7\frac{1}{2} \end{array}$	6 3 3 6 6 6 6	12 months	8 cts. 200 00 379 57 19 00 624 00 55 43 46 50 155 57
Mono Road Station and Ry. Station Montrose and Port Robinson Moon Falls and Moon River Morley and Woodford Morrisville and Silver Water	L. Furry D. Sweet	$ \begin{array}{c} \frac{1}{16} \\ 5 \\ 11 \\ 7 \\ 5\frac{1}{2} \end{array} $	12 3 3 2 1	12 " Season 1908	36 00 135 00 36 00
Morton Park and Roche's Point Mosborough and Railway Station Moulton and Dodge Crossing Mount Albert and Railway Station do do Mount Albert and Sharondo do do Mount Albert and West Franklin Mount Albirt and West Franklin Mount Albiron and Rymal Station Mount Dennis and Railway Station do do Mount Horab and Reaboro Mulgrave and Ridgeway Mulgrave and Ridgeway	A. H. Bickmore, N. Morton J. O. Cleghorn W. M. Allen P. Steeper J. F. Cook P. Steeper J. P. Gook J. Brodie J. A. Davis F. W. Marshall M. J. Connor W. Elliott C. J. Bitner	5 4	2 2 12 12 6 6 24 24 6 6 6 6 6 6 6 6 6 3 3 3	Part of Seasons 1908. Part of Seasons 1908-09 Seasons 1908. 12 mos. 11 " to Feb. 28, 09. 1 " from do 11 " to Feb. 28, '09. 1 " from do 12 " 12 " 9 " to Dec. 31, '08. 3 " from do 12 "	10 00 45 00 45 00 90 88 62 60 102 96 9 72 183 33 16 67 100 00 120 00 22 50 10 00
Murphy and Railway Station	A. Kirkwood. R. Morrill. H. Anderson. C. Hartle. T. W. Ross. J. W. Desney.	125 yds. 100 yds. 100 yds. 150 yds.	12 12 12 6 6 6 12 6 6	12 " (to Jan. 31, '09). 2 " from Jan. 31, '09. 1 " from Mar. 1, '09. 12 " (to June 30, '08). 9 " from do 12 "	4 08 5 41 50 00 18 75
Nairn Centre and Railway Station. Nantye and Mail Catch Post Nassagaweya and Railway Station.	S. Spillette	$\begin{bmatrix} \frac{1}{4} \\ 2\frac{1}{2} \\ 2\frac{1}{2} \end{bmatrix}$	12 6 12	12 " 12 " 11 " 10 ds. (from Apr. 20, 08)	103 28
Naughton and Mail Catch Post Nebo and Mail Catch Post	L. Bouillon H. Spittal	$\frac{1}{2}$ 300 yds.	6 6	12 " 21 ds. (from Nov 10, '08)	52 00
Nepigon and Railway Station Nesterville and Mail Catch Post Netherby and Railway Station Neustadt and Railway Station	J. Gascoyne J. Bauer	3	6 12 6 18	10, 08)	78 00 30 00 80 00
do do	do	5.8	24	1 1 16 ds. from Feb.	
Newcastle and Orono	11	414 414 412 58	6 24 3 24 6	12, '09	$\begin{array}{c ccccccccccccccccccccccccccccccccccc$
Radial Railway		600 ft.	2	12 "	156 50

APPENDIX B—Continued.

			•		
Name of Route.	Name of Contractor.	Distance in Miles.	No. of Trips per Week.	Period.	Amount.
			Ì		\$ cts.
New Toronto and Railway Station.	W. Evans	13	12	5 mos. 14 days to Sept.	
do do		13	18	6 11 16 ds. from Sept.	
Niagara on Lake and (M.C.) Rail-				14, '08	102 40
way Station	A. J. Armstrong	1	12	12 "	74 88
Station	J. Healy	1	12	Summer season 1907-8	35 00
arinesdo do	J. Cumpson	12 12	6	12 months	325 00
do do	H. L. Walker	12	6	1908-9	199 98
				Part of winter season, 1909-10.	199 00
Niagara Falls and Railway Station. Niagara Falls and Niagara Falls,			12	12 months	108 00
N. Y. Station, (A) Niagara Falls and Niagara Falls	W. Phemister	1 2		12 "	84 00
South		2, \frac{1}{2} & 3\frac{1}{4}	$\begin{bmatrix} 18 & 12 \\ 6 \end{bmatrix}$	12 "	475 00 550 00
Niagara Falls and (C.S.) Railway Station		1 1	12	12	52 00
do do Niagara Falls and Street Letter		1	6	Summer season 1908-09	
Boxes	C. Corson H. A. Richardson	6 10	12 6	12 months	165 00 480 00
Nipissing and Restoule	J. Steele Richardson Bros.	19	3	9 days from April 21, '08 3 months, 27 days from	8 65
		9	3	April 21, '08	128 61
	W. Clark			7 4 dys. from Aug. 27, '08	202 33
North Kepple and Owen Sound North Seguin and Seguin Falls	D. A. Campbell.	21 9	$\frac{6}{3}$	12 " 11 " 15 ds. from Apr.	
Norval and Railway Station	J. Hewson	11/2	6	15, '08	162 98 100 00
Notre Dame du Lac and Verner	J. Bird	400 yds. 12	12 2	12 "	40 00
do do		12	3	5 " 18 ds. from Oct.	113 61
Nottawa and Railway Station	D. Currie	34	12	3 , (to June 30, '08)	142 70 39 00
do do Nottawa and Rob. Roy	R. Jackson	10	12	9 " (from ")	
Novar and Railway Station Novar and Swindon	L. Consentine			12 "	62 60 65 00
Total and swindon	W. Davage		_	.12	05 00
Oakville and Trafalgar	J. McDermott	4	6	12 "	190 00
Oakwood and G. T. Ry. Station	J. C. Coad	1½ 1½	18 18	2 " (to May 31, '08) 10 " from June 1, '08.	53 21 266 03
Omemee and G. T. Ry. Station Orangeville and Railway Station	J. Henry	15	24 24	12 " 12 "	$\begin{array}{c} 200 \ 32 \\ 170 \ 00 \end{array}$
		5	12 2	12 "	206 00 88 00
Orillia and G. T. Railway Station. Orillia and Rugby	A. Fraser N. Gilchrist	7 5	48	12 m and extra trips	507 20 219 00
Orangeville and Street Letter Boxes Orangeville and The Maples Orillia and G. T. Railway Station. Orillia and Rugby. Orillia and Sebright. Orillia and Street Letter Boxes	M. Nicholson	$\frac{17\frac{1}{2}}{3 & 300}$	6	12 "	707 00
Oriole and C. N. R. (Duncan Stn)		$yds.$ $1\frac{1}{2}$	18 6	12 "	279 44 55 42
Oro Station and G. T. Ry. Stn 24—A9	D. MeArthur	1 5		12	75 00

APPENDIX B-Continued.

$\begin{array}{c} \textbf{D}_{\texttt{ETAIL}} \ \text{of all payments for Mail Transportation in Toronto Postal Division,} \\ & \&c.-Continued. \end{array}$

ac.—Continuea.							
Name of Route.	Name of Contractor.	Distance in Miles.	No. of Trips per Week.		Period.	Amount.	
Orrville and C. A. Railway Station Orton and C. P. Railway Station Oshawa and Raglan Oshawa and G. T. Railway Station	W. White W. Mooney W. R. Derby	23 r. t.	12 12 6	12 mon 12 " 12 "	ths	\$ cts. 124 80 48 18 343 00	
do do	Co The Oshawa Ry.	11/2	12	5 "	6 d.(toSept.6,'08)	34 78	
Oshawa to Street Letter Boxes and Oshawa South Oshawa	Co	$1\frac{1}{2}$	18	6 "	24 d. fr. 11 7,'08.	56 52	
O'Sullivan's Corners and Agincour	Co	1 & 1	13&12	12 "		74 00	
G. T. Railway Station Otter Lake Stn. and G. T. Ry. Sta Ouinet and Mail Catch Post Owen Sound and C. P. Ry. Stn. Owen Sound and G. T. Ry. Stn. Owen Sound and Street Letter	W. A. Kennedy. N. C. Hocken	14 r. t. 50 yds. 100 yds. 1	6 12 6 24 30	12 " 12 " 12 " 12 " 12 "	and arrears	350 00 33 89 103 39 189 03 198 32	
Boxes Owen Sound and Street Letter	do	$11\frac{3}{4}$	18	4 "	10 days (to Aug. 10, '08)	77 20	
Boxes		$12\frac{1}{4}$	18	7 11	21 d. from Aug. 11, '08	142 20	
Owen Sound and Tara	N. A. Bebec	22½ m. & 55 yds. 22½ 3	6 6 6	3 " 9 " 12 "	(to June 30, '08). from July 1, '08.	123 75 337 50 100 00	
Palermo and Bronte Stn. (G.T.R.). Palgrave and Palgrave Station	G. Sargant S. Jefferson	$\frac{3}{2\frac{1}{2}}$	12 3	12 "	9 dys. from July 23, '08	225 00 63 50	
Parkersville and Mail Catch Post Parry Harbour and James Bay Stn Parry Sound and Mowat Island Parry Sound and C. N. Ry. Station do do	C. F. Pratt	350 yds.	6 36 6 3 6	10 days	from Sept. 11, '08 ths 10 days from	60 00 643 00 50 00 1 00	
Parry Sound and C. P. Ry. Stn	do	14	3	4 "	Sept 21, '08 13 dys. fr. Aug.	41 25	
do do	do	1	9.	3 11	1, '08 18 days fr. Dec. 14, '08	14 50 34 70	
Pearceley and Sundridge	J. T. Broad C. E. Cosby	8 2 3	3 6-12 6 3	12 " 12 " 12 " 12 "	11, 00	198 00 118 40 150 00 60 00	
Penetanguishene and G. T. Railway Station and Letter Box	J. H. Picotte E. M. Wilson	19 ³ r. t.	24 6	12 " 12 "		$\begin{array}{ccc} 150 & 00 \\ 343 & 00 \end{array}$	
Perm to Everett Stn. and Everett to Railway Station Pevensey and Sundridge	E. F. Anderson. W. Whittington W. H. Harmer. L. Shanahan W. H. Peak	$7\frac{1}{2}\ \& \frac{1}{16}\ 8\ 8\ 1\frac{1}{16}\ 1\frac{1}{2}$	3 3	12 " 7 " 5 " 12 " 12 "	(to Oct. 31, '08) from Nov. 1, '08.	283 00 131 25 92 91 42 24 25 00	
Pine and C. P. Ry. Station and Station, Letter Box	B. B. Bahnsen I. G. Elliston	11 1 1 1 1	12 6 3	12 " 12 " 1 • "	(22 days to Oct.	62 60 55 00	
do do Pontypool and Ry. Stn. (C. P.)	S. F. Oldfield T. Stanton	6	3 18	4 "12 "	26, '08) from do	60 50 81 00 90 00	

APPENDIX B—Continued.

Name of Route.	Name of Contractor.	Distance in Miles.	No. of Trips per Week.	Period.	Amount.
				e	\$ ets.
Poplar Dale and Rydal Bank Port Carling and Bala Road Cros-	W. Hill	14½	2	12 monchs	240 00
sing	A. Ennis J. Van Meer	10½ ¼	6	Winter season 1908-09 Part of summer seasons	
Port Cockburn and Maple Lake			3	1908-09	9 40
Ry. Stn Port Cockburn and Trout Lake	E. Grant	8 2	6	do do Winter season 1908-09	66 75 40 00
Port Colborne and G. T. Ry. Stn Port Colborne and S. Letter Box	D. Aimstrong	1	3	12 months	202 64
Port Coldwell and Rv. Stn	D. Armstrong	20 ft. 4	48 24	12 "	60 00
Port Credit and G. T. Ry. Stn	F. J. Hamilton.	38	12	12 "	78 25
Port Dalnousie and G. T. Ry. Stn Port Hope and G. T. Ry. Stn	J. McLean	1	30	12 "	350 00 100 00
Port Hope and G. T. Ry. Stn Port Hope and Midland Ry. Stn Port Hope and Street Letter Boxes.	T. Roberts	54	12	12 "	325 00
Port Hope and Street Letter Boxes. Port Maitland and G. T. Ry. Stn	J. Siddall	3 4	36 13	12 " (to Dec. 31, '08)	235 00 180 00
Port Perry and G. T. Ry. Stn	R. Siddall	4 6	6	3 " from do	52 42
Port Perry and School	J. Jackson	7	24	12 "	90 00
Port Perry and Shirley	J. H. Espin	6	2	12 "	
Port Severn and Wanbashene	E. Polkinghorn.	5	24	12 "	133 79 168 84
Port Stanton and C. N. Ry. Stn	F. Stanton	200 yds.	3 & 6	Part of summer Seasons	10 00
Port Sydney and G. T. Ry. Stn	D. R. Jaggard	$2\frac{1}{2}$		1908-09	
do do	do	$2\frac{1}{2}$	6 12	2 " 13 days to Dec. 13, '08	116 10
do do	do	$2\frac{1}{2}$		3 " 18 days from Dec.	
Port Whitby and G. T. Ry. Stn	T. Appleton	1/2	6	13, 508	83 70 40 00
Pottageville and 7 Con. Crossing	J. T. Evans	1	12	12 "	125 00
Powassan and G. T. Ry. Stn Powassan and Storie	A. H. Porter	$7^{\frac{4}{2}}_{2}$	6 24	12 "	187 80 150 00
Power Glen and St. Catharines Powles Corners and G. T. Ry. Stn	W. G. Reynolds.	4	3	12	225 00
Priceville and U. P. Rv. Station		1	6	12 "	125 20
(Smithville) Priceville and C. P. Ry. Stn. and	D. G. McLean .	4	6	9 " (to Dec. 31, '08)	177 00
Stn. Letter Box	N. McKinnon	4	10.0	3 " (from Jan. 1, '09).	26 18
Priceville and Topcliff	J. Bailey	415	12 S. 3	12 "	80 00 145 00
Primrose and Whitfield Prince Albert and G. T. Ry. Stn. Proton Stn. and C. P. Ry. Stn. Proton Stn. and Warcham. Providence Bay and Spring Bay Pulp Siding and C. P. R. Catch	J. G. Holman	Force	6 12	12 " "	80 00 145 00
Proton Stn. and Wareham	J. Roone	$9^{\frac{8}{1}}$	24	12 " "	156 00
Providence Bay and Spring Bay Pulp Siding and C. P. R. Catch	T. Ritchings	6	3 2	12 " "	65 00
Post	G. R. Gray	200 yds.	_	3 " 18 days from Dec.	
Purbrook and Uffington	J. Crockford	6	12	14, '08	14 94 96 00
Purbrook and Uffington	J. A. MacDonald	18	3 12	12 "	45 05
Quava and G. T. Du Can	H W Taylor	200	6	19	99 ##
Quays and G. T. Ry. Stn	F. A. Sheppard.	15	12		33 75 58 80
Queensville and Ravenshoe	E. Jones	- 6	6	12 months	175 00
Rama Road and Rama Road Cross-					
ing Randall and Catching Post Rathbun and Railway Station	J. Heslin	66 yds.	6	12 "	80 00 31 30
Rathbun and Railway Station	D. J. Mulvihill.	34	12		219 10
24 —A $9\frac{1}{2}$					

APPENDIX B—Continued.

Name of Route.	Name of Contractor.	Distance in Miles.	No. of Trips per Week.	Period.	-Amount.
Ravenshoe and Railway Station Ravensworth and Railway Station. Reaboro and Railway Station Renforth and Southcote Reichards I and southcote	J. Q. Adams J. Greer	8 100 yds. 2 ¹ / ₄	6 18 12 6	12 months	\$ cts. 244 00 52 48 70 00 105 00
River Valley and Verner Riversview and Railway Station Rock Hill and Segnin Falls Rockside and Terra Cotta	F. Dell C. Cousineau J. Laing D. A. Campbell.	9 9 3 17 ¹ / ₁ 17 ¹ / ₃ 31 ² 12 31 ²	6 6 3 24 24 2 & 3 6 3 6	6 " (to Sept. 30,'08) 6 " from do 12 " 3 " (to June 30,'08) 9 " from do 12 " 14 days (to April 14, '08). 9 months (to Dec. 31,'08)	247 50 310 00 90 00 34 00 102 00 368 66 120 00 7 69 75 00
Rosedene and Silverdale Ry. Station Rosemount and Shelburne. Rosemount and Shelburne. Rosseau and Maple Lake Ry. Stn. Rosseau and Rosseau Falls. Rosseau and Stanley House. Rosseau and Stanley House. Rosseau and West Grove. Rossport and Railway Station. Roundwood and Sault Ste. Marie. Ruskview and Terra Nova.	Davidson B. Moot W. Allen T. J. Anderson R. Smith E. Whitmore A. Grenkie E. C. Leef M. E. West J. A. Nicol M. Doyle	7	6 6 6 6 6 3 1 1 1 1 1 1 2 1 3	3 " from do 12 " 12 " 15 " Part of season 1908 & 09- 12 months Part of season 1908 & 09- 12 months 12 " 12 " 12 " 12 "	40 00 50 00
St. Charles and Warren. do St. Davids and Ry. Station. St. Patrick and Mail Catching Post Sadowa and Sebright. Sandford and Uxbridge. Sandhill and Mono Road Ry. Stn. Sault Ste. Marie and Ry. Stn. (A.C.	A. W. Teeter. W. Cavers. E. Cornellier. D. Walker. M. Ireson. H. L. Walker J. E. Dignard. E. Baril. J. J. Doyle O. Pelow H. Matheson B. Harwood J. White. W. Hussey	3 6 7 1-30 15 15 15 15 15 15 15 15 15	12 6 12 2 305,16 1,2 & 4 as req. 6 6 12 2 & 3 6 6 12	9 " (to Dec. 31, '08) 3 " from do	349 00 125 00 305 16 176 25 114 00 412 50 137 50 84 00 47 10 109 83
Sault Ste. Marie and Railway Station (C.P.) Sault Ste. Marie, Ont. and Sault Ste	W. Hale	1/2	26	12 "	474 50
Ste. Marie, Mich	P. J. Racine	Special	service	8 " (from Aug. 1,'08).	104 00
Marie West Sault Ste. Marie and Street Letter Boxes. Sault Ste. Marie and Tarentorus. Saurin and Catching Post. Schreiber and Railway Station. Scotch Block and Railway Station. Scotia and Catching Post. Seagrave and Railway Station. Searchmont and Railway Station.	W. Hussey	yds.	6 2 12 12 12 6 6 6 12 12	12 "	206 20 104 00 20 00 150 00 60 00 78 25 98 00 52 00

APPENDIX B—Continued.

Name of Route.	Name of Contractor.	Distance in Miles.	No. of Trips per Week.	Period.	Amount.	
Seguin Falls and Railway Station Sellwood and Railway Station Severn Bridge and Railway Station Shallow Lake and Railway Station. Shalnow Lake and Railway Station. Shawanaga and Railway Station Shawanaga and Railway Station Sheridan and Clarkson Railway Station Sherikston and Railway Station Shislers Point and Railway Station Smithville and Railway Station Smithville and Railway Station Smoky Falls and Sturgeon Falls do do Sniders Corners and Trafalgar Snowville and Tehkummah Snoya and Railway Station Sonya and Railway Station Sonya and Railway Station South Bay Mouth and Tehkummah.	J. P. Boggett. J. H. Jackson J. J. Scott. H. G. Martin F. Francis O. Hands W. H. Falconer G. Zavitz. W. E. Wilhelm D. Smith J. S. Baker F. Legault A. Danis T. Clifton W. B. Snow J. J. Willick A. Black.	30 yds. 1 1 6 2 400 feet. 10 10 7 3 1 1 2 49 10 10 10 10 10 10 10 10 10 10 10 10 10	18 24 12 3 24 6 24 12 6 12 1, 3 3	12 months	122 11 150 00 50 00 88 00 78 25	
do do .	R. P. Green	19	1	5 " 19 days (from Oct. 12, '08).	1	
South Magnetawan and Railway Station, C.N	J. Simpson Oshawa Railway Co D. Smeltzer F. Fahrig. W. M. Paterson A. H. Hagen C. Hicks C. W. Hamilton Waldie Bros. Ltd W. Pearce W. Quinn L. W. Mackenzie	18 18 614444 61444 1044 1044	$\begin{bmatrix} 3 \\ 12 \\ 3 \\ 6 \\ 24 \end{bmatrix}$	12 "	14 94 64 01 112 97 300 00 93 60 48 75 165 20 100 00 125 20 99 84 236 00 125 20 314 00 40 00 78 00	
Steems ville and Railway Station. Sterling Falls and Catching Post G.T. Stobie Mines and Sudbury. Stone Quarry and Railway Stn., G.T. Stoney Creek and Woodburn Stofffville and Railway Stn., G.T.	J. D. Gilmour. J. C. Kennedy, née Bolton D. McNaughton M. Bowen J. W. Green W. S. Hare G. Brownsberger	61 33 33 15 R.T	3 6 6 6 36 36 36 36	12 "	100 00 84 00 156 00 234 75 100 00 365 00 66 00 75 00	
Sturgeon Bay and Railway Station Sturgeon Falls and Railway Statio Sturgeon Point and Wharf Sucker Lake and Railway Station.	n. J. Playfair n M. Rivard . Trent Valley	1 1 1 1 1 1 1 1 1 1 1 1 1 1 1 1 1 1 1 1	14, 2	12	86 00 248 13 15 00	

APPENDIX B—Continued.

			'		
Name of Route.	Name of Contractor.	Distance in Miles.	No. of Trips per Week.	Period.	Amount.
Sudbury and Manitoulin and North Shore Railway Station Sudbury and Railway Station, C.P. Summerville and Cooksville Station Sunderland and Railway Station Sundridge and Railway Station Suspension Bridge and Tolls Superior Mines and Railway Station	J. M. Kelly do W. O'Brien W. H. Oliver G. E. Sidewand. T. Reynolds	1 1 1 1 1 1 1 1 1 1 1 1 1 1 1 1 1 1 1 1	12 42, 48	12 "	120 00 976 90 170 00 94 00 187 80 40 00
tion (A. C.)	A. Ducett F. Daly	4 8 250 yds.	6 24 6 18	5 " 20 days (fro Oct. 12, '08). 12 "	11 75 100 00 431 48
Thessalon and Wharncliffe Thompsonville and Railway Station	C. N. Ansley	$19\frac{3}{4}$	6 6 14 14 1	12 "	54 00 18 00
(G. T.) Thornton and Railway Station Thorold and Railway Station Tioga and Railway Station Toronto and Stations A and B Toronto—Conveyance of Letter	dorf	144 33534 4	18 24 12	12 "	110 00 215 00 43 82 2,500 00
Carriers Toronto and Stations A and C. Toronto and Station F Toronto and Station G Toronto and Railway Station Toronto Sub-Post Offices and Letter	T. Mounce R. Newell Can. Transfer Co	2,190 ft.	as req.	12 "	2,191 00 1,560 00 1,650 00 3,951 44
Boxes Toronto Postal Station C and Toronto Junction. Toronto and Toronto Junction St	do	3	as req	12 "	21,356 02 626 00 250 00
Letter Boxes	Railway Co.).	5	7	12 "	34 00
Toronto—Special Xmas Parcel Delivery Toronto Junction, Carleton an	fer Co			Special service	55 00
Royce Railway Station	H. W. West	1	18 36	12 months	100 00
and Letter Box	B. S. Rose C. P. Skelly	4	12 24	12 "	156 48 112 68
Trout Creek and Railway Station. Turbine and Catching Post	. G. W. Bishop M. Corkery The Huronian	1 4	18 6		164 31
do do	M. H. Simmons	$ 3\frac{3}{2}$	6		

APPENDIX B—Continued.

Name of Route.	Name of Contractor.	Distance in Miles,	No. of Trips per Week.	Period.	Amount.
Udney and Railway Station. Uhthoff and Railway Stn. (G.T.). Unionville and Railway Stn. (G.T.). Uphill and Victoria Road. Uptergrove and Railway Station. Utica and Uxbridge. Utopia and Railway Station Utterson and Railway Station. Uxbridge and Railway Station. Uxbridge and Victoria Corner's.	R. Goodyear A. Gilmour J. Kenny W. Wright A. Connor L. Creasor F. W. Heard	12 & 1312 6216 6216 7	12 24 6 & 3 12 6 12 6 24	12 months 12	97 03 120 00 540 00 48 00 190 00 87 64 99 75 100 00
Vandorf and Railway Stn. (C.N.) Varney and Railway Station Verner and Railway Station Vickers and Railway Station Victoria Harbour and Railway Stn. Victoria Mines and Mail Catching	W. Long E. Coté J. W. Vickers M. Vasey.	107-18-18-18-18-14	6 & 12 12 24 6 24	12 "	. 64 15 219 43
Post	A. McDougall	1	12	6 " (to Sept. 30, '08	74 66
Post Vine and Catching Post	S. H. Anderson. E. Kelcey H. S. Kelcey J. S. Lallman	1 1 1 1 1 1 1 1 1 1 1 1 1 1 1 1 1 1 1	12 12 12 6	6 " from " (to Sept. 30, '08 6 " from " 12 "	78 26 28 26 28 08 25 00
	mack	1/8	24	12 "	187 80
Wahnapitae and Railway Stn. (C.P) Waldemar and Railway Station Walford Station and Ry. Stn. (C.P) Warren and Railway Station (C.P). Washago and Railway Station Waterdown and Railway Station Waubamick and Parry Sound Road. Waubanshene and Railway Station.	E. Groskurth A. G. Walford A. Daigle J. H. Carson G. F. Green H. Harris	$3\frac{1}{2}$ $1\frac{1}{2}$	12 12 12 13 18 12 12 12 2	12 " 12 " 12 " 12 " 12 " 12 " 12 " 12 "	. 100 16 109 55 228 89 78 25
Waverley and Railway Station Wayland and Catching Post Webbwood and Railway Station Weir and Catching Post Welland and Railway Station (M.C) Welland and Railway Station (G.T) do do (T.H.&B) Welland and Street Letter Boxes do do Weslevville and Railway Station.	sell W. Drinkill S. E. Upton F. Currier A. Pepper W. R. Straun J. J. Yokom W. R. Straun do J. J. Yokom W. Thorndyke	10 10 10 10 10 10 10 10 10 10 10 10 10 1	18 18 6	12 " 12 " 12 " 12 " 12 " 12 " 12 " 12 "	336 64 1 00 204 16 75 00 250 40 375 10 500 80 180 00 120 00
Weston Letter Box and Ry. Stn Weston and Railway Station (C.P). Whitby and Railway Station (G.T).	W. Newport	1	6	4 " 24 dys from No 7, 08	19 97 . 75 00
do (W.&P.P) Whitefish and Railway Stn. (C.P). Whitehall and Railway Station White River and Railway Station.	J. D. Gemmill C. White W. H. McDou-	- Ch-4:1-42	6 6 12	12 "	. 75 00
Woburn and (Scarboro Junction)	gall	18	12	12 "	. 150 00
Railway Station	J. Gibson H. H. Finch	22 r.t. 100 ft.	6 12 24	12 "	. 416 57 30 00 210 40

APPENDIX B-Continued.

Name of Route.	Name of Contractor.	Distance in Miles.	No. of Trips per Week.	Period.	Amount.
Woodville and Railway Station Worthington and Ry. Stn. (C.P) Wyebridge and Wyevale Wyevale and Railway Station	J. A. Harley G. Steer	344 <u>1</u> 22 5	21 12 6 6	12 months	\$ cts. 99 00 62 60 281 70 25 04
Zephyr and Railway Station do do (C.N Zimmerman and Tansley Ry. Stn	do	$\begin{array}{c} 3 \\ 2\frac{1}{2} \\ 5 \end{array}$	6 & 12 6	12 "	115 00 139 50 295 00
Phelpston, Barrie, etc		ı	l	of snow blockade	40 00 209,687 72 115 35 209,572 37

APPENDIX B-Continued.

LONDON POSTAL DIVISION.

DETAIL of all payments for Mail Transportation in London Postal Division, made within the Fiscal Year ended March 31, 1909.

Name of Route.	Name of Contractor.	Distance in miles.	No. of Trips per Week.	Period.	Amount.
					S otu
Aberarder and Railway Station Aberdour and Railway Station Adelaide and Strathroy Adrian and Belmont Ailsa Craig and Nairn Ailsa Craig and Railway Station Albuna and Blytheswood Aldoro and Rodney Alford Junction and Ry. Station Allenford and French Bay Allenford and Railway Station Allenford and Southampton Alliance and Strathburn Alliance and Railway Station Allance and Railway Station Allance and Railway Station Allance and Railway Station Allance and Railway Station Alma and Railway Station	G. Christie C. McCarthy W. Waun D. A. McIntyre J. Morgan N. Courtney J. Graham. J. R. Summer- haves H. Shannon G. Morrison do J. L. McIntyre	150 yds. 8 3742	6 6 3 6 12 3 6 6 2 & 4 12 6 6 6 2 4	12 months	175 28
Alma and Winfield	J. H. Stone S. G. Williams N. Dodd A. Moulton	8 1513 21	6 12 12 6	12 " (to Dec. 31, '08). 3 " from " and 29 dys. (from Aug. 3, '08)	225 00 65 25 21 75 33 02
Amherstburg and Railway Station. Amberstburg and Vereker. Amiens and Strathroy. Amulree and Stratford. Anderson and Berryland Appin and Glen Willow. Amin and Inadale.	T. A. Thornton. W. Ireland. J. D. Fisher. I. Bailey. E. S. Moore.	6 5 11 175 523 8	12 6 6 6 6 3 3	12 " 12 " 12 " 12 " 12 " 12 " 12 " 12 "	83 87 140 84 151 50 409 00 72 50 9 23 102 77
Appin and Inadale Appin and Mayfair Appledore and Railway Station Arkona and Keyser Arkona and Thedford Arkona and Watford Armow and Kincardine	W. Higgs. H. E. Wilson W. H. Sitlington F. S. Jackson D. McKenzie	5 1 2 2 2 2 2 2 2 2 2 2 2 2 2 2 2 2 2 2	6 2 6 6 6 6 3 12	12 "	216 00 57 20 165 00 45 00 299 00 155 00 40 50
Arthur and Fergus	J. H. Clark W. E. Draper E. A'. Driscoll H. Atkin A. Peebles D. Gordon	12 12 14 15 17	12 12 6 24 2 6 6	13 " from "	13 50 135 00 150 24 75 00 525 00 78 00
and St. Angustine	J. McKnight R. J. Asquith		12	19 days (to April 19, '08). 11 mos. and 11 dys. (from April 19, '08).	28 71 106 80
Auburn and St. Augustine	G. Wall A. Mayville G. Fralick	_	6 & 12	12 "	237 33 52 00 6 26 225 00
Station. Avonry and Wilkesport. do do Aylmer and Dunboyne	E. Blacklock D. Grant	25	6 2 2 6 R.T.	12 " (to Oct. 31, '08). 5 " from "	594 69 26 29 18 71 494 46

APPENDIX B-Continued.

Name of Route.	Name of Contractor.	Distance in miles.	No. of Trips per Week,		Period.	Amou	nt.
Aylmer and Ry. Station (M.C.) Aylmer and St. Thomas	A. W. Pierce C. Ryckman J. Thody	$\begin{bmatrix} 2^{\frac{3}{4}}_{\frac{1}{2}} \\ 10 \end{bmatrix}$	24 12 6	12 mor 12 m	aths and extra trips	134	c. 000 55 62
Ayr and Railway Station	Henderson & Wyllie F. Newmeyer	$4\frac{1}{2}$	18 6	12 ") 85) 00
Baden and Wellesley Bamberg and Petersburg Banner and Railway Station	P. Ottman G. Kress J. W. Clendin-	9 8	6 6	12 "		222	5 00
Barretville and Essex	ning. T. Bullock H. Little. W. H. Smuck T. Taylor. H. Rice. J. E. Watson. F. J. McQuaid. W. M. Henry. D. Sproat. M. S. Watson. W. Byrne J. Charles J. Kirby. W. C. Box. J. Falconer. W. Moore, ir.	25\\\\\\\\\\\\\\\\\\\\\\\\\\\\\\\\\\\\	6 3 6 6 6 6 6 6 6 6 6 8 18 2 1 1 6 6 12 4 6 6 2 6 6 6 6 6 6 6 6 6 6 6 6 6 6 6		28 ds. to July 28, '08. 3 dys. to Dec. 1,	141 200 455 388 50 400 118 129 118 155 26 50 26 50 177 240 200	1 38 1 00 1 00 1 00 1 75 5 00 1 00 1 00 1 00 1 00 1 00 1 00 1 0
Berlin and Railway Station Berlin and Street Letter Boxes Berlin and Waterloo	The Berlin and Waterloo Str. Ry. Co C. B. Fischer The Berlin and	$91\frac{1}{4}$	18 13 & 19	12 "	'ő8	187	7 89 7 50 0 00
Berlin and West Montrose. Bickford and Railway Station. Big Point and Chatham. Birr and Southgate. Blackwell and Railway Station. Blair and Railway Station. Blair and Railway Station. Blandford Station and Ry. Station do do Blenheim and Morpeth Blenheim and Railway Station. Blenheim and Roudeau. Blenheim and Roudeau. Blenheim and Wheatley. Blue Lake and Railway Station. Blythalway Station. Blythalway Station. Blytheswood and Goldsmith. Blytheswood and Goldsmith. Blytheswood and Railway Station. Bornholm and Brodhagen.	M. Webster J. Brown G. Morrison T. C. Wheatley, J.J. H. Renshaw A. J. J. Baker A. Pruss F. Gales J. Mann W. C. Wickwire S. H. J. Reid J. Gardiner, W. Johnston D. Reid, jr. A. J. Scratch	2 14 300 ft. 13\frac{1}{3} 2\frac{1}{3} 2\frac{1}{3} 2\frac{1}{3} 2\frac{1}{3} 1\frac{1}{3} 1\frac{1}{3} 1\frac{1}{3} 1\frac{1}{3} 30\frac{3}{4} \frac{1}{3} \frac	6 6 6 12 6 6 12 12 12 12 12 12 12 12 12 12 12 12 12	12 " " " 12 " " " "	(to June 30, '08 (from " and extra trips.	486 490 55 44 46 20 155 93 133 188 8 177 122	6 25 0 00 0 05 0 00 0 00

APPENDIX B—Continued.

«c.—continuea,						
Name of Route.	Name of Contractor.	Distance in Miles.	No. of Trips per W.	Period.	Amount.	
Bothwell and Clachan. Bothwell and Florence. Bothwell and Moravian Towu. Bothwell and Mosside. do do Bowood and Ivan. Boxall and Fingal. do do Bradshaw and Brigden. Brandy Creek and Railway Station	J. L. Patterson. C. McDonald. W. Goolding. J. McConbrey. J. W. Brown. J. S. Harris. L. Else. C. Jones	2 4 25		12 months	99 25	
Bradshaw and Brigden Brandy Creek and Railway Station Brantford and Burtch Brantford and Grand View Brantford and Langford Brantford and Railway Station	J. McIntyre Hunt & Colter D. Dowling	65 1 8	3 6 6 6 6 6	12 "	141 50 50 00	
do do (G. T.)	A. F. Bawtinhi-		18	12 "	580 21	
Brantford Special Xmas parcel Deli-	mer	$\frac{1}{2}$	12	12 " and arrears	324 00 6 00	
very Brantford and Street Letter Boxes. Brantford and Tutela Breslau and New Germany Breslau and Meissenburg. Brewster and Park Hill. Brigden and Railway Station Brigden and Wheeler Bright and Cassel. do do Bright and Railway Station. Bright Washington and Ry. Stn. Brinkman's Corners and Tobernory Britton and Railway Station. Brusefield and Railway Station. Brunner and Railway Station. Brussels and Cranbrook. Brussels and Railway Station.	do do S. Lauler W. Brohman J. Raville D. Campbell H. Napper W. Armstrong S. Armstrong W. B. Wilson E. Gatzka W. H. Hopkins M. Dobson J. Swan W. Peters G. Huether Brown & Gal-	64 & 174 4 4 4 4 5 5	$\begin{bmatrix} 12 \\ 2 \\ 6 \\ 6 \\ 6 \\ 6 \\ 8 \\ 12 \\ 3 \\ 6 \\ 24 \\ 6 \\ 6 \end{bmatrix}$	12 " (to Dec. 31, '08). 3 " from " 12 " 12 " 12 " 12 " 12 " 12 " 12 " 12	300 00 78 24 104 00 257 25 85 75 40 00 194 00 2×3 02 68 00 120 00 62 60 117 00	
Brussels and Seaforth Brussels and Wroxeter Bryanston and Devizes Bryanston and Salmonville Burford and Catheart Burford and Fairfield Plain Burgessville and Newark Burgessville and Railway Station do do Buxton and Railway Station Byron and London	braith E. G. Lowry do A. Grant W. Blackwell	15 10 47 44 45 51 31 51 2 8 9 18 18 10 10 47 10 47 10 10 10 10 10 10 10 10 10 10 10 10 10	6 3 6 6 6 6 6 18 18 12	12 "	120 17 391 25 20 225 00 72 00 95 00 139 00 140 00 260 00 37 50 12 50 125 20 173 33	
Calder and Railway Station Caledonia and Conboyville. do Caledonia and Railway Station do Caledonia and Six Nations. Canard River and Splitlog. Canfield and Railway Station. Cape Croker and Wiarton.	T. Brown	$ \begin{array}{c} 2\frac{3}{4} \\ 6 \\ 6 \\ 6 \\ 5\frac{1}{2} \\ 2\frac{1}{2} \end{array} $ 18	2 2 2 30 2 3 3 3 18 2	12 " (to Dec, 31, '08) 3 " from " 9 " (to Dec, 31, '08) 3 " from " 12 " (to Dec, 31, '08) 5 " 8 days (from Oct. 24, '08) 12 "	25 00 135 93 45 31 72 00	

APPENDIX B-Continued.

Name s s de la la la la la la la la la la la la la	ac.—Continuea.						
Name of Route. of Contractor. Sign of	Name of Route.	of	Distance in Miles.	No. of Trips per Week.	Period.	Amount.	
Cargill and Railway Station	ayuga and Gypsum Mines ayuga and Kahler ayuga and Railway Stn. (M.C.) ayuga and Railway Stn. (M.C.) ayuga and Upper edar Springs and Railway Stn. entralia and Saintsbury charing Cross and Doyles haring Cross and Doyles haring Cross and Doyles haring Cross and Railway Station harlemont and Tupperville hatham and Kent Centre hatham and Mitchell's Bay hatham and Pere Marquette hatham and Street Letter Boxes. heapside and Jarvis and Ry. Stn do do do cheapside and Sandusk chealsea Green and London chepstowe and Railway Station christina and Mount Brydges lambrassil and Railway Station christina and Mount Brydges lambrassil and Railway Station cheil od do do clifford and Lakelet do do do clifford and Railway Station llinton and Railway Station llinton and Railway Station cloatsworth and Railway Station cloatsworth and Railway Station cloatsworth and Railway Station cloatsworth and Railway Station cloatsworth and Railway Station comber and Rosannia comber and Railway Station conroy and St. Paul's Station cornory and St. Paul's Station cornory and Railway Station cornory and Railway Station cornory and Railway Station cornory and Railway Station cornory and Railway Station cornory and Railway Station cornory and Railway Station cortrain and Rosanna courtland and Port Rowan & Ry. courtland and Port Rowan & Ry. courtland and Rosanna courtland and Rosanna courtlight and Railway Stn. (M.C. do Cowal and Iona Station Cranston and Railway Station Cranston and Railway Station Cranston and Railway Station Cranston and Railway Station Cranston and Railway Station Cranston and Railway Station	W. Walton L. Mino G. Lishman J. Pridmore J. W. Paisley W. J. Smyth M. Doyle n B S. Russell A. McArthur J. K. Hartman J. McLaren E. C. Brisco H. J. Maggs W. H. Hurst R. Mattice J. W. Schweyer W. R. Dennis C. F. Coates G. A. Massel J. Lindsay, jr J. Bond J. Cossar J. Lindsay, jr J. Bond J. Cossar J. Horton W. Bushfield C. Binkley, Jr J. Bolton J. W. Elliott A. C. Biggin J. T. Agar E. Barton E. J. Marsh J. McKellar J. Carder C. A. Shepley A. R. Thorn M. Hourigan W. White A. McKenzie I. Sommers, sr W. Daiken C. E. Proctor G. Williams A. Lonsbery S. W. T. Minard W. J. Heron J. Coyle, sr C. W. A. Cathcart I.) M. McFarlane H. B. Webber	114 3 3 1 2 2 2 2 2 2 2 2 2 2 2 2 2 2 2 2 2	18 12 3 6 6 12 3 12 2 6 6 6 6 6 6 6 6 6 6 6 6 6 6 6 6 6	12	34 44 52 00 112 59 176 04 104 09 165 00 780 00 266 05 425 04 2 50 155 00 17 00 187 83 117 00 187 83 117 00 180 84 190 00 180 85 190 00 190	
Crediton and Railway Station C. Wolf 5 12 12 12 12 1300				12	2 12 11	. 300 00	

APPENDIX B-Continued.

ac.—Continuea.						
Name of Route.	Name of Contractor.	Distance in Miles.	No. of Trips per Week.	Period.	Amount.	
Crinan and Dutton Cromarty and Dublin Croton and Thanesville Crosshill and Waterloo Cultus and Erie View Currie's Crossing and Railway Stn. Cuthbert and Edy's Mills	A. Robertson W. H. Smith S. J. Cassel J. Day W. D. Smith	$\begin{array}{c c} 10 \\ 6\frac{1}{4} \\ 11 \\ 13\frac{1}{4} \\ 7\frac{1}{4} \\ 4\frac{1}{18} \end{array}$	6 6 6 6	12 months	\$ cts. 190 00 218 00 300 00 152 65 200 00 75 12 85 44	
Darrell and Railway Station. Dashwood and Exeter Ry. Stn. Dashwood and Park Hill. Dawn Mills and Dresden. Decewsville and Ry. Stn. Deemerton and Mildmay. Delaware and London. do do Delhi and Railway Station. Delhi and Rhineland. Delhi Wyecombe and Ry. Stn. Delmer and Railway Station. Denfield and Duncrief. Denfield and Duncrief. Denfield and Railway Station. Derreham Centre and Railway Stn. Derrynane and Kenilworth. Dexter and Union do Dobbinton and Mount Hope. Dobbinton and Railway Station. Donegal and Railway Station. Donegal and Railway Station Drayton and Glen Allan. Drayton and Hollen. Drayton and Railway Station Drayton and Railway Station Drayton and Railway Station Drayton and Railway Station Drayton and Railway Station Drayton and Railway Station Drew Station and Railway Station Drew and Railway Station Drew and Railway Station Drew and Railway Station Drew and Railway Station Drew Station and Railway Stn. Drumbo Transfer of Mails.	J. Watson. E. Barnett. S. Haefele. F. Ireland. W. A. Cudney. F. McMonagle. G. Monthe. A. L. Wilson. W. Young. N. Stewart. do A. Chandler. J. Purtill. D. Weir. J. B. Swaffield. J. King. W. J. Thompson J. Brunt. J. J. Hymers. J. H. Thompson W. Steenson. D. Franklin. R. Henderson. N. Ruston J. Watson S. Bishop. J. H. Lickson	12 12 12 12 14 8½ & ½ 6½ 6 rods 2½ 6 rods 5 5 5 5 5 5 19¾ 10½ 24 200 yds. 3, 4, 500	3 R.T. 12 3 6 6 18 6 6 18 6 6 6 18 6 6 6 6 6 6 6 6	12 "	216 66 108 00 139 00 47 38 547 30 50 00 70 00 325 00 50 00 200 00 44 00 140 00 54 59 93 21 46 79 193 44 87 64 78 00 134 59 39 89 39 89 40 60 40 br>40 60 40 60 40 60 40 60 40 60 40 60 40 40 60 40 br>40 60 40 br>40 60 40 br>40 60 40 br>40 60 40 40 60 40 40 60 40 40 40 60 40 40 40 40 40 40 40 40 40 40 40 40 40	
Drysdale and Kippen. Duart, Palmyra and Ry. Stn. Dublin and Ry. Stn. Dumblane and Paisley. Dunkeld and Ry. Stn. Dunnyille and Selkirk	J. Howard. W. Jones. F. McLaughlin. A. G. Fenwick. F. Schuler. W. Swartz. H. L. Neff	yds. 1034-55555 55555 18	$ \begin{array}{c} 12246\\ 6\\ 6-12\\ 24\\ 3\\ 6\\ 6\\ 6\\ 12 \end{array} $	12 "	440 00 153 37 108 00 79 00 90 25	
Eagle and Ry. Stn. Eberts and Ry. Stn. Edgar's Mills and Ry. Stn. Edy's Mills and Oil Springs Electric and Railway Crossing Elmira and Ry. Stn. (C.P.) Elmira and Floradale	J. G. Rose S. C. Wolfe	170 yds.	12 6 6 3 12	12	160 00 25 00 83 16	

APPENDIX B-Continued.

C.—Continuea.						
Name of Route.	Name of Contractor.	Distance in Miles.	No. of Trips per Week.	Period.	Amount.	
Elmwood and Ry Stn Elmwood and Solway Elora and Pentland Elora and Ry. Stn, C. P. do G. T. Elora and Salem Embro and Harrington Embro and Holiday Embro and Railway Station Erbsville and Waterloo. do do	C. Schwind J. S. Austin S. Ellis F. Engel D. Esch F. R. Johnson do E. Wissler W. S. Vannatter J. R. McKenzie W. S. Vannatter G. Brown J. W. Kee	$\begin{array}{c} 13 \\ \begin{array}{c} 3 \\ 4 \\ 4 \\ 2 \\ 14 \\ 2 \\ 5 \\ 5 \\ 4 \\ 3 \\ 3 \\ 4 \\ 3 \\ 5 \\ 5 \\ 5 \\ 2 \\ \end{array}$	6 36 3 3 12 6 R.T. 3 12 30 12 6 6 3 12 2 2 2	12 " 12 " 12 " 12 " 12 " 12 " 12 " 13 " 14 " 15 " 16 " 17 dys. to May 7 '08		
Erie and Jarvis. Erieau and Railway Station. Eskdale and Tiverton Essex and Gesto. Essex and Pleasant Park Essex and Railway Station Ethel and Railway Station Ettrick and Ilderton. Exeter and Mitchell. Exeter and Railway Station. Exeter and Railway Station.	E. J. Buzzard A. McDonald R. Hamilton P. Cunningham. T. Rush J. Jamieson J. H. McRae. S. Campbell C. T. Brooks	$\begin{array}{c c} 4_{6} \\ 400 \text{ ft.} \\ 3_{2}^{1} \\ 5_{3}^{1} \\ 5_{4}^{2} \\ 13 \\ 20 \\ 124_{3}^{3} \end{array}$	2 6 3 6 2 18 12 3 R.T. 6 24 6	12 "	23 23 15 65 76 69 158 00 75 00 140 85 135 00 88 65 594 00 187 80 520 00	
Fair Ground and Tilsonburg. Fair Play and Teeumseh. Fairview and Stratford Falconbridge and Mount Brydges. do do Galkland and Paris Station. Farewell and Kenilworth. Farewell and Wagram. Fargo and Railway Station Fergus and Ponsonby. Fergus and Railway Station (C.P.) do do GGT.) Fermbank and Hesson. Fernbank, Millbank and Ry. Stn Fingal and Port Talbot. Fingal and Railway Station Fingal and St. Thomas.	W. B. Fluelling. D. Duffield R. C. Hayden do do F. J. Knoblauch T. J. Hawthorne J. Brown N. McIntyre J. Cameron	300 yds. 7 2 4 & 3 7 2 3 8	6 2 3 3 R.T 3 R, T 6 6 2 18 6 6 12 2 30 6 6 8 12 3 12 6	6 " (to Sept. 30, '08). 6 " from do 12 " 12 " 12 " 12 " 12 " 12 " 12 " 12 "	150 00 49 20 74 10 240 00 189 04 27 26 60 07 292 50 100 00 149 68 15 68 94 78 15 92 170 00 174 00	
Fisherville, Nelles Corners and Ry Station Fletcher and Railway Station Florence and Oakdale. Florence and Rutherford do Florence and Shetland. Fordwich and Newbridge. Fordwich and Railway Station Fordyce and Lucknow Forest and Railway Station Forest and Ravenswood Forestville and Railway Station.	H. Nablo D. B. Armstrong D. R. Sinclair	97	$\begin{bmatrix} 6 & 12 \\ 12 \\ 6 \\ 6 \\ 6 \\ 6 & 3 \\ 24 \\ 6 \\ 12 \\ 3 \\ 12 \end{bmatrix}$	12 "	315 00 62 00 182 25 140 00 134 74 168 00 300 00 87 64 100 00	

APPENDIX B-Continued.

Name of Route.	Name of Contractor.	Distance in Miles.	No. of Trips per Week.	Period.	Amount.			
Formosa and Mildmaydo do do	A. Brick J. H. Shefter . H. Freeborn	6 6 1 1 4 3 3 3 3 3 3 3 3 3 3 3 3 3 3 3 3 3	6 6 6 6	9 mos. (to Dec. 31, '08) 3 " from do 12 " 12 "	\$ cts. 243 75 71 25 50 00 78 25 40 05			
Galt and Ra'lway Station (C.P.) do do (W.G. & B.) Galt and Glen Morris Galt Preston, Hespeler and Berlin Railway Stations, &c	E. T. Charles		24 12&6 6	12 "	200 32 150 00 210 00			
	Hespeler Street Ry. Co. J. A. Lenfesty. C. A. Walker E. McMurray. J. Graves K. Turnbull A. Anderson J. McNeil J. L. McIntyre M. Young E. E. Caldwell W. MacKersie M. Carson F. A. Newell W. C. Estabrook L. B. Augustine T. Gundry A. & J. Hartwick H. J. Blake G. Bissett	18 ¹¹ / ₁₄	13 12 6 6 6 12 18 6 6 3 2 12 12 12 12 42 6 6 6	12 " 12 " 12 " 12 " 12 " 12 " 12 " 12 "	413 36 160 00 80 00 150 00 368 00 64 15 47 41 93 99 210 00 72 50 100 00 25 96 45 00 112 86 321 15 797 00 410 00 203 25 125 20			
way Station Golspie and Woodstock Gordon and Railway Station Gorrie and Railway Station Gowanstown and Kurtzville Gowanstown, Wallace and Ry. Stn.	W. J. Taylor A. C. Mailloux W. A. Irwin. J. Gibson F. E. Welkes J. Detwiler. F. W. Moore E. Day J. M. Shoebottom A. Wreford J. W. Dunnan	3 & 18 18 18 18 18 18 18 18 18 18 18 18 18	3 6	12 " 12 " 12 " 12 " 12 " 15 " 16 " (from ") 12 " 12 " 12 " 12 " 12 " 12 " 12 "	73 00 375 60 62 60 156 50 263 87 100 00 51 00 180 00 555 49 250 00 69 96 185 93			
Hagersville and New Credit do do Hagersville and Railway Station do do Hagersville and Selkirk do do Hagersville and Springvale do do Harley and Hawtrey Harley and New Durham Harley and Railway Station	J. S. Brant J. Lynch J. Lynch W. J. Dougherty F. Matthews W. H. Smelser S. Kenner C. Winger R. Hammond R. George	12 12 12 14 15 5 3	36 36 6 6 6 6 6	6 " (to Sept. 30, '08) 6 " (from ") 3 m.,14 d.(to July14, '08) 8 m.,17 d.(from ") 12 months	32 50 32 50 212 40 69 30 134 00 156 00 34 57 124 46 304 00 200 00 122 00			

APPENDIX B-Continued.

Name of Route.	Name of Contractor.	Distance in Miles.	No. of Trips per Week.		Period.	Amount.
Harlock and Seaforth	T. W. Ferris L. S. Dean. L. Galbraith B. Powell P. Dentinger S. A. Innis. do	1111 1 & 2 2 2 2 2 3 12 5 10 6 6 1 16 1 312	36& 12 6 6 6 12 6 12 12		ths	\$ cts. 348 00 175 28 31 29 93 90 410 00 197 19 30 03 272 02 40 00 120 00 139 00
Henfryn and Railway Station Hensall and Hurondale Hensall Letter Box, Hensall P.O. and R. P.O. Hensall and Railway Station Hepworth and Railway Station Hesson and Newton Hickson and Railway Station Hillman and Leamington. Holmesville and Porter's Hill. Holmesville and Railway Station. Howlett and Lambeth Hubrey and Railway Station.	R. Rowland T. Murdock G. J. Sutherland do J. A. Crichton F. J. Knoblauch T. J. Loveys R. B. Teetzel Plant & Ivison W. Pickard A. J. Courtice J. Howlett A. B. Murray T. McInnes J. G. Tudor	$ \begin{array}{c} 660 \text{ ft.} \\ 800 \text{ yds.} \\ 27 \\ 153 \\ 4 \\ 4 \\ 3-6 \\ 21 \\ 4 \\ 4 \\ 3 \\ 4 \\ 4 \\ 3 \\ 4 \\ 4 \\ 4 \\ 4$	6 R.T. 36 12 18 6 R.T. 12 . 24 . 24	12 " 12 " 12 "	(to June 30, '08).	60 00 214 40 10 34 100 16 172 29 325 00 40 00 250 40 99 00 146 00 120 00 120 00 102 50 37 50 145 50
Ilderton and Railway Station	A. P. McDonald and H. G. Mc- Mulkin T. J. Sherlock do J. Borland A. McDonald W. C. Croome J. M. Courtright	16413		12 " " 12 " " 12 " " 12 " " 12 " " 12 " " 12 " " 12 " " 12 " " 12 " " 12 " " 12 " " 12 " " 12 " " " 12 " " " "		100 16 88 65 200 00 110 30 255 52 95 76 65 00 93 90 60 00 125 20
Jackson's Corners and Railway Stn. Jaffa and Orwell Jarvis and Railway Station Jeannette's Creek and Railway Stn Jura and Railway Station	J. Elgie G. Snyder F. C. Peck C. W. McCordic.	23	3 2 24 6 3	5 " 12 " 12 " 12 " 12 " 1	20 dys.(from Oct. 12, '08)	25 67 50 00 124 00 40 00 60 00
Kenilworth and Olivet Kenilworth and Petherton Kenilworth and Railway Station. Kertch and Uttoxeter Kertch and Wanstead Kerwood and Railway Station	H. Fraser. T. P. McGillicuddy C. H. Nesbitt N. K. Nesbitt		12 6 6 6 6	12 " 12 " 12 " 12 " 12 " 13 " 13 " 1	(from Jan. 1, '09)	78 00 125 00 100 00 200 00 115 00 12 82

APPENDIX B-Continued.

Name of Route.	Name of Contractor.	Distance in Miles.	No. of Trips per Week.	Period.	Amount.
					\$ cts.
Kerwood and Wonderland. Kihiva and Shipka. Kilmartin and Walkers. Kilworth Bridge and Komoka. Kincardine and Port Elgin. Kincardine and Railway Station.	F. Heitzman J. McKellar H. Kilbourne A. MacKay G. D. Morrison.	21 21 3 24 3 24	6 4 6 6 6 6 30 30	10 mos. (from June 1, '08) 12 "	
Kincardine and Walkerton Kingarf and Kinloss Kingscourt and Railway Station Kingsmill and Mapleton Kingsmill and Railway Station Kingsville and Railway Station Kingsville and Railway Station	B. Moulton B. Williamson G. A. McCaulley J. Lloyd H. Hickmott	28 ⁸ 4 11/4 40 rods 1/2	6 3 3 6 12 12	12 " 12 " 12 " 12 " 12 " 12 " 12 " 12 "	700 00 47 49 75 00 185 00 60 00 98 89
Kinkora and Sebringville	M. r. Hishon	1108114	6	9 " (to Dec. 31, '08) 3 " from "	375 00 129 75
Kinloss and Lucknow Kinlough and Westford Kintyre and Railway Station Kippen and Railway Station Knapdale and Newbury Kossuth and Preston	A.W. Haldenby. N. Brodie J. Balfour D. McNaughton	10½ 3½ 2½ 5 5 5½	2 6 24	12 "	257 50 55 00 156 50 225 00 40 00 85 00
Lakeside and ThamesfordLamon and SylvanLangside and Whitechurch	J. E. Clipperton. A. Randall H. Rintoul	12 3 5	6 3 3, 6	12 "	325 00 60 00 84 14
do do	F. McK. Paterson	5	6	Dec. 8, '08	04 14
Langton and Marston. La Salette and Railway Station Lawrence Station and Railway Stn., M.C. do do P.M. Lebanon and Moorefield Leesboro and Main Post Road. Linwood and Railway Station	J. L. Long. J. J. Casey R. Miller S. C. Wigle. do C. Sinclair.	455 565 565 4 4 8 1 1 2 5 4 8 0 yds.	24 6 24 12 3 3	Dec. 8, '08	44 13 45 00 73 54 250 00 75 00 75 12 100 00 40 00
Linwood and St. Jacobs. Lion's Head and Wiarton. Lisbon and Wellesley. Lisburn and Purple Grove. Lisburn and Railway Station. Listowel and Molesworth. Listowel and Railway Station Listowel and Trowbridge. Littlewood and Tempo Lochalsh and Ruiley.	A. C. Andrew H. Witzel P. Teskey	$\begin{array}{c} 12 \\ 22 \\ 2 \\ 11\frac{1}{2} \\ 7 \\ \frac{1}{2} \end{array}$	3 R.T. 6 6 48	12 months	15 92 325 00 64 00 125 00 50 00 189 62 200 00
Londesborough and Railway Stn London, Conveyance of Letter Car-	S. Woodman	5 13 15 5			194 50 60 00 274 00 225 36
London and London East. London and London, Huron and Bruce Railway Station	Railway Co	as req. $1\frac{1}{8}$	24	12 "	1,000 00 140 00
London and Lucan London and MacMillan London and Odell 24—A10	J. C. Howard D. McMillan	16\frac{3}{2}	6	12 " 12 " 12 " 12 "	175 28 321 75 362 81 95 00

APPENDIX B—Continued.

Name of Route.	Name of Contractor.	Distance in Miles.	No. of Trips per Week.	Period.	Amount.
London and Pasadena London and Railway Station, P.M.	D. McMillan.	17‡		3 months from Jan. 1, '09	\$ cts. 34 19
London, Special Christmas Delivery London P. O. Street Letter Boxes	Forwarding Co	3	24	12 "	175 00 25 00
and Railway Stations		31, 12, 18	$361\frac{3}{4}$, $\frac{1}{2}$, $\frac{1}{2}$	12 months	2,500 00
Louisville and Railway Station	D. F. Buchanan E. Coleman W. Perry G. H. Morton	81	12 3 3 6	12 months	50 08 29 25 110 25 284 83
Lucan, Claudeboye and Railway Station Lucknow Lanes and Mafeking Lucknow and Railway Station Lurgan, Main Post Road and Am-			3, 3 24	12 "	200 00 500 00 173 28
berley. Luton and Malahide. Lynn Valley and Railway Station. Lynnville and Railway Station. Lyons and Railway Station.	J. L. Gamble J. Davis E. Edmonds W. Axford	$2\frac{1}{8}, 5$ 3 $2\frac{1}{4}$ $2\frac{1}{2}$	6, 3 12 6 6	12 "	105 00 60 00 31 90 121 20 172 15
McCready and Newbury McGregor and Railway Station do do McWilliams and Railway Station. Macton and Railway Station. Macton and Yatton. Maguit and Railway Station Mahaffy and Muuro. Maidstone and Railway Station Maple Hill and Railway Station. Maple Lodge and Railway Station.	J. O. Coles J. Robinson	3 ³ / ₄	12 12 6 6 3 6	3	22 50 20 00 148 32 4 44 100 00 75 00 118 94 19 25
		110 yds.	6	6 " 9 days from Sept. 21, '08	1
Mar and Red Baydo do	C. McFarlane D. Caldwell	7	$\frac{2}{2}$	1 " (8 days to May 8, '08) 10 " 23days fromMay	8 04
Marburg and Railway Station Marshfield and Railway Statiou Melbourne and Middlemiss do do Melbourne and Railway Station	J. Awford J. R. Pollard T. Hearns	112 412 413	6 6 6 6	8, '08	
Melgund and Railway Station Merlin and Railway Station Merlin and Tilbury	J. J. Bracken	15 ¹ 21 15	12 3 12 6	12 "	50 08 65 52 59 00
	N. H. M. Doyle.	15	6	5 , 21 days from Oct. 10, '08	247 24 221 76
Mildmay and Railway Stationdo do do Millbank and Ry. Station (C.P.)do do (G.T.). Miller Lake and Stokes Bay Milverton and Railway Stationdo do (G.T.). Mitchell and Railway Station	D. Martin G. Bundscho	6 417 vds.	12 12 12 12 12 2 12 24 30	6 " (to Sept. 30, '08). 6 " from " : . 12 "	48 34 52 65 148 50 100 16

APPENDIX B-Continued.

Name of Route.	Name of Contractor.	Distance in Miles.	No. of Trips per Week	Period.	Amount.
					\$ cts.
Moltawk and Railway Station Moltke and Neustadt Moncrieff and Monkton	J. W. McLaren. A. Duneman Mrs. A. Campbell	$\frac{2^{\frac{1}{4}}}{7^2}$	12 3 3	12 months	50 08 78 00 16 98
do do	W. Harrison	7	3	10 u 10 days from May	
Monkton and Railway Station Moorefield and Railway Station Moorefield and Trecastle Mooretown and Railway Station Mooresville and Railway Station Mooretown and Payne Morpeth and Thamesville Mossley and Railway Station Mount Elgin and Railway Station do do Mount Forest and Railway Stn	J. Christie J. Morrison J. Bloomfield J. Payne J. Payne	40 rods. \$\frac{1}{3\frac{1}{2}}}{3} 900 ft. \$\frac{1}{15\frac{1}{2}}\frac{1}{2}\frac{1}\frac{1}{2}\frac{1}{2}\frac{1}{2}\frac{1}{2}\frac{1}{2}\frac{1}	6 6 12 12	21, '08. 12 " 12 " 12 " 12 " 12 " 12 " 12 " 12 " 13 " (from July 1, '08) 14 " 15 " (to Sept. 30, '08). 16 " from "	128 12 89 10 100 00 175 00 130 00 50 00 100 00 75 00 517 00 42 00 50 24 49 92
	F. S. Buckingh in F. Renshaw J. Cavin	121-2338 138 2	42 & 54 48 6 24	6 " (to Sept. 30, '08). 6 " from " 12 " 12 " (5 days to May 5, '08)	158 70 159 12 156 00 303 00 3 85
do do do do Mull and Pinehurst. Mull and Railway Station Muncey and Railway Station do do		-		9 " 26 days from May 5, '08	53 15 6 03 70 00 80 00 3 32 36 73
Nanticoke and Jarvis, Ry. Stn, etc. do Napier and Rokeby. Napier and Strathroy New Canaan and Railway Station. New Dundee and Petersburg New Scotland and Ridley Newton and Railway Station Nithburg and Stratford Nixon and Railway Station Nober and Railway Station Normandale and Vittoria North Buxton and Ry. Station North Pelton and Ry. Station North Pelton and Ry. Station Norwich and Ry. Station (B. & T.) do do (G. B. & L. E.)	W. Bartlett. M. Campbell R. Tompkins E. Neal. A. Kochler. A. L. Stirling W. J. Zoeger W. E. Thompson C. E. Kingsbury J. W. Fryer D. S. Smith G. B. Shreve D. Poupard C. Lunsden	15 9 4 12 10 10 12 2½ 200 ft. 300 yds. 100 yds.	6 2 6 12 6 6 12 6 12 12 12 3	1 extra trip	1 00 189 81 57 50 249 00 45 00 90 00 71 09 465 00 62 60 50 08 70 00 40 05 30 24 120 17 120 00
Oakland and Ry. Station	J. N. Moore D. David G. Nash	2\frac{7}{8} 2\frac{7}{8} 2\frac{7}{8} 5 2\frac{1}{2}\frac{1}{2}\frac{1}{8} 300 \frac{1}{8} 8.300 \fra	3		118 21 131 79 203 45 39 00 78 25 66 75

APPENDIX B—Continued.

Name of Route.	Name of Contractor.	Distance in Miles.	No. of Trips per Week.	Period.	Amount.
Oldcastle and Railway Station Oldfield and Railway Station Olinda and Ruthven Oliphant and Wiarton Oliver and Thorndale Oneida and Railway Station Onondaga and Railway Station Ostrander and Railway Station Otterville and Railway Station Oxley and Railway Station	J. Langstaff T. H. Wigle M. S. Johnston . J. H. Lockrey J. A. Senn S. G. Simpson . W. J. S. Burn	1 1 22 7 6 1 1 1 1 2 2 3 6 6 1 4 6 6 6 6 6 6 6 6 6 6 6 6 6 6 6 7 8 7	6 3 6 4 3 6 6 12 18 6	12 months. 12 " 12 " 12 " 12 " (to Aug. 31, '08). 12 " 12 " 12 " 12 " 12 " 12 "	\$ cts. 100 00 45 00 128 00 31 10 120 00 100 00 90 77 59 00 150 00 220 00
Paisley and Railway Station	W. Rowand W. Rankin W. Nowry J. E. Jessop W. Horner M. C. Gray W. Howes W. R. Baker J. Pattison S. Tudor R. McPhee H. Berdan O. P. Brown T. J. Stockwell R. Bright	33 rods. 620 yds. 4 200 yds. 18 11 ¹ / ₂ 26 ¹ / ₂ 26 ² / ₂	12 12-18 6 R.T. 48 6 48 12 12 30 12 12 12 2 2	12 "	288 00 165 00 40 69 413 00 0 60 83 77 234 00 78 25 100 00 240 00 29 36 579 08
do do (M.C.)	Railway Co R. E. Germain	275 ft.	6 24	12 "	22 00 85 00
Petrolea and Street Letter Boxes. Petrolea and Wilsoncroft	E. Clemens G. Douglas M. Suzor O. Samson A. Knox. E. Gatztka H. W. Mills A. B. Murray. O. Barrett I. Johnson A. C. Gilbert J. E. Grant W. H. Brown J. S. McDonald F. E. Foster D. S. Smith P. L. Glover Galt, Preston & Hespeler St Railway Co.	yds, 63 63 88 88 88 88 88 88 88 88 88 88 88 88 88	6 24 3 R.T.	12 "	96 67 3 33 60 00 40 00 114 23 90 00 313 00 131 66 146 70 360 00 78 00 97 04 100 00 130 00 100 00
do do	P. M. Major	1	12	9 " from "	33 82
Ratho and Railway Station do do	G. Steedsman G. Deeton		6	4 " and 9 days (to Aug. 9, '08) 7 " and 22 dys. (from Aug. 9, '08)	18 65

APPENDIX B-Continued.

ac.—Continuea.								
Name of Route.	Name of Contractor.	Distance in Mi es.	No. of Trips per Week.	Period. Amo	ount,			
Rayside and Railway Station Renton and Railway Station Renwick and Railway Station Richwood and Railway Station Ridgetown and Ry. Station (M.C.). do do (Pere Mar-	F. Day M. Chrysler T. G. Harlton W. Taylor M. H. Doherty	880 yds. 50 yds. 12 1	12	12 months	cts. 50 08 81 25 45 05 93 12 22 07			
quette). Ripley and Railway Station Rockford and Railway Station Rodney and Railway Station Round Plains and Waterford Ruscom Station and Ry. Station. Ruthven and Railway Station	do J. McInnes W. Richards J. S. McGugan T. Kitchen	1 31/4 40 rods 4 50 yds.	12 24 6 24 3 12 12	12 "	18 94 75 28 60 00 25 20 61 24 50 00 76 80			
St. George and Railway Station St. Jacobs and Railway Station	J. Menger	1	24 18		313 00 75 12			
St. Joachim River, Ruscom and Railway Station	J. Bacon	2	6	6 n (to Sept. 30, '08).	70 00			
Railway Station	S. J. Spencer. J. Bolton A. Thom. H. Fearnley P. Stover	2 4 5 1 1 1 143	6 6 3 12 90 90 18	12 "	75 00 25 00 00 00 62 60 20 00 84 62			
do St. Thomas and Sparta St. Williams and Railway Station. Sable and Main Post R. ad. Salford and Railway Station. Sandison and Railway Station.	N. McPhee	$\begin{array}{c} 14\frac{3}{5} \\ 11 \\ 2\frac{1}{5} \\ 2\frac{1}{1} \end{array}$	18 6 12 3 12 6	8 days (to Ápril 8, '08) 12 months	40 11 9 89 34 50 59 47 75 00 78 25 46 45			
Sandwich and Windsor	sor and Amherstburg Ry.	2	6		25 00			
Sarnia and Pere Marquette Railway Station Sarnia and Port Huron Sarnia and Street Letter Boxes do do Sauble Falls and Wiarton Seaforth and Railway Station	D. McCrae J. McKelvey J. Lucas R. McDonald M. S. Johnston.	200 yds. 1 48 178 12 4	24 12 12 18 2 42	12 " (to Feb. 28, '09). 1 11 " (to Feb. 28, '09). 1 12 "	255 00 19 49 48 15 50 81 60 00			
do do	Clark and Williamson	1	42	1 " and 8 days (from				
do Sebringville and Railway Station. Seckerton and Railway Station. Shedden and Railway Station. Sincoe and Loop Line Letter Box. Simcoe and Railway Station. Simcoe and Tain. Simcoe and Waterford. Sombra and Railway Station. Sombra and Wilkesport.	E. Edwards A. Burwell C. A. Chadwick do A. Moulton M. L. Boughner	1 231 231 7	$\begin{bmatrix} 3\\12\\18\\24&18\\6\\6\\12 \end{bmatrix}$	Aug. 23, '08 to Fept. 30, '08). 6	28 91 .40 00 50 00 .21 68 .75 00 .28 17 .53 53 .57 00 .32 00 .33 00			

APPENDIX B-Continued.

Name of Route.	Name of Contractor.	Distance in Miles.	No. of Trips per Week.	Period.	Amount.		
Southampton and Railway Station. Springfield and Railway Station. Springford and Railway Station. Staples and Railway Station. Stevenson and Railway Station. Stokes' Bay and Wiarton. Stoney Point and Railway Station. Strangfield and Railway Station. Strasburg and Railway Station. Strasburg and Railway Station. Stratford and Railway Station. Stratford and Railway Station. Stratford and Street Letter Boxes. Strathroy and Street Letter Boxes. Sutherland and Windsor. Sutorville and Watford. Sylvan and Thedford.	J. H. Haggerty H. A. White D. R. Menzies R. A. Howard J. E. Sutherby E. Desmarais J. E. Manley A. Cressman P. Wolf A. Easson W. Murch R. E. Richards C. C. Chauvin S. E. Thompson	30 rods 66 rods 27% 1 3 8 2 2 188 558 3 7 5	12 24 12 12 3 12 3 6 r. t. 6 as req. 12&18 3 2	12 mos. (less fine \$2) 12	100 00 100 16 187 64 75 12 295 00 100 10 100 00 100 00 100 00 100 100		
Teeterville and Windham Centre. Terminus and Wilkesport. Thamesford and Railway Station. Thamesville and Railway Station. Thedford and Railway Station. The Gore and Main Post Road. The Grove and Railway Station. Thorndale and Railway Station. Thorndale and Railway Station. Thornyhurst and Wallaceburg. Tilbury and Railway Station. Tilsonburg and Railway Station. Tilsonburg, Lake Erie and Pacific	G. Matheson. J. S. Bell. F. Green. G. Krentzwiser. A. J. Krupp. T. J. Arthur. M. Munro. N. C. McCarty. J. R. Duncan. R. Wilson. M. Ackland. E. A. Robinson G. Dean. F. Varndell. J. Funston. C. Barker & Son.	31 51 2	12& 18 24 24 24 24 6 6 6 6 3 12 12 12 6 6 6 3 24 24	12 " (to June 30, '0. '0. '0. '10 12 " (to June 30, '0. '0. '10 12 " (to June 30, '0. '0. '10 12 " (to June 30, '0. '10 12 " (to June	. 112 50 132 00 3.) 111 25 08 333 75 . 145 00 . 125 20 . 75 00 . 39 00 . 75 00 . 25 04 . 31 30 . 125 00		
Railway Stations, and respective Post Offices	C. P. Ry. Co	12, 18 & 24		12 "	510 83		
Tilsonburg and Loop Line Railway Station. Tilsonburg and Railway Stn. (M.C. Topping and Railway Station Townsend Centre and Railway Stn. Tunnel and Street Railway. Tupperville and Railway Station Turnerville and Railway Station do do do Tuscarora and Railway Station Tyrconnell and Wallacetown Tyrrell and Railway Station	W. A. Cowan. do D.L. Brenneman W. J. Smith. J. E. Proctor. A. McArthur. T. J. Shaw. W. Bird. S. J. McKelvey.	1½ 1½ 6 40 rods, 40 feet. 30 yds, 100 feet. 100 feet.	12 12	12 "	140 85 200 00 50 00 25 00 40 05 S.) 11 25 08 33 75 93 90 109 55		
Vanessa and Railway Station Van Horn and Railway Station Villa Nova and Railway Station Vittoria and Railway Station Vyner and Railway Station	M. McAlpine	3	12 3 6 12 3	12 "	45 00 50 08 61 50		

APPENDIX B-Continued.

Name of Route.	Name of Contractor.	Distance in Miles.	No. of Trips per Week.		Period.	Amount.	
						\$ cts.	
Walker's and Railway Station Walkerton and Railway Station Walkerville and Railway Stn. (G.T.) Walkerville and G. T. Railway Stn.	F. Rennie N. B. Vrooman.	$\frac{1^{\frac{1}{8}}}{1^{\frac{1}{5}}}$ 75 yds.	12 18 36	12 mor 12 " 12 "	ntlis	40 56 141 71 159 63	
at Windsor	do .	$1\frac{1}{2}$	6	12 "	• • • • • • • • • • • • • • • • • • • •	70 00	
Railway Station Wallaceburg and P.M. Railway Stn. Wallaceburg and Walpole Island Wallacetown and Railway Station. Walnut and Watford Walsh and Railway Station. Walton and Railway Station. Wardsville and Railway Station	A. Fisherdo J. B. McDougall J. McLean A. Black	1,700 ft. 8 31/2 6 21/2 100 ft. 3		12 " 12 " 12 " 12 " 12 " 12 " 12 " 11 " 11	13 days (to Jan. 13, '09)	93 75 200 00 75 00 212 84 105 00 141 40 58 65 98 80	
do do	E. & M. Watter- north	3	12	1 "	18 dys. fr. Jan.		
Warwick and Railway Station Waterford and Railway Stn. (M.C.) Waterford and Ry. Stn. (T. H. & B.) Waterloo and G. T. Railway Sta-	L. S. Dean M. L. Boughner	8	6 12 18	12 " 12 " 12 "	13, ',09	26 40 300 00 75 00 61 02	
Waterloo and Galt and Elmira Rail-	loo Street Ry. Company	2	30	12 "		449 34	
way Station Waubuno and Railway Station Weidmann and Railway Station Weissenburg and Railway Station	W. W. Glaister. J. Young A. W. Craig J. Zinger	$3^{\frac{1}{8}}$ 70 rods. $1^{\frac{1}{2}}$	18 6 12 6	$\begin{array}{cccccccccccccccccccccccccccccccccccc$	20 dys. fr. Apr.	85 43 126 45 53 04	
West Lorne and Railway Station. Wheatley and Railway Station. Wheatley and Windfall. Whitebread Station and Rv. Stn. Whitebread Station and Rv. Stn. White Oak and Main Post Road. Wiarton and Railway Station. Williams and Railway Station. Wilton Grove and Railway Station Windsor and Detroit Windsor and Detroit Windsor, Essex & Lake Shore Rapid Railway Station P. O's	D. McKillop O. Ivison G. Gibson W. E. Evans F. Everitt G. F. Johnston. S. Hyatt J. M. Williams. P. Murray. J. W. Lewis E. Gignac Windsor, Essex	50 yds. 224442554444		12 " 12 " 12 " 12 " 12 " 12 " 12 " 12 "	and extra trips	143 59 40 00 187 80 194 00 40 05 68 65 75 00 266 05 100 00 45 05 35 00 638 25	
Windsor and Railway Stn. (M.C.) Windsor and Railway Stn. (P.M.) Windsor and Street Letter Boxes Windsor and Walkerville Wingham and Railway Stn. (C.P.).	M. H. McCarthy B. McLellan	$\begin{array}{c c} & 1 \\ & 1\frac{1}{2} \\ & 19\frac{1}{5} \\ & 1\frac{1}{2} \end{array}$	12 24 12 25 6	6 " 12 " 12 " 12 " 12 "	from Oct. 1, '08.	371 53 325 52 237 88 900 00 70 00	
	manV. R. Van Nor-	3	24	12 "		313 00	
do do (G.T.). Witmer and Railway Station Wolverton and Railway Station Woodslee and Railway Station Woodstock and Railway Stn. (C.P.) do do do (G.T.) do do P. D.	man B. Witmer. S. W. Simpson. T. Galloway. G. T. Thurlow. J. Hall	2:11 1 1 1 1 1 1 1 1 1 1 1 1 1 1 1 1 1 1	3 12 12 12 12 6	12 " 11 " 12 " 12 " 12 " 12 "	from May 1, '08.	250 40 73 26 140 84 200 00 190 00 75 00	

APPENDIX B—Continued.

Name of Route.	Name of Contractor.	Distance in Miles.	No. of Trips per Week.	Period.	Amount.
Woodstock and Street Letter Boxes Woodstock Station, Letter Box and C. P. R. Postal Car Wroxeter and Reilway Station Wyton Station and Railway Stn Yatton and Railway Station Zurick and Railway Station	H. G. Winter A. Paulin G. Scatcherd M. Metzger	50 yds. 55 12 12 12 12 12 12 12 12 12 12 12 12 12	12 24 12 6	12 months	85 30 224 00 117,056 85

APPENDIX B-Continued.

WINNIPEG POSTAL DIVISION.

Detail of all payments for Mail Transportation in Winnipeg Postal Division, made within the fiscal year ended March 31, 1909.

				•	
Name of Route.	Name of Contractor.	Distance in Miles.	No. of Trips per Week.	Period.	Amount.
Arbakka and Stuartburn. Arbakka and Vita. do do Arden and Railway Station. Argyle and Woodlands. Arnaud and Carlowrie. Arnaud and Railway Station Arrow River and Orrwold. Arrow River and Railway Station. Assippi and Russell. Ashville and Railway Station. do do Atikokan and Railway Station. Aubigny and Silver Plain. Austin and Railway Station. Avesta and Railway Station. Avesta and Railway Station. Avesta and Treesbank. Aylesworth and Emo.	S. Alexander Mrs.S.J.Huntl'y L. Nordvall H. Mussell. D. W. Friesen W. J. Hitchcock J. Gillies N. Eluk M. E. Boaghton G. Josling R. Sumner E. Smith W. Tennant do J. T. Adams E. S. Young G. A. Wyness F. J. Sch'eder H. Mousseau H. Willott E. A. Erickson.	$\begin{cases} \frac{1}{14} & \frac{1}{8} \\ 14 & \frac{1}{4} \\ 6\frac{1}{2} \\ 15 & \frac{1}{1} \\ 11 & \frac{1}{2} \\ 11 & \frac{1}{4} \\ 12 & \frac{1}{4} \\ 12 & \frac{1}{2} \\ 13 & \frac{1}{4} \\ 42\frac{1}{2} & \frac{1}{2} \\ 550 & \text{yds.} \\ 300 & \text{yds.} \\ 300 & \text{ft.} \\ 8 & 6 \\ 6 & 6 \\ \end{cases}$	12-24 1 2 12 12 12 1 1 1 1 1 2 2 1 2 2 1 2 1 2 1 2 1 2 1 2 1 2 1 2 1 2 1 2 1 2 1 2 2 6 6 6 6 6 6 6 6 6 6 6 6 6	12 months	\$ cts. 358 90 109 84 156 00 150 00 124 80 125 00 45 83 120 29 20 19 7 42 135 00 200 13 156 50 240 00 46 80 15 60 46 95 76 41 200 32 21 00 75 00 37 5 00 37 5 00 37 5 00
Bagot and Railway Station Baldur and Grund Baldur and Railway Station Balmoral and Greenwood Balmoral and Railway Station Balsam Bay and East Selkirk Bannerman and Wakopa Barclay Siding and Catching Post Bardal and Ebor Station Barnhart and Emo Barnhart and Emo Barnsley and Railway Station Barwick and Chapple Barwick and Railway Station do Basswood and Railway Station	J. Hilton. J. Schalmehorn. P. McBride. G. E. Kilpatrick E. Both R. N. Dowson. D. McPherson. D. Cameron J. Crawley R. W. McMorran A. Gamache. S. Turner. W. Kotchorek. R. H. McLeod. T. H. Brown.	10 3 6½ soo yds. 23½ 5	12 2	12 "	60 00 60 22 120 00 250 40 75 00 280 80 404 00 69 59 16 25 4 16 123 50 65 00 109 54 109 56 124 80 75 00 78 00 140 40 52 00 93 85 200 00 190 93 90

APPENDIX B-Continued.

Name of Route.	Name of Contractor.	Distance in Miles.	No. of trips per week.	Period.	Amount.
Birtle and Miniota Birtle and Railway Station. Birtle and Railway Station. Birtle and Warleigh Black Hawk and Stratton Station. Blythfield and Ry. Stn. (Sanford). Boissevain and Railway Station. Boissevain and Wapaha Boissevain and Wapaha Boissevain and Wapaha Boissevain and Wassewa Bonheur and Railway Station. do do Bonnie Doon and Reaburn. Boncherville and Stratton Station. Bowman River and Railway Station. Bradwardine and Railway Station. Brandon and Hayfield Station. Brandon and Ry. Stns., C.N.&C.P. Brandon and Roseland Brandon and Street Letter Boxes. Brandon Hills and Railway Station. Bridge Creek and Franklin. Brookdale and Railway Station. Broomhill and Melita. Brown and Morden. Bru and Cypress River. Brunkild and Railway Station. Bruxelles and Holland Bunclody and Fairfax Burnelody and Railway Station. Burnside and Railway Station. Burnside and Railway Station.	ham K. Kirkman C. R. Snyder T. Cook W. T. Goodman W. Cannon C. Mosbeck W. A. N. Wright J. F. Webster A. Spencer D. McGilvray O. Seebach G. Chudleigh R. Watson A. A. Turner G. H. Dicken G. Montgomery G. H. Dicken G. W. Hughes W. H. Mellow W. H. Saults G. F. Brown do H. J. Wood J. C. Roney D. C. Campbell W. Finegan I. Vipond J. Caverly A. Hays A. C. Partridge do F. J. Baird J. Gaverly A. Hays A. C. Partridge C. R. Campbell J. W. Miller W. Kilkenny A. J. Gerry C. R. Campbell J. W. Miller W. Kilkenny A. Herminger A. Oliver W. Poersch V. Poncelet D. A. Rose T. J. McGill J. H. Cavanagh J. R. Fox	12 20) 36 200 yds. 18 20 yds. 18 20 yds. 10 yds. 11 14 14 15 200 yds. 12 12 23 8 15 14 16 10 325 yds. 325 yds. 325 yds. 12 16 18 4,280 ft. 12 18 300 yds. 25 25 25 300 yds. 25 25 25 26 27 27 27 27	12 3 12 16 66 66 22 3 12 1 1 2 2 1 1 2 2 1 2 2 1 2 2 3 1 2 2 3 3 4 6 6 6 6 2 2 3 3 6 6 6 6 6 6 6 6 6 6 6 6 6	12 "	313 00 21 00 21 00 32 50 104 00 90 00 79 01 12 50 218 68 187 80 130 00 125 20 20 87 41 72 86 66 145 83 450 49 250 40 265 00 83 80 156 50 260 83 80 156 50 27 90 110 100 182 00 101 00 182 00 101 00 182 00 101 00 182 00 101 00 182 00 101 00 182 00 101 00 182 00 101 00 182 00 101 00 182 00 101 00 182 00 101 00 182 00 101 00 182 00 101 00 182 00 101 00 182 00 101 00 182 00 101 00 102 00 103 00 110 00 182 00 104 00 105 507 90 100 0
Cameron and Railway Station Camperville and Winnipegosis Carberry & Montrose (round route). Carberry and Petrel do do	W. D. Hamilton J. Pangman S. Shannon do R. Ellerington	$ \begin{array}{c} $	6 & 12 1 2 1 1	12 "	

APPENDIX B—Continued.

Name of Route.	Name of Contractor.	Distance in Miles.	No. of Trips per Week.	Period.	Amount.
Cardinal and Notre Dame de Lourd's do do do do do do Cardinal and Railway Station Carey and Catching Post. Carman and Kailway Station (C.N.) do do (C.P.) do	J. Whitelaw C. Toutant A. Colliard M. Allaire A. Hebert M. A. McIver R. Squires J. M. Aymont W. A. Pierson J. W. Graham M. Watts A. G. McBean T. H. P. Lamb The Hudson's Bay Co T. S. Smyth N. Thorne J. P. Hamrlik J. Espe A. McBain do R. A. McQuarrie H. H. Sanderson J. Clark H. McKellar A. J. MacBean J. Clark H. McKellar A. J. MacBean J. Sigurdson A. Harvey C. J. Reid J. Allan F. Coulter A. Gould H. J. R. Large W. Bishop J. C. Vance P. Murray T. Hamilton F. E. Stewart W. H. Greenway J. A. Larmour J. A. Larmour J. A. Larmour	31 31 32 32 32 32 32 32 32 32 32 32 32 32 32	32 6 6 6 12 12 12 12 12 12 12 11 11 11 12 12 12	12 "	93 90 80 00 27 30 219 10 280 80 75 00 62 40 250 00 187 80 150 15 35 00 101 75 223 22 130 00 100 09 96 90 208 00 156 00 117 00 140 00 182 29 78 00 157 40 112 46 100 00 8 67 17 33
Dacotah and Railway Station Daly and Virden. Danvers and Scandinavia Darlingford and Railway Station Darlingford and Shadeland. Dauphin and Melton. Dauphin and Railway Station. Dauphin and Spruce Creek De Clarc and McAuley. do Deepdale and Railway Station. Deer Horn and Lundar. Deer Horn and Cowdery Deerwood and Railway Station.	K. Kjelson R. McElroy. H. L. Short T. Jordan J. McLaughlin C. H. Lewis B. H. Lones	12 12 15 9 5	$\frac{1}{2}$	12 "	100 00 80 00 125 20 71 00 175 00 100 00 401 94 130 00 102 08 45 62 10 00 4 33 39 00

APPENDIX B-Continued.

	ac.—007	u inaca.	•		
Name of Route.	Name of Contractor.	Distance in Miles.	No. of Trips per Week.	Period.	Amount.
Deleau and Railway Station Deloraine and Railway Station Dempsey and Souris Dermid and Devlin do do Desford and Wakopa do do Devlin and Railway Station. Dinorwic and Railway Station. do do Dog Creek and Siglunes Dominion City and Green Ridge.	J. Gleeson. J. Dempsey S. Shine. D. McLay R. Newman W. Sillers D. McRitchie. S. H. King J. D. McKenzie. F. J. Eyford		12 12&24 1 2 2 2 2 12 12 12 12	3 " (to June 30, '08). 4 " (to July 31, '08). 8 " from " 6 " (to Sept. 30, '08). 12 months 3 " 16 days (to Oct. 6, '08) 16, '08) 8 " 15 dys.(from July 16, '08)	216 87 22 50 43 33 117 00 52 00 4 00 156 50 58 70 7 141 30 65 00
Dominion City and Railway Station Dominion City and Stuartburn Douglas Station and Creeford (Round Route) Douglas Station and Railway Stn. Douglas Station and Woodlea Dryden and Railway Station Dry River and Mariapolis Duck Mountain and Togo Dufresne and Railway Station Dufrost and Railway Station Dufrost and St Malo do Dunara and Woodfield Dunrea and Langvale Dunrea and Railway Station Dunston and Morden Durban, Kenville and Swan River Durban and Railway Station Dyment and Railway Station	R. Taylor. J. Krivel. R. Arran R. H. Arran W. P. Watson I. Smith W. Craik H. Boyce S. Mireault C. Jensen C. Simon J. Gladu F. Philpotts W. Coulthard A. Dunlop J. Duncan Taylor Bros.	48 401 401 401 41 41 12 11 65 yds. 65 65 65 101 101	6 6 6 1 2 12 2 2	3 " 14 days (from Dec. 18, '08) 12 " 16 days (to Dec. 16, '08) 12 " 12 " 12 " 12 " 12 " 12 " 12 " 12 " 12 " 12 " 12 " 12 " 12 " 9 " (to Dec. 31, '08) 12 " 12 " 9 " (from July 1, '08 Special trip. 12 months 12 " 12 months 12 "	283 69 283 69 238 74 114 00 85 00 325 79 100 00 125 00 156 00 77 00 156 00 156 50 112 50
Eagle River and Railway Station. Eagleton and Sinclair Station East Bay and Makinak East Bay and Million East Selkirk and Melrose. do do Ebor and Ebor Station. Ebor Station and Heron (Round Route) Ebor Station and Railway Station. Eden and Railway Station. Edrans and Railway Station. Edrans and Ruilway Station.	A. Lapointe W. Coutts do W. O. Harris A. McDonald W. Hitchcock	150 yds.	1 1 1 1 6 6	12 "	188 00 394 00 137 19 6 29 45 71 9 16 116 66 78 25 78 00
Edwards Point and Queen's Valley.	W. H. Hemmings. W. Brass. W. Condy.	3	1 6 6 12 12 12		28 49 11 73 35 22 150 24 125 00 110 00

APPENDIX B—Continued.

Name of Route.	Name of Contractor.	Distance in Miles.	No. of Trips per Week.	Period.	Amount.
Elkhorn and Railway Station Elm Creek and New Sydenham Elm Creek and Railway Station Elm Grove and Railway Station	J. H. Layland T. Kennedy	705 yds.	52 1 12 3	12 months	\$ ets. 1,030 56 100 00 187 80
Elm Valley and Reston do do	A. Bonniman W. H. McDon-	17, 18	1	12 "	141 94
Elphinstone and Railway Station. Elva and Railway Station. Emerson and Halbstadt. Emerson and Railway Station, C.N. do do Special do C.P. Emo and Railway Station. Erickson and Railway Station. Ethelbert and Railway Station. Ewart and Railway Station.	gal. L. Lauder. J. D. McRae. C. C. Fehr J. H. Vanwhort do J. Reid. E. A. Erickson. R. Skaife	300 yds.	6 12 1 14, 20 6 14 12 6 6 6 6	1 Special trip	4 50 109 55 156 50 75 09 269 10 78 25 146 06 300 00 41 60 78 25 19 57
Fairfax and Railway Station. Faunystelle and Railway Station Findlay and Railway Station. Firdale and Railway Station, G.T.P Fisher River and Icelandic River. do do flee Island and High Bluff. Foley and Winnipeg Beach. Fork River and Oakbrae. Fork River and Railway Station. Forrest Station and Railway. Fort Alexander and Lac du Bonnet Fort Frances and Isherwood. Fort Frances and Railway Station.	L. E. Guilbault. J. W. MacKay H. Isles R. Sinclair. D. Williams H. W. Cox Smith H. A. Brown F. B. Lacey N. Little C. Watkins J. Margarson	50 9 13, 7 61 18, 7 18, 7 18, 21, 30	12 1 1 12, 18,	2 trips	156 50 125 20 93 90 19 25 142 30 11 62 100 00 104 00 78 00 83 20 93 90 96 00 666 00
Fort William and Railway Stn., C.N. do do C.P.	do	400 yds.	$\begin{vmatrix} 30 \\ 6, 12 \\ 28 \end{vmatrix}$	12 "	201 32 803 00
Fort William and Street Letter Boxes.	do	1§	6	12 "	120 00
Fort William West and Railway Station Fox Warren and Railway Station Fox Warren and St. Lazare Franklin and Glendale Franklin and Murchison (Round	A. Laycock L. Chartier W. F. Sirett	12 10	12 12 2 2	12 " 12 " 12 " 12 " 12 " 12 " 12 " 12 "	250 00 187 80 208 00 156 00
Route). Franklin and Railway Station	W. J. Morris	331	$\frac{1}{12}$	12 "	156 51 100 02
Gardenton and Railway Station, (Stuartburn). Garland and Railway Station. Garson Quarry and Tyndall Geysir and Vidir. Gilbert Plains and Gleulyon. Gilbert Plains and Railway Station Gilbert Plains and Umatilla. Gilbert Plains and Venlaw. do do Gilbert Plains and Wilford Gilolo and Selkirk.	B. A. Johnson. W. G. Curtis W. Sotterman. S. Finsson. R. Shaw. L. Fraser	350 yds. 2 20 7 280 yds.	1 1 1	12 " from June 1, '08 12 " 12 " 12 " 12 " 12 " 12 " 13 " 14 " 15 " 16 " 17 " 17 " 18 " 18 " 18 " 18 " 18 " 18	130 50 300 00 65 00 255 61 182 00 146 25 48 75 117 00

APPENDIX B-Continued.

	,				
Name of Route.	Name of Contractor.	Distance in Miles.	No. of Trips per Week.	Period.	Amount.
Gimli and Icelandic River	J. Jacob J. A. Smith J. J. Anderson A. Allen B. Phillips T. Brown.	11 1512 1 1 1512	12 20 12 12 1 1 4 2 2	12 months	. 200 08 260 80 180 50 250 40 96 03 83 20 58 59 30 5. 82 50
Glenella and Railway Station Glenella and Waldersee Glenforsa and Railway Station Glenora and Marringhurst Glenora and Railway Station Gold Rock and Wabigoon Golden Stream and Railway Station do do do Gonor and Lockport Goodlands and Montefiore Goodlands and Railway Station Grand Clairiere and Ry. Station Grande Pointe and Ile des Chenes. Grande Pointe and Railway Station Grand Rapids and Winupegosis Grand View and Mountain Gap Grand View and Mountain Gap Grand River and Plumas do do Graysville and Lintrathen Graysville and Railway Station. Greenland and Ste. Anne des Chenes Green Ridge and Woodmore	D. F. Beisel J. M. M. Geekie V. L. Cooper G. Fraser J. Smith N. A. McLean N. A. McLean W. G. Cooper W. G. Cooper T. Filteau J. Rowan M. S. Simpson T. F. Stubbs A. Hume E. Hanks J. Potts J. Mongies	$\begin{array}{c} 6\\ \frac{1}{25}\\ 25\\ 2\\ 2\\ 1\frac{1}{4}\\ 4\frac{1}{2}\\ \frac{1}{25}\\ \frac{1}{25}\\ \frac{1}{25}\\ \frac{1}{25}\\ 120\\ 125\\ \frac{1}{2}\\ 12\\ 12\\ \frac{1}{4}\\ \end{array}$	$\frac{1}{2}$	12	8) 25 00 117 75 100 00 62 60 154 00 125 00 125 00 125 00 125 00 125 00 120 00 140 00 140 00 145 60 7 50 90 00 104 00
Greenway and Ry. Station, (C.N.) Gretna and Railway Station. Gre.na and Reinland. Griswold and Railway Station. Griswold and Roden. Grunthal and Sarto. Grunthal and Steinbach Gunton and Railway Station Gypsumville and Scotch Bay	H. Purpur. J. Quiring. A. E. Hill. J. Laing. M. Kohut G. A. St. John.	120 yds. 17 17 281 201 201 350 yds. 103	2 1 2 12	18, '08	. 125 20 112 32 300 00 161 52 525 00 78 00 300 00 80 00
Haanel and Railway Station. Hamiota and Lavinia. Hamiota and Railway Station. Hamiota and Viola Dale. Hanlan and Oswald. Harding and Railway Station. do do Hargrave and Railway Station. Harperville and Woodlands. Harrowby and Railway Station. Hartney and Railway Station (C.N.) do do (C.P.)	A. W. Lief. N. Bethune. J. T. Pollock. J. W. Balfour J. A. Reid. J. Spence. H. Cutfield. A. M. Millar. S. Blane. J. M. Fee	10 7 10 60 yds. 60 yds. 20 165 yds.	3 3 6 6 12 1 6 12	4 " (from " 12 " 12 " 12 " 12 " 12 " 14 " 15 " 16 " 17 " 17 " 17 " 17 " 17 " 17 " 17	153 00 313 00 250 00 162 22 52 00 125 20 125 20 125 00 78 25 250 40

APPENDIX B-Continued.

Name of Route.	Name of Contractor.	Distance in Miles.	No. of Trips per Week.	Period.	Amount.
Hayfield and Hayfield Station Haywood and Railway Station Hazel Ridge and Sapton Headingly and Railway Station Heaslip Station and Railway Station. Hecla and Icelandic River. Hecla and Manigotogan. High Bluff and Railway Station. Hilton and Railway Station. Holland and Railway Station. Holland and Railway Station. Holmfield and Railway Station. Homewood and Railway Station. Howe and Ideal. Husavick and Winnipeg Beach Hyde Park and Roseisle. Hyder and Ninga. do do Hymers and O'Connor Hymers and Railway Station Hymers and Railway Station	R. Raulin	5 100 yds. 24 20 126 yds. 3 5 6 8 8	ftly. 12 12 12 12 12 2 12 2 2 4 12 2 4 4 4 4	5 mos. (and 9 days from Oct. 23, '08) 12 " 12 " 11 , (from Mar. 1, '09) 12 " 6 " (from Oct. 1, '08) 12 " 12 " 12 " 12 " 12 " 12 " 12 " 12 "	68 67 93 90 78 00 93 90 6 75 210 00 58 50 95 16 100 16 234 75 83 46 156 50 93 00 16 73 142 00 78 00 33 33
do do Ideal and St. Laurent	C. C. Sinclair Hudson Bay Co. J. Emms. J. Larence J. Davies. Mrs. A. Sturton. K. M. Garrioch. A. H. McDonell W. J. Hall. H. R. Gebler	글	ftly. ftly. 1 & 2 2 12 2 6	1 trip 4 trips 4 months from Dec. 1, 10 " (to Jan. 31, '09) 2 " from " 12 " 12 " 12 " 12 " 12 " 2 " (and 17days from Jan. 15, '09)	101 54 28 16 80 00 125 00 78 25 78 00 156 48
Kakabeka Falls and Ry Stn (C.N.). Kaleida and Manitou Kalmar and Catching Post. Kaministikwia and Catching Post. Katrine and Railway Station. Kawende and Railway Station. Keewatin and Railway Station. Kelloe and Railway Station. Kellood and Norgate. Kellood and Railway Station. Kemnay and Railway Station. Kennay and Railway Station. Kenton and Logoch. Kenton and Railway Station. Kenton and Railway Station. Kenville and Railway Station. Kenville and Thunder Hill Keyes and Berton (Round Route). Keyes and Bailway Station Killarney and Glendinning.	N. Morrison J. M. Lynch G. J. Ellett M. McLachlan D. A. Moore J. A. Fletcher J. T. Cairns J. McKenzie J. Wood E. B. Scott L. Hilliard D. Brown A. W. Kent D. Starkey R. Lyons	12 yds. 200 yds. 202 yds. 202 yds. 8 100 yds. 11 194 yds. 500 yds.	28 12 1 6 12 28 1 6 4	12	156 00 52 00 46 80 250 40 480 00 117 00 78 25 104 00 190 66 300 00 156 50

APPENDIX B—Continued.

	ac. —007		· 		
Name of Route.	Name of Contractor.	Distance in Miles.	No. of Trips per Week.	Period.	Amount.
Killarney and Ry. Stn Kingsley and Somerset Kinosota and Westbourne do do do do Kirkella and Ry. Stn Knox and Ry. Stn Koniarno and Teulon	D. E. Acheson. W. Sanderson C. Disraeli R. J. Asham J. Neilly L. Street	74 78 78 78 78 252 yds.	12 2 1 1 1 1 12 6	12 months	\$ cts. 156 50 187 25 59 43 20 00 397 20 240 00 5 85 156 00
La Broquerie an Ry. Stn. Lac du Bonnet and Ry. Stn. Lake Francis and Lake Frances Stn. Lake Francis Stn. and Ry. Stn. Larivière and Ry. Stn. La Salle and Ry. Stn. La uder and Ry. Stn. Lauder and Ry. Stn. Laurier and Ry. Stn. La Vallee and Ry. Stn. Lavenham and Ry. Stn. Lenare Stn. Lena and Ry. Stn. Lenore and Ry. Stn.	J. D. McArthur. A. Tarn. H. T. Malsed. R. Henderson. J. A. Cormier. G. E. Moore P. Trottier. G. McTavish. E. W. Sager.	5 1200yds. 1 1 1 1 1 1 1 1 1 1 1 1 1 1 1 1 1 1 1	6 12 2 6 18 & 16 12 12 12 12 12 6 4	12 " 12 " 12 " 12 " 12 " 12 " 12 " 12 "	97 22 62 60 208 00 31 30 261 29 60 00 219 10 204 58 156 50 62 60 52 25
do do Letellier and Ry. Stn Letellier, St. Joseph and St. Pie Lidstone and Minitonas Lillyfield and Winnipeg Lily Bay an i Pine View Loch Monar and Stonewall Lone Tree and Rossburn Longburn and Macdonald Loretto and Ry. Stn do do Lothair and Wheatland Louise Bridge and Winnipeg Lowe Farm and Ry. Stn	botham. A. Moir A. Guilbert J. A. Poliquin. J. Jamieson T. Riggall B. Preston. P. Harper R. Carson A. Curtis A. Marcoux V. Trudeau. J. A. Dyer. J. McGrath J. Hiebert	165 yds 165 yds 165 yds 4½ & 3½ 9 14½ 9 36 7½349434 15½ 15½	3 & 2 1 2 & 3 1 1 2 2 3 3	12 " (to Sept. 30, '08). 6 " from do	19 50 58 75 190 00 225 00 98 00 493 74 59 58 247 00 125 84 84 00 100 00 85 00 50 00 100 00
Lower Fort Garry and Oak Hammock Lower Fort Garry and Pigeon Bluff Lower Fort Garry and Ridgeley Lundar and Vannes. do Lydiatt and Catching Post. Lyleton and Ry. Stn	J. Linklater D. C. R. Grieve. J. Chartrand	$\frac{6\frac{1}{2}}{12}$	1 2 2 1 1 1 6 6 & 12	12 " (to July 31, '08) 8 " from do 3 " (to June 30, '08) 9 " from do 8 " (from Aug. 1, '08	52 00 26 66 100 00 24 00 75 00 52 00 140 13
McAuley and Railway Station. McCreary and Railway Station. do McKenzie and Snowflake. McTavish and Railway Station. Macdonald and Railway Station. Macgregor and Railway Station.	A. J. Ledoux do C. Strachan. R. C. Marsh I. Harmes R. E. Barber	200 yds. 4 ³ / ₁ / ₅	18 2 12 2	2 " (to May 31, '08) 10 " from do	170 00 36 51 273 87 156 00 53 21 90 00 84 00
do do Macgregor and Rosehill. Makaroff and Railway Station Makinak and Railway Station	do E. C. Hamblin M. Evans. E. Pinette	10 10 yds.	30 1 6 12	15 days (from Mar. 16, '09) 12 months	16 25 100 00 156 00 167 70

APPENDIX B-Continued.

Name of Route.	Name of Contractor.	Distance in Miles.	No. of Trips per Week.	Period.	Amount.
Manitou and Railway Station. Manson and Railway Station. Maraville and Nesbitt. Marchand and Railway Station. Margaret and Railway Station. Mariapolis and Railway Sation. Mariapolis and St. Alphonse.	do W. Coutts. J. G. Harmon . P. F. Robin I. B. Donaldson. E. F. Carter J. Magwood C. Landry. S. Chapdelaine. E. Trottier B. S. Lindal W. D. Coghlin H. O. Smith	16 21\frac{1}{2}	1 6 12 12 2 2	1 mos. (to April 30. 08) 10 " (to Feb. 28, 08) 1 " from do 12 " 12 " 12 " 12 " 12 " 6 " (to Sept. 30, 08) 6 " from do 12 " 12 " 13 " 14 " 15 " 16 " (to Sept. 30, 08) 17 " 18 " 19 " 10 " 11 " 12 " 12 " 12 " 13 " 14 " 15 " 16 " (to Sept. 30, 08)	8 cts. 42 92 429 16 42 92 156 50 180 00 100 00 104 35 244 14 52 00 70 00 104 90 98 03
Mather and Railway Sation Mayne and Wheatland Meadow Lea and Warren (Siding). Meadows and Railway Station Meadowvale and Plympton Medora Station and Ry. Station do do	steinson, sureties J. Graves H. White R. O. Macdonald W. Clark F. Thompson	$ \begin{array}{c} 10 \\ \frac{1}{5} \\ 8 \\ \frac{1}{2} \end{array} $ 300 yds. 4	1 12 1 3 6 2 6	12 "	104 00 137 72 60 00 262 50 25 00 104 00 36 84 46 30
Melbourne and Railway Station. Melita and Railway Station. Melita and Ruth. Menteith and Railway Statiou. Methven and Railway Statiou. Methven and Railway Statiou. Molimation and Pailway Statiou. Millar and Railway Statiou. Millar and Railway Statiou. Millar and Railway Statiou. Mill Creek and Willow Range. Millwood and Railway Station. Mine Centre Station and Ry. Stn. Miniota and Railway Station. Miniota and Railway Station. Miniota and Railway Stations. Miniota and Railway Station. Minnewakan and Railway Station. Minnewakan and Railway Station. Minnewakan and Railway Station. Moline and Railway Station. Moline and Railway Station. Molone and Railway Station. Monominto and Rosewood. do Morden and Nelson. Monden and Railway Station. Monden and Railway Station.	R. Cruikshank P. L. Vankleek J. Abrey A. Ziegle J. N. Bottomley I. Angers R. Paterson M. Hennessey S. Irvine E. Walker L. Hamel D. Rowan S. Thomas W. S. Osborne H. J. Armitage P. Chartrand C. E. Brault T. Malcolm C. S. Hewson A. Scott D. Dick B. F. Itinchliffe F. Back	233 yds. 100 ft. 200 yds. 6	2	12 "	125 19 10 40 114 40 85 00 156 00 64 16 52 00 200 32 100 00 156 00 187 80 234 75 240 00 273 00 60 00 125 20 156 00 137 13
Morden and Wakeham Morris and Railway Station Morris and Ste. Elizabeth Mowbray and Railway Station	R. C. Daynss	16° 4, ½ 8 160 yds	30, 18 3 6	5 " and 19 days to Sept. 19, '08 12 " 1 " and 19 days to May 19, '08	112 S2 748 S0 185 00

APPENDIX B—Continued.

Name of Route.	Name of Contractor.	Distance in Miles.	No. of Trips per Week.	Period.	Amount.
Mowbray and Railway Station do do Mowbray and Windygates Murillo and Railway Station Murray Park and Railway Station. Myrtle and Railway Station. do do	do do J. W. McArthur J. Bunting	160 n 7½ ½ ½ ½ ½ ½ ½ ½ ½ ½ ½ ½ ½ ½ ½ ½ ½ ½	6 2 12 6 12	4 months and 12 days to Sept. 30, '08 6 " from Sept. 30, '08 12 " 12 " 12 " 1 to April 30, '08.	27 47 56 25 150 00 278 00 50 00 13 75
Napinka and Railway Station do do	do J. Graham. J. Howatt do H. R. Rutledge.	1 2 1 2	12 18 24 4 12 12 12	11 " from " 7 " and 11 days to Nov. 11, '08 4 mos. and 19 days from N ov. 11, '08 12 months 12 " to Aug. 31, '08. 7 " from "	96 31 52 16 281 70 104 16
Neepawa C.N. Railway Station and C. P. Railway Stations Nesbitt and Railway Station Nettly Lake and Railway Station Neveton and St. Adelard Newdale and Railway Station Ninette and Railway Station Ninette and Railway Station Niverville and Railway Station Nolalu and Railway Station Norman and Railway Station Norman and Railway Station Norwood Grove and Winnipeg Notre Dame de Lourdes and Rath	do G. B. Barager J. McDonald G. Sigurdsson A. R. Fanning J. Overend G. T. Robinson A. P. Penner A. Bishop J. O. Dulmadge E. Gregoire	200 mls	12 2 1 12 12 12 12 12 12 4 12	5 " and 25 d a y s from Oct. 7, '08. 12 "	52 85 156 50 104 10 75 00 156 50 143 98 160 49 200 00 25 00 312 00
Oak Bank and Pine Ridge Oak Bank and Railway Station Oak Bank and Springfield Oak Bluff and Railway Station Oakburn and Olha Oakburn and Railway Station Oak Lake and Railway Station Oakland and Portage la Prairie do do Oak Point and Railway Station Oak River and Railway Station Oak River and Railway Station	A. Schmidt. A. Harvey. do G. P. Wastle. D. Luhowy. T. H. Halliday. R. L. Hood. J. & E. Brown. do A. Pritchard. J. Little.	8 6 3 8 4 2 2 10 320 yds. 12 12 12 200 yds. 97 yds.	2 2 2 6 26 26 2 3 6	5 " to Aug. 31, '08 12 "	50 00 150 24 10 41 57 20 8 41 67 78 26 325 96 151 67 162 50 60 00 300 00
do do do do Oberon and Ry Stn do do Ochre River and Ry. Stn. Ogilvie Stn. and Ry Stn. Oleskiw and Ry. Stn. Olive and Treherne Otterburne and Ry. Stn. do do	W. H. Green. Story & Scott. C. E. McGuire. J. McDonald. W. A. Oliver. J. Greiner A. Yaremy. R. McQuay. J. Rougeau. Mrs. M. M. Rou	10 10 200 ft, 200 ft, 200 ft, 3 3 3 9 ¹ / ₈	1 1 6 6 12 6 3 2 12	Aug. 11, '08 and 3 days to Jan. 14, '09 mathemath{t}{2} = 1 from Jan. 15, '08 from Jan. 15, '08 from do	36 05 53 09 26 40 29 24 29 26 187 80 156 50 52 33 156 00 78 50
do do Otterburne and St. Pierre	. U. Rougeau	. 1	12 12 12	3 " (to Dec. 31, '08) 3 " from do 12 "	39 50 38 50 250 00

APPENDIX B-Continued.

Name of Route.	Name of Contractor.	Distance in Miles.	No. of Trips per Week.	Period.	Amount.
Otto and Seamo Otto and Stony Hill. Oxdrift and Ry. Stn		8 54 1	1	12 months	et. 14 67
Pendennis and Ry. Stn Pettapiece and Ry. Stn Pettapiece and Rivers Pierson and Ry. Stn Pigeon Lake and Ry. Stn	F. W. Giles F. W. Giles G. A. Bremner .	200 ft. 62 18	12 3	12 "	100 00 let. 86 25 109 55
Pine Valley and Vassar.	M. McLean P. Palmason	100 yds. 100 yds.		12 "	200 00 104 00 Dec. 22 50
Pinewood and Ry. Stn	H. Proetor J. W. Crawford .	10 10	12 12	14, '08 12 " 12 " (to July 31, '0	156 50 156 50
Pipestone and Shilson Pleasant Home and Teulon do do Plumas and Ry. Stn	T. A. Hetherington M. A. Martin do W. D. Lamb	10 5 5	1 1 2 12	1 " (to April 30, 7 6 " (to Sept. 30, 7 6 " from do 12 "	08) 7 00 52 00
Pomeroy and Roland	F. Sutton. N. Chmelnitsky. M. R. Gowler.	5 3 4 17 ½	2	12 "	55 00 185 00 250 00
(C. N. & C. P.). Portage la Prairie and St. Letter Boxes Port Arthur and Ry. Stn. (C. N.).	K. Kennie	4 <u>1</u>	26 & 5 20 10	12 "	365 00 June 48 89
do do	do	4 1 2	16 10 28 28 2 2	3 " (to June 30, '0 9 " from do 12 "	109 98 5 . 122 87 08) 189 80 526 08 156 00
Purves and Ry, Stndo do do	A. Hyslop	160 yds 160 yds 160 yds	6	19, '08 4 " 11 days to 8 30, 08	Sept. 9 13
Queen's Valley and Winnipeg		-	2		0.77.04
Rainy River and Ry. Stn	E. M. Reid W. Strong J. B. M. Dunooi A. J. Hunter T. C. Forbes M. E. Main C. Shepard	71 71 1 2 2 2 3 3 3 3 3 3 3 3 3 3 3 3 3 3 3	5	12 "	150 00 234 00 70 00 150 49 156 00

APPENDIX B—Continued.

			•		
		ı.E.	of per		
Name of Route.	Name of Contractor.	Distance Miles.	Number Trips 1 Week.	Period.	Amount.
					\$ cts.
Reston and Railway Station	W. H. McDou-			10	1 410 10
Richer and Ste. Anne dc Chenes Ridgeville and Railway Station	gall, jr J. Hupé R. Whitman	$9^{\frac{1}{2}}$ 140 yds.	18 2 6	12 months	413 16 102 85
Ridgeway and Railway Station	1	2	2	Dec. 17, '08)	22 50 101 00
Riding Mountain and Ry. Station	. A. H. Scoutin	1 3	6	12 "	78 00 52 00
Riding Mountain and Roskeen Richot and St. Boniface	. S. J. St. Germain	$\frac{4\frac{1}{2}}{7}$	2	12 "	150 00
Rivers and Wheatlanddo do	. H. White	$\frac{3\frac{1}{2}}{3\frac{1}{2}}$	3	14 days (to April 14,'08). 6 months and 6 days (to	
		_	14	Oct. 21, '08)	58 34
Robbin and Railway Station Roland and Railway Station	W. H. Lowe	$\begin{bmatrix} 150 & \text{yds.} \\ \frac{1}{10} & 6\frac{1}{2} \end{bmatrix}$	12	12 "	112 68
Rosa and Stuartburn	A H Balton	1	1 12	12 11	
Roseisle and Railway Station Rosenfield and Railway Station	. W. C. Galbraith	150 yds.	. 2	12 "	
	SUII	8	44	12 " 3 days (to	250 00
Rosewood and Ry. Stn. (Dufresne	J. Piere	4	3	3 " and 3 days (to July 3,'08)	37 65
do do Rosewood and Ry. Stn. (Dufresne	T. F. Morris	4 4	3 3	July 3,'08) 3 days (to July 8,'08) 8 (to July 17,'08)	$\begin{array}{cccccccccccccccccccccccccccccccccccc$
	W. C. Morris	4	3	8 months and 11 days	S
Rossburn and Railway Station	W. Strong	1	6	12 " (from July 20, '08	110 34 70 00
Rossendale and Railway Station.	J. Cook	340 yds.	6 6	6 " (to Sept. 30,'08). 6 " from do	31 30 31 30
Rossendale and Railway Stationdo do do Rosser and Railway Station Rounthwaite and Railway Station	P. Beachell	310 yus.	12	12 "	70 09
Rounthwaite and Railway Station	J. Martin	8	12	1 " and 26 days (to May 26,'08)	
do do .	. W. S. Shipman.	18	12	10 " and 5 days (from May 26, '08	ı
Routledge and Railway Station					04 00
Royal and Railway Station	O. Panse	6	$\frac{3}{2}$	12 "	. 150 00
Russell and Railway Station Russell and Shelmouth	. J.F. Vinnell	.1 🛨	12	12 "	
Russell and Snake Creek	A. Newton	151	í		
St. Adolphe and Railway Station	U Delorme	2	2	12	70 00
Ste. Agathe and Railway Station	'A. Dorge ,	1	12	12	200 00
Ste. Anne des Chenes and Ry. St Ste. Anne des Chenes and St. Ra	y-	1	12	12 "	. 206 58
mond	J. Dufresne	$\frac{4\frac{1}{2}}{8}$	2	12 and 9 days (from	59 00
				Oct. 23, ⁵ 08)	. 34 33
St. Boniface and Railway Station St. Boniface and Winnipeg St. Charles and St. Charles Villag	do	. 1	18	12 "	. 438 00
St. Charles and St. Charles Villag St. Charles and Winnipeg	e. S. Blanc	13	6	1 and 26 days (from Feb. 3, '09)	n . 12 25
	Transit Co	. 8	6	6 " and 14 days (t	0
do do	Winnipeg Electric Ry. Co	. 8	*6		n[
St. Claude and Railway Station.	·	· ·	12	Oct. 14, 08)	
St. Jean Baptiste and Ry. Statio	n. J. E. Comeault	. 1	12	12 11	. 168 00
St. Laurent and Railway Station St. Leon and Somerset	J. Pellerin	72	2		$\begin{array}{cccccccccccccccccccccccccccccccccccc$

APPENDIX B-Continued.

Name of Route.
Name of Route. Name of Contractor. St. Louis Station and Ry. Station. L. R. St. Louis. 120 yds. 12 8 mos. 17 ds. from May 15, '08
St. Louis Station and Ry. Station. L. R. St, Louis. 120 yds. 12 8 mos. 17 ds. from May 15, '08
15, '08. 33 60
St. Norbert and Railway Station O. Pirson 333 yds 12 2 0 from Feb. 1, '09 7 65
St. Norbert and Railway Statiod. 0. Pirson. \$\frac{1}{4}\$ 12-12 " and arrears. 120 00 St. Owens and Mail Catching Post. H. A. Gibson. \$\frac{1}{5}\$ 2 12 " and arrears. 87 64 St. Vital and Winnipeg. G. Nisbet. 5\frac{1}{2}\$ 2 12 " and arrears. 30 00 Sandilands and Railway Station. M. Parisien. 160 vds. 6 12 " and arrears. 30 00 Sandy Lake and Railway Station. A. Bridgeman. 300 vds. 6 12 " and arrears. 30 00 Sanford and Railway Station. J. H. Parker. 186 ft. 12 12 " and arrears. 31 30 Sayanne and Railway Station. D. W. Wood. \$\frac{1}{4}\$ 12 12 " and arrears. 156 50 Searth and Railway Station. J. Shoemaker. 200 vds. 6 6 " 21 ds. from Sept.
St. Vital and Winnipeg G. Nisbet. $5\frac{1}{2}$ 2 12 0 0 0 0 0 0 0 0 0
Sanford and Railway Station J. H. Parker 186 ft. 12 12 " 31 30 Sapton and Tyndall. A. J. Peterson $6\frac{1}{2}$ 1 12 " 78 00 Savanne and Railway Station D. W. Wood $\frac{1}{4}$ 12 12 " 12 12 " 156 50 Searth and Railway Station J. Shoemaker 200 yds 6 6 " 21 ds. from Sept. 156 50
Sanford and Railway Station J. H. Parker 186 ft. 12 12 " 31 30 Sapton and Tyndall. A. J. Peterson $6\frac{1}{2}$ 1 12 " 78 00 Savanne and Railway Station D. W. Wood $\frac{1}{4}$ 12 12 " 12 12 " 156 50 Searth and Railway Station J. Shoemaker 200 yds 6 6 " 21 ds. from Sept. 156 50
Sapton and Tyndall. A. J. Peterson. $6\frac{1}{2}$ 1 12 12 1 18 00 Savanne and Railway Station. D. W. Wood. $\frac{1}{4}$ 12 12 11 136 50 Scarth and Railway Station. J. Shoemaker. 200 yds. $\frac{1}{6}$ 6 6 12 21 ds. from Sept.
Scarth and Railway Station. J. Shoemaker. 200 yds. 6 6 " 21 ds. from Sept.
10 100 94 00
Scotch Bay and The Narrows W. Monkman 35 ft'gtly 12 110, 06 114 06
Seamo and Vestfold A. M. Freeman
Selkirk and Railway Station 184 41
Selkirk and Winnipeg. G. S. Dickinson. $25\frac{3}{4}$ 6 12 1,302 38 Sewell and Railway Station. J. McLean. $\frac{1}{4}$ 12 12 11 12 11 12 11 12 11 12 11 12 12 12 12 13 12 13 13 13 14 12 13 13 14 13 14<
Shanawan and Railway Station H. B. Yarwood 100 yds. 12 12 " 62 60
Sheylin and Railway Station A. Weller 50 yds. 14 10 21 ds. to Feb. 21,
09 31 30
Shiperlay and Starbuck. A. L'Esperance. 7 1 12 months 70 00
Shoal Lake and Railway Station. C. S., Castell \$\frac{1}{8}\$ 12 <t< td=""></t<>
Sifton and Railway Station. C. A. Jones
Silver Plams and Railway Station W. Elliot.
Sinclair and Railway Station J. Milton
Sleeman and Railway Station G. Sleeman 39 yds. 12 9 m 14 days to Jan.
do do 50 vds. 12 2 u 17 ds. from Jan.
Smith Hill and Rulway Station J. Shepherd 200 yds. 4 2 " from Feb. 1, '09 6 8
Snowflake and Railway Station E. Shilson 125 yds. 6 1 " 19 days to May
do do 1 4 4 4 12 dys. to Sept.
30, 08 15 2
Snowfalcound Volume C. H. Thompson 71 2-3 9 u from July 1, '08' 152 1
Solsgirth and Railway Station J. C. Anderson
Somerset and Railway Station R. W. McMorran Souris and Railway Station J. F. Moore South Junction and Ry. Station L. Brisebois 600 yds. 6 8 " 16 days to Dec.
16, 08 11
do do " 600 yds. 12 3 " 15 ds. from Dec. 16, '08 36 0
Sperling and Railway Station W.H. Millichamp 50 yds. 12 12 m 93 6
Sprague and Kanway Station J. W. Caldwell. South. 12 in from May 1, '08 134 0 Springera and Pailuray Station C. H. Waterman, 50 yds. 6 8 g. from Aug. 1, '08 26 6
Spurgrave and Railway Station C. H. Waterman 50 yds. 6 8 n from Aug. 1, 05 20 0 Stanley and Railway Station G. Neve 50 yds. 10 12 n
Starbuck and Railway Station. G. E. Dechene. 1 12 12 " 109 2 Steinbach and Railway Station. K. R. Toews. 83 6 12 " 369 3
Steinbach and Railway Station K. R. Toews 87 6 12 n 3007 Stephenfield and Railway Station A. McGregor 50 yds 4 12 n 50 6 Stockton Station and Ry, Station N. Fallis 1 12 12 n 100 1
Stephenfield and Railway Station . A. McGregor 50 yds 4 12 "
Stonewall and Wavy Bank A. Waterer 9 2 12 1 139 C

APPENDIX B—Continued.

Name of Route.	Name of Contractor.	Distance in Miles.	No. of Trips per Week.		Period.	Amount.
						\$ cts.
Stony Mountain and Ry. Station Strathclair Station and Ry. Station. Stratton Station and Ry. Station Stuartburn and Railway Station	A. McLean J. J. Oster	$ \begin{array}{c} 1_{\frac{1}{2}} \\ \hline 500 \text{ yds.} \\ \hline 6 \end{array} $	18 12 12 3	12 mo 12 " 12 " 3 "	15 dys. from Dec.	390 00 190 00 250 40
Swan Lake and Railway Station Swan River and Ry. Station Swan River and Thunder Hill	H. Harley	18	12 10 1	12 " 12 " 4 "	17, '08 (to July 31, '08	45 00 136 46 312 60 66 66
Tache Station and Railway Station. Tenby and Railway Station. do do do to the station and Railway Station.	L. J. Hare do	$\begin{array}{c} 100 \text{ yds.} \\ \text{do} \end{array}$	$\begin{array}{c} 12 \\ 6 \\ 12 \end{array}$	12 " 10 " 2 "	(to Jan. 31, '09) . from do	65 00 41 67 16 67
Tenelon and Railway Station The Landing and Westbourne Thornhill and Railway Station Treesbank and do Treherne and do Turtle Mountaih and Whitewater Tyndall and Railway Station	Mrs. M. A. Martin	$\begin{bmatrix} \frac{1}{1\frac{3}{3}} \\ 2\frac{3}{4} \\ \frac{1}{8} \\ \frac{1}{8} \\ 6 \\ 100 \text{ yds.} \end{bmatrix}$		12 " 12 " 12 " 12 " 12 " 12 " 12 "		125 20 234 00 156 50 80 00 187 80 156 00 50 08
Underhill and do Underhill and West Hall Union Point and Railway Station.	W. H. B. Hill A. Kerr G. Gratton	80 yds 8	12 2 3	12 " 12 " 12 "		156 50 210 19 78 50
Valley River and Railway Station. Vassar and Railway Station	J. C. Leach Mrs. E. J. May	14 ft.	6 12	12 "	19 dys. to Jan. 19	78 00
	E. F. Spicer	1 8	12	2 "	'09 Jan 12 dys. from Jan	
Vermilion Bay and Ry. Station Virden and C. N. Railway Station.	J. S. Killam	375 yds.	7	12 "	18, '09 (to Sept. 30, '08	15 43 60 00
do do Virden and C. P. Railway Station. Virden and Woodnorth Vista and Railway Station. do do	W. Hill W. H. Miller	do 11\frac{1}{2}	12 26 1 6	12 m	15 dys. from Dec	386 06 90 00 78 25
Wabigoon and Railway Station Wakopa and Railway Station Waskada and Railway Station	J. H. Creasor L. H. Morgan W. H. Hotham	75 yds. $\frac{1}{20}$	14 4 6	12 "		$ \begin{array}{c ccccccccccccccccccccccccccccccccccc$
do do	do	11		9 11	17 dys. from June	9
Wawanesa and Railway Station Wellwood and Railway Station Westbourne and Railway Station Wheatland and do Whitemouth and do Whitewater and do Willow Range and do Winkler and do Winnipeg Beach and do Winnipeg and conveyance of Letter	A. E. Smalley H. Bickhell J. Monilaws Mrs. L. Lucas A. B. Manning B. Lewen W. Robinson	1	$ \begin{array}{c c} 12 \\ 6 \\ 12 \\ 12 \\ 12 \\ 12 \\ 12 \end{array} $	12 12 12 12 12 12 12 12 12 12 12 12 12 1		180 52 250 40 281 70 78 00 313 00 103 29 104 00 124 57
Carriers	Winnipeg Elec tric and Subur ban Rapid Trausit Co	1	70-19 76-21	12 1	and arrears	0.954.04

APPENDIX B—Continued.

					7
Name of Route.	Name of Contractor.	Distance in Miles.	No. of Trips per Week.	Period.	Amount.
W					8 cts.
Winnipeg Sorting Room and C. P. R. Mail Trains				12 months	1,200 00
and Sub-Offices to Post-Office Winnipeg Special Christmas De-		103 M. & 2,000 ft.		12 " less fine	7,996 00
Winnipegosis and Railway Station. Wood Bay and Railway Station	Express Co		4 3	12 months	82 37
do do	W. H. Walsh	18	6	Feb. 14, '69 1 and 14 days from Feb. 14, '09	
Woodlands and Railway Station Woodridge and Railway Station Woodside and Railway Station Woody River and Railway Station.	J. Pelletier J. Sharp, Jr	100 yds. 1½	12	12 "	30 00
				Total	117,116 10
					116,082 08

APPENDIX B—Continued.

MOOSEJAW POSTAL DIVISION.

Detail of all payments for Mail Transportation in Moosejaw Postal Division, made within the Fiscal Year ended March 31, 1909.

Nam e of Route.	Name of Contractor.	Distance in Miles.	No. of Trips per Week.		Period.	Amer rt.
						\$ cts.
Abernethy and Katepwe	J. B. Gillespie A. Fleming do	13 9 50 rods. 6 2 27 27	2 2 12 2 6 1, 2	12 mont 12 " 12 " 4 " 4 " 4 "	from Dec. 1, '08. and 22 dys from Nov. 9, '08. from Apl. 1, '08	230 00 275 00 313 00 50 00 61 66 129 99 315 00
Alameda and Railway Station Aldred and Rushton Aldred and Yellow Grass. Alpha and Fillmore Anerley and Fertile Valley Antelope and Mail Catching Post	R. L. Gibson J. A. Aldred do C. Caron P. Hopkins	13 44 23 12	12 1 1 1 2 1, 2 3	12 " 12 " 12 " 12 " 12 " 16 " "	from Nov. 1, '08 from Oct. 1, '08	153 16 62 50 463 00 419 76 191 66
Antler and Bellegarde. Antler and Frys. Antler and Railway Station. Arcola and Ossa. Arcola and Percy. Arcola and Railway Station Atwater and Railway Station.	F. Sylvestre J. H. Fry E. Haight D. W. Johnston R. J. Morrison .	5 6 17 44 8	1 1 . 12 1 1 12	12 " 12 " 12 " 12 " 12 " 12 " 12 "		47 00 50 00 150 00 580 00 100 00 276 00
Atwater and Railway Station. Auburnton and Oxbow. Audrey and Carievale. Avonhurst and South Qu'Appelle. Aylesbury and Railway Station.	A. J. Watson T. J. Puffer H. Digby	$\begin{array}{c c} & 14 \\ & 12\frac{1}{2} \\ & 17\frac{1}{2} \end{array}$	6 1 2 2 12	1	from Mar. 1, '09 and 27 dys. from June 4, '08	
Balcarres and File Hills Balcarres and Railway Station Balgonie and Hednesford	L. Laliberté G. C. Ludlow Kraus & Derin-	21 200 yds.	2 12	12 "		300 00 281 68
Balgonie and Kathrinthal. Balgonie and Railway Station Bangor and Railway Station Baring and Glenavon Baring and Railway Station.	J. C. Wilson T. T. Roberts Wm. Ney	200 yds.	1	1 11	from Mar. 1, '09 to Nov. 30, '08. 22 days from	16 66
Battle Creek and Maple Creek Bavelaw and Millwood Beeston and Grenfell	T. Murphy M. O. Burke	48	1 1 1	12 "	Nov. 9, 08 and 6 days to Dec. 6, '08	30 S2 495 00 60 00
Belanger and Maple Creek. Belle Plaine and Railway Station. Bender and Edenland. Bender and Fitzmaurice. Bender and Railway Station. Bernard and Log Valley. Bethune and Railway Station Bethune and Waldorf. Bethune and Wilkie Bey. Bienfait and Railway Station.	J. R. H. Dixon G. Winter J. McDougall. R. Reid A. Heggie E. J. Clengh. G. Lockie do F. O. Karnagel	150 yds 15 4 75 yds 9 200 yds 12 14 450 yds	1 6 1 12 1 1 12	12 " 12 " 12 " 12 " 12 " 12 " 12 " 12 "		370 00 85 68 149 06 100 00 78 24 100 00 156 00 130 00 156 00

APPENDIX B-Continued.

DETAIL of all payments for Mail Transportation in Moosejaw Postal Division, &c.—Continued.

ac.—Continuca.							
Name of Route.	Name of Contractor.	Disrance in Miles.	No. of Trips per Week.	Period.	Amount.		
					e et		
Bigford and Waldeck Birmingham and Neudorf	W. Smith V. Gobil	18 22	1	8 mos. from Aug. 1, '08 7 " and 15 days to Mar. 15, '09	\$ ets. 109 77 128 83		
Birmingham and Pearl Park Birmingham and Railway Statiou	O. Persson T. B. Welsh	8 50 yds.	$\frac{1}{6}$	3 " from April1, '08 5 " and 20 days	16 95		
Blue Hill and Moosejaw	J. B. Glover	26	1	from Oet. 12, '08 9 and 16 days from	73 50		
Boharn and Catch Post	Mrs. A. C. Hill.	40 rods.	14	June 15, '08 .	292 38 91 24		
Boraston and Netherhill. Boscurvis and Oxbow. Bredenburg and Railway Station. Briercrest and Drinkwater.	G. Decker H. Pearpoint B. T. Jacques	30 14 100 yds. 10	1 2 6 2	6 "Sept. 30, '08 12 " 12 " 12 "	175 00 186 66 109 56 150 00		
		$\frac{14}{10^{\frac{1}{8}}}$	$\begin{array}{c} 1\\40\\2\end{array}$	2 " (from Feb. 11, '09)	125 00 445 76 33 33		
Broadview and Hillesten Broadview and Railway Station Brownlee and Eskbank Brownlee and Lake Valley Brownlee and Railway Station. Buffalo Plains and Hazelwood Buffalo Plains and Windthorst.	J. A. Clark W. J. Wallace C. V. Shaver	100 yds. 12 12	$\begin{array}{c} 2 \\ 6 \\ 1 \\ 1 \end{array}$	2 " from " (from Jan. 1, '09) 15 days (to April 15, '08). 3 months and 15 days to	33 33 34 65 5 35		
Difficulty in the state of the	A. Peters	10 500 yds.	1	July 31, '08 8 " (from July 31, '08) 12 "	37 98 83 33 313 00		
Butterton and Earl Grey	R. Stotts	8	1	12 " ,	85 00		
Cannington Manor and Moosomin		431	1	3 " and 9 days to July 31, '08	68 61		
Cartal and Wauchope	F. J. Stent	$ \begin{array}{c} 12 \\ \frac{1}{8} \\ 250 \text{ yds.} \end{array} $	$\begin{array}{c} 1 \\ 12 \\ 12 \end{array}$	12 " 12 " 12 "	100 00 125 00 218 08		
Carnduff and Railway Station Carnduff and New Home Carnduff and Railway Station	W. G. Lee J. P. Carnduff .	100 yds. 24 22	7 1 12	12 "	243 16 160 00		
Carnoustic and Wapella. Caron and Marquis Caron and Railway Station. Caron and Westview.	J. Thomson	$\frac{22}{18}$ $\frac{1}{8}$ $9\frac{1}{2}$	$\frac{1}{2}$ $\frac{14}{2}$	12 "	190 00 193 48 138 70		
	H. Nesbitt	9	2	July 8, 08 8 and 25 days from	53 26 56 25		
Cateville and Hillerest	A Ramanowieki	9 14	1	July 8, '08 12 "	104 00 150 80		
Central Butte and Parkbeg Chamberlain and Frohlich. Chamberlain and Railway Station	G. Frohlieh Mrs. W. H. El-	37 16	1 1	7 " (from Sept. 1, '08) 12 "	210 00 156 00		
Chaplin and Railway Station do	Cook & McLean.	200 yds. 200 yds.	12 7 7	12 " (to Dec. 31, '08) 3 " from "	50 00 66 00 21 60		
Churchbridge and Logberg	A. E. Lewarton. A. J. Putland	37 37 100 vd.	12 1	12 " 12 " 12 " 12 "	202 20 250 40 40 ₀ 00 50 00		
Colley and Catch Post. Con lie and Railway Station Cotham and Dubuc Corings and Catch Post	N. Henderson H. H. Willway	$10^{\frac{1}{6}}$	12 1 1 14	12 "	112 68 80 00 54 60		
Craik and Lewis Craik and Reviller	R. A. Scott	121	1 1 1 12	6 " (from Oct. 1, '08) 12 "			
Craik and Lewis. Craik and Railway Station. Craik and West Bridgeford. Crane Lake and Railway Station.	V. G. Bryan C. J. Suffel	36 10 yds.	1 14	12 "	500 00		

APPENDIX B—Continued.

ac.—continueu.						
Name of Route.	Name of Contractor.	Distance in Miles,	No. of Trips per Week.	Period.	Amount.	
Craven and Glen Brea Craven and Railway Station. Creelman and Railway Station Crescent Lake and Salt coats Cupar and Loon Creek. Cupar and McDonald Hills. Cupar and Railway Station.	L. H. Hoskins do S. R. Carrothers. W. S. Eckhardt. W. H. Fynn J. McDonnell J. A. McLaugh- lin	$\begin{bmatrix} 8 \\ 6\frac{1}{16} \\ 100 \text{ yds.} \\ 20 \\ 9 \\ 14 \\ \frac{1}{8} \end{bmatrix}$	1 6 12 1 1 2 1 2 12	11 mos. (from May 1, '08) 12 " 12 " 12 " 12 " 12 " 12 " 12 "	\$ cts, 80 66 272 32 156 48 180 00 104 00 260 00	
Dahlinda and Krauss Davidson and Tullisville Davin and McLean Deanton and Leeville Dennington and Manor. Dennison and Yellow Grass. Dinsmore and Mostyn. Dinsmore and Rudy. Disley and Railway Station. do do Drinkwater and Catch Post. Dubuc and Railway Station. Dubuc and Waldron Dumas and Railway Station. Dysart and Railway Station.	G. Brack. D. Pritchard. W. J. Stuart. R. May C. H. Elvidge. G. Gilmour W. H. Duff. R. Drysdale. L. H. Rawlings.	14 60 10 14 6 24 5½ 40 140 yds. 140 yds. 40 yds. 80 yds. 11 200 yds. 50 it.	1 1 & 2 1 1 1 1 2 12 12 12 12 12 12 12 12 12	5 " (from Nov. 1, '08) 8 " aud 17 days from July 15, '08 12 " 12 " 15 " (to Aug. 31, '08). 12 " 10 " (to Jan. 31, '09). 2 " from " 12 " 12 " 15 " (to Oct. 31, '08).	1,000 00 110 00 175 00 60 60 96 80 169 28 633 33 115 28 22 44 137 00 203 09 41 66 78 25 100 00	
Earl Grey and Railway Station. East End and Maple Creek. East End and South Fork. do do Eastview and Pasqua,. Elkhorn and Lippinott Ellisboro and Wolseley. do do Elsas and Sedley. Ernfold aud Catch Post. Eskbank and Mortlach. Eskbank and Tugaske. Esterkazy and Kolin. Esterhazy and Railway Station. Estevan and Hill Hall. Estevan and Railway Station. Estevan and Railway Station. Estevan Hill and Tugaske. Eyebrow Hill and Tugaske. Eyebrow Hill and Railway Station.	J. Renaud. J. W. E. Axton. R. R. Finch. J. Johnson. T. McIndoe. F. Miller. W. J. Lee P. Kleckner. E. J. Daly. U. Gettins. U. Gettins. S. Krech. V. F. Cook. G. Kubik. I. H. Lackey. C. W. Reynolds. H. Yardley & A. Kelly. U. Gettins.	$ \begin{array}{c c} 9\frac{1}{2} \\ 12\\ 9\\ 9\\ 14\\ 500 \text{ yds.} \\ 17\\ 16\\ 8\\ 250 \text{ yds.} \\ 3\frac{1}{2}\\ 20\\ 33\\ 16^{\frac{1}{8}} \end{array} $	12 1 1 1 1 1 2 1 3 3 1 7 2 2 1 1 1 1 2 6 6	12 " (to June 39, '08). 9 " from " 12 " (to Dec. 31, '08). 3 " from " 1 " (to Dec. 31, '08). 12 " (to Dec. 31, '08). 12 " (to Dec. 31, '09). 14 " (to Dec. 31, '09). 15 " (to Dec. 31, '08). 16 " (to Dec. 31, '08). 17 " (to Dec. 31, '08). 18 " (to Dec. 31, '08). 19 " (to Dec. 31, '08). 10 " (to Dec. 31, '08). 11 " (to Dec. 31, '08). 12 " (to Dec. 31, '08). 13 " (to Dec. 31, '08). 14 " (to Dec. 31, '08). 15 " (to Dec. 31, '08).	111 00 136 97 150 00	
Fairlight and Fairlight Station Fairlight Station and Heather. Fairlight Station and Rv. Station Fairmede and Highview Fairmuir and Higheford Fairmuir and Wallindale. Fallowmede and Glenavon Fenwood and Pheasant Forks. File Hills and Kelsonia Fillmore and Huronville.	J. Mackey J. Wheeler J. A. Bruce O. Kundtson T. Brabant.	$ \begin{array}{c c} & 22\frac{1}{2} \\ & 18 \\ & 10 \\ & 8\frac{1}{2} \\ & 24 \\ & 13 \end{array} $	2 2 6 1 1 1 1 1 1 2	4 " (to July 31, '08). 8 " from Aug. 1, '08. 12 "	102 00 210 00 78 25 251 00 86 66 16 66 106 47 150 00 135 91 234 00	

APPENDIX B—Continued.

DETAIL of all payments for Mail Transportation in Moosejaw Postal Division, &c.—Continued.

			-		
Name of Route.	Name of Contractor.	Distance in Miles.	No. of Trips per Week.	Period.	Amount.
Fillmore and Railway Station Fillmore and Railway Station. Findlater and Railway Station. Findlater and Sunset. Fleming and Railway Station. Fletwode and Whitewood. Fletwode and Kennedy. Foote and Tynecastle. Forest Farm and Grove Park. Forget and Handsworth. Forget and Railway Station. Forles and Catching Post. Francis and Magna. Francis and Railway Station. Frobisher and Roseview. Froude and Heward.	mid. G. Sproat. W. J. Arnold. T. Sellers. E. Elliott. W. T. Warner. do R. R. White J. Johanson. C. G. Wilson. M. Agarand W. Watson. J. Neigel C. Thompson J. S. Riddell. W. H. Cole.	770 yds. 38 8	1 1 1	9 " (to Dec. 31, '08) 3 " from Jan. 1, '09. 4 " from Dec. 1, '08. 12 "	\$ cts. 300 00 240 00 143 50 8 30 219 13 483 00 65 60 200 00 234 70 50 06 150 00 250 40 124 80 376 60 12 09
Gainsborough and Railway Station. Gainsborough and Workman Glen Adelaide and Manor. Glenavon and Kaiser. Glenavon and Stonybrook. Glenavon and Wolseley. Glen Ewen and Goschen. Glen Ewen and Railway Station. Glening and Mosten. Glen Halley and Pense. Golden Plain and Whitewood. Goose Lake and Souris Valley. Goose Lake and Weyburn. Gordon and Sancte Andrea Graburn and Walsh. Grand Coulee and Catching Post. Grand Coulee and Catching Fost. Gravelbourg and Lafleche. Gravelbourg and Mortlach.	H. Harris. H. King. G. Collett. J. Hawken. F. Miller. T. R. Preston. do W. J. Stuart. C. Rogan. S. McCan. F. Dietrich. H. Davidson. J. MacDonald. C. L. Schultz. A. D. Wright. F. Davis. J. Cantin.	$ \begin{array}{r} 8^{17} \\ 24\frac{1}{2} \\ 15 \\ 13 \\ 32 \\ 6 \end{array} $	2 2 1 1 1 & 2 1 1 & 2 frt'nly	12 " (from July 1, '08) 12 "	156 50 442 00 226 37 62 45 208 00 381 33 210 00 410 00 77 75 56 00 112 50 99 96 130 00 32 50
do do Gray and Milestone Grayson and Mariabilf. Grayson and Railway Station Grayson and Wakefield. Graytown and Windthorst do do Grenfell and Railway Station. Griffin and Heward do do Gull Lake and Leitchville Gull Lake and Railway Station.	C. LeMoine, J. N. Beattie D. Flegel A. J. W. Lowes, W.J. Hampshire A. Banninger R. M. Crowe H. Coy A. L. Anderson, A. F. Thomas L. Leitch	60 15 8	&w'ly' 1 1 1		262 50 150 00 265 00 78 00 125 20 295 53 224 58 50 41 364 06 293 25 102 70 230 97 53 75 161 25
Halbrite and Catching Post Halbrite and Thacker	F. Litschke W. Thackeray.	150 yds. 14	$\begin{smallmatrix}&&14\\1&\&&2\end{smallmatrix}$	12 °	182 00 250 16

APPENDIX B—Continued.

Name of Route.	Name of Contractor.	Distance in Miles.	No. of Trips per Week.	Period.	Amount.
					\$ cts.
Hamona and Tantallon do do	J. F. Weis W. D. Harrison.	9 9 75 16	frtn'ly	5 mos. (to Aug. 31, '08). 7 " from " 8 " (from Aug. 1, '08) 7 " (from Sept 1 '08)	\$ ets. 41 16 57 63 320 00 116 66
do do Hazelwood and Kennedy	Laughlin R. Nicolls J. Barta L. F. Sawatsky	100 yds. 100 yds. 12 375 yds. 375 yds.	1 14	3 " (to June 30, '08)0 9 " from " 12 "	39 12 117 36 175 00 25 00 109 60
	G. Jahuke	30 30 30	1 1	12 " and 18 days (to Sept. 18, '08) 6 " and 12 dys. (from Sept. 18, '08)	350 00 104 55 120 45
Heward and Hudmore Heward and Railway Station Highpound and Moosejaw Hillburn and Moosomin Hill Farm and Lunberg	N. P. Crich A. Lucas W. B. C. Green. T. Clarke	8 300 yds. 14 20 8	$ \begin{array}{c c} 1 \\ 12 \\ 1 \\ 2 \\ 6 \end{array} $	12 " 12 " 12 " 12 " 12 " 12 " 12 " 12 "	60 00 210 00 156 00 364 00 150 00
Hirsch and Railway Station. Hirzel and Pheasant Forks. Hitchcock and M. Catching Post. Hodgeville and Morse. Hubbard and Railway Station. Hume and Weyburn	Y. Czychrun D. Duchesucau . C. P. Lewis S. Chipperfield.	24 & 20	1 6 1	4 " (to July 31, '08). 12 " (from July 1, '08) 15 trips	62 40 58 33 70 00 150 00 3 75
v	C. Stone	10	1	Aug. 21, '08) 7 u and 10 dys. (from Aug. 21, '08)	39 13 60 87
Indian Head and Railway Station . Ivor and Tezarton . Ivor and Zealandia	E. W. Maguire .	7 34 31	26 1 1 1	12 " (from Oct. 1, '08). 1 " (to Apr. 30, '08). 11 " from "	577 76 30 00 33 33 320 83
Kaiser and Railway Station Keeler and Mortlach Keeler and Railway Station Keithville and Saskatchewan Land	. do	$100 \mathrm{yds}$, $46\frac{1}{2}$ $170 \mathrm{yds}$.	2	12 " (to Dec. 31, '08) 3 " (from Jan. 1, '09)	15 00 683 25 19 25
ing Kemah and Milden Kenlis and Sintaluta Kennedy and Montgomery Kennedy and Railway Station Keywest and Yellowgrass Killaly and Melville Killaly and Railway Station	E. Barnett F. Sapara	11	1 1 2 2 6 1 3 12	12 " (from June 1, '08) 12 "	263 99
do do	A. Backman	400 yds.	12	Jany. 14, '09 2 " and 17 days (from	125 89
Kine orth and Catch Post. Kisbey and Railway Station. Kisbey and Warmley. Kranss and Milestone Kronan and Railway Station. Kronan and St. Mary's. do do Lac Pelletier and Swift Currant Lajord and Railway Station.	R G. Leavens. J. L. MacLeod A. S. Porter M. Krauss H. Entenier M. Ehman L. LaRoque	25 yds. 200 yds. 12 27 300 yds. 5 5 25	7 12 1 1 12 2 2 1	Jany. 14, '09)	37 43 54 00 93 88 130 00 248 00 313 00 91 66 10 00 250 00 156 48

APPENDIX B-Continued.

DETAIL of all payments for Mail Transportation in Moosejaw Postal Division, &c.—Continued.

Name of Route.	Name of Contractor	Distance in Miles.	No. of Trips per Week.	Period.	Amount.		
					S ets.		
Lake Coteau and Westhope. Landestrew and Langenburg. Lang and Railway Station. Langenburg and Railway Station. Lebret and Qu'Appelle. Leeville and Limerick	H. Popp R. Pollard A. Becker A. Bouffard F. Lassing	4 ¹ / ₂ 16	12 6 1	7 mos. (from Sept. 1, '08). 12 "	72 91 65 00 288 83 150 00 290 00 118 47 37 50		
Leeville and Stonehenge. Lemberg and Pheasant Forks Lemberg and Railway Station Llewellyn and Saltcoats Lipton and Pechet Lipton and Qu'Appelle Lipton and Railway Station Lormerville and Rudy. Lucky Lake and Tullisville Lumsden and Marieton Lumsden and Railway Station	J. A. Argue G. M. Gillespié H. Abra S. Pechet F. Brinkworth J. Atkinson	100 vds. 19 10 12 300 yds.		3 (from Jan. 1, '09). 12	192 84 312 00 225 00 125 00 50 00 140 00 100 00 216 00 328 00		
do do Lumsden and Tregawa McLean and Railway Station McTaggart and Railway Station Macoun and Catch Post	II. J. Lutz	200 yds.	12 1 26 7 & 1- 12	10 " and 17 days (from May 14, 08) 12 "	165 00 78 00 338 00 315 86		
co do Macoun and Slager. Macoun and Turner. Macoun and Newfield Manor and Moosomin Manor and Railway Station. Maple Creek and River View Maple Creek and Railway Station Marchwell and Railway Station	L. Youngberg R. C. Riddell. W. Magoon A. McAulay W. B. C. Green E. N. Maltby J. Kelly W. A. Douglas	320 yds. 56 13 15 534 80 yds. 14 80 yds.	1 1 1 12 1 28 12	7 " from Aug. 31, '08 12 " 12 " 3 " 9 dys(to July 9, '08) 12 " 12 " 6 " (to Sept. 30, '08)	175 00 550 20 112 50 129 00 164 67 80 32 130 00 584 00 22 50		
Marion and Rosetown. Markinch and Railway Station. Markinch and Wheatwyn. Marquis and Tuxford.	1.1 Minito	S	1 12	5 " (from Nov. 1, '08). 12 "	31 25 156 48 90 00		
Marquis and Railway Station. Maryfield and Railway Station. Midale and Catching Post. Milestone and Railway Station. do Montmartre and Wolseley. Moose Jaw and Railway Station.	do H. Tingle A. Westman J. Rogers F. Carlson A. G. Raper J. Smith	225 yds. 200 yds. 150 yds. 75 yds. 75 yds. 21	6 6 14 14 14 2 47	12 "	26 95 78 25 120 00 13 20 343 00 400 00		
Moosejaw and Street Letter Boxes Moosejaw and Tuxtord	J. B. McCam mond A. E. Eaton A. Gaudry R. G. Smith	6 . 15 ³ / ₁₀ . 136 . 3 & 3	3	12 "	1,572 40 474 60		
Moosomin and Spring Creek Morse and Railway Statiou Mortlach and Catching Post.	G. Wells G. A. McKenzi. T. W. Bradley.	. 11 e 300 ft. . 234 yds		10, '08)	75 00		
Neudorf and Pearl Park Neudorf and Birmingham Station.	F. W. Pender V. Gobel	16 50	1 1	3 " (to June 30, '08 1 " (to July 31, '08			

APPENDIX B.-Continued.

Name of Route.	Name of Contractor.	Distance in Miles.	No. of Trips per Week.	· Period.	Amount.	
New Warren and Truax	J. W. Matthews D. Cuss F. Kennedy R. Koch H. A. Hastings. W. L. McLorie. E. J. Davis C. J. Knight A. de Conesbone	8 17 211 7 15 15 14 & 17 	1 2 1 1 2 2 1 1 1 1 1 1 1 1 1 1 1 1 1 1	3 " (to June 30, '08, 9 " (from ") 12 " (from Feb. 1, '09, 6 " (from Oct. 1, '08, 10, 10, 10, 10, 10, 10, 10, 10, 10, 10	262 99 175 83 16 66 150 00	
North Portal and Railway Station. Ohlen and Stockholm	M. Kenney P. A. Morella J. R. Standen	7 100 yds.	1 1 12	6 " (to Sept. 30, '08' 6 " (from " 12 "		
Paragon and Wakefield Parkbeg and Railway Station. Parkbeg and Riverside Pasqua and Railway Station. Pengarth and Strassburg Station. Penkill and Saskatchewan Landing	W. J. Clark J. McFadyen W. Weddendorf J. Slemmon A. Johnson R. Shankland	$\begin{array}{c c} 8 \\ 65 \\ 150 \text{ yds.} \\ 11 \\ 65 \\ \end{array}$	1 7 1 12 1 1		47 91 675 00 155 56 156 00	
Penkill and White Lake (Round Route) Pense and Railway Station Pense and Stony Beach Percival and Catching Post Picnic and Saltcoats Pilot Butte and Railway Station Pinto and Railway Station	P. F. Weiss D. McKenzie H. Fea. B. Holden	65 17 55 yds. 10 100 yds.	$ \begin{array}{c c} 1 & 26 \\ 26 & 2 \\ 6 & 1 \\ 12 \end{array} $	12 "	339 00 300 00 172 15 47 50	
Plain View and Willow Brook	J. Pekar	18	14 2	12 "	202 48	
Qu'Appelle and South Qu'Appelle. Ralph Station and Railway Station Red Jacket and Railway Station Redpath and Tentallon	C. Cugnet J.N. MacKinnon A. McMillan . U. E. Alm	1	7 6 1 1	12 "	91 25 80 00 47 66 95 33 106 08	
Route). Regina and Railway Station. Regina and Street Letter Boxes Regina and Sub. P. O., No. 1. Rocanville and Railway Station Roche Percec and Railway Station Rose Plain and Walpole Rothbury and Saltcoats. Rouleau and Railway Station Rudy and Westhope Rush Lake and Railway Station	A. E. E. Graham W. Russell	62\frac{1}{2}\frac{3}{4}\text{4 & 2}\text{4 & 2}\text{400 yds.}\text{200 yds.}\text{6 & 19}\text{6 & 24}\text{50 yds.}\text{50 yds.}	12 12 14 1 1 1 14 1 1	12 "	573 05 156 50 156 48 110 26 58 33 143 73 202 00 1 107 60 76 50	

APPENDIX B—Continued.

Detail of all payments for Mail Transportation in Moosejaw Postal Division, &c.—Concluded.

	ice.—Conce	uucu.			
Name of R ute.	Name of Contractor.	Distance in Miles.	No. of Trips per Week.	Period.	Amount.
Saltcoats and Railway Station Saltcoats and Stornoway Saskatchewan Landing and Stewart Valley. Saskatchewan Landing and Swift Current	V. Dures A. Nicodemus W. Alexander J. L. Fayant L. Saxon C. Becker P. Kleckner E. Woolsey D. J. Dutton C. Krienke W. L. Wait A. R. Miller do M. Kenney M. A. Carefoot C. Applegate Schwandt Bros W. Linuel W. Linuel	14 50 ft. $\frac{1}{5}$ 420 yds.	2 6 12 12 12 12 1 & 2 12 & 19	12 "	60 00 180 09 150 00 240 00 45 84 76 00 378 56 156 00 401 21 183 33 9 45 156 48 156 00 260 00
do do	A. Heffer. M. Lehman. R. B. Birley. E. D. Bishop. J. J. Stevenson. C. Sunderland.	30 yds. 330 yds. 150 yds. 200 yds. 200 yds.	12	3 months, 16 days (to July 31, 08). 8 " (from July 31, "08)	40 00 34 65 38 59 9 63 73 83 166 93
Una and Willow Bunch	R. A. Winter O. A. Johnson. L. H. Rawlings. W. Pederson. H. T. Rushton. G. H. Morrison. F. Berney. F. W. Wintermute. T. Clark. S. C. Fleury W. H. Cowan. B. Rogers L. D. Sparling.	200 yds. 300 yds. 300 yds. 366 ft. 50 250 ft. 200 yds. 400 yds.	6 7 6 6 1 12 2 2 6 6 7 12 14 12 14 12 14	12 ") 51 50 182 50 38 70 31 30 312 00 155 16 78 00 1 1 34 05 109 50 150 00 171 40
Windthorst and Railway Station . do do . Wolseley and Railway Station Yellow Grass and Railway Station	R. W. Crowe W. Robinson	350 yds.	. 6 26	10 " (to Jan. 31, '09). 2 " from " . 12 "	. 14 35 567 27 324 85

APPENDIX B—Continued.

SASKATOON POSTAL DIVISION.

Detail of all payments for Mail Transportation in Saskatoon Postal Division within the fiscal year ending March 31, 1909.

Name of Route.	Name of Contractor.	Distance in Miles.	No. of Trips per Week.	Period.	Amount.
					\$ ets.
Aberdeen and Railway Station Adanac and Swarthmore Albertown and Luxemburg Alvena and Rosthern Angove and Stornoway Annaheim and Munster Annaheim and Munster and St.	W.H. Wheatland J. A. Feudellt A. Hryzal M. Wintonyke		14 1 1 1 1 2	12 mos. 12 " 3 " from Jan. 1, '09 . 12 "	292 00 281 52 31 25 182 00 168 00 76 50
Gregor. Annaheime and St. Gregor. Arbury and Cupar. Arelee and Eagle Creek. Arlington Beach and Govan. Ashford and McKinnon.	A. Litkenhaus J. C. O. Adams. S. Currie E. Cooper	12 & 10 10 21 10 22 11	2 2 1 1 1 1	7 " from July 31, '08. 1 " from Mar. 1, '09. 12 "	137 25 20 25 150 00 130 00 83 33 30 52
Asquith and Eagle Creek	H. Larsen	21 45-41	1	12 "	312 00
Asquith and Kinley	F. L. Penman R. Douglas F. L. Penman do	& 42	3 4 4	9 " (to Jan. 1, '09) Extra trips	297 50 33 50 6 50 46 50 148 75
•	Churcher R. Douglas	25 25 8	3 3 1	3 " (to June 30, '08) 2 " from do 11 " 21 dys. from Apl.	204 68 143 08
Astwood and Woodlight	T. H. Hamilton.	12	1	10, '09 7 " 3 dys. from Aug.	73 14
Bagley and Melfort	F. G. Stillwell J. H. Megiffin	15 35 6 13	1 1 1	29, '09 10 " from June 1, '08 12 " 8 " 18 dys. to Dec.	53 07 112 09 373 51 196 00
Batoche and Wakaw Barrier Lake and Quill Lake. Battleford and North Battleford. Battleford and Pascal.	R. Wraith J. O. Nolin	24 19 4	1 1 14	18, '08 7 " from Sept. 1, '08. 12 " 10 " 15 days to Feb.	$\begin{bmatrix} 129 & 58 \\ 193 & 33 \\ 100 & 00 \\ 1786 & 87 \end{bmatrix}$
Battleford and Starview	J. Cameron	55 18	1 & 2	15, '09 1 13 days from Feb.	1029 16
Battleford and Swarthmore Beckenham and Sheho Beatty and Railway Siding	N. D. Currie	$\begin{array}{c} 43 \\ 42\frac{1}{2} \\ 300 \text{ yds.} \end{array}$	1 & 2 1 6	15, '09	31 78 920 43 448 28
Beatty and Taylorside Benito and Taylorside Benito and Sunny Isle Birch Creek and Pruden. Birch Hills and Deer Lodge Birch Hills and Railway Station	A. A. H. Crabb. W. T. Leadbeater R. Sabiston W. Stevens do	8 8 300 yds.	1 1 1 1 1 1 6	17, '08	$\begin{array}{c} 58 \ 43 \\ 35 \ 00 \\ 50 \ 00 \\ 150 \ 00 \\ 2 \ 60 \\ 114 \ 28 \\ 156 \ 50 \\ \end{array}$
Birch Hills and Crystal Springs do do	W. Mitchell W. Stevens	16	1	1 " 7 days to Feb. 7, '09	17 99 25 76

APPENDIX B-Continued.

DETAIL of all payments for Mail Transportation in Saskatoon Postal Division, &c.—Continued.

o o o o o o o o o o o o o o o o o o o							
Name of Route.	Name of Contractor.	Distance in Miles.	No. of Trips per Week.	Period. Amount.			
Birdview and Delisle Bison and Point Oliver and Tessier Route	W. D. Pattison. D. H. Evans	10 & 13	2 1 & 2	12 months			
Bladworth and Railway Station Bladworth and Strongfield.	J. T. Coleman T. Tindall	166 yds. 21	$\frac{12}{2}$	12 "			
Blaine Lake and Marcelin	J. Casavant W. J. Kellett	10½ 250 ft.	1 6	12 "			
Bleakmore and Strasburg Station Blucher and French	O. N. Cummings F. S. Lawley	37 6	1 6	31, '09			
Blucher and Railway Station Bond and Kuroki Bog End and Natika.	T. Morrow	18 6	6 1 1	Oet. 31, '08			
Bonne Madonne and Domremy do do Borden and Great Deer do do Borden and Ry. Stn.	G. Revoy J. Simonot D. McPherson A. McPherson	17½ 17½ 40 r. t. 40 r. t.	$\begin{array}{c} 1 \\ 2 \\ 2 \end{array}$	8 " from do 90 85 2 " (to May 31, '08) 33 34 10 " from do 333 33			
Brancepeth and Ry. Siding. Brancepeth and Ry. Stn. Bresaylor and Langmeade.	R. J. Moffatt	500 yds.	12 4 & 6 2 1	12 "			
	W. R. Harrison.	4	14	10 " 15 days from May 17, '08 168 57			
Broderick and Rudy Broderick and Railway Stn	W. E. Graham W. E. Graham	12 150 yds.	$\begin{bmatrix} 1 \\ 6 \end{bmatrix}$	28 days to Jan. 11, '09 9 85 2 months 20 days from Jan 11, '09 17 25			
Brightholme and Silver Grove		12	. 1	2 " 4 days from Jan. 28, 09			
Brunendahl and Stornoway Bruno and Ry. Stn	A. J. Schwing-		1 12	12 " 65 00 12 " 156 50			
Bruno and Viscount Buchanan and Mitchellview Buchanan and Ry, Stn Bunesville and Kamsack Burr and Humboldt.	R. Mitchell C. C. Godfrey A. Wilson	94	1 1 12	12 " (to Nov. 30, '08) 173 33 12 " 130 00 12 " 187 80 12 " 130 00 7 " (from Sept. 1,'08). 93 33			
Cambolt and Dundurn	W. H. Campbell	44 & 45½	1	10 " 3 days from May			
Cando and Trayuor	C. Edwards	8	1	29, '08 416 29 -2 14 days from Jan. 18, '09 18 25			
Canora and Devil's Lake	J. Leitch J. Paradis	71 & 715	1	12 " "			
Clair and Ry. Stn	F. C. Wheeler J. F. Clark	75 yds. 650 ft.	12	12 "			
Clark's Crossing and Ry. Stn	G. W. Weese	200 yds. 22	4 & 6	4 " (from Dec. 1, '08). 1 13 days from Feb. 16, '09 31 66			

APPENDIX B-Continued.

Name of Route.	Name of Contractor.	Distance in Miles.	No. of Trips per Week.	Period.	Amount.
					\$ cts.
Coblenz and Ry. Stn	[W. Delainey	200 yds.	6	2 months 7 days from	o cus.
Colonsay and Ry. Stn		1 1	6	Jan. 25, '09 3 " 10 day to Dec. 15,	8 55
Colonsay and Ry. Stn		1	6	3 11 16 days from Dec.	21 25
Colonsay and Viscount		11	1	15, '08	46 00
Conklin and Swanson		21	1	30, '08	35 16 2 57
Coxby and Kyle	W. H. Conklin . R. B. Atkinson.		1	12 months	78 00
Creekfield and Loganton	.J. W. Darn-]	12 "	150 00
Cressman and Eigenheim	brough F. Moellman	8	1 1	12 " 4 days from April	80 00
Cressman and Guernsey		61	1	8 " (to Dec. 1, '08)	125 36 32 50
do do	E. Branchflower. J. Shellenberg.	$\begin{array}{c} 6\frac{1}{2} \\ 12 \end{array}$	$\frac{1}{2}$	4 " from do (to Nov. 30, '08)	56 00 71 50
Crocus and Glenlogan		10	1	1 " 3 days to Sept. 30,	8 97
Crocus and Wilkie	A. H. Cushing	10	1	4 " 15 days to Feb. 15, '09	37 50
Crocus and Ry. Stn	A. H. Cushing	200 yds.	4	1 " 13 days from Feb. 15, '09	2 00
Cubit and Quincy	G. T. Knight Alex McNeil	$\frac{6\frac{1}{2}}{20}$	1 1	1 28 days to May 28,	75 00
Dalmeny and Ry. Stn		175 ft.	12	3 (to June 30, '08)	29 00 12 50
do do	J. J. Williams R. R. Hepburn	175 ft. 12	12	9 from do 12 days from March 20,	37 50
Dana and Leofeld	. J. B. Rochelean.	12	2	709 12 months	$\begin{array}{c} 3 & 33 \\ 225 & 00 \end{array}$
Dana and Ry. Stn Danbury and Neewin	[A. Pirot W. Moore	200 yds. 6	12 1	12 "	250 40 59 00
Daneville and Matchan]G. H. Hayes	15	1	8 15, '08	91 49
Daneville and Ry. Stn	. H. Barton	70 yds.		1 " 6 days to Dec. 15, '08	9 50
Davidson and Railway Station Davis and Railway Station	. H. Barton J. E. Evans	70 yds.	12	12 12	156 50 46 95
Daysville and Mervin Daysville and Stony Lake	J. Paradis W. J. French	20 13	1 1	4 " (to Sept. 30, '08). 7 " and 3 days from	84 48
Dead Moose Lake and Lenora Lak	!	12	1	Aug. 29, '08	61 33 $110 00$
Delisle and Tessier	C. Plester	193		12 "	420 71
Delmas and Railway Station Denholm and Railway Station	C. Fausett	186 feet.	6 & 14	12 "	$\frac{159}{72} \frac{63}{08}$
Depew and Lockwood	[13		10 and 3 days from May 29, '08	92 47
Dniester and Veregin Diova and Point on Asquith, a	G. Prokapec	12	1	12 "	156 00
Saskatoon Route	F. F. Frudd	$1\frac{1}{2}$	2	2 " and 29 days to Aug. 31, '08 7 " (from Sept. 1, '08) 7 " (from Sept. 1, '08)	26 00
Diova and Railway Station Drake and Railway Station	do	3 3	2 & 6	7 " (from Sept. 1, '08) 7 " (from Sept. 1, '08)	91 50 45 50
Duck Lake and Mistawasis	M. Lepine J.M.C. Forestier	663	2 2	10 n (to Jan. 31, 09)	693 33 138 67
Duck Lake and Railway Station.	R. St. Denis	8	12	7 and 24 days to	
do do .	G. Fournier	18	12	Nov. 24, 908 4 and 6 days from	162 40
	1			Nov. 24, '08)	88 00

APPENDIX B—Continued.

ac.—Continueu.						
Name of Route.	Name of Contractor.	Distance in Miles.	No. of Trips per Week.	Period.	Amount.	
Duck Lake and St. Louis Dundurn and Railway Station Duval and C. P. Railway Station Duval and Swannell	R. McCordick R. Talbot	40 200 yds. 98 rods. 24	12	12 months	\$ ets. 600 00 156 00 85 35 87 50	
Eastbourne and Radisson Ebenezer and Springside do do Edenbridge and Star City Elbow and Railway Station. Elstow and French Elstow and Railway Station. Elstow, Bradwell, Clavet, &c. Emmaville and Onion Lake Emmaville and Paynton Englefield and Railway Station. Englefield and Headlands Erwood and Railway Station. Ethelton and Flett Springs Etoinami and Railway Station.	A. Schram. W. G. Davis. D. Viekars. M. B. Martin son J. N. Harvie. R. H. Smith. W. E. Clark. J. Tremblay. T. J. McGregor. H. Nordick. G. Grey. A. R. Dart. J. Morrow.	$ \begin{array}{c} 12 \\ 4 \\ 45 \\ 75 \text{ yds.} \\ 6\frac{1}{2} \end{array} $	2 12 sm. m, 1 6 1	9 " and 11 days from June 20, '08 2 " (to May 31, '08) 10 " from " 4 " (from Dec. 1, 08) 1 " (from Mar. 1, '09) 6 " (to Sept. 30, '08). 6 " and 25 days from Sept. 6, '08). 5 pecial trips. 6 mos. (to Sept. 30, '08). 6 " from " 12 " 2 " and 2 days from Jan. 30, '09 12 " 12 "	78 02 40 50 193 50 50 00 8 10 150 85 119 70 7 50 95 06 190 00 156 50 10 17 104 00 86 90 86 90	
Fenton and Railway Station. Fielding and Railway Station. do do do o do Fielding and Sonningdale. File Hills and Lawler Fishing Lake and Haglof Fishing Lake and Sheho. Flett's Springs and Melfort Flett's Springs and St. Erreny	J. K. Rennie P. Keeper J. McGregor. L. Plackett. Geo. Thurston M. A. Klyne P. J. Peterson. J. F. Odell N. N. Anderson. P. Hourrie. F. Ronault		12 12 12 12 1	12 " (to Sept. 30, '08). 3 " (to Dec. 31, '08). 3 " from " 3 " and 14 days from Dec. 18, '08 12 " 12 " 12 " 12 " 12 " 12 " 14 " (to June 30, '08). 9 " from " 4 " and 29 days from	50 00 125 00 62 50 46 80 59 91 52 00 145 00 526 08 260 00 26 00 164 34	
Foam Lake and Pruden	T. Sabiston E. Mortin P. Fields N. D. Currie	24 24 24 19	1 1 1	Nov. 2, '08, 3 " (to June 30, '08). 7 " and 6 days to Feb. 6, '09 1 " and 23 days from Feb. 6, '09	65 00 56 00 134 40 33 60 200 00	
Wascea. Forest Hall and North Battleford. Fort à la Corne and Prince Albert. Fort à la Corne and the Pas. Fort Pelley and Kamsack. Fort Pelley and Racing Lake	W. L. Pike W. T. Lamb J. F. Given Hudson Bay Co.	17	1 1 m thly	12 "	100 00 130 00 475 00 960 00 130 00 85 60	
Fort Pelley and Ulric French and Nutana French and Railway Station	J. N. Harvie		1 2 4	12 months. 7 " and 3 days to Nov. 3, '08. 2 mos. and 6 days to Dec. 31, '08.	246 43	

APPENDIX B—Continued.

Name of Route.	Name of Contractor.	Distance in Miles.	No. of Trips per Week.		Period.	Amount.
French and Sunny Plain	J. S. Castle	8	2	C	to Oct. 31, '08,(and ompensation in lieu	
Fulda and HumboldtFulda and Pilger	H. Kalthoff P. Mutter	18 11	$\frac{2}{1}$	12 mor	f 3 mos'. notice) nths and 23 days	152 50 375 00
Fulda and Willmont	P. Sand	6	2	12	from May 9, '08	107 47 149 00
Garnock and Headlands Gettysburg and Pascal	G. T. North E. Switzer	11 6	$\frac{1}{2}$	12	and 15 days to	
Gillies and Marcelin. Girvin and Railway Station do do Girvin and Sprattville. Gladwin and Theodore. Gledhow and Swanson. Glenhurst and Winton Hill.	H. Gillies T. W. Hausford J. A. Palmer A. E. Spratt S. J. Gould	$\begin{bmatrix} 6\\ 200 \text{ ft.}\\ 200 \text{ ft.}\\ 12\\ 24\\ 21\\ 5\frac{1}{2} \end{bmatrix}$	2 12 12 2 1 1 1	1 0	to Oct. 31, '08 from " from July 1, '08 and 15 days	5
Glen Mary and Neshun		7	1	12	from Oct. 17, '08	22 83 65 00
fossGlenrose and North BattlefordGolburn Valley and Sylvania	A. Bergrund Mair Bros	$ \begin{array}{c} 8 \\ 13\frac{1}{2} \\ 5 \end{array} $	1 1 1	12	and 2 days from	60 00 175 00
Govan and Railway Station Govan and Saline Creek	T. Hutchinson	250 yds. 37	12 1	1 0	Feb. 27, '09 and 16 days to	
Gowland Lake and Rokeby Station. do do Green Lake and Mistawasis	E. Brown P. M. Morin	5 5 124 8	1 1 m thly 1	3 12	Oct. 16, '08 to Dec. 31, '08 from	13 00
Guernsey and Railway Station	L. Peterson	200 yds.	12	1	from Jan. 18, 00 and 25 days to Nov. 30, 08	18 25
Gully and Marshall	J. J. Erskine W. Stringer	200 yds.	1	6 "	from Nov. 3, 08.	52 00
Hague and Railway Station. Hauley and Railway Station. Hanley, Rudy and Westhope. Harkness and Peacock.	A. P. Born F. Hazell. Thos. E. Gray H. R. Peacoek	150 yds. 264, 464 11	12 12 1, 1 1	12 " 12 " 12 " 11 "	and 15 days to	$\begin{array}{c ccccccccccccccccccccccccccccccccccc$
Harris and Piche	J. Elder	10	1	6 ,	March 15, '09 and 13 days from	
Hartsburg and McKinnon	A. J. Hart	12	1	4	Sept. 18, ⁵ 08 and 25 days to	40 15
do do	R. D. Grant	12	1	6 .		
Hilldrop and Shell Brook. do do Holar and Kristness. Hoodoo and Leofeld. Howell and C. N. Railway Station. Humboldt and Lanigan. Humboldt and Mancroft. Humboldt and Railway Station. Humboldt and Railway Station. Huran and Maidstone Hurton and Ridgeford.	R. Armstrong A. Lindal. B. Oliver L. A. Lafreniere L. Eden H. G. P. Crosse. R. J. Kenkey	7 15 12 16 44 12 400 vds	1	12 12 5 9 12 12	Sept. 10, '08 to Dec. 31, '08 from to Aug. 31, '08 from July 1, '08	39 00 22 50 140 74 105 00 156 52 302 08 45 00 233 33

· APPENDIX B—Continued.

DETAIL of all payments for Mail Transportation in Saskatoon Postal Division, &c.—Continued.

&c.—Continuea.								
Name of Route.	Name of Contractor.	Distance in Miles.	No. of Trips per Week,		Period.	Amount		
Insinger and Lawrie Insinger and Railway Station Invermay and Hazel Dell Invermay and Railway Station Invermay and Sheho Invermay and Sluggett	H. Cousins	18	4 1 12		aud 3 days from May 29, '08	\$ cts. 52 00 55 00 131 14 219 12 318 64 321 99		
Jack Fish Lake and North Battle- ford Jansen and Lanigan do do do do do Jasmin and Railway Station	T. Duhaime	36½ 18 18 18 18 300 yas.	9	12 " 4 " 3 " 2 " 1 "	(to Oct. 31, '08) . (to Jan. 31, '09) . from " (from Mar. 1, '09) .	986 67 58 33 43 75 31 67 4 05		
Kamsack and Mulock. Kamsack and Neewin. Kamsack and C.N. Railway Stn. Keatley and New Ottawa. Kelvington and Nut Lake Kelvington and Wadena Kenaston and Railway Station Kensmith and Lizard Lake Kingsview and Swarthmore Kingsview and Meno. Kinistino and Meskanaw.	J. C. Murray. H. Harvey. R. McBlane N. Adams J. Heffern T. C. Haygarth T. D'Arcy. A. E. Palmer H. Chamberlain H. H. Hewyook	130 ft. 13 12 29 133 yds. 10 14 14 & 15 16	1 14 1 & 2 1 1 1 2 1 1 1 2 1 1 1 1 2 1 1 1 1	12 mont 12 " 5 " 12 " 9 " 12 "	from Mar. 25, '09 hs	442 07 48 50 35 72 205 44 152 76 149 75		
Kinistino and Kallway Station Kinistino and Weldon Kinley and Railway Station	E. Rose H. E. Negus T. Scott J. F. Leifson T. J. E. Oats H. Shannon	150 yds. 150 yds. 6 22 8 100 yds.	4 & 6 1 2 1 6 1	12	(29 days to Dec. 31, '08)	103 29 155 56 10 50 19 25 9 75 185 00 80 00 156 50 267 00 209 61		
Lac Verte and Spalding. Lake Park and Langham. Lake Centre and Strassburg Stn. Landis and Railway Station. Landis aud Traynor. Laird and Rosthern. do do Landis and Pinwherry	L. J. Tinant J. J. Dycke C. Régier	$14\frac{1}{2}$	1 1 6	4 " 3 " Special 2 mos. 2 "	(from Feb. 1, '09) (from Dec. 1, '08) (17 days from Dec. 15, '08) trips (from Feb. 1, '09) (from Feb. 1, '00) (7 days from Dec.	125 00 75 00 23 00 33 00 10 83 11 67		
Landis and Matcham Landrose and Marshall Langham and Park Langham and C.N. Railway Stn. Lanigan and McGuire. Lanigan and Railway Station. do do Lashburn and Marsden &c Lashburn and Miller.	W. Ros-land. Adams & Dobie A. C. Adamson W. Rachel. W. G. King. A. F. Climic. A. F. Wright.	15 9 12 200 yds 11 27,36, 38 35 & 38	2 1	2	(7 days from Dec. 25, '08). (to Feb. 15, '09). (from Oct. 1, '08). (from Sept. 1, '08). (to Sept. 30, '08). from "	22 26 40 00 204 00 156 50 58 33 78 50 78 00		

. APPENDIX B—Continued. .

Name of Route.	Name of Contractor.	Distance in Miles.	No. of Trips per Week.	Period.	Amount.
Lashburn and Railway Station Leofield and St. Benedict Leross and Railway Station Lewis and Watertown Lewiswyn and Strassburg Station. Little Manitou and Mandal, &c Iloydminster and Onion Lake do do Lloydminster and Railway Station.	A. Hessdorfer L. Gonzey J. S. Smith H. O'Kell J. Dahl L. G. Lovell	300 yds. 10 44 10 375	6 2 1 1	12 "	\$ cts. 365 00 175 00 4 05 104 00 664 88 134 33 387 03 5 75
Lockwood and McFarlane Lockwood and Railway Station	M. M. McLeod. L. R. Davis W. J. Russell J. Chamard, P.	250 yds. 250 yds. 35	12	4 mos. (from Dec. 1, '08) 4 " (to July 31, '08). 8 " from " . 12 "	268 33 38 35 85 50 124 80 842 63
Loreburn and River View Loreburn and Railway Station	E. F. Childs	83	1 6	Extra trips	12 00 10 00
Lornhill and Semans	J. D. Little	8	1	2 mos. and 20 dys. (from Jan. 11, '09) 5 and 8 days (from Oct. 24, '08	17 25 43 75
Lost River and Tisdaledo do do	A. H. Cunning- ham	40 40 40	1 1 1	1 " (to April 30, '08). 4 days (to May 4, '08) 3 " (to May 10, '08)	17 17 15 00 9 00
	F. L. Logan P. Campbell	40	1	3 mos. and 3 days (to Aug. 18, '08) 7 " and 13 dys. (from Aug. 18, 08)	140 00 333 96
Luxemburg and New Ottawa	E. Beaudoin	8	1	12 "	60 00
Macdonald and Railway Station Macfarlane and Taylorboro Mackinnon and Wiggins Mackinnon and Merrington Macklin and Stainsleigh	H. Beeler D. R. Grant	44 50	1	12 " (to Nov. 30, '08). 12 " (from May 1, '08) 10 " and 1 day (from May 31, '08) (10)	156 50 316 67 395 00 309 83 121 10
Maidstone and Railway Station Makaroff and Shillingthorpe			14	12 "	273 75
Mandal and Taylorboro	J. Dahl S. M. Culp S. Barth	41	1 6 6	May 28, '08)	28 68 270 60 117 37 39 12
Tessier Route Marshall and Railway Station Matcham and Railway Station	M. B. Douglas A. M. Smith T. L. Matcham .	1 140 yds.	3 & 4 12 4	12 "	33 34 187 80 9 75
Maymont and New Ottawa Maymont and Railway Station Melfort and Railway Station Melfort and South Melfort Meota and North Battleford Mikado and Railway Station	R. McLaren A. E. Wild R. B. Harley G. Douglas	19	14 6 2 1	12 "	457 58 250 00 187 20 250 00 229 40 54 47
Mimer and Wadena	J. F. Frederickson	40	1 & 2		700 72
Mirror and Viewfair	H. Shaver	8	1	10 " and 4 days (from May 28, '08)	63 26 1 00
Mistatine and Railway Station	M. J. O Connell.	3	6	12 "	1 00

APPENDIX B—Continued.

DETAIL of all payments for Mail Transportation in Saskatoon Postal Division, &c.—Continued.

	ac.—00	ni in ii ci	•		
Name of Route.	Name of Contractor,	Distance in Miles.	No. of Trips per Week.	Period.	Amount.
Mistawasis and Mont Nebo Mountainside and Strassburg Stn Morwick and Pleasant Valley Muenster and Railway Station Muenster and Sinnett Mullingar and North Battleford do do	J. L. Richardson J. Scott	11 7½ 8 850 yds. 20 38 38	1 1 1 12 1 1	12 months	\$ cts. 74 00 8 33 20 77 200 00 93 75 104 00 312 00
Naisberry and Railway Station Narrow Lake and Wilkie Negusville and Perdue New Hillsdale and Normanton do do do do Nokomis, Peacock and Rich Farms. Nokomis and Railway Station	F. W. Rowe . J. Worthington. A. Smith		6 1 1 1 1 1 1 12	3 " and 4 days (from Dec. 28, '08) 1 " and 13 dys. (from Feb. 11, '09) 2 " and 2 days (fram Jan. 30, '09) 4 " (to July 31, '08), 5 " (to Dec. 31, '08), 4 " (from Dec. 1 '08),	10 13 23 83 17 62 24 92 27 08 104 00 313 00
Nokomis and Saline Čreek North Battleford and Ry. Station North Battleford and Roccliffe Normanton and Perdue. Numebon and River Course Nutana and Saskatoon Nut Mountain and Sluggett.	Leash and Sons J. Parker. S. Jackson J. C. Reynolds Holms and Benson.	36 ⁴ 300 yds. 12 6 7	14 14 1 1 1 12 1	12 " and 10 days (to Nov. 27, '08). 12 "	75 06 547 50 100 00 16 25 83 400 00 75 00
Oliver and Tessier. do do do do do Oliver and Wiggins. Omega and Prince Albert. Orcadia and Railway Station Osler and Railway Station. Outlook and Railway Station	H. M. Cargill J. McKinney T. G. Gales. J. McKinney Sturgeon Lake Lumber Co F. R. Knight J. S. Grant	43 43 43 43 12 31 4 200 yds.	1 4 12	9 " (to Dec. 31, '08) less fine Special trips do 3 mos. from Jan. 1, '09). 12 " 12 " 12 " 2 " 2 0 days from Jan. 11, '09.	405 00 35 00 20 00 258 00 260 00 156 00 50 00 109 20
Parkerton and Peacock. Parkside and Wingard do do Pascal and Traynor. Paswegin and C. N. Railway Stn Paynton and Railway Station. Paynton and Wilbert. Perdue and Stonyroyd Petrofka and Waldheim Prairie Rose and Watson. Prince Albert and Lac la Rouge.	J. Cusitar J. McKay J. H. Stuart W. Gillanders D. Hayes J. Rea O. Wing J. E. Veer J. C. Guittard	500 yds, 42½ 12 12 12 28 200 W.	2 2 1 6 12 1 & 2 1 2	17 dys from March 15, '09 6 mos. (to Sept. 30, '08). 6 " from " 10 " 14 days (to Feb. 14, '09	4 72 187 50 187 50 175 00 62 60 364 00 835 50 30 00 230 00 320 00
Prince Albert and Puckahn Prince Albert and Railway Station. Prince Albert and C. P. Ry. Stn	B. Brewster R. Stanley	252 S. 361 12	2	12 " and arrears	584 87 684 37 234 76 540 00

APPENDIX B-Continued.

Name of Route.	Name of Contractor.	Distance in Miles.	No. of Trips per Week.	Periods.	Amount.
		And the second			\$ ets.
Prince Albert and Shell Brook Prince Albert and Spruce Home		30 11 W.	2	12 months	620 24
Prince Albert and Street Letter Boxes.	W. McDonald	20 S. 9 ¹ / ₄	1 12	12 "	200 00 917 43
Qu'Appelle and Wishart	J. & H. Shannon	761 &			
Quill Lake and Railway Station		79+	$\begin{array}{c} 1 \\ 12 \end{array}$	12 11	930 21 250 40
Radisson and Railway Station Rama and Railway Station			14 6	12 " 12 dys from Apl.	233 33
Raymore and Railway Station	A. A. J. McLean		6	9, '08 1	47 56 4 05 5 67
Raymore and Wolfsheim	A. Weinmaster. D. L. Mitton	20	$\frac{1}{6}$	12 "	208 00 19 25
,			6	1 " 21 days (to Feb. 28, '09)	12 60 156 50
Rokely Station and Railway Stn Rosetown and Zealandia Rosthern and Railway Station	J. W. Heartwell	15	12 1 12	12 "	108 75 312 00
Rosthern and Railway Station Rosthern and Tiefeugrunddo do Rosthern and Waldheim Ruddell and Railway Station	J. J. Dyck C. Regier.	$15\frac{1}{2}$ $15\frac{1}{2}$ 16	1 1 2	10 " (to Jan. 31, '09) 10 " (to Jan. 31, '09) 12 "	54 17 58 33 170 00
Rudy and Swanson	U. E. Kundston.	1 10	14	12 " 12 "	182 50 243 69
Rudy and Zealandia	L. Fisher A. W. Johnson	33 200 yds.	3	12 " from Oct. 1, '08	794 48 23 10
St. Brieux and Tilly	Y. Robel	10 75 vds.	1 6	12 "	90 00 52 00
Saline Creek and Semans	G. E. Steenson	15	1	3 " 27 dys from Dec. 5, '08	58 85
Saskatoon and C. N. Ry. Station Saskatoon and C.P. Railway Stn	Saskatoon For-	12	26&24	12 "	660 58
	warding and Storage Co.,	3 4	6	7 " (from Sept. 1, '08)	459 00
Saskatoon and Street Letter Boxes. do do	Saskatoon For- warding Co	5	12 12	6 " (to Sept. 30, '08). 6 " from "	150 00 150 00
Saxby and Viscount	W. L. Savage Clark & McCul-	10	1	4 " (from Dec. 1, '08)	32 67
do do	Carrothers & Florence			Special trips	44 50 3 00
do do	A. A. Acker N. D. Currie G. H. E. Maple.	275 yds.	4	12 months	9 50 52 00
Silver and South Melfort	ton	20	1 & 2 1 2 2 4	10 " (from June 1, '08) 12 " (to Dec. 31, '08).	171 36
do do Spalding and Watson	J. E. Ford	$\begin{bmatrix} 26 \\ 26 - 27\frac{1}{2} \\ 21 \end{bmatrix}$	2 2	9 " (to Dec. 31, '08). 3 " from " 12 "	$\begin{array}{r} 150 \ 00 \\ 103 \ 70 \\ 482 \ 79 \end{array}$
Springside and Railway Station Star City and Railway Station Starleigh and Stornoway	W. Starkey	500 yds.	6	12 "	62 40 156 00 65 00

APPENDIX B-Continued.

DETAIL of all payments for Mail Transportation in Saskatoon Postal Division, &c.—Concluded.

Name of Route.	Name of Contractor.	Distance in Miles.	Number of Trips per Week.	Period.	Amount.
					\$ cts.
Strongfield and Railway Station	T. Tindall	5	2	1 month 21 days (fr. Feb 8, '09)	22 53
Sunny Plain and Bradwell Siding	R. J. Moffat	500 yds.	4	1 " 5 days (from Oct.	8 75
Sutherland and Railway Station	W. G. Clark	500 yds.	6	27, '08) 3 " 25 days (from	
				Dec. 7, '08)	24 75
Tate and Nokomis	W. J. Kellett	100 yds.		Special trip	3 (0)
Tate and Railway Station				'09)	12 75
Taylorboro and Watrous	J. Dahl	41 200 pds		3 " (to Nov. 30, '08)	172 20 52 00
Theodore and Railway Station Tmy and Railway Station	C. R. Mvers	600 ft.		12 "	48 00
Tisdale and Railway Station	J. W. Markle	300 yds.		12 "	140 40
Tisdale and Willow Hill	E. Bray	$16\frac{1}{2}$	1	12 "	195 00
Togo and Railway Station Traynor and Railway Station	C. Haworth	200 yds. 1½	4	12 "	
Valparaiso and Railway Station	G. E. Green	100 yds.	4	12 " (farm 12-1, 1, 200)	180 00
Venn and Venn Siding Verigin and Railway Station				2 " (from Feb. 1, '09)	12 75 116 66
Viscount and Railway Station	E. Comeault	100 vds.		6 " 25 days (from	
riccomic und rumma, grander trive				Sept. 6, '08)	
Vonda and Railway Station				12	156 50
Wadena and Railway Station	I. Olafson	000 3		12 "	175 00 427 50
Warman and Railway Station Waseca and Railway Station	W. Goodridge	100 yds.		12 "	166 70
Watson and Railway Station	F. J. Vossen	100 yds.		12 "	234 75
Willow Brook aud Yorkton	J. B Ball	15	2	12 "	312 00
Wilkie and Railway Station	Alex. McTavish	. 500 yds.	4	1 " 14 days (from	
Walfarra Dailman Station	1 II Cuching	900 vds	4	Feb. 15, '09) .	13 00 4 50
Wolfe and Railway Station	A. H. Cushing.	. 200 yds.	4	i (Hom Mai, t. 00)	1 00
Yorkton and Railway Station	D. R. Ball	1 8	16	12 "	250-20
					66,499 28
	Less amount	withdray	vn fron	n Guarantee Fund	117 00
					66,382 28

APPENDIX B-Continued.

EDMONTON POSTAL DIVISION.

Detail of all payments for Mail Transportation in Edmonton Postal Division, made within the Fiscal Year ended March 31, 1909.

Name of Route.	Name of Contractor.	Distance in Miles.	Number of Trips per Week,	Period.	Amount.
					\$ cts.
Agricola and Copper Cliff. Agricola and Strathcona. Alix and Bullocksville. Alix and Lamerton Alix and Railway Station Amisk and Hardisty	J. ToaneG. RalstonA. ThomasJ. W. Sims	$\begin{bmatrix} .7 \\ 20\frac{1}{2} \\ 7 \\ 9 & 11 \\ 200 \text{ yds.} \\ 17 \end{bmatrix}$	2 2 2 12	12 months	530 13 100 00 229 71 280 00
Andrew and Pakan	A. Whitford	12	2	12 " 15, '08	
Asker and Wood River and Water- glen and Wood River Athabasca Landing and Edmonton.	F. J. Bullock G. E. McLeod	$6\frac{1}{2} & 13\frac{1}{2} \\ 105$	1 & 1	12 "	
do do	do	105	2	'08	•
Athabasca Landing and Peace River Crossing	C. Hutton	300	1 per	12 "	
Athabasca Landing and Pts. on the MacKenzie River, &cAthabasca Landing and Stocks Athabasca Landing and Wabasca	Hudson's Bay Co G. C. Oaks Hudson's Bay Co S. W. Crowe	1854 15 120 5	mon.	4 Special trips	180 56 4 16
Bardo and Chipman	L. P. Strand	40	2	3 " 15 dys. to July 15,	000 50
Bathgate and Mundare Battle Lake and Westerose Bawlf and Railway Station Beaumont and Ellerslie do do	A. E. Heacock O. Molstadt	$\begin{array}{c} 20 \\ 6 \\ 100 \text{ yds.} \\ \frac{6\frac{1}{2}}{6\frac{1}{2}} \end{array}$		'08	203 53 250 00 50 00 170 00 1 15 33 60
do do	do	$6\frac{1}{2}$	3	9 " from June 30, '08.	156 36
Beaver Hills and Fort Saskatchewan Beaver Hills and Good Hope Bellshill and Holmstown Belvedere and Manola	F. P. Sax	$\begin{array}{c} 10 \\ 7 \\ 13 \\ 12 \end{array}$	2 1 1 1	12 "	143 00 65 60 85 00
do do	do	14	1	14, '08 4 " 17 days to Nov.	28 80
do do Belvedere and Mosside (via Lawton)	W. R. Davidson	14 15	1 1	30, '08 4	47 32 58 33
Belvedere and Paddle River		15 53		Trip	23 43 151 08
Belvedere and Rivière qui Barre Bentley and Lockhart Big Valley and Stettler	F. Lee	35 & 38 14 30		15, '08 12 " 12 " 9 " 1 day to Jan. 1,	317 58 400 00 110 00
do do	R. L. Wilson	30	1	['] 09	234 87 54 00
Bismark and Buckhorn	W. R. Baker	5 8	1	1 " and 3 days to May 3, '08	4 53 6 80

APPENDIX B-Continued.

DETAIL of all payments for Mail Transportation in Edmonton Postal Division, &c.—Continued.

Name of Route.	Name of Contractor,	Distance in Miles.	No. of Trips per Week.	Period.	Amount.			
Bittern Lake and Lundemo Bittern Lake and New Sarepta Bittern Lake and Rosenroll Blackfalds and Railway Station do do Blackfoot Hills and Railway Stn do do Bluff Centre and Ednaville	M. Thomson E. C. Roper W. Waghorn do G. Trnscott do	15 11 275 yds. 275 yds. ½	1 1 3 12 18 12 6 1	8 mos. 17 days from Jul 15, '08	35 59 104 00 303 00 130 40 34 42 5 161 00			
Bluff Centre and Panokado do dodo do dodo do dodo	B. F. Craig do T. A. Mulligan. J. J. Brown		2 2 2 2	14, '08 28 dys to May 31, '08 10 mos. fr. do 5 " 14 dys. to Sept 14, '08 6 " 16 dys. from Sept 15, '08	40 00 433 33 68 48			
Bonnie Glen and Fisher Home. Bonnie Glen and Millet Brooksley and Canyon. Brosseau and Lafond.	A. Van Voken- berg W. Ritson	26 9 14	1 2 1 1	12 "	. 118 32 . 399 00 . 100 00			
Brosseau and St. Paul de Metis. Brosseau and Vegreville. Bruce and Nestor Bruce and Vegreville. Bruderheim and Ry. Stn do do Buckhorn and Homeglen Buford and Calmar. Buford and Thorsby. Bullocksville and Fountainstown. Brunt Lake and Sylvan Lake.	B. Thereaux R. K. Lee W. J. Earl W. Lentz A. Lentz A. Davidson I. Helgren J. Rice		2 6 6 1	8 " 17 days from July 15, '08 12 " do (fr. March 1, '09) 1 " do 3 " (to June 30, '08). 9 " from do 1 " (fr. March 1, '09) 12 "	296 17 416 00 8 33 33 83 31 20 94 00 5 83 214 00 100 00			
Cadogan and Provost Calmar and Telfordville do do Camrose and Holden,(Round Route) Camrose and Kingman Camrose and Pretty Hill Camrose and Ry. Stn Camrose and Skafse Camrose and Tofield	E. W. Theaker. J. A. Stokke J. A. Stokke A. H. Shervin F. W. Kingsbury O. Olson H. Foncar	$ \begin{array}{c c} 10 \\ 14 \\ 15\frac{1}{2} \\ 62 \\ 15 \\ 9 \end{array} $	1 1 2 2 1 12	1 " (fr. March 1, '09) 5 " (to Aug 31, '08). 7 " from do 12 " 8 " (from Aug. 1, '08). 4 " (to July 31, '08). 12 " 12 " 8 " 16 days from July 8 " 16 days from July	10 83 127 08 116 66 906 44 138 66 25 00 313 00 200 00			
Canyon and Lacombe Cardiff and Ry. Stn. Chailey and Mannville Chauvin and G. T. P. Ry. Stn. Chesterwold and Ponoka Chigwell and Ry. Stn. Chigwell and Ry. Stn. Chigmen and Ry. Stn. do do	F. A. Cull J. V. Amies C. H. Brown W. Tooth R. B. Allen R. A. Read A. C. Johnston D. J. Simons	100 yds.	6 1 6	16, '08	208 00 62 80 33 33 6 97 284 00 93 90			
40	Mrs. E. J. Mc- Lennan	185 yds.	14	S n from do	146 66			

APPENDIX B-Continued.

Name of Route.	Name of Contractor.	Distance in Miles.	No. of Trips per Week.	Period.	Amount.
Chipman and Tofield Clarkville and Saddle Lake Clyde and Jeffrey Clyde and Terrow do do Coal Banks and Gaetz Valley do do do Conjuring Creek and Leduc do do Conjuring Creek and O'Mara Content and Gaetz Valley Content and Ry. Stn. Cooking Lake and Ministik Lake Cooking Lake and Strathcona	L. G. Clark E. Genest O. Terreau do A. Patterson T. Millen do E. Walton H. V. Schaefer. E. O'Mara A. E. Kent A. E. Kent	$\begin{array}{c} 33 \\ 15 \\ 61 \\ 12\frac{1}{3} \\ 12\frac{1}{3} \\ 8 \\ 8 \\ 8 \\ 8 \\ 22 \\ 22 \\ 7 \\ 17 \\ 2\frac{1}{2} \\ 9 \\ 22 \\ \end{array}$	1 1 1 1 2 2 1	8 mos. 16 days from July 16, '08 12 " 12 " 2 Special trips 5 months 12 days from July 20, '08 3 " 15 days to July 15, '08 16 days to July 31, '08 1 Extra trip	421 99 156 00 50 00 1 92 22 41 29 37 4 39 1 94 258 75 130 00 44 84 208 00
do Ministik Lake do Looma Vista	R. Walton F. R. Rudd	13	1,2 & 2 1	10 months 10 days from May 22, '08	341 20 125 00
Daysland and Hastings Coulee do - do - do - do - do - do - do - do	J. A. Brown. D. Davison. K. R. Morrison. F. Bohme. W. W. Russell. J. J. Notris. E. Sweet. do J. F. Fyfe. T. Bouclin. E. Carlin.	16 8 13 16 10 15	2 2	13 days to April 13, '08 11 months 17 days from April 14, '08 12 " 13 days to April 13, '08 11 months 17 days from April 14, '08 12 " 12 " 12 " 12 " 13 " (to June 30, '08) 4 " 15 days (from Nov. 16, '08) 12 " 8 " 11 days (from July 21, '08) 8 " (from Aug. 1, '08)	85 28 370 00 234 60 104 00 47 50 132 00 69 56
Earlville and Ponoka. do do Eastburg and Swallowhurst East Clover Bar and Glengarden Eckville and Leslieville Eckville and Evarts and Red Deer. Eckville and Red Deer. Edberg and New Norway Edgerton and Ribstone Edgerton Station and Ribstone Edison and Morinville	G. K. Morton A. B. Koski J. H. Robinson. J. Kinna A. W. Erickson. A. W. Burton do	8 13 34 & 22 34 13 11	3 & 1	2 " (to May 31,'08). 10 " (from June 1,08) 6 " 16 days from Sept 15,'08). 9 " 25 days (from June 6,'08) 11 " 14 days (from Apl 17,'09) 16 days (to April 16,'08) 12 months. 1 " 14 days (to May 14,'08 11 " 17 days (from May 15,'08).	150 00 57 42 77 77 260 00 748 24 34 29 348 00 11 12

APPENDIX B—Continued.

DETAIL of all payments for Mail Transportation in Edmonton Postal Division, &c.—Continued.

		ecenaca.			
Name of Route.	Name of Contractor.	Distance in Miles.	No. of Trips per Week.	Period. Amo	ol. i. t
				5	cts.
Edison and Pembinado do	F. Beauchampdo	14 <u>1</u> 14 <u>1</u>		14 days (to April 14,'08). 11 months and 16 days	4 54
Edison and Pickardville	R. Armstrong	10		12 " 1	78 07 05 00
Edmonton and C. N. Ry. Station. Edmonton and C. P. Ry. Station. Edmonton and Fort Resolution	W. J. Johnston.	$1\frac{3}{4}$	26 33	12 " 1,2	20 40 65 20
	Bay Co	925			25 00
Edmonton and Graminia. Edmonton and Horse Hills. Edmonton and Lac la Biche	C. Robertson C. Corberand The Hudson's	9			66 66 14 09
Edmonton and New Lunnon	Bay Co J. Oliver	$\frac{176}{23\frac{1}{2}}$			90 00
Edmonton Special Christmas De- livery	Edmonton Ex-	202	2	12 months 4	90 00
	press Co				15 00 42 00
do do	D. Wilson D. Girard				27 (0)
Edmonton and Street Letter Boxes. Edmonton and Winterburn	W. J. Johnston. E. La Ru.e	20 9	12-24		601 87 200 00
Eduaville and Rimbey	D. J. Johnson	18	1	7 " and 17 days (from Aug. 15, 08)	32 64
Edward and Pakan	E. Anderson W. Bouchard	21 8	1 1	12 " 2	217 48 80 00
Egremont and Sturgeonville	F. R. Rudd	20	1	11 " (fr. May 1, '08) 1	19 16
Ellerslie and Railway Station	Mrs. D. Walker.	10	4 6	7 days (to April 7, '08) 11 months 23 days (from	1 00
Emsburg and point on Ingleton- Stettler Mail Route	H. A. Under- wood				76 75
Entwistle and Leba	J. G. Entwistle.	4 14	1		58 33 66 66
Entwistle and Magnolia	do	77	2 2	1 " (to June 30, '08) 3 " 8 days (to Feb.	8 66
Entwistle and Wabamun		34	1		41 25
				8, 09)	63 75
Equity and Vegreville		25	1		58 15
do do	do	25 & 26	2	3 " 16 days (to Aug. 31, 08)	18 41
Erskine and Ewing	Duncan& Wright	20	1	6 " 11 dys.(from Sept. 20, 08)	10 21
Erskine and Kanata Erskine and Railway Station	do R. M. Duncan	11 200 vds.	1 12	12 "	75 00 56 50
Ewing and Stettler.	J.W.Summerton	20	1	5 n 19 days (to Sept.	00 110
		_			49 97
Fedorah and Lusignan	E. J. Peterson	47	2 2	2 " (from Feb. 1, 09). 12 "	15 00 571 68
Flagstaff and Killam Flagstaff and Leopoldville.	C.W. Voorhees	40	1 1		34 50
Flagstaff and Neuchatel	dò	6	î	6 " 10 days (from	26 52
Fort Saskatchewan and L'Amou-	\ Wid	5	9		
Fort Saskatchewan and Partridge	A. Widman				117 00
Hill	AW.MCampbell	8 1 2	2 14		100 00 120 10
Fort Vermilion and Peace River Crossing.			4 w. &	12	500-00
Fountainstown and Valley City		21	6 s.	11 " (from May 1, '08) 1	51 25

APPENDIX B-Continued.

Name of Route.	Name of Contractor.	Distance in Miles.	No. of Trips per Week.	Period.	Amount
Galahad and Killam Gilliston and Hardisty. Gilpin and Magin. Gilt Edge and Holmstead. Glidehurst and Leduc. Golden Spike and Stoney Plain. Green Court and Peavine.	J. Jackson. H. Gibbs. S. Plaxton F. Halva. J. Schulz. H. Baly.	33 21 8 15 13 8 21	1 1 1	6 mos. (from Oct. 1, '08) 11	132 91 75 00 133 33 104 00 130 00 92 11
Gwynne and Railway Station		21	1 2	1 " (19 days from July 1, '98)	20 58 50 96
Hairy Hill and Pozerville		12	1	6 " (to Sept. 30, '08).	78 00
Hairy Hill and Soda Lake. Hairy Hill and Warwick	T Pongoon	63	1	12 ,	72 00
Hardisty and Puffer	J. M. Clemens.	8 20	1 1	8 " (from Aug. 1, '08) 11 " (21 days from April 10, '08).	55 00 253 57
Hardisty and Railway Station	W. Small	374 yds.	12	2 (3 days to June 3, '08)	26 65
	A. M. Erskine A. MacLachlan.		12 12	2 days to June 5, 08 9 months 25 days from	1 23
Harker and Stettler Harland and Lake Thomas Harland and Ranfurly Hastings Coulee and Wanda Heather Brae and Ohaton Hillsdown and Red Deer do do do Hindville and Islay, Hobbema and Mail Catching Post. Holden and Scona Holmes Crossing and Paddle River, do do Holmstead and Vermilion Holmstown and Jackson Coulee Holmstown and Railway Station, Hurry and Nestor, do do Hurry and Vegreville	J. R. Smith J. A. Craig O. O. Lund A. Kroetch E. S. Rees A. T. Powell do R. P. Hind P. Moulin A. Droney W. B. Holmes H. Critchlow W. R. Hayward F. Sax A. Peacock A. F. Leedholm W. J. Earl R. K. Lee W. J. Earl	24 7 26 8 \(\frac{8}{7} \) \(\frac{1}{2} \) \(\frac{1} \) \(\frac{1} \) \(\frac{1}{2} \) \(\frac{1}{2} \) \(\f	1 1 2 1 2 1 2 1 3 2 1 1 1 1 1 1 1 2 1 2	June 5, '08 12 " 12 " 12 " 13 " 14 " (5 days to Oct. 5, '08) 15 " (26 days from Oct. 5, '08 1 " (from Mar. 1, '09) 12 " 12 " (to Sept. 30, '08). 13 " (to Sept. 30, '08). 14 " (from July 1, '08) 15 " (5 days to Sept. 5, '08). 16 " (5 days to Sept. 5, '08). 17 " (5 days from Sept. 5, '08). 18 " (5 days from Sept. 5, '08). 19 " (to Feb. 28, '09).	156 86 190 00 60 00 250 00 78 00 172 99 48 27 91 44 12 50 36 00 45 83 125 00 36 03 127 50 125 00 30 00 32 40 48 46 372 17
Independence and Rivière Qui Barre Independence and Seymour. Ingleton and Stettler. Ingleton and Talbot. do do do do Irwinville and Islay. Islay and Railway Station. Killam and Railway Station.	T. F. Lovelock. J. Young F. Maxon D. E. Wells A. M. Lorensen. N. McInnes	38 38 38 38 16 150 yds.	1 1 2 1 2 2 1 14	2 " (to May 31, '08). 10 " (from June 1, '08) 12 " 5 " (6 days to Sept. 6, '08) 24 days to Sept. 30, '08 6 months from " 4 " (15 days to Nov. 15, '08) 12 "	17 33 54 16 706 32 156 52 46 95 360 00 69 37 365 00 100 00

APPENDIX B-Continued.

DETAIL of all payments for Mail Transportation in Edmonton Postal Division, &c.—Continued.

Name of Route.	Name of Contractor.	Distance in Miles.	No. of Trips per Week.	Peri.	Amount.
			1		\$ cts.
Kitscoty and McDonaldville. Kitscoty and Marwayne. Kitscoty and Raiiway Station. Koperville and Quarrel Krakow and Mundare.	E. Wetton E. Marfleet. T. H. Currie P. Miciak F. Olszrewski.	20 12 & 15 10 7	1	4 mos. (from Dec. 1, '08) 12 " 12 " 12 " 12 " 12 "	80 00 335 00 217 00 100 00 90 00
La Calmette and Legal	H. E. Foote The Hudson's	10	1	7 " (from Sept. 1, '08)	58 33
Lac la Biche and Fort Resolution	Bay Co The Hudson's	1,854	1	Special Trip Nov. 29, '07	800 00
Lac la Biche and Saddle Lake	Bay Co T. Huppé	749 90 20	1 1 1	Special Trip Nov. 30, '08 12 months	525 00 540 00 85 00
Lacombe and Railway Station Lacombe and Rimbey	W. J. Burris	1 3	38	12 " and arrears	893 70 754 06
Lac Ste. Anne and Onoway Lac Ste. Anne and Roydale	P. Larocque	12	1.2 1	12 " 14 days to June	144 02
Lac Ste. Anne and Stoney Plains do do do do do do do do do do do do do d		44 48 38	2 2 3	14, '08) 4 " (to July 31, '08) 7 " (to Feb. 28 '09) 1 " (from "	77 26 319 44 609 84 66 67
Lac St. Vincent and St. Paul de Metis		12	1	1 " 6 dys. to May 6,	
do do		12	2	'08 11 a 25 dys. from May	12 85
Lamont and Railway Station	R. J. Torrie	225 yds.	14	10 " 12 dys. to Feb.	234 28
do do	11	125 yds.	14	12, '09 1 16 ds. from Feb.	349 80
Lamont and Saddle Lake	S. A. Hanson	60	2	9 " (to Dec. 31, '08)	26 11 790 00
do do Lamont and Skaro. L'Amoureux and Sturgeonville London ville and Vermilion.	K. Skaro R. Field O. O. Whitson	62 12 9 30		3 " (from ") 12 "	258 25 94 00 100 00
Lanuke and PozervilleLarkspur and Ross Creek		5 8	1 1	12 "	113 04 65 00
Lavoy and Railway Station Lea Park and Tring	G. D. Bigham	150 yds.	14 1	12 "	29 13 219 00
Leduc and Railway Station		1 8	12	16, '08 2 " 7 dys. to June	30 00
do do		8	24	7. 08 9 1 23 dys. from June	29 23
Leeshore and Skaro	J. Kosnir	7	1	7, '08 11 " from May 1, '08	254 52 59 58
do do		33 35	1	10 dys. to Feb. 10, 09 1 18 ds. from Feb.	89 15
Lewisville and Ringwall		9	1	10, '09	40 15 33 33
Lawisville and Wetaskiwin	f H Marde	17 17	3		150 00 450 00
do do Lloydminster and Stainsleigh	G. Goodfellow	S5	1	2 " 14 dys. to June 14, '08	
do do		91	1	9 " 16 ds. from June	221 49 913 04
Lloydminster and Streamstown do do	F. Weir	13 13	1 2	14, '08 6 n to Sept. 30, '08 6 n from Sept. 30, '08	50 00

APPENDIX B-Continued.

Name of Route.	Name of Contractor.	Distance in Miles.	No. of Trips per Week.		Period.	Amount.
						\$ cts.
Looma Vieta and Stratheona	I Moffet	40	1	HA dave	to May 21, '08	13 46
Looma Vista and Strathcona Lorraine and point on Ingleton &				l'i days	to Diay 21, 00	
Talbot Route	F. Maxson D. E. Wells	2 2	$\frac{2}{2}$	6 mon	ths to Sept. 30, '08 to Feb. 28, '09	19 50 16 25
do do		$\overline{2}$	4	1 "	from Feb. 28, '09	6 50
Lundemo and New Sarepta	C. H. Hansen	8	1	1 "	9 dys. to July 14, '08	5 33
						0.00
Magnolia and Wabamun	E. Thomas	27	1	3 11	8 dys. to Feb. 8, '09	82 50
Manfred and Point on the Ferry						
Point and Ponoka Mail Route	C. Nixon	20	2	12 "		320 00 97 00
Point and Ponoka Mail Route Manly and Stoney Plain Mannville and Myrnamo	P. J. Melnyk	24	i	5 "	6 dys. to Jan. 6,	
	J. E. Williams	24	1	2 "	709 25 ds. from Jan.	78 00
					6 '09	58 33
Mannville and Orbindale			1 1	10 "	to Jan. 31, '09 from Jan. 31, '09	191 67 44 17
do do	J. E. Williams.	200 vds.	. 12	12 "		313 00
Marshall and Rivercourse	T. Watt	1S	1	9 "	25 dys. to Jan. 25, '09	163 89
do do	H. B. Sellers	18	1	2 "	6 dys. from Jan. 25, '09	95 91
Marwayne and Tring	D. McDougall	6	1	10 "	from June 1, '08	35 21 54 16
Maughan and Vermilion	K. A. Maughan.	15	1	12 11		180 00 40 00
Mewassin and Stoney Plain	H. H. Akins	7 24	$\frac{1}{2}$	12 "	from Mar. 1, '09 to Jan. 31, '09	41 66
Mewassin and Tomanawk	M. McDonald	52	1	10 "	to Jan. 31, '09	250 00
do do Millet and O'Mara	E. O'Mara	36 12	1 1	6 1	from Jan. 31, '09 19 ds from Sept.	65 67
		nen foot	10	12 "	19 ds from Sept. 12, '08	55 16 112 68
Millet and Railway Station	S. M. Stromsen.	10	1	12 "		100 00
			. 6 & 12	12 "	and extra trips	154 43 156 00
Morinville and Rivière Qui Barre	G. F. Flynn	102	3	1 "	(to June 30, '08).	23 21
Morinville and Railway Station. Morinville and Rivière Qui Barre. do do do Morningside and Railway Station. Mosside and Wild Horse Mundare and Railway Station.	E. E. Flynn	10 1990 vds	$\frac{3}{12}$	11 "	from " .	208 92 140 85
Mosside and Wild Horse	W. R. Davidson.	15	1	12 "		87 50
Mundare and Railway Station	J. S. McCallum.	200 yds.	. 14	12 "	• • • • • • • • • • • • • • • • • • • •	116 64
Notre Dame de Savoie and Red						
Willow Notre Dame de Savoie and Red	H. S. Foreman.	17	2	9 11	(to Dec. 31, '08).	217 50
Willow	O. W. Stubbs	17	2	3 11	from " .	72 50
Notre Dame de Savoie and Tinche- bray	E. Frev	12	1	12 "		130 00
Noyes Crossing and Villeneuve	D. E. Noyes	14	1	12 "		40 00
			1			
Odin and Rosenroll	C. J. Pehrsson	9	1	4 "	and 17 days to	39 56
do do	do	9	2	7 "		
Ohaton and Railway Station	A. W. Elliott	180 vds	. 12	12 "	Aug. 18, '08	122 42 62 60
		1				
Pakan and Pine Creek	I. Bibby	16	1	12 "		152 00
Peace River Crossing and Spirit River	tì		m'hly.	12 "		480 00
Abivet	W. English	(.)	m my.	11 411		100 00

APPENDIX B-Continued.

DETAIL of all payments for Mail Transportation in Edmonton Postal Division, &c.—Continued.

Name of Route.	Name of Contractor.	Distance in Miles.	No. of Trips per Week.	Period.	Amount.
Pembina and Sunniebend. Pokehasset and Telfordville. Ponoka and Railway Station Ponoka and Usona. Prague and Wavy Lake. Provost and Rosenheim. Provost and Stainsleigh.	I. J. Golden	$\begin{bmatrix} 11 \\ 8 \\ 16 \\ 9 \\ 11 \\ 8 \end{bmatrix}$	1 1 1	9 mos. (from July 1, '08) 7 " (from Sept. 1, '08) 12 " 12 " 17 days (from Mar. 15, '09) 12 months.	\$ cts. 60 00 43 75 406 80 100 00 78 00 2 36 125 00
Ranfurly and Railway Station Red Deer and Railway Station Red Willow and Stettler	A. W. McCul-	150 yds. 16	14 26 2	12 "	233 00 508 50
Red Willow and Wessington	B. W. Averill	9	1	6 and 27 days to	364 00
do do	do	9	2	Oct. 27, '08 5 and 4 days from	59 63 88 73
Rich Valley and Sion	E. Carlin	13	1	Oct. 27, '08 3 " and 20 days to July 20, '08	30 43
Rimbey and Springdale		18	2	1 " and 3 days to May 3, '08	27 19
Rimbey and Wittenburg	E. T. Dahl G. F. Flynn W. E. Jeffery T. R. Jeyne	12 21 20 43	$\begin{array}{c} 1\\2\\1\\3\end{array}$	12 " (30 May 31, '08). 17 days (from Mar. 15, '09) 3 mos. and 6 days to	75 00 65 00 11 80
	L. B. Selthon	43	3	July 6, '08 8 " and 25 days from	179 49
Rosenroll and Railway Station		2 2	6 12	July 6, '08 22 days to April 22, '08 11 months and 8 dys. from	499 15 7 60
Rosenthal and Stoney Plain Roth and Strome Ryley and Vegreville	H. Schlitt C. Roth	5½ 15 26	1 1 1 2	April 22, '08 2 " (to May 31, '08) 12 " (from Nov. 1, '08)	235 20 8 33 130 00 170 00
St. Albert and Railway Station St. Albert and Villeneuve do do St. Edouard and St. Paul de Metis. St. Paul de Metis and Vermilion	H. Marois Mary Marois N. Durand	15 15 7 50	6 2 2 1 1	12 " (to Sept. 30, '08). 8 " from " (5 days (from Mar. 15, 09)) 5 months and 24 days to Feb. 28, '09	312 00 100 90 150 00 3 78 168 65
do Saddle Lake and St. Paul de Metis.		71 20	1 1	1 " (from Feb. 28, '09) 3 " and 14 days to	43 33
Saron and Mail Catching Post Seba and Wabamun. Sedgewick and Railway Station Shandro and Whitford. Spilsted and Tofield. do do do Spruce Grove and Railway Station. Spruce Grove Centre and C.N.	J. Arkenberg C. P. Purvis A. Shandro A. Mickleburgh C. Spilsted C. W. Johnson D. Brox	20 100 yds. 8 10 10 10	1 1 1 1 6	July 14, '08 7 " (to Oct. 31, '08) 12 " 12 " 19 " (to Dec. 31, '08). 1 " (to Jan. 31, '09). 2 " from " 12 "	44 93 50 00 145 83 180 00 100 00 75 00 18 75 30 00 312 00
Railway Station Stettler and Railway Station Stone's Corners and Telfordville Stoney Plain and Railway Station. Strathcona and Street Letter Boxes. Strome and Railway Stn. (C.P.R.) 24—A13	J. Metcalfe J. N. Tice A. I. Stone G. Zucht T. E. McLean E. Dennis	91/2 400 ft. 5 150 yds.	6 12 1 6 13 12	12 "	78 00 313 00 30 00 175 00 400 00 120 00

APPENDIX B-Continued.

Detail of all payments for Mail Transportation in Edmonton Postal Division, &c.—Concluded.

Name of Route.	Name of Contractor.	Distance in Miles.	No. of Trips per Week.	Period.	Amount.
Tees and Railway Station	T. W. Fry C. Blackwood	10 8	12 1 1	12 months	\$ cts. 100 00 50 00 60 00 1 92
Valley City and C.P.R. Mail Catchching Post Vegreville and Railway Station Vermilion and Railway Station Wavy Lake and Woodglen Westerose and Wetaskiwin do do do	W. Clements M. A. Brimacombe G. A. Dahlberg. J. A. McRae		6 14 14 1 1 1 2		18 25 365 00 438 00 100 00 75 00 400 00
Wetaskiwin and Railway Station		28	38	7 Total	495 50

APPENDIX B—Continued.

CALGARY POSTAL DIVISION.

Detail of all payments for Mail Transportation in Calgary Postal Division, made within the Fiscal Year ended March 31, 1909.

Contractor.					1		
Alivarie and Railway Station W. Downie 1	Name of Route.	of	Distance in Miles.	No. of Trips per Week.	Perio	d.	Amount
Alix and Trenville	Airdrie and Railway Station	W. Downie	1	12	12 months		\$ ets. 250 40
Arrowwood and Gleichen. G. C. House. 16	Albion Ridge and Rocky Coulee Aldersyde and Railway Station	W. B. Way	200 Jus.	18	12 "		145 00 85 41 166 33
Banff and Bankhead	Arrowwood and Gleichen	G. C. House H. S. Tebbutt W. M. Merrill	$ \begin{array}{c} 16 \\ 12\frac{1}{2} \\ 5 \end{array} $	1 1	1 " from 4 " to J:	Mar. 1, '09 aly 31, '08.	15 07 41 66 33 33 57 80
Banff and Bankhead. Brewster Bros. 5½ 14 8 to Nov. 30, '08 200 0 0 0 0 0 0 0 0	Baker and Railway Station	G. A. Passmore.	20 yds.	12			
Banff and Bankhead. Brewster Bros. 5\frac{1}{2}	do do	F. E. Murphy	20 yds.	12	5 " and	11 days	
Bankhead and Railway Station A. B. Milligan 2½ 14 4 from Dec. 1, '08 121 0 do	Banff and Railway Station	A. S. Marsh	1	14	8 11 to N	ov. 30, '08. une 3 0, '08.	200 00 83 39
Bassano and Fieldholme Geo. S. Field 30 1 12 " 250 9 1 28 " 78 0 0 1 12 12 " 78 0 <td>Bankhead and Railway Station</td> <td>A. B. Milligan.</td> <td>$2\frac{1}{2}$</td> <td>14</td> <td>4 " from</td> <td>Dec. 1, '08</td> <td>333 75 121 00 40 00</td>	Bankhead and Railway Station	A. B. Milligan.	$2\frac{1}{2}$	14	4 " from	Dec. 1, '08	333 75 121 00 40 00
Beaver and Railway Station. A. Wilkinson. 4 12 12 12 13 14 15 160 160 160 160 17 17 18 17 18 18 18 18	do do Bassano and Fieldholme	A.A. MacGregor Geo. S. Field	30	1	8 " from 12 "		80 00 250 00
Calgary and Stettler	Beaver and Railway Station	A. Wilkinson C. Newland	94	12 1	$\begin{bmatrix} 12 & 11 & \dots \\ 4 & 11 & \text{to D} \end{bmatrix}$	ec. 31, '09.	60 00 25 00
Blairmore and Railway Station	Bergen and Westward Ho	C. Newland	$11\frac{1}{2}$	1	$\begin{bmatrix} 3 & {}_{11} & \text{from} \\ 5 & {}_{11} & \text{to } A \end{bmatrix}$	ug. 31, '08.	$ \begin{array}{r} 31 \ 25 \\ 31 \ 25 \\ 6 \ 00 \end{array} $
Blairmore and Railway Station	do do	A. Harrison			2 " 11 mos. and 1	days from	
Blayney and Elinor.	Blayney and Claresholm	J. Warnock	24	2	12 " 8 " Aug	. 1, '08	100 00 294 66
Bowden and Railway Station	Blayney and Elinor	do . Archibald	15 15	1	.12		25 00 174 20 130 00
do	Bowden and Railway Station Bowell and Catch Post	E. A. Shenfield. F. C. Woollson	100 yds. 300 yds.	24	12 "		247 27 91 25
Bowville aud Optic	do do Bow Island and Catch Post	U. M. Paulson B. W. White J. W. Hopkins	27 33 1	2 7	5 " from	1	247 91 91 25
Brant and High River W. B. Parkér 23 3 12 1 10 10 10 10 10 10	Bowville aud Optic	C. Burns E. Hearn	9 16	1 1	7 n from	n Sept. 1,'08 n Aug. 1,'08.	58 33 93 33
Brooks Station and Railway Station W. T. P. Eyres 20	Brant and High River	W. B. Parkér	23	3	12 " 11 " and	16 dys. from	511 09
do W. J. Ball				1	3 mos. and 10	days from	
	Burdett and Catch Post	J. F. Hamilton	250 yds.	6	12 "		156 50 78 25 78 00
from Aug. 15, '08 156 8	Calgary and Freshfield	J. H. Johnson	17	1			

APPENDIX B—Continued.

Name of Ronte.	Name of Contractor.	Distance in Miles.	No. of Trips per Week.	E	Period.	Amount.
Calgary and Jumping Pond	R. Gillespie M. Gainor W. P. Duck W. E. Simons M. Gainor M. Gainor	$ \begin{array}{c} 12\\28\\30\\10\\16\\10\\3\frac{1}{4}\\2 \end{array} $	$\begin{bmatrix} 1 & 2 \\ 2, 1 & 78 \\ 2 & 2 \\ 1 & 2 & 2 \\ 12-6 & 6 \end{bmatrix}$	12 months 12 " 12 " 7 " (t 12 " 12 " 12 " 12 "	o Jan. 15, '09 o Oct. 31, '08) rom July 1, '08)	\$ cts. 6 43 509 11 675 84 2,437 80 116 66 315 07 668 85 391 25 58 50
Calgary and Sub-office No. 5 Calgary and Sub-office No. 6 Canmore and Railway Station Carbon and Didsbury Cardston and Mountain View	J. Carroll	$\begin{array}{c} 1\frac{1}{2} \\ 171 \\ 108\frac{1}{2} \\ 69 \end{array}$	$\begin{vmatrix} 6 \\ 14 \\ 2 & 1 \end{vmatrix}$	112 "	rom July 1, '08) rom Feb. 1, '09) rom July 1, '08) to 16 days (from June 15, '08)	365 00
Cardston and Railway Station Cardston and St. Mary's Hill Cardston and Taylorville Carmangay and Cleverville Carmangay and Little Bow Carmangay and Stavely Caroline and Raven	W. O. Lee A. S. Neilson C. W. Carman	18 10 5 25 12	12 2 2 2 1 3 1	12 " . Special tr 12 month 5 " (t	ipsto Nov. 30, '08).	472 68 62 40 220 00 86 66 13 00
Carstairs and Cremona	J. A. Heal. A. R. Shantz	$ \begin{array}{c} 20 \\ 11\frac{1}{2} \\ 12 \\ 20 \\ 20 \\ 71 \end{array} $	2 2 1 24 2 2 2	3 " (1	t 17 days (from Aug. 15, '08) (from May 1, '08) (from May 1, '08) (from May 1, '08) (from Dec. 31, '08	104 00 99 00
Carstairs and Sterlingville do do Caseleyville and Talbot Cayley and Railway Station. Cheadle and Railway Station Chimney Rock and Lyndon. Claresholm and Lyndon. Claresholm and Meadow Creek. Claresholm and New Oxley Claresholm and Railway Station. Cleverville and Elinor.	G. W. Wickens. F. Belwer F. B. Axtell W. A. Lyndon. J. J. Duck. F. Elliott & Co. S. Simpson.	500 yds. 100 yds. 15 15 12 5 133 yds.	12 6 1 1 2 2 24	12 " . 12 " (1 12 " . 12 " . 12 " .	from July 1, '08)	184 56 120 00
	800000			-	22 days (to Jan. 22, '09)	52 77
do do Cleverville and Thigh Hill. Coal Creek and Fernie. Coaldale and Catching Post. do do Cochrane and Dog Pound.	G. H. Mark G. H. Mark H. J. Johnson J. W. Burnside. C. H. Seitters	22 8 5 500 ft. 500 ft.	1 6 6 6	3	2 9 days (from Jan. 22, '09) to June 30, '08). to Aug. 31, '08). from Aug. 31, '08)	16 25 310 00 32 75
do do Cochrane and Lochend	A. R. McKay. W. Tempany J. K. Laidlaw	22 22 15	1 1 1	9 11 (1	to June 30, '08). from June 30, '08) z 22 days (to	
	A. Knight	i	1		Sept. 22, '08). 8 days (from Sept. 22, '08)	74 60
Cochrane and Railway Station Coleridge and Catch Post	R. McEwen	1 1 8	14 6	12 " &	24 days (from May 8, '08)	250 00
Coleman and Railway Station Content and Trenville Coutts and Railway Station. Cowley and Railway Station. Craig and Markerville. Craig and New Hill	C. P. Willimot. A. J. Creighton. H. Tennant. D. R. McIvor. J. O. Johnson. J. E. Falk	250 yds. 18 18 100 yds. 8 6	1	12 " . 12 " . 12 " .	From Aug. 1, '08'	360 00 100 00 37 60 219 00 48 95

APPENDIX B—Continued.

	ac.—007	winneu.			
Name of Route.	Name of Contractor.	Distance in Miles.	No.of Trips per Week.	Period.	Amount.
Crossfield and Railway Station Crossfield and Railway Station Crossfield and Sampsonton Crossfield and Sampsonton	G. C. Beattie G. C. Beattie G. Jackson W. H. Crawford Jas. Miller J. A. Sutherland A.L.W.Sampson W. J. Van F. J. Palmer A. Good D. F. Hughes. A. J. Creighton J. Flaig	175 1 1 6 200 ft. 28 150 yds. 12	1 14 6		8 cts. 3,000 00 350 00 89 75 4 16 156 50 238 18 249 96 130 00- 62 50 62 50 75 00 50 00 16 66 106 00 65 00
De Winton and Gladys	H. McNeilldo H. Metcalfe R. Brown D. S. Shautz J. P. McBeath. F. W. Collins	1	2 22 24 1 1 1	5 " (to Aug. 31, '08). 7 " from " 9 " 15 days fr. June 16, '68 12 months. 12 " 17 " 17 days fr. Aug. 15 " 17 " 17 days fr. Aug. 15 " 17 " from May 1, '08.	255 85 338 38 208 00 438 20 500 00 31 38 350 00 68 75
Elko and Railway Station Elkmouth and Railway Station Elkwater and Irvine Elk Prairie and Michel do Clore and Lakeview Erickson and Catch Post Eveline and Stand Off Exshaw and Railway Station Fernie and G. N. Railway Station field and Railway Station	E. B. Holbrook. F. Roo. M. McInnes. W. J. Harris. T. Paterson. W. Weaver. W. Edwards. M. McLeod T. J. Turner. H. E. Sibbald H. J. Johnson do C. Wyckoff.	200 yds. 25 100 yds. 23 13 6 200 yds. 10 12 200 yds.	12 16 11 11 11 16 14 66 14 28	4 (to July 31, '08) 12 10 from June 1, '08 12 18 days to April 18, '08 11 month 12 days from April 18, '08 7 12 12 12 12 12 12 12 12 12 12 13 14 15 16 17 18 19 19 10 11 12 12 12 13 14 15 16 17 17 18 19 19 10 11 12 12 13 14 15 16 17 17 18 19 10 10 11 12 12 13 14 15 16 17 17 18 19 19 10 10 11 11 12 13 14 15 16 17 17 18 19 10 10 10 11 11 12 13 14 15 15 16 17 17 18 19 19 10 10 10 11 12 13 14 15 15 16 17 17 18 18 19 19 10 10 10 11 12 13 14 15 15 16 17 18 18 19 19 10	34 00 200 00 166 66 52 00 245 68 7 71 95 05 30 33 78 00 150 00 225 00 233 24 154 67
Fort Steele and Fort Steele Jct Frank and Hillcrest Mines Frank and Lille Frank and Railway Station Gateway B.C. and Gateway Mont Ghost Pine Creek and Three Hills. Glady's and Mossleigh Gleichen and Railway Station Gleichen and Railway Station Gleichen and Rosebud Creek Glenbow and Catch Post	A. Doyle. C. P. Hill. West Canadian Collieries Ltd. A. V. Lang. A. J. Joule do H. Evans. R. W. Runk. J. Kidd. A. R. Yates. F. C. Vigar.	5 5 1 100 yds. 23 28 28 35 8	3 12 2 & 1 1 1 28 1	12 "	350 00 200 00 175 00 78 00 60 00 249 99 260 00 296 66 564 98 450 00

APPENDIX B—Continued.

&c.—Continuea.								
Name of Route.	Name of Contractor.	Distance in Miles.	No. of Trips per Week.		Period.	Amount.		
Golden and Railway Station. do do do do Gopher Head and Lowden Lake Graburn and Walsh. do do Granum and Holding. Granum and Railway Station. do do Granum and Monarch. Granum and Round Up Grassy Lake and Railway Station. Grassy Lake and Railway Station. Gros Ventre and Medicine Hat	do J. Ellwood. C. Briggs. C. L. Schultz. W. J. Holding. R. Laughton. P. A. Smith D. M. Ross. A. Russell R. Baird H. A. Driggs. L. A. H. Rossa.	400 yds. 400 yds. 25 21 21 8 100 yds.	14 (21) 14 1 1 1 1 1 1 24 24 22 1 1 2 6 6 6 1 1		ths 13 days (to June 13,'08) 7 days (to Dec. 31,'08). (from Dec. 1,'08) (from Dec. 1,'08) (to April 30,'08). from do (from July 1,'08), (to June 30, '08). from do 20 days (from Feb. 20,'09) 20 days (to Feb. 20,'09). (to June 30,'08). (from July 1,'08)	\$ cts. 45 74 184 52 56 25 85 00 12 50 25 00 56 25 78 00 235 00 44 62 102 22 288 50 15 00 93 75 146 50		
Hanbury and Catch Post. Haneyville and Ingleton. do do do Hearnleigh and Hicksbury. Highland Ranch and Trochu. High River and Pekisko. High River and Railway Station. High River and Tongue Creek. Hill End and Innisfail. Hosmer and Railway Station Hunterville and Neapolis. Huxley and Innisfail. Huxley and Innisfail.	E. R. Haney do J. Weber E. Hearn J. M. Halkett E. R. Baker J. Limoges. W. M. McIntosh E. Longhurst R. W. Rogers S. B. Wagner E. Ward	100 yds. 25 25 25 27 30 12 500 yds. 14 44 8	12 1 2 2 1 1 1 1 24 1 2 14 1 2 14 1	12 " 4 " 5 " 7 " 12 " 12 " 12 " 12 " 12 " 12 " 12	(to July 31, '08) (to Dec. 31, '08) from do (to July 31, '08) (from Sept. 1, '08) (from Aug. 1, '08) (from Aug. 1, '08) (from May 1, '08)	146 00 100 00 466 66		
Innisfail and Markerville. Innisfail and Milnerton Innisfail and Railway Station Iron Springs and Lethbridge. Iron Springs and Sundial Irvine and Catch Post. Irvine and Railway Station do do	H. A. Malcolm. W. D. Vartz R. J. Fraser W. J. Harris H. E. Price	42 18 24 16 334 yds.		12 " 12 " 12 " 12 " 13 " 14 " 14 " 14 " 14 " 14 " 14 " 14	(to July 30, '08) (to June 30, '08) 8 days (to Nov. 8, '08 22 days (from Nov. 8, '08)	63 58		
Jaffray and Railway Station Kananaskis and Catch Post Kimberley and Railway Station	E. Loder W. Clayton	100 yds. 335 yds.	7 12	12 "	23 days (to May 23,'08)	70 00 45 00 31 00		
do do Kingsgate and Railway Station Kitchener and Railway Station Laggan and Railway Station	A. J. Chisholm J. Marshall	200 yds.	7 12	12 " 12 " 12 "	8 days (from May 23,'08)	58 75		
Langdon and Railway Station	R. Cowan	1 5	}	12 "		275 75		

APPENDIX B-Continued.

Name of Route.	Name of Contractor.	Distance in Miles.	No. of Trips per Week.	P	eriod.	Amount.
						\$ cts.
Leo and Lowden Lake	do R.V.M.Stewart. do J. H. Watson. R. J. Baldry. H. Biscoby do J. C. Allison. H. McFarlane.	16 22 546 yds. 546 yds. 8 4 23 23 12 2 ¹ / ₁	1 1 26&12 20&18 2 7 1 2 2 2 14	6 " fr 9 " (t 3 " fr 2 " fr 12 " 3 " '(t 9 " fr 12 " 8 " fr	o Sept. 30, '08 om do o Dec. 31, '08) om " om Feb. 1, '09 o June 30, 'c8 om "	130 00 162 50 721 99 240 67 25 56 225 00 47 00 282 08 260 00 34 00 255 50
McLeod and Lethbridge	J. Orr W. J. Davis J. M. Bratton G. Pearson A. Mercer H. Troyer H. Berry B. Hunford	18^{8} 18 28	3 38 1 1 12 2 2 2 12	12 months 12 n le 12 n 12 n 12 n 14 n (t 4 n (t 7 n fr 1 n an	ips	3 00 125 00 611 77 435 00 200 00 469 50 17 33 122 50 408 33
do do	do	$\frac{1}{2}$	6	10 " ai	May 24, '08 nd 7 days from May 24, '08	23 14 66 43
Mayook and Catch Post	R. B. Benedict. W. L. Fischer. W. J. McLean.	2 17½ §	7 2 42	12 " 12 " 12 "		25 00 200 00 602 25
Boxes		3	7			200 00
Midnapore and Railway Station Milk River and Railway Station Minott and Taber Monarch and Rocky Coulee	S. W. Shaw O. Fitzmaurice T. Irvine	100 yds.	14 24 6 6 1	12 " fr 12 " ar	om Aug. 1, '08.'	170 97 125 19 52 00 1 00
do do	D. M. Ross	7	1	1 " ar	Dec. 31, '08) nd 20 days (to	18 18
Morley and Railway Station Morrissey and Railway Station	G. K. Leeson J. Illingworth	100 yds.	14 14	12 " ar	Feb. 20, '09),	11 92 180 00
do do	do	1	7	9 " ar	June 6, '08) nd 24 days from	32 21
Mountain Mill and Pincher Creek	A. Scobie F. W. Doubt	10 10	2 2	3 11 (t	June 6, ⁵ 08 to June 30, ⁵ 08).	71 39 52 00
	P. J. McIlquhan N. T. Hagen,			Special tr	ss fines	153 50 4 00
		J	1	3 mos. ar	Dec. 15, '08	29 62
Moyie and Railway Station Murray Valley and Olds	lO. F. Desaulnier J. Phillips	510 yds. 9½	14	12		275 00 100 00
Namaka and Catch Post	M. Brown	200 ft.	6		nd 16 days from June 15, '08)	24 90
Nanton and Railway Station	C. H. Marshall	135 yds. 24	24	12 "		276 92 327 26
Nanton and Willows. New Dayton and Railway Station.	D. S. McIntosh. L. B. Duncan			7 n an	nd 17 days from Aug. 15, '08)	29 40

APPENDIX B—Continued.

Name of Route,	Name of Contractor.	Distance in Miles.	No. of Trips per Week.		Period.	Amount.
Okotoks and Railway Station Olds and Mound Olds and Railway Station	L. W. Fifield J. W. Silver-	55 ¹		12 "	ths	\$ ets. 626 00 400 00
d c do	J. A. Bush	5813	26 26	9 11	(to June 30, '08). from -	84 50 254 50
Palliser and Railway Station Parkland and Catch Post Passburg and Catch Post. Penhold and Pine Lake Penhold and Railway Station do do Pincher Creek and Railway Station Pincher Creek and Twin Butte	W. D. Sharman. W. Kerr	600 yds.	14 12 6 2 12 24 14 1	12 " 12 " 10 " 12 " 4 " 8 " 12 " 1 "	from June 1, '08 (to July 31, '08) (from ") 14 dys. to May 14, '08.	80 00 46 95 65 20 350 00 105 00 249 60 511 00
do do	11	24	2	10 "	17 ds. from May 14, '08.	408 85
Pincher Creek and Yarrow Pincher Station and Ry. Station Pincher Station and Summerview	T. F. Upton J. W. McKnight W. Glass	100 24 100 yds.	12 12	12 " 12 " 12 "		200 00 60 00 123 00
Raven and Stanffer	C. W. Card R. W. Bartlett	$ \begin{array}{c c} 10 \\ 40 \\ 40 \\ 400 \\ 400 \\ 400 \\ 400 \\ 400 \\ 40s. \end{array} $	1 12 1 1 14 14	5 "1 12 "1 3 "1 9 "1 12 "1	(to Aug. 31, '08) (to June 30, '08) (from ")	25 00 360 00 118 75 356 25 125 00 18 25
Sandstone and Catch Post	Cement Co. H. H. Foster. W. H. E. Whiting T. J. Crawford. T. Rogers. E. R. J. Forster A. Peterson. H. E. Kelley W. R. Brand. C. F. Toews J. S. Brandley.	200 ft. 110 yds. 150 yds. 125 yds. 125 yds. 50 yds.	14	12 " 11 12 " 12 " 15 " 16 " 12 " 12 " 12 " 12 " 11 12	(from May 1, '08) (to Oct. 31, '08) (from ") (to Sept. 30, '08) (from ") and arrears	1 00 87 91 127 75 81 66 58 34 30 00 78 00 315 68 52 00 300 00 116 00
Taber and Catch Post The Gap and Catch Post Three Hills and Trochu Valley Tolman and Trochu Triwood and Catch Post	J. W. Fullbrook L. Eckenfelder J. Butruilly	100 yds. 12 13	14 14 2 1 6	12 " 12 " (12 " 8 " 9 "	(from Aug. 1, '08) 16 dys. from June 15, '08	221 66 50 00 200 00 93 33 80
Walsh and Railway Station Waldo and Railway Station do do Wardner and Railway Station Warner and Railway Station	J. Agnew.	750 ft. 750 ft.	14 12 12 14	12 " 3 " 9 " 12 "	(to June 30, '08) (from ")	93 00 18 75 93 75 365 00
	son	18	6	9 "	(to Dec. 31, '08) Less a mount overp'd 1907-08	_
do do	J. A. Jochem	1 8	6	3 "	(from ")	40 00

APPENDIX B—Continued.

Name of Route.	Name of Contractor.	Distance in Miles.	No. of Trips per Week.		Period.	Amount.
						\$ cts.
Wattsburg and Catch Post	J. T. Henniger	200 yds.	14 6 2	1	onths	
Wilmer and Wharf		_	_		'08	46 00
Windermere and Wharf	J. C. Pitts	38	2	5	" 4 days to Oct. 4,	
Wycliffe and Railway Station	F. P. Davis	100 yds.	12	1	" 24 days to May 24, '08	
do do	11	100 yds.	6	10	7 dys. from May 24, '08	
Yahk and Railway Station	S. McCartney	50 yds.	14	12	0	35 00
		To	tal			51,421 09

APPENDIX B-Continued.

VANCOUVER POSTAL DIVISION.

Detail of all payments for Mail Transportation in Vancouver Postal Division, made within the fiscal year ending March 31, 1909.

Name of	Route.	_	Name of Contractor.	Distance in Miles.	No. of Trips per Week.		Period.	Amount.
								\$ cts.
Abbottsford and Ot Abbottsford and Pe	ter	A	B. Norman R. Peardon	$\frac{13_{4}^{1}}{7}$	3 2	12 mon 12 m	ths	391 48 120 00
Abbottsford and Ra	ailway Sta	ation	C. Sumner	100 vds.	12	12 "		156 5)
Abbottsford and St Abbottsford and U	raiton	00	M. E. Straiton	7 51	1 3	3 "	(to June 30, '08).	$ \begin{array}{cccc} 25 & 00 \\ 165 & 00 \end{array} $
Agassiz and Railwa					14	2 "	and 14 days to	100 00
do	do .		do	100 yds.	28	6 ,,	June 14, '08 and 16 days to	12 20
do	do .		do	100 yds.	14	3 ,,	Dec. 31, '08 (from Dec. 31, '08)	65 60 15 00
Ainsworth and Wh	arf		J. Henry	1	12	12 "		180 00
Albert Canyon and Albion and Mail Ca	Railway 8	Station	A. E. Sharpe	200 yds.				60 00 61 00
Alexandria and Ke	rsley		B. C. Express Co	20	2		r season	300 00
Alexis Creek and C	Chezacut		F. C. Copeland	50			ths	125 00
Alexis Creek and C Allen Grove and Pe	entieton .	orks	W. E. Welby	47 15	m'hly.	6 "	(to Nov. 30, '08).	150 00 95 84
Alluvia and Clover	dale		J. A. Wilson	11章 & 13章	2	6 n	(to Sept. 30, '08).	99 03
Anaeonda and Mai	l Cateh Po teh Post	ost	L. A. Smith	165 yds.	12 7	12 "		100 00
Annis and Mail Ca Armstrong and Fai	lkland		T. Ball	25 & 19	2	5 "	(to Aug. 31, '08).	150 00
do Armstrong and Rai	do		do	22 & 19	2	7 "	from 11 .	195 67
Armstrong and Kar Arrowhead and I Landing	seaton S	teamer			as req.	12 "		60 00 208 00
Arrowhead, Railw Steamer Wharf	ay Static	n and		3				
Steamer Wharf Arrow Park and M Ashcroft, Clinton	ail Steam	er	J.B. McGaghran H. Hemingway.	$\frac{1}{50}$ & $\frac{1}{3}$ of yds.	14	12 "	(less fine) (from Dcc. 1, '08)	119 50 13 33
&c			B. C. Express Co	40,80,82, 32, 285, 104, 63, & 90				
Ashcroft and Railw	ay Statio	n	W. H. Kipp	200 yds.	freq.	12 n 2 n	and 13 days to June 13, '08)	24,750 00 36 59
do	do	• . • • •	do	200 yds.	21	6 "	and 17 days to Dec. 31, '08	147 61
do	do	• • • • • •	do	200 yds.	14	3 11	from "	45 00
Balcomo and Sumn Balfour and Wharf Barnet and Railwa Beaton and Cambon	y Station.		J. Peachey H. DePencier	100 yds. 75 yds.		12 " 12 " 12 "		360 00 36 00 50 00
Beaton, Steamer La		j	& Co	7	6	12 "		275 00
gusonBig Creek and Han		T. T. CI.	A. M. Craig	17		12 "		895 00
Big Creek and Han Black Pines and K	ceville		H. E. Church	20 25	fort'ly 1			$125 00 \\ 244 76$
Bon Accord and Ra	ilway Sta	tion	Marie Ravnham	1 1	2	12 "		40 00
Boswell and Wharf		• • • • •	E. Ginol	318	2	12 "		40 00

APPENDIX B-Continued.

ac. — o minuca.							
Name of Route.	Name of Contractor.	Distance in Miles.	No. of Trips per Week.	Period.	Amount.		
Boundary Falls and Mail Catch Post. Bridesville and Camp McKinney Bridesville and Railway Station do do do do Brightwater and Mail Catch Post. Brilliant and Railway Station. Britannia Beach and Wharf. Britoola and Railway Station. Burnaby Lake and Railway Station. do do Burquitlam and New Westminster. Burquitlam and Sapperton Burton and Steamer Landing do do Burton Needles and Fire Valley	W. W. Craig. W. A. Brown. T. R. Hanson. C. Charlton. H. C. Banks. J. Sherbinnin. J. W. Lee A. Gothard. M. S. Woodward do M. Lindguist do A. Nicholas, R. Stevens	150 yds. 2 2 4 3 1 4	6 6	12 months	\$\ \text{cts.}\$ 150 00 100 88 59 00 19 25 40 00 41 67 78 00 25 00 112 50 191 67 8 41 148 53 267 00		
Cahilty's and Kamloops	J. A. Bertois W. J. Farmer R. Frost W. T. Smith C. G. L. Reid Geo. Spence. M. D. Ross. R. Brett A. Martin Harrison & Menten Chilliwack Ferry	50 yds. 12 500 yds. 19 8 11	6 1 1 12 12 12 12 6 1 1 12 12 12 12 12 12 17 1 3 6 6 7 7	12 " from Mar. 1, '09 8 " from Aug. 1, 08 12 " from Oct. 1, '08 9 " from July 1, '08 8 " from Aug. 1 '08 12 "	118 00 50 00 150 00 104 00 400 00		
Chilliwack and Sumas China Creek and Railway Station do Chopaka and Ry. Station, V. V. & E. Clayburn and Railway Station. Clayburn and Straiton. Clayburn and Railway Station. Cloverdale and Clover Valley. Cloverdale and Kensington Prairie. Cloverdale and Railway Station. Columbia Gardens and Ry. Station. Coundary and Wharf. Coquitlam and Railway Station. Coquitlam and Railway Station. Coquitlam and Railway Station. Coutlee and Mamette Lake	T. J. Woods A. Jenkins W. G. Williams. W. E. Paul Bowman Lumber Co J. Rowland.	6 50 yds. 50 yds. 50 yds. 11 12 12 12 12 12 12 12 12 12 12 12 12 1	6 14 & 6	July 3, '08) 12 " 6 " (to Sept. 30, '08). 6 " from " 7 " (to Oct. 31, '08). 12 " 9 " from July 1, '08. 12 " 12 " 6 " from Oct. 1, '08. 17 days from Mar. 15, '09. 12 months 12 "	1,335 33 303 04 50 00 0 58 60 00 94 50 118 19 100 00 122 50 3 75 144 48 100 00 90 00 338 00		
Coutlee and Mamette Lake Coutlee and Railway Station Crawford Bay and Lynchville Steamer Landing Creighton Valley and Lumby Crescent Lodge and Elgin	J. E. Houghton. A. J. Barbe	4 10	2	12 "	78 24 78 00 50 00 80 00		

APPENDIX B-Continued.

Name of Route.	Name of Contracteur.	Distance in Miles,	No. of Trips per week.	Р	eriod.	Amount.
Dead Wood and Greenwood, Deep Creek and Enderby Deer Park and Wharf Delta and Ladner. Denora and Railway Station, Deroche and Mail Catch Post Deroche and Nicomen Dewdney and Hatzic Prairie Dewdney and Mail Catch Post Dog Creek and Gang Ranch Dot and Railway Station Douglas Lake and Quilchena Duck Range and Monte Creek Duthie and Railway Station.	K. Davison. W. Burgh H. J. Ford. M. W. Ludlow C. J. Cooper. T. S. Purdy G. Rouleau J. Barker J. D. Prentice E. Slater. J. B. Greaves A. Allan	$\frac{10}{\frac{1}{8}}$	3 1 1 3 2 12 12 3 2 12 1 3 3 1 2 3 3	12 " 12 " 11 " fre 12 " 12 " 12 " 12 " 11 " fre 12 " 12 " 12 " 1 " fre	om May 1, '08.	\$ c. 150 00 100 00 33 23 125 00 91 67 125 00 133 45 120 00 156 00 120 00 0 08 150 00 93 75 40 00
East Burnaby and New Westminster Station. Edgewood and Steamer Wharf. Eholt and Railway Station. Enderby and Railway Station. Epworth and Railway Station. English Cove and Mail Catch Post. Erie and Railway Station. Ewing's Landing and Wharf.	W. Williams D. R. McElmon H. W. Harvey R. Frost		quired 6 3 12	12 " . 11 " (to 1 " fro 12 ") Feb. 28, '09). om Mar. 1, '09.	100 00 60 00 210 00 60 00 71 50 6 50 234 74 25 00
Falkland and Slahaltkan Ferguson and Trout Lake Fern Ridge and Hazelmere Fern Ridge and B. & V. R. P. O. Fife and Railway Station Fire Valley and Steamer Fort George and Quesnel Fort St. James and Quesnel Fraser Arm and Gilley Ry. Station Fraser Lake and Quesnel Fraser Mills and Railway Station do do Fruitvale and Railway Station	D. Wix D. Dunbar W. H. Page A. G. Hamilton. J. Thompson J. A. Skinner L. Thompson	170	as required 2 3 12 2 100 4 per an'um 6	12 " 8 " 15 16 days fro 12 months 9 " fro 12 " 8 " fro 12 " 3 " (to	days to Mar. 15, '09	35 00 260 00 101 90 14 00 50 00 58 50 420 00 180 00 89 44 900 00 15 00 30 00 75 00
Grand Prairie and Monte Creek Grand Forks, Columbia and Rail-	do F. J. Burns N. McKay J. P. Smith do A. B. Smith	yds.	quired 2 1 2	10 " fro	o May 31, '09) om do days to Feb. 13, '09 April 30, '08) om do	4 33 33 33 140 21 100 00 5 42 119 17 285 00
way Station	niger	$1\frac{3}{4}$ $1\frac{1}{4}$	as reg.			466 37 391 25

APPENDIX B—Continued.

DETAIL of all payments for Mail Transportation in Vancouver Postal Division, &c.—Continued.

Name of Route.	Name of . Contractor.	Distance in Miles.	No. of Trips per Week.	Period.	Amount.
Halls Prairie and Railway Station. Harrison Hot Springs and Railway Station. Harrison River and Railway Stn Harrop and Steamer Wharf Hastings and Vancouver Hatzie and Mail Catch Post	W. E. Welby. J. McDonnell. F. C. Buckless. W. Crebbin. H. McIntosh H. T. Thrift. J. C. Armstrong T. Kilby. E. Harrop W. McGavin J. A. Catherwood M. A. Slack H. T. Thrift.	$1\frac{1}{2}$ 5 150 yds. 400 yds. $3\frac{1}{2}$	$\begin{bmatrix} 2 & 6 & 12 & 12 & 12 & 14 & 6 & 17\frac{1}{2} & x & 10\frac{1}{2} & 14 & 3 & 6 & 6 & 14 & 14 & 14 & 14 & 14 & 14 &$	12 " from Nov. 1, '08 6 " (to Sept. 30, '08 6 " from do 13 days to April 13, '08 7 mos. 6 days to No	33 33 35 593 00 360 00 360 00 40 00
do do Hedley and Princetown. Hilton and Lumby. do do Hope and Railway Station Hope Station and Railway Station Hunterville and Ruby Creek. Huntingdon and Railway Station.	do W. F. Revely W. H. Hollings- worth M. Hine F. J. Boulter P. McPhee W. Simpson H. Hunter	21½ 22 21 21 21 22 40 yds. 134 11½ 2 2	6 6 1 1 6 14 1 2 12	6, 68	. 540 49 . 390 77 2817 00 143 00 . 52 00 . 156 48 . 25 00 . 39 75 . 52 00
Illicillewaet and Railway Station Kamloops and Railway Station do Kamloops and Stump Lake. Kaslo and Railway Station Kaslo and Lardo Steamer Wharf. Kaslo and Steamer Wharf. Keefers and Railway Station Kelowna and Okanagan Mission	J. T. Noble. J. B. Manson. T. D. Costley. P. McGregor do do Jas. Hannah	1	14 14&28 28 1 1 2&15 14 2 summer, 1	3 " (to June 30, '08 9 " from " 12 " 76 trips 12 months 12 "	87 23 777 75 624 00 19 00 94 20 159 50
do do Keiowna and Vernon Kelowna and Wharf	E. R. Bailey W. E. Welby G. Kirby S. Bell W. C. E. Koch C. W. Busk G. Noyes A. Rondpré	40 100 yds. 35 75 yds. 50 yds. 25 yds. 300 yds. 100 yds. 50 yds.	winter se mi wk'ly S.w'ly W. 3 12 3 12 6 6 6 3	6 ii (to Sept. 30, '08	50 00 990 00 228 50 940 00 156 48 13 33 1 00 60 00 8) 22 92
Ladner and Mail Steamer	A. DeR. Taylor.	250 yds.	12 & 6	11 " 22 days (broke period)	

APPENDIX B—Continued.

Name of Route.	Name of Contractor.	Distance in Miles.	No. of Trips per Week.		Period.	Amount.
Ladner and Port Guichon Langley and Langley Prairie Langley and Railway Station Lardo and Railway Station Lardo and Wharf Lillooet and Lytton Lillooet and Pemberton Meadows do Lindell and Sardis Little Fort and Louis Creek Lower Nicola and Railway Station Lulu Island and Steveston Lumby and Mabel Lake Lumby and Vernon Lynn Creek and North Vancouver Lytton and Railway Station.	A. F. McCrimmon. J. Taylor. C. McDonald do P. Rebagliati F. Sam. C. A. Hartzell. P. Larson. T. P. Howard. N. Woodward. J. P. Bowditch. C. A. Sigalet. J. Genier. A. Sugden. B. Brophy.	63 34 200 yds. 200 yds. 47 75 75 12 27 2 1 16 16 4 4 4	semi- wk'ly 1 fort'ly 6 6 1 3 6 14	12 " 12 " 12 " 12 " 12 " 12 " 12 " 12 "	19 days (to July 19, '08)	\$ cts. 23 60 250 00 438 20 62 80 62 80 599 48 50 00 526 30 145 00 200 00 234 75 60 00 166 00 250 00 300 00 179 00
McGuigan and Railway Station Majuba Hill and Sardis Malakwa and Mail Catch Post do do Mara and Railway Station Matsqui and Mail Catch Post Merritt and Railway Station Merritt and Voght Valley do do Middlesboro and Railway Station Midway and C. P. Railway Station. Midway & V. V. & E. Railway Stn. Milside and Railway Station Milside and Railway Station Milside and Railway Station Mission City and Mount Lehman	C. B. Armstrong C. M. Newkirk. L. Thompson A.H. Carrington C. Bubar. J. McDonell J. P. H. Proum	28 28 28 3 3 4 21	7 7 6 12 6 1 1 6 12	3 " 12 " 14 " 8 " 12 " 12 " 16 " 12 " 112 " 112 " 112 " 112 " 112 " 112 " 112 " 113 " " 112 " 113 " " 112 " 113 " " 113 " " 113 " " 114 " 115 "	(from Jan. 1, '09) (to July 31, '08) from " (to Sept. 30, '08). from " (to June 30, '08).	19 00 144 00 33 33 100 00 75 00 40 00 108 68 201 50 201 50 234 76 180 00 78 25 15 00
Mission City and Mount Lehman do do Mission City and Railway Station Monte Creek and Railway Station Myncaster and Railway Station do do Myncaster and Rock Creek	J. Israel. Jas. Plumeridge W. Plumm. A. B. Sowter J. H. Methot	100 yds. 135 yds. 100 yds.	15 6 6	12 " 12 " 9 " 2 "	to from "	57 50 172 50 185 61 200 00 63 00 15 25 392 50
Nakusp and Railway Station and Wharf	F. W. Jordan J. S. Gillespie L. S. Payne Nelson Freighting and Transfer Co	yds. 200 yds. 2	3, 14	12 "		150 00 50 00 78 00
Nelson and N. & Ft. S. Railway Stn. Nelson and Street Letter Boxes Nelson and Wharf New Denver and Wharf New Westminister and B.C. Elect. Railway	J. Delaney	$\begin{array}{c c} 1, \frac{\pi}{4} \\ 4\frac{1}{2}, 1 \\ \frac{1}{2} \end{array}$	15	12 "	and 20 days (to Jan. 20, '09) and 9 days (to Dec. 9, '08)	344 30 443 24 292 00 140 60

APPENDIX B-Continued.

DETAIL of all payments for Mail Transportation in Vancouver Postal Division, &c.—Continued.

Name of Route.	Name of Contractor.	Distance in Miles.	No. of Trips per week.		Period.	Amount.
						\$ ets.
New Westminster and B.C. Elect. Railway	Alex. Rae	1	18	3 mo	s. and 22 days(from Dec. 9, '08)	87 30
New Westminster and C. P. Railway Station	F. E. Cameron	1	14	12 "	(less fine)	228 16
way Station New Westminster and N. W. & S. Railway Station New Westminster and Strawberry	do	1	24	12 "		452 66
Hill	J. C. McClel- land	6	2	12 "		125 00
New Westminster and Street Letter Boxes	Alex. Rae	51	6 3	12		399 27
New Westminster and Timberland do do	J. Jamieson	$\frac{4\frac{1}{2}}{4\frac{1}{2}}$	2 2	2 10		94 00 12 50 62 50
New Westminster and Queens- borough Nicola and Princeton. Nicola and Railway Station. Nicola and Stump Lake. Nicomekl and Railway Station. do do	J. Crane M. P. Stewart.	2 72 1 31 65 yds. 65 yds.	6 1 6 1 12 12	4 11 12 11 12 11 12 11 9 11 2 11	(to Dec. 31, '08). and 15 days (to	52 16 850 00 234 00 600 00 45 00
North Bend and Railway Station Notch Hill and Railway Station	E.B. Richardson	200 vds.	14 7	12 "	1 00 1	12 17 80 00
do do	do	100 yds.	14	5 11	and 2 days (from	
North Bonaparte and 76 Mile House	J. F. Pressey	23	1	3 11	Oct. 29, '08) (from Jan. 1, '09)	42 12 56 25
Okanagan and Vernon Okanagan Centre and Whaif do do do	J. D. Kearns J. N. Eakins	300 yds.	2 3 6 3	12 " 1 " 6 " 5 "	(to April 30, '08). (to Oct. 31, '08).	80 00 5 00 57 30 25 00
Okanagan Landing and Railway Station Okanagan Mission and Wharfdo do do 150 Mile House and Williams Lake Oyama and Main Post Road	P. R. Finlayson. J. H. Baillie R. Ridley H. Boening H. H. Irvine	300 yds. 200 yds. 200 yds. 5	6 1 1 2 6	12 3 6 12 4	from and 16 days (from	100 00 3 50 6 50 104 00
Patterson and Railway Station Paulson and Mail Catch Post Paxton Valley and Main Post Road Peachland and Westbank Peachland and Wharf	N. S. Marshall.	50 yds. 50 yds. 8 10	14 12 2 1	12 11 12 11 8 11 4 11		29 25 39 06 50 00 104 00 21 67
Penticton and Oroville Wash	gald W. B. Hine	200 yds. 52	6, 12	12 12	(less portion paid	72 71 1,259 53
Penticton and Wharf	W. E. Welby W. E. Welby P. M. Schonberg D. J. McDonald M. McIntyre C. J. Piper C. V. Gagnon H. Plommer A. G. Johnston.	400 yds. 15 200 yds. 25 yds. 40 yds. 100 yds.	3 14 6	12 m 12 m 12 m 12 m 12 m 12 m 12 m 12 m	(from Dec. 1, '08) (to April 30, '08)	397 00 63 33 30 00 297 36 266 05 78 24 2 08 25 00 140 00

APPENDIX B-Continued.

	ac.—007	u in ueu.				
. Name of Route.	Name of Contractor.	Distance in Miles.	No. of Trips per Week.		Period.	Amount.
Port Haney and Railway Station. Port Haney and Webster's Corners Port Kells and Railway Station Port Moody and Mail Catch Post. Procter and Wharf	M. B. Charlton. J. M. Webster. J. W. Whyte. E. Bennett. T. G. Procter.	100 yds. 100 yds. 100 yds.	26 2 6 26 12		iths.	\$ cts. 111 44 121 20 68 34 92 84 150 00
Queen's Bay and Wharf	E. T. Ross	200 yds.	3	1	(from Mar. 1, '09)	3 33
Renata and Wharf		$70^{\frac{1}{4}}$	2 & 6 15 per an'um 28 & 7		(from July 1, '08)	73 89 750 00 750 46
Revelstoke and Railway Station Revelstoke and Street Letter Box No. 1	E. W. B. Paget.	1000 yds		1 "	(to April 30, '09)	6 25
Revelstoke and Street Letter Box No. 2. Revelstoke and Street Letter Boxes Riondel and Wharf Rosebery and Railway Station and	H. P. Cummings S. S. Fowler	$2\frac{3}{4}$	14 13 12	11 " 12 "	(to April 30, '08) (from Apr. 30, '08)	
Wharf Rosebery and Railway Station and Wharf	W E. Marshall	& 1 8 1	6	9 "	(to Dec. 3, '08) (from Dec. 3, '08)	32 49 15 32
Rossland and Railway Station	W. Wadds	100 yds. & \frac{1}{8}	32-34- 40	12 "		668 31
Rossland and Street Letter Boxes Ruby Creek and Railway Station Ruskin and Mail Catch Post Rutland and Main Post Road	H. Fooks	$ \begin{array}{c c} 2\frac{1}{3} \\ 100 \text{ yds.} \\ 100 \text{ yds.} \\ 1\frac{1}{2} \end{array} $	13	5 " 12 " 12 " 6 "	& 16 days (from Oct. 16, '08) (from Oct. 1, '08)	125 72 25 00 36 00
St. Leon Hot Springs and Steamer Landing Salmo and Railway Station. Salmon Arm and Railway Station. Salmon Arm and Silver Creek. Sandon and (W. S.) Railway Station Sapperton and Railway Station. Savona and Railway Station. Shields Station and Railway Station. Odo Go Sicamous and Railway Station. Sidley and Railway Station. Sidley and Railway Station. Sidley and Railway Station. Silverdale and Mail Catch Post. Odo Silverton and Wharf. Similkameen and Railway Station. Slocan Junction and Railway Station and Wharf. Slocan Junction and Railway Station. South Vancouver and Vancouver.	M. Grady. S. Ross. S. Ross. S. M. McGuire. J. L. Johnston. J. A. Black. T. Johnson D. H. Robinson. W. C. Bing. P. W. Mooney. G. A. Coburn. J. B. Belding. R. G. Sidley. A. E. Skinner. N. Thorpe. J. A. McKinnon D. McCurdy.	300 yds.	14 12 21 & 14 12 2 6 18 14 14 14 14 14 as req. 6 6 6 18 12 6	12 " " 12 " " 12 " " 12 " " 12 " " 11 " " 12 " " " 12 " " " "	(from Mar. 1, '09) (to Feb. 28, '09) (from Feb.28, '09) (less fine) (to May 1, '08) (from May 3, '08)	146 67 13 33 457 50 78 25 12 50
Spence's Bridge and Railway Station do do (Nicola Branch)	A. Clemes	50 yds.	28	12 " 12 " 12 " 12 " 12 "		154 67 100 00 40 00 78 00

APPENDIX B-Continued.

DETAIL of all payments for Mail Transportation in Vancouver Postal Division, &c.—Continued.

Name of Route.	Name of Contractor.	Distance in Miles,	No. of Trips per Week.			Period.	Amount.
Steveston and Railway Station Steveston, B.C. Electric Terminu and S.S. "Sonoma"	3	1 1	12 & 6 6 & 12		ont	hs	66 91
Steveston and Woodward		1	2			period)	111 69
		$5\frac{1}{2}$		4	11	3 days (to Jan. 22, '09)	47 50
Summerland and Wharf	R. H. English	1 1	2 & 6	12	17		226 85
Taft and Mail Catch Post Tarrys and Mail Catch Post Terra Nova and Vancouver Three Forks and Railway Station.	J. Tarry J. Mellis	150 yds.		12 12 12 12 9	87 87 88	arrears	40 00 40 00 381 50 62 50
Three Valley and Mail Catch Post Thrums and Mail Catch Post Trail and Railway Station Trail and Smelter Junction Trout Lake and Steamer Wharf Tynehead and Railway Station	S. A. Mundy D. Hellman F. W. Brown Carr & Hoefer A. M. Craig T. H. Miller	50 yds. 350 yds. 500 yds. 2 100 yds.	$\begin{bmatrix} 14 & 6 \\ 20 & 7 \\ 13 & 6 \\ 2 \end{bmatrix}$	12 12 12 12 12 12 12	97 87 98 88 81	(less fine)	40 00 78 00 111 06 404 38 137 00 100 00
Vancouver and B. C. Electric Rail way Terminus	-		as req.		.,	(broken period)	4 50
Vancouver and Burrard Inlet P. O and Steamer Wharf				12		, , .	78 50
Vancouver and (C.P.) Railway Stn	. Mainland Trans-	-	ĺ		11		
Vancouver and China and Japan		1 3	28 &14	12	11		3,836 55
Mail Steamers	fer Co	1/3	asreq.	12	11		531 00
Wharf		1/2	4	8	(1)	18 days fr. July 14, '08	37 50
Vancouver and G. N. Railway Strace Vancouver and Granville Street	. do	3 4	as req.	12	**		1,108 73
Railway Station Vancouver and Hastings St. B. C	. do	1	24 & 12	12	n		420 00
Electric Railway Station do	do Mainland Trans-	1 2	36	9	11	from July 1, '08.	25 00
do do .	fer Co	1 2	36	4	11	8 days (to Dec.	* O * F (
do do .	H. J. Foote	$\frac{1}{2}$	18	3	11	8, '08)	161 50 101 85
Vancouver and Letter Carrier Ser						,	
vice Vancouver Christmas Parcel Deli				12	11	and arrears 1907-8	1,329 17
very	fer Co						256 27
Vancouver and Branch Sub-Offices	H. J. Foote		as req.	12	11		4,950 00
Vancouver and McKenzie Bros Wharf	do		2	5	11	5 days from Oct.	1= 0=
Vancouver and Railway Station and						26, '08	17 25
Nanaimo Str. Wharf Vancouver and Skagway Steamers	Mainland Trans-		13 & 6		11	0 1 11	194 75
Vancouver and Squamish Steamer	fer Co		as req.		11	(broken Period)	3 (6)
Vancouver and S.S. "Ventures	H. J. Foote	1/2		12	11		157 00
Wharf	.l do	1 2	1	12	11		16 49

APPENDIX B-Continued.

Detail of all payments for Mail Transportation in Vancouver Postal Division, &c.—Concluded.

Name of Route.	Name of Contractor.	Distance in Miles.	No. of Trips per Week.	Period.	Amount.
					\$ ets.
Vancouver and Union S.S. Co's. Wharf Vancouver and Victoria Steamer	do	1/2	as req.	12 months	269 61
	Mainland Transfer Co	1814	12 as req.		374 25 248 60
Waneta and Railway Station Westbank and Gellatly Str. Wharf. Westly and Railway Station Whiteman Creek and Wharf Whonnock and Mail Catch Post	W. M. Collins J. H. Ellis V. Willett R. S. Whiting	2	3 12 1	12 " from Aug 1, '08. 12 "	20 00
Williams Siding and Mail Catch Post	J. Bell	1	2	12 "	37 48
Yale and Railway Station Ymir and Railway Station	D. J. Creighton. A. C. O'Neill	100 yds. 250 yds.	14 12	12 "	60 00 125 00
Less	amount withdra	wn from	Guaran	Totaltee Fund	92,862 55 135 67
					92,726 88

APPENDIX B-Continued.

VICTORIA POSTAL DIVISION.

DETAIL of all payments for Mail Transportation in Victoria Postal Division, made within the Fiscal Year ended March 31, 1909.

Name of Route.	Name of Contractor.	Distance in Miles.	No. of Trips per Week		Period.	Amount.
						\$ cts.
Alberni and Beaver Creek		638	2	12 moi	nths	104 00
Alberni, Nanaimo and New Alberni	Scoville	58 60	2 3	1 "	(tc April 30, '08) (from May 1, '08)	59 91 1,347 50
Alberni and New Alberni	Thompson and Scoville	$2\frac{1}{2}$	2	1 "	(to April 30, '08)	8 33
Aldermere and Hazleton		60	3 & 2 per m.	2	(to April 30, '08)	100 00
do do	G. Mackenzie	60	wkly sumr ftly			
Anaham Lake and Hagensborg,	,		wnt'r	10 "	from "	958 34
(via Sloan)	S. S. Gledhill	70-20	m thly ftly.			675 97
Bella Coola and Hagensborg	H.B.Christenson	10	tri-	10		114.00
Bowen Island and Steamer Wharf. Brackendale and Squamish	R. H. Green	74	mthl y 6 & 10 1 & 2	12 "		114 00 112 66 65 50
Brechin and Nanaimo		$\frac{1}{2\frac{1}{2}}$		12 "	********	156 00
Cedar and Stovely	H. Maguire	3		12 11	* *********	60 00
Chemainus and Mount Sicker	J. H. Hemsworth		1 & 2	12 "	(10 days to Aug.	173 32
Chemainus and Railway Station Cobble Hill and Railway Station Coburn and Railway Station	J. A. Porter	40 yds.	12 6	12 "	11, '08)	$70 00 \\ 118 00 \\ 40 00$
Colquitz and Victoria	ber Co	2 5	12	12 "		100 00 200 00
Comox and Parksville		60 60	1	5 "	(to Aug. 31, '08). (from Mar. 1, '09)	258 33 62 50
Comox and Sandwich (via Court-		4	2	3 11	(to June 30, '08).	58 50
do do	do	4	3	4 11	(9 days to Nov. 9, '08)	125 92
do do Comox and Steamer Wharf	do	4	2		(21 days from Nov. 9, '08)	91 56 18 00
do do	do	1	3	4 11	(to June 30, '08). (9 days to Nov. 9, '08)	38 73
do do	do	1	2	4 11	(21 days from Nov. 9, '08)	28 17
Corfield and Railway Station		$\frac{1\frac{1}{2}}{3}$	6 6	12 " 12 "		$99 00 \\ 120 00$
Cowichan Lake and Duncan Stn		21	wkly			
Cowighan Sta and Pailway Ct.	D. Francourts	75 mile		12 "		240 00 40 00
Cracroft and Steamer Wharf do do	J. E. Merryfield. P. McCormick.	200 yds.	1	6 11		12 50 12 50
24 —A14 $\frac{1}{2}$. MICCOLINICK	zoo yus.		(7 11		12 00

APPENDIX B-Continued.

Name of Route.	Name of Contractor.	Distance in Miles.	No. of Trips per Week.	Period.	Amount.
Crofton and Westholme Stn Cumberland and Railway Station do do	B. W. Devitt D. Kilpatrick Hayman & Maxwell.	$1 \\ \frac{4\frac{1}{2}}{1}$	6 4 6	12 months	\$ ets. 300 00 37 50
do do	do	$\frac{1}{2}$	4	9, '08) 4 " (21 days from Nov. 9, '09)	80 70 58 79
Cumberland and Steamer Wharf	liery Co	12	4	3 " (to June 30, '08).	60 00
do do	do	12 12	6	4 " (9 days to Nov. 9, '08)	129 13
do do		15	1	Nov. 9, '08)	
Denman Island and Steamer Wharf Duncan's Station and Maple Bay Duncan's Station and Railway Stn. Duncan's Station and Tzouhalem	R. D. Symons D. Ford	200 yds. $\frac{\frac{1}{2}}{3}$	3 12 6	12 "	100 00 136 00 100 00 200 00
East Sooke and Main Post Road. East Wellington and Northfield. Errington and Main Post Road. Esquimalt and Victoria. do do Extension and Nanaimo.	C. Horold	10 2 530 yds. 4 4 8	1 6 4 12 12 12 2	12 "	125 00 100 00 30 00 90 00 262 56 180 00
French Creek and Parksville	H. Pillar	43	4	12 "	150 00
Ganges and Steamer Wharf	N. D. Shaw J. Blackburn F. Young.	100 yds. 11 61 51 41 41	4 2 6 6 2 3	12 "	25 00 52 13 80 00 227 00 100 00 140 00
Happy Valley and Main Post Road	~!	$2\frac{3}{4}$	2	12 "	50 00
Hazelton and Kitselas Canyon Hazelton and Manson Creek	E. McCoskrie R. Angus H. M. Beach H. M. Beach C. Heal H. A. Bull T. E. Ford J. Doney T. Dames F. Young G. L. Anderson	$ \begin{vmatrix} 190 \\ 190 \\ 1\frac{1}{2} \\ 20 \text{ yds.} \\ 300 \text{ yds.} \end{vmatrix} $ $ \begin{vmatrix} 300 \text{ yds.} \\ 4 \end{vmatrix} $	10 p. s 2 4 2 4 6 fort'ly 2 pr m. 8	Season 1908. special trip. 12 months. 12 " 12 " 12 " 12 " 12 " 12 " 12 " 12 "	638 00 58 00 67 60 12 00 13 00 40 00 52 00 60 00 77 00
Kitselas and Kitamaat Mission Koksilah and Ry. Stn Ladysmith and Ry. Stn Millstream and Ry. Stn Milne's Landing and Victoria	Durham	45	fort'l	y 2½ " (fr. Jan. 15, '09) 12 "	$\begin{array}{c} 40 & 00 \\ 201 & 00 \\ 60 & 00 \end{array}$

APPENDIX B-Continued.

DETAIL of all payments for Mail Transportation in Victoria Postal Division, &c.—Continued.

Name of Route.	Name of Contractor.	Distance in Miles.	No. of Trips per Week.		Period.	Amount.
Mosquito Harbour and Steamer	i					Š cts.
Wharf	Sutton Lumber & Trade Co		3 & 4	3 m	onths (to June 30, 08)	0 25
Mount Sicker and Westholme		6	2	3	11 days to Nov.	
Nanaimo and Conox Str. Wharf	ville	300 yds	2	3		13 00
do do	Thompson & Sco- ville	300 yds.	3	4	9 days to Nov. 9,	97.07
do do	Thompson & Sco-ville	300 yds.	2	4	'08	27 97
Nanaimo and North Gabriola	R. Hoggan	* 4	1	8	9, '08 (from Aug. 1,'08)	20 34 66 66
Nanaimo and Stovely	Thompson & Sco- ville W. Raines	5	12 6	12 12	n	200 00 100 00
Nanaimo and Street Letter boxes	Thompson & Sco- ville		7	12	0	295 00
Nanaimo and Vancouver Steamer Wharf	E. A. Hoskin	300 yds.	6	9	" (to Dec. 31, '09).	117 00
Nanaimo Wharf and Ry. Stn. (Transfer of Mails)	E. A. Hoskin	300 yds.	1	2	" 23 days fr. Jan. 9, '09	6 60
Nanoose Bay and Main Post Road	W. Roberts W. Badcoek M. A. Watson	2 1 3	2 6 6	12 12 12	11	75 00 190 00 120 00
Oak Bay and VictoriaOtter Point and ShirleyOtter Point and Victoria	E. E. Richards . E. Clark H. Clark	$ \begin{array}{r} 2\frac{1}{2} \\ 6 \\ 35 \end{array} $	1	12 12 12	II	109 52 65 00 320 00
Port Essington and Steamer Wharf. Port Hardy and Quatsino do do	W. Cameron E. Evenson E. Evenson	400 yds.	17 p.m Semi-		" (to June 30, '08).	47 00 45 00
Port Neville and Steamer Wharf. Port Simpson and Steamer Wharf. Retreat Cove and Mail Steamer. Robert's Creek and Mail Steamer. do do do Rocky Point and Victoria. Roy and Mail Steamer do do Royal Oak and Ry. Stn. San. Josef Bay and Winter Harbour Shawnigan Lake and Railway Stn. Sidney and Railway Station. Somenos and do South Pender and Mail Steamer. South Wellington and Ry. Station. Squamish and Upper Squamish. Strawberry Vale and Ry. Station. Strawberry Vale and Ry. Station. Strawberry Vale and Ry. Station.	J. A. Sharp. H. Volmers. J. F. Roberts. F. T. Roberts. T. Parker. P. McLeod. W. W. Vincent. W. E. Heal. H. Peterson A. Koenig. J. J. White. W. Herd. A. R. Spaulding J. W. Davis. J. Madden J. W. Pimlott.	4 1 25 25 25 50 yds. 300 yds. 100 yds. 11 4 24 1 5	2 1 4 4 2 2 1 1 6 6 6 12 2 12 1 3 3 3	12 12 12 3 9 12 6 6 12 12 12 12 12 12 12 12 3 9	from do (to Sept. 30, '08). (from Oct. 1, '08). (to Dec. 31, '08). (to June 30, '08). (to Dec. 31, '08). (from Jan. 1, '09)	30 00 50 00 100 00 24 00 60 00 150 00 13 00 32 50 19 50
Thurlow and Mail Steamer	G.C. Tunstall, jr.	200 yas	12 6	12 12 2 12	(from Feb. 1, '09)	18 75 310 00 4 16 40 0

APPENDIX B-Continued.

Detail of all payments for Mail Transportation in Victoria Postal Division, &c.—Concluded.

Name of Route.	Name of Contractor.	Distance in Miles.	No. of Trips per Week.	Period.	Amount.
			j		\$ cts
Union Bay, Railway Station and Steamer Wharf.	G. Howe	1 2	2	3 mos. (to June 30, '08).	12 50
Union Bay, Railway Station and Steamer Wharf Union Bay, Railway Station and		$\frac{1}{2}$	6	4 9 days Nov. 9,'08	26 90
Steamer Wharf	11	$\frac{1}{2}$	4	4 " 21 " f. "	19 56
Vananda and Steamer Wharf Victoria and Street Letter Carrier			4	12 "	180 00
Victoria and (E. & N.) Ry. Station do (V. & S.) Ry. Stn Victoria and VancouvertStr. Wharf Victoria and Street Letter Boxes Victoria—Spe. Christmas Delivery.	Railway Co J. Porter J. H. King A. E. Kent S. E. King	As req.		12 "	350 00 212 49 150 00 371 25 840 00
*	CoVictoriaTransfer			12 "	32 50 364 00
Welcome Pass and Mail Steamer do do	Mrs. C. Priest- land Mrs. C. Priest-	1	1	9	18 75
Wellington and Railway Station Westholme and Railway Station	land J. G. McKee	1 1	$\frac{2}{6}$	3 "	14 86 72 00
Trobulomic and Hallway Station	house	200 yds.	12	12 "	60 00
			Total.		16,977 96

APPENDIX B-Continued.

DETAIL of all payments for Mail Transportation in the Dominion of Canada made within the Fiscal Year ended March 31, .1909

CONVEYANCE OF MAILS BY STEAMBOATS AND SAILING VESSELS.

Amount.	\$ cfs. 225 00 225 00 225 00 250 00 700 00 1,482 00 1,482 00 1,538 80 1,482 00 85 80 1,638 80 1,538 80 1
Period.	Monthly 12 months 12 months 12 months 13 months 12 mos 1908 1909 12 months 1908 1909 19 days to March 19, 709 19 mos and 11 d. to March 19, 709 19 mos and 13 days to June 13, 708 19 mod 23 d. from Aug. 8, 708 19 mod 23 d. from Jan. 13, 709 19 mod 7 days to Jan. 7, 1909 19 mod 7 days to Jan. 8,
Number of Trips per Week.	Monthly. 1&2 per mth. 8 per season. 3 & 6 6 1 2 & 3 3 & 6 7 7 7, 12 & 6 6 6 7 7, 12 & 6 6 7 7, 12 & 6 6 7 7, 12 & 6 6 7 7, 12 & 6 6 7 7, 12 & 6 6 7 7, 12 & 6 6 6 7 7, 12 & 6 6 7 7, 12 & 6 6 7 7, 12 & 6 6 7 7, 12 & 6 6 7 7, 12 & 6 8 9 9 9 9 9 9 9 9 9 9 9 9
Distance in Miles.	120 & 56 120 & 58 105 & 140 105 & 140 117 118 128 129 129 129 129 129 129 129 129 129 129
Name of Contractor.	H. W. Albro Alert Bay Saw.Mill Co Maritime and Commercial Co. of Lower St. Lawrence Jos. Hebert Canadian Pacific Railway Co
Name of Route.	Agnes and Woburn. Baie St. Clair and Kingcombe Inlet. Baie St. Clair and Fox Bay, etc. Bonne Esperance and Harrington Harbour. British Columbia Serv. as follows (less \$449.00 in fines and deductions)— Kaslo and Lardo. Kaslo and Lardo. Kaslo and Proctor Kaslo and Proctor Kookenay Lake and Grey Lake Kootenay Lake and Grey Lake Kootenay Lake and Conens Bay Kootenay Lake and Corens Bay Kootenay Lake and Corens Kootenay Lake and Coners Nanaimo and Comox Nakusp and Burton Nelson and Kootenay Landing Okanagan Lake and Whitenan Creek. Okanagan Lake and Whitenan Creek. Okanagan Lake and Okanagan Landing. Penticton and Okanagan Landing. Robson and Arrowhead. Robson and Arrowhead. Nakusp and Arrowhead. Robson and Prochoria. Slocan and Rosebery. Vancouver and Nanaimo Vancouver and Nanaimo Vancouver and Nanaimo Vancouver and Nanaimo Vancouver and Skagway.

APPENDIX B-Continued.

DETAIL of all payments for Mail Transportation in the Dominion of Canada made within the Fiscal Year ended March 31, 1909.

CONVEYANCE OF MAILS BY STEAMBOATS AND SAILING VESSELS.

٠	9-10 EDWARD VII., A. 1	910
Amount,	\$ cts. 1,460 50 1,102 50 1,102 50 1,203 74 1,881 80 1,500 00 1,000 00 1,200	22,917 89
Period.		12 " (less deductions for transferring mails)
Number of Trips per Week.	0 12 Daily, Semi- & Tri-weekly 6 & 4 6 & 4 3 per month. 1 1 1 1 1 1 1 1 6 6 6 6 6 6 6 6 6 6 7 8 1 1 1 1 1 1 1 1 1 1 1 1 1	83
Distance in Miles.	50 106, 65 & 16 30 & 52 10 & 55 78 110, 68, 20 10 & 55 10 &	96
Name of Contractor.	T. H. Pringle. G. Byron. Northern Navigation Co. of Ontario, Ltd. 156, 65 & 16 Daily, Semi-Bowman Lumber Co. of Ontario, Ltd. 156, 65 & 16 Daily, Semi-Brothers. Sims Brothers. G. H. Funnell Purvis Brothers. G. H. Funnell Thousand Islands Railway Co. of Ontario, Ltd. 156, 65 & 16 Co. of Cormic Co	Reid Newfoundland Co.,
Name of Route.	the state of the s	Port au Basque

SESSIONAL PAPER No. 2	S	FSSI	ONAL I	PAPE	R No.	. 24
-----------------------	---	-------------	--------	------	-------	------

SESSIONAL PAPER	No. 24				
62 00 600 00 371 11 169 14 1,000 00 400 00 1,878 00 35 00	946 00 1,050 00 10,216 71 1,360 00 5,760 00 553 40	230 00 332 00 986 40 829 00 825 00	6,235 00 920 00 268 82 1.147 60 390 00 230 00 3,695 60	32,169 43	161,338 53
2 & 4 Season of 1908. 6 6 " 1 1 " 6 6 8 12 mos. 6 8 Season of 1908.	As required. Season of 1908. do June, 1908. 6 Season of 1908. Side services, season 1907.	1 & 2 Season of 1908. 12 " Fortnightly. 12 mos. (less deductions)	2 & 1 12 1 and 24 d. from Jan. 8, '09. 4 & 6 12 (less fine) 3 & 2 12 1 Season of 1908 2 12 mos.		Total
25 25 26 27 27 27 26 27 27 27 27 27 27 27 27 27 27 27 27 27	60 410 410 48, 50 & 25 65	180 & 280 40 36 372 & 25	173, 58 & 563 530 32 35, 13 & 20 30 100 250		
Hndson's Bay Co Rideau Lakes Navigation Co Ottawa River Navigation Co Dominion Atlantic Railway. Menford Transportation Co. Penubroke Navigation Co Hepburn Brothers Lake Ontario and Bay of Quinte Steam- Lake Ontario and Bay of Quinte Steam-	boat Co. Holliday Brothers. Dominion Line SS. Co. Capt. J. H. Dorion. Muskoka Lakes Navigation and Hotel Co. Star Line SS. Co.	W. Robinson. Nipissing Transportation and Trading Co. Niagara Navigation Co. Boscowitz Steamship Co. North Vancouver Ferry and Power Co.	Union Steamship Co. McKenzie Brothers, Ltd. H. Whitaker. &c. Terminal Steamship Co. Wabigoon and Mamiton Steambat Co. Upper Columbia Transportation Co. Dominion Atlantic Railway.	Cost and maintenance of the mail steamer $Lady$ $Evelyn\ldots$	
Norway House and Warrens Landing. Ottawa and Kingston. Ottawa and Thurso. Ottawa and Thurso. Parrsboro and Kingsport. Parry Sound and Fench River. Pembroke and Rapides des Joachins. Pictou and Deseronto. Pictou and Clen Island. Port Hope, Cobourg and Charlotte.	Quebec and Anticosti. Quebec and Liverpool. Rimonski Wharf and Ocean Mail Steamers. (Rosseau, Gravenhurst and Port Cockburn.) Saint-John and Feedericton.			Cost and maintenance of the	P

APPENDIX B-Continued.

Detail of all payments for Mail Transportation in the Dominion of Canada, made within the Year ended March 31, 1909.

CONVEYANCE OF MAILS BY RAILWAYS.

Algoma Central and Hudson Bay Railway. 12 Atlantic and Lake Superior Railway. 12 Atlantic, Quebec and Western Railway. 12 Bay of Quinte Railway. 12 Berlin, Waterloo and Bridgeport Railway. 12 Boston and Maine Railway. 12 Boston and Maine Railway. 12 British Columbia Electric Railway. 12 Brockville, Westport and Northwestern Railway. 12 Bruce Mines and Algoma Railway. 12 Bruce Mines and Algoma Railway. 12 Bruce Mines and Algoma Railway. 12 Canadian Pacific Railway. 12 Canadian Pacific Railway. 12 Cape Breton Electric Railway. 12 Caraquet Railway. 12 Central Ontario Railway. 12 Central Ontario Railway. 12 Central Ontario Railway. 12 Cumberland Railway and Lake Eric Railway. 12 Cumberland Railway and Coal Company. 12 Dominion Atlantic Railway. 12 Elgin and Havelock Railway. 12 Elgin and Havelock Railway. 12 Creat Northern Railway. 12 Creat Northern Railway. 12 Hamilton, Grimsby and Beamsville Railway. 12 Hamilton, Grimsby and Beamsville Railway. 12 Hampton and St. Martins Railway. 12 Hampton and St. Martins Railway. 12 Humpton and St. Martins Railway. 12 Kent Northern Railway. 12 Kent Norther	
Alberta Railway and Irrigation Company. 12 months. 1 Algoma Central and Hudson Bay Railway. 12 Atlantic and Lake Superior Railway. 12 Bay of Quinte Railway. 12 Bay of Quinte Railway. 12 Berlin, Waterloo and Bridgeport Railway. 12 Boston and Maine Railway. 12 Boston and Maine Railway. 12 Boston and Maine Railway. 12 Boston and Maine Railway. 12 Brockville, Westport and Northwestern Railway. 12 Brockville, Westport and Northwestern Railway. 12 Brockville, Westport and Northwestern Railway. 12 Brockville, Westport and Northwestern Railway. 12 Brockville, Westport and Northwestern Railway. 12 Brockville, Westport and Northwestern Railway. 12 Canadian Northern Railway. 12 Canadian Northern Railway. 12 Cape Breton Electric Railway. 12 Caraquet Railway. 12 Caraquet Railway. 12 Central Vermont Railway. 12 Central Vermont Railway. 12 Cumberland Railway and Coal Company 12 Dominion Atlantic Railway. 12 Cumberland Railway and Coal Company 12 Dominion Atlantic Railway. 12 Calt, Preston and Hespeler Street Railway. 15 Galt, Preston and Hespeler Street Railway. 15 Galt, Preston and Hespeler Street Railway. 15 Grand Trunk Pacific Railway. 12 Halifax and Southwestern Railway. 12 Hamilton, Grimsby and Beamsville Railway. 12 Hamilton Radial Electric Railway. 12 Hamilton Radial Electric Railway. 12 Hamilton Radial Electric Railway. 12 International Railway. 13 International Railway. 14 Intern	unt.
Alberta Railway and Irrigation Company	ets.
Algoma Central and Hudson Bay Railway. 12 Atlantic and Lake Superior Railway. 12 Atlantic, Quebec and Western Railway. 12 Bay of Quinte Railway. 12 Boston and Maine Railway. 12 Boston and Maine Railway. 12 British Columbia Electric Railway. 12 British Columbia Electric Railway. 12 Brice Mines and Algoma Railway. 12 Bruce Mines and Algoma Railway. 12 Bruce Mines and Algoma Railway. 12 Canadian Northern Railway. 12 Canadian Pacific Railway. 12 Cape Breton Electric Railway. 12 Caraquet Railway. 12 Central Ontario Railway. 12 Central Ontario Railway. 12 Comberland Railway and Coal Company. 12 Dominion Atlantic Railway. 12 Clumberland Railway and Coal Company. 12 Bighand Havelock Railway. 12 Creat Northern Railway. 12 Creat Northern Railway. 12 Hamilton, Grimsby and Beamsville Railway. 12 Hamilton, Grimsby and Beamsville Railway. 12 Hamilton Railad Electric Railway. 12 Hampton and St. Martins Railway. 12 Hampton and St. M	,512 2
Atlantic, Quebec and Western Railway. 12 Bay of Quinte Railway. 12 Bay of Quinte Railway. 12 British Columbia Electric Railway. 12 Brockville, Westport and Northwestern Railway. 12 Brockville, Westport and Northwestern Railway. 12 Brockville, Westport and Northwestern Railway. 12 Brockville, Westport and Northwestern Railway. 12 Brockville, Westport and Northwestern Railway. 12 Brandian Northern Railway. 12 Canadian Pacific Railway. 12 Canadian Pacific Railway. 12 Caraquet Railway. 12 Caraquet Railway. 12 Central Otatrio Railway. 12 Central Vermont Railway. 12 Cumberland Railway and Coal Company. 12 Cumberland Railway and Coal Company. 12 Dominion Atlantic Railway. 12 Galt, Preston and Hespeler Street Railway. 12 Garad Trunk Pacific Railway. 12 Grand Trunk Pacific Railway. 12 Grand Trunk Railway. 12 Halifax and Southwestern Railway. 12 Hamilton, Grimsby and Beamsville Railway. 12 Hamilton, Grimsby and Beamsville Railway. 12 Hamilton Radial Electric Railway. 12 Hamilton Radialway and Novigation Company 12 Hamilton Radial Electric Railway. 12 Hamilton Radial Electric Railway. 12 Hamilton Radial Electric Railway. 12 Hamilton Radial Electric Railway. 12 Hamilton Radialway and Novigation Company 12 Hamilton Radialway 12 Hamilton Radialway 12 Hamilton Radialway 13 Hamilton Radialway 14 Hamil	220 9
Atlantic, Quebec and Western Railway. 12 Bay of Quinte Railway. 12 Boston and Maine Railway. 12 Boston and Maine Railway. 12 Brotkville, Westport and Northwestern Railway. 12 Brockville, Westport and Northwestern Railway. 12 Canadian Northern Railway. 12 Canadian Northern Railway. 12 Canadian Pacific Railway. 12 Cape Breton Electric Railway. 12 Caraquet Railway. 12 Coentral Ontario Railway. 12 Coentral Vermont Railway. 12 Coentral Vermont Railway. 12 Coumberland Railway and Coal Company. 12 Dominion Atlantic Railway. 12 Commercian Havelock Railway. 12 Calt, Preston and Hespeler Street Railway. 15 Grand Trunk Pacific Railway. 15 Grand Trunk Pacific Railway. 16 Grand Trunk Railway. 17 Halifax and Southwestern Railway. 18 Hamilton, Grimsby and Beamaville Railway. 19 Hamilton, Grimsby and Beamaville Railway. 12 Hamilton Radial Electric Railway. 12 Hampton and St. Martins Railway. 12 Hampton and St. Martins Railway. 12 Hampton and St. Martins Railway. 12 Hampton and St. Martins Railway. 12 Hill Electric Railway. 12 Honternational Railway. 13 Honternational Railway. 14 Honternational Railway. 15 Honternational Railway. 16 Honternational Railway. 17 Honternational Railway. 19 Honternational Railway. 19 Honternational Railway. 19 Honternational Railway. 19 Honternational Railway. 19 Honter	1,593 6
Berlin, Waterloo and Bridgeport Railway	773 7
Boston and Maine Railway	6,9971
British Columbia Electric Railway 12 12 12 13 15 15 15 15 15 15 15	$\begin{array}{ccc} 100 & 0 \\ 2,849 & 0 \end{array}$
Bruce Nile, Westport and Northwestern Railway 12 12 13 14 15 16 16 16 16 16 16 16	1,423 3
Bruce Mines and Algoma Railway	3,376 8
Canadian Pacific Railway	207 0
Cape Breton Electric Railway. 12 Caraquet Railway. 12 Central Ontario Railway. 12 Central Vermont Railway. 12 Chatham, Wallaceburg and Lake Erie Railway. 12 Cumberland Railway and Coal Company. 12 Dominion Atlantic Railway. 12 Elgin and Havelock Railway. 12 Galt, Preston and Hespeler Street Railway. 5 Grand Trunk Pacific Railway. 5 Grand Trunk Railway. 12 Halifax and Southwestern Railway. 12 Hamilton, Grimsby and Beamsville Railway. 12 Hamilton Radial Electric Railway. 12 Hammlton Radial Electric Railway. 12 Hull Electric Railway. 12 Intercolonial Railway. 12 Inverness Railway and Coal Company. 12 Irondale, Bancroft and Ottawa Railway. 12 Kent Northern Railway. 12 Kent Northern Railway. 12 Kent Northern Railway. 12 Kent Scotenay Railway and Navigation Company. 12 Lake Erie and Detroit River Ra	3,580 2
Caraquet Railway	$7,068 6 \\ 778 4$
Central Ontario Railway	2.5326
Central Vermont Railway	7,211 3
Chatham, Wallaceburg and Lake Erie Railway 12 Cumberland Railway and Coal Company 12 Dominion Atlantic Railway 12 Elgin and Havelock Railway 12 Galt, Preston and Hespeler Street Railway 5 Grand Trunk Pacific Railway 5 Grand Trunk Railway 12 Creat Northern Railway 12 Halifax and Southwestern Railway 12 Hamilton, Grimsby and Beamsville Railway 12 Hamilton Radial Electric Railway 12 Hamilton Radial Electric Railway 12 Hull Electric Railway 12 Intercolonial Railway 12 Inverness Railway and Coal Company 12 Irondale, Bancroft and Ottawa Railway 12 Kent Northern Railway 12 Kent Northern Railway 12 Kent Northern Railway 12 Kent Roilway and Navigation Company 12 Lake Erie and Detroit River Railway 12 Lotbiniere and Megantic Railway 12 Lotbiniere and Megantic Railway 12 Maine Central Railway and Power C	6,468 5
Dominion Atlantic Railway.	356 4
Elgin and Havelock Railway. 12	$1,114 2 \\ 3,620 0$
Galt, Preston and Hespeler Street Railway 5 and 9 days from Oct. 23, '08. and 27 days from Oct. 5, '08. Grand Trunk Railway 12 and 27 days from Oct. 5, '08. and 27 days from Oct. 5, '08. Grand Trunk Railway 12 " 39 Creat Northern Railway 12 " 1 Hamilton, Grimsby and Beamsville Railway 12 " 1 Hamilton Radial Electric Railway 12 " 1 Hampton and St. Martins Railway 12 " 1 Hull Electric Railway 12 " 1 Intercolonial Railway 12 " 16 Inverness Railway and Coal Company 12 " 16 Inverness Railway and Ottawa Railway 12 " " Kent Northern Railway. 12 " " Kingston and Pembroke Railway 12 " " Kootenay Railway and Navigation Company 12 " " Levis County Electric Railway 12 " " Lotbiniere and Megantic Railway 12 " " Maine Central Railway 12 " " Manitoulin and North Shore Railwa	$676 \ 0$
Grand Trunk Pacific Railway	361 6
Creat Northern Railway	3,857 4
Creat Northern Railway 12 Halifax and Southwestern Railway 12 Hamilton, Grimsby and Beamsville Railway 12 Hamilton Radial Electric Railway 12 Hampton and St. Martins Railway 12 Hull Electric Railway 12 Intercolonial Railway 12 International Railway 12 Inverness Railway and Coal Companty 12 Irondale, Bancroft and Ottawa Railway 12 Kent Northern Railway 12 Kingston and Pembroke Railway 12 Kootenay Railway and Navigation Company 12 Lake Erie and Detroit River Railway 12 Lotbiniere and Megantic Railway 12 Maine Central Railway 12 Maine Central Railway 12 Maritime Coal, Railway and Power Company 12 Maritime Coal, Railway and Power Company 12 Michigan Central Railway 12	0,594 6
Habitax and Southwestern Railway. 12	2,835 5
Hamilton Radial Electric Railway	$6,512 2 \\ 529 7$
Hampton and St. Martins Railway	234 7
Hull Electric Railway	438 9
Intercolonial Railway	1,000 0
Irondale, Bancroft and Ottawa Kailway	2,960 4
Irondale, Bancroft and Ottawa Railway	200 0
Kent Northern Railway 12 Kingston and Pembroke Railway 12 Kootenay Railway and Navigation Company 12 Lake Erie and Detroit River Railway 12 Levis County Electric Railway 12 Lotbiniere and Megantic Railway 12 Maine Central Railway 12 Manitoulin and North Shore Railway 12 Maritime Coal, Railway and Power Company 12 Michigan Central Railway 12	1,145 5 720 0
Kingston and Pembroke Railway	676
Kootenay Railway and Navigation Company 12 " 12 Lake Erie and Detroit River Railway 12 " 12 Levis County Electric Railway 12 " 12 Lotbiniere and Megantic Railway 12 " 12 Maine Central Railway 12 " 12 Manitoulin and North Shore Railway 12 " 14 Maritime Coal, Railway and Power Company 12 " 15 Michigan Central Railway 12 " 16 Michigan Central Railway 12 " 17 Michigan Central Railway 12 " 18 Michigan Central Railway 12 " 19 Michigan Central Railway 12 " 19 Michigan Central Railway 12 " 19 Michigan Central Railway 12 " 19 Michigan Central Railway 12 " 19 Michigan Central Railway 12 " 19 Michigan Central Railway 12 " 19 Michigan Central Railway 12 " 19 Michigan Central Railway 12 " 19 Michigan Central Railway 12 " 19 Michigan Central Railway 12 " 19 Michigan Central Railway 12 " 19 Michigan Central Railway 12 " 19 Michigan Central Railway 12 " 19 Michigan Central Railway 12 " 19 Michigan Central Railway 12 " 19 Michigan Central Railway 19 Michiga	7,208 9
Lake Erie and Detroit River Railway 12	656 8
Lotbiniere and Megantic Railway. 12	1,9944
Maine Central Railway 12 Manitoulin and North Shore Railway 12 Maritime Coal, Railway and Power Company 12 Michigan Central Railway 12	$\frac{400}{1,207}$
Manitoulin and North Shore Railway	2,343
Maritime Coal, Railway and Power Company 12 " 12 " 4	162 7
	300 4
	6,326
Moncton and Buctouche Railway	801 2
	1,501 4 $1,281$ 2
New Brunswick and Prince Edward Island Railway, 12	1,490 4
New Brunswick Southern Railway 12 "	2,171 8
New Westmins, er and Southern Railway	2,047 4
Nova Scotia Steel and Coal Company	313 (
Orford Mountain Railway	$713 \ 6$ $4.259 \ 2$
	2,766 3
Onebec Central Railway 12 " 1	9,560 5
Quebec and Lake St. John Railway.	5,348 8
Quebec Railway, Light and Power Company	2,194 9
Quebec, Montreal and Southern Railway 12 "	$6,329 \atop 284 $
Red Mountain Railway 12 "Rutland Railway 12 "	87 6
Rutland Railway	500 0

APPENDIX B-Continued.

Detail of all payments for Mail Transportation in the Dominion of Canada, made within the Year ended March 31, 1909—Concluded.

CONVEYANCE OF MAILS BY RAILWAY-Concluded. -

Name of Railway.	Period.	Amount.
St. Lawrence and Adirondack Railway Salisbury and Harvey Railway Sandwich, Windsor and Amherstburg Railway. South Western Traction Railway Sydney and Glace Bay Railway Sydney and Louisburg Railway Temiscouata Railway Temiskaming and Northern Ontario Railway Tronsand Islands Railway Toronto, Hamilton and Buffalo Railway Toronto and York Radial Railway Vancouver, Victoria and Eastern Railway Vancouver, Westminster and Yukon Railway Victoria and Sidney Railway. Windsor, Essex and Lake Shore Rapid Railway	12 "	\$ cts. 2,859 28 2,340 00 675 00 200 32 1,002 65 1,115 60 5,651 92 10,835 32 730 00 3,248 74 2,350 56 2,138 39 1,175 31 455 72 458 28
Total		1,750,017 76

APPENDIX B—Concluded.

Detail of all payments for making and repairing Mail Bags, Mail Locks, &c., during the Fiscal Year ended March 31, 1909.

To whom paid.	Particulars of Disbursements.	Amount.
F. Webster & Sons. S. & H. Borbridge W. Willis & Son. S. S. Stratton.	Ferrules, slip label cases, clamp locks, &c	\$ cts. 19,910 40 11,826 86 9,970 75 6,882 03 5,692 10 3,179 09 2,430 25 1,831 04
Receiver General	Canada's share of cost of repairs of parcel post hampers, 1906-07 Customs duties on mail bagging, &c	1,740 80 1,773 75 1,577 53
M. Scarrów. Mrs. P. O'Donoghue F. Fardy Pritchard, Andrews & Co. C. Warner D. Choquette G. May & Sons L. J. A. Miller Hamilton Cotton Co. J. McKay. L. Desmarais J. McCormick R. H. Everest W. L. McNabb Grand Trunk Railway Canadian Pacific Railway Co. Columbian Mail Crane Co. Thornton & Truman Smith Railway Mail Service Great Northern Railway Modern Machine Co. Temiscouata Railway	Brass grommets and repair of parcel post hampers Repairing mail bags. do do Steel presses, lead seals, metal slips, &c Repairing mail bags. do Newspaper sacks, &c. Repairing mail bags Cotton cord. Lettering parcel post hampers and sacks, &c Repairing mail bags. do do Parcel post hampers. Erection and repair of mail cranes. do do do Repairs to locks, &c Mail cranes. Erection of mail cranes Erection of mail cranes Numbering mail bags, &c Erecting mail catch posts.	1,435 14 1,264 00 1,196 05 1,186 00 1,065 01 979 34 730 26 672 44 587 75 556 00 4447 39 345 63 300 0268 00 268 00 135 08 118 05 81 00 74 35 36 09 32 05 32 00 29 18
Atlantic and Lake Superior Railway. Canadian Northern Railway. Quebec Central Railway. Intercolonial Railway Canadian Express Co. C. Higgerty J. B. Lord. G. T. Cone.	do cranes	27 58 23 50 19 50 14 50 4 50 3 00 3 00 50
Collector of Customs	Rural mail delivery boxes Customs duty on delivery boxes Freight, storage and express charges on mail boxes, &c Total	18,000 00 5,400 00 598 58 103,021 38

W. J. GLOVER,

Accountant.


R. M. COULTER,

Deputy Postmaster General.

APPENDIX C

ACCOUNTING POST OFFICES

MONEY ORDER AND OTHER TRANSACTIONS



APPENDIX C.

MONEY ORDER TRANSACTIONS.

The number of Money Order Offices in operation on the 31st March, 1909, was

3,114, an increase of 196 over the previous year.

The total number of Orders issued during the year was 3,596,299 as against 2,990,-691 for the previous year. The aggregate value was \$52,627,769.84 as against \$49,974,-007.15 for the previous year.

2,489,070 of the Orders issued during the year with a value of \$36,577,551.50 were

payable in the Dominion of Canada.

1,107,229, with a value of \$16,050,218.34, were payable abroad.

The number of Orders issued abroad and payable in Canada was 515,094, with an aggregate value of \$7,794,750.86.

The number of Orders issued in Canada on the United States was 489,295, and the

value \$5,926,737.85.

The number of Orders issued in the United States on Canada was 411,128, and the value \$5,849,931.83.

The following statement shows the number and value of Canadian Money Orders and Postal Notes paid in the United States:-

	Number. year 1908.	Amount. year 1908.	Number, year 1909.	Amount. year 1909.
Money Orders	459,949	\$ 6,385,013 91	489,295	\$5,926,737.85
Postal Notes	369,680	653,333 71	317,174	536,082.55
	828.629	\$7,038,347 62	806,469	\$6,462,820.40

The following changes took place during the year, viz. :- Establishment of direct exchange of Money Orders with Trinidad and Tobago, so that the Advices pass direct from the offices of issue to the offices of payment without the intervention of Exchange Offices, on the same system as with the United States.

It may here be noted that Mexico is now the only country in America with which direct exchange of Money Orders is carried on under the old system, through Exchange

Offices.

Indirect exchange was established with Brazil, through Belgium, certain places in

China through Japan, and the Pelew Islands through Germany.

Money Orders formerly advised through the British Department for payment in the Argentine Republic are now sent through the Belgian Department, and Money Orders on Servia and Bulgaria are now advised through the British Department instead of as formerly, through the Swiss Department.

The amount deducted by the Belgian Department for intermediary service between Canada and Greece, Congo Free State and Uruguay was reduced from 1 of one per cent on first 100 francs and $\frac{1}{4}$ of one per cent on amounts above that figure, to $\frac{1}{4}$ of one per cent on amounts of all Orders.

The "Advice of Payment" system was extended to Germany and Mexico. This system permits the Remitters of Money Orders to obtain certificates of payment from the paying offices, at an extra charge of two cents.

APPENDIX C-Continued.

The average value of Money Orders issued during the year was \$14.63, and the average commission received from the public was 9.334 cents.

The total receipts from all sources amounted to \$375,603.32 and the total expenditure, including the salaries of the inside service at Ottawa, to \$324,885.40, leaving an excess of receipts over expenditure of \$50,717.92.

The average value of Money Orders issued in Canada, including both the local and foreign classes, and the average commission received thereon, are shown in the following

statement embracing the past fourteen years :-

Average value of Orders issued.	Average Com
of Orders issued.	
1896\$ 11 56	$9\cdot 42$ cents
1897 11 17	9 · 063 "
1898	9 · 371 · · ·
1899 13 63 -	10.095 "
1900	10.908 "
1901	10 651 "
1902 16 28	9 · 204 "
1903	9 · 285 "
1904	9 · 417 "
1905	10.054 "
1906	10.459 "
1907	11.033 "
1908	10.733 "
1909	9.334 "
1000	

APPENDIX C—Continued.

The following statement shows the receipts and expenditure for the year ended 31st March, 1909:

RECEIPTS.

Commission from public	335,690 29,582 10,330	45
\$	375,603	32
Expenditure.		
Salaries of head office, Ottawa:—		
Permanent clerks\$ 59,716 50 Temporary clerks		
Ottawa Money order exchange Office:—		
Permanent clerks 8,109 96 Temporary clerks 3,115 28 Extra help in November and December 1,083 25 \$ \$	80,163	51
Approximate cost of clerical force employed at money order duties in city offices	62,375 130,017	83
Balance of commission paid other countries Printing and stationery for head office Burrough's Adding Machines Typewriter and cabinet Children filing coses	30,432 1,954 2,600 150 200	$\begin{array}{c} 02 \\ 00 \\ 00 \end{array}$
Guides for filing cases Financial papers and journals Printing, stationery, date stamps, &c., outside service.	16 16,976	00
Excess of receipts over expenditure	324,885	
The state of the component of the state of t	.,,,,,,,,,,,,,,,,,,,,,,,,,,,,,,,,,,,,,,	_

^{*} Note.—The decrease in the surplus from that of last year may be attributed to the falling off in issues on Austria and Italy and the consequent diminution in profit in exchange, increased salaries at Head Office and the Exchange Office at Ottawa, and the payment for Adding Machines as well as \$1,800.00 for outside service printing properly chargeable against last year.

APPENDIX C-Continued.

MONEY ORDER TRANSACTIONS.

Analysis of the Money Order Business of the Dominion of Canada for the year ended March 31, 1909.

	Number of Orders.	Amount.	Tetal.
		S cts.	\$ ct
otal number and amount of Money Orders issued in—			
Ontario	1,300,202	16,746,090.00	
Quebec	641,800	9,758,107.35	
Nova Scotia	278,631	3,863,258.73	
New Brunswick	138,488	2,306,280.12	
Prince Edward Island	21,535	334,237.93	
Manitoba	328,988	4,862,383.78	
Saskatchewan.	295,262	4,681,144.50	
Alberta	235,790	3,453,638,50	
British Columbia	343,549	6,136,009.89	
Yukon	12,054	486,619.04	
Total number and amount of Money Orders issued	3,596,299	52,627,769.84	
otal number and amount of Money Orders paid in—			-
Ontario	1,318,232	16,951,261.15	
Quebec	550,731	8,625.661.15	
Nova Scotia	175,101	2,963,677.52	
New Brunswick	102,670	1,792,153.35	
Prince Edward Island	18,638	334,652.99	
Manitoba	447,430	6,671,854.29	
Saskatchewan	88,498	1,986,458.83	
Alberta	80,733	1,718,574.39	
_British Columbia	128,181	2,756,477.64	
Yukon	1,561	68,823.53	
Total number and amount of Money Orders paid	2,911,775	43,869,594.84	
Total amount of Money Orders issued and paid		96,497,364.68	

SESSIONAL PAPER No. 24

APPENDIX C-Continued.

MONEY ORDERS.

The number of offices situated in each of the several provinces of the Dominion for the past seven years was as follows:—

	1903.	1904.	1905.	1906.	1907.	1908.	1909.
Ontario	898	917	991	1,046	1,057)	1,089	1,150
Quebec	509	543	629	663	693	728	771
Nova Scotia	229	233	264	272	280	281	280
New Brunswick	137	139	151	158	160	164	169
Prince Edward Island	24	26	33	33	33	<u>ä</u> 33	33
Manitoba	130	4136	162	180	187 }	a 196	214
Northwest Territories	75	82	110.			og	
Saskatchewan				108	130	a 157	185
Alberta				56	78	96	123
British Columbia	118	129	145	150	163	166	182
Yukon	5	9	9	10	8]	8	7
Total	2,125	2,214	2,494	2,676	2,789	2,918	3,114

The number of money orders issued in each of the provinces during the past seven years is shown in the following statement:—

	1903-1904.	1904-1905.	1905-1906.	1906-1907.		1907-1908.	1908-1909.
Ontario	798,448	806,308	877,007	730,540)		1,152,301	1,300,202
Quebec	297,202	329,033	381,112	327,081		529,953	641,800
Nova Scotia	214,236	204,723	227,983	174,340		254,819	278,631
New Brunswick	87,543	88,388	94,370	73,059	rr.	113,616	138,488
Prince Edward Island	14,320	13,761	15,225	12,056	43	17,947	21,535
Manitoba	160,981	173,194	204,082	172,268	- 1	264,459	328,988
Northwest Territories	113,180	131,681			ŭ		
Saskatchewan			103,116	108,930		198,806	295,262
Alberta			83,857	86,990		169,413	235,790
British Columbia	163,016	159,883	175,943	150,097		276,777	343,549
Yukon	20,307	17,159	15,254	9,917)		12,600	_ 12,054
Total	1,869,233	1,924,130	2,178,549	1,845,278		2,990,691	3,596,299

The total sums received in each province for money orders issued during the same years were as follows (cents omitted):—

	1903-1904	1904-1905.	1905-1906.	1906-1907.	1907-1908. 1908-19	909
Ontario					\$17,356,484 \$16,746	
Quebec					9,258,568 9,758	
Nova Scotia	3,050,530	2,958,799	3,338,281	2,567,030	3,712,223 3,863	,259
New Brunswick	1,347,418	1,410,827	1,555,231	1,269,290	$_{x}$ 1,933,405 2,306	,280
Prince Edward Island	232,855	237,220	259,657	210,556	$\frac{296,515}{2}$ 334	,238
Manitoba	2,903,959	3,456,425	4,033,928	3,377,359	£ 4,480,227 4,862	,384
Northwest Territories	1,822,408	2,439,394			Í	
Saskatchewan			2,061,007	=2,138,630	3,510,023 4,681	,144
Alberta			1,395,302	1,456,456	2,756,393 $3,453$,638
British Columbia	2,925,188	3,029,673	3,605,314	3,290,050	6,116,945 6,136	,010
Yukon	877,289	799,144	693,348	462,719)	553,224 486,	,619
Total	\$29,652,811	\$32,349,475	\$37,355,671	\$32,160,098	\$49,974,007 \$52,627,	,769

Table showing the amount of Money Order transactions between the Dominion of Canada and other Countries, year by year, from July 1, 1867, to March 31, 1909.

				9-10 EDWARD VII., A. 1910
.: 	Amount of Money Orders payable in Canada.	99		592 620 863 1,331 1,517 1,654 1,667 871 861
ITALY.	Amount of Money in Orders issued in Canada.	00		11,482 23,373 39,373 31,478 31,478 39,636 48,636 48,761 57,558 48,671
HUNGARY.	Amount of Money Orders payable in Canada.	95		
Hun	Various of Money in benesi system Orders.	90		
HOLLAND,	Amount of Money of Money of Alone of Money of Alone of Al	Ø∌		
Horn	Amount of Money ni besses issued	S.		
GERMANY,	Amount of Money Orders payable in Canada.	00		5,612 7,137 7,147 7,447 9,700 9,700 9,700 10,618 10,480 10,262 13,295
GER	Amount of Money in bessel in Canada.	œ		23,039 23,039 23,039 23,120 33,269 31,269 31,269 31,369 31,369
NCE,	Amount of Money, Orders payable in Canada.	€		+ + + + + + + + + + + + + + + + + + +
FRANCE.	Amount of Money of in Driders issued in Canada.	oe		+ 8724 16,720 20,400 27,077 31,719 33,190 38,270 38,270 38,270 38,270 38,420 38,420
DENMARK, ICELAND & FAROE ISLANDS.	Amount of Money Orders payable in Canada.	66.		
Бемманк & Faroe	Amount of Money or Driders issued in Canada.	જ		
GIUM.	Amount of Money Orders payable in Canada.	€		41,295 3,333 4,550 4,686 4,937 4,937 4,937 1,743 8,654 8,654 1,260
Belg	Amount of Money of Orders issued in Canada.	es,		1146 1146 2718 2718 3726 7306 7306 15,876 11,774 11,774 11,778
AUSTRIA.	Amount of Money Orders payable in Canada.	95		
Aus	Amount of Money Orders issued in Canada.	69		
	Year.		1868. 1899. 1870. 1871. 1872. 1873. 1873. 1876. 1876.	1879. 1880. 1882. 1882. 1883. 1884. 1886. 1886. 1880. 1890. 1891.

CEC	AOLS	1 / 1	DAD	ER N	No. 24

SE	.5	O1	U	IN/	46	. г		\ r		1	IN	Ο.	2	т	
469	1,291	1,434	1,533	253	1,323	812	818	2,273	2,710	4,738	5,944	5,211	5,036	14,342	20,305
51,885	26,829	27,715	30,715	27,159	29,807	59,999	106,145	223,098	305,513	546,283	768,320	028,094	364,205	460,270	903,884
-:	:	:	:	•	:	:	:	:		:	6,133	8,550 1	5,327 1	8,6182	$6,192_{-1}$
:	:	:	:	:	:	:	:	:	:						
	:	:	:		:	:	:	:	:	:	\$102,		_		305,024
				:				:	:		:		2,97	7,236	6,65
:	:	:		:	:	:		:	:	:	:	:	8,052	22,673	23,227
5,469	5,630	5,579	5,433	7,184	19,632	8,218	6,587	4,224	15,660	34,067	25, 497	28,264	30,193	13,663	17,210
					28,650										
29.5	27.	32.8	28,	24,0	26,801	27,8	32.	32,	33,	52	61,8	72	G#	88	88,
41,279	39,792	39,537	37,860	43,019	43,768	47,344	51,860	54,505	71,180	75,555	90,029	104,825	93,649	157,071	164,922
							:					++2,619	3,592	6,333	7,388
		:										++2,814	14,567	17,449	16,636
13,223	13,734	11.387	13,470	10,482	14,445	9,832	12,470	12,082	11,523	15,618	24,121	33,050	24,955	33,201	34,103
18,357	11,957	8,966	8,311	15,792	11,436	10,855	11,356	15,464	17,392	29,935	46,387	53,149	54,811	96,161	95,290
										816	277	39,983	306	202	055
										*	30	30	26.	54,	81,9
															1496,655 81,9

Eight months' * Three months' business only, from April 1, 1904, to June 30. + Nine months' business only, from October 1, 1883. † From April 1, 1906, business only, from November 1, 1884. \$ Seven months' business only, from December 1, 1904. ** Nine months only.

Table showing the amount of Money Order transactions between the Dominion of Canada and other Countries, year by year, from July 1, 1867, to March 31, 1909.

			9-10 EDWARD VII., A. 1910
STATES.	Amount of Money of States	₩.	156,134 206,889 246,586 246,586 494,637 805,375 1,003,079 1,015,388 861,347 1,261,103 1,261,103 1,332,196 1,515,210 1,645,142
UNITED STATES.	Amount of Money Orders issued in Canada.	ŧ∕a	212,135 276,821 335,264 335,264 420,956 610,094 731,167 1,023,200 1,232,000 1,232,000 1,232,000 1,232,000 1,233,138,245 1,231,734 1,231,734 1,231,734 1,232,000 1,245,134 1,461,304 1,461,304
SWITZERLAND.	Amount of Money Orders payable in Canada,	¥5	696 696 11,856 19,661 1,661 82,852 82,963 7055
SWITZE	Amount of Money ni benesi sesued Octabers	€¢;	88.98.98.98.98.98.98.98.98.98.98.98.98.9
Sweden and Finland.	Amount of Money Orders payable in Canada.	H	
SWED	Amount of Money Orders issued in Canada,	₩.	
Norway.	A Monount to Money State of Money State St	€9	
No	Amount of Money Orders issued in Canada.	€	
Mexico.	Amount of Money Orders payable in Canada,	€	
	Amount of Money or Orders issued in Canada,	€£.	
PAN.	Amount of Money Orders payable in Canaca.	€	888* (693) 11.108
JAI	Orders issued in Canada.		# 1, 110 87068 8.997
	Year.		1868. 1870. 1871. 1872. 1873. 1874. 1876. 1876. 1879. 1881. 1888. 1888. 1888. 1889. 1889. 1889. 1889. 1889. 1889. 1899.

SESSIONAL PAPER No. 24
1, 451, 817 1, 352, 986 1, 516, 685 1, 605, 989 1, 492, 868 1, 902, 168 2, 866, 183 3, 783, 945 4, 167, 641 4, 167, 641 6, 100, 204 6, 100, 204 6, 100, 204
1, 634, 750 1, 443, 419 1, 354, 196 1, 376, 538 11, 376, 538 11, 689, 295 3, 173, 310 4, 422, 010 4, 422, 010 4, 423, 010 4, 423, 010 4, 423, 010 4, 423, 010 6, 385, 715 6, 385, 715 6, 385, 715 6, 385, 713
6688 6889 6889 6889 6889 6899 6899 6899
9,221 4,4,921 1,6,23 1,6,13 1,6,13 1,6,13 1,6,13 1,13 1,13
112.778 16.106 16.126 16.126 18.728 29.781
1100,557 1150,388 171,860 280,770
475 8,885 8,584 8,599 6,170 12,741
412,212 66,012 73,621 100,766 171,156
25.14.4 25.14.7 25.17.7 27.7 27.7 27.7
S. 18. 5. 5. 5. 5. 5. 5. 5. 5. 5. 5. 5. 5. 5.
1,108 1,812 932 932 932 1,627 1,554 1,554 1,574
19, 208 31, 764 61, 704 75, 870 80, 487 201, 467 201, 467 201, 465 201, 465 201, 465 201, 567 461, 567 481, 567 481, 567 733, 592 671, 914
1894 1895 1877 1888 1889 1800 1901 1902 1905 1905 1906 1909 1909
1894 1895 1887 1888 1889 1889 1980 1990 1990 1990 1990
1895. 1895. 1896. 1897. 1899. 1900. 1901. 1903. 1904. 1904. 1904. 1905. 1906.

*Nine months' business from October 1, 1889. † From March 1, 1902. ‡ Nine months' business from October 1, 1901. || Including all British Possessions and certain foreign countries between which and Canada there is no direct exchange of Money Orders. §One month's business from March 1, 1907. **Nine months only.

Table showing the amount of Money Order transactions between the Dominion of Canada and United Kingdom, and other British Possessions.

				9-10 EDWARD VII., A. 1910
	Amount of Money Orders payable in Canada.	Æ		
	Amount of Money Orders issued in Canada.	S.		
	Amount of Money Orders payable in Canada.	&		
Good	Amount of Money of Stone of in Canada.	86		
British Guiana.	Amount of Money Orders payable in Canada.	€ ?		
Виттян	Amount of Money Orders issued in Canada.	SP.		
Векиора.	Amount of Money Orders payable in Canada.	66		
Bera	Amount of Money of Money are issued in Canada.	₩		
ADOS.	Amount of Money Orders payable in Canada.	us.		300 6
Barbados	Amount of Money Orders issued in Canada.	€6		6
MAS.	Amount of Money Orders payable in Canada.	60		
Ванамая	Amount of Money Orders issued in Canada,	es-		
ZINGDOM.	Venount of Money of Money of Argers payable in Canada.	so.	87,437 94,308 110,585 121,644 142,301 156,888 171,487 174,160	188,116 178,082 176,067 176,067 177,030 176,304 178,294,543 294,543 294,543 294,543 304,115 383,263 383,263 383,263 383,263
United Кінсром	Amount of Money Orders issued in Canada.	€5	389,796 367,092 415,393 474,376 577,443 665,407 661,407 672,246 491,363	401, 474 383, 808 381, 894 387, 584 387, 584 387, 584 554, 150 827, 200 827
	Year.		1868 1870 1871 1872 1873 1874 1874	1877 1878 1878 1879 1889 1882 1882 1885 1885 1886 1889 1889 1890

SESS	IONA	I PA	APFR	No.	24

SESS	ION	AL	PAF	PER	No.	24	
		12 36	59	8 397	1,095 904	1,302 1,018	612
	126	125	122) 27].	£ 88	398 61	105 83	40 570
				+2,154	7,502 6,476	6,911 3,859	7,760
				+533	2,561	3,721 3,367	7,056
*1,531 1,840	1,624	1,900	2,513 1,637	2,138	3,102	4,717 2,136	2,483
*19 105 128	400 276	182 238	217 318	177 653	213 840	2,176 1,212	1,535
*411 1,208 1.501	2,537	3,001 3,376	3,347	2,189	3,790 6,106	5,042 2,442	3,378
*516 1,117 2,322	2,470	1,007 1,260	585 1,013	1,595 1,960	1,306 1,864	1,838	2,508
3,078 3,162 4,453	4,510	5,433	8,491 8,016	9,312 10,867	10,257	4,655	5,948
952 716 769	1,289	1,752 $1,570$	1,672	2,410	4,215 4,565	6,463	11,119
							1967 1964
							321 245
412,588 . 458,703 . 487 912	479,104 . 495,585 .	523,626. 524,665.	505,757 .	552,231 636,034	761,482 . 863,951 .	994, 425 805,090	1,338,460 1,388,207
845,930 909,273 818,334	775,866	793,615 819,647	928,665 1,023,039	1,172,580	2,209,742	2,745,587	5,293,743 4,727,436
1893 1894	1896 1897	1898 1899]	1900	1902	1904	1906 1907 (9 m.)	1908

‡ From October 1, 1904. * Six months' business from January 1, 1893. † From April 1, 1903.

TABLE showing the amount of Money Order transactions between the Dominion of Canada and other British Possessions-Continued.

			9-10 EDWARD VII., A. 1910
SLAND.	Amount of Money Orders payable in Canada.	69	
QUEENSLAND,	Amount of Money Orders issued in Canada,	6/0	
ORANGE RIVER COLONY.	Amount of Money Orders payable of Asaada.	••	
ORANGE RI COLONY.	Amount of Money Orders issued in Canada.	3€	
NEW Zealand,	Amount to throme Orders payable of Ganada.	<i>\$</i> ∌	
ZEA	Amount of Money or Managa in Orders issued in Canada.	\$ ∌	
NEW SOUTH WALES.	Amount of Money of Money or Orders payable in Canada.	€\$	
NEW WA	Amount of Money in benesi stabro Canada.	vo.	
Newfoundland.	Amount of Money Orders payable in Canada.	6€	3,112 6,514 9,142 9,604 9,603
NEWFOU	Amount of Money in Orders issued in Canada.	9 €	3,3,321 4,5321 4,5321 5,542 5,
ARD NDS.	Amount of Money Orders payable in Canada.	60	
LEEWARD ISLANDS.	Amount of Money or Orders issued in Canada.	€€	**
VICA D ESLAND.	Amount of Money Orders payable in Canada.	E.	4, 039 6, 481 18, 5057 19, 847 10, 847 10, 781
JAMAICA AND TURKS ISLAND.	Amount of Money Orders issued in Canada.	S	7,77 7,77 1,527 1,635 1,101 1,722 1,722 1,827 1,827
Kong.	Amount of Money Orders payable in Canada,	66	
Hong Kong.	Amount of Money or Orders issued in Canada.	\$€	3,163
	Year.		1868 1869 1870 1871 1872 1874 1875 1876 1876 1878 1889 1881 1883 1884 1885 1885 1886 1887 1886 1887 1886 1889 1889 1889

SESSIONAL PAPER No.	24
---------------------	----

SESSIONAL PAPER No. 24
1,384 1,384 1,384 1,589 1,578 1,578 1,419 1,717 1,271 1,893
1,007 1,1345 1,1345 1,1345 1,109 1,1
1,569 1,071 1,938 2,013
153 153 150 150
3, 425 4, 802 4, 802 4, 802 4, 803 6, 036 6, 036 9, 066 9, 066 9, 066 8, 519 10, 899 8, 519 11, 098
3,512 2,728 2,728 4,061 7,108 8,283 8,283 8,283 11,029 10,350 10,350 10,350 10,350 11,323 11,323 11,323
2, 2, 2, 2, 2, 2, 2, 2, 2, 2, 2, 2, 2, 2
4,887 3,866 3,866 3,504 6,215 6,897 7,717 8,117 8,117 1,453
127.33 226,034 1133,034 1133,034 1133,700 1133,700 1134,7
21,348 26,306 26,306 18,705 18,715 18,715 119,706 110,706 110,732 110,732 110,732 110,732 110,732 110,732 110,732 110,733 110,732 110,733 110,
4.672 4.672 1.141 1.141 1.171
888 8688 8688 8698 11,136 11,237 11,237 12,241 12,241 12,241 12,241 13,241 14,241 14,241 15,241 16,241 16,241 16,241 17,241 17,241 18,2
5,500 5,000
1,1404 1,115 1,1315 1,1315 1,146 1,167 1,1
619 619 619 672 623 623 623 623 623 623 623 623 623 62
3,8888 4,8564 4,057 8,712 1,234 1,23
1953 1854 1855 1895 1896 1898 1900 1901 1902 1905 1905 1905 1906 1906 1908 1908

*Three months' business only, from April 1, 1892. †From October 1, 1905.

Table showing the amount of Money Order transactions between the Dominion of Canada and other British Possessions—Concluded.

]	a l	Orders payable in Canada.		11,825
	Windward Islands.	Amount of Money	€€	
	WINI	Amount of Money in Dates issued in Canada.	%	350 352 352 352 351 1,519 1,166
	EST RALIA.	Amount of Money Orders payable in Canada.	6	355 949 1,807
	West Australia.	Amount of Money Orders issued in Canada.	6 €	#142 #142 863 1,629 1,096
	ORIA.	Amount of Money Orders payable in Canada.	€	2,665 2,730 2,730 2,730 2,730 1,730 2,034 3,034 3,502 8,83 8,83 8,83 8,83 8,83 8,83 8,83 8,8
	VICTORIA.	Amount of Money Orders issued in Canada.	46	3,004 2,866 3,145 3,170 3,170 4,520 4,631 5,436 5,531 5,531 5,531
	DAD.	Amount of Money Orders payable in Canada.	€0	2,132 4,983 7,632 8,791 15,051 14,523
	TRINIDAD.	Amount of Money Orders is Saued in Canada.	€/3	131 528 563 766 419 672 1,169
	VAAL.	Amount of Money Orders payable in Canada.	ø.	12,455 10,799 10,799 10,427 11,955 11,814
	Transvaal.	Amount of Money Orders issued in Canada.	₩.	256 1.652 2.171 2.171 2.165 2.165 3.331 4.843
	ANIA.	Amount of Money Orders payable in Canada.	€	293 450 244 371 283 284 294 294 503 606 606 636 636 636 838 838 838 838 838 838 83
	Tasmanta.	Amount of Money Orders issued in Canada,	₩.	243 886 886 886 887 1,682 1,773 696 540 3,110 1,334 1,133 1,133 1,133
	стн	Amount of Money Orders payable in Canada.	€€	436 396 5396 11,949 11,816 11,626 11,638 11,
	SOUTH	Amount of Money Orders is sened in Canada,	90	476 478 473 612 576 599 427 1,228 1,228 1,221 1,251 1,251 1,350 1,340
		Year.		1896. 1897. 1898. 1899. 1901. 1902. 1904. 1904. 1906. 1906. 1907 (nine montés)

*Nine months' business from October, 1, 1904. ‡Five months' business from February 1, 1906.

EXCHANGE of Money Orders between Dominion of Canada and other Countries for the years of 1907-1908 and 1908-1909 was as follows:

SESSIONAL PAPER No. 24

	P	Was	was as follows.	The state of the s				
		LSSOED	ISSUED IN CANADA.		To the state of th	PAYABLE	PAYABLE IN CANADA.	1
	Number.	Number.	Amount.	Amount.	Number.	Number.	Amount.	Amount.
	1908.	1969.	1908.	1909.	1908.	1909.	1908.	1909.
			es cts.	e cts.			S cts.	& cts.
Austria	55,796	50,281		1,496,654 82	918	1,539	54,295 87	
Barbados	5 G	956	321 93 11 119 88	245 53	330	72.00	967 48	964 25
	3,850	3,996	96,161 69	95,290 25	722	705 706	33,201 78	34, 103 89
Beiten Chiese	172	156	2,200 17	2,568 85	622	624	3,378 19	5,670 79
Cana of Good Hone	155	£ 5	1,535 02	2,337 47	205	524	2,483 69	2,962 28
Denmark	926	# 05 50 50 50 50 50 50 50 50 50 50 50 50 5	7,056 73	16 636 93	3356 9 2 2 2 2 2 2 2 2 2 2 2 2 2 2 2 2 2 2 2	345	7,760 17	7,144 32
F.11	6.	19	40 86	570 76	150	5 6	619 61	770 33
France	14,521	16,480	157,071 19	164,922 46	3,506	3,797	88,524 47	88,661 97
Grenada	4,543	4,874	84,332 99	80,981 35	1,293	1,497	43,663 17	47,210 76
Holland	1,497	1.526	22.673 70	93.297.41	926	905	7 936 85	8 820 6 830 84
Hong-Kong	409	3351	10,896 83	5,754 17	113	136	1,648 15	1.784
Humgary	7,490	7,443	329,467,40	305,024 10	313	300	18,618 16	16,192 61
Jamaica	4-5,715	104,05	2,460,270 32	1,903,884 55	2000	443	14,342 27	20,902 79
Japan	16.844	17,155	00 002,4	4,102 98	X 9	20% 20%	0,101 12	6,296 71
Leeward Islands	066	292	2,692 30	3,062 06	628	200	13 937 50	20,504 40
Mexico	236	223	5,918 38	4,353 66	157	236	2,410 30	4.782 68
Newfoundland	5,638	4,958	100,678 46	81,808,78	5,969	6,811	77,622 37	87,052 58
New Zoaland	009	889	12,243 15	14,455 56	326	405	4,931 89	7,068 97
Norman	201	208	10,238 93	13,324 91	571	929	9,857 77	14,098 88
Overnoo River Colour	5,677	4,996	171,156 57	145,924 62	281	340	12,741 66	14,919 91
Onemsland	277	22,5	327 52	SF 0GI	6 6	106	1,938 44	2,013 94
	213	181	4,443.86	3,690 30		105	1,271 91	1,893 09
St. Vincent	2 9	000	00 CF		103	<u></u>	2,687 78	2,500 12
	0.00	- GO	CG #000		68	67]	3,309 04	

EXCHANGE of Money Orders between Dominion of Canada and other Countries for the years of 1907-1908 and 1908-1909, was as follows:

Canada,	Amount. Amount. 1908.	\$ c. \$ c. \$ c. \$ c. \$ 7.5 c. \$ c. \$ c. \$ c. \$ c. \$ c. \$ c. \$ c.
PAYABLE IN CANADA	Number 1909.	65 491 251 48 533 41,128 6,838 411,128 67 57 515,004 77
	Number. 1908.	38 432 228 228 28 475 475 411 405,460 65 460 467,126
	Amount. 1909.	\$ c. 1,340 46 227,627 13 93,213 34 1,133 07 4,843 41 1,169 66 4,727,435 58 5,936,737 58 5,936,737 58 1,096 67 1,096 67
Issued in Canada.	Amount. 1908.	280,770 39 280,770 39 35,830 02 1,541 13 3,642 90 6,585,013 91 6,585,013 91 1,629 41 1,629 41
Issued 1	Number. 1909.	7, 189 2, 601 121 255 255 453, 807 489, 295 489, 295 78 78
	Number, 1908.	8,520 1,312 1,312 105 206 470,413 458,949 102 102 1,104,903
		South Australia Sweden + Sweden + Switzerland Switzerland Transval Trinidad Trinidad United Kingdom Victoria. West Australia.

^{*}Including Greece. † Including Finland. † Including all British Possessions and certain foreign countries between which and Canada there is not a direct exchange of Money Orders.

SESSIONAL PAPER No. 24

Table showing the General Operations of the Money Order System in the Dominion of Canada, year by year, from July 1, 1867, to March 31, 1909.

IL P	AFER	No. 24		10.0			, ,	7 -			_	cr		٠.		C. 10	-	6	_	-	10									
әψ	J %	Losses, sust conductin Money Or tem.	S cts.	2,355 55	1,584		2007		2017	4,239	6,166	929	147	285	101	82	885	4,295	25	1,179	3,112	*			:				:	:
98- 98- 89-	nogme miyan miyan s	Expenditure aries. Co tion to l ters, Pri Statione Statione	S cts.	30,655 65	31,746,97	33,225 68	40,366 85	42,271 89	46,502 19	56,260 25	51,740 06	49,112,00	47,222 93	46,287 42	27,722 %	22,449 62	77, 499 19	c83,211 35	76,216 09	76,845 15	88,309 21	*								
		Gross Rever Pees on Orders,	& cts.	29,942 57	33,477,71	38,495 55	44,682 25	53,019 45	54 360 99r	54,809 59	54,847 50	56,847 03	55,008 42	58,276 28	60,835 25	65, 655, 01	787.870 31	73,592 86	71,734 83	79,325 86	81,077 39	92,047 98	96,067 40	100,066 80	102,462 61	103,927 34	108,024 13	107,084 82	106,543 67	100,332,001
190	14O - 1	lo tanomA ni bensel sentanoO ni	& cts.	90,579 92	117,913,89			160,695 80								1,194,028 92	1.969.867.31	1,185,750 92	1,245,957 32	1,495,673 58	1,726,011 45	1,756,944 74	1,851,058 76	1,984,360 46	2,077,886 85	2,269,635 29	2,224,343 66	5,055,984 14	2,124,553 44	2,245,467 05;
	AYABLE.	In Other Countries.	& cts.	393,118 60				670,206 86								1,550,027,05		2,130,207 87	2,085,093 52	2,235,097 59	2,395,842 05	2,573,501 04	2,638,427 14	2,624,126 00	2,615,602 12	2,498,118 53	2,758,710 47	2,450,674 23	2,355,199 58	2,306,335 69
	Where Payable.	In Canada.	& cts.	2,959,762 80	3, 489, 610, 00	4,067,735 17	5,573,019 76	5,569,298 00	6, 132, 094 67	6,157,813 48	6,164,825 99	6,412,576 78	6,086,521 05	6,385,210 86	5,679,547 44	7 631 735 97	7.971.919 70	8,254,003 12	8,146,095 87	8,093,886 92	8,520,775 78	8,692,418 91	9,359,434,48	9,854,052 46	10,210,099 00		10,487,279 72			
lo -sI	anne	Total Ama Money O. Seed.	& cts.	3,352,881 40	3,910,249 95	4,546,433 85	5,154,120 13	6,239,505 86	6.711.538 98	6,866,618	6,856,821	7,130,895	6,788,723	7,207,337	2120,212	0,504,105	10,067,834	10,384,210	10,231,189	10,328,984	10,916,617	11,265,919	11,997,861	12,478,178	12,825,701	12,902,975	13,245,990	13,187,321	13,081,860	
		Total Xun Money O bens.		90,163									281,725																	1, 162, 209
rey.	Molf Res.	lo rabini MO rabio		515	800	571	63.1	699	188	136	754	269	51	0.17	900	6.50	998	882	910	933	944	064	1,027	1,080	1,120	1,168	1,193	1,261	1,310	1.543
И		Year.		868.	0.50	sal	678		18.5		877	878	879	280			30000	000	886.	887	888	889	890	891		893			988	

Table showing the General Operations of the Money Order System in the Dominion of Canada, year by year, from July 1, 1867, to March 31, 1909—Concluded.

ing the	Losses, sust conduct Money O tent.	& cts.	:			:		::						:	
Postmas- inting, ery and	Expeniture aries, C tion to ters, P r Station Station	& cts.							:			:			
mue from	Gross Reve Fees on Orders,	es cts.		143	978	122,598 40	100	9#6	031	464	845	692	003	690	
Other	to tanomA ii bənsəI səirtanoO sbaraS ni	& cts.	17	85	65	2,592,845 08	03	27	21	92	8	잌	09	20	
AYABLE.	In other Countries.	\$ cts.	821	772	248	3,631,969 01	367	124	337	166	108	245	378	218	
WHERE PAYABLE.	In Canada.	& cts.	082,658	001,224	148,520	14,324,288 86	423,034	761,077	706,474	410,484	133,565	958,855	836,628	577,551	
do tino	mA leteT O yanola bans	& cts.	518,480	467,997	203,069	17,956,257 87	549,405	868,202	652,811	349,475	355,673	160,098	974,007	652,769	
	Total Numer Uotal Numer U		1,164,857	1,061,373	1,074,922	1,151,024	1,446,129	1,668,705	1,869,233	1,924,130	2,178,549	1,845,278	2,990,691	3,596,299	
Money,	Number of		1,739	1,779	1,847	1,904	2,066	2,125	2,214	2,494	2,676	2,789	2,918	3,114	
	Year.		1898.	1899	1900	1901	1902	1903	1904	1905	1906.	1907 (nine months)	1908	1909	

city post offices engaged exclusively in the money order duties; also from the preliminary expenses incurred in organizing money order exchange with a number of additional countries, as stated in the report for the year ended June 30, 1883. b. Including the amount of the 'Void' orders of the previous years. c. Including payment for services partly chargeable to preceding year. * Under the system of accounts introduced July 1, 1888, these items cannot be given separately. This increase in the cost of management arises from the exhibition for the first time as a charge against the money orders system, of the salaries of clerks in

ACCOUNTING OFFICES, &c.

PROVINCE OF ONTARIO

STATEMENT showing the Accounting Offices in operation, the Gross Postal Revenue, the number and amount of Money Orders issued and paid, and the amount of Commission thereon; the value of Postal Notes paid; and the Compensation, Salary and Allowances paid to the Postmaster at each Office respectively, during the year ended March 31, 1909.

								9	-10	ΕĮ	οw	AR	D	VII	٠, .	Α.	19	10
Allow- ance towards Rent, Fuel and Light.	\$ cts.		13 00 175 00				44 00		13 90 135 90					50 00 100 00			25 25 26 26	
Forward Allow- ance,	\$ cts.		9 00 18 00	10 00		24 00			9 9 9 9 9 9	2-6	ر ا ا	55 55	64	:	:	25 00	:	
Salary.	\$ cts.	59 50 97 00	1,137 00															
Compensation paid to Post-masters on P. N. business,	e cts.	2 64 1 26	070	200 E	2 17	70 EL		1 65	4 77 1 80	10 23 33	1 44	သာ တောင် သည်				10 23		
Compensation paid to Post-masters on S. B. business.	\$ cts.	<u>: :</u>	0 92 11 49		n	2 33	-	6 20	19.86			20	15 56		G	24 24	5 03	
Compensation paid to Post-masters on M. O. business.	e cts.	6 38	13 106	10 s	. I	67	21 °	7.	118	500	9	113	104	86 g	3 E	38	17	200
Total Amount of Postal Notes paid.	& cts.	54 33 158 06	1,103	158	38	894 9.965	680	18:	200	126	16	1,685	1,961	520	9.50 1991	898	1 200	607
Total Amount of Money Orders paid.	& cts.	516 07 956 47	1,307 15 8,527 88															
Number of Money Orders paid.		78	831		83 45	1 731	375	· ×	9 9 9 9 86 9	13	36	915	1,531	274	107	1,086	181	. 101
Total Commission received from Public.	& cts.	12 12 15 27																
Total Amount of MoneyOrders issued.	e cts.	2,384 74 2,458 65																
Number of Money Orders issued.		140 240	2,466	383	280	1,570	215	273	167 2,838	131	165	2,610	2,226	885	322	2,002	439	711
Gross Postal Revenue.	& cts.		3,347 99		400 /4 490 18	1,564 58	674 40		207 56 1,942 51	130 87		3,295 19		807 26	2,010 35		325 13	
Name of Office.		Aberfeldy	Actinolite	Adolphustown	Ahmic Harbour	Ailsa Craig.	Alfred Station	Algoma Mills.	Algonquin	Allan Park	Allensville	Alliston	Almonte	Alton	Ameliasburg	Amherstburg	Amgart	

SESSIONAL PAPER No. 24	
888888888888888888888888888888888888888	
Server se	
6 6 6 6 6 6 6 6 6 6 6 6 6 6 6 6 6 6 6	
282888888888888888888888888888888888888	
98	
823288888888888888888888888888888888888	
20 1 2 3 3 3 3 3 4 4 1 1 0 0 0 0 1 1 1 1 0 1 1 2 1 1 2 1 1 1 1	
888888888888888888888888888888888888888	
652688888888888888888888888888888888888	
\$21£\$282858268586686586686686666666666666666	
447	
258282828282828282828282828282828282828	
2 1 1 2 1 2 2 2 2 2 2 2 2 2 2 2 2 2 2 2	
に	
8867778288842888285855786888388888 14888848888 14888842843888	
28	0
84-6235884-86-132884-86-16-8888-8888-8888-888-888-888-88-88-88-88	non
######################################	hov
: - ####################################	nding
\$ 50.00 \$ 50.0	7 Inch
685 23 28 28 28 28 28 28 28 28 28 28 28 28 28	1908
在	or 1.
	ctoh
Augus Appin Appin Appin Arden Arden Argale Argale Armow Armow Armprior Arduar Armori Asthom Asthom Asthom Asthom Asthom Asthory Armori Asthom Asthom Asthom Asthom Asthom Asthom Asthom Asthory Armori Asthom Ballinated Barrow Bay Barrow	a Accounting from October 1, 1908

a Accounting from October 1, 1908. b Including box rents.

APPENDIX C-Continued.

STATEMENT showing the Accounting Offices in operation, &c., in Ontario-Continued.

	9-10 EDWARD VII., A. 1910
Allow- ance towards Rent, Fuel and Light.	\$ cts. 175 00 1
Forward Allow- ance.	\$ cts. 58 00 58 00 6 00 6 00 6 00 7 00 7 00 7 00 7 00 7
Salary.	\$ CE. 1,180 00 854 00 8554 00 8554 00 8554 00 8554 00 8554 00 8554 00 8555 00
Compensation paid to Post-masters on P. N. business.	8 C C C C C C C C C C C C C C C C C C C
Compensation paid to Post-masters on S. B. busnness.	8 cts. 12 89 85 13 86 6 88 85 14 10 12 89 85 16 10 10 10 10 10 10 10 10 10 10 10 10 10
Compensation paid to Post-masters on M. O. business.	8
Total Amount of Postal Notes paid.	\$ cts. 1,794 10 1,212 886 1,212 886 1,212 886 13 73 73 886 1,659 53 73 886 1,465 10 1,465 46 1,465
Total Amount of Money Orders paid.	\$ c8.2 c8.3 c9.3 c9.3 c9.3 c9.3 c9.3 c9.3 c9.3 c9
Number of Money Orders paid.	6.88.25
Total Commission sion received from Public.	\$ 155.50 155.
Total Amount of Money Orders issued.	\$\frac{\pmu}{2}\\\\\\\\\\\\\\\\\\\\\\\\\\\\\\\\\\\
Number of Money Orders issued.	2, 2, 2, 2, 2, 2, 2, 2, 2, 2, 2, 2, 2, 2
Gross Postal Revenue.	\$ cfs. \$ 2, 28.3 0.6 \$ 2, 28.3 0.6 \$ 2, 28.3 0.6 \$ 3, 20.3 0.8
Name of Office.	Beamsville. Beaverton. Beaverton. Bedford. Park. Beechwood. Belfountain. Bervie. Berwick.

SESSIONAL PAPER No. 24
##################################
20 00 00 00 00 00 00 00 00 00 00 00 00 0
\$ 128.5.2.1 \text{Size}
25855555555555555555555555555555555555
150 150 150 150 150 150 150 150 150 150
Tabuxuxusususagaras a sayaasagasas osaan iraxaaraa iraxaaraa sayaasaa
11 23 6 6 6 7 7 8 8 8 7 8 8 8 8 8 8 8 8 8 8 8
4 7 4
88848788888888888888888888888888888888
88×8×8×8×4×6×6×6×6×6×6×6×6×6×6×6×6×6×6×6
829588888888888888888888888888888888888
852 881 889 65 85 85 85 85 85 85 85 85 85 85 85 85 85
2 3 3 3 3 3 3 3 3 3 3 3 3 3 3 3 3 3 3 3
207, 25 44 4 8 8 9 1 1 1 1 1 1 1 1 1 1 1 1 1 1 1 1 1
1. 1. 1. 1. 1. 1. 1. 1. 1. 1. 1. 1. 1. 1
- 11 - 12 - 12 - 13 - 13 - 14 - 15 - 15 - 15 - 15 - 15 - 15 - 15
2882477432724272 : 5 9 478888787688287778844984478638 :
8 8 8 8 8 8 8 8 8 8 8 8 8 8 8 8 8 8 8
######################################
##############################
1.45.17.20.20.20.20.20.20.20.20.20.20.20.20.20.
ਜ਼ਰੀ ਜੇਜ਼ੇਚਾਰੇ : ਲੀ ਜ਼ਰੀ ਚੀ ਜੀ
<u> </u>
7. 1. 1. 1. 1. 1. 1. 1. 1. 1. 1. 1. 1. 1.
1,771 1,77
follows): (Eagle? (Granc Granc Granc
wahe heaveood aygron on filed filed filed hol weel weel weel weel ford syde Divided as follows): Head office Brantford (E agle's Nest) Brantford (G rand View) Nest) Brantford Weel W
wahe
Bluevale Byth Byth Bytheswood Bookenygeon Bondhead Bondhead Bondhead Bondhead Bondhead Bondhead Bondhead Bondhead Bondhead Bondhead Bondhead Bondhead Bondhead Bondhead Bondhead Bondhead Brantford *(Divided as follows): Brantford *(Divided as follows): Brantford *(Divided as follows): Brantford *(Divided as follows): Brantford *(Divided as follows): Brantford *(Divided as follows): Brantford *(Divided as follows): Brantford *(Divided as follows): Brantford Brantford Bright Brookholm Brookhol
HARACO CO

a Accounting from May 1, 1908. b Accounting from Nov. 1 f Accounting from August 1, 1908.

APPENDIX C-Continued.

STATEMENT showing the Accounting Offices in operation, &c., in Ontario—Continued.

	9-10 EDWARD VII., A. 1	910
v e ds ds rds	\$ 6888888888888888888888888888888888888	
Allow- ance towards Rent, Fuel and Light.		22 ::
		8 :
Forward Allow- ance.	9 7 1 1 1 1 1 1 1 1 1 1 1 1 1 1 1 1 1 1	16
.y.	<u> </u>	
Salary	\$ 1,108	15 gg
pen- to to tr. N. eers N.	20 20 20 20 20 20 20 20 20 20 20 20 20 2	1 73
Compensation paid to Post-masters on P. N. business.	99	
on to to structure. B. B.	c68.	: :
Compensation paid to Post-masters on S. B. business	99	:::
on to to str. Eers [. O. ess.	0 0 0 0 1 1 4 0 1 1 0 8 1 0 0 0 0 0 1 1 4 1 0 0 0 0 0 0 1 1 4 1 0 0 0 0	
Compensation paid to Post-masters on M. O business.	* * * * * * * * * * * * * * * * * * *	
al funt funt tal des	0 0 0 0 0 0 0 0 0 0 0 0 0 0 0 0 0 0 0	5 01 0 48
Total Amount of Postal Notes paid.	8 0 0 0 1 1 1 1 1 1 1 1 1 1 1 1 1 1 1 1	
of vid.	60 0 0 0 0 0 0 0 0 0 0 0 0 0 0 0 0 0 0	
Total Amount of Money orders paid	8 8 8 8 8 8 8 8 8 8 8 8 8 8 8 8 8 8 8	4,17
Total Amount of Money Orders paid	L 01	
Number of Money Orders paid.	888 3 5 1 2 4 4 2 5 5 5 5 5 5 5 5 5 5 5 5 5 5 5 5	280 ₹
	8 5 5 5 5 5 5 5 5 5 5 5 5 5 5 5 5 5 5 5	
Total Commis Sion received from Public.	\$ 5522124-28224242582244182282441822	
of	\$\\ \text{7} \\ \text{7} \\ \text{7} \\ \text{7} \\ \text{2} \\ \t	
Total mount neyOrc issued.	\$ \$ \$ \$ \$ \$ \$ \$ \$ \$ \$ \$ \$ \$ \$ \$ \$ \$ \$	8,09, 10,09
Total Amount of MoneyOrder issued.		
Number of Money Orders issued.	1,081 1,581 1,581 1,581 1,581 1,581 1,081	330
Numbe of Money Orders issued.	21 1 1 2 12 6	
tal e.	8894838384868882848388888888888888888888888	- co
ross Posta Revenue.	\$ ccs. \$ ccs.	1,196
Gross Postal Revenue.		
fice.		
Name of Office.	st	
me o	Falls Strain Str	ton
Nai	Burk's Falls Burlington Burnt River Burntt's Rapids Byning Inlet Cache Bay. Cache Bay. Calaborie Calaborie Caledonia Canpobellyille Campbellyille Campbellyille Campbelloriil Canpington Canrington Canrington Carlingford Canrington Carlingford	Carpd d Carterton .
	A COCOCOCOCOCOCOCOCOCOCOCOCOCOCOCOCOCOCO	Can C Can

SESSIONAL PAPER No. 24
1
16 00 00 00 00 00 00 00 00 00 00 00 00 00
\$\frac{83}{408}\$\frac{90}{408}\$\frac{93}{408}\$\frac{90}{408}\$\frac{90}{108}\$\frac
44891730800000000000000000000000000000000000
10 1 2 4 5 3 3 2 4 1 2 2 3 3 2 3 3 3 3 3 3 3 3 3 3 3 3 3 3
8C 28 3 - 8C 2 - 4C 2 -
######################################
28. 28. 28. 28. 28. 28. 28. 28. 28. 28.
1, 158 2 2 2 2 2 2 2 2 2 2 2 2 2 2 2 2 2 2 2
2, 2, 2, 2, 2, 2, 2, 2, 2, 3, 3, 3, 3, 3, 3, 3, 3, 3, 3, 3, 3, 3,
28. 4. 4. 2. 2. 2. 2. 2. 2. 2. 2. 2. 2. 2. 2. 2.
8.5 8.4 1.1 1.2 1.2 1.2 1.2 1.2 1.2 1.2 1.2 1.2
28.8 2 2 2 2 2 2 2 2 2 2 2 2 2 2 2 2 2 2
Cartier. 1,001 80 52 62 62 62 62 62 62 62 62 62 62 62 62 62

e Accounting from February 1, 1909. J Accounting from January 1, 1909. g Including \$3.16 arrears. h Including Commission on Box Rents.

STATEMENT showing the Accounting Offices in operation, &c., in Ontario—Continued.

	9-10 EDWARD VII., A. 1910
Allow- ance towards Rent, Fuel and Light.	\$ cts. 31 0 250 00 250 00 1155 00 1250 00
Forward Allow- ance.	\$ cts. 226 00 226 00 58 00 20 00 12 00 12 00 17 00 17 00 27 00 54 00
Salary.	\$\text{cts}\$ \$\text{cts}\$ \begin{align*} 286 & 0 & 0 & 0 & 0 & 0 & 0 & 0 & 0 & 0 &
Compensation paid to Post-masters on P. N. business.	8 08 0 28 0 1 0 0 0 0 0 0 0 0 0 0 0 0 0 0 0 0 0
Compensation paid to Post-masters on S. B. business.	\$ cts. 7 66 7 7 66 24 46 68 37 7 8 37 7 8 45 10 93 10 93 11 11 11 11 11 11 11 11 11 11 11 11 11
Compensation paid to Post-masters on M. O. business.	\$ 28.68.88
Total Annount of Postal Notes paid.	\$\text{cts}\$\frac{2}{1} \\ \frac{2}{1} \\ \frac{2} \\ \frac{2}{1} \\ \frac{2} \\ \frac{2}{1} \\ \frac{2} \\ \frac{2}{1} \\ \frac{2}{1} \\ \frac{2}{1} \\ \frac{2} \\ \frac{2}{1} \\ \frac{2}{1} \\ \frac{2}{1} \\ \frac{2}{1} \\
Total Amount of MoneyOrders paid.	\$ 668.77 12.0 58.8 15.8 15.8 15.8 15.8 15.8 15.8 15.8
Number of Money Orders paid.	1,685 3,647 1,695
Total Commission received from Public.	\$ cts. 123 cts. 123 cts. 124 cts. 125 cts. 12
Total Amount of MoneyOrders issued.	\$ cts. \$ 673 4 1. \$ 673 4 1. \$ 673 4 2. \$ 759 76 2. \$ 759 76 2. \$ 759 76 2. \$ 759 76 2. \$ 759 76 2. \$ 759 76 2. \$ 759 76 2. \$ 759 76 2. \$ 750 76 2.
Number of Money Orders issued.	586 1, 434 1, 434 1, 434 1, 541 1, 541 1, 239 6, 809 6, 809 6, 809 6, 809 6, 809 6, 809 6, 809 6, 809 7, 117 1, 127 1, 12
Gross Postal Revenue.	\$ ct5. \$ ct7. \$ ct8. \$ 10.8 10
Name of Office.	Coe Hill Colborne Collborne Coldwater Collingwood Collinis Bay Colpoy's Bay Columbus Comber Comber Consecon Consecon Consecon Consecon Cookstown Copetwn Copper Cliff Copletton Copper Cliff Corletton Coptam Corlina

SESSIONAL PAPER No. 24
88888888888888888888888888888888888888
90
1
\$25 00 00 00 00 00 00 00 00 00 00 00 00 00
$\int\limits_{\mathcal{G}} \nabla \nabla \mathcal{G}_{\mathcal{G}} = \int\limits_{\mathcal{G}} \nabla $
23
X Ren x Ren
2 2 8 1 2 8 1 2 8 2 8 8 8 8 8 8 8 8 8 8
825489841.7586757750111711212885736574124242222222222
######################################
Commission of the commission o
H + 5 + 5 × 5 × 5 × 5 × 5 × 5 × 5 × 5 × 5
1, 538, 23 1, 538
8. 8. 8. 8. 8. 8. 8. 8. 8. 8. 8. 8. 8. 8
413 114 11 1 1 1 1 1 1 1 1 1 1 1 1 1 1 1
<u> </u>
888 6 5 5 5 5 5 5 5 5 5 5 5 5 5 5 5 5 5
25.59.99.99.99.99.99.99.99.99.99.99.99.99
1888 1
କରି ବିଶ୍ୱର କିଲ୍ଲିକ କିଲ୍ଲିକ କିଲ୍ଲିକ କିଲ୍ଲିକ କିଲ୍ଲିକ କିଲ୍ଲିକ କିଲ୍ଲିକ କିଲ୍ଲିକ କିଲ୍ଲିକ କିଲ୍ଲିକ କିଲ୍ଲିକ କିଲ୍ଲିକ କିଲ୍ଲ
2, 12, 13, 13, 13, 13, 13, 13, 13, 13, 13, 13
24
Bridge our. Landing Station our. res
and defectors sarbourr. sarbourr. sarbourr. con. con. no. no. no. con. con. no. no
10 10 10 10 10 10 10 10
Crysler. Gumberland. Gunberland. Gutter. Gutter. Jashwood. Davisville. Dean Lake Delaware. Denoried. Descripto. Dorone.
A * 5 = 1 + 1 + 2 + 2 + 2 + 2 + 2 + 2 + 2 + 2 +

9-10 FDWARD VII A 1910

APPENDIX C-Continued.

STATEMENT showing the Accounting Offices in operation, &c., in Ontario-Continued.

	9-10 EDWARD VII., A. 1910
Allow- ance towards Rent, Fuel and Light.	**************************************
Forward Allow- ance.	66 11 14 9 9 9 9 9 9 9 9 9 9 9 9 9 9 9 9 9
Salary.	\$ cfs. \$ cfs.
Compensation paid to Post-masters on P. N. business.	80 0 0 0 0 0 0 0 0 0 0 0 0 0 0 0 0 0 0
Compensation paid to Post-masters on S. B. business.	\$ cts. 1 63 2 98 30 39 30 39 14 4 39 18 11 4 4 39 10 633 6 63
Compensation paid to Post-masters on M. O. business.	8 2 2 2 2 2 2 2 2 2 2 2 2 2 2 2 2 2 2 2
Total Amount of Postal Notes paid.	\$\text{cts}\$ \text{cts}\$ \text
Total Amount of Money Orders paid.	\$\\ \text{7.11} \\ \text{7.12} \\ \text{7.12} \\ \text{7.11} \\ \text{7.12} \\ \text{7.12} \\ \text{7.12} \\ \text{7.12} \\ \text{7.13} \\ \t
Number of Money Orders paid.	1
Total Commission received from Public.	88 68 68 68 68 68 68 68 68 68 68 68 68 6
Total Amount of Money Orders issued.	\$\text{cts}\$ \text{cts}\$ \text
Number of Money Orders issued.	202 203 203 203 203 203 203 203 203 204 11,041 1,041 1,040 1,030 1
Gross Postal Revenue.	\$ 512 5 5 5 5 5 5 5 5 5 5 5 5 5 5 5 5 5 5
Name of Office,	e Farlscourt d Earlton d Eartton Eastwood, e Eastwood, e Eauclaire, e Eauclaire, Egauville Edgaville Eginton Eginton Filmira Eginton Elimira Eginton Elimira Eginton Eginton Eginton Eginton Eginton Eginton Eginton Eginton Eginton Eginton Eginton Eginton Eginton Eginton Eginton Eginton Eginton Emsoale Englehart Emiskillen Emsoale Englehart Emiskillen Emsoale Erin Emsoale Erin Essex Ethel.

SESSIONAL PAPER No. 24
65 26 26 26 26 26 26 26 26 26 26 26 26 26
25
\$ 2 2 2 2 2 2 2 2 2 2 2 2 2 2 2 2 2 2 2
26. 27. 1. 1. 1. 1. 1. 1. 1. 1. 1. 1. 1. 1. 1.
##
8 : 1 : 2 : 3 : 3 : 4 : 3 : 5 : 5 : 5 : 5 : 5 : 5 : 5 : 5 : 5
8212822323226000000000000000000000000000000
set sometime a manufamoda ada Ten re anna turbili
85 - 1 - 1 - 2 - 2 - 2 - 2 - 2 - 2 - 2 - 2
2 2 2 2 2 2 2 2 2 2 2 2 2 2 2 2 2 2 2
868389914803148081480818888389981488889989999898998
1,082 1,083 1,083 1,083 1,083 1,083 1,083 1,083 1,093
88.88 88.48 88
88888888888888888888888888888888888888
12828-478-488-8888-848-848-848-888-888-888-8
824286857878787878888887488888788888878888887888888
8276 6 7 7 7 7 7 7 7 7 7 7 7 7 7 7 7 7 7
and and the restriction of the r
7828882822882288228782878287838878288888888
2. 2. 2. 2. 2. 2. 2. 2. 2. 2. 2. 2. 2. 2
82 2 2 2 2 2 2 2 2 2 2 2 2 2 2 2 2 2 2
8, 2, 2, 3, 2, 3, 3, 3, 3, 3, 3, 3, 3, 3, 3, 3, 3, 3,
oonr J. West.
mm. The man be a second of the man be a seco
Byerton Bacter Falding Falls View Falls View Farnan's Point Ferenas Point Ferenas Ferenas Ferenas Ferenas Ferenas Ferenas Ferenas Ferenas Ferenas Ferenas Ferenas Ferenas Ferenas Ferenas Ferenas Ferenas Ferenas Ferenas Ferenas Fort Erne Fort Erne Fort Erne Fort Erne Fort Erne Fort Erne Fort Erne Fort Erne Fort Erne Fort Erne Fort Erne Fort Erne Fort Erne Fort Erne Fort Erne Fort Erne Fort Francis Fort Erne Fort Francis Fort Francis Fort Francis Fort Francis Fort Francis Fort Francis Fort Francis Fort Francis Fort Francis Fort William
- 東東京大学市場の関連では、全国市内市内市市市市市市市市市市市市市市市市市市市市市市市市市市市市市市市市市

Accounting d Accounting from June 1, 1908. a Accounting from Dec. 1, 1908. b Accounting from Jan. 1, 1909. e Accounting from May 1, 1908. from Oct. 1, 1908. j Accounting from Nov. 1, 1908. g Including commission on Box Rents.

STATEMENT showing the Accounting Offices in operation, &c., in Ontario-Continued.

	9-10 EDWARD VII., A. 19
Allow- ance toward Rent, Fuel and Light.	8 cts. 110 80 80 80 80 80 80 80 80 80 80 80 80 80
Forward Allow- ance.	8 cts. 120 00 00 00 00 00 00 00 00 00 00 00 00 0
Salary.	\$ cts. 1,282 50 2,57 60 2,57 60 4,73 60 1,282 5
Compensation paid to Post-masters on P. N. business.	*
Compensation paid to Post-masters on S. B. business.	8. CES. SS. SS. SS. SS. SS. SS. SS. SS. SS.
Compensation paid to Post-masters on M. O. business.	88 8 8 8 8 8 8 8 8 8 8 8 8 8 8 8 8 8 8
Total Amount of Postal Notes paid.	\$\\ \text{c}
Total Amount of Money Orders paid.	\$ cfs. 12, 187, 000 13, 885 51 35 14, 185 185 15, 186 185 16, 186 185 16, 186 185 16, 186 185 16, 186 185 16, 186 185 16, 186 185 16, 186 185 16, 186 185 16, 186 185 16, 186 185 16, 186 185 16, 186 185 16, 186 185 16, 186 185 16, 186 186 185 16,
Number of Money Orders paid.	1,096 1,096 1,136 1,289
Total Commission received from Public.	8884 8884 8884 8884 8884 8884 8884 888
Total Amount of Money Orders issued.	\$ cts. \$ cts.
Number of Money Orders issued.	1,958 1,958 1,057
Gross Postal Revenue.	6 cts. 152 38 cts. 152 38 cts. 152 38 cts. 152 38 1
Name of Office.	Garden River Georgetown. b Gillies Depot. b Gillies Depot. b Gillies Depot. Glanmis. Glennford. Glennford. Glennford. Glennford. Glenova. Glenova. Glenova. Glenova. Glenova. Glenova. Glenova. Glenova. Glenova. Goderich. Greenvod. Granton. Greenwood. Greenwood.

SESSIONAL	PAPER	No. 24

SESSION	NAL PAPER I	No. 24				
125 00 475 05 13 00 50 00						25 5 5 5 5 5 5 5 5 5 5 5 5 5 5 5 5 5 5
88 000 11 37 7 00 3 00		38 00	28 00	25 00 25 00 14 00	22 00 20 20 3 00	18.00
2,904 00 105 00 548 00						163 90 730 90 730 90 418 50 84 90 1,698 90 518 90 76 90
14 29 27 59 12 32 12 27	913995 1 76 0 74 0 28 3 40 4 40		3 0 10 1 2 x	3 4 co 14 co 15 ro	685131831 686131831	
14 49 11 81 9 09	0 98 0 98 41 26 6 95	0 29	6 76	1 7 1 1 7 1 1 2 1 9 9 9 9 9 9 9 9 9 9 9 9 9 9 9 9		7 24 26 88 0 22
70 43 290 96 3 87 40 98	247 61 83 63 83 63					25 12 4 13 15 15 15 15 15 15 15 15 15 15 15 15 15
1,083 23 1,634 47 116 95 476 87	62,368 21 24 75 22 00 16 00 491 10					134 34 439 34 593 11 1,199 10 1,199 10 40 00 60 00
6,891 84 20,308 26 1,704 01 4,602 55	20 707 22 23 24 25 24 25 25 25 25 25 25 25 25 25 25 25 25 25					8,336 59 5,731 09 3,136 06 3,136 06 3,503 10 1,282 16 2,304 27 610 41
1,088 1,088 75 238	44,288 7 2 2 37 31	5 67	1,142 84 84 26 17 1,372	182 132 132 132 132 132 132 132 132 132 13	2.01 ± 4.01 51 2.01 ± 4.01 51 2.01 ± 3.01 51	134 346 255 65 65 65 67
134 89 613 38 7 88 121 48	2,059 92 80 89 27 03 30 42 607 48					1625346 162534 162534 16354 163534 163544 163544 163544 163544 163544 163544 163544 163544 163544 163544 163544 163544 163544 163544 163544 163544 163544 163544 16354 163544 163
22,670 43 98,957 01 1,612 27 17,833 37	247,934 94 7,371 43 3,478 83 2,750 39 62,129 18 16,984 79					35,598 38 11,057 33 15,431 64 1,243 68 21,658 55 7,006 55 3,494 91
1,616 7,002 78 965	19,111 1,272 339 4855 6,181 2,083	164 1838 1938	389 695 324 240 107	1,966 616 829 1,412 1,964 4,125	22 8 6 1 8 6 7 6 6 6 6 6 6 6 6 6 6 6 6 6 6 6 6 6	282,1 282,1 293,2 40,4 40,4 40,4 40,4 40,4 40,4 40,4 40
2,386 86 8,691 41 204 77 1,211 79 *184,746 09						1, 694 71 1, 694 71 890 71 215 15 5, 142 34 421 01 1, 085 46
Hagersville Haileybury Haley Station Haiburton Hauniton	Divided as follows):— Head Office Sub Office No. 1 " " " " " " " " " " " " " " " " " "	d " " 6 cCrown Point Momit Hamilton Hammond.	lanner lanover Harrictsville Harriston West Harriston.	Harrowsmith Harwich Harwick Havelock Hawelock Hawelock	Hawkssule Hawkreyille Hawtrey Haysville Heavlice Heavlice	Heissall

a Accounting from December, 1908. b Accounting from Oct. 1, 1908. e Including commission on Box Rents. d Accounting from June 1 to October 31, 1908. e Accounting from June 1, 1908. f Salary, &c., entered in Auditor General's report. g Commission to non-accounting offices, &c. h Non-accounting from June 1 to August 1, 1908. i Accounting from October 1, 1908. j Accounting from February 1, 1909.

STATEMENT showing the Accounting Offices in operation, &c., in Ontario-Continued.

	9-10 EDWARD VII., A. 1910
Allowance towards Rent, Fuel and Light.	\$ cts. \$ 2000 \$200 \$200 \$200 \$200 \$200 \$200 \$2
Forward Allow- ance.	\$ cts. 10 00 22 00 60 00 60 00 8 00 9 00 9 00 8 00 178 00
Salary.	\$ cts. 127 00 127 00 128 00 155 00 1
Compensation paid to Post-masters on P. N. business.	8 0 0 0 0 1 0 0 1 0 0 4 4 4 2 0 0 0 0 0 0 0 0 0 0 0 1 0 0 1 0 0 1 0 0 1 0 0 1 0 0 1 0 0 1 0 0 1 0 0 1 0 0 1 0 0 1 0 0 1 0 0 0 1 0 0 0 1 0 0 0 1 0 0 0 0 1 0 0 0 0 1 0 0 0 0 1 0 0 0 0 1 0 0 0 0 1 0 0 0 0 1 0 0 0 0 1 0 0 0 0 1 0 0 0 0 1 0 0 0 0 1 0 0 0 0 1 0 0 0 0 1 0
Compensation paid to Post-masters on S. B. business.	\$ cts. 1 141
Compensation paid to Post-masters on M. O. business.	8 c 8 c 8 c 8 c 8 c 8 c 8 c 8 c 8 c 8 c
Total Amount of Postal Notes paid.	\$ cts. \$ cts.
Total Amount of Money Orders paid.	\$ cts. \$ cts.
Number of Money Orders paid.	24
Total Commission sion received from Public.	\$\\\\\\\\\\\\\\\\\\\\\\\\\\\\\\\\\\\\\
Total Amount of Money Orders issued.	\$ cfs. \$ cfs.
Number of Money Orders issued.	1,000 1,000
Gross Postal Revenue.	\$\text{cfs}\$ \$\
Name of Office.	Hillier. Hillsburgh Hillsburgh Hillsdale Hillton Holland Centre. Holland Landing Holstein Holstein Holstein Honstein Honstein Honstein Honning's Mills. Humber Bay. Humberslone. Humberslone. Humberslone. Huntsville. offyde Park Corner. Hymners. Indian River. Indian River. Inderton Indian River. Inderton Indierton Indierton Inderton Invord Invo

SESSIONA	L PAPER	R No. 24				
				888888888888888888888888888888888888888	383 : : 688	00000000000000000000000000000000000000
32,33,00	61 	1223 228	21.02.491	:: :::::::::::::::::::::::::::::::::::		150 150 150 150 110 110 1 to no
:::::::::::::::::::::::::::::::::::::::	:8 :88	8:::8	: 88: :	28 2 3 3 4 5 6 6 6 6 6 6 6 6 6 6 6 6 6 6 6 6 6 6	3 :0 : : :	14 00 55 00 wember
: : : : : : : : : : : : : : : : : : :		5	: : : : : : : : : : : : : : : : : : :			T
0 % 0 % 0 0				888888888888888888888888888888888888888		8888
22 22 22 22 25 E	2522	4	1,000	218 218 218 218 218 506 119 116 116 116 116 116 116 116	# # # # # # # # # # # # # # # # # # #	1,035 1,035 150 190 168 ting fr
38.73.88	82585	2 8 8 2 8 8 8	8 - 9 - 8 - 8 8 - 9 - 8 8 - 9 - 8 8 - 9 - 8 8 - 9 - 8 8 - 9 - 8 8 - 9 - 8 8 - 9 - 8 8 - 9 - 9 - 8 8 - 9 - 9 - 8 8 - 9 - 9 - 9 - 8 8 - 9 - 9 - 9 - 9 - 9 - 9 - 9 - 9 8 - 9 - 9 - 9 - 9 - 9 - 9 - 9 - 9 - 9 -	8 1 2 4 8 1 8 3 4 1 8 3 4 1 8 3 5 1 8 5 1 8 5 1 8 5 1 8 5 1 8 5 1 8 5 1 8 5 1 8 5 1 8 5 1 8 5 1 8 5 1 8 5 1 8	1 3 3 3 3 3 3 3 3 3 3 3 3 3 3 3 3 3 3 3	3 25 7 44 1 93 1 03 5coun
		,,,,,,,,,,,,,,,,,,,,,,,,,,,,,,,,,,,,,,,	H		≥ 35	d Ac
86 98	: : : :	3.5	97 : : : : : :	9	· · · · · · · · · · · · · · · · · · ·	1 99 8 62 0 76 noral
			= = = = = = = = = = = = = = = = = = = =			11 18 18 0 1908. or Gen
				888888848658		8 47 6 99 7 01 7 28 iit 1, iidito
1,0110	2222	. 9 \ 9 4 \	511 61.83		5 · · · · · · · · · · · · · · · · · · ·	148 56 27 17 17 Apri
				2522233222233		1 65 1 65 2 22 from
E 2 4 2 2 3	22.4.17	11 × 2 × 4		1 1 1 1 1 1 1 1 1 1 1 1 1 1 1 1 1 1 1	55 55 58 58,573 192 123	1,646 764 178 132 132 14ing
				82824=242888	884 : 1248	17 17 15 15 15 06 06 06 06 06 06 06 06 06 06 06 06 06
1,098 554 828 1,210 170 5,542	2,476 915 386 1,450	2,446 2,446 1,588 381 381 2,276	74, 6,1,1,0,2,1,1,0,2,1,1,0,2,1,1,1,1,1,1,1,1	8272 834 834 834 834 834 834 834 834 834 834	9,717 255 329 329 270,050 100 394	13,237 5,610 542 1,359 c Ac
			- 0	-		:
\$2555 250 250 250 250 250 250 250 250 250	E 22 23 25 25	28222825	8 8 8 E	<u>គេមក្ខុងមាន 4855</u>	2 2 1 : 8 2 2 1 1 1 1 1 1 1 1 1 1 1 1 1 1 1 1 1	
					:	:8 <u>6</u>
				15		88 07 91 73 47 15 47 15 27 06 on on ber 1,
			00		*	5 3
				2238258252525 2238258244583		22 83 35 39 55 62 62 81 conn
11,02 1,67 1,67 16,17 16,17	8,4,51,0,0 5,2,5,0,0	,	25,8,21 5,8,21 5,8,57,9,8	20 869 12 88	0,538 1,730 1,176 1,176 8,212 7,88	27, 422 83 16, 195 39 9,315 62 4,702 81 ading commi
						Inch
27.1 95.1 146 158 186 186 1,413	395 453 667 586 986	25.5 25.5 25.0 25.0 25.0 25.0 25.0 25.0	2,182 150 150 110 110 110 110 110 110 110 110	160 160 160 185 185 185 185 185 185 185 185 185 185	400 68 08 1123 1133 1,133	3,478 1,332 658 658 412 6 1
F818.018.0	800	# : 2 10 10 0 D = #	- N 01 # 10 M 0		: = = = = = = = = = = = = = = = = = = =	33.7.2.
444 97 374 02 113 13 320 02 149 03 2,018 50	84888888888888888888888888888888888888	335 25 25 25 25 25 25 25 25 25 25 25 25 25	2 409 57 214 42 3,681 44 552 76 177 48 6 544 19	461 484 484 484 484 484 484 484 484 484 48	165 84 165 84 171 50 *47,058 42 43,807 01 2,393 00 2,393 00	3,089 87 1,110 82 1,110 82 376 51 314 43 er 1, 190
ei 201	4 33 21 (- 2	- m - 7 - 0 E	2 409 3,681 532 177 14 77	- 4 4-4-21-01149167	* * * * * * * * * * * * * * * * * * *	3,6 1,1 1,1 1,1 1,1 1,190s
	*					Decen
				ge. tation.	follows): No. 1	rom J
					ZZ ZZ	rom f
Poin	and	RECORD REPORTS	94	lge.	idge.	t
Jackfish Jackson's Point. Jamestown Janetville Jarvis	Jasper Jerseyville John Island	rordan Stateon Kagawong Kakabelan Falls, Kars, Keady Kearney	Keewatin d'Kelvin. Kemptville. Kemore. Kennore.	Kent Bridge Kerwood Kerwood Keswick Ketleby Kilbride Killalow Station C Killarow Kinberley Kinberley Kinberley Kinburn Kinburn	Kingsbridge Kingsmil Kingsrail Kingston Tovided as follows): Head other. Sub. office No. 1	Kingsville
Jack James James Jarra Jarry	Jasper Jerseyv John Is Jordan	Kaga Kara Kara Kean Kean	Kem Kem	A STANKING S	EXTENSION AND AND AND AND AND AND AND AND AND AN	King Kint Kint Kipp

9-10 EDWARD VII., A. 1910

APPENDIX C-Continued.

STATEMENT showing the Accounting Offices in operation, &c., in Ontario-Continued.

Allow- ance towards Rent, Furland Light.	\$ cts.	50 00 13 00 19 00							25 6 6 6 6 6 6 6 6 6 6 6 6 6 6 6 6 6 6 6	: :
Forward by Allow- By Ance. F	& cts.	3 00		14 00		30 67 16 00	92 00 hc 51		88 88 90 90 90 90 90 90 90 90 90 90 90 90 90	
Salary.	& cts.								314 00 890 00 91 00 94 00	
Compensation paid to Postmasters on P.N. business.	\$ cts.	20 00 00 00 00 00 00 00 00 00 00 00 00 0	13 16 1 68 1 73				16 ±1 5 25 3 10 76		15 02 15 14 1 94 0 56	d593 15
Compensation paid to Post-masters on S.B.	\$ cts.	8 17 6 68	38 54	: 70 44			3 90 24 03		\$ 25 22 15 	
Compensation paid to Post-masters on M.O. business.	& cts.	42 22 31 39 12 02 15 93	827	11 80 80	4821£	02 02 03 04	140 171 16	. 18.4.1	17 39 132 93 4 31 6 78 35 11	
Total Amount of Postal Notes paid.	\$ cts.	308 279 98 150	1,060 98 88	232 310 834	297 1287 1287	512 165 24 25	1,787 153 455 123	9,821 186 550 2,199	627 19 627 19 53 29 83 87 237 84	99,114 85
Total Amount of Money Orders paid.	\$ cts.	3,673 48 2,092 40 1,071 09						84,775 95 2,837 67 1,665 52	7,649 39 7,549 39 7,549 39 922 30 2,401 24	690,260 92
Number of Money Orders paid.								4.0	231 481 39 62 62 62 151	57,260
Total Commission received from Public.	\$ cts.	75 64 18	231 16 33 33 33 33 33	24 38 114	322 328 8	311 31 4	22432	199 47 983 995	42 74 261 82 6 73 10 35 46 26	840 73
Total Amount of MoneyOrders issued.	\$ cts.								9,130 12 45,214 89 1,297 21 1,667 19 7,069 97	113,323 04
Number of Money Orders issued.			• •	,					3,203 98 98 154 815	10,157
Gross Postal Revenue.	\$ cts.	809 44 956 20 255 02 386 01			1,631 04 404 53 1,265 22	1,839 61 238 63 388 29	4,903 32 237 17 476 74 78 59		9, 235 28 149 67 156 29 156 29 156 29 156 29 156 29 156 29	124.870 19
Name of Office,		Kirkfield. Kirkton. Kleinburg.	Lakefield Lakeport L'Amable	Lambeth. Lambton Mills. Lanark.	Lancaster	Latchford Laurel. aLa Vallée.	Leamington. Lefaivre. Lefroy.	Lindsay Linwood Lion's Head	Little Britain Little Current Little Current Loshin Londesborough	*(Divided as follows): Head Office

SESSIONAL	PAPER	No.	24

SESSIONAL PAPER No. 24	
######################################	•
6 0 0 0 0 0 0 0 0 0 0 0 0 0 0 0 0 0 0 0	
100 00 00 00 00 00 00 00 00 00 00 00 00	
◆25288888888888888888888888888888888888	7
1 1 1 1 1 1 1 1 1 1 1 1 1 1 1 1 1 1 1	
8885446654466583338346856833566668888888888	
88.88.88.88.88.88.89.89.11.12.12.12.12.12.12.13.13.13.13.13.13.13.13.13.13.13.13.13.	
688 888 888 888 888 888 888 888 888 888	
######################################	
\$\frac{2}{2} \text{Sign} \text	
844 844 845 845 845 845 845 845 845 845	
2. 2. 2. 2. 2. 2. 2. 2. 2. 2. 2. 2. 2. 2	
bSub-office No. 1. " " " " " " " " " " " " " " " " " " "	

a Accounting from Jan. I, 1909. b Accounting from June I, 1908. c Salary, &c. entered in Auditor General's report. d Commission to non-accounting offices &c. c Accounting from Oct. I, 1908. f Accounting from May I, 1908. g Including \$10 arrears night duty. h Including \$2.50 arrears.

STATEMENT showing the Accounting Offices in operation, &c., in Ontario-Continued.

	9-10 EDWARD VII., A. 191
Allow- ance towards Rent, Fuel and Light.	**************************************
Forward Allow- ance.	60 c c c c c c c c c c c c c c c c c c c
Salary.	\$ cts. \$ cts.
Compensation paid to Post-masters on P. N. business.	89.29.41.03.00.02.25.29.29.29.29.29.29.29.29.29.29.29.29.29.
Compensation paid to Post-masters on S. B. business.	\$ cts. 2 2 7 7 8 6 6 8 8 10 10 10 10 10 10 10 10 10 10 10 10 10
Compensation paid to Post-masters on M. O. business.	**************************************
Total Amount of Postal Notes paid.	\$ cts. 1,304 9 9 161 14 4
Total Amount of Money Orders paid.	\$\text{cts}
Number of Money Orders paid.	111 2 2 2 2 2 2 2 2 2 2 2 2 2 2 2 2 2 2
Total Commission received from Public.	8 cc 8 8 8 1282 1282 1283 1283 1283 1283 128
Total Amount of MoneyOrders issued.	\$ cts. \$ cts. \$ 0,025 cts.
Number of Money Orders issued.	1,070 1,272 1,272 1,282 1,66 1,66 1,683 1,588 1,
Gross Postal Revenue.	\$ cts. \$ cts. \$ 23.2
Name of Office,	Marlbank Marshville. Marshville. Marshville. Marshville. Marysville. Maysville. Maxwell. Maxwell. Maxwell. Maynooth Maynooth Medowvale Medowvale Merdin. Merrickville. Merrickville. Merrickville. Merrickville. Mildhand.

SESSIONAL PAPER No. 24	
138322±3383355555555555555555555555555555	-
18 00 12 25 60 00 00 00 00 00 00 00 00 00 00 00 00	ssion on bc
25	-
400000401000004400101014111000004 \$\$6882490115882\$688868888896888888888888888888888888	4 05 2 29 1 29 7 Includin
	1908. d
82849-41-41353825-2247-4188-23438-8-1-2188-8-24428-8-1-2188-8-24428-8-1-2188-8-24428-8-1-2188	67 28 er 1,
######################################	96 96 Nov
### 1	36 48 27 nting
1, 1, 1, 1, 1, 1, 1, 1, 1, 1, 1, 1, 1, 1	1,318 623 1,385 c Accor
$\frac{1}{666} = \frac{1}{666} = \frac{1}$	119 106 84 1909.
827887820078887878787878787787787878878878878878	-
88 88 88 88 88 88 88 88 88 88 88 88 88	05 52 mo
1, 1, 1, 1, 1, 1, 1, 1, 1, 1, 1, 1, 1, 1	837 442 211 b Accor
### ### ### ### ### ### ### ### ### ##	628 84 298 34 161 54 ber 1, 1908.
Mohawk. Molesworth Molesworth Monkton. Montcolo. Montreal River Moortched Moortched Mortisburg Mourtain Mowton Mountain Grove Mount Forest. Mount For	New Durham

9-10 EDWARD VII., A. 1910

STATEMENT showing the Accounting Offices in operation, &c., in Ontario—Continued.

Allow- ance towards Rent, Fuel and Light.	8. 500 500 500 500 500 500 500 500 500 50
Forward Allow- ance.	25 cts. 211 S 00 Cts. 25 00 Cts.
Salary.	\$\sigma\$ cts. 1,051 00 2,524 00 2,74 00 1,738 50 1,1788 50 1,1788 50 1,1788 50 1,1788 50 1,178 00 1,178 00 1,18 00 1,
Compensation paid to Post-masters on P. N. business.	84 56 88 25 12 12 12 12 12 12 12 12 12 12 12 12 12
Compensation paid to Post-masters on S. B. business.	\$ cts. 11 93 11 93 11 93 16 00 17 18 29 81 18 13 18 13 18 13 18 63
Compensation paid to Post-masters on M. O. business.	88218647388687188888878888878888888888888888888
Total Amount of Postal Notes paid.	\$ 048. \$ 93.8 4.6 5.0 1.0 6.2 \te
Total Amount of Money Orders paid.	\$\$ c65. \$\$ 25 416 90 90 416 90 90 416 90 90 90 90 90 90 90 90 90 90 90 90 90
Number of Money Orders paid.	258 1 1414 1 141
Total Commission received from Public.	8. 25. 25. 25. 25. 25. 25. 25. 25. 25. 25
Total Amount of Money Orders issued.	8 C65. 17, 462 39 17, 462 39 17, 462 39 18, 7190 19 19 19 19 19 19 19 19 19 19 19 19 19
Number of Money Orders issued.	2 9 324 4 356 2 505 2 505 2 505 2 505 3 553 3 553 4 103 4 103 5 103 6 103 8 103 8 103 8 103 8 103 9 103 1 1,03 1 1,0
Gross Postal Revenue.	\$ 6.58.92 \$ 768.92 \$ 768.92 \$ 768.92 \$ 768.92 \$ 768.92 \$ 778.92 \$ 778
Name of Office.	New Hamburg. New Jiskead New Liskead New Lowell New Lowell New Word New Word New Toronto Niagara Falls. Niagara Falls. Niagara Falls. Niagara Falls. Niagara Falls. Norgara-on-the-Lake Norland Norland Norland North Augusta North Bay a North Bay a North Bay a North Port.

SESSIONAL	PAPER	No. 24
-----------	-------	--------

SESSIONAL PAPER No. 24	
75 90 6 00 6 00 75 00 13 00 14 00 14 00 17 00 18 00 18 00 19 00 10	88 39 69 65 75 69 69 69 69 69 69 69 69 69 69 69 69 69
22 00 11 1 00 10 10 10 10 10 10 10 10 10 1	00 99 17 14 66 17 14 66 17 17 17 17 17 17 17 17 17 17 17 17 17 1
88355888833388888	950500000000000000000000000000000000000
646 650 650 657 657 657 657 657 657 657 657 657 657	25.00 100 100 100 100 100 100 100
368825252525252525	28 148 148 1888 244 248 184 28 26 26 26 26 26 26 26 26 26 26 26 26 26
2008-8184001- 888 :	
20 0 0 0 0 0 0 0 0 0 0 0 0 0 0 0 0 0 0	9 2 2 2 2 2 2 2 2 2 2 2 2 2 2 2 2 2 2 2
33. 90 80 80 80 80 80 80 80 80 80 80 80 80 80	
: 8864888488888	- 198 88 88 88 88 88 88 88 88 88 88 88 88 8
200 00 00 00 00 00 00 00 00 00 00 00 00	: : : : : : : : : : : : : : : : : : :
885085555888865588	273222222222222222222222222222222222222
26. 96. 98. 11.1. 28. 26. 26. 26. 26. 26. 26. 26. 26. 26. 26	0. 10. 10. 10. 10. 10. 10. 10. 10. 10. 1
4889984484444	8842883548888568885588558855885588566884888858885
10,342 386 163 163 163 1,595 1,595 1,595 1,595 1,595	28, 83, 4, 48, 4, 48, 4, 48, 4, 48, 4, 48, 4, 48, 4, 48, 48
32 2 2 2 2 2 2 2 2 2 2 2 2 2 2 2 2 2 2	200 200 200 200 200 200 200 200 200 200
+ 0 1- 10 x - x 1- x 1- x 1- x 1- x 1- x	: : . : : : : : : : : : : : : : : : : :
28 8 8 8 8 8 8 8 8 8 8 8 8 8 8 8 8 8 8	893488855488885488855 88: 88: 8 89348885548888558855 88: 88: 8
28 2 2 2 2 2 2 2 2 2 2 2 2 2 2 2 2 2 2	24.1
\$20.000	842116676667117088090888888888888888888888888888888
19, 688 19, 10, 10, 10, 10, 10, 10, 10, 10, 10, 10	8. 11. 1. 1. 1. 1. 1. 1. 1. 1. 1. 1. 1. 1
∞ ∞ 2 = ⊕ [+ ∞ ∩ ∞ + ∞ + ∞ ∞	9 - 5 5 519 0 3 3 5 5 5 5 5 5 5 5 5 5 5 5 5 5 5 5 5
8.88.88.88.88.88.88.88.88.88.88.88.88.8	19,646 1,1027 1,1027 1,1037 1,
88 5 5 5 5 5 5 5 5 5 5 5 5 5 5 5 5 5 5	111 0 0 0 0 0 0 0 0 0 0 0 0 0 0 0 0 0 0
1,613 1,823 1,823 1,823 1,135 1,141	183, 40 mm s
Oil Springs. Olinda Omenge Omenge Onemge Oncompada Orangewille Orchard Orchard Orreland Orreland Orreland Orreland Orreland Orreland Orreland Osgeode Station Osgeode Station Osgeode Station Osgeode Station Osgeode Station Osgeode Station Osgeode Station Osgeode Station Osgeode Station	Upracted as follows : Head office No. 5 Sub-office No. 16 Sub-office No. 17 Sub-office No. 17 Sub-office No. 16 S
00000000000000000000000000000000000000	Preside 2 2 2 2 2 2 2 2 2 2 2 2 2 2 2 2 2 2 2

a Accounting from May 1, 1908. b Accounting from October 1, 1908. c Salary, &c., entered in Auditor General's Report. d Including commission on box rents. e Commission to non-Accounting Offices, &c.

APPENDIX C-Continued.

STATEMENT showing the Accounting Offices in operation, &c., in Ontario-Continued.

	9-10 EDWARD VII., A. 1910
Allowance towards Rent Fuel and Light.	\$ cts. 173 00 00 00 00 00 00 00 00 00 00 00 00 00
Forward Allow- ance.	1193 00 1193 0
Salary.	\$ ets. 1,200 00 1,200 00 2,812 00 582 00 1,100 00
Compensation paid to Post-masters on P. N. business.	898; 32663213542557; 33-125455258 86821255358 888; 386632135545557; 38-1254555758 888; 386632155557
Compensation paid to Post-masters on S. B. business.	8 cts. 2 21 1 2 2 21 1 1 1 1 1 1 2 2 2 2 2 2
Compensation paid to Post-masters on M. O. business.	88 88 88 88 88 88 88 88 88 88 88 88 88
Total Amount of Postal Notes paid.	1,752 3.8 2,448 3.9 2,49 3.5 2,90 3.9 2,00 3.9 1,70
Total Amount of Money Orders paid.	\$ cfs. 17,2% 29 17,2% 29 18,3,130 23 18,245 21 18,245 21 18,245 21 18,245 21 18,245 21 18,35,44 25 28,35,44 25
Number of Money Orders paid.	1, 357 1, 179 1, 179 1, 100 1,
Total Commission received from Public.	8. 17. 17. 18. 18. 18. 18. 18. 18. 18. 18. 18. 18
Total Amount of Money Orders issued.	\$ 658 13,587 13,587 13,642 13,642 13,642 13,642 13,642 14,642 14,642 15,642 16,643
Number of Money Orders issued.	2, 978 7, 426 7, 426 7, 426 8, 3, 646 8, 3, 646 8, 3, 646 8, 3, 646 8, 3, 646 8,
Gross Postal Revenue.	\$ cts. 3, 401 8, 840 11, 825 15, 625 15, 625 16, 625 16, 625 17, 425 16, 425 17, 425 1
Name of Office.	Park Hill. Parry Harbour Parry Sound Peabody Peabody Pearson. Pelet Island Pelet Island Pendleton Perdleton Perdleton Petrolia. Petrolia. Petrolia. Petrolia. Pinlipsville Pinlipsville Pinlipsville Pinlipsville Pinkerton Pinlipsville Pinkerton Pinlipsville Pinkerton Pinkerton Pinkerton Pontypool Pont Anne Port Arthur Port Burwell Port Carling. Port Carling. Port Carling. Port Carling. Port Calborne. Port Carling. Port Calloure. Port Carling. Port Colloure. Port Calloure.

SESSIONAL PAPER No. 24
88 :888888888 :888888888 :88888888 :888888
125 125
8
1, 188 1, 188
4385444488914844848958483584644884448845838488484 4 4 4 4 4 4 4 4 4 4 4 4 4 4 4
2 1 1 2 2 2 2 2 2 2 2 2 2 2 2 2 2 2 2 2
7 19 3 46 19 75 1 1 53 1 1 1 53 1 1 1 53 3 38 3 38 3 3 38 3 1 1 6 3 1
1888 288 288 288 288 288 288 288 288 288
88 88 88 88 88 88 88 88 88 88
1 3686 696 587 587 587 587 587 587 587 587 587 587
1,1666 65 1,428 1,402 31 1,428 1,975 11 199 1,975 11 199 1,975 11 199 1,975 11 199 1,0748 65 1919 1,0748 1919
16221127162822746884217171382477256486678886788874747675
11,666 11,666 11,666 11,666 11,913 11,913 11,136 11
2,376 2,376 2,376 2,376 40-4 36 40-4 36 36 1,161 1,161 1,161 1,161 1,161 1,161 1,161 1,161 1,161 1,161 1,161 1,161 1,161 1,162 1,163
2 2 2 2 2 2 2 2 2 2 2 2 2 2 2 2 2 2 2
2 - 2 - 2 - 2 - 2 - 2 - 2 - 2 - 2 - 2 -
F. \$2 + \$2 - \$2 + 5 - 5 - 5 - 5 - 5 - 5 - 5 - 5 - 5 - 5
H H H H H H H H H H H H H H H H H H H
1, 1, 1, 1, 1, 1, 1, 1, 1, 1, 1, 1, 1, 1
En dei
1,283 1,283 1,363 1,363 1,363 1,363 1,103 1,503 1,503 1,503 1,703
15006598888888888888888888888888888888888
\$ 5.50
ω_{1} ω_{2} ω_{3} ω_{4} ω_{5} ω_{5
ommissi (1908.
m m t).
t Dover. t Helgin t Hope t Lambton t Lambton t Lambton t Robinson
Dover. Hapton Ha
Port Elgin Port Elgin Port Hape Port Jambton Port Jambton Port Jambton Port Jambton Port Rowan Port Rowan Port Sandifeld Port Sandifeld Port Sandifeld Port Sandifeld Port Sandiev Port Sandiev Port Sandiev Prescon P
Port I Po

APPENDIX C-Continued.

STATEMENT showing the Accounting Offices in operation, &c., in Ontario—Continued.

	9-10 EDWARD VII., A. 1910
Allow- ance towards Rent, Fuel and Light.	6 6 6 6 6 6 6 6 6 6 6 6 6 6 6 6 6 6 6
Forward Allow- ance.	\$ cts. 11 00 38 00 38 00 410 00 11 00 11 00 11 00 11 00 11 00 11 00 11 00 11 00 11 00 11 00 11 00 11 00 11 00
Salary.	\$\text{cts}\$ \$\tex
Compensation paid to Post-masters on P.N. business.	**************************************
Compensation paid to Post-masters on S.B. business.	\$ cts. 16 97 17 16 97 19 63 19 19 65 19 19 19 19 19 19 10 19 10 10 10 10 10 10 10 10 10 10 10 10 10
Compensation paid to Post-masters on M.O. business.	**************************************
Total Amount of Postal Notes paid.	6.13
Total Amount of Money Orders paid.	8 cts. 4,556 82 cts. 1,751 67 82 82 cts. 2,005 82 82 cts. 1,751 77 77 77 77 77 77 77 77 77 77 77 77 77
Number of Money Orders paid.	25.22.22.22.22.22.22.22.22.22.22.22.22.2
Total Commission received from	**************************************
Total Amount of Money Orders issued.	\$ cts. 9 1010 13,0575 14,286 15,087 15,087 16,087 16,087 17,288 17,288 18,087
Number of Money Orders issued.	1,400 401 401 401 888 889 889 889 1,400 1,000 1,
Gross Postal Revenue.	\$ cs. 1,1,11 1,888.33.33.33.34.34.38.33.34.34.34.34.34.34.34.34.34.34.34.34.
Name of Office.	Rockwood Rodney Rosenout. Rosenout. Roseneath Roseneath Rosseau Rossport Ruskon Ruskell Ruskell Rutherford Rutherford Rutherford Rutherford Rutherford Rutherford Rutherford Rutherford Rutherford Rutherford Rutherford Rutherford Rutherford Ruskell St. Catharines St. Catharines St. Charles St. Charles St. Clements St. Columban St. Clements St

d Accounting from October 1, 1908.

e Including commission on box rents.

b Accounting from November 1, 1908.

SESSIONAL PAPER No. 24
6 15 a 3 d 3 d 3 d 3 d 3 d 3 d 3 d 3 d 3 d 3
86 00 11 11 100 00 10 10 100 00 10 10 100 00 10 10 100 00 10 10 100 00 10 10 100 00 10 10 100 00 10 10 100 00 10 10 100 00 10 10 100 00 10 10 100 00 10 10 100 00 10 10 100 00 10 10 100 00 10 10 10 10 10 10 10 10 10 10 10 10 10 1
\$\frac{1}{2}\$\frac
######################################
15
~\$4+8888Pat848388841-5F2588824480808884448884488
######################################
2. 2. 2. 2. 2. 2. 2. 2. 2. 2. 2. 2. 2. 2
######################################
$\frac{1}{2} \frac{1}{2} \frac{1}$
6. 6. 6. 6. 6. 6. 6. 6. 6. 6. 6. 6. 6. 6
######################################
2. 2. 2. 2. 2. 2. 2. 2. 2. 2. 2. 2. 2. 2
Sarsfield

a Accounting from October 1, 1998. e Including \$20 arrears night duty.

STATEMENT showing the Accounting Offices in operation, &c., in Ontario-Continued.

	9-10 EDWARD VII., A. 1910
Allow- ance towards Rent, Fuel and Light.	Cts. 119 00 1133 00 1135 00 11
Forward Allow- ance.	\$ cts. 26 00 00 00 00 00 00 00 00 00 00 00 00 00
Salary.	\$\ccs.
Compensation paid to Post-masters on P. N. business.	\$\\\\\\\\\\\\\\\\\\\\\\\\\\\\\\\\\\\\\
Compensation paid to Post-masters on S.B. business.	\$ cts. 111 577 111 577 11 66 75 2 90 9 30 16 62 17 75 19 18 74 4 53 17 75 19 18 74 15 19 84 55 10 19 10 10 10 10
Compensation paid to Post-masters on M. O. business.	8 6 6 6 6 6 6 6 6 6 6 6 6 6 6 6 6 6 6 6
Total Amount of Postal Notes paid.	\$\text{cts}\$ \[\begin{align*} \text{cts} \text{cts} \\ \text{cts} \end{align*} \begin{align*} \text{cts} \text{cts} \\ \text{cts} \\ \text{cts} \end{align*} \text{cts} \\ cts
Total Amount of Money Orders paid.	\$\text{cts}\$ \text{cts}\$ \text
Number of Money Orders paid.	103 112 113 113 113 113 114 114 115 115 115 115 116 116 116 116 117 117 117 117 117 117
Total Commission received from Public.	4 4 4 7 17 1 2 2 2 2 2 2 2 2 2 2 2 2 2 2 2 2
Total Amount of Money Orders issued.	\$ c6. \$ 3.387 \$ 3.87 \$ 3.87
Number of Money Orders issued.	2.00
Gross Postal Revenue.	\$ cts. \$ cts. \$ 0.08 \$ 300 \$ 2,422 \$ 230 \$ 864 \$ 530 \$ 366 \$ 366 \$ 366 \$ 366 \$ 366 \$ 366 \$ 367 \$ 36
Name of Office.	Stamford. Staples. Staples. Staples. Staples. Steella Steella Stering. Stiring. Stiriton. Stiriton. Stiriton. Stiriton. Stiriton. Stiriton. Stiriton. Stiriton. Stooy Point Stood Vieek. Stony Point Stony Point Stony Point Stony Point Stabane Stratford Station Stratford Station Strathona.

SESSIONAL PAPER No. 24	
18 19 19 19 19 19 19 19 19 19 19 19 19 19	
900 00 00 00 00 00 00 00 00 00 00 00 00	
25	
047 1044 188 188 194 188 1 1 1 1 1 1 1 1	
666.4 000 000 1150 000 000 1150 000 000 1150 000 00	
11 883888888888888888888888888888888888	
## 8214124888884148: : : : : : : : : : : : : : : : : : :	
25	
26 6 6 6 6 6 6 6 6 6 6 6 6 6 6 6 6 6 6	
	•
4,341 1,166 388 1,166 388 1,166 388 1,166 388 1,166 388 1,166 388 1,167 34 1,173 36 1,173 36	
్లింది. మాత్రివార్లు ముందులు అమ్మల్లు మాత్రికి మాత్రిక్లు మాత్రిక్లు మాత్రిక్లు మాత్రిక్లు మాత్రిక్లు మాత్రిక్లు మాత్రి)
388 952 953 953 953 953 953 953 953 953	C,
6611256627788887888878888788878888188881888818	38, &
28 28 28 28 28 28 28 28 28 28 28 28 28 2	ing offices, &c.
: 4-1 2844516-1844761888888888888888888888888888888888	sing
\$\\\\\$\\\$\\\$\\\$\\\\\\\\\\\\\\\\\\\\\\\	ount
19,462 99 3,724 69 3,724 69 3,724 69 3,724 69 3,724 69 3,724 99 4,638 77 11,063 77 11,063 77 12,158 90 13,158 90 14,158 90 15,	1-acc
- 27 8 8 3 7 8 4 8 1 8 3 8 6 9 6 7 8 3 3 3 4 7 9 4 9 1 9 3 3 4 4 7 1 3 3 3 4 1 1 1 1 1 1 1 1 1 1 1 1 1 1 1	to non-accounting offices,
28	on to
1,175 1,55 1,175 1,1	omnission
######################################	omi
1.158 3.556 1.109 1.	3,0
1,158 89 1,158 99 52 1,158 99 52 1,1909 52 1,1909 52 1,1909 52 1,1909 52 1,1909 52 1,1909 52 1,1909 52 1,1909 52 1,1909 52 1,1909 52 1,190	port.
**************************************	ort.
	Rep
66 (10 NN N) (11	ral's
1,158 38	rene
the state of the s	tor (
Su St. W.	in Auditor General's Report.
The state of the s	

APPENDIX C—Continued.

STATEMENT showing the Accounting Offices in operation, &c., in Ontario—Continued.

	9-10 EDWARD VII., A. 1910
Allow- ance towards Rent, Fuel and Light.	e ct. 100 00 00 00 00 00 00 00 00 00 00 00 00
Forward Allow- ance.	<u>र</u> छ
Salary.	65 C C C C C C C C C C C C C C C C C C C
Compensation paid to Post-masters on P. N. business.	63.2822222222222222222222222222222222222
Compensation paid to Post-masters on S. B. Business.	86
Compensation paid to Post-masters on M. O. business.	88 133 88 12 12 13 13 13 13 13 13 13 13 13 13 13 13 13
Total Amount of Postal Notes paid.	\$\\ \text{0.00}\$ \
Total Amount of Money Orders paid.	\$ cfs. 104 55; 801 96 104 55; 1,202 10 1,202 10 1,202 10 1,203 10 1,353 02 1,353 02 1,353 02 1,353 02 1,353 02 1,353 02 1,353 11 1,353 02 1,353 11 1,015 86 1,015 86 1,015 86 1,015 86 1,015 86 1,015 86 1,015 86 1,015 86 1,015 86 1,015 86 1,015 86 1,015 86 1,015 86 1,015 86 1,015 86 1,015 86
Number of Money Orders paid.	25 - 28 - 28 - 28 - 28 - 28 - 28 - 28 -
Total Commission received from Public.	88 54 55 55 55 55 55 55 55 55 55 55 55 55
Total Amount of Money Orders issued.	\$\text{cts}\$ cts. \$\text{cts}\$
Number of Money Orders issued.	2 2 2 2 2 2 2 2 2 2 2 2 2 2 2 2 2 2 2
Gross Postal Revenue.	\$ cfs. 1, 296 60 1, 558 60 1, 558 60 1, 558 60 1, 558 60 2, 215 60 6, 140 60 6, 140 60 6, 140 60 1, 702 92 1, 702 92 1, 702 92 1, 702 92 1, 702 92 1, 702 92 1, 702 92 1, 702 92 1, 702 92 1, 702 92 1, 702 92 1, 702 92 1, 702 92 1, 703 60 1, 704 60 1, 705 60
Name of Office.	a Sub-officeNo. 47 " No. 59. " No. 53. " No. 53. " No. 54. " No. 55. Balmy Beach. Balmy Beach. Breeker St. Brockton. Canadian National Exhibition. Cauld St. Coleman. Carlen St. Coleman. Chavemper. Deer Park Dundas St. Coleman. Chavemper. Deer Park Dundas St. Coleman. Carlen St. Coleman. Carlen St. Coleman. Carlen St. Coleman. Carlen St. Coleman. Carlen St. Corleman. Carlen St. Coleman. Carlen St. Corleman. Carlen St. Corlema

SESSIONAL PAPER No. 24
888888 888888888888888888888888888888
1.3.9
684 68 68 68 68 68 68 68 68 68 68 68 68 68
88888820000000000000000000000000000000
113 \$1
56-582-5-5-6-582-8-5-6-6-6-6-8-6-8-6-8-6-8-6-8-6-8-6-8-6
##############################
1, 452 27 21 21 22 23 23 24 24 25 24 25 25 25 25 25 25 25 25 25 25 25 25 25
9888479000000000000000000000000000000000
######################################
4.4.1. \$\frac{2}{3} \times \frac{2}{3} \times \frac
1, 2, 2, 2, 2, 2, 2, 2, 2, 2, 2, 2, 2, 2,
2012
Torrance. Tory Hill. Tothenham G'Treadwell. Treaton. Underwood Union. Underwood Vinderwood Union. Underwood Union. Underwood Vinderwood Victoria Mines Victoria Mines Victoria Mines Victoria Mines Victoria Mines Victoria Mines Victoria Mines Victoria Mines Victoria Mines Victoria Mines Victoria Mines Victoria Mines Victoria Mines Victoria Mines Victoria Mines Victoria Mines Victoria Mines Walkerbourg Walkerbourg Walkerbourg Walkerbourg Walkerbourg Walkerbourg Walkerbourg Walkerbourg Walkerbourg Walkerbourg Walkerbourg Walkerbourg Walkerbourg

a Accounting from June 1, 1908. b Accounting from March 1, 1909. c Accounting from Oct. 1, 1908. d Including commission on box rents. c Closed September 24, 1907. f Accounting from Dec. 1, 1909 to Jan. 31, 1909. d Accounting from Dec. 1, 1908. h Including \$3 arrears. i Including \$75 arrears night duty.

APPENDIX C-Continued

STATEMENT showing the Accounting Offices in operation, &c., in Ontario—Concluded.

											9-1	10	ED	WA	RD	\ \	Ή.,	Α	. 19	910
Allow- ance towards Rent, Fuel and Light.	ets.	38 75 90 90 90 90 90 90 90 90 90 90 90 90 90	3 25 25	25.02	125	150	9.0	11 15 15 15	F 2											
Forward Allow- ance,	S cts.			58	172 44	33	: · -	\$	1	:				16	5	28	14.00	:		
Salaıy.	\$ cts.	312 00 625 00 461 50																		
Compensation paid to Post-masters on P.N. business.	& cts.	4 14 6 36 3 56									98 -	100	1 13 2 58	10 24					4 es	
Compensation paid to Post-masters on S.B. business.	\$ cts.	12 80 1 61 9 44		,	4 95 19 84	24.5	19.	3.02	01 c	•			7 17	9 4		1 07	9 1.5			49 61
Compensation paid to Post-masters on M.O. business.	& cts.	56 36 60 05 60 90	225	276	, 1931	978	n 99	(5	77.5	32	ro 61	120	32 62	95 75	8 23	10.	9	eo [77	95
Total Amount of Postal Notes paid.	e cts.	484 65 540 40 633 85	261 290 290	197	1,331	2,062	144	3 23		663	101	88	479 307	1,274	71.	554	21 y 1959 1959	31	13.58	479
Total Amount of MoneyOrders paid.	ets.	5,642 41 4,332 69 6 106 45			6,926 12															
Number of Money I Orders paid.		328 301 340	103	63.	735	1,236	04/2	S 296	4000	396	61 e	183	318	736	45	414	1,190;	8	102	368
Total Commission received from Public.	\$ cts.	84 92 56 97 30																		
Total Amount of MoneyOr:lers issued.	& cts.	14,668 80																		
Number of Money Orders issued.		1,327	312	169	1,299	365	777	116	287	1,800	144	. E	1,615	1,208	299	1,185	1,002	67	1,779	2,288
Gross Postal Revenue.	s cts.	633 73 1,399 61 897 34		4. 4							118 29		1,438 03 592 25				4,472 00 306 34		37.9 67 291 84	
Na ne of Office.		Wardsville.	Warsaw.	Washago	Waterfood	Watford	Waverley	Welcome	Welland Port.	Wellington.	Wellman's Corners	West Gravenhurst	West Lorne	Weston	Westwood	Wheatley	Whitechurch.	Whitefish	Whitevale	Whitney

d Including commission

SESSI	ONAL	PAPER	No. 24

SESSIONAL PAPER No. 24
250 00 6 6 90 119 90 00 120 00 131 00 117 00 117 00 119 00 119 00 6 00 6 00 6 00 6 00 10 0
223 00 120 00
1,775 00 119 00 119 00 119 00 119 00 119 00 119 00 1119 00 1289 00 171 50 189 00 189 00 189 00 189 00 189 00 190 00 19
8.8442824284584584584584585656666666666666
9 00 1 1 1 1 1 1 1 1 1 1 1 1 1 1 1 1 1 1 1
96 98 98 98 98 98 98 98 98 98 98 98 98 98
2,652 38 233 28 253 450 256 452 460 101 52 450 53 1,220 450 53 1,230 53
21,689 29 21,594 33 21,594 33 21,594 33 21,594 33 21,594 13 21,594 13 22,594 13 23,422 16 23,422 16 23,422 16 23,423 35 23,423 36 23,423 37 24,331 35 24,331
1, 284 1, 284
19
19, 750 67 61 75 6
100 100 100 100 100 100 100 100
4,984 114 57 114
Wiarron Williamsbord Williamsbord Williamstown Williamstown Williamstown Williamstown Williamstown Winchester Windham Centre Windham Centre Windham Centre Windham Centre Windham Centre Woodstock Woodbridge Woodbridge Woodbridge Woodstock Woodsto

a Accounting from October 1, 1908. b Including \$30 arrears nigl on box rents.

e Salary, &c., entered in Auditor General's Report. b Including \$30 arrears night duty.

PROVINCE OF QUEBEC.

STATEMENT showing the Accounting Offices in operation, the Gross Postal Revenue, the number and amount of Money Orders issued and paid, and the amount of Commission thereon; the value of Postal Notes paid; and the Compensation, Salary and Allowances paid to the Postmaster at each Office respectively, during the year ended March 31, 1909.

									9-1	0	Εſ)W	ΑF	RD	٧	Ή.,	, А	1	91	C
	Allow- ance- towards Rent, Fuel and Light.	s cts.	25 00 50 00				13 00					9 9 9 <u>9</u>								
	Forward Allow- ance.	s cts.	0000 0000 00000						105 00			10 00			:	96	00 CC	14 00	:	
1	Salary.	\$ cts.	215 00 406 50				131 00							_						1
	compensation paid to Post-masters on P. N. business.	s cts.	\$00 \$00 \$00 \$00 \$00 \$00 \$00 \$00 \$00 \$00				1 46		7 98			es =	25.00	1 08	20 9	1 50	0 00	9 38	1 46	000
6	Compensation paid to Post-nasters on S. B. business.	s cts.		#77 G	70 · · · · · · · · · · · · · · · · · · ·	:	2 70		98 60	00 00		1 98	33 96		• :	:	:		:	
	Compensation paid to Post-masters on M. O. business.	\$ cts.	21 07 8 59				10 97													
	Total Amount of Postal Notes paid.	e cts.	91 85				104 37		2,040 99			136 54		_				_	-	1
(om 8 mm	Total Amount of Money Orders paid.	s cts.	3,121 13 1,186 93				1,952 21					1,106 06								
, (,,,,,,,,,,,,,,,,,,,,,,,,,,,,,,,,,,,,	Number of Money Orders paid.		171	19	888	327	97	116	985	367		13.00	040	33	89	eo 6	93	31	112	1010
	Total Commission received from Public.	& cts.	### ###				19 17				-		-	_	-		-			
	Total Amount of Money Orders rissued.	& cts.	8,454 49				143	30	9:	157	259	16,862 33	556	108	188	321	350	136	881	CIC
	Number of Money Orders issued.		188	Ť.		968	250			1,067			1		-					
	Gross Postal Revenue.	& cts.	442 96 862 47	181 01	140 71	1,357 77	293 53	437 70	2,495 00	1,110 79	72 25	161 00	1,611 14	166 76		71 30	120 051	394 53	251 51	
	Name of Office.		Abbotsford Abercorn	Adstock	Albanel	Amqui Ange Gardien de Rou-	ville	Armagh	Arthabasca	Asbestos	Aurigny	Avignon	Aylmer East	Aylwin	Bagotville	Baie St. Claire	Baillargeon	Barachois de Malbaie	Barnston	Daniscall

SESSI	IONA	L P	APE	ΞR	Ν	0	24																													
888																																				1908.
51 50 50 50 50 50 50 50 50 50 50 50 50 50	10.2		Ť	· ·	ಕ್ಟ್ ಕ್ಟ	ត់ ទំរ	ខិរ័	20	70 F	7	ĭõ	21		₩.		<u> </u>		31	5.	1	4	T	G.	33.	£-		Ĭ.	-		Ď.	చ్`	- :		-	- 51	1, 19
14 00 24 00	:8%	: :	: 3	8		3		90	:	. 8	00	:	00	9	00	2 8	3 8	8	:	:	:	:	:	:3	8	9	3	9	9	- 1	3	:		2 3	3	June
## :	: 251 =		46	9	000	Š.		Ģ.	:		13		_	20	ee ;	5 2	1 7	2		:	:	:	:	. T	90	÷0.	· ·	7	128		633	:		2 5	3 :	from Jun
988	888	 8 8	9.9	00	98	33	9	9	3	3 3	3	50	0	9	33	200	3 3	3	33	130	60	: 2 8		3	00	00	31	9	3	: 3	3	3 3		00	38	
192 745 252	805 169 169	148 125	33.2	700	36.5	207	203	268	200	153	200	197	T.	208	134		3 3	1382	399	164	8	161	140	258	009	150	x :	90	,620	200	435	9.5	107	0.00	538	scounting
10 10 10 10 10 10 10 10 10 10 10 10 10 1	2 % TO	500	90	33	[-] [-]	0 cc 23 20	53	62	7.5	3 5	170	20	32	95	. [9	100	93	22	100	-19	00 i	S 16	3 3	69	21	73	62	23	00 01	77	G 3	2	700	1 10	0.00	d Ace
धा २० स	9 -	4	\$3 SY	;	÷		\$1		C :	N 10	13		_	ಯ	ಣ :	Ç E	0.5	l of		್ .	-	-		0.0	2	1	O.	÷1 :	<u>ه</u>	00 1	0 .		# -	- 3	-11	
:::	:9:	: :	: 20	5	-		:	:		: 33			:		00	:			:	:	:	:	:		- :		21	90	ė,		200	. 4	2 2		91	cê.
	20.46		500	83	:	: :		:	:	: 3				:	5	:	:		:	:	:	:	:	: :	:		33	L-	000		15		77	0	0	, 1908
91 ₂	: = 2	e ⊆	: = ::	1-	 21	3 =	-1	: ::	7.	212		2	5	99	<u>.</u>	2 -	:		L	:	9 9	:	11-		99.	1 - 1	20.1	-	19 :	: :	9.	: = 1	- 2	-	1.6	ay 1
	48 (10.	from May
687	:	10 to		. T.	3 -	1.0	- 1	01	0 -	- 1 -	9	9	9	0	- 0	1 :	- 50	21	ű	0	0 8	D 5	: 10	200	20	10.1	0	oc i	0.1	20	on o	0 0	> :	1-	1.0	
361 3 2533 6																					_					-					_					ecounting
วโ			<u>:</u>	7						_					-	Ť												,	Ť							Acco
81 90 57 52 97 53 95 55 55 55 55 55 55 55 55 55 55 55 55																																	_			0
1,405 22,378 4,281	2,2,2		63	5.	က်	3 30	Ġ.	3,0	- c	. ×	7.6	30	1,0	3.1 C	7,0) () () ()	ā c	200	<u>_</u> ,_	1,7		ភិ	6:	1,0	5,7	သွ် : သို့ :	oğ e	တ်	1	ια i αί·	7,		ก็เ		2,335	
									_																							:				nts.
82 2 3 3 y	152	838	2110	133	21	85	-1	158	200	253	437	138	4	25	9	200	25.4	136	121	19	9	26	133	148	405	149	181	131	1,419	5	258	1	107	3 0	7.1	x Re
<u> </u>	.00	20.1~		~	- ~	0.1-	_	~		<i>-</i>	_		l'ou	_		53 17			-	21.		_ :-				10	~					:				n Box
14 01 75 46 50 96	79 63																																			ion c
	:																																			commission on
25.5 25.5 25.5 25.5 25.5 25.5 25.5 25.5																																				
2,480 13,872 9,013	15,178	कें कें कें कें		g;	တို့ခ	6,0	33,	0,57	5	1,5	59,68	30,	1,78	7,19	3. S	57,9	10,1	13,6	5,6	4, 15	ල ද න්	ã õ	2 2	99	13,17	00 03	22,4	6,5	38,1	22,56	10,4	N d	- 0 2, 0	i d	5,17	ding
7.00	:																							•												b Including
388	1,638	186 213	20.00	1,211	601		295	685	117	3.5	1,171	22.7	140	908	<u> </u>	20 00 00 00 00 00 00 00 00 00 00 00 00 0	2.00 10.00 10.00	36		287	0	173	33.65	317	1,481	227	1,633	3	3,566	1,392	617	5	0 -	250	211	2
50 50 50 i	: : ::::::::::::::::::::::::::::::::::	[va 444	20. 7	20	0.7	(1)		10	~ ~			_	10	21	٠		NI ~	_		0		- 1°			~~			21	~ 1		~ ~ ~		- 0		~~	
413 51 1,948 9 506 33	2,127 2,127 8,88 2,88	263 G	156 95 575 88	1,789 03	539 80	598 95	483 5	503 05	522 93	100 110 110 110 110 110 110 110 110 110	977 58	464 91	250 63	627.43	351 351 351	75	700		845 86	320 70	173 91	30°E	433 15	412 65	1,439 33	281 +	1,505 6	()() 2;	1,369 6	1,035 77	87 967 100 87	17.5	86 JEJ	00 0000	428 73	1908.
70,41		21 21		1,7	<u>۔</u> ۳	. 10	- ÷	ιΩ i	rc s	1.817	, so	7	©3	.0	20 -	1. L.	n –		90	3G .	;	n -	- 7	. 4	1,4	21	1,5	9		1,0	, - ,	-∢ E	- 3	10	3 77	. 1,
-, -																																			_	Nov
			:		:		:	:	:						:	:	:			:		:				:	:		:	:	:	:	:	:		a Accounting from Nov. 1, 1908
on t			:		:	1			:-					ng	•	:	:	iver.		:	:		:		:	tion.	:	:	:	:	:	:	:		: :	ting
metro le Esr e Ou	ne		: :			CELOI	trion	llage	 D	n Da				rossi	6	G	order.	nre R]fe : .		Dic.	lle			ville	Sta	50			:	:	:	Joseph	17. 17	z :	con
Beance Junction	Reauchene Seauharnois	sempré	séjou	rd		ive.	il Sta	11 V	rville	Serthier (en bas)		Ille	ton.	p's C	Slack Cape	Lak	Soldue	Someventure River	iervii	Souchette	ρ, Έ.	CCy VI	:	: :	pton	rhton	3rownsburg		ngha	10.	ma.	mon.	110°E.	11.1.	hat.	1770
Beauc	d Beauchene Beauharnois Beaumort	Bennine	Seanséjoun	Bedford	Seebe.	Bellerive	Beloeil Station	Scloeil Village	sergerville	Serthier (en bas)	Bic	Bienville	Sirchton	Bishop's Crossing	Slack	Slack Lake	Soldue	Some	Boucherville	Souch	e Bras d'Apic	Breakeyville	Swietol	Browe	Bromptonville	Broughton Station	Srow	3ryson	Suckingham	Cabano	Cacouna	Calmon	Calmet	Calumit's Island	Cap Chat	a Accounting from Nov.
2	24-	18					_					_								_	,		, -													

a Accounting from Nov. 1, 1908.

9-10 EDWARD VII., A. 1910

APPENDIX C-Continued.

STATEMENT showing the Accounting Offices in operation, &c., in Quebec-Continued.

	9-10 EDWARD VII., A. 1910
Allow- ance towards Rent, Fuel and Light.	\$\\ \text{c}\$\$ \text{c}\$\$ \\ \
Forward Allow- ance.	\$ CES. 00 3 00
Salary.	\$\text{cts}\$ cts\$. 183 0.0 183 0.0 184 0.0 185 0.0 1
Compensation paid to Post-masters on P.N. business.	**************************************
Compensation paid to Post-masters on S. B. business.	\$ cts. 9 44 10 41 10 41 11 33 49 95 11 61 1 61 39 69
Compensation paid to Post-masters on M.O.	89 1188141212121212121212121212121212121212
Total Amount of Postal Notes paid.	8 cts. 158 198 188 188 188 188 188 188 188 188 18
Total Amount of Money Orders paid.	cts. 1 1 1 1 1 2 2 2 2 2 2 2 2 2 2 2 2 2 2
Number of Money Orders paid.	28
Total Commission received from Public.	66. 10. 10. 10. 10. 10. 10. 10. 10. 10. 10
Total Amount of Money Orders issued.	\$ cts. \$ cts.
Number of Money Orders issued.	379 8804 9303 9310 9310 9310 9310 9310 9310 9310
Gross Postal Revenue.	\$\\ \frac{8}{2} \\ \frac{3}{2} \\ \f
Name of Office.	Cape Cove Capelton Capelton Caplin River Cap Rouge Cap St. Ignace Cap St. Ignace Cap St. Ignace Cap St. Ignace Carleton Carleton Carleton Carleton Carleton Carleton Carleton Canaplor Chambord Chambord Chambord Chambord Chambord Chambord Chambord Chambord Chambord Chambord Chambord Chambord Chambord Chambord Charlenagn Charlenagn Charlenagn Charlesourg Charlesourg Charlesourg Charlesu Richer Char

SESSIONAL PAPER No. 24	
28 :88888888888888888888888888888888888	3
<u> </u>	99
10	
- 5 - 5 - 5 - 5 - 5 - 5 - 5 - 5 - 5 - 5	٥
888383838388888888888888888888888888888	_
1851. 18	210
\$\$.5888.5888.5888.548681.8488888888888888888888888888888888	2
ENSTROSOLLASTEDELTE STAMBOUTARUSSUCHTETE CORP	-
285 : 578 :	:
2	
8825385458658645865868585868858688585585438658888888888	021.
: - 82421722172217227222233424724723472222222222	94
82888288888888888888888888888888888888	
2014 6 2 2 2 2 2 2 2 2 2 2 2 2 2 2 2 2 2 2	i i
21-21-22-22-22-22-22-22-22-22-22-22-22-2	
1. 2. 2. 2. 2. 2. 2. 2. 2. 2. 2. 2. 2. 2.	, TOE
#1585 # 1	5
######################################	(7)
+556226823352525252525252525252525252525252335252335252555555	
	_
18. 18. 18. 18. 18. 18. 18. 18. 18. 18.	264
	4
2. 2. 2. 2. 2. 2. 2. 2. 2. 2. 2. 2. 2. 2	í
8-2855344255886658888888831582468883258563891488451488	
86.25.25.25.25.25.25.25.25.25.25.25.25.25.	
Experience of the control of the con	
Section 1 de la company de la	
Clarenceville Clarke City Contool Controcore Constrower Constrower Constrower Constrower Construct Constru	
Clarencevil Charke City Charke City Compton Compton Compton Compton Controccom Cockshire Coteau da Coteau da Coteau lan Coteau stal Conrecles Cotalinistics Cotalinist	
Charenceville Clarke City Controore Contrecour Contrecour Contrecour Colestine Concelles Concelles Concelles Convansitle Consisting Concelles Convansitle Consisting Dalbiousis Station Davelayville Disville Disville Disville Disville Davelayville Carthanday Cort Coulonge Fitch Bay Fort Coulonge Fitch Bay Fort Coulonge For River Frampton Frampton Frampton Frampton Frampton Frampton Frampton Garchy Garchy	
24—A18]	

b Non-accounting from Oct. 1, 1908.

c Including commission on box rents.

a Accounting from Oct. 1, 1908.

Statement showing the Accounting Offices in operation, &c., in Quebec—Continued

	9-10 EDWARD VII., A. 1910
Allow- ance towards Rent, Fuel and Light.	ct. 2 ct. 3 ct. 4
Forward Allow- ance.	\$ cts. 216 00 216 00 24 00 37 00 24 00 24 00 37 00 44 88 41 15 00 115 00 70 00 80 00
Salary.	\$\text{cfs}\$ \text{158} \text{cfs}\$ \text{178} \text{60} \text{251} \text{60} \text{252} \text{60} \text{253} \text{60} \text{254} \text{60} \text{255} \text{60} \text{60}
Compensation paid to Post-masters on P. N. business,	**************************************
Compensation paid to Post-masters on S. B. business.	\$ cts. 10 16 10 16 0 64 11 20 0 41 11 20 0 41 21 21 22 21
Compensation paid to Post-masters on M. O. business.	8228232418311831183118414888888818888888888
Total Amount of Postal Notes paid.	\$\\ \frac{8}{2} \\ \frac{2}{2} \\ \f
Total Amount of Money Orders paid.	\$ \$ \$ \$ \$ \$ \$ \$ \$ \$ \$ \$ \$ \$ \$ \$ \$ \$ \$
Number of Money Orders paid.	28 28 28 28 28 28 28 28 28 28 28 28 28 2
Total Commission received from Public.	8. 18. 18. 18. 18. 18. 18. 18. 18. 18. 1
Total Amount of Money Orders issued.	\$\\ \text{a} \\ \text{b} \\ \text{a} \\ \text{b} \\ \text{c} \\ \t
Number of Money Orders issued.	10.1 10.1 10.1 10.1 10.1 10.1 10.1 10.1
Gross Postal Revenue.	\$ cfs. \$ 80 33 1,511 74 29 1,521 74 29 1,521 74 29 1,525 91 33 2,075 83 14 2,
Name of Office.	Gascous. Gaschéil Georgeville Grachily Grandy Grands Grand Bate Grande Buty Grand Grive Grande Files Grande Files Grand Mère Grand Mère Grand Mère Grand Mère Grand Mère Grand Mère Grand Mère Grand Siles Grand Mère Grand Bate Heberville Heberville Heberville Henwick Sation Hunse Harbut Hunse Harbut Hunse Harbut Hunse Harbut Hunse Harbut Hunse Harbut Hunse Harbut Hunse Harbut Hunse Harbut Hunse Harbut

SESSIONAL PAPER No. 24	
2000	
7 00 162 00 184 00	4 78 299 00 74 00 1 88 7583 00
28282828282828282828282828282828282828	00 00 n Se ₁
25. 25. 25. 25. 25. 25. 25. 25. 25. 25.	299 299 7583 ng froi
288 24 24 25 25 25 25 25 25 25 25 25 25 25 25 25	1 78 1 88 5 0 0 0 0 0 0 0 0 0 0 0 0 0 0 0 0 0 0 0
	Acc
170 02 66 015 66 015 67 015 11 175 14 158 15 2 21 17 62 18 106 18 106 19 106 10 10 10 10 10 10 10 10 10	54
<u>\$6888888888888888888888888888888888888</u>	
~~~~~~~~~~~~~~~~~~~~~~~~~~~~~~~~~~~~~~	
384334848484848888888888888888888888888	87.8 mo
- 42.4	Ein
#132-6316-2163-62-6316-83-63-63-63-63-63-63-63-63-63-63-63-63-63	
2. 1. 1. 2. 2. 2. 2. 2. 2. 2. 2. 2. 2. 2. 2. 2.	1,57 1,67 9,64 e Ac
8. 4. 4. 4. 4. 4. 4. 4. 4. 4. 4. 4. 4. 4.	334 506 1908.
284233333333333333333333333333333333333	13 97 ber 1
	121 13 121 13 60 97 October
29298888888888888888888888888888888888	
2, 2, 2, 2, 2, 2, 2, 2, 2, 2, 2, 2, 2, 2	24,906 24,906 9,503 ounting
888 9 1 1 1 1 1 1 1 1 1 1 1 1 1 1 1 1 1	1,421 871 b Acc
13 x 2 x 2 x − 12 x x x 12 x x 2 x 2 x 2 x x x x x x x	୍ଟ୍ର
28	503 20 542 29 1,205 06 ust 1, 1908.
Hudson Heights  Ilull.  Iluntangdon  Iluntangdon  Inversile.  Inverses  Ise aux Grues  Ise aux Grues  Isla Verte  Johnville.  Kinjebere.  Kinjebere.  Kinjebere.  Kinjebere.  Kinjebere.  Kinjebere.  Jahnville.  Jahnville.  Jahnville.  Jahnville.  Jahnville.  Jahnville.  Jachine Locks.  Jachine	Labratic

a Accounting from August 1, 1908. b Accounting from October 1, 1908.
e Accounting from March 1, 1909. f Including commission on box rents.

APPENDIX C-Continued.

STATEMENT showing the Accounting Offices in operation, &c., in Quebec—Continued.

	9-10 EDWARD VII., A. 1910
Allow- ance towards Rent, Fuel and Light.	8 1 1 1 0 0 0 0 0 0 0 0 0 0 0 0 0 0 0 0
Forward Allow- ance.	\$ cts. \$ 000 111 25 000 \$ 8 00 8 000 34 000 496 000 74 000 1128 13 85 000 86 000 87 000 88 000 88 000 88 000 88 000 88 000 88 000 88 000 88 000 88 000 88 000 88 000 88 000 88 000 88 000 88 000 88 000 88 000 88 000 88 000 88 000 88 000 88 000 88 000 88 000 88 000 88 000 88 000 88 000 88 000 88 000 88 000 88 000 88 000 88 000 88 000 88 000 88 000 88 000 88 000 88 000 88 000 88 000 88 000 88 000 88 000 88 000 88 000 88 000 88 000 88 000 88 000 88 000 88 000 88 000 88 000 88 000 88 000 88 000 88 000 88 000 88 000 88 000 88 000 88 000 88 000 88 000 88 000 88 000 88 000 88 000 88 000 88 000 88 000 88 000 88 000 88 000 88 000 88 000 88 000 88 000 88 000 88 000 88 000 88 000 88 000 88 000 88 000 88 000 88 000 88 000 88 000 88 000 88 000 88 000 88 000 88 000 88 000 88 000 88 000 88 000 88 000 88 000 88 000 88 000 88 000 88 000 88 000 88 000 88 000 88 000 88 000 88 000 88 000 88 000 88 000 88 000 88 000 88 000 88 000 88 000 88 000 88 000 88 000 88 000 88 000 88 000 88 000 88 000 88 000 88 000 88 000 88 000 88 000 88 000 88 000 88 000 88 000 88 000 88 000 88 000 88 000 88 000 88 000 88 000 88 000 88 000 88 000 88 000 88 000 88 000 88 000 88 000 88 000 88 000 88 000 88 000 88 000 88 000 88 000 88 000 88 000 88 000 88 000 88 000 88 000 88 000 88 000 88 000 88 000 88 000 88 000 88 000 88 000 88 000 88 000 88 000 88 000 88 000 88 000 88 000 88 000 88 000 88 000 88 000 88 000 88 000 88 000 88 000 88 000 88 000 88 000 88 000 88 000 88 000 88 000 88 000 88 000 88 000 88 000 88 000 88 000 88 000 88 000 88 000 88 000 88 000 88 000 88 000 88 000 88 000 88 000 88 000 88 000 88 000 88 000 88 000 88 000 88 000 88 000 88 000 88 000 88 000 88 000 88 000 88 000 88 000 88 000 88 000 88 000 88 000 88 000 88 000 88 000 88 000 88 000 88 000 88 000 88 000 88 000 88 000 800 8
Salary.	\$ cts.  103 00  103 00  103 00  103 00  103 00  103 00  104 00  105 00  105 00  105 00  105 00  105 00  105 00  105 00  105 00  105 00  105 00  105 00  105 00  105 00  105 00  105 00  105 00  105 00  105 00  105 00  105 00  105 00  105 00  105 00  105 00  105 00  105 00  105 00  105 00  105 00  105 00  105 00  105 00  105 00  105 00  105 00  105 00  105 00  105 00  105 00  105 00  105 00  105 00  105 00  105 00  105 00  105 00  105 00  105 00  105 00  105 00  105 00  105 00  105 00  105 00  105 00  105 00  105 00  105 00  105 00  105 00  105 00  105 00  105 00  105 00  105 00  105 00  105 00  105 00  105 00  105 00  105 00  105 00  105 00  105 00  105 00  105 00  105 00  105 00  105 00  105 00  105 00  105 00  105 00  105 00  105 00  105 00  105 00  105 00  105 00  105 00  105 00  105 00  105 00  105 00  105 00  105 00  105 00  105 00  105 00  105 00  105 00  105 00  105 00  105 00  105 00  105 00  105 00  105 00  105 00  105 00  105 00  105 00  105 00  105 00  105 00  105 00  105 00  105 00  105 00  105 00  105 00  105 00  105 00  105 00  105 00  105 00  105 00  105 00  105 00  105 00  105 00  105 00  105 00  105 00  105 00  105 00  105 00  105 00  105 00  105 00  105 00  105 00  105 00  105 00  105 00  105 00  105 00  105 00  105 00  105 00  105 00  105 00  105 00  105 00  105 00  105 00  105 00  105 00  105 00  105 00  105 00  105 00  105 00  105 00  105 00  105 00  105 00  105 00  105 00  105 00  105 00  105 00  105 00  105 00  105 00  105 00  105 00  105 00  105 00  105 00  105 00  105 00  105 00  105 00  105 00  105 00  105 00  105 00  105 00  105 00  105 00  105 00  105 00  105 00  105 00  105 00  105 00  105 00  105 00  105 00  105 00  105 00  105 00  105 00  105 00  105 00  105 00  105 00  105 00  105 00  105 00  105 00  105 00  105 00  105 00  105 00  105 00  105 00  105 00  105 00  105 00  105 00  105 00  105 00  105 00  105 00  105 00  105 00  105 00  105 00  105 00  105 00  105 00  105 00  105 00  105 00  105 00  105 00  105 00  105 00  105 00  105 00  105 00  105 00  105 00  105 00  105 00  105 00
Compensation paid to Post-masters on P. N. business.	\$0 00 00 00 00 00 00 00 00 00 00 00 00 0
Compensation paid to Post-masters on S. B. business.	\$ cts. 38 83 173 86 14 15 10 10 10 10 10 10 10 10 10 10 10 10 10
Compensation paid to Post-masters on M. O. business.	8 + 12 2 2 2 2 2 2 2 2 2 2 2 2 2 2 2 2 2
Total Amount of Postal Notes paid.	\$ cts.  138 50 147 55 440 55 441 55 442 50 343 910 343 910 345 910 351 910 351 910 351 910 351 910 351 910 351 910 351 910 351 910 351 910 351 910 351 910 351 910 351 910 351 910 351 910 351 910 351 910 351 910 351 910 351 910 351 910 351 910 351 910 351 910 351 910 351 910 351 910 351 910 351 910 351 910 351 910 351 910 351 910 351 910 351 910 351 910 351 910 351 910 351 910 351 910 351 910 351 910 351 910 351 910 351 910 351 910 351 910 351 910 351 910 351 910 351 910 351 910 351 910 351 910 351 910 351 910 351 910 351 910 351 910 351 910 351 910 351 910 351 910 351 910 351 910 351 910 351 910 351 910 351 910 351 910 351 910 351 910 351 910 351 910 351 910 351 910 351 910 351 910 351 910 351 910 351 910 351 910 351 910 351 910 351 910 351 910 351 910 351 910 351 910 351 910 351 910 351 910 351 910 351 910 351 910 351 910 351 910 351 910 351 910 351 910 351 910 351 910 351 910 351 910 351 910 351 910 351 910 351 910 351 910 351 910 351 910 351 910 351 910 351 910 351 910 351 910 351 910 351 910 351 910 351 910 351 910 351 910 351 910 351 910 351 910 351 910 351 910 351 910 351 910 351 910 351 910 351 910 351 910 351 910 351 910 351 910 351 910 351 910 351 910 351 910 351 910 351 910 351 910 351 910 351 910 351 910 351 910 351 910 351 910 351 910 351 910 351 910 351 910 351 910 351 910 351 910 351 910 351 910 351 910 351 910 351 910 351 910 351 910 351 910 351 910 351 910 351 910 351 910 351 910 351 910 351 910 351 910 351 910 351 910 351 910 351 910 351 910 351 910 351 910 351 910 351 910 351 910 351 910 351 910 351 910 351 910 351 910 351 910 351 910 351 910 351 910 351 910 351 910 351 910 351 910 351 910 351 910 351 910 351 910 351 910 351 910 351 910 351 910 351 910 351 910 351 910 351 910 351 910 351 910 351 910 351 910 351 910 351 910 351 910 351 910 351 910 351 910 351 910 351 910 351 910 351 910 351 910 351 910 351 910 351 910 351 910 351 910 351 910 351 910 351 910 351 910 351 910 351 910 351 910 351 910 351 910 351 910 351 910 351 910 351 910 351 910 351 910 351 910 351 910 351 910 351 910 351 910 351
Total Amount of Money Orders paid.	\$ cts.  \$ 505 52  \$ 1,345 68  \$ 3,550 88  \$ 3,550 88  \$ 3,550 88  \$ 3,445 88  \$ 3,445 88  \$ 3,445 88  \$ 3,445 88  \$ 3,445 88  \$ 3,445 88  \$ 3,445 88  \$ 3,445 88  \$ 3,445 88  \$ 3,445 88  \$ 3,445 88  \$ 3,445 88  \$ 3,445 88  \$ 3,445 88  \$ 3,445 88  \$ 3,445 88  \$ 3,445 88  \$ 3,445 88  \$ 3,445 88  \$ 3,445 88  \$ 3,445 88  \$ 3,445 88  \$ 3,445 88  \$ 3,445 88  \$ 3,445 88  \$ 3,445 88  \$ 3,445 88  \$ 3,445 88  \$ 3,445 88  \$ 3,445 88  \$ 3,445 88  \$ 3,445 88  \$ 3,445 88  \$ 3,445 88  \$ 3,445 88  \$ 3,445 88  \$ 3,445 88  \$ 3,445 88  \$ 3,445 88  \$ 3,445 88  \$ 3,445 88  \$ 3,445 88  \$ 3,445 88  \$ 3,445 88  \$ 3,445 88  \$ 3,445 88  \$ 3,445 88  \$ 3,445 88  \$ 3,445 88  \$ 3,445 88  \$ 3,445 88  \$ 3,445 88  \$ 3,445 88  \$ 3,445 88  \$ 3,445 88  \$ 3,445 88  \$ 3,445 88  \$ 3,445 88  \$ 3,445 88  \$ 3,445 88  \$ 3,445 88  \$ 3,445 88  \$ 3,445 88  \$ 3,445 88  \$ 3,445 88  \$ 3,445 88  \$ 3,445 88  \$ 3,445 88  \$ 3,445 88  \$ 3,445 88  \$ 3,445 88  \$ 3,445 88  \$ 3,445 88  \$ 3,445 88  \$ 3,445 88  \$ 3,445 88  \$ 3,445 88  \$ 3,445 88  \$ 3,445 88  \$ 3,445 88  \$ 3,445 88  \$ 3,445 88  \$ 3,445 88  \$ 3,445 88  \$ 3,445 88  \$ 3,445 88  \$ 3,445 88  \$ 3,445 88  \$ 3,445 88  \$ 3,445 88  \$ 3,445 88  \$ 3,445 88  \$ 3,445 88  \$ 3,445 88  \$ 3,445 88  \$ 3,445 88  \$ 3,445 88  \$ 3,445 88  \$ 3,445 88  \$ 3,445 88  \$ 3,445 88  \$ 3,445 88  \$ 3,445 88  \$ 3,445 88  \$ 3,445 88  \$ 3,445 88  \$ 3,445 88  \$ 3,445 88  \$ 3,445 88  \$ 3,445 88  \$ 3,445 88  \$ 3,445 88  \$ 3,445 88  \$ 3,445 88  \$ 3,445 88  \$ 3,445 88  \$ 3,445 88  \$ 3,445 88  \$ 3,445 88  \$ 3,445 88  \$ 3,445 88  \$ 3,445 88  \$ 3,445 88  \$ 3,445 88  \$ 3,445 88  \$ 3,445 88  \$ 3,445 88  \$ 3,445 88  \$ 3,445 88  \$ 3,445 88  \$ 3,445 88  \$ 3,445 88  \$ 3,445 88  \$ 3,445 88  \$ 3,445 88  \$ 3,445 88  \$ 3,445 88  \$ 3,445 88  \$ 3,445 88  \$ 3,445 88  \$ 3,445 88  \$ 3,445 88  \$ 3,445 88  \$ 3,445 88  \$ 3,445 88  \$ 3,445 88  \$ 3,445 88  \$ 3,445 88  \$ 3,445 88  \$ 3,445 88  \$ 3,445 88  \$ 3,445 88  \$ 3,445 88  \$ 3,445 88  \$ 3,445 88  \$ 3,445 88  \$ 3,445 88  \$ 3,445 88  \$ 3,445 88  \$ 3,445 88  \$ 3,445 88  \$ 3,445 88  \$ 3,445 88  \$ 3,445 88  \$ 3,445 88
Number of Money Orders paid.	17. 17. 17. 17. 17. 17. 17. 17.
Total Counnission received from Public.	2 cs. 12 2 2 2 2 2 2 2 2 2 2 2 2 2 2 2 2 2 2
Total Amount of Money Orders issued.	\$ cfs.  \$ 2,381 51 151 152 28 29 2453 89 29 2453 89 29 2453 89 29 2453 89 29 2453 89 29 2453 89 29 2453 89 29 2453 89 29 2453 89 29 29 29 29 29 29 29 29 29 29 29 29 29
Number of Money Orders issued.	11.1.1.1.1.1.1.1.1.1.1.1.1.1.1.1.1.1.1
Gross Postal Revenue.	\$ cfs. \$ cfs. \$ cfs. \$ 279 14 \$ 1,384 00 \$ 1,384 00 \$ 1,384 00 \$ 1,384 00 \$ 1,385 00 \$ 1,385 00 \$ 1,385 00 \$ 1,385 00 \$ 1,385 00 \$ 1,385 00 \$ 1,385 00 \$ 1,385 00 \$ 1,385 00 \$ 1,385 00 \$ 1,385 00 \$ 1,385 00 \$ 1,385 00 \$ 1,385 00 \$ 1,385 00 \$ 1,385 00 \$ 1,385 00 \$ 1,385 00 \$ 1,385 00 \$ 1,385 00 \$ 1,385 00 \$ 1,385 00 \$ 1,385 00 \$ 1,385 00 \$ 1,385 00 \$ 1,385 00 \$ 1,385 00 \$ 1,385 00 \$ 1,385 00 \$ 1,385 00 \$ 1,385 00 \$ 1,385 00 \$ 1,385 00 \$ 1,385 00 \$ 1,385 00 \$ 1,385 00 \$ 1,385 00 \$ 1,385 00 \$ 1,385 00 \$ 1,385 00 \$ 1,385 00 \$ 1,385 00 \$ 1,385 00 \$ 1,385 00 \$ 1,385 00 \$ 1,385 00 \$ 1,385 00 \$ 1,385 00 \$ 1,385 00 \$ 1,385 00 \$ 1,385 00 \$ 1,385 00 \$ 1,385 00 \$ 1,385 00 \$ 1,385 00 \$ 1,385 00 \$ 1,385 00 \$ 1,385 00 \$ 1,385 00 \$ 1,385 00 \$ 1,385 00 \$ 1,385 00 \$ 1,385 00 \$ 1,385 00 \$ 1,385 00 \$ 1,385 00 \$ 1,385 00 \$ 1,385 00 \$ 1,385 00 \$ 1,385 00 \$ 1,385 00 \$ 1,385 00 \$ 1,385 00 \$ 1,385 00 \$ 1,385 00 \$ 1,385 00 \$ 1,385 00 \$ 1,385 00 \$ 1,385 00 \$ 1,385 00 \$ 1,385 00 \$ 1,385 00 \$ 1,385 00 \$ 1,385 00 \$ 1,385 00 \$ 1,385 00 \$ 1,385 00 \$ 1,385 00 \$ 1,385 00 \$ 1,385 00 \$ 1,385 00 \$ 1,385 00 \$ 1,385 00 \$ 1,385 00 \$ 1,385 00 \$ 1,385 00 \$ 1,385 00 \$ 1,385 00 \$ 1,385 00 \$ 1,385 00 \$ 1,385 00 \$ 1,385 00 \$ 1,385 00 \$ 1,385 00 \$ 1,385 00 \$ 1,385 00 \$ 1,385 00 \$ 1,385 00 \$ 1,385 00 \$ 1,385 00 \$ 1,385 00 \$ 1,385 00 \$ 1,385 00 \$ 1,385 00 \$ 1,385 00 \$ 1,385 00 \$ 1,385 00 \$ 1,385 00 \$ 1,385 00 \$ 1,385 00 \$ 1,385 00 \$ 1,385 00 \$ 1,385 00 \$ 1,385 00 \$ 1,385 00 \$ 1,385 00 \$ 1,385 00 \$ 1,385 00 \$ 1,385 00 \$ 1,385 00 \$ 1,385 00 \$ 1,385 00 \$ 1,385 00 \$ 1,385 00 \$ 1,385 00 \$ 1,385 00 \$ 1,385 00 \$ 1,385 00 \$ 1,385 00 \$ 1,385 00 \$ 1,385 00 \$ 1,385 00 \$ 1,385 00 \$ 1,385 00 \$ 1,385 00 \$ 1,385 00 \$ 1,385 00 \$ 1,385 00 \$ 1,385 00 \$ 1,385 00 \$ 1,385 00 \$ 1,385 00 \$ 1,385 00 \$ 1,385 00 \$ 1,385 00 \$ 1,385 00 \$ 1,385 00 \$ 1,385 00 \$ 1,385 00 \$ 1,385 00 \$ 1,385 00 \$ 1,385 00 \$ 1,385 00 \$ 1,385 00 \$ 1,385 00 \$ 1,385 00 \$ 1,385 00 \$ 1,385 00 \$ 1,385 00 \$ 1,385 00 \$ 1,385 00 \$ 1,385 00 \$ 1,385 00 \$ 1,385 00 \$ 1,385 00 \$ 1,385 00 \$ 1,385 00 \$ 1,385 00 \$ 1,385 00 \$ 1
Name of Office.	L'Ascension L'Assomption La Trapie d'a Trapie d'a Trapie Laurentides Laurentides Laurentides Lauzon L'Avenir L'Avenir L'Avenir L'Epiphanie L'Epiphanie L'Epiphanie L'Epiphanie L'Epiphanie L'Epiphanie L'Epiphanie L'Epiphanie L'Epiphanie L'Epiphanie L'Epiphanie L'Epiphanie L'Epiphanie Lors Ecureniis Les Ecureniis Les Ecureniis Les Ecureniis Lors  Commanie Lorge Commanie Lorge Commanie Lorge Commanie Lorge Commanie Lorge Commanie Lorge Commanie Lorge Commanie Lorge Commanie Lorge Commanie Lorge Commanie Lorge Commanie Lorge Commanie Lorge Commanie Lorge Commanie Lorge Commanie Lorge Commanie Lorge Commanie Lorge Commanie Lorge Commanie Lorge Commanie Lorge Commanie Lorge Commanie Lorge Commanie Lorge Commanie Lorge Commanie Lorge Commanie Lorge Commanie Lorge Commanie Lorge Commanie Lorge Commanie Lorge Commanie Lorge Commanie Lorge Commanie Lorge Commanie Lorge Commanie Lorge Commanie Lorge Commanie Lorge Commanie Lorge Commanie Lorge Commanie Lorge Commanie Lorge Commanie Lorge Commanie Lorge Commanie Lorge Commanie Lorge Commanie Lorge Commanie Lorge Commanie Lorge Commanie Lorge Commanie Lorge Commanie Lorge Commanie Lorge Commanie Lorge Commanie Lorge Commanie Lorge Commanie Lorge Commanie Lorge Commanie Lorge Commanie Lorge Commanie Lorge Commanie Lorge Commanie Lorge Commanie Lorge Commanie Lorge Commanie Lorge Commanie Lorge Commanie Lorge Commanie Lorge Commanie Lorge Commanie Lorge Commanie Lorge Commanie Lorge Commanie Lorge Commanie Lorge Commanie Lorge Commanie Lorge Commanie Lorge Commanie Lorge Commanie Lorge Commanie Lorge Commanie Lorge Commanie Lorge Commanie Lorge Commanie Lorge Commanie Lorge Commanie Lorge Commanie Lorge Commanie Lorge Commanie Lorge Commanie Lorge Commanie Lorge Commanie Lorge Commanie Lorge Commanie Lorge Commanie Lorge Commanie Lorge Commanie Lorge Commanie Lorge Commanie Lorge Commanie Lorge Commanie Lorge Commanie Lorge Commanie Lorge Commanie Lorge Commanie Lorge Comma

SESSIONAL PAPER No. 24	
200 00 00 00 00 00 00 00 00 00 00 00 00	
: : : : : : : : : : : : : : : : : : :	5
8:88:8::88::88::88::88::88::88::88::88::88::88::88::88::88::88::88::88::88::88::88::88::88::88::88::88::88::88::88::88::88::88::88::88::88::88::88::88::88::88::88::88::88::88::88::88::88::88::88::88::88::88::88::88::88::88::88::88::88::88::88::88::88::88::88::88::88::88::88::88::88::88::88::88::88::88::88::88::88::88::88::88::88::88::88::88::88::88::88::88::88::88::88::88::88::88::88::88::88::88::88::88::88::88::88::88::88::88::88::88::88::88::88::88::88::88::88::88::88::88::88::88::88::88::88::88::88::88::88::88::88::88::88::88::88::88::88::88::88::88::88::88::88::88::88::88::88::88::88::88::88::88::88::88::88::88::88::88::88::88::88::88::88::88::88::88::88::88::88::88::88::88::88::88::88::88::88::88::88::88::88::88::88::88::88::88::88::88::88::88::88::88::88::88::88::88::88::88::88::88::88::88::88::88::88::88::88::88::88::88::88::88::88::88::88::88::88::88::88::88::88::88::88::88::88::88::88::88::88::88::88::88::88::88::88::88::88::88::88::88::88::88::88::88::88::88::88::88::88::88::88::88::88::88::88::88::88::88::88::88::88::88::88::88::88::88::88::88::88::88::88::88::88::88::88::88::88::88::88::88::88::88::88::88::88::88::88::88::88::88::88::88::88::88::88::88::88::88::88::88::88::88::88::88::88::88::88::88::88::88::88::88::88::88::88::88::88::88::88::88::88::88::88::88::88::88::88::88::88::88::88::88::88::88::88::88::88::88::88::88::88::88::88::88::88::88::88::88::88::88::88::88::88::88::88::88::88::88::88::88::88::88::88::88::88::88::88::88::88::88::88::88::88::88::88::88::88::88::88::88::88::88::88::88::88::88::88::88::88::88::88::88::88::88::88::88::88::88::88::88::88::88::88::88::88::88::88::88::88::88::88::88::88::88::88::88::88::88::88::88::88::88::88::88::88::88::88::88::88::88::88::88::88::88::88::88::88::88::88::88::88::88::88::88::88::88::88::88::88::88::88::88::88::88::88::88::88::88::88::88::88::88::88::88::88::88::88::88::88::88::88::88::88::88::88::88::88::88::88::88::88::88::88::88::88::88::88::88::88::88::88::88::88::88::88::88::88::88::88::88::88::88::88::88::88::88::88::88::88::88::88::88:	
69   62   12   13   18   18   19   19   19   19   19   19	
	4 4 4 4 4 4 4 4 4 4 4 4 4 4 4 4 4 4 4 4
255 00 00 00 00 00 00 00 00 00 00 00 00 0	
2: 	2 . 4
<u> </u>	
40414888908866281881 1088188	c
60.00.00	9 778 22
1 75 67 67 67 67 75 90 75 90 13 09	9 1 2 2 2 3 3 3 3 3 3 3 3 3 3 3 3 3 3 3 3
5-2-8-8-1-1-3-3-1-1-1-1-1-1-1-1-1-1-1-1-1-1	24
18828426861-728888844-118162524	
ed .	
\$32888888888888888888888888888888888888	
38688888888888888888888888888888888888	
88888888888888888888888888888888888888	28. 28. 28. 29. 39. 39. 39. 39. 39. 39. 39. 39. 39. 3
817.7 801.0 801.0 8.010.0 1.4.396 1.6.539 8.25.7 8.25.7 8.25.7 9.25.7 9.25.7 9.25.7 9.25.7 9.25.7 1.000.0 1.100.0 1.000.0 1.000.0 1.000.0 1.000.0 1.000.0 1.000.0 1.000.0 1.000.0 1.000.0 1.000.0 1.000.0 1.000.0 1.000.0 1.000.0 1.000.0 1.000.0 1.000.0 1.000.0 1.000.0 1.000.0 1.000.0 1.000.0 1.000.0 1.000.0 1.000.0 1.000.0 1.000.0 1.000.0 1.000.0 1.000.0 1.000.0 1.000.0 1.000.0 1.000.0 1.000.0 1.000.0 1.000.0 1.000.0 1.000.0 1.000.0 1.000.0 1.000.0 1.000.0 1.000.0 1.000.0 1.000.0 1.000.0 1.000.0 1.000.0 1.000.0 1.000.0 1.000.0 1.000.0 1.000.0 1.000.0 1.000.0 1.000.0 1.000.0 1.000.0 1.000.0 1.000.0 1.000.0 1.000.0 1.000.0 1.000.0 1.000.0 1.000.0 1.000.0 1.000.0 1.000.0 1.000.0 1.000.0 1.000.0 1.000.0 1.000.0 1.000.0 1.000.0 1.000.0 1.000.0 1.000.0 1.000.0 1.000.0 1.000.0 1.000.0 1.000.0 1.000.0 1.000.0 1.000.0 1.000.0 1.000.0 1.000.0 1.000.0 1.000.0 1.000.0 1.000.0 1.000.0 1.000.0 1.000.0 1.000.0 1.000.0 1.000.0 1.000.0 1.000.0 1.000.0 1.000.0 1.000.0 1.000.0 1.000.0 1.000.0 1.000.0 1.000.0 1.000.0 1.000.0 1.000.0 1.000.0 1.000.0 1.000.0 1.000.0 1.000.0 1.000.0 1.000.0 1.000.0 1.000.0 1.000.0 1.000.0 1.000.0 1.000.0 1.000.0 1.000.0 1.000.0 1.000.0 1.000.0 1.000.0 1.000.0 1.000.0 1.000.0 1.000.0 1.000.0 1.000.0 1.000.0 1.000.0 1.000.0 1.000.0 1.000.0 1.000.0 1.000.0 1.000.0 1.000.0 1.000.0 1.000.0 1.000.0 1.000.0 1.000.0 1.000.0 1.000.0 1.000.0 1.000.0 1.000.0 1.000.0 1.000.0 1.000.0 1.000.0 1.000.0 1.000.0 1.000.0 1.000.0 1.000.0 1.000.0 1.000.0 1.000.0 1.000.0 1.000.0 1.000.0 1.000.0 1.000.0 1.000.0 1.000.0 1.000.0 1.000.0 1.000.0 1.000.0 1.000.0 1.000.0 1.000.0 1.000.0 1.000.0 1.000.0 1.000.0 1.000.0 1.000.0 1.000.0 1.000.0 1.000.0 1.000.0 1.000.0 1.000.0 1.000.0 1.000.0 1.000.0 1.000.0 1.000.0 1.000.0 1.000.0 1.000.0 1.000.0 1.000.0 1.000.0 1.000.0 1.000.0 1.000.0 1.000.0 1.000.0 1.000.0	$\begin{array}{cccccccccccccccccccccccccccccccccccc$
	96
162 162 162 163 164 165 165 165 165 165 165 165 165	
ਜੰ	5066
88888888888888888888888888888888888888	
64912940000004040000000000000000000000000	
2002 2002 2002 2002 2002 2002 2002 200	255 63 63 63 63 63 63 63 63 63 63 63 63 63
28 8 8 8 8 8 8 8 8 8 8 8 8 8 8 8 8 8 8	25.05.05.05.05.05.05.05.05.05.05.05.05.05
888889218888888888888888888888888888888	26
888889218888888888888888888888888888888	120 42 26 26 26 26 27 27 28 28 28 28 28 28 28 28 28 28 28 28 28
28 8 8 8 8 8 8 8 8 8 8 8 8 8 8 8 8 8 8	20 00 00 00 00 00 00 00 00 00 00 00 00 0
19,154 90 19,154 90 19,155 63 19,151 88 19,151 88 19,151 89 19,151 89	813,040 03 7,029 195,058 50 1,720 76 75 203 94 538 50 1,720 76 7,285 90 1,720 1,720 1,720 1,720 1,720 1,720 1,720 1,720 1,720 1,720 1,720 1,720 1,720 1,720 1,720 1,720 1,720 1,720 1,720 1,720 1,720 1,720 1,720 1,720 1,720 1,720 1,720 1,720 1,720 1,720 1,720 1,720 1,720 1,720 1,720 1,720 1,720 1,720 1,720 1,720 1,720 1,720 1,720 1,720 1,720 1,720 1,720 1,720 1,720 1,720 1,720 1,720 1,720 1,720 1,720 1,720 1,720 1,720 1,720 1,720 1,720 1,720 1,720 1,720 1,720 1,720 1,720 1,720 1,720 1,720 1,720 1,720 1,720 1,720 1,720 1,720 1,720 1,720 1,720 1,720 1,720 1,720 1,720 1,720 1,720 1,720 1,720 1,720 1,720 1,720 1,720 1,720 1,720 1,720 1,720 1,720 1,720 1,720 1,720 1,720 1,720 1,720 1,720 1,720 1,720 1,720 1,720 1,720 1,720 1,720 1,720 1,720 1,720 1,720 1,720 1,720 1,720 1,720 1,720 1,720 1,720 1,720 1,720 1,720 1,720 1,720 1,720 1,720 1,720 1,720 1,720 1,720 1,720 1,720 1,720 1,720 1,720 1,720 1,720 1,720 1,720 1,720 1,720 1,720 1,720 1,720 1,720 1,720 1,720 1,720 1,720 1,720 1,720 1,720 1,720 1,720 1,720 1,720 1,720 1,720 1,720 1,720 1,720 1,720 1,720 1,720 1,720 1,720 1,720 1,720 1,720 1,720 1,720 1,720 1,720 1,720 1,720 1,720 1,720 1,720 1,720 1,720 1,720 1,720 1,720 1,720 1,720 1,720 1,720 1,720 1,720 1,720 1,720 1,720 1,720 1,720 1,720 1,720 1,720 1,720 1,720 1,720 1,720 1,720 1,720 1,720 1,720 1,720 1,720 1,720 1,720 1,720 1,720 1,720 1,720 1,720 1,720 1,720 1,720 1,720 1,720 1,720 1,720 1,720 1,720 1,720 1,720 1,720 1,720 1,720 1,720 1,720 1,720 1,720 1,720 1,720 1,720 1,720 1,720 1,720 1,720 1,720 1,720 1,720 1,720 1,720 1,720 1,720 1,720 1,720 1,720 1,720 1,720 1,720 1,720 1,720 1,720 1,720 1,720 1,720 1,720 1,720 1,720 1,720 1,720 1,720 1,720 1,720 1,720 1,720 1,720 1,720 1,720 1,720 1,720 1,720 1,720 1,720 1,720 1,720 1,720 1,720 1,720 1,720 1,720 1,720 1,720 1,720 1,720 1,720 1,720 1,720 1,720 1,720 1,720 1,720 1,720 1,720 1,720 1,720 1,720 1,720 1,720 1,720 1,720 1,720 1,720 1,720 1,720 1,720 1,720 1,720 1,720 1,720 1,720 1,720 1,720 1,720 1,720 1,720 1,720 1,720 1,720 1,720 1,720 1,720 1,720 1,720 1,720
888889218888888888888888888888888888888	813,040 03 7,029 195,958 30 1,720 73,203 91 638 7,228 90 1,720 7,228 90 1,720 7,228 90 1,720 1,200 44 9 1,200 44 86 8
19,154 90 19,154 90 19,155 63 19,151 88 19,151 88 19,151 89 19,151 89	520         5,120         42         26           52855         813,040         63         7,029           18,035         195,038         50         1,720           4,931         73,203         94         53           676         7,299         20         76           4,931         7,299         20         76           104         847         53         9           481         5,296         12         9           1,333         13,331         63         12           83         1,200         44         9           83         1,200         44         9           83         1,200         44         9           849         6,081         23         46           849         6,081         23         46           8,110         14         36           8         16,081         23         46           9         23,692         25         255
196   2550   88   13   15   15   15   15   15   15   15	520         5,120         42         26           52855         813,040         63         7,029           18,035         195,038         50         1,720           4,931         73,203         94         53           676         7,299         20         76           4,931         7,299         20         76           104         847         53         9           481         5,296         12         9           1,333         13,331         63         12           83         1,200         44         9           83         1,200         44         9           83         1,200         44         9           849         6,081         23         46           849         6,081         23         46           8,110         14         36           8         16,081         23         46           9         23,692         25         255
196   196   196   196   196   196   196   196   196   196   196   196   196   196   196   196   196   196   196   196   196   196   196   196   196   196   196   196   196   196   196   196   196   196   196   196   196   196   196   196   196   196   196   196   196   196   196   196   196   196   196   196   196   196   196   196   196   196   196   196   196   196   196   196   196   196   196   196   196   196   196   196   196   196   196   196   196   196   196   196   196   196   196   196   196   196   196   196   196   196   196   196   196   196   196   196   196   196   196   196   196   196   196   196   196   196   196   196   196   196   196   196   196   196   196   196   196   196   196   196   196   196   196   196   196   196   196   196   196   196   196   196   196   196   196   196   196   196   196   196   196   196   196   196   196   196   196   196   196   196   196   196   196   196   196   196   196   196   196   196   196   196   196   196   196   196   196   196   196   196   196   196   196   196   196   196   196   196   196   196   196   196   196   196   196   196   196   196   196   196   196   196   196   196   196   196   196   196   196   196   196   196   196   196   196   196   196   196   196   196   196   196   196   196   196   196   196   196   196   196   196   196   196   196   196   196   196   196   196   196   196   196   196   196   196   196   196   196   196   196   196   196   196   196   196   196   196   196   196   196   196   196   196   196   196   196   196   196   196   196   196   196   196   196   196   196   196   196   196   196   196   196   196   196   196   196   196   196   196   196   196   196   196   196   196   196   196   196   196   196   196   196   196   196   196   196   196   196   196   196   196   196   196   196   196   196   196   196   196   196   196   196   196   196   196   196   196   196   196   196   196   196   196   196   196   196   196   196   196   196   196   196   196   196   196   196   196   196   196   196   196	520         5,120         42         26           52855         813,040         63         7,029           18,035         195,038         50         1,720           4,931         73,203         94         53           676         7,299         20         76           4,931         7,299         20         76           104         847         53         9           481         5,296         12         9           1,333         13,331         63         12           83         1,200         44         9           83         1,200         44         9           83         1,200         44         9           849         6,081         23         46           849         6,081         23         46           8,110         14         36           8         16,081         23         46           9         23,692         25         255
196   2550   88   13   15   15   15   15   15   15   15	520         5,120         42         26           52855         813,040         63         7,029           18,035         195,038         50         1,720           4,931         73,203         94         53           676         7,299         20         76           4,931         7,299         20         76           104         847         53         9           481         5,296         12         9           1,333         13,331         63         12           83         1,200         44         9           83         1,200         44         9           83         1,200         44         9           849         6,081         23         46           849         6,081         23         46           8,110         14         36           8         16,081         23         46           9         23,692         25         255
1,165 77 753 10,154 00 558 88 13 588 13 588 13 588 13 588 13 588 13 588 13 588 13 588 13 588 13 588 13 588 13 588 13 588 13 588 13 588 13 588 13 588 13 588 13 588 13 588 13 588 13 588 13 588 13 588 13 588 13 588 13 588 13 588 13 588 13 588 13 588 13 588 13 588 13 588 13 588 13 588 13 588 13 588 13 588 13 588 13 588 13 588 13 588 13 588 13 588 13 588 13 588 13 588 13 588 13 588 13 588 13 588 13 588 13 588 13 588 13 588 13 588 13 588 13 588 13 588 13 588 13 588 13 588 13 588 13 588 13 588 13 588 13 588 13 588 13 588 13 588 13 588 13 588 13 588 13 588 13 588 13 588 13 588 13 588 13 588 13 588 13 588 13 588 13 588 13 588 13 588 13 588 13 588 13 588 13 588 13 588 13 588 13 588 13 588 13 588 13 588 13 588 13 588 13 588 13 588 13 588 13 588 13 588 13 588 13 588 13 588 13 588 13 588 13 588 13 588 13 588 13 588 13 588 13 588 13 588 13 588 13 588 13 588 13 588 13 588 13 588 13 588 13 588 13 588 13 588 13 588 13 588 13 588 13 588 13 588 13 588 13 588 13 588 13 588 13 588 13 588 13 588 13 588 13 588 13 588 13 588 13 588 13 588 13 588 13 588 13 588 13 588 13 588 13 588 13 588 13 588 13 588 13 588 13 588 13 588 13 588 13 588 13 588 13 588 13 588 13 588 13 588 13 588 13 588 13 588 13 588 13 588 13 588 13 588 13 588 13 588 13 588 13 588 13 588 13 588 13 588 13 588 13 588 13 588 13 588 13 588 13 588 13 588 13 588 13 588 13 588 13 588 13 588 13 588 13 588 13 588 13 588 13 588 13 588 13 588 13 588 13 588 13 588 13 588 13 588 13 588 13 588 13 588 13 588 13 588 13 588 13 588 13 588 13 588 13 588 13 588 13 588 13 588 13 588 13 588 13 588 13 588 13 588 13 588 13 588 13 588 13 588 13 588 13 588 13 588 13 588 13 588 13 588 13 588 13 588 13 588 13 588 13 588 13 588 13 588 13 588 13 588 13 588 13 588 13 588 13 588 13 588 13 588 13 588 13 588 13 588 13 588 13 588 13 588 13 588 13 588 13 588 13 588 13 588 13 588 13 588 13 588 13 588 13 588 13 588 13 588 13 588 13 588 13 588 13 588 13 588 13 588 13 588 13 588 13 588 13 588 13 588 13 588 13 588 13 588 13 588 13 588 13 588 13 588 13 588 13 588 13 588 13 588 13 588 13 588 13 588 13 588 13 588	*963,729 25 789,291 85 789,291 85 789,291 85 78,292 185 78,292 185 78,292 185 78,292 185 78,292 197 78,293 197 78,293 197 78,293 197 78,293 197 78,293 197 78,293 197 78,293 197 78,293 197 78,293 197 78,293 197 78,293 197 78,293 197 78,293 197 78,293 197 78,293 197 78,293 197 78,293 197 78,293 197 78,293 197 78,293 197 78,293 197 78,293 197 78,293 197 78,293 197 78,293 197 78,293 197 78,293 197 78,293 197 78,293 197 78,293 197 78,293 197 78,293 197 78,293 197 78,293 197 78,293 197 78,293 197 78,293 197 78,293 197 78,293 197 78,293 197 78,293 197 78,293 197 78,293 197 78,293 197 78,293 197 78,293 197 78,293 197 78,293 197 78,293 197 78,293 197 78,293 197 78,293 197 78,293 197 78,293 197 78,293 197 78,293 197 78,293 197 78,293 197 78,293 197 78,293 197 78,293 197 78,293 197 78,293 197 78,293 197 78,293 197 78,293 197 78,293 197 78,293 197 78,293 197 78,293 197 78,293 197 78,293 197 78,293 197 78,293 197 78,293 197 78,293 197 78,293 197 78,293 197 78,293 197 78,293 197 78,293 197 78,293 197 78,293 197 78,293 197 78,293 197 78,293 197 78,293 197 78,293 197 78,293 197 78,293 197 78,293 197 78,293 197 78,293 197 78,293 197 78,293 197 78,293 197 78,293 197 78,293 197 78,293 197 78,293 197 78,293 197 78,293 197 78,293 197 78,293 197 78,293 197 78,293 197 78,293 197 78,293 197 78,293 197 78,293 197 78,293 197 78,293 197 78,293 197 78,293 197 78,293 197 78,293 197 78,293 197 78,293 197 78,293 197 78,293 197 78,293 197 78,293 197 78,293 197 78,293 197 78,293 197 78,293 197 78,293 197 78,293 197 78,293 197 78,293 197 78,293 197 78,293 197 78,293 197 78,293 197 78,293 197 78,293 197 78,293 197 78,293 197 78,293 197 78,293 197 78,293 197 78,293 197 78,293 197 78,293 197 78,293 197 78,293 197 78,293 197 78,293 197 78,293 197 78,293 197 78,293 197 78,293 197 78,293 197 78,293 197 78,293 197 78,293 197 78,293 197 78,293 197 78,293 197 78,293 197 78,293 197 78,29
1,165 77 753 10,154 00	*963,729 25 789,291 85 789,291 85 789,291 85 78,292 185 78,292 185 78,292 185 78,292 185 78,292 197 78,293 197 78,293 197 78,293 197 78,293 197 78,293 197 78,293 197 78,293 197 78,293 197 78,293 197 78,293 197 78,293 197 78,293 197 78,293 197 78,293 197 78,293 197 78,293 197 78,293 197 78,293 197 78,293 197 78,293 197 78,293 197 78,293 197 78,293 197 78,293 197 78,293 197 78,293 197 78,293 197 78,293 197 78,293 197 78,293 197 78,293 197 78,293 197 78,293 197 78,293 197 78,293 197 78,293 197 78,293 197 78,293 197 78,293 197 78,293 197 78,293 197 78,293 197 78,293 197 78,293 197 78,293 197 78,293 197 78,293 197 78,293 197 78,293 197 78,293 197 78,293 197 78,293 197 78,293 197 78,293 197 78,293 197 78,293 197 78,293 197 78,293 197 78,293 197 78,293 197 78,293 197 78,293 197 78,293 197 78,293 197 78,293 197 78,293 197 78,293 197 78,293 197 78,293 197 78,293 197 78,293 197 78,293 197 78,293 197 78,293 197 78,293 197 78,293 197 78,293 197 78,293 197 78,293 197 78,293 197 78,293 197 78,293 197 78,293 197 78,293 197 78,293 197 78,293 197 78,293 197 78,293 197 78,293 197 78,293 197 78,293 197 78,293 197 78,293 197 78,293 197 78,293 197 78,293 197 78,293 197 78,293 197 78,293 197 78,293 197 78,293 197 78,293 197 78,293 197 78,293 197 78,293 197 78,293 197 78,293 197 78,293 197 78,293 197 78,293 197 78,293 197 78,293 197 78,293 197 78,293 197 78,293 197 78,293 197 78,293 197 78,293 197 78,293 197 78,293 197 78,293 197 78,293 197 78,293 197 78,293 197 78,293 197 78,293 197 78,293 197 78,293 197 78,293 197 78,293 197 78,293 197 78,293 197 78,293 197 78,293 197 78,293 197 78,293 197 78,293 197 78,293 197 78,293 197 78,293 197 78,293 197 78,293 197 78,293 197 78,293 197 78,293 197 78,293 197 78,293 197 78,293 197 78,293 197 78,293 197 78,293 197 78,293 197 78,293 197 78,293 197 78,293 197 78,293 197 78,293 197 78,293 197 78,293 197 78,293 197 78,293 197 78,29
1,165 77 753 10,154 00	*963,729 25 789,291 85 789,291 85 789,291 85 78,292 185 78,292 185 78,292 185 78,292 185 78,292 197 78,293 197 78,293 197 78,293 197 78,293 197 78,293 197 78,293 197 78,293 197 78,293 197 78,293 197 78,293 197 78,293 197 78,293 197 78,293 197 78,293 197 78,293 197 78,293 197 78,293 197 78,293 197 78,293 197 78,293 197 78,293 197 78,293 197 78,293 197 78,293 197 78,293 197 78,293 197 78,293 197 78,293 197 78,293 197 78,293 197 78,293 197 78,293 197 78,293 197 78,293 197 78,293 197 78,293 197 78,293 197 78,293 197 78,293 197 78,293 197 78,293 197 78,293 197 78,293 197 78,293 197 78,293 197 78,293 197 78,293 197 78,293 197 78,293 197 78,293 197 78,293 197 78,293 197 78,293 197 78,293 197 78,293 197 78,293 197 78,293 197 78,293 197 78,293 197 78,293 197 78,293 197 78,293 197 78,293 197 78,293 197 78,293 197 78,293 197 78,293 197 78,293 197 78,293 197 78,293 197 78,293 197 78,293 197 78,293 197 78,293 197 78,293 197 78,293 197 78,293 197 78,293 197 78,293 197 78,293 197 78,293 197 78,293 197 78,293 197 78,293 197 78,293 197 78,293 197 78,293 197 78,293 197 78,293 197 78,293 197 78,293 197 78,293 197 78,293 197 78,293 197 78,293 197 78,293 197 78,293 197 78,293 197 78,293 197 78,293 197 78,293 197 78,293 197 78,293 197 78,293 197 78,293 197 78,293 197 78,293 197 78,293 197 78,293 197 78,293 197 78,293 197 78,293 197 78,293 197 78,293 197 78,293 197 78,293 197 78,293 197 78,293 197 78,293 197 78,293 197 78,293 197 78,293 197 78,293 197 78,293 197 78,293 197 78,293 197 78,293 197 78,293 197 78,293 197 78,293 197 78,293 197 78,293 197 78,293 197 78,293 197 78,293 197 78,293 197 78,293 197 78,293 197 78,293 197 78,293 197 78,293 197 78,293 197 78,293 197 78,293 197 78,293 197 78,293 197 78,293 197 78,293 197 78,293 197 78,293 197 78,293 197 78,293 197 78,293 197 78,293 197 78,293 197 78,293 197 78,293 197 78,293 197 78,293 197 78,293 197 78,293 197 78,29
1,165 77 753 10,154 00	*963,729 25 789,291 85 789,291 85 789,291 85 78,292 185 78,292 185 78,292 185 78,292 185 78,292 197 78,293 197 78,293 197 78,293 197 78,293 197 78,293 197 78,293 197 78,293 197 78,293 197 78,293 197 78,293 197 78,293 197 78,293 197 78,293 197 78,293 197 78,293 197 78,293 197 78,293 197 78,293 197 78,293 197 78,293 197 78,293 197 78,293 197 78,293 197 78,293 197 78,293 197 78,293 197 78,293 197 78,293 197 78,293 197 78,293 197 78,293 197 78,293 197 78,293 197 78,293 197 78,293 197 78,293 197 78,293 197 78,293 197 78,293 197 78,293 197 78,293 197 78,293 197 78,293 197 78,293 197 78,293 197 78,293 197 78,293 197 78,293 197 78,293 197 78,293 197 78,293 197 78,293 197 78,293 197 78,293 197 78,293 197 78,293 197 78,293 197 78,293 197 78,293 197 78,293 197 78,293 197 78,293 197 78,293 197 78,293 197 78,293 197 78,293 197 78,293 197 78,293 197 78,293 197 78,293 197 78,293 197 78,293 197 78,293 197 78,293 197 78,293 197 78,293 197 78,293 197 78,293 197 78,293 197 78,293 197 78,293 197 78,293 197 78,293 197 78,293 197 78,293 197 78,293 197 78,293 197 78,293 197 78,293 197 78,293 197 78,293 197 78,293 197 78,293 197 78,293 197 78,293 197 78,293 197 78,293 197 78,293 197 78,293 197 78,293 197 78,293 197 78,293 197 78,293 197 78,293 197 78,293 197 78,293 197 78,293 197 78,293 197 78,293 197 78,293 197 78,293 197 78,293 197 78,293 197 78,293 197 78,293 197 78,293 197 78,293 197 78,293 197 78,293 197 78,293 197 78,293 197 78,293 197 78,293 197 78,293 197 78,293 197 78,293 197 78,293 197 78,293 197 78,293 197 78,293 197 78,293 197 78,293 197 78,293 197 78,293 197 78,293 197 78,293 197 78,293 197 78,293 197 78,293 197 78,293 197 78,293 197 78,293 197 78,293 197 78,293 197 78,293 197 78,293 197 78,293 197 78,293 197 78,293 197 78,293 197 78,293 197 78,293 197 78,293 197 78,293 197 78,293 197 78,293 197 78,293 197 78,293 197 78,293 197 78,293 197 78,293 197 78,29
1,165 77 753 10,154 00 558 88 13 88 13 88 13 88 13 88 13 88 13 88 13 88 13 88 13 88 13 88 13 88 13 88 13 88 13 88 13 88 13 88 13 88 13 88 13 88 13 88 13 88 13 88 13 88 13 88 13 88 13 88 13 88 13 88 13 88 13 88 13 88 13 88 13 88 13 88 13 88 13 88 13 88 13 88 13 88 13 88 13 88 13 88 13 88 13 88 13 88 13 88 13 88 13 88 13 88 13 88 13 88 13 88 13 88 13 88 13 88 13 88 13 88 13 88 13 88 13 88 13 88 13 88 13 88 13 88 13 88 13 88 13 88 13 88 13 88 13 88 13 88 13 88 13 88 13 88 13 88 13 88 13 88 13 88 13 88 13 88 13 88 13 88 13 88 13 88 13 88 13 88 13 88 13 88 13 88 13 88 13 88 13 88 13 88 13 88 13 88 13 88 13 88 13 88 13 88 13 88 13 88 13 88 13 88 13 88 13 88 13 88 13 88 13 88 13 88 13 88 13 88 13 88 13 88 13 88 13 88 13 88 13 88 13 88 13 88 13 88 13 88 13 88 13 88 13 88 13 88 13 88 13 88 13 88 13 88 13 88 13 88 13 88 13 88 13 88 13 88 13 88 13 88 13 88 13 88 13 88 13 88 13 88 13 88 13 88 13 88 13 88 13 88 13 88 13 88 13 88 13 88 13 88 13 88 13 88 13 88 13 88 13 88 13 88 13 88 13 88 13 88 13 88 13 88 13 88 13 88 13 88 13 88 13 88 13 88 13 88 13 88 13 88 13 88 13 88 13 88 13 88 13 88 13 88 13 88 13 88 13 88 13 88 13 88 13 88 13 88 13 88 13 88 13 88 13 88 13 88 13 88 13 88 13 88 13 88 13 88 13 88 13 88 13 88 13 88 13 88 13 88 13 88 13 88 13 88 13 88 13 88 13 88 13 88 13 88 13 88 13 88 13 88 13 88 13 88 13 88 13 88 13 88 13 88 13 88 13 88 13 88 13 88 13 88 13 88 13 88 13 88 13 88 13 88 13 88 13 88 13 88 13 88 13 88 13 88 13 88 13 88 13 88 13 88 13 88 13 88 13 88 13 88 13 88 13 88 13 88 13 88 13 88 13 88 13 88 13 88 13 88 13 88 13 88 13 88 13 88 13 88 13 88 13 88 13 88 13 88 13 88 13 88 13 88 13 88 13 88 13 88 13 88 13 88 13 88 13 88 13 88 13 88 13 88 13 88 13 88 13 88 13 88 13 88 13 88 13 88 13 88 13 88 13 88 13 88 13 88 13 88 13 88 13 88 13 88 13 88 13 88 13 88 13 88 13 88 13 88 13 88 13 88 13 88 13 88 13 88 13 88 13 88 13 88 13 88 13 88 13 88 13 88 13 88 13 88 13 88 13 88 13 88 13 88 13 88 13 88 13 88 13 88 13 88 13 88 13 88 13 88 13 88 13 88 13 88 13 88 13 88 13 88 13 88 13 88 13 88 13 88 13 88 13 88 13 88 13 88 13 88	*963,729 25 789,291 85 789,291 85 789,291 85 78,292 185 78,292 185 78,292 185 78,292 185 78,292 197 78,293 197 78,293 197 78,293 197 78,293 197 78,293 197 78,293 197 78,293 197 78,293 197 78,293 197 78,293 197 78,293 197 78,293 197 78,293 197 78,293 197 78,293 197 78,293 197 78,293 197 78,293 197 78,293 197 78,293 197 78,293 197 78,293 197 78,293 197 78,293 197 78,293 197 78,293 197 78,293 197 78,293 197 78,293 197 78,293 197 78,293 197 78,293 197 78,293 197 78,293 197 78,293 197 78,293 197 78,293 197 78,293 197 78,293 197 78,293 197 78,293 197 78,293 197 78,293 197 78,293 197 78,293 197 78,293 197 78,293 197 78,293 197 78,293 197 78,293 197 78,293 197 78,293 197 78,293 197 78,293 197 78,293 197 78,293 197 78,293 197 78,293 197 78,293 197 78,293 197 78,293 197 78,293 197 78,293 197 78,293 197 78,293 197 78,293 197 78,293 197 78,293 197 78,293 197 78,293 197 78,293 197 78,293 197 78,293 197 78,293 197 78,293 197 78,293 197 78,293 197 78,293 197 78,293 197 78,293 197 78,293 197 78,293 197 78,293 197 78,293 197 78,293 197 78,293 197 78,293 197 78,293 197 78,293 197 78,293 197 78,293 197 78,293 197 78,293 197 78,293 197 78,293 197 78,293 197 78,293 197 78,293 197 78,293 197 78,293 197 78,293 197 78,293 197 78,293 197 78,293 197 78,293 197 78,293 197 78,293 197 78,293 197 78,293 197 78,293 197 78,293 197 78,293 197 78,293 197 78,293 197 78,293 197 78,293 197 78,293 197 78,293 197 78,293 197 78,293 197 78,293 197 78,293 197 78,293 197 78,293 197 78,293 197 78,293 197 78,293 197 78,293 197 78,293 197 78,293 197 78,293 197 78,293 197 78,293 197 78,293 197 78,293 197 78,293 197 78,293 197 78,293 197 78,293 197 78,293 197 78,293 197 78,293 197 78,293 197 78,293 197 78,293 197 78,293 197 78,293 197 78,293 197 78,293 197 78,293 197 78,293 197 78,293 197 78,293 197 78,293 197 78,293 197 78,293 197 78,293 197 78,293 197 78,293 197 78,293 197 78,293 197 78,29
1,165 77 753 10,154 00 558 88 13 88 13 88 13 88 13 8 13 8 13 8	*963,729 22  789,391 85 78,285 813,040 03 7,029 49 402 84 4,981 73,208 94 1,720 409 81,346 04 498 7,285 90 1,729 20 7,084 91 1,786 00 1,978 00 1,978 00 1,978 00 1,978 00 1,978 00 1,978 00 1,978 00 1,978 00 1,978 00 1,978 00 1,978 00 1,978 00 1,978 00 1,978 00 1,978 00 1,978 00 1,978 00 1,978 00 1,978 00 1,978 00 1,978 00 1,978 00 1,978 00 1,978 00 1,978 00 1,978 00 1,978 00 1,978 00 1,978 00 1,978 00 1,978 00 1,978 00 1,978 00 1,978 00 1,978 00 1,978 00 1,978 00 1,978 00 1,978 00 1,978 00 1,978 00 1,978 00 1,978 00 1,978 00 1,978 00 1,978 00 1,978 00 1,978 00 1,978 00 1,978 00 1,978 00 1,978 00 1,978 00 1,978 00 1,978 00 1,978 00 1,978 00 1,978 00 1,978 00 1,978 00 1,978 00 1,978 00 1,978 00 1,978 00 1,978 00 1,978 00 1,978 00 1,978 00 1,978 00 1,978 00 1,978 00 1,978 00 1,978 00 1,978 00 1,978 00 1,978 00 1,978 00 1,978 00 1,978 00 1,978 00 1,978 00 1,978 00 1,978 00 1,978 00 1,978 00 1,978 00 1,978 00 1,978 00 1,978 00 1,978 00 1,978 00 1,978 00 1,978 00 1,978 00 1,978 00 1,978 00 1,978 00 1,978 00 1,978 00 1,978 00 1,978 00 1,978 00 1,978 00 1,978 00 1,978 00 1,978 00 1,978 00 1,978 00 1,978 00 1,978 00 1,978 00 1,978 00 1,978 00 1,978 00 1,978 00 1,978 00 1,978 00 1,978 00 1,978 00 1,978 00 1,978 00 1,978 00 1,978 00 1,978 00 1,978 00 1,978 00 1,978 00 1,978 00 1,978 00 1,978 00 1,978 00 1,978 00 1,978 00 1,978 00 1,978 00 1,978 00 1,978 00 1,978 00 1,978 00 1,978 00 1,978 00 1,978 00 1,978 00 1,978 00 1,978 00 1,978 00 1,978 00 1,978 00 1,978 00 1,978 00 1,978 00 1,978 00 1,978 00 1,978 00 1,978 00 1,978 00 1,978 00 1,978 00 1,978 00 1,978 00 1,978 00 1,978 00 1,978 00 1,978 00 1,978 00 1,978 00 1,978 00 1,978 00 1,978 00 1,978 00 1,978 00 1,978 00 1,978 00 1,978 00 1,978 00 1,978 00 1,978 00 1,978 00 1,978 00 1,978 00 1,978 00 1,978 00 1,978 00 1,978 00 1,978 00 1,978 00 1,978 00 1,978 00 1,978 00 1,978 00 1,978 00 1,978 00 1,978 00 1,978 00 1,978 00 1,978 00 1,978 00 1,978 00 1,978 00 1,978 00 1,978 00 1,978 00 1,978 00 1,978 00 1,978 00 1,978 00 1,978 00 1,978 00 1,978 00 1,978 00 1,978 00 1,978 00 1,97

a Accounting from Jobber 1, 1908. b Accounting from May 1, 1908. c Accounting from November 1, 1908. d Non-accounting from June 1, 1908. c Accounting from June 1, 1908. g Accounting from June 1, 1908. g Accounting from May 1, 1908. d Accounting from May 1, 1909. f Accounting from Feb. 1, 1909. j Including commission on box rents. & Salary, &c. entered in Auditor General's Report. d Commission to non-accounting offices, &c.

9-10 EDWARD VII., A. 1910

APPENDIX C-Continued.

STATEMENT showing the Accounting Offices in operation, &c., in Quebec—Continued.

	9-10 EDWARD VII., A. 1910
Allow- ance towards Rent, Fuel and Light.	% Cf. (60 00)
Forward Allow- ance.	et s
Salary.	45.00 0 0 0 0 0 0 0 0 0 0 0 0 0 0 0 0 0 0
Compensation paid to Post-masters on P.N. business.	8
Compensation paid to Post-masters on S. B business	\$ cts.  (G3 07 19 49 49 42 70 42 70 42 42 42 42 42 42 42 42 42 42 42 42 42
Compensation paid to Post-masters on M.O. business.	\$\\ \frac{\cappa_{\text{ct}}}{100} \\ \frac{\cappa_{\text{ct}}}}{100} \\ \frac{\cappa_{\text{ct}}}{100} \\ \frac{\cappa_{\text{ct}}}}{100} \\
Total Amount of Postal Notes paid.	\$\text{ets.}\$  \$\text{2.85} \text{cts.}\$  \$\text{2.85} \text{cts.}\$  \$\text{2.85} \text{2.95} 2.
Total Amount of Money Orders paid.	\$ cts.  12.033 58 11.147 70 11.147 70 11.147 10 11.147 10 11.147 10 11.147 10 11.147 10 11.147 10 11.147 10 11.147 10 11.147 10 11.147 10 11.147 10 11.147 10 11.147 10 11.147 10 11.147 10 11.147 10 11.147 10 11.147 10 11.147 10 11.147 10 11.147 10 11.147 10 11.147 10 11.147 10 11.147 10 11.147 10 11.147 10 11.147 10 11.147 10 11.147 10 11.147 10 11.147 10 11.147 10 11.147 10 11.147 10 11.147 10 11.147 10 11.147 10 11.147 10 11.147 10 11.147 10 11.147 10 11.147 10 11.147 10 11.147 10 11.147 10 11.147 10 11.147 10 11.147 10 11.147 10 11.147 10 11.147 10 11.147 10 11.147 10 11.147 10 11.147 10 11.147 10 11.147 10 11.147 10 11.147 10 11.147 10 11.147 10 11.147 10 11.147 10 11.147 10 11.147 10 11.147 10 11.147 10 11.147 10 11.147 10 11.147 10 11.147 10 11.147 10 11.147 10 11.147 10 11.147 10 11.147 10 11.147 10 11.147 10 11.147 10 11.147 10 11.147 10 11.147 10 11.147 10 11.147 10 11.147 10 11.147 10 11.147 10 11.147 10 11.147 10 11.147 10 11.147 10 11.147 10 11.147 10 11.147 10 11.147 10 11.147 10 11.147 10 11.147 10 11.147 10 11.147 10 11.147 10 11.147 10 11.147 10 11.147 10 11.147 10 11.147 10 11.147 10 11.147 10 11.147 10 11.147 10 11.147 10 11.147 10 11.147 10 11.147 10 11.147 10 11.147 10 11.147 10 11.147 10 11.147 10 11.147 10 11.147 10 11.147 10 11.147 10 11.147 10 11.147 10 11.147 10 11.147 10 11.147 10 11.147 10 11.147 10 11.147 10 11.147 10 11.147 10 11.147 10 11.147 10 11.147 10 11.147 10 11.147 10 11.147 10 11.147 10 11.147 10 11.147 10 11.147 10 11.147 10 11.147 10 11.147 10 11.147 10 11.147 10 11.147 10 11.147 10 11.147 10 11.147 10 11.147 10 11.147 10 11.147 10 11.147 10 11.147 10 11.147 10 11.147 10 11.147 10 11.147 10 11.147 10 11.147 10 11.147 10 11.147 10 11.147 10 11.147 10 11.147 10 11.147 10 11.147 10 11.147 10 11.147 10 11.147 10 11.147 10 11.147 10 11.147 10 11.147 10 11.147 10 11.147 10 11.147 10 11.147 10 11.147 10 11.147 10 11.147 10 11.147 10 11.147 10 11.147 10 11.147 10 11.147 10 11.147 10 11.147 10 11.147 10 11.147 10 11.147 10 11.147 10 11.147 10 11.147 10 11.147 10 11.147 10 11.147 1
Number of Money Orders paid.	1911 1917 1917 1918 1918 1918 1918 1918
Total Commission sion received from Public.	\$ cfs
Total Amount of MoneyOrders issued.	8 cts. 11, 24, 33, 11, 24, 33, 24, 24, 24, 24, 24, 24, 24, 24, 24, 24
Number of Money Orders issued.	7.7. 2.7. 2.7. 2.7. 2.7. 2.7. 2.7. 2.7.
Gross Postal Revenue.	\$\text{c} \text{c} \t
Name of Office.	Sub-office No. 31.  No. 33.  Cheurloin St.  Chleury St.  Chabolilez Square.  City Councillor St.  Cote des Neges.  Deformier  Fullum St.  Maisomeuve  Maisomeuve  Maisomeuve  Maisomeuve  Maisomeuve  Maisomeuve  Maisomeuve  Maisomeuve  Pourario St. Louis  Ledue  Maisomeuve  Mile Bad.  Mount Royal Ave.  Ontario St. Fast  Prece Arthur St.  Ontario St. Charles  Prince Arthur St.  Roy St.  Catherine St.  Roy St.  Catherine St.  St. Catherine St.  St. Catherine St.  St. Catherine St.  St. Catherine St.  St. Catherine St.  St. Catherine St.  St. Catherine St.  St. Catherine St.  St. Catherine St.  St. Catherine St.  St. Catherine St.  St. Catherine St.  St. Catherine St.  St. Catherine St.  St. Catherine St.  St. Catherine St.  St. Catherine St.  St. Catherine St.  St. Catherine St.  St. Catherine St.  St. Catherine St.  St. Catherine St.  St. Catherine St.  St. Catherine St.  St. Catherine St.  St. Catherine St.  St. Catherine St.  St. Catherine St.

SESS	3101	۱AL	Р	APE	R	No.	24
÷	00 (	:		080 7	:3	38	38

SES	SIO	NA	L	P A	\PI	ΞR	1	10	. 2	24																											
:	9	:	: :	• 5	38	3	3	8	3	88	38	3 8	3 3	3	3	3	88	3 5	3 3	3	8	9	8	38	3 8	38	8	3	3	3	9	3	8	90	3 8	8	-
	80				⊣ ¢1	1	31	1.3	13	£ ;	C/ FF	1 5	13	13	13	15	32	21 S	3 12	19	25	13	125	133 0	1 2 2	25	9	13	13	125	13	13	31	97	319	16	
:	:	:	: :	:	: :		9	:	3	: 8	3 8	3	: .		:	* .	3	: 3	5 =	3 8	:	90	90	3 5	13		:	:	:	51	:		00	3 8	38	8 :	
:	:						x		40		212 212 213	3			:		15	426	2 3	35.	:	60	80.	ndi e	- £		:			10	:				21 00		
_ :	:	:	:	:	: :	: :		:		:		_	: :	:	:	:		:			:					,		:	:		:					:	
00		_	8	_		. =	_	_	-	_			_	_	_				_			_	_		_			_	_	_	_	8	3	3	88	33	
620	600	36	125	2 2	138	500	251	110	131	135	250	7 2	99	177	127	214	215	0.00	7.50	213	272	127	505	133	125	453	66	117	127	230	164	150	298	104	913	361	
9	C: C	> oc	0			- 10	<b>C</b> 1	=	0	r. :	113	2:0	0	00	6:		20 0	x o	0 0	000		ಣ	ر د د د	<b>D</b> 0	າປ	. 10	00	0	6:	<u></u>	00	30	01:	50	21	. <del></del>	
2 60		% 73		:	: :	9												200									3 1	16	1	oo : -⊢:	91 21	÷			$\frac{1}{10}$		
				:						3	51												_												_		000
-62	:	: 61	:	:	: :	9	:	63	:	90	23	1		:	:	:	:		2		:		:	:	:	: :	:	:	£		:	10	:	:	: 7	: :	
61	:	29	:		: :	35	:	~		:			: :	:	:		:		٥.	: :	:	:	:	:	:	: :	:	:	Ĭ.C	:	:	15	:	:	15 84	: :	-
			÷	:	: :		:		:					:	:	:	:	:			:	:		:	:		:			:	:			:	:		
25	10	7 TO	94	· 10		28	20	07	Ç1 :	2		3 3	7	51	8	313	22	- G	13		57	9	61	000	117	200	71	33	53	11	3.1	53	155	25	53	100	
195	30 r	217	11	: 3	1	5	11	13	<u>:</u>	= 3	7 00	S 25	30	13	+	20	9 8	25	2 5	32	28	16	# 2	5 5	ç G	11-	-	_	20	33	202	1:0	3C +	170	22.4	တာ ဘ	000
1		©.)		:		. 21																															+
98	88	2 65	:		<u>+</u> :	87.	<u></u>	20		27 6	200	122	8	0.5	3.	<del>-</del> - 1	7 7	3 5	12	: :9	83	30	88	30	2	0.2	91	09	9	Ŧ?	 	0	25 0	1:10	96	13.5	
307	8 8	3 23	:	10.	97	<u>~</u>	20	31	433	000	3 5	900	35	83	33	333	200	8 E	300	36	91	22	G :	3 3	3 5	33	#	£	5	9	20	:3	100	03	3 %	108	H
1,33	808	1,1		:		1,1			-	C	2 2	2	31	7		7		- 3	1,000	: 60		_	7	-	-	4	_			ټ <u>ا</u>	_		G3	-	-1 1-		
153	10	. 5	23	. 3		9	37	100 i	9	+ 3	2 3	-	5.7	17	<del>-</del>	<u> </u>	1 .	+ 2	32	3	35	36	33	# G	5 2	16	17	. 69	ŝ	3	9	62	1 to 1	7.0	2 00	15.03	
	861			. 27	e .	35	Ŷ	9	6	5	78	2 2	10	3	3	- 9	9 9	2 6	=	: 5	99	000	100	3	3	3	38	$\frac{1}{2}$	13	5;	0	53	96	Ţ	36	83	
13,499	00	;°°	C1	:		10,7	೧೭	ന :	다, 다,	71 0	5 ru 5 m	5	2,0	35	9	9	5,0	1,412 93,873	) ( )	110	10	1,	9 9 -		2 10	10.	10	G1	<u>e</u> ,	₹,	٦, ت	1,4	6.5 F= :	00	1,7	1,686	
		:		:	:					,						,		٠	4																		-
-	1-	. 21	<b>↑</b> 1		; ;	÷1	÷1	- 1	<u> </u>	C 10	7. 7.	-	· V.	_		-	ode w	+ 2	-	00	~;	-	co c	n y	Ġ	. 0	6:	G:		<del>.,</del> .	77"	60	on o	N S	a –	-0	
921	1-1	: 5	3.1	:	:	ž	7	21	K 1	ಲ ಕ	7 m	9	2	53	20		3,	G S	4 200	6.	10	÷	999	F. 12	-1	- L-	:0		21	55 1	~	11	22.	1 C	500	28	000
				:																																	1
10	200	- ×	50	:5	3:	38	-1	57	0 7	2 5	2 6	1	200	7	7	213	3 3	35	: 13	55	17	67	5. 5	5 1	1	7	67	17	<b>3</b>	500	eT	34	57	75	477	7.00	
505	137	9	17	: ?	, .	099	$\frac{\infty}{1}$	35	33	8 3	# 6	: 2	92	55	:0	18 3	8:	‡ 55	2	~	31	37	2	N E	= ==	=	ì.Ç	??	7.5	% %	<del>Q</del>	5	23	25	7.5	122	-
10		9		:		0.7				_	_							_	4.21	. —													G.1				
- 65	339	3 = =	12	. 2	? :		8	57	0 9	2 5	2 6	9	330	31	21 21	- C	000	6 7	13	E	207	g.	90	£ 5	15	7	27	07	<u>\$</u>	54	ő	54	93	00	76.7	12.65	
16	929	36	6.6	: 659		30	33	22	(1) i	900	3 6	18	3	61	6.7	88 3	100	8 5	133	199	15	22	1 - S	3 3	3	7	118	63	07	60 i	20	67	689	2 2	23.00	68	•
65,691	17,756		25,	: 6		11,3	3 i	1 - 1	6,1	ા : જ	g	, <del>2</del> .	, e,	 	0,	ವಾಸ ಪ್ರಾಥ	o c	93,438	. 5	(C)	3.1	2,	οή. ω ο	4, I	, –	1.1	1,5	:0	7,1	4,1	3	9,5	6,1	ر د :	33.1	3,489	
				:		4.					4							•	3 0.0	4				,					_								
- 9	10.5	2 00	27	. 0'		-	2,1	<b>=</b> 0	، د دو	- ت	- 01	1 5.	-	50	9	27 -	7 2	2 5	100	GI	_	J. 1	<b>9</b> 0	0 =	0	0	~~	_		0	=	20	0	t c	D 25	t - 0.	-
1,576	3,19	5,40	3	:	:	5,26	C.1	S :	io d	S 5		7	30	57	J	[G 8	900	95	0.7	115	4	<u></u>	<u></u>	7 =	1 10	17	20	20	<u></u>	<del></del>	7	9	E. 3	5 5	5 5 6	202	9
-1		43.5		:														_	1 (51)	_									,								9
- 98	62.5	8	00		88	43	55	12		<u> </u>	210	3	91	÷1	9	1 00	1-1	7.5	1.	33	65	G.	33	S 15	0.00	67	4	33	33	£ 1	7	3	56.5	3 -	+ 00 + 00 + 00	84	0
31																	927														539			020			-
10,831	4,998	8,144	1,470	í		9,131	ELD.	W C	•A €	1 201	I F	. —	1,6	ಯ	_	ه ۍ:	7 0	0.871	1.576	500	9	21:	2,341	1 =	್ ನ್ಯ	. J.	_		24.6	2,632	-2	G.1	J1 0	10	. 5	्य द्य	
																																					7
<u> </u>	) • ;	٠, :												-		-											-	×	1						- ,	-	
St. Henri de Mon- treal	Montreal	St. Lawrence St. Cen.	St. Louis Square	A Villagar	Villeneuve	Westmount		:		:			:		:	Newport Point.	New Fichinonal	:		:	:	:	North Hatley	North Tomiskeming	North Wakefield	Notre Dame de Grâce.		Notre Dame de la Paix	Notre ame de la Salette	· · · · · · · · · · · · · · · · · · ·	Notre Dame des Bois Notre Dame de Stan-		Notice Dame du Lac.	Object Dame on Laus	Ormstown	Otter Lake	
D		St.	lare	:		:	:		:	:					:	:	. :	.111.			:	:	: =	2.0		râc	lan	=	S.	ev.	2013		Jac.	Tig.			4
ت ت الاعتار	72.	nce	S	100	: :	nt.	, t	:	:	:				:		٠. ت	: D	2			ok.	:		TIVE		0	6 J	de.	e la	e L	E		= :	7 11			
emr	tre	W.F.E.	· 2 :	100 2	· AHE	non	The season	pur	52	iel.			sle.	MO	Dod.	oin	HOU	101	. 0	:	tico	:	ley	101	efic	b o	he d	LILE	ed,	ne d	ne d		De C	9		:=	1
Hearl	Montreal	La	Lo	100	PER	stn	17.	olli	131	arra Re	ille		rlis	288	rer	ر د	CINI	E D	nzu	dir	loa.	13	Lat	1000	Val	Jam	am)	ã	am	Jan.	Jan Da		)am	Jari	w.n.	ake	0
7. 7	7.		7.5	77:1	1	We	Montreal West	Mont Rolland	Morin Flats	Mont Carmel	Napierville	Newbois	New Carlisle	Ne v Glasgow	New Liverpoot	Tod.	New Pichmona	Nicolet.	Nominingue	Normandin	North Coaticook	North Ham.	5	1 1		l e	Notre Dame de Ham.	tre	9.	Notre Dame de Levis	Notre Dame de Star Notre Dame de Star	bridge		b b	sto	Otter Lake	A constraint of the state of the state of the state of the state of the state of the state of the state of the state of the state of the state of the state of the state of the state of the state of the state of the state of the state of the state of the state of the state of the state of the state of the state of the state of the state of the state of the state of the state of the state of the state of the state of the state of the state of the state of the state of the state of the state of the state of the state of the state of the state of the state of the state of the state of the state of the state of the state of the state of the state of the state of the state of the state of the state of the state of the state of the state of the state of the state of the state of the state of the state of the state of the state of the state of the state of the state of the state of the state of the state of the state of the state of the state of the state of the state of the state of the state of the state of the state of the state of the state of the state of the state of the state of the state of the state of the state of the state of the state of the state of the state of the state of the state of the state of the state of the state of the state of the state of the state of the state of the state of the state of the state of the state of the state of the state of the state of the state of the state of the state of the state of the state of the state of the state of the state of the state of the state of the state of the state of the state of the state of the state of the state of the state of the state of the state of the state of the state of the state of the state of the state of the state of the state of the state of the state of the state of the state of the state of the state of the state of the state of the state of the state of the state of the state of the state of the state of the state of the state of the state of the state of the state of the state of the state of the state of the state of the state of th
	-	2		7,	3		fon	lon	Tor	Lon	(31)	Yew.	Jew	200	1100	100	10,	5	ton	Tor	Cor	You.	101	Tor	fort	Vota	Joth	Ž,	oti	TOP	Coth	ď	Ot	N.O.C.	TIN (	Pa Pa	
							1	40	1 5	100		1	11	1-11	11	11	11	11	1	1	1-1	11	41	1	1	1	4	4.	10	10	-			٦ -	-0	20	

a Accounting from May 1 to July 31, 1998. b Accounting from May 1, 1998. e Accounting from June 1, 1998, to Oct. 31, 1998. d Non-accounting from Aug. 1, 1998. e Accounting from May 1 to Aug. 31, 1998. f Accounting from Oct. 1, 1998. g Including commission on Box Rents.

Statement showing the Accounting Offices in operation, &c., in Quebec-Continued.

	9-10 EC	OWARD VII., A. 1910
Allow- ance towards Rent, Fuel and Light.	45	
Forward Allow- ance.	\$ cts. 64 00 64 00 65 00 25 00 25 00 25 00 75 4 00 7 7 00 8 00	3 00
Salary.		368 90 368 90 368 90 171 00 171 00 184 00 185 00 1139 00 139 00
Compensation paid to Post. masters on P.N. business.		-447604477041
Compensation paid to Post-masters on S.B. business.	8 cts. 22 8 03 8 8 8 8 8 8 8 8 8 8 8 8 8 8 8 8 8	12 05
Conpensation paid to Postmasters on M.O. business.	& B512115222588848 51 2081211925	20
Total Amount of Postal Notes paid.	\$ ct. 1,295 ct. 1,295 ct. 317 69 69 64 667 2,458 888 864 64 64 64 64 64 64 64 64 64 64 64 64 6	198 09 669 97 669 97 171 94 181 86 56 29 22 6 79 28 00 20 0 55
Total Amount of Money Orders paid.		9,3400 04 9,3400 04 9,354 816 6,07 38 6,107 93 1,327 86 1,327 86 1,461 37
Numiber of Money Orders paid.	ਜੰ	33333333
Total Commission sion received from Public.	#	114 38 38 38 38 38 38 38 38 38 38 38 38 38
Total Amount of Money Orders issued.	8 ct. 233 2.3 2.4 2.4 2.4 2.4 2.4 2.4 2.4 2.4 2.4 2.4	26,515 26,515 25,515 25,515 26,565 26,515 26,515 26,515 26,515 26,515 26,515 26,515 26,515 26,515 26,515 26,515 26,515 26,515 26,515 26,515 26,515 26,515 26,515 26,515 26,515 26,515 26,515 26,515 26,515 26,515 26,515 26,515 26,515 26,515 26,515 26,515 26,515 26,515 26,515 26,515 26,515 26,515 26,515 26,515 26,515 26,515 26,515 26,515 26,515 26,515 26,515 26,515 26,515 26,515 26,515 26,515 26,515 26,515 26,515 26,515 26,515 26,515 26,515 26,515 26,515 26,515 26,515 26,515 26,515 26,515 26,515 26,515 26,515 26,515 26,515 26,515 26,515 26,515 26,515 26,515 26,515 26,515 26,515 26,515 26,515 26,515 26,515 26,515 26,515 26,515 26,515 26,515 26,515 26,515 26,515 26,515 26,515 26,515 26,515 26,515 26,515 26,515 26,515 26,515 26,515 26,515 26,515 26,515 26,515 26,515 26,515 26,515 26,515 26,515 26,515 26,515 26,515 26,515 26,515 26,515 26,515 26,515 26,515 26,515 26,515 26,515 26,515 26,515 26,515 26,515 26,515 26,515 26,515 26,515 26,515 26,515 26,515 26,515 26,515 26,515 26,515 26,515 26,515 26,515 26,515 26,515 26,515 26,515 26,515 26,515 26,515 26,515 26,515 26,515 26,515 26,515 26,515 26,515 26,515 26,515 26,515 26,515 26,515 26,515 26,515 26,515 26,515 26,515 26,515 26,515 26,515 26,515 26,515 26,515 26,515 26,515 26,515 26,515 26,515 26,515 26,515 26,515 26,515 26,515 26,515 26,515 26,515 26,515 26,515 26,515 26,515 26,515 26,515 26,515 26,515 26,515 26,515 26,515 26,515 26,515 26,515 26,515 26,515 26,515 26,515 26,515 26,515 26,515 26,515 26,515 26,515 26,515 26,515 26,515 26,515 26,515 26,515 26,515 26,515 26,515 26,515 26,515 26,515 26,515 26,515 26,515 26,515 26,515 26,515 26,515 26,515 26,515 26,515 26,515 26,515 26,515 26,515 26,515 26,515 26,515 26,515 26,515 26,515 26,515 26,515 26,515 26,515 26,515 26,515 26,515 26,515 26,515 26,515 26,515 26,515 26,515 26,515 26,515 26,515 26,515 26,515 26,515 26,515 26,515 26,515 26,515 26,515 26,515 26,515 26,515 26,515 26,515 26,515 26,515 26,515 26,515 26,515 26,515 26,515 26,515 26,515 26,515 26,515 26,515 26,515 26,515 26,515 26,515 26,515 26,515 26,515 26,515 26
Number of Money Orders issued.	1,318 2012 2012 2012 493 493 493 628 828 829 77 77 77 77 76 77 76 76 76 76 76 76 76	1,137 550 256 256 1,003 1,003 476 414 1123
Gross Postal Revenue.	\$ cts.  1,345 57 71 130 321 130 321 130 321 130 321 130 321 130 321 130 321 130 321 130 321 130 455 855 855 855 855 855 855 855 855 855	785 785 785 785 785 785 785 785 785 785
Name of Office.	Papineauvile Papineauvile Paspebiac Paspebiac Parce Parce OPERINS Perrevile Phillipsburg East. Perreville Stan Perseville Stan Perseville Stan Perseville Stan Pointe au Pic Pointe aux Trembles (Laval) Pointe aux Trembles Pointe Gartneau Pointe Gartneau Pointe Gartneau Pointe Gartneau Pointe Gartneau Pointe Gartneau Pointe Gartneau Pointe Gartneau Pointe Gartneau Pointe Gartneau Pointe Gartneau Pointe Gartneau Pointe Gartneau Pointe Gartneau Pointe Gartneau Pointe Gartneau Pointe Gartneau Pointe Gartneau Pointe Gartneau Pointe Gartneau	Pont Rouge Portage du Fort Port Daniel Centre Port Daniel East. Portneuf Portneuf Station Price Proultville Qual des Eboulements.

			A	10001	11144 0	T T TO EIS-	-QUEBEU		0-05
SESSI	ONAL PAP	ER No	. 24						
: 22	883 :88 883 :88	3888	222	.8 :88	3888	:22222	222222	888888888	000
. 22		135 C						625 2 2 2 2 2 2 2 2 2 2 2 2 2 2 2 2 2 2	31 00 uditor
	7 :					:			; Va
		:888	9: :8	 8853		88 :88	88::88::	::8888:38	ii
: :		.0 0 0 22 0 0 56 0 0 0 0 0 0 0 0 0 0 0 0 0 0 0 0		8888 8888 8600				. :01-82 :08 8 :00 :00 :08	26 00 entered in
: :		. 01/10	ਾਜੇ : :≦	ଥିବି ଉପରେ	: : : : : : : : : : : : : : : : : : : :	19° :88	िको : : <del>चिने</del> : :	:: = : a = : : : :	of a
_ : :	:::::	:	: :		: : : :	::	1: ::::		
200								2828888888	# 00 &c.
d 340	860 124 660 650 650 650 650		25. 25. 25. 25. 25.	22.85.27	222		41811881	553 100 100 153 153 153 153 153 153 153 153 153 153	264 ury,
			2	61,	- 5	î-î -	. – ·		Sale 8.
957	15881	1238	288	32128	38888	227428	1238861	841128881128	130
£ 03	51 1 2 c c c c c c c c c c c c c c c c c	:- x 21	17	1-15:	10 01 to 01 to	17.	-310432244	90000-	2 1st
20		:							; c.
: •	1 88 :	:8::	: : : : 3	: B & &	:::92	# : : :	: : : : : : : : : : : : : : : : : : : :	33: : 62: : : : 01	54 33
: :	81 : 62 co	- <del> </del>		122	: : - <u></u>	19 : : :		0 : : : : : : : : : : : : : : : : : : :	ice fice ron
: :				:					or of
: 56	52822	12 # 8	2000	2228		25882	838888	45869354 45869354	ting ting
. 55	86 32 28							852252833	oun Soun
:	A	. ~ ~ ~	• •		_	33			5,857 77 350 63 54 33 e Cemmission to non-accounting offices, vard allowance. g Accounting from
565	22222		4000		- O 00 D 10	1-10 m m m	0000000	128223325	63 g 4
									0 6 0 nc
29783 1,014	613 182 2,192 1,303	.88.	## F F F F F F F F F F F F F F F F F F	11.0 12.0 13.0 13.0 13.0 13.0 13.0 13.0 13.0 13	22222	18,448	8458582	1,518 155 182 182 203 2,84 216 216 216 2458	350 n to ce.
under .		•							ssion
÷ ÷	972							8855885588	mis Nov
3864	696 1,590 7,484 7,612 322	764 462 254	365 365 171 171	1684	225 225 225 225 225 225 225 225 225 225	27,119 5,114 525 1,748 1,748	109 109 109 109 109 109 109 109 109 109	4, 25, 25, 20, 20, 20, 20, 20, 20, 20, 20, 20, 20	5,857 Command al
,136,	47.72	(a) (a)	ω, <u> </u>	112	21 – 100 – 100 21 – 100 – 100	22,7	15 - 00 st	4ಲ್ಲ ಬ್ಜೀ≓ಜ್+ಲ	c C
T,		: •							forv
187	63 136 597 618 618	:83=	8888	7275	0.0 ± 10.0 × 20.0 ± 10.0 × 20.0 ± 10.0 × 20.0 × 20.0 × 20.0 × 20.0 × 20.0 × 20.0 × 20.0 × 20.0 × 20.0 × 20.0 × 20.0 × 20.0 × 20.0 × 20.0 × 20.0 × 20.0 × 20.0 × 20.0 × 20.0 × 20.0 × 20.0 × 20.0 × 20.0 × 20.0 × 20.0 × 20.0 × 20.0 × 20.0 × 20.0 × 20.0 × 20.0 × 20.0 × 20.0 × 20.0 × 20.0 × 20.0 × 20.0 × 20.0 × 20.0 × 20.0 × 20.0 × 20.0 × 20.0 × 20.0 × 20.0 × 20.0 × 20.0 × 20.0 × 20.0 × 20.0 × 20.0 × 20.0 × 20.0 × 20.0 × 20.0 × 20.0 × 20.0 × 20.0 × 20.0 × 20.0 × 20.0 × 20.0 × 20.0 × 20.0 × 20.0 × 20.0 × 20.0 × 20.0 × 20.0 × 20.0 × 20.0 × 20.0 × 20.0 × 20.0 × 20.0 × 20.0 × 20.0 × 20.0 × 20.0 × 20.0 × 20.0 × 20.0 × 20.0 × 20.0 × 20.0 × 20.0 × 20.0 × 20.0 × 20.0 × 20.0 × 20.0 × 20.0 × 20.0 × 20.0 × 20.0 × 20.0 × 20.0 × 20.0 × 20.0 × 20.0 × 20.0 × 20.0 × 20.0 × 20.0 × 20.0 × 20.0 × 20.0 × 20.0 × 20.0 × 20.0 × 20.0 × 20.0 × 20.0 × 20.0 × 20.0 × 20.0 × 20.0 × 20.0 × 20.0 × 20.0 × 20.0 × 20.0 × 20.0 × 20.0 × 20.0 × 20.0 × 20.0 × 20.0 × 20.0 × 20.0 × 20.0 × 20.0 × 20.0 × 20.0 × 20.0 × 20.0 × 20.0 × 20.0 × 20.0 × 20.0 × 20.0 × 20.0 × 20.0 × 20.0 × 20.0 × 20.0 × 20.0 × 20.0 × 20.0 × 20.0 × 20.0 × 20.0 × 20.0 × 20.0 × 20.0 × 20.0 × 20.0 × 20.0 × 20.0 × 20.0 × 20.0 × 20.0 × 20.0 × 20.0 × 20.0 × 20.0 × 20.0 × 20.0 × 20.0 × 20.0 × 20.0 × 20.0 × 20.0 × 20.0 × 20.0 × 20.0 × 20.0 × 20.0 × 20.0 × 20.0 × 20.0 × 20.0 × 20.0 × 20.0 × 20.0 × 20.0 × 20.0 × 20.0 × 20.0 × 20.0 × 20.0 × 20.0 × 20.0 × 20.0 × 20.0 × 20.0 × 20.0 × 20.0 × 20.0 × 20.0 × 20.0 × 20.0 × 20.0 × 20.0 × 20.0 × 20.0 × 20.0 × 20.0 × 20.0 × 20.0 × 20.0 × 20.0 × 20.0 × 20.0 × 20.0 × 20.0 × 20.0 × 20.0 × 20.0 × 20.0 × 20.0 × 20.0 × 20.0 × 20.0 × 20.0 × 20.0 × 20.0 × 20.0 × 20.0 × 20.0 × 20.0 × 20.0 × 20.0 × 20.0 × 20.0 × 20.0 × 20.0 × 20.0 × 20.0 × 20.0 × 20.0 × 20.0 × 20.0 × 20.0 × 20.0 × 20.0 × 20.0 × 20.0 × 20.0 × 20.0 × 20.0 × 20.0 × 20.0 × 20.0 × 20.0 × 20.0 × 20.0 × 20.0 × 20.0 × 20.0 × 20.0 × 20.0 × 20.0 × 20.0 × 20.0 × 20.0 × 20.0 × 20.0 × 20.0 × 20.0 × 20.0 × 20.0 × 20.0 × 20.0 × 20.0 × 20.0 × 20.0 × 20.0 × 20.0 × 20.0 × 20.0 × 20.0 × 20.0 × 20.0 × 20.0 × 20.0 × 20.	228832	3631258	526 934 1181 125 128 138 138	249 5,857 77 38 Rents. c Commission to arrears forward allowance.
5.0	469	: 9 -		1 4 5 65 H			5 - 5 - 22	ಭ ಆದರ್ಭಚಿತ	ent rres
າລ		:							k,016 78 120 24 24; commission on Box Rents. f Including \$26 arrear
18 33	12827	:288	3635	1888	88878	85238 58238 85828	88588138	882121288	24 Box \$26
568	184 21 444 156 	123 123	18 4 5	8 E 8 E	8987878	122232	12828882	282883428	on Jing
1,5	4 4 1		_	- 64	_	,			mission on functions
83	61-08 62-1-08 62-1-08	·2888	S 2 1-8	1222	#E8=8	1557E	887,987,68	3331123123	78 nissi
467 568									16 mm f
233,4 57,52	29,807 4,269 70,692 27,946		್ಷ ಪ್ರಸ್ತಿಗಳು ಪ್ರಸ್ತಿಸಿಕೆ	(10, 14, 01, 01, 01, 01, 01, 01, 01, 01, 01, 01	တွင်းတွင်တွင် သည် မြောက်လေ့တွင်	. සූ වූ වූ වූ ල - සූ වූ වූ වූ ල	್ರಭ್ರೆಕ್ಸ್ ಪರ್ಮಹಗಾಲ್ಯ	14,788 21,000 4,263 5,997 9,616 37,791 8,265	
81	ର	. നാ വ	- 6	1 23		100 -00	201	- N	ning uty
	:	:							1,296 2 b Including
,318 524	2,656 274 5,609 1,991	867 810 147	230 250 250 250 250 250 250 250 250 250 25	2825 2825 2825 2835 2835 2835 2835 2835	282 282 288 288 288 288	121 121 187 187 187 187	1,415 478 900 195 1,065 1,141 124	849 913 913 914 414 295 295 333 333 301 301	296 Incl iigh
Ţ,	υ, τ <u>υ</u> :	<u>-</u> ,	c	v(−, ev	c	រិទ្ធា –	ff ff	6,	1, 6.]
- 10	:	:	01:500-	-1	101000	00 00 <del></del>	~~~	201-01-21-2020	rea
5,962 41 1,411 18	5,393 35 440 43 14,623 60 3,926 86	1,063 60 1,063 60 453 68	21882	: ∓ a a a	57.878	296 58 222 14 310 65 83 331 65 83	F 3 8 5 8 7 8 7 8 7 8 7 8 7 8 7 8 7 8 7 8 7	929 89 89 80 167 47 67 875 00 875 00 875 00 692 76 692 76 882 25 890 90 890 890 890 890 890 890 890 890	631 18, 1908, \$20 arr
1,411	5,393 4,623 3,926 494	- 86.55 - 86.5	986 105 105 105	5171 1171 1281 1281 1381	1, 034 1, 034 238 238 269	290 290 290 310 310	989 3,313 218 889 889 889 674 676	1,029 333 167 275 692 252 252 252 252	82 82 82 83
195	ಸ್ತ್ರ ಕ್ಷಮ	<del>-</del>	-	ਸੰਜ <del>ਿੰ</del> ਸੀ	<i>–</i> ~	হ <del>ী ব</del> ি ল	ର୍ଚ୍ଚ ବର୍ଚ	ଳି ସ	1, ing
									um
1::	g : : : 9 :			: : : :	: : : : : : : : : : : : :	2 : : :		E: : : : : : : : : : : : : : : : : : :	Alexandre de Kam- rraska
ws)	rean  oec	: : : · · · · ·			: : : : 2	es. : :	: : : : : : : : god	pla swe nië ts.	Kan  e I
ollo e	. : : : : : : : : : : : : : : : : : : :	: : : :			: : : : : : : : : : : : : : : : : : :	Stol	ion	Jud Oud Stbii Ion Iber	
s fo	of.	rig Oac			tte Cla	oup Pig Pig	tati		ting fort
40 :	te de		Hill ille.	ar.	ude vrt. Vier	X B' 트로	t St. i.i.	e de	ndra nun kep
*(Divided as follows) Head Office	Fanbourg St. Jean Barptiste Limoilou St. Roch de Quebec St. Sanveur de Quebee Sans Bruit.	Stadacona. Quyon Rapide de L'Orignal Rapides des Joachins.	Rawdon Rectory Hill Sichardville	Rigand Rimouski Ripon	River Beandette	Rivière du Loup ven cas Rivière du Loup Stn Rivière Trois Pistoles Robertson Station	Robinson. Rockburn. Rock Island. Rongemont Station. Roxton Falls. Roxton Pond. Ste. Adelaide de Pabos.	Stc. Adele St. Adolphe de Champlain St. Adolphe de Dudswell St. Agapit Ste. Agathe de Lotbinière Ste. Agathe des Monts. St. Antiche des Monts. St. Alban St. Alban	St. Alexandre de Kamouruska
Div	Ed Ed mo RS ns	de de de	Rawdon Rectory Richardy	outs outs	r L	ère ère ère	kbn c ls gen son Ad	Aga Aga Aga Aga Aga Aga Aga Aga Aga Aga	Ale rus a A
- 5°	Z ZZZZ	Stada Quyon Rapide Rapides	aw ich ich	in in its	2 2 2 2		F. XXXX	transfer transfer transfer transfer transfer transfer transfer transfer transfer transfer transfer transfer transfer transfer transfer transfer transfer transfer transfer transfer transfer transfer transfer transfer transfer transfer transfer transfer transfer transfer transfer transfer transfer transfer transfer transfer transfer transfer transfer transfer transfer transfer transfer transfer transfer transfer transfer transfer transfer transfer transfer transfer transfer transfer transfer transfer transfer transfer transfer transfer transfer transfer transfer transfer transfer transfer transfer transfer transfer transfer transfer transfer transfer transfer transfer transfer transfer transfer transfer transfer transfer transfer transfer transfer transfer transfer transfer transfer transfer transfer transfer transfer transfer transfer transfer transfer transfer transfer transfer transfer transfer transfer transfer transfer transfer transfer transfer transfer transfer transfer transfer transfer transfer transfer transfer transfer transfer transfer transfer transfer transfer transfer transfer transfer transfer transfer transfer transfer transfer transfer transfer transfer transfer transfer transfer transfer transfer transfer transfer transfer transfer transfer transfer transfer transfer transfer transfer transfer transfer transfer transfer transfer transfer transfer transfer transfer transfer transfer transfer transfer transfer transfer transfer transfer transfer transfer transfer transfer transfer transfer transfer transfer transfer transfer transfer transfer transfer transfer transfer transfer transfer transfer transfer transfer transfer transfer transfer transfer transfer transfer transfer transfer transfer transfer transfer transfer transfer transfer transfer transfer transfer transfer transfer transfer transfer transfer transfer transfer transfer transfer transfer transfer transfer transfer transfer transfer transfer transfer transfer transfer transfer transfer transfer transfer transfer transfer transfer tra	t. ou
		022	4443		TXXXX	THYY	TXXXXX	xxxxxxxxxx	w a

APPENDIX C-Continued.

STATEMENT showing the Accounting Offices in operation, &c., in Quebee—Continued.

		0.40.55,000.5
		9-10 EDWARD VII., A. 1910
Allow- ance towards Rent, Fuel and Light.	8 8 8 8 8 8 8 8 8 8 8 8 8 8 8 8 8 8 8	85.25.25.25.25.25.25.25.25.25.25.25.25.25
Forward Allow- ance.	% cts. 26 00 00 00 00 00 00 00 00 00 00 00 00 00	3 00 112 00 114 00 8 00 1 50 1 50
Salary.	\$ cts. 204 00 121 00 121 00 122 00 128 00 128 00 128 00 128 00 128 00 128 00 128 00 128 00 128 00 128 00 128 00 128 00 128 00 128 00 128 00 128 00 128 00 128 00 128 00 128 00 128 00 128 00 128 00 128 00 128 00 128 00 128 00 128 00 128 00 128 00 128 00 128 00 128 00 128 00 128 00 128 00 128 00 128 00 128 00 128 00 128 00 128 00 128 00 128 00 128 00 128 00 128 00 128 00 128 00 128 00 128 00 128 00 128 00 128 00 128 00 128 00 128 00 128 00 128 00 128 00 128 00 128 00 128 00 128 00 128 00 128 00 128 00 128 00 128 00 128 00 128 00 128 00 128 00 128 00 128 00 128 00 128 00 128 00 128 00 128 00 128 00 128 00 128 00 128 00 128 00 128 00 128 00 128 00 128 00 128 00 128 00 128 00 128 00 128 00 128 00 128 00 128 00 128 00 128 00 128 00 128 00 128 00 128 00 128 00 128 00 128 00 128 00 128 00 128 00 128 00 128 00 128 00 128 00 128 00 128 00 128 00 128 00 128 00 128 00 128 00 128 00 128 00 128 00 128 00 128 00 128 00 128 00 128 00 128 00 128 00 128 00 128 00 128 00 128 00 128 00 128 00 128 00 128 00 128 00 128 00 128 00 128 00 128 00 128 00 128 00 128 00 128 00 128 00 128 00 128 00 128 00 128 00 128 00 128 00 128 00 128 00 128 00 128 00 128 00 128 00 128 00 128 00 128 00 128 00 128 00 128 00 128 00 128 00 128 00 128 00 128 00 128 00 128 00 128 00 128 00 128 00 128 00 128 00 128 00 128 00 128 00 128 00 128 00 128 00 128 00 128 00 128 00 128 00 128 00 128 00 128 00 128 00 128 00 128 00 128 00 128 00 128 00 128 00 128 00 128 00 128 00 128 00 128 00 128 00 128 00 128 00 128 00 128 00 128 00 128 00 128 00 128 00 128 00 128 00 128 00 128 00 128 00 128 00 128 00 128 00 128 00 128 00 128 00 128 00 128 00 128 00 128 00 128 00 128 00 128 00 128 00 128 00 128 00 128 00 128 00 128 00 128 00 128 00 128 00 128 00 128 00 128 00 128 00 128 00 128 00 128 00 128 00 128 00 128 00 128 00 128 00 128 00 128 00 128 00 128 00 128 00 128 00 128 00 128 00 128 00 128 00 128 00 128 00 128 00 128 00 128 00 128 00 128 00 128 00 128 00 128 00 128 00 128 00 128 00 128 00 128 00 128 00 128 00 128 00 128 00 128 00 128 00 128 00 128 00 128 00 128 00 128 00 12	340 00 226 00 122 00 122 00 134 00 111 00 111 00 262 00 411 00 167 00 116 00 175 00
Compensation paid to Post-masters on P.N. business.	% consider the constant of the constant of the constant of the constant of the constant of the constant of the constant of the constant of the constant of the constant of the constant of the constant of the constant of the constant of the constant of the constant of the constant of the constant of the constant of the constant of the constant of the constant of the constant of the constant of the constant of the constant of the constant of the constant of the constant of the constant of the constant of the constant of the constant of the constant of the constant of the constant of the constant of the constant of the constant of the constant of the constant of the constant of the constant of the constant of the constant of the constant of the constant of the constant of the constant of the constant of the constant of the constant of the constant of the constant of the constant of the constant of the constant of the constant of the constant of the constant of the constant of the constant of the constant of the constant of the constant of the constant of the constant of the constant of the constant of the constant of the constant of the constant of the constant of the constant of the constant of the constant of the constant of the constant of the constant of the constant of the constant of the constant of the constant of the constant of the constant of the constant of the constant of the constant of the constant of the constant of the constant of the constant of the constant of the constant of the constant of the constant of the constant of the constant of the constant of the constant of the constant of the constant of the constant of the constant of the constant of the constant of the constant of the constant of the constant of the constant of the constant of the constant of the constant of the constant of the constant of the constant of the constant of the constant of the constant of the constant of the constant of the constant of the constant of the constant of the constant of the constant of the constant of the	######################################
Compensation paid to Post-masters on S. B. business.	8 cts. 32 22 12. 12. 12. 13. 12. 13. 12. 13. 13. 13. 13. 13. 13. 13. 13. 13. 13	5 32 25 30 14 30
Compensation paid to Post-masters on M. O. business.	8 os 58	11 1 1 1 1 1 1 1 1 1 1 1 1 1 1 1 1 1 1
Total Amount of Postal Notes paid.	\$ cts.  55 cts.  55 26  127 15 15 15 15 15 15 15 15 15 15 15 15 15	90 90 91 106 54 91 106 54 91 106 54 91 107 91 107 91 107 91 107 91 107 91 107 91 107 91 107 91 107 91 107 91 107 91 107 91 107 91 107 91 107 91 107 91 107 91 107 91 107 91 107 91 107 91 107 91 107 91 107 91 107 91 107 91 107 91 107 91 107 91 107 91 107 91 107 91 107 91 107 91 107 91 107 91 107 91 107 91 107 91 107 91 107 91 107 91 107 91 107 91 107 91 107 91 107 91 107 91 107 91 107 91 107 91 107 91 107 91 107 91 107 91 107 91 107 91 107 91 107 91 107 91 107 91 107 91 107 91 107 91 107 91 107 91 107 91 107 91 107 91 107 91 107 91 107 91 107 91 107 91 107 91 107 91 107 91 107 91 107 91 107 91 107 91 107 91 107 91 107 91 107 91 107 91 107 91 107 91 107 91 107 91 107 91 107 91 107 91 107 91 107 91 107 91 107 91 107 91 107 91 107 91 107 91 107 91 107 91 107 91 107 91 107 91 107 91 107 91 107 91 107 91 107 91 107 91 107 91 107 91 107 91 107 91 107 91 107 91 107 91 107 91 107 91 107 91 107 91 107 91 107 91 107 91 107 91 107 91 107 91 107 91 107 91 107 91 107 91 107 91 107 91 107 91 107 91 107 91 107 91 107 91 107 91 107 91 107 91 107 91 107 91 107 91 107 91 107 91 107 91 107 91 107 91 107 91 107 91 107 91 107 91 107 91 107 91 107 91 107 91 107 91 107 91 107 91 107 91 107 91 107 91 107 91 107 91 107 91 107 91 107 91 107 91 107 91 107 91 107 91 107 91 107 91 107 91 107 91 107 91 107 91 107 91 107 91 107 91 107 91 107 91 107 91 91 107 91 91 107 91 91 91 91 91 91 91 91 91 91 91 91 91
Total Anymut of Money Orders paid.	\$ cfs. 719 63 719 63 719 63 719 719 63 719 719 719 719 719 719 719 719 719 719 719 719 719 719 719 719 719 719 719 719 719 719 719 719 719 719 719 719 719 719 719 719 719 719 719 719 719 719 719 719 719 719 719 719 719 719 719 719 719 719 719 719 719 719 719 719 719 719 719 719 719 719 719 719 719 719 719 719 719 719 719 719 719 719 719 719 719 719 719 719 719 719 719 719 719 719 719 719 719 719 719 719 719 719 719 719 719 719 719 719 719 719 719 719 719 719 719 719 719 719 719 719 719 719 719 719 719 719 719 719 719 719 719 719 719 719 719 719 719 719 719 719 719 719 719 719 719 719 719 719 719 719 719 719 719 719 719 719 719 719 719 719 719 719 719 719 719 719 719 719 719 719 719 719 719 719 719 719 719 719 719 719 719 719 719 719 719 719 719 719 719 719 719 719 719 719 719 719 719 719 719 719 719 719 719 719 719 719 719 719 719 719 719 719 719 719 719 719 719 719 719 719 719 719 719 719 719 719 719 719 719 719 719 719 719 719 719 719 719 719 719 719 719 719 719 719 719 719 719 719 719 719 719 719 719 719 719 719 719 719 719 719 719 719 719 719 719 719 719 719 719 719 719 719 719 719 719 719 719 719 719 719 719 719 719 719 719 719 719 719 719 719 719 719 719 719 719 719 719 719 719 719 719 719 719 719 719 719 719 719 719 719 719 719 719 719 719 719 719 719 719 719 719 719 719 719 719 719 719 719 719 719 719 719 719 719 719 719 719 719 719 719 719 719 719 719 719 719 719 719 719 719 719 719 719 719 719 719 719 719 719 719 719 719 719 719 719 719 719 719 719 719 719 719 719 719 719 719 719 719 719 719 719 719 719 719 719 719 719 719 719 719 719 719 719 719 719 719 719 719 719 719 719 719 719 719 719 719 719 719 719 719 719 719 719 719 719 719 719 719 719 719 719 719 719 719 719 719 719 719 719 719 719 719 719 719 719 719 719 719 719 719 719 719 719 719 719 719 719 719 719 719 719 719 719 719 719 719 719 719 719 719 719 719 719 719 719 719 719 719 719 719 719 719 719 719 719 719 719 719 719 719 719 719 719 719 719 719 719 719 719 719 719 719 719 719 719 719 719 719 719 719 719 719 719 719 719 719 719 719 719 719	* (419 1) (419 1) (419 1) (419 1) (419 1) (419 1) (419 1) (419 1) (419 1) (419 1) (419 1) (419 1) (419 1) (419 1) (419 1) (419 1) (419 1) (419 1) (419 1) (419 1) (419 1) (419 1) (419 1) (419 1) (419 1) (419 1) (419 1) (419 1) (419 1) (419 1) (419 1) (419 1) (419 1) (419 1) (419 1) (419 1) (419 1) (419 1) (419 1) (419 1) (419 1) (419 1) (419 1) (419 1) (419 1) (419 1) (419 1) (419 1) (419 1) (419 1) (419 1) (419 1) (419 1) (419 1) (419 1) (419 1) (419 1) (419 1) (419 1) (419 1) (419 1) (419 1) (419 1) (419 1) (419 1) (419 1) (419 1) (419 1) (419 1) (419 1) (419 1) (419 1) (419 1) (419 1) (419 1) (419 1) (419 1) (419 1) (419 1) (419 1) (419 1) (419 1) (419 1) (419 1) (419 1) (419 1) (419 1) (419 1) (419 1) (419 1) (419 1) (419 1) (419 1) (419 1) (419 1) (419 1) (419 1) (419 1) (419 1) (419 1) (419 1) (419 1) (419 1) (419 1) (419 1) (419 1) (419 1) (419 1) (419 1) (419 1) (419 1) (419 1) (419 1) (419 1) (419 1) (419 1) (419 1) (419 1) (419 1) (419 1) (419 1) (419 1) (419 1) (419 1) (419 1) (419 1) (419 1) (419 1) (419 1) (419 1) (419 1) (419 1) (419 1) (419 1) (419 1) (419 1) (419 1) (419 1) (419 1) (419 1) (419 1) (419 1) (419 1) (419 1) (419 1) (419 1) (419 1) (419 1) (419 1) (419 1) (419 1) (419 1) (419 1) (419 1) (419 1) (419 1) (419 1) (419 1) (419 1) (419 1) (419 1) (419 1) (419 1) (419 1) (419 1) (419 1) (419 1) (419 1) (419 1) (419 1) (419 1) (419 1) (419 1) (419 1) (419 1) (419 1) (419 1) (419 1) (419 1) (419 1) (419 1) (419 1) (419 1) (419 1) (419 1) (419 1) (419 1) (419 1) (419 1) (419 1) (419 1) (419 1) (419 1) (419 1) (419 1) (419 1) (419 1) (419 1) (419 1) (419 1) (419 1) (419 1) (419 1) (419 1) (419 1) (419 1) (419 1) (419 1) (419 1) (419 1) (419 1) (419 1) (419 1) (419 1) (419 1) (419 1) (419 1) (419 1) (419 1) (419 1) (419 1) (419 1) (419 1) (419 1) (419 1) (419 1) (419 1) (419 1) (419 1) (419 1) (419 1) (419 1) (419 1) (419 1) (419 1) (419 1) (419 1) (419 1) (419 1) (419 1) (419 1) (419 1) (419 1) (419 1) (419 1) (419 1) (419 1) (419 1) (419 1) (419 1) (419 1) (419 1) (419 1) (419 1) (419 1) (419
Number of Money Orders paid.	4 4 3 4 3 1 1 1 1 1 1 1 1 1 1 1 1 1 1 1	113 100 100 100 100 100 100 100
Total Commission sion received from Public.	\$ cts.  \$ 123 25 25 25 25 25 25 25 25 25 25 25 25 25	25.25.25.25.25.25.25.25.25.25.25.25.25.2
Total Amount of Money Orders issued.	\$ cts. 1, 924 87 6,582 42 5,610 13 5,610 13 11,808 03 11,808 03 11,504 03 1,506 70 11,504 38 21,304 03 1,508 38 22,508 65 22,508 65 22,508 65 23,508 65 24,608 65 26,608 65 26,608 65 26,608 65 26,608 65 26,608 65 26,608 65 26,608 65 26,608 65 26,608 65 26,608 65 26,608 65 26,608 65 26,608 65 26,608 65 26,608 65 26,608 65 26,608 65 26,608 65 26,608 65 26,608 65 26,608 65 26,608 65 26,608 65 26,608 65 26,608 65 26,608 65 26,608 65 26,608 65 26,608 65 26,608 65 26,608 65 26,608 65 26,608 65 26,608 65 26,608 65 26,608 65 26,608 65 26,608 65 26,608 65 26,608 65 26,608 65 26,608 65 26,608 65 26,608 65 26,608 65 26,608 65 26,608 65 26,608 65 26,608 65 26,608 65 26,608 65 26,608 65 26,608 65 26,608 65 26,608 65 26,608 65 26,608 65 26,608 65 26,608 65 26,608 65 26,608 65 26,608 65 26,608 65 26,608 65 26,608 65 26,608 65 26,608 65 26,608 65 26,608 65 26,608 65 26,608 65 26,608 65 26,608 65 26,608 65 26,608 65 26,608 65 26,608 65 26,608 65 26,608 65 26,608 65 26,608 65 26,608 65 26,608 65 26,608 65 26,608 65 26,608 65 26,608 65 26,608 65 26,608 65 26,608 65 26,608 65 26,608 65 26,608 65 26,608 65 26,608 65 26,608 65 26,608 65 26,608 65 26,608 65 26,608 65 26,608 65 26,608 65 26,608 65 26,608 65 26,608 65 26,608 65 26,608 65 26,608 65 26,608 65 26,608 65 26,608 65 26,608 65 26,608 65 26,608 65 26,608 65 26,608 65 26,608 65 26,608 65 26,608 65 26,608 65 26,608 65 26,608 65 26,608 65 26,608 65 26,608 65 26,608 65 26,608 65 26,608 65 26,608 65 26,608 65 26,608 65 26,608 65 26,608 65 26,608 65 26,608 65 26,608 65 26,608 65 26,608 65 26,608 65 26,608 65 26,608 65 26,608 65 26,608 65 26,608 65 26,608 65 26,608 65 26,608 65 26,608 65 26,608 65 26,608 65 26,608 65 26,608 65 26,608 65 26,608 65 26,608 65 26,608 65 26,608 65 26,608 65 26,608 65 26,608 65 26,608 65 26,608 65 26,608 65 26,608 65 26,608 65 26,608 65 26,608 65 26,608 65 26,608 65 26,608 65 26,608 65 26,608 65 26,608 65 26,608 65 26,608 65 26,608 65 26,608 65 26,608 65 26,608 65 26,608 65 26,608 65 26,608 65 26,608 65 26,608 65 26,608 65 26,608 65 26,608 65 26,608 65 26,6	2.5.2.1 2.5.2.2.1 2.5.2.2.1 2.5.2.2.1 2.5.2.2.1 2.5.2.2.1 2.5.2.2.1 2.5.2.2.1 2.5.2.2.1 2.5.2.2.1 2.5.2.2.1 2.5.2.2.1 2.5.2.2.1 2.5.2.2.1 2.5.2.2.1 2.5.2.2.1 2.5.2.2.1 2.5.2.2.1 2.5.2.2.1 2.5.2.2.1 2.5.2.2.1 2.5.2.2.1 2.5.2.2.1 2.5.2.2.1 2.5.2.2.1 2.5.2.2.1 2.5.2.2.1 2.5.2.2.1 2.5.2.2.1 2.5.2.2.1 2.5.2.2.1 2.5.2.2.1 2.5.2.2.1 2.5.2.2.1 2.5.2.2.1 2.5.2.2.1 2.5.2.2.1 2.5.2.2.1 2.5.2.2.1 2.5.2.2.1 2.5.2.2.1 2.5.2.2.1 2.5.2.2.1 2.5.2.2.1 2.5.2.2.1 2.5.2.2.1 2.5.2.2.1 2.5.2.2.1 2.5.2.2.1 2.5.2.2.1 2.5.2.2.1 2.5.2.2.1 2.5.2.2.1 2.5.2.2.1 2.5.2.2.1 2.5.2.2.1 2.5.2.2.1 2.5.2.2.1 2.5.2.2.1 2.5.2.2.1 2.5.2.2.1 2.5.2.2.1 2.5.2.2.1 2.5.2.2.1 2.5.2.2.1 2.5.2.2.1 2.5.2.2.1 2.5.2.2.1 2.5.2.2.1 2.5.2.2.1 2.5.2.2.1 2.5.2.2.1 2.5.2.2.1 2.5.2.2.1 2.5.2.2.1 2.5.2.2.1 2.5.2.2.1 2.5.2.2.1 2.5.2.2.1 2.5.2.2.1 2.5.2.2.1 2.5.2.2.1 2.5.2.2.1 2.5.2.2.1 2.5.2.2.1 2.5.2.2.1 2.5.2.2.1 2.5.2.2.1 2.5.2.2.1 2.5.2.2.1 2.5.2.2.1 2.5.2.2.1 2.5.2.2.1 2.5.2.2.1 2.5.2.2.1 2.5.2.2.1 2.5.2.2.1 2.5.2.2.1 2.5.2.2.1 2.5.2.2.1 2.5.2.2.1 2.5.2.2.1 2.5.2.2.1 2.5.2.2.1 2.5.2.2.1 2.5.2.2.1 2.5.2.2.1 2.5.2.2.1 2.5.2.2.1 2.5.2.2.1 2.5.2.2.1 2.5.2.2.1 2.5.2.2.1 2.5.2.2.1 2.5.2.2.1 2.5.2.2.1 2.5.2.2.1 2.5.2.2.1 2.5.2.2.1 2.5.2.2.1 2.5.2.2.1 2.5.2.2.2.1 2.5.2.2.1 2.5.2.2.1 2.5.2.2.1 2.5.2.2.1 2.5.2.2.1 2.5.2.2.1 2.5.2.2.1 2.5.2.2.1 2.5.2.2.1 2.5.2.2.1 2.5.2.2.1 2.5.2.2.1 2.5.2.2.1 2.5.2.2.1 2.5.2.2.1 2.5.2.2.1 2.5.2.2.1 2.5.2.2.1 2.5.2.2.2.1 2.5.2.2.1 2.5.2.2.1 2.5.2.2.1 2.5.2.2.1 2.5.2.2.1 2.5.2.2.2.2.1 2.5.2.2.1 2.5.2.2.1 2.5.2.2.1 2.5.2.2.1 2.5.2.2.1 2.5.2.2.2.2.1 2.5.2.2.1 2.5.2.2.1 2.5.2.2.1 2.5.2.2.1 2.5.2.2.1 2.5.2.2.2.2.1 2.5.2.2.1 2.5.2.2.1 2.5.2.2.1 2.5.2.2.1 2.5.2.2.1 2.5.2.2.2.2.1 2.5.2.2.1 2.5.2.2.1 2.5.2.2.1 2.5.2.2.1 2.5.2.2.1 2.5.2.2.2.2.1 2.5.2.2.1 2.5.2.2.1 2.5.2.2.1 2.5.2.2.1 2.5.2.2.1 2.5.2.2.2.2.1 2.5.2.2.1 2.5.2.2.1 2.5.2.2.1 2.5.2.2.1 2.5.2.2.1 2.5.2.2.2.2.1 2.5.2.2.1 2.5.2.2.1 2.5.2.2.1 2.5.2.2.1 2.5.2.2.1 2.5.2.2.2.2.1 2.5.2.2.1 2.5.2.2.1 2.5.2.2.2.1 2.5.2.2.1 2.5.2.2.1 2.5.2.2.2.1 2.5.2.2.1 2.5.2.2.1 2.5.2.2.1 2.5.2.2.1 2.5.2.2.1 2.5.2.2.
Number of Money Orders issued.	28.0 1.35.0 1.35.0 1.25.0 1.06.0 1.06.0 1.06.0 1.06.0 1.06.0 1.06.0 1.06.0 1.06.0 1.06.0 1.06.0 1.06.0 1.06.0 1.06.0 1.06.0 1.06.0 1.06.0 1.06.0 1.06.0 1.06.0 1.06.0 1.06.0 1.06.0 1.06.0 1.06.0 1.06.0 1.06.0 1.06.0 1.06.0 1.06.0 1.06.0 1.06.0 1.06.0 1.06.0 1.06.0 1.06.0 1.06.0 1.06.0 1.06.0 1.06.0 1.06.0 1.06.0 1.06.0 1.06.0 1.06.0 1.06.0 1.06.0 1.06.0 1.06.0 1.06.0 1.06.0 1.06.0 1.06.0 1.06.0 1.06.0 1.06.0 1.06.0 1.06.0 1.06.0 1.06.0 1.06.0 1.06.0 1.06.0 1.06.0 1.06.0 1.06.0 1.06.0 1.06.0 1.06.0 1.06.0 1.06.0 1.06.0 1.06.0 1.06.0 1.06.0 1.06.0 1.06.0 1.06.0 1.06.0 1.06.0 1.06.0 1.06.0 1.06.0 1.06.0 1.06.0 1.06.0 1.06.0 1.06.0 1.06.0 1.06.0 1.06.0 1.06.0 1.06.0 1.06.0 1.06.0 1.06.0 1.06.0 1.06.0 1.06.0 1.06.0 1.06.0 1.06.0 1.06.0 1.06.0 1.06.0 1.06.0 1.06.0 1.06.0 1.06.0 1.06.0 1.06.0 1.06.0 1.06.0 1.06.0 1.06.0 1.06.0 1.06.0 1.06.0 1.06.0 1.06.0 1.06.0 1.06.0 1.06.0 1.06.0 1.06.0 1.06.0 1.06.0 1.06.0 1.06.0 1.06.0 1.06.0 1.06.0 1.06.0 1.06.0 1.06.0 1.06.0 1.06.0 1.06.0 1.06.0 1.06.0 1.06.0 1.06.0 1.06.0 1.06.0 1.06.0 1.06.0 1.06.0 1.06.0 1.06.0 1.06.0 1.06.0 1.06.0 1.06.0 1.06.0 1.06.0 1.06.0 1.06.0 1.06.0 1.06.0 1.06.0 1.06.0 1.06.0 1.06.0 1.06.0 1.06.0 1.06.0 1.06.0 1.06.0 1.06.0 1.06.0 1.06.0 1.06.0 1.06.0 1.06.0 1.06.0 1.06.0 1.06.0 1.06.0 1.06.0 1.06.0 1.06.0 1.06.0 1.06.0 1.06.0 1.06.0 1.06.0 1.06.0 1.06.0 1.06.0 1.06.0 1.06.0 1.06.0 1.06.0 1.06.0 1.06.0 1.06.0 1.06.0 1.06.0 1.06.0 1.06.0 1.06.0 1.06.0 1.06.0 1.06.0 1.06.0 1.06.0 1.06.0 1.06.0 1.06.0 1.06.0 1.06.0 1.06.0 1.06.0 1.06.0 1.06.0 1.06.0 1.06.0 1.06.0 1.06.0 1.06.0 1.06.0 1.06.0 1.06.0 1.06.0 1.06.0 1.06.0 1.06.0 1.06.0 1.06.0 1.06.0 1.06.0 1.06.0 1.06.0 1.06.0 1.06.0 1.06.0 1.06.0 1.06.0 1.06.0 1.06.0 1.06.0 1.06.0 1.06.0 1.06.0 1.06.0 1.06.0 1.06.0 1.06.0 1.06.0 1.06.0 1.06.0 1.06.0 1.06.0 1.06.0 1.06.0 1.06.0 1.06.0 1.06.0 1.06.0 1.06.0 1.06.0 1.06.0 1.06.0 1.06.0 1.06.0 1.06.0 1.06.0 1.06.0 1.06.0 1.06.0 1.06.0 1.06.0 1.06.0 1.06.0 1.06.0 1.06.0 1.06.0 1.06.0 1.06.0 1.06.0 1.06.0 1.06.0 1.06.0 1.06.0 1.06.0 1.06.0 1.06.0 1.06.0 1.06.0 1.06	
Gross Postal Revenue.	\$ cts. 383 54 278 82 2778 82 453 13 677 00 687 00 687 10 280 19 280 19 280 19 1,294 59 1,41 08 403 71 403 63 196 188	638 639 639 639 639 639 639 639 639 639 639
Name of Office,	St. Alexis des Monts St. Anaclet. Ste. Anastasio. St. André Avellin St. Andre de Kamouraska St. Andrews (Past). Ste. Angele de Laval Ste. Angele de Laval Ste. Angele de Rimouski Ste. Anne de Beaupre. Ste. Anne de Beaupre. Ste. Anne de Berupre. Ste. Anne de Berupre. Ste. Anne de Pérado. Ste. Anne de Pérado. Ste. Anne de Pocutiere Ste. Anne des Plaines. St. Anselme. Ste. Anne des Plaines. St. Anselme. St. Anselme. St. Anselme.	liea) St. Arnand Station St. Arnand Station St. Arnand Station St. Augustin (Portnerif). St. Augustin (Portnerif). St. Barnable (St. Maurice) St. Barnable (St. Maurice) St. Barnable (St. Maurice) St. Barnable (St. Maurice) St. Barnable (St. Maurice) St. Barnable (St. Maurice) St. Barnable (St. Maurice) St. Barnable (St. Maurice) St. Barnable (St. Maurice) St. Benoit, Iabre. St. Benoit, Iabre. St. Benoit, Iabre. St. Benoit Labre.

SESSIONAL PAPER No. 24	
888888888888888888888888888888888888888	00 ing
$- \alpha + \alpha + \alpha + \alpha + \alpha + \alpha + \alpha + \alpha + \alpha + \alpha $	: 2
	00
: : : : : : : : : : : : : : : : : : :	0 7
New York Control of the Control of the Control of the Control of the Control of the Control of the Control of the Control of the Control of the Control of the Control of the Control of the Control of the Control of the Control of the Control of the Control of the Control of the Control of the Control of the Control of the Control of the Control of the Control of the Control of the Control of the Control of the Control of the Control of the Control of the Control of the Control of the Control of the Control of the Control of the Control of the Control of the Control of the Control of the Control of the Control of the Control of the Control of the Control of the Control of the Control of the Control of the Control of the Control of the Control of the Control of the Control of the Control of the Control of the Control of the Control of the Control of the Control of the Control of the Control of the Control of the Control of the Control of the Control of the Control of the Control of the Control of the Control of the Control of the Control of the Control of the Control of the Control of the Control of the Control of the Control of the Control of the Control of the Control of the Control of the Control of the Control of the Control of the Control of the Control of the Control of the Control of the Control of the Control of the Control of the Control of the Control of the Control of the Control of the Control of the Control of the Control of the Control of the Control of the Control of the Control of the Control of the Control of the Control of the Control of the Control of the Control of the Control of the Control of the Control of the Control of the Control of the Control of the Control of the Control of the Control of the Control of the Control of the Control of the Control of the Control of the Control of the Control of the Control of the Control of the Control of the Control of the Control of the Control of the Control of the Control of the Control of the Control of the Control of the Control of the Control of t	
1233538888888888888888888888888888888888	1908
889518787878788788 88555666666668888887868888888888	
a an o second both technical an entitle of the contract of	] Dec.
<u> </u>	
- No promote reasonable sixxxxxxxxxxxxxxxxxxxxxxxxxxxxxxxxxxxx	6 fre
	ting
	Account
#88888828884885 =288358888888888888855555555555555555555	-: ~ -: 2
	900
8899888888888488 8888888888888888888888	1, 1 1, 1
826-53825438868	45 arrch
ਜੋ ਵਿੱਚ ਵਿੱਚ ਵਿੱਚ ਵਿੱਚ ਵਿੱਚ ਵਿੱਚ ਵਿੱਚ ਵਿੱਚ	Z
######################################	- O
28. 1	,620, 18 f
H A F WHOM WINDAMAN 44 HWW AND WHOM F	ntin
	1000
######################################	52 e Acc
<u> </u>	
185 8055288 262288 262255588 285285486 286185288 2861868	3, 1
	me
028888888888888888888888888888888888888	
### ### ##############################	632 from
	ting
	ımti
2	36 ceoum
	V 9
8237778888338737788 7889588877877888 7777387338688	86. 8
<b>9877 1986</b> 11	75 ST
r r	7
	tob
Signature of the state of the s	. н о
States States States Bay Bay Ilechusse Ilechusse Indover indover itmousk itmousk itmousk itmousk itmousk itmousk itmousk itmousk itmousk itmousk itmousk itmousk itmousk itmousk itmousk itmousk itmousk itmousk itmousk itmousk itmousk itmousk itmousk itmousk itmousk itmousk itmousk itmousk itmousk itmousk itmousk itmousk itmousk itmousk itmousk itmousk itmousk itmousk itmousk itmousk itmousk itmousk itmousk itmousk itmousk itmousk itmousk itmousk itmousk itmousk itmousk itmousk itmousk itmousk itmousk itmousk itmousk itmousk itmousk itmousk itmousk itmousk itmousk itmousk itmousk itmousk itmousk itmousk itmousk itmousk itmousk itmousk itmousk itmousk itmousk itmousk itmousk itmousk itmousk itmousk itmousk itmousk itmousk itmousk itmousk itmousk itmousk itmousk itmousk itmousk itmousk itmousk itmousk itmousk itmousk itmousk itmousk itmousk itmousk itmousk itmousk itmousk itmousk itmousk itmousk itmousk itmousk itmousk itmousk itmousk itmousk itmousk itmousk itmousk itmousk itmousk itmousk itmousk itmousk itmousk itmousk itmousk itmousk itmousk itmousk itmousk itmousk itmousk itmousk itmousk itmousk itmousk itmousk itmousk itmousk itmousk itmousk itmousk itmousk itmousk itmousk itmousk itmousk itmousk itmousk itmousk itmousk itmousk itmousk itmousk itmousk itmousk itmousk itmousk itmousk itmousk itmousk itmousk itmousk itmousk itmousk itmousk itmousk itmousk itmousk itmousk itmousk itmousk itmousk itmousk itmousk itmousk itmousk itmousk itmousk itmousk itmousk itmousk itmousk itmousk itmousk itmousk itmousk itmousk itmousk itmousk itmousk itmousk itmousk itmousk itmousk itmousk itmousk itmousk itmousk itmousk itmousk itmousk itmousk itmousk itmousk itmousk itmousk itmousk itmousk itmousk itmousk itmousk itmousk itmousk itmousk itmousk itmousk itmousk itmousk itmousk itmousk itmousk itmousk itmousk itmousk itmousk itmousk itmousk itmousk itmousk itmousk itmousk itmousk itmousk itmousk itmousk itmousk itmousk itmousk itmousk itmousk itmousk itmousk itmousk itmousk itmousk itmousk itmousk itmousk itmousk itmousk itmou	rsyt
Berville es Saults es Saults es Saults es Saults es Saults es Saults es Saults es Saults es Saults es Saults es Saults es Saults es Saults es Saults es Saults es Saults es Saults es Saults es Saults es Saults es Saults es Saults es Saults es Saults es Saults es Saults es Saults es Saults es Saults es Saults es Saults es Saults es Saults es Saults es Saults es Saults es Saults es Saults es Saults es Saults es Saults es Saults es Saults es Saults es Saults es Saults es Saults es Saults es Saults es Saults es Saults es Saults es Saults es Saults es Saults es Saults es Saults es Saults es Saults es Saults es Saults es Saults es Saults es Saults es Saults es Saults es Saults es Saults es Saults es Saults es Saults es Saults es Saults es Saults es Saults es Saults es Saults es Saults es Saults es Saults es Saults es Saults es Saults es Saults es Saults es Saults es Saults es Saults es Saults es Saults es Saults es Saults es Saults es Saults es Saults es Saults es Saults es Saults es Saults es Saults es Saults es Saults es Saults es Saults es Saults es Saults es Saults es Saults es Saults es Saults es Saults es Saults es Saults es Saults es Saults es Saults es Saults es Saults es Saults es Saults es Saults es Saults es Saults es Saults es Saults es Saults es Saults es Saults es Saults es Saults es Saults es Saults es Saults es Saults es Saults es Saults es Saults es Saults es Saults es Saults es Saults es Saults es Saults es Saults es Saults es Saults es Saults es Saults es Saults es Saults es Saults es Saults es Saults es Saults es Saults es Saults es Saults es Saults es Saults es Saults es Saults es Saults es Saults es Saults es Saults es Saults es Saults es Saults es Saults es Saults es Saults es Saults es Saults es Saults es Saults es Saults es Saults es Saults es Saults es Saults es Saults es Saults es Saults es Saults es Saults es Saults es Saults es Saults es Saults es Saults es Saults es Saults es Saults es Saults es Saults es Saults es Saults es Saults es Saults es Saults es Saults es Saults es Saults es Saul	Fo ng 1
to de Escape de Caracter de Caracter de Caracter de Caracter de Caracter de Caracter de Caracter de Caracter de Caracter de Caracter de Caracter de Caracter de Caracter de Caracter de Caracter de Caracter de Caracter de Caracter de Caracter de Caracter de Caracter de Caracter de Caracter de Caracter de Caracter de Caracter de Caracter de Caracter de Caracter de Caracter de Caracter de Caracter de Caracter de Caracter de Caracter de Caracter de Caracter de Caracter de Caracter de Caracter de Caracter de Caracter de Caracter de Caracter de Caracter de Caracter de Caracter de Caracter de Caracter de Caracter de Caracter de Caracter de Caracter de Caracter de Caracter de Caracter de Caracter de Caracter de Caracter de Caracter de Caracter de Caracter de Caracter de Caracter de Caracter de Caracter de Caracter de Caracter de Caracter de Caracter de Caracter de Caracter de Caracter de Caracter de Caracter de Caracter de Caracter de Caracter de Caracter de Caracter de Caracter de Caracter de Caracter de Caracter de Caracter de Caracter de Caracter de Caracter de Caracter de Caracter de Caracter de Caracter de Caracter de Caracter de Caracter de Caracter de Caracter de Caracter de Caracter de Caracter de Caracter de Caracter de Caracter de Caracter de Caracter de Caracter de Caracter de Caracter de Caracter de Caracter de Caracter de Caracter de Caracter de Caracter de Caracter de Caracter de Caracter de Caracter de Caracter de Caracter de Caracter de Caracter de Caracter de Caracter de Caracter de Caracter de Caracter de Caracter de Caracter de Caracter de Caracter de Caracter de Caracter de Caracter de Caracter de Caracter de Caracter de Caracter de Caracter de Caracter de Caracter de Caracter de Caracter de Caracter de Caracter de Caracter de Caracter de Caracter de Caracter de Caracter de Caracter de Caracter de Caracter de Caracter de Caracter de Caracter de Caracter de Caracter de Caracter de Caracter de Caracter de Caracter de Caracter de Caracter de Caracter de Caracter de Caracter de Caracter de Caracter de Ca	e de muti
Brigide d'Iberville. Bruno. Bruno. Bruno. Bruno. Bruno. Camille. Casimir. Catherine Bay. Catherine Bay. Catherine Catherine Catherine Catherine Catherine Catherine Charles Kiver Kiche cu Charles Kiver Kiche cu Charles Kiver Kiche cu Charles Kiver Kiche cu Charles Kiver Kiche cu Charles Kiver Kiche cu Charles Kiver Kiche cu Charles Kiver Kiche cu Charles Kiver Kiche cu Charles Kiver Kiche cu Charles Kiver Kiche ch Charles Charles Charles Charles Charles Charles Charles Charles Charles Charles Charles Charles Charles Charles Charles Charles Charles Charles Charles Charles Charles Charles Charles Charles Charles Charles Charles Charles Charles Charles Charles Charles Charles Charles Charles Charles Charles Charles Charles Charles Charles Charles Charles Charles Charles Charles Charles Charles Charles Charles Charles Charles Charles Charles Charles Charles Charles Charles Charles Charles Charles Charles Charles Charles Charles Charles Charles Charles Charles Charles Charles Charles Charles Charles Charles Charles Charles Charles Charles Charles Charles Charles Charles Charles Charles Charles Charles Charles Charles Charles Charles Charles Charles Charles Charles Charles Charles Charles Charles Charles Charles Charles Charles Charles Charles Charles Charles Charles Charles Charles Charles Charles Charles Charles Charles Charles Charles Charles Charles Charles Charles Charles Charles Charles Charles Charles Charles Charles Charles Charles Charles Charles Charles Charles Charles Charles Charles Charles Charles Charles Charles Charles Charles Charles Charles Charles Charles Charles Charles Charles Charles Charles Charles Charles Charles Charles Charles Charles Charles Charles Charles Charles Charles Charles Charles Charles Charles Charles Charles Charles Charles Charles Charles Charles Charles Charles Charles Charles Charles Charles Charles Charles Charles Charles Charles Charles Charles Charles Charles Charles Charles Charles Charles Charles Charles Charles Charles Charles Charles Charles Charles Charles Charles Charl	Evariste de Forsyth . 244 98 a Accounting from October 1, 1908.
ste. Brigide d'Iberville.  St. Brigide d'Iberville.  St. Bruno.  St. Camite.  A. St. Camite.  A. St. Camite.  St. Catherine  St. Charles Gellechasse  St. Conthert  St. Charles Gellechasse  St. Charles  St. Charles  St. Damica de Bandon  St. Damica de Bandon  St. Damica de Bandon  St. Danie de l'Amaska.  St. Danie de l'Amaska.  St. Danie de l'Amaska.  St. Danie de L'Abergie  St. Elicar de Beauce  St. Elicar de Lavai  St.	St. Evariste de Fors a Accounting fr
	St.

a Accounting from October 1, 1908. b Accounting from June 1, 1908. c Accounting from March 1, 1909. from August 1, 1908.

APPENDIX C-Continued.

STATEMENT showing the Accounting Offices in operation, &c., in Quebec—Continued.

																9-	10	ΕI	DΝ	/AF	RD	٧	Ή.,	Α	. 1910
Allowance towards Rent, Fuel and Light.	& cts.		00 16 9 00 9																44 00	-		_	3.5 3.5 3.5 3.5 3.5 3.5 3.5 3.5 3.5 3.5		9 9 9 9 9 9 9 9 9 9 9 9 9 9 9 9 9 9 9
Forward Allow- ance.	& cts.	:		00 .,,			148 00		40 00		59 B			58 30					:	14 00	:		24 00		5 00 82 00
Salary.	ets.		58 00																373 00	-	_	_	291 291 291 291		82 110 195 195 195 195 195
Compensation paid to Post-masters on P. N. business.	S ets.	8 5	2 42	1 50	2 6 # G					3 00									90	0 32	10 02	2 26	3 01 3 01		0 0 00 0 0 00 0 0 00
Compensation paid to Post-masters on S. B. business.	s cts.			:			:		19 78	:				4 75	:	:			09 80	:	:	:;			
Compensation paid to Post-masters on M. O. business.	s cts.	18 92		22 23															50 37				36 68		30 4 20 30 4 20 30 4 20
Total Amount of Postal Notes paid.	& cts.	621 20															_		562 29	-			381 65		105 28 177 10 392 07
Total Amount of Money Orders paid.	\$ cts.	6,209 40		2,987 10		879 42	10,441 41	2,315 00	12,696 24	2,138,59	7,569 42	10,523 64	09 906		151 13				10,533 58				9,015 24		1,210 67 4,576 48 6,605 57
Number of Money Orders paid.		260	38	114	1 3	19		113	1,061	115	3 68 8 88	338	63	469	7	: S	3 75		717	134	200	166	384		144 269
Total Commission received from Public.	& cts.	41 90									-	_	-			-			111 36 111				75 85		21 24 72 74 72 06
Total Amount of Money Orders issued.	es cts.	9,197 28																	25,955 71				15,830 61		1,691 97 5,603 27 16,372 26
Number of Money Orders issued.		408		-	1				<u>–</u> ,				203	÷		41.6	236	1	1,080			٠	1,992		121 149 706)
Gross Postal Revenue.	& cts.	790 87		310 27			586 26			386 15						SS 15			7.96 32				584 50	4	215 27 215 27 416 17
Name of Office.		St. Evariste Station	Ste. Famille	St. Faustin			St. Felix de Valois		Ste. Plavie. Station	Ste. Flore		St. Francois Montmagny	St. Frederic	St. Gabriel de Brandon.	est. Gabriel de Kimouski	St. Gabriel Station	St. Gédéon de Beauce	Ste. Geneviève de Batis-	Ste. Geneviève de Pierre.	fonds	St. George Beauce,	St. George de Windsor	St. Germain de Grantham	St. Germain de Kamour-	Ste. Gertrude

SESSIO	NAL P	APE	R 1	۷o.	24																											
	888													13 00														300				1908.
31 44 13	:: :::::::::::::::::::::::::::::::::::	÷ ::	7 6	=======================================	: ;		7			-	ಣ			: ;;	-	-	Ţ	÷	:		**	10	77	=	,		4 4-	10 9	10			1, 16
:8::		98	_		:	: :	: :		00		8	3	: 8	3 :	90	:	: 6	3	8		101 84	9	:	:	8	:	:	2	00		- :	May
10		30	10		:		: :		30		272	ಾ		1 .	112	:	: 2		37		101	21	:	-	oo	:	10	01		10	:	rom
2888	288	99	22	: 3	: 22	: :	<u>: :</u>	:	2 2	: ·	9	9 9	:	: :	0	: 99	:	2 8			:	8	<u>:</u> 00	3	98	: 38	: 38	38	8	00	<u> </u>	ecounting from Ma
87 C 267 C 439 C 138 C	200 (244 (			_				_		-	_	_		_						-		_	_	-				88				ounti
	12.0	1. 01		. ~	20.10		က်	_	wat It-		01		3,	ć		·C F		~	c1,	_	100	000	10	2)				+ -	(6)	23	6	Acc
23 0 2 2 2 2 2 2 2 2 2 2 2 2 2 2 2 2 2 2	8 1 1 1 1 1 1 1 1 1 1 1 1 1 1 1 1 1 1 1	1 37	3 83	3 05	- 10 20 55	2013	7		र्छ ने भ	F åi	4 0.	Ğ. 9	č ∂.	5 <del>7</del> 5 91	ši į	ကိုင် က	ē ē	57 t	31	÷	6	1 36	5 6	 	7	X č	ō ≠ 11 =	- 55	9	2	ଉ ଦୀ	p
							;																									
83		: :	:		:	:	: :	:	:	33.	7 71	31			:	:	:		3 67		:		:		:		3	:			:	rents.
92								:				_	22.5		:	:	:		=======================================		:		:		:	:	_	:			:	x rei
	98.21 15.88	41	35.	. : . 68	% %	 31		03	99	. 0.2	200	97	B &	27 27 28	33	53	3 9	107	62									0 10		51	11	oq u
15 18 10	119	21 16	10	1 -	<del>→</del> 10	S 100	= :	ಣ	133 0	र्ग च	21	10	25.5		19	20 -	# -	1 27	£	54	o +c	8	\$	2}	10	35	96	S 50	60	=======================================	ಞ	ion on
© 30 70 10	50.55	5.0	<i>s</i> . c	. <del>.</del>	0 m	্যাত	-	0	2110	10	00	OO 1.0	5 13		1-	00 0	0 -0	- c	0	34	9.92	99	10	10	0	= 1	- 9	0.00	0	20	0.0	missi
92 68 576 48 15 22 15 95	101 371 520 5									-				_	_		_						-	_				\$ 85 8 80 8 80				com
9 13		4					L-						0	2					2.5		G	61	123			7 G	. 1		- 5	_		ling
8888	2 54																	50.00	1 28									22.7				oclac
686 5,891 7,034 3,366	2,852 5,657 10,590	0,390 1969	1,425	1,43	1,04 1,04 1,04	27	6,05	23	80 80 80 80 80 80 80 80 80 80 80 80 80 8	1,57	5,99	हो हैं !~ !	5 <u>6</u> 5 1	202	2,76		0,0	7.25	5,84	0 71	* <u>6</u> 4 m	12	7,27	1,32	25	3,91	4 99	1,554	-88	69	85	c Ir
		1					9						C.	2					7			2.1										
27 244 376 107	115 266 407	649	63	97	178		2.02	11	20.00	133	651	9,5	2 1-	1 1 7	104	17	36	30.4	187	00	9 6	8	358	<u>23</u>	97	21 9	2 2 2 2	465	300	21	49	ന്
64.55		1,			,	, ,				4	.4		9	1				,	က်													190
8 5 5 8 8 5 8 8	8188	14	20.5	38	43	56	- T	7	0.00	25	56	94 9	700	33.0	31	<u> </u>	23	3 32	3									T 00				ril 1,
8888	27.5	25.5	225	200	7 7	120	# S	7	eg E	3 00	107	31	606	102	45	83		÷ 88	123	10	17	109	111	5	6	53	40	3 22	533	10	x	чγ
2588	227	00 LO	21 7	1 00	00 m	01	- 00	9	ગા	- 0	\$1	X L	- 5			1 - 0	n 0	c	• 00	1	- l-	- X	00	6.	ಣ	99	D r	3 0	t-	- 77	10	from
													-			-																ting
5,686 23,244 6,227 5,075	6,343 6,284 14,176	(0) 4. 10 73	0,2		ರ್ಲ್ಲಿ ಚ		0, 00 0, 00 0, 01		roja oža	5,0	, t-1	5,4	20,0	5 5 1 TC	10,4		T E	7,7	21,3	0	7	16,4	25,6	13,3	4	11,7	11	14,007 2.175	í	ci	1,0	nnox
																																Acc
369 633 242 242	345 433 702	17.9 386	248	173	100	170	- 69 - 79 - 79 - 79 - 79 - 79 - 79 - 79 - 7	3	304	56	589	50.00	22	11	457	0 1 1 1 1 1 1 1 1 1 1 1 1 1 1 1 1 1 1 1	500	577	,373	33	197	768	,113	546	253	577	(5.55) (5.45)	153	67.4	106	85	2
							Φ1						6	7					_													
164 36 544 84 773 21 273 88	8188		18	43	88	36	2 5		75		31	194 97	0 L	256 81	92		95	3 6	61	06 2	200	27	97 (	3 30	7	8	000	340 % 150 09	300	36	9 42	908.
164 544 773 273	423 434 794	645	2027	25 65 26 75 26 75 26 75 27 75 27 75 27 75 27 75 27 75 27 75 27 75 27 75 27 75 27 75 27 75 27 75 27 27 27 27 27 27 27 27 27 27 27 27 27 2	300	178	11,734	253	617	0.00	779	<u> </u>	0 101 0	2 20	259	1.11	215	775	3,696	1.0	513	1.806	520	333	127	361	200	120	9.615.3	189	209	1, 1
																																ober 1908
T::::	ė : : :			. :	:		: .	h)	-	:		:	:	: :		:			: :	00	:	: :	:	:		:	:	:	: 7		-:	Oct y 1,
pton					:			OSE	Bowdsorton	rie		eur.	:	: :	:			isre.		ontn	:	1ce		:	hère	:	:	. no.	m	ev1	ans.	from
Bag.	4 : : : P	ion.	ilde.	llage	:			(St.,)	- Classic	un cur		Min	:	ieu.	atha	Piles	200			e Mo	. Im	Bear		:	Vere	:		tetic	(Cha	de I	Orlé	ing
ire ume	de I	Stat	Son ?	e Vi	on.	: نب	ss.	the,	e	, I.a.	7.	S 10		de l	17 -	des	STOLE STOLE	orte	9	E C		de 1	:	:	9	nne.		3.5	1110	bert	nt d	ount ing f
St. Giles. St. Grégoire. St. Guillanme d'Upton Ste. Helène de Bagot	raska Ste. Henedine	St. Henri Station.	St. Herménégilde St. Hilain Station	Hilaire Village	Hilarion	Hubert.	Hugues	St. Hyacinthe, (St. Joseph)	Ste. Irénée.	St. Isidore, Labrainie	redin	St. Jacques le Mineur	St. Joan	aSt. Jean de Dieu	St. Jean de Matha	bSt. Jean des Piles	St. Jean a Officials	St. Jean Port. Joli	St. Jérôme	st. Joachim de Montmo	St. Joseph d'Alma	St. Joseph de Beauce	St. Jovite	St. Jude .	Ste. Julie de Verchères.	Ste. Julienne	St. Tuestin de Nemero	Ste. Justine Station	St. Lambert, (Chambly).	dSt. Lambert de Levis.	St. Laurent d'Orléans	a Accounting from October 1, 1908 e Accounting from July 1, 1908.
£ : : : : : : : : : : : : : : : : : : :	rasl te.	t. H	THE		E E		St. 7	t. Hy	Ste. L	t. Is	t, Ja	t. Ja	2 P	St	t, .Je	St.	F	ئا . د ا	£ .	t. Je	t. Jo	t. J	t I.	t, J.	te.	te.	b. 1	te.	t. L	St.	t. L	Acc
2. 2. 2. 2. 2. 2	z ww	20 27	12 1	252	T T	3000	L 2	V.	J. J.	200	3	5. 7	20	3 8	30	50	. 7	2.30	12 3	12	5.	30	30:	T2 !	T. C	20	23	. J.	50	T	J2	e

9-10 EDWARD VII., A. 1910

APPENDIX C-Continued.

STATEMENT showing the Accounting Offices in operation, &c., in Quebec—Continued.

Name of Office.		St. Laurent, Montreal St. Lazare de Bellechasse St. Léon St. Léonard d'Aston	St. Léonard de Portneuf. St. Liboire	Ste. Louise. Ste. Luce Station St. Ludger. Ste. Madeleine. St. Magloire St. Malachie St. Marc.	Ste. Marguerite de Dor- obester. Ste. Marthe. St. Martin. St. Martin. Ste. Martin. Ste. Martin. St. Martin. St. Manrice. St. Manrice. St. Michel de Bellechasse St. Moise Station.	diste. Monque des Deux-Montagnes. St. Narcisse. St. Norbert, Berthier. St. Oorbert d'Arthabaska St. Ootlave. St. Odlon. St. Ours
Gross Postal Revenue.	ets.	1,403 34 211 70 357 58 535 52	110 29 516 19 284 37 226 36	337 14 287 74 370 64 353 23 267 36 476 87 216 78	273 99 234 23 194 82 194 82 171 47 17 35 17 17 35 17  213 29 458 35 244 69 180 38 326 38 183 01 724 37	
Number of Money Orders issued.				1,198 1,198 1,198 309 577 533	365 175 175 171 171 396 320 497 47	70 389 200 573 573 5534
Total Amount of MoneyOrders issued.	ets.			11,515 9,132 72 9,145 77 3,952 51 7,607 45 15,304 78	6,589 fc 8,496 l8 1,651 40 2,919 65 4,009 86 16,621 82 10,262 l8 4,634 68 1,338 01	2, 497 84 27,095 80 5,690 98 6,917 23 7,431 11 4,757 55 6,840 50
Total Commission received from Public.	& cts.			50 79 40 33 108 48 17 98 37 28 39 38 39 38	31 42 43 43 43 43 43 60 37 48 60 37 48 60 37 60 37 60 37 60 37 60 60 77 60 77 77 77 77 77 77 77 77 77 77 77 77 77	9 73 117 07 28 62 27 31 24 77 24 76 37 39
Number of Money Orders paid.		359 111 62 238	851 571	140 218 75 75 76 76	110 110 110 110 110 110 110 110 110 110	117 118 118 118 118 118 118 118 118 118
Total Amount of Money Orders paid.	& cts.			2,365 67 3,634 00 2,206 23 1,059 80 1,755 37 1,78 62 739 11	4,998 35 40,884 35 105 38 2,568 44 2,262 94 2,219 94 1,100 56 860 54	293 40 5,357 01 3,354 66 3,789 21 3,634 08 1,105 45 3,863 17
Total Amount of Postal Notes paid.	ets.	306 202 47 410	93 58 134 86	151 15 315 31 315 31 218 22 42 25 64 55 95 38 84 45	2,821 80 100 90 100 90 190 81 197 63 316 33 103 25 103 25	166 70 108 85 66 85 492 82 432 99 131 37 342 17
Compensation paid to Post-masters on M.O. business,	ets.			19 48 48 67 17 38 8 15 12 89 12 89 13 91	16 30 40 60 60 60 60 60 60 60 60 60 6	25 1 2 2 3 3 4 5 3 5 5 5 5 5 5 5 5 5 5 5 5 5 5 5
Compensation paid to Post-masters on S.B. busmess.	St.	10 90		19 13	3 2 3 3 3 3 3 3 3 3 3 3 3 3 3 3 3 3 3 3	
Compensation paid to Post-masters on P.N. business.	& ets.			1448 895 1448 895 1448 895	22 1 1 1 2 2 2 2 2 2 3 3 3 3 3 3 3 3 3 3	00000 0000
Salary.	& cts.			137 50 143 00 160 00 205 00 100 50 112 00	148 00 106 00 106 00 96 00 309 00 225 00 231 00	106 00 215 00 110 00 95 00 167 00 110 00 395 00
Forward Allow- ance.	cts.			16 00 20 00 134 00	28 00	3 90
Allow- ance towards Rent, Fuel and Light.	ets.			133 60 60 60 60 60 60 60 60 60 60 60 60 60	100 00 113 00 00 113 00 00 113 00 00 113 00 00 113 00 113 00 113 00 113 00 113 00 113 00 113 00 113 00 113 00 113 00 113 00 113 00 113 00 113 00 113 00 113 00 113 00 113 00 113 00 113 00 113 00 113 00 113 00 113 00 113 00 113 00 113 00 113 00 113 00 113 00 113 00 113 00 113 00 113 00 113 00 113 00 113 00 113 00 113 00 113 00 113 00 113 00 113 00 113 00 113 00 113 00 113 00 113 00 113 00 113 00 113 00 113 00 113 00 113 00 113 00 113 00 113 00 113 00 113 00 113 00 113 00 113 00 113 00 113 00 113 00 113 00 113 00 113 00 113 00 113 00 113 00 113 00 113 00 113 00 113 00 113 00 113 00 113 00 113 00 113 00 113 00 113 00 113 00 113 00 113 00 113 00 113 00 113 00 113 00 113 00 113 00 113 00 113 00 113 00 113 00 113 00 113 00 113 00 113 00 113 00 113 00 113 00 113 00 113 00 113 00 113 00 113 00 113 00 113 00 113 00 113 00 113 00 113 00 113 00 113 00 113 00 113 00 113 00 113 00 113 00 113 00 113 00 113 00 113 00 113 00 113 00 113 00 113 00 113 00 113 00 113 00 113 00 113 00 113 00 113 00 113 00 113 00 113 00 113 00 113 00 113 00 113 00 113 00 113 00 113 00 113 00 113 00 113 00 113 00 113 00 113 00 113 00 113 00 113 00 113 00 113 00 113 00 113 00 113 00 113 00 113 00 113 00 113 00 113 00 113 00 113 00 113 00 113 00 113 00 113 00 113 00 113 00 113 00 113 00 113 00 113 00 113 00 113 00 113 00 113 00 113 00 113 00 113 00 113 00 113 00 113 00 113 00 113 00 113 00 113 00 113 00 113 00 113 00 113 00 113 00 113 00 113 00 113 00 113 00 113 00 113 00 113 00 113 00 113 00 113 00 113 00 113 00 113 00 113 00 113 00 113 00 113 00 113 00 113 00 113 00 113 00 113 00 113 00 113 00 113 00 113 00 113 00 113 00 113 00 113 00 113 00 113 00 113 00 113 00 113 00 113 00 113 00 113 00 113 00 113 00 113 00 113 00 113 00 113 00 113 00 113 00 113 00 113 00 113 00 113 00 113 00 113 00 113 00 113 00 113 00 113 00 113 00 113 00 113 00 113 00 113 00 113 00 113 00 113 00 113 00 113 00 113 00 113 00 113 00 113 00 113 00 113 00 113 00 113 00 113 00 113 00 113 00 113 00 113 00 113 00 113 00 113 00 113 00 113 00 113 00 113 00 113 00 113 00 113 00 113 00 113	D VII., A. 1910 8888888 888888 888888

SESSIONAL PAPER No. 24
288266667
11 10 00 00 00 00 00 00 00 00 00 00 00 0
212 28 28 28 28 28 28 28 28 28 28 28 28 28
OEX # 21 - 10 - 10 - 10 - 10 - 10 - 10 - 10 -
21 15 174 40 174 40 178 29 78 29 36 15 36 15
See 2 2 2 2 2 2 2 2 2 2 2 2 2 2 2 2 2 2
625 628 62 62 63 64 64 64 64 64 64 64 64 64 64 64 64 64
6,838,838,838,838,838,838,838,838,838,83
\$25.50 \$25.50 \$25.50 \$25.50 \$25.50 \$25.50 \$25.50 \$25.50 \$25.50 \$25.50 \$25.50 \$25.50 \$25.50 \$25.50 \$25.50 \$25.50 \$25.50 \$25.50 \$25.50 \$25.50 \$25.50 \$25.50 \$25.50 \$25.50 \$25.50 \$25.50 \$25.50 \$25.50 \$25.50 \$25.50 \$25.50 \$25.50 \$25.50 \$25.50 \$25.50 \$25.50 \$25.50 \$25.50 \$25.50 \$25.50 \$25.50 \$25.50 \$25.50 \$25.50 \$25.50 \$25.50 \$25.50 \$25.50 \$25.50 \$25.50 \$25.50 \$25.50 \$25.50 \$25.50 \$25.50 \$25.50 \$25.50 \$25.50 \$25.50 \$25.50 \$25.50 \$25.50 \$25.50 \$25.50 \$25.50 \$25.50 \$25.50 \$25.50 \$25.50 \$25.50 \$25.50 \$25.50 \$25.50 \$25.50 \$25.50 \$25.50 \$25.50 \$25.50 \$25.50 \$25.50 \$25.50 \$25.50 \$25.50 \$25.50 \$25.50 \$25.50 \$25.50 \$25.50 \$25.50 \$25.50 \$25.50 \$25.50 \$25.50 \$25.50 \$25.50 \$25.50 \$25.50 \$25.50 \$25.50 \$25.50 \$25.50 \$25.50 \$25.50 \$25.50 \$25.50 \$25.50 \$25.50 \$25.50 \$25.50 \$25.50 \$25.50 \$25.50 \$25.50 \$25.50 \$25.50 \$25.50 \$25.50 \$25.50 \$25.50 \$25.50 \$25.50 \$25.50 \$25.50 \$25.50 \$25.50 \$25.50 \$25.50 \$25.50 \$25.50 \$25.50 \$25.50 \$25.50 \$25.50 \$25.50 \$25.50 \$25.50 \$25.50 \$25.50 \$25.50 \$25.50 \$25.50 \$25.50 \$25.50 \$25.50 \$25.50 \$25.50 \$25.50 \$25.50 \$25.50 \$25.50 \$25.50 \$25.50 \$25.50 \$25.50 \$25.50 \$25.50 \$25.50 \$25.50 \$25.50 \$25.50 \$25.50 \$25.50 \$25.50 \$25.50 \$25.50 \$25.50 \$25.50 \$25.50 \$25.50 \$25.50 \$25.50 \$25.50 \$25.50 \$25.50 \$25.50 \$25.50 \$25.50 \$25.50 \$25.50 \$25.50 \$25.50 \$25.50 \$25.50 \$25.50 \$25.50 \$25.50 \$25.50 \$25.50 \$25.50 \$25.50 \$25.50 \$25.50 \$25.50 \$25.50 \$25.50 \$25.50 \$25.50 \$25.50 \$25.50 \$25.50 \$25.50 \$25.50 \$25.50 \$25.50 \$25.50 \$25.50 \$25.50 \$25.50 \$25.50 \$25.50 \$25.50 \$25.50 \$25.50 \$25.50 \$25.50 \$25.50 \$25.50 \$25.50 \$25.50 \$25.50 \$25.50 \$25.50 \$25.50 \$25.50 \$25.50 \$25.50 \$25.50 \$25.50 \$25.50 \$25.50 \$25.50 \$25.50 \$25.50 \$25.50 \$25.50 \$25.50 \$25.50 \$25.50 \$25.50 \$25.50 \$25.50 \$25.50 \$25.50 \$25.50 \$25.50 \$25.50 \$25.50 \$25.50 \$25.50 \$25.50 \$25.50 \$25.50 \$25.50 \$25.50 \$25.50 \$25.50 \$25.50 \$25.50 \$25.50 \$25.50 \$25.50 \$25.50 \$25.50 \$25.50 \$25.50 \$25.50 \$25.50 \$25.50 \$25.50 \$25.50 \$25.50 \$25.50 \$25.50 \$25.50 \$25.50 \$25.50 \$25.50 \$25.50 \$25.50 \$25.50 \$25.50 \$25.50 \$25.50 \$25.50 \$25.50 \$25.50 \$25.50 \$25.50 \$25.50 \$25.50 \$25.50 \$25.50 \$2
28 28 28 28 28 28 28 28 28 28 28 28 28 2
15, 246 15, 246 15, 246 15, 246 16, 246 17, 174 18, 246 19, 263 19,
25.5 25.5 25.5 25.5 25.5 25.5 25.5 25.5 25.5 25.5 25.5 25.5 25.5 25.5 25.5 25.5 25.5 25.5 25.5 25.5 25.5 25.5 25.5 25.5 25.5 25.5 25.5 25.5 25.5 25.5 25.5 25.5 25.5 25.5 25.5 25.5 25.5 25.5 25.5 25.5 25.5 25.5 25.5 25.5 25.5 25.5 25.5 25.5 25.5 25.5 25.5 25.5 25.5 25.5 25.5 25.5 25.5 25.5 25.5 25.5 25.5 25.5 25.5 25.5 25.5 25.5 25.5 25.5 25.5 25.5 25.5 25.5 25.5 25.5 25.5 25.5 25.5 25.5 25.5 25.5 25.5 25.5 25.5 25.5 25.5 25.5 25.5 25.5 25.5 25.5 25.5 25.5 25.5 25.5 25.5 25.5 25.5 25.5 25.5 25.5 25.5 25.5 25.5 25.5 25.5 25.5 25.5 25.5 25.5 25.5 25.5 25.5 25.5 25.5 25.5 25.5 25.5 25.5 25.5 25.5 25.5 25.5 25.5 25.5 25.5 25.5 25.5 25.5 25.5 25.5 25.5 25.5 25.5 25.5 25.5 25.5 25.5 25.5 25.5 25.5 25.5 25.5 25.5 25.5 25.5 25.5 25.5 25.5 25.5 25.5 25.5 25.5 25.5 25.5 25.5 25.5 25.5 25.5 25.5 25.5 25.5 25.5 25.5 25.5 25.5 25.5 25.5 25.5 25.5 25.5 25.5 25.5 25.5 25.5 25.5 25.5 25.5 25.5 25.5 25.5 25.5 25.5 25.5 25.5 25.5 25.5 25.5 25.5 25.5 25.5 25.5 25.5 25.5 25.5 25.5 25.5 25.5 25.5 25.5 25.5 25.5 25.5 25.5 25.5 25.5 25.5 25.5 25.5 25.5 25.5 25.5 25.5 25.5 25.5 25.5 25.5 25.5 25.5 25.5 25.5 25.5 25.5 25.5 25.5 25.5 25.5 25.5 25.5 25.5 25.5 25.5 25.5 25.5 25.5 25.5 25.5 25.5 25.5 25.5 25.5 25.5 25.5 25.5 25.5 25.5 25.5 25.5 25.5 25.5 25.5 25.5 25.5 25.5 25.5 25.5 25.5 25.5 25.5 25.5 25.5 25.5 25.5 25.5 25.5 25.5 25.5 25.5 25.5 25.5 25.5 25.5 25.5 25.5 25.5 25.5 25.5 25.5 25.5 25.5 25.5 25.5 25.5 25.5 25.5 25.5 25.5 25.5 25.5 25.5 25.5 25.5 25.5 25.5 25.5 25.5 25.5 25.5 25.5 25.5 25.5 25.5 25.5 25.5 25.5 25.5 25.5 25.5 25.5 25.5 25.5 25.5 25.5 25.5 25.5 25.5 25.5 25.5 25.5 25.5 25.5 25.5 25.5 25.5 25.5 25.5 25.5 25.5 25.5 25.5 25.5 25.5 25.5 25.5 25.5 25.5 25.5 25.5 25.5 25.5 25.5 25.5
601 1,080 93 1,080 93 1,080 93 2,50 83 1,173 94 1,173 95 1,173 96 1,173 96 1,173 96 1,173 96 1,174 97 1,175 97 1,176 98 1,176 98 1,
St. Pacome.  St. Pampbile.  St. Paul de Chester.  St. Paul lippe de Lapratrie.  St. Philippe de Lapratrie.  St. Pinne.  St. Pinne.  St. Pinne.  St. Prosper de Dorchester  St. Raphind.  St. Raphind.  St. Raphind.  St. Remi.  St. Remi.  St. Remi.  St. Remi.  St. Roch des Aulmies.  St. Roch des Aulmies.  St. Roch des Aulmies.  St. Roch de Richelieu  St. Roch de Aulmies.  St. Roch de Richelieu  St. Rose de Linna  St. Rose de Linna  St. Rose de Linna  St. Rose de Linna  St. Sanreur des Mon.  Lagnes.  Lagnes.  St. Roch de Richelieu  St. Sanreur des Mon.  Lagnes.  Lagnes.  St. Rose de Linna  St. Sanreur des Mon.  Lagnes.  St. Rose de Linna  St. Sanreur des Mon.  Lagnes.  St. Rose de Linna  St. Sanreur des Mon.  Lagnes.  St. Rose de Linna  St. Sanreur des Mon.  Lagnes.  St. Rose de Linna  St. Sanreur des Mon.  Lagnes.  St. Rose de Linna  St. Sanreur des Mon.  Lagnes.  St. Sanreur des Lauraska  St. Sanreur des Mon.  Lagnes.  St. Sanreur des Lauraska  St. Sanreur

APPENDIX C-Continued.

STATEMENT showing the Accounting Offices in operation, &c., in Quebec-Continued.

										:	9-1	0 1	ED۱	NΑ	RD	V	H.,	Α.	. 15	910
werds rds it, and	cts.	888								13 00	_				_	_	_		-	
Allow- ance towards Rent, Fuel and Light.	Æ.	কা কা ক		- 60 1		10		4				C1 (	m −				30 Y.C	~	i	- 83
Forward Allow- ance,	cts.	8 00		12.50	: :		: 8	3 :	:		:	11 00		8 00	0.75		8 S		_	12 S3
For	<i>6</i> 9		::		: :			:		38	:	_		0	:		0 0	:	0	
Salary.	& cts.	372 5 403 0					_			136 0		_		_		_	_			
		73	222	# 1G	21.25	27	7.	- 24	60.00	357	21 %	22.	0 9	82	تر ت ت	22	က္ဆ	21	23 5	<u> </u>
Compensation paid to Post-masters on P. N. L. business.	e cts.	67 0			-63	_						_	- 4		- 0	9	6	3 7		
Compensation paid to Post-masters on S. B. business.	cts.	0.70			16 32				:	7 55	:		:			29 04	06.9			1 61
	69	95.	: : ::::::::::::::::::::::::::::::::::	:::	:	<u> </u>		: :	:	 28 28 28	: :- :-	1 00	: :	::	: :	20	:	:		
Compensation paid to Post-masters on M. O. business.	& cts.	53 9 9								17 2										
		33.	S 77 7	1/2	18 F.	15 7 15 7	18:	2.13	13.5	22	5.2	115	<u>0. 10</u>	7.	<u>⊇ 10</u>	150	27.0	34	33	<u></u> ≈ ⊗
Total Amount of Postal Notes paid.	& cts.	260	176	27.9 27.9	813	658 658	211	47		366 366 366	_		-							
t of y asid.	cts.	13 80 15 71								8 8 9 4 9 4										
Total Amount of Money Orders paid	€€	5,643	નું છ <u>ા</u> ં જૂ છે. i	3,87	പ് ല്ല്	ei oo	4.5	1,928	67.5	9 9 9 9	4, -	, eo,	0, u	30	χ, Έ,	5,13	1,4 4,6	, T,	1,00	5,563 5,323
Number of Money Orders paid.		231	1561	162	554	115	8	64	7	145	288	88	139	19	87	223	130	38	83	366 196
	cts.	9 67								3. E 3. S 3. S 3. S										
Total Commission received from Public.	69	109				·														
l of rders I.	cts.	63 08 10 82								52 83 41 74										
Total Amount of Money Orders issued.	99	22,563 6,910							4,0		9, c	19,5	6,6	3,60	15,1	7,9	0,7	14,6 6,9	13,7	10,856 12,060
Number of Money Orders issued.		1,292								342		Ţ							<u>-</u> f,	
ostal ue.	cts.	699 18 809 79	224 09 378 91	186 90 543 84	82 45 70	279 60		193 26 193 26		238 238 25 25 25						396 56			919 30	1,249 10 669 51
Gross Postal Revenue.	6/9	<b>&amp; &amp;</b>	W 10	ù rọ	182 1.545	, r	- <del>-</del> -	# <del> </del>	# 6	5) C)	¢) ÷	- 4	10 e	: ea	ର ବ	1 60	9	2,0	\$	1,2
Name of Office,		St. Stanislas de Cham- plain	St. SylvereSt. Sylvester, East	Télesphore	Thècle Station Thérèse de Blainville	St. Timothee.	St. Tite des Caps	St. Ubaide. St. Urbain de Charlevoix	guay	St. UrsuleSt. Valérien	Vallier	Victor de Tring	Vincent de Paul	Zacharie	erin		Récollet	ne	Sayabec Station	Scott Junction,
Ман		St. Stanislas of plain	St. Sylvère.	St. Téles Ste. Thèc	Ste. Thèc	St. Timo	St. Tite	St. Urba	guay	St. Ursul St. Valéi	St. Vallie	St. Victo	St. Vince	St. Zache	St. Zépherin	Sandy Bay	Sault au Récollet.	Sayabec	Sayabec	Scotstown Scott Junction,

SESSIONAL PA	PER	No.	. 24																									
282838:			8:	<b>.</b> .	0	= 0	0	<b>-</b>	0	9 9	9 9	9	99	2 9	0	• 9	⊋ .	0	9	29	2 9	2 9	2 ⊆		9	2	9	
6 0 31 0 25 0 162 5 100 6 16 0		16 0 13 0		61 25																99								
::8888 .	: : :	::	<u>88</u>	88	:	: :	: 8	3 8	8	88	3 :	3	:	:8	8	38	38	:	9	11 .	3 3	38	88	3	:	8	38	
20 20 10 10 10			214				0.00										0 10									40	88 48 48 48 48 48	10
888888	:88	38	88	8 2	88	38	88	38	8	85	38	8	88	38	8	33	38	8	8	89	2 6	38	8	62	8	22	8	90
102 262 219 219 1,153 740 140	1600	160	160 51,778	150	185	153 143 143	394	183	10:0	9	125	896	0 10 0 10 0 10	470	69	21,00x	151 71.975	340	386	68	101	192	100	3,345	184	395	923 75 100	02,103
2311231	2 22	11	30	38	36	89	38 1	3 13	080	680	15	52	200	32	• 1	200	7 6	30	85	27	9 5	5 5	300	3	34	200	220	30
Ø44664	921	ಭ	25	ರ್ ೧		23 23	<b>C3</b>	೧೦	13	<b>⊣</b> ≎	4 10	co :	2110	÷ [~		, C.	4 6	Ω		ಣ	÷	7 7	19		7	5	<b>20</b> C	ۍ `
:::88:::	: : :	: :	10 47	: 3	:	: :	:	:	30	<u>x</u>	: ;	52	: ÷	2	- 1	9			18		6	:	:=	3	:	83	- G	5
		:::	10	. 20	:		:		Ξ			읩	:			21			32		20	:	:			23	900	00
1 4 8 1 8 9 5 1 1 1 1 1 1 1 1 1 1 1 1 1 1 1 1 1 1	84 52								-												-		_		13	8	300	ੁਰੂ
20 10 126 60 60 60	: E #	15	127	<u>~</u> €	· οο ι	15	£	9 07	38	€ 6 9	೦ ೧೦	62	ວເ	1 7		44	2 5	30	62	O F	77	# L	36	5	œ	22	00 H	CCI
<u> </u>	368	32	88		33	35	83	27	60	318	3 2	10	3	212	020	# 6	200	40	85	33	200	35	3 7	18	89	12	40	ρġ.
118 465 393 899 1,663 1,663	15,51 180 80	8 23 8 25	34 1,873	200	683	112	135	# 00 # 00	1,040	1,037	141	614	922	409	ಬ	107	1.646	150	543	105	010	64. 0.03	760	7.799	84	313	259	2,000
542324 : 5	86 -73 50																								90	27	25	07
3,715 6,022 11,334 12,303 114 114	4,271 4,271 336	2,469 696	829 35,715	623 3.595	989	9995 995	2,462	1,071	7,192	5,659	410	6,200	352	2,289		0,386	2,133	1,506	5,610	489	2,099	1 910	3,000	114,499	1,322	6,943	1,923	30,3UL
: :	040	<u> </u>	တ က	-110	01,	1.0	က္ခ	20 02		27.0	210	00	20 a	0.10		112	-1-	- 10	2	62 7	<del>-</del> -	7 =	- 1	- 00	1-	<b>C3</b>	G1 0	ر بر
221 222 881 688 688 7	284 284 76	2 4	6 1,95	რ დ	101	ಸನ	180	ವೆ ಕಣ	32	0 <del>,</del> 0	5 ==	516	ñ	110	0	80	0 6	L-	28	65 5	CT F	1 4	2.6	5,64	, ,	31	133	2,00
8 : 87888 8 8 8 8 8 8 8 8 8 8 8 8 8 8 8	383	614	98	36.	22	3 2	35	# 12 20 00 10 10 10 10 10 10 10 10 10 10 10 10 10 1	25	830	36	28	55.5	21	53	20.5	77	21	44	£ 6	0 0	77 6	2 00	300	96	10	101	70
244 244 30 30 30 30 30 30 30 30 30 30 30 30 30	3 € \$	30	243	66	38	36 36	52	25	7.4	50 40 40 40		8	∞ <u>ξ</u>	142	4	99	2 5 5 5 5 5 5 5 5 5 5 5 5 5 5 5 5 5 5 5	64	101	83	3 ;	11	18	286	16	42	220	217
3821286 : 8	35.2	52 85	92	20 00	91	£ 69	2 120	16	133	96	165	31	9 6	3 63	16	2 2	3 2	20	07	86.6	7 6	25	1 5	16	21	34	80	77
6,667 4,719 14,910 40,221 17,432 858	6,258 6,258	345 538	394	150	111	537 035	504	34	099	751	337	869	213	29	112	100	13 S	074	922	#1	001	120	200	294	361	829	217	660
6.4.4.0.1.1 6.4.4.0.1.1	13,	6,	47,	2,1,	က် (	က်တ	Ġ,	9	15,0	F- 0	5,00	12,	., .	3,4		9;	- - - - - - - - - - - - - - - - - - -	133	18,	10, f	CT C	พิต	5 6	4	ဲက	· &	4,6	99,
2222 8022 343 345 345 345 345 345	# 33 g	888	25 88 88 88	30	61	91.	60	2 5	33	94	3 22	3	£ 5	99	50	2 9	99	7	98	000	0.5	075	+ 00 + 00 + 00 + 00 + 00 + 00 + 00 + 00	202	2	72	00 c	j ;
6, ±, ; ;	1,275	ಣ	2,6	1.0	, ,	- c	ဘ	C	100	1,1	3	1,4	10	1.1	. ,	1,0	5.7	ĺ	1,4	द्य	۰	<b>→</b> →	i o¢	9,69	,1	7	0	0,0
93 93 93 78 78 93 93 93 93		28	300	82.3		36	575 46			38			88	3 8	91		2 2		77	53	7 0	3 5	7 00	16		65	31	Ò,
161 550 495 495 1,678 732,206 706,706	2,764 2,735 2,735	249 193	5,320 5,320	525 870	317	75.5 76.7 76.7	575	263	795	1,361	254	2,616	480 085	688	136	2,719	3.625	737	751	127	200	977	172	12,039	269	736	412	0, 041,6
Seven Islands. Shawbridge. Shawenegan Shawenegan Falls. Shawville. Ashawville. Sherbrooke. Sherbrooke.	Fast Sherbrooke	Sherrington.	Smith's Mills.	South Bolton	South Quebec.	South Koxton	Stanbridge East	Standon Standon	Stanfold	Stanstead	Stratford Centre	Sutton	Sutton Junction	Tadousac	dTaillon	Terrebonne	Thetford Mines	Thetford Mines West	Thurso	Tikuape	Imgwick.	Tremotaly Transform	Trois Pistoles	Trois Rivières	Ulverton	Upton	Valcourt	valleyheid

a Accounting from October 1, 1908. b Including commission on box rents. c Salary, &c., entered in Auditor General's Report. d Accounting from March 1, 1909.

9-10 EDWARD VII., A. 1910

APPENDIX C-Continued.

STATEMENT showing the Accounting Offices in operation, &c., in Quebec-Concluded.

	9-10 EDWARD VII., A. 19	91
Allowance towards Rent, Fuel and Light.	8 cts. 31 0	
Forward Allow- ance.	\$ cts. 56 00 56 00 18 00 19 00 10 00 10 00 10 00 10 00 10 00 00 00 00 00 00 00 00 00 00 00 00 00 00 00 00 00 00 00 00 00 00 00 00 00 00 00 00 00 00 00 00 00 00 00 00 00 00 00 00 00 00 00 00 00 00 00 00 00 00 00 00 00 00 00 00 00 00 00 00 00 00 00 00 00 00 00 00 00 00 00 00 00 00 00 00 00 00 00 00 00 00 00 00 00 00 00 00 00 00 00 00 00 00 00 00 00 00 00 00 00 00 00 00 00 00 00 00 00 00 00 00 00 00 00 00 00 00 00 00 00 00 00 00 00 00 00 00 00 00 00 00 00 00 00 00 00 00 00 00 00 00 00 00 00 00 00 00 00 00 00 00 00 00 00 00 00 00 00 00 00 00 00 00 00 00 00 00 00 00 00 00 00 00 00 00 00 00 00 00 00 00 00 00 00 00 00 00 00 00 00 00 00 00 00 00 00 00 00 00 00 00 00 00 00 00 00 00 00 00 00 00 00 00 00 00 00 00 00 00 00 00 00 00 00 00 00 00 00 00 00 00 00 00 00 00 00 00 00 00 00 00 00 00 00 00 00 00 00 00 00 00 00 00 00 00 00 00 00 00 00 00 00 00 00 00 00 00 00 00 00 00 00 00 00 00 00 00 00 00 00 00 00 00 00 00 00 00 00 00 00 00 00 00 00 00 00 00 00 00 00 00 00 00 00 00 00 00 00 00 00 00 00 00 00 00 00 00 00 00 00 00 00 00 00 00 00 00 00 00 00 00 00 00 00 00 00 00 00 00 00 00 00 00 00 00 00 00 00 00 00 00 00 00 00 00 00 00 00 00 00 00 00 00 00 00 00 00 00 00 00 00 00 00 00 00 00 00 00 00 00 00 00 00 00 00 00 00 00 00 00 00 00 00 00 00 00 00 00 00 00 00 00 00 00 00 00 00 00 00 00 00 00 00 00 00 00 00 00 00 00 00 00 00 00 00 00 00 00 00 00 00 00 00 00 00 00 00 00 00 00 00 00 00 00 00 00 00 00 00 00 00 00 00 00 00 00 00 00 00 00 00 00 00 00 00 00 00 00 00 00 00 00 00 00 00 00 00 00 00 00 00 00 00 00 00 00 00 00 00 00 00 00 00 00 00 00 00 00 00 00 00 00 00 00 00 00 00 00 00 00 00 00 00 00 00 00 00 00 00 00 00 00 00 00 00 00 00 00 00 00 00 00 00 00 00 00 00 00 00 00 00 00 00 00 00 00 00 00 00 00 00 00 00 00 00 00 00 00 00 00 00 00 00 00 00 00 00 00 00 00 00 00 00 00 00 00 00 00 00 00 00 00 00 00 00 00 00 00 00 00 00 00 00 00 00 00 00 00 00 00 00 00 00 00 00 00 00 00 00 00 00 00 00 00 00 00 00 00 00 00 00 00 00 00 00 00 00 00 00 00 00 00 00 00 00 00 00 00 00 00 00 00 00 00 00 00 00 00 00 00 00 00 00 00 00 00 00 00 00 00 00 00	
Salary.	\$ cts.  264 00 228 00 228 00 228 00 228 00 210 00 119 00 119 00 164 00 164 00 164 00 179 00 226 00 170 00 123 00 224 00 224 00 224 00 224 00 224 00 224 00 225 00 224 00 225 00 225 00 225 00 225 00 225 00 225 00 225 00 225 00 225 00 225 00 225 00 225 00 225 00 225 00 225 00 225 00 225 00 225 00 225 00 225 00 225 00 225 00 225 00 225 00 225 00 225 00 225 00 225 00 225 00 225 00 225 00 225 00 225 00 225 00 225 00 225 00 225 00 225 00 225 00 225 00 225 00 225 00 225 00 225 00 225 00 225 00 225 00 225 00 225 00 225 00 225 00 225 00 225 00 225 00 225 00 225 00 225 00 225 00 225 00 225 00 225 00 225 00 225 00 225 00 225 00 225 00 225 00 225 00 225 00 225 00 225 00 225 00 225 00 225 00 225 00 225 00 225 00 225 00 225 00 225 00 225 00 225 00 225 00 225 00 225 00 225 00 225 00 225 00 225 00 225 00 225 00 225 00 225 00 225 00 225 00 225 00 225 00 225 00 225 00 225 00 225 00 225 00 225 00 225 00 225 00 225 00 225 00 225 00 225 00 225 00 225 00 225 00 225 00 225 00 225 00 225 00 225 00 225 00 225 00 225 00 225 00 225 00 225 00 225 00 225 00 225 00 225 00 225 00 225 00 225 00 225 00 225 00 225 00 225 00 225 00 225 00 225 00 225 00 225 00 225 00 225 00 225 00 225 00 225 00 225 00 225 00 225 00 225 00 225 00 225 00 225 00 225 00 225 00 225 00 225 00 225 00 225 00 225 00 225 00 225 00 225 00 225 00 225 00 225 00 225 00 225 00 225 00 225 00 225 00 225 00 225 00 225 00 225 00 225 00 225 00 225 00 225 00 225 00 225 00 225 00 225 00 225 00 225 00 225 00 225 00 225 00 225 00 225 00 225 00 225 00 225 00 225 00 225 00 225 00 225 00 225 00 225 00 225 00 225 00 225 00 225 00 225 00 225 00 225 00 225 00 225 00 225 00 225 00 225 00 225 00 225 00 225 00 225 00 225 00 225 00 225 00 225 00 225 00 225 00 225 00 225 00 225 00 225 00 225 00 225 00 225 00 225 00 225 00 225 00 225 00 225 00 225 00 225 00 225 00 225 00 225 00 225 00 225 00 225 00 225 00 225 00 225 00 225 00 225 00 225 00 225 00 225 00 225 00 225 00 225 00 225 00 225 00 225 00 225 00 225 00 225 00 225 00 225 00 225 00 225 00 225 00 225 00 225 00 225 00 225 00 225 00 225 00 225 00 2	
Compensation paid to Post-masters on P.N. business.	8 1 82 7 8444 888 875 284 844 841 85 85 85 85 85 85 85 85 85 85 85 85 85	
Compensation paid to Post-masters on S. B. business.	\$ cts. 27 53 27 53 12 89 6 67 3 47 11 81	
Compensation paid to Post-masters on M. O. business.	8 cts. 1115278888888888888888888888888888888888	
Total Amount of Postal Notes paid.	\$ cts.  \$ cts.  183 60 142 988 241 93 142 988 184 524 185 16 198 16 198 16 198 16 198 16 198 16 198 16 198 16 198 16 198 16 198 16 198 16 198 16 198 16 198 16 198 16 198 16 198 16 198 16 198 16 198 16 198 16 198 16 198 16 198 16 198 16 198 16 198 16 198 16 198 16 198 16 198 16 198 16 198 16 198 16 198 16 198 16 198 16 198 16 198 16 198 16 198 16 198 16 198 16 198 16 198 16 198 188 188 188 188 188 188 188 188 188	
Total Amount of Money Orders paid.	\$ cts. \$ cts. \$ 5,607 05 \$2,816.31 \$3,333.734 \$3,333.734 \$3,333.734 \$3,333.734 \$3,333.734 \$3,333.734 \$3,933.137 \$3,933.137 \$3,933.137 \$3,933.137 \$3,033.137 \$3,033.237 \$3,033.237 \$3,033.237 \$3,033.237 \$3,033.237 \$3,033.237 \$3,033.237 \$3,033.237 \$3,033.237 \$3,033.237 \$3,033.237 \$3,033.237 \$3,033.237 \$3,033.237 \$3,033.237 \$3,033.237 \$3,033.237 \$3,033.237 \$3,033.237 \$3,033.237 \$3,033.237 \$3,033.237 \$3,033.237 \$3,033.237 \$3,033.237 \$3,033.237 \$3,033.237 \$3,033.237 \$3,033.237 \$3,033.237 \$3,033.237 \$3,033.237 \$3,033.237 \$3,033.237 \$3,033.237 \$3,033.237 \$3,033.237 \$3,033.237 \$3,033.237 \$3,033.237 \$3,033.237 \$3,033.237 \$3,033.237 \$3,033.237 \$3,033.237 \$3,033.237 \$3,033.237 \$3,033.237 \$3,033.237 \$3,033.237 \$3,033.237 \$3,033.237 \$3,033.237 \$3,033.237 \$3,033.237 \$3,033.237 \$3,033.237 \$3,033.237 \$3,033.237 \$3,033.237 \$3,033.237 \$3,033.237 \$3,033.237 \$3,033.237 \$3,033.237 \$3,033.237 \$3,033.237 \$3,033.237 \$3,033.237 \$3,033.237 \$3,033.237 \$3,033.237 \$3,033.237 \$3,033.237 \$3,033.237 \$3,033.237 \$3,033.237 \$3,033.237 \$3,033.237 \$3,033.237 \$3,033.237 \$3,033.237 \$3,033.237 \$3,033.237 \$3,033.237 \$3,033.237 \$3,033.237 \$3,033.237 \$3,033.237 \$3,033.237 \$3,033.237 \$3,033.237 \$3,033.237 \$3,033.237 \$3,033.237 \$3,033.237 \$3,033.237 \$3,033.237 \$3,033.237 \$3,033.237 \$3,033.237 \$3,033.237 \$3,033.237 \$3,033.237 \$3,033.237 \$3,033.237 \$3,033.237 \$3,033.237 \$3,033.237 \$3,033.237 \$3,033.237 \$3,033.237 \$3,033.237 \$3,033.237 \$3,033.237 \$3,033.237 \$3,033.237 \$3,033.237 \$3,033.237 \$3,033.237 \$3,033.237 \$3,033.237 \$3,033.237 \$3,033.237 \$3,033.237 \$3,033.237 \$3,033.237 \$3,033.237 \$3,033.237 \$3,033.237 \$3,033.237 \$3,033.237 \$3,033.237 \$3,033.237 \$3,033.237 \$3,033.237 \$3,033.237 \$3,033.237 \$3,033.237 \$3,033.237 \$3,033.237 \$3,033.237 \$3,033.237 \$3,033.237 \$3,033.237 \$3,033.237 \$3,033.237 \$3,033.237 \$3,033.237 \$3,033.237 \$3,033.237 \$3,033.237 \$3,033.237 \$3,033.237 \$3,033.237 \$3,033.237 \$3,033.237 \$3,033.237 \$3,033.237 \$3,033.237 \$3,033.237 \$3,033.237 \$3,033.237 \$3,033.237 \$3,033.237 \$3,033.237 \$3,033.237 \$3,033.237 \$3,033.237 \$3,033.237 \$3,033.237 \$3,033.23	
Number of Money Orders paid.	252 2472 2472 2472 266 266 266 267 27 27 27 27 27 27 27 27 27 27 27 27 27	
Total Commission received from Public.	8 cts. 72 52 52 54 54 52 55 55 55 55 55 55 55 55 55 55 55 55	
Total Amount of Money Orders issued.	8 cts. 16,940 57 8,064 38 8,064 38 8,064 38 11,738 70 11,738 117 11,738 117 11,738 118 11,738 118 11,738 118 11,738 118 11,738 118 11,738 118 11,738 118 11,738 118 11,738 118 11,738 118 11,738 118 11,738 118 11,738 118 11,738 118 11,738 118 11,738 118 11,738 118 11,738 118 11,738 118 11,738 118 11,738 118 11,738 118 11,738 118 11,738 118 11,738 118 11,738 118 11,738 118 11,738 118 11,738 118 11,738 118 11,738 118 11,738 118 11,738 118 11,738 118 11,738 118 11,738 118 11,738 118 11,738 118 11,738 118 11,738 118 11,738 118 11,738 118 11,738 118 11,738 118 11,738 118 11,738 118 11,738 118 11,738 118 11,738 118 11,738 118 11,738 118 11,738 118 11,738 118 11,738 118 11,738 118 11,738 118 11,738 118 11,738 118 11,738 118 11,738 118 11,738 118 11,738 118 11,738 118 11,738 118 11,738 118 11,738 118 11,738 118 11,738 118 11,738 118 11,738 118 11,738 118 11,738 118 11,738 118 11,738 118 11,738 118 11,738 118 11,738 118 11,738 118 11,738 118 11,738 118 11,738 118 11,738 118 11,738 118 11,738 118 11,738 118 11,738 118 11,738 118 11,738 118 11,738 118 11,738 118 11,738 118 11,738 118 11,738 118 11,738 118 11,738 118 11,738 118 11,738 118 11,738 118 11,738 118 11,738 118 11,738 118 11,738 118 11,738 118 11,738 118 11,738 118 11,738 118 11,738 118 11,738 118 11,738 118 11,738 118 11,738 118 11,738 118 11,738 118 11,738 118 11,738 118 11,738 118 11,738 118 11,738 118 11,738 118 11,738 118 11,738 118 11,738 118 11,738 118 11,738 118 11,738 118 11,738 118 11,738 118 11,738 118 11,738 118 11,738 118 11,738 118 11,738 118 11,738 118 11,738 118 11,738 118 11,738 118 11,738 118 11,738 118 11,738 118 11,738 118 11,738 118 11,738 118 11,738 118 11,738 118 11,738 118 11,738 118 11,738 118 11,738 118 11,738 118 11,738 118 11,738 118 11,738 118 11,738 118 11,738 118 11,738 118 11,738 118 11,738 118 11,738 118 11,738 118 11,738 118 11,738 118 11,738 118 11,738 118 11,738 118 11,738 118 11,738 118 11,738 118 11,738 118 11,738 118 11,738 118 11,738 118 11,738 118 11,738 118 11,738 118 11,738 118 11,738 118 11,738 118 11,738 118 11,738 118 1	
Number of Money Orders issued.	642 2,270 3,333 1,2823 1,2833 1,274 1,197 1,1101 1,1101 1,1101 1,1101 1,1101 1,1101 1,1101 1,1101 1,1101 1,1101 1,1101 1,1101 1,1101 1,1101 1,1101 1,1101 1,1101 1,1101 1,1101 1,1101 1,1101 1,1101 1,1101 1,1101 1,1101 1,1101 1,1101 1,1101 1,1101 1,1101 1,1101 1,1101 1,1101 1,1101 1,1101 1,1101 1,1101 1,1101 1,1101 1,1101 1,1101 1,1101 1,1101 1,1101 1,1101 1,1101 1,1101 1,1101 1,1101 1,1101 1,1101 1,1101 1,1101 1,1101 1,1101 1,1101 1,1101 1,1101 1,1101 1,1101 1,1101 1,1101 1,1101 1,1101 1,1101 1,1101 1,1101 1,1101 1,1101 1,1101 1,1101 1,1101 1,1101 1,1101 1,1101 1,1101 1,1101 1,1101 1,1101 1,1101 1,1101 1,1101 1,1101 1,1101 1,1101 1,1101 1,1101 1,1101 1,1101 1,1101 1,1101 1,1101 1,1101 1,1101 1,1101 1,1101 1,1101 1,1101 1,1101 1,1101 1,1101 1,1101 1,1101 1,1101 1,1101 1,1101 1,1101 1,1101 1,1101 1,1101 1,1101 1,1101 1,1101 1,1101 1,1101 1,1101 1,1101 1,1101 1,1101 1,1101 1,1101 1,1101 1,1101 1,1101 1,1101 1,1101 1,1101 1,1101 1,1101 1,1101 1,1101 1,1101 1,1101 1,1101 1,1101 1,1101 1,1101 1,1101 1,1101 1,1101 1,1101 1,1101 1,1101 1,1101 1,1101 1,1101 1,1101 1,1101 1,1101 1,1101 1,1101 1,1101 1,1101 1,1101 1,1101 1,1101 1,1101 1,1101 1,1101 1,1101 1,1101 1,1101 1,1101 1,1101 1,1101 1,1101 1,1101 1,1101 1,1101 1,1101 1,1101 1,1101 1,1101 1,1101 1,1101 1,1101 1,1101 1,1101 1,1101 1,1101 1,1101 1,1101 1,1101 1,1101 1,1101 1,1101 1,1101 1,1101 1,1101 1,1101 1,1101 1,1101 1,1101 1,1101 1,1101 1,1101 1,1101 1,1101 1,1101 1,1101 1,1101 1,1101 1,1011 1,1011 1,1011 1,1011 1,1011 1,1011 1,1011 1,1011 1,1011 1,1011 1,1011 1,1011 1,1011 1,1011 1,1011 1,1011 1,1011 1,1011 1,1011 1,1011 1,1011 1,1011 1,1011 1,1011 1,1011 1,1011 1,1011 1,1011 1,1011 1,1011 1,1011 1,1011 1,1011 1,1011 1,1011 1,1011 1,1011 1,1011 1,1011 1,1011 1,1011 1,1011 1,1011 1,1011 1,1011 1,1011 1,1011 1,101	-
Gross Postal Revenue.	\$ cts.  \$ cts.  487 84 450 84 450 84 450 88 2015 203 26 2015 203 26 2015 203 26 2015 203 26 2016 203 2016 203 2016 203 2016 203 2016 203 2016 203 2016 203 2016 203 2016 203 2016 203 2016 203 2017 203 2017 203 2017 203 2017 203 2017 203 2017 203 2017 203 2017 203 2017 203 2017 203 2017 203 2017 203 2017 203 2017 203 2017 203 2017 203 2017 203 2017 203 2017 203 2017 203 2017 203 2017 203 2017 203 2017 203 2017 203 2017 203 2017 203 2017 203 2017 203 2017 203 2017 203 2017 203 2017 203 2017 203 2017 203 2017 203 2017 203 2017 203 2017 203 2017 203 2017 203 2017 203 2017 203 2017 203 2017 203 2017 203 2017 203 2017 203 2017 203 2017 203 2017 203 2017 203 2017 203 2017 203 2017 203 2017 203 2017 203 2017 203 2017 203 2017 203 2017 203 2017 203 2017 203 2017 203 2017 203 2017 203 2017 203 2017 203 2017 203 2017 203 2017 203 2017 203 2017 203 2017 203 2017 203 2017 203 2017 203 2017 203 2017 203 2017 203 2017 203 2017 203 2017 203 2017 203 2017 203 2017 203 2017 203 2017 203 2017 203 2017 203 2017 203 2017 203 2017 203 2017 203 2017 203 2017 203 2017 203 2017 203 2017 203 2017 203 2017 203 2017 203 2017 203 2017 203 2017 203 2017 203 2017 203 2017 203 2017 203 2017 203 2017 203 2017 203 2017 203 2017 203 2017 203 2017 203 2017 203 2017 203 2017 203 2017 203 2017 203 2017 203 2017 203 2017 203 2017 203 2017 203 2017 203 2017 203 2017 203 2017 203 2017 203 2017 203 2017 203 2017 203 2017 203 2017 203 2017 203 2017 203 2017 203 2017 203 2017 203 2017 203 2017 203 2017 203 2017 203 2017 203 2017 203 2017 203 2017 203 2017 203 2017 203 2017 203 2017 203 2017 203 2017 203 2017 203 2017 203 2017 203 2017 203 2017 203 2017 203 2017 203 2017 203 2017 203 2017 203 2017 203 2017 203 2017 203 2017 203 2017 203 2017 203 2017 203 2017 203 2017 203 2017 203 2017 203 2017 203 2017 203 2017 203 2017 203 2017 203 2017 203 2017 203 2017 203 2017 203 2017 203 2017 203 2017 203 2017 203 2017 203 2017 203 2017 203 2017 203 2017 203 2017 203 2017 203 2017 203 2017 203 2017 203 2017 203 2017 203 2017 203 2017 203 2017 203 2017 203 2017 203 2	
Name of Office.	Varennes.  Vaudreuil Verchers. Verchers. Verchoriaville Victoriaville Village des Auhates Village Richelieu Villa Marie. Ville St. Pierre Wakefield Waterielle Waterfolle Waterville West Brome West Brown West Broughton Workton  Wolfstown Wolfstown Wolfstown Wolfstown Wolfstown Wolfstown Wolfstown Wolfstown Wolfstown Wolfstown Wolfstown Wolfstown Wolfstown Wolfstown Wolfstown Wolfstown Wolfstown Wolfstown Wolfstown Wolfstown Wolfstown Wolfstown Wolfstown Wolfstown Wolfstown Wolfstown Wolfstown Wolfstown Wolfstown Wolfstown Wolfstown Wolfstown Wolfstown Wolfstown Wolfstown Wolfstown Wolfstown Wolfstown Wolfstown Wolfstown Wolfstown Wolfstown Wolfstown Wolfstown Wolfstown Wolfstown Wolfstown Wolfstown Wolfstown Wolfstown Wolfstown Wolfstown Wolfstown Wolfstown Wolfstown Wolfstown Wolfstown Wolfstown Wolfstown Wolfstown Wolfstown Wolfstown Wolfstown Wolfstown Wolfstown Wolfstown Wolfstown Wolfstown Wolfstown Wolfstown Wolfstown Wolfstown Wolfstown Wolfstown Wolfstown Wolfstown Wolfstown Wolfstown Wolfstown Wolfstown Wolfstown Wolfstown Wolfstown Wolfstown Wolfstown Wolfstown Wolfstown Wolfstown Wolfstown Wolfstown Wolfstown Wolfstown Wolfstown Wolfstown Wolfstown Wolfstown Wolfstown Wolfstown Wolfstown Wolfstown Wolfstown Wolfstown Wolfstown Wolfstown Wolfstown Wolfstown Wolfstown Wolfstown Wolfstown Wolfstown Wolfstown Wolfstown Wolfstown Wolfstown Wolfstown Wolfstown Wolfstown Wolfstown Wolfstown Wolfstown Wolfstown Wolfstown Wolfstown Wolfstown Wolfstown Wolfstown Wolfstown Wolfstown Wolfstown Wolfstown Wolfstown Wolfstown Wolfstown Wolfstown Wolfstown Wolfstown Wolfstown Wolfstown Wolfstown Wolfstown Wolfstown Wolfstown Wolfstown Wolfstown Wolfstown Wolfstown Wolfstown Wolfstown Wolfstown Wolfstown Wolfstown	

SESSI	ONAL
:	16 641,809 9,758,107 35 57,567 32 550,731 8,625,661 15 886,350 33 22,675 03 4,820 95 4,173 90 323325 07 15,362 93 25,158 25
	55
	35,1
<del>- :</del>	180
	35
	5,36
:	1 1
	2 0.
:	332
:	35
:	8
:	173
:	4,
:	0 95
	320
:	4,8
	8
	2
	2,67
:	25
	0 9
	35
	88(
	15
	361
	35,6
	8,65
	,73
	550
	<u>C1</u>
	22
	7,56
- :	52
	38
	107
	758,
	9,7
	8
-	1,8(
	64
	16
1,722	7.5
1,7	7,0
	1,80
0=	
LESS—Value of postage stamps affixed to postal notes.	otals
od c	
٠ <del>٩</del> ٢	
ie 6 fixe	als,
alu	Tot
mps.	
KSS stal	
7	,

a Accounting from Oct. 1, 1908. b Including commission on box rents.

# PROVINCE OF NOVA SCOTIA

and paid, and the amount of Commission thereon; the value of Postal Notes paid; and the Compensation, Salary and Allowances STATEMENT showing the Accounting Offices in operation, the Gross Postal Revenue, the number and amount of Money Orders issued paid to the Postmaster at each Office respectively, during the year ended March 31, 1909.

										9	-10	0	ΞD	W	ΑF	lD	٧	11	.,	Α.	19	910
Allow- ance towards Rent, Fuel and Light.	\$ cts.	38 00	:	19.00	36 00	13 8							98									
		28	91	:	<u>:</u>	: %	2	9 9	2 9	<u>:</u>	0	9	:8	-	3		<b>©</b>	⊋ 9	2 3	38	2	<u></u>
Forward Allow- ance,	ets.	192 0								10 01			9 05		5 (		_	_	-	S =		07
· y.	cts.				#8																	
Salary	90	55	61	: :	6546 903																	
pen- lon I to st- ters ters ress.	ets.	22 46	4 59	5 37 37	1 93	1 08	1 91	3	9	300			000			3 63	2 77	33 7	90 9	_ 020	000	11:
Compensation paid to Post- masters on P.N.	65		,														_					
Compensation paid to Post-masters on S.B. business	cts.	4 to							2 2			:	:	:	11 37	. :	:		11 SI	:	:	
	isfo							:			: :	:	:	:	:		:	:		:	:	:::
Compensation paid to Post-masters on M. O. business.	cts.	45 96 35 98	80	20 00 20 00 20 00	56 37	38	20 14	5 75	99 11 8 11 8	3 T 3 T	4:4	25 25 25	70.7	20 8 20 8	: E	S 75	75 25	18 19	4 81	7 6	2 7	18 57
Cour sate paid Po Po I Po I Po I Po I Po I Po I Po I	99																					
Total Amount of Postal Notes paid.	cts.	35 45			470 26																	
Amc O Pos No Pos Pos	€9	7 398																				
of y aid.	cts.	8 72 50 5																				
Total Amount of Money Orders paid.	€₽	5,358	13,83	67,71	15,86	£ 5	در 9	1-	5,90	2 2 2 3 3 5 5 5 5 5 5 7	6.45	,85 ,83	97	2,4		2.07	12,02	1,78	두 연	17	3. 3	1. 1. 1. 1. 1. 1. 1. 1. 1. 1. 1. 1. 1. 1
An																						
Number of Money Orders paid.		278	1,019	3,160 37	777	8 2	106	£	305	507	388	416	313	2 3	170	Ξ	78.	148	Š	10	5	E E
	1 2	87 63	-	GI 16	10 1			_	23.6	0 -	- 1		0:	20 00	210		103		<u>~</u>	OO 1	0	<del>20 20</del>
Total Commission sion received from Public.	cts.	72 4	57.5	31 6 6	803	7 S	2 66	10 9	108 7	5 62 5 62	1 23	0 9	oc 3	23 m m	 	27	07 6	26 4	126 4	6	14 7	2 2 2
Con Con Free Pro	99	57.50				_																
of of of order of d.	cts.	17.00 20.00	11	998	156 156 156 156 156 156 156 156 156 156	5 6 7 7	: 36 : 36 : 4	51 23	22 22	91 8 81 8 81 8	15	92	9 0	子员	27	10	99	49 1	37 6	81 80	_ 681 681	80 CS 80 CS 80 CS
Total Amount of MoneyOrders issued.	90	14,0	18	200	20,0	≎ <b>-</b>	100	ัรร์	21,4	13,0	10.5	, ∞	7,	<del>-</del> -	- 6	or.	18.	33,	53,7	;;	:1,	1,585
	1	21.9	3 = 7	9.7	. 55	20 00	21-	23	13.	-1 œ	- 77	21	2	Τŝ	2 93	=	1 199	G,	11	2	22	<u> </u>
Number of Money Orders issued.		985			1,46	0.1	7	13	1,40	1,19	1 6	22	G.	31	7.	51	1.65	<del>.</del>	1,73	10	÷1,	28
	cts.	213	3,302 31	0 53		20 or				388	2 2		125 01	S 03	3 6	24			1 81		53	0.088
Gross Postal Revenue.	\$ P	608	, 80 , 80 , 80 , 80	4,470	974	10.58	360	213	1,150	1,687	999	089	53	233	1 5	145	1.794	611	2,001	158	510	21.00 80.00
Gro																						
		•	: :	:	: :	:	:			:	:		:		:	:				:	:	:
ffice.		our	-		: .	•		100		:	:	43.0'E	0 :	:	:		. (24)					
o Jo		Harb	Rova	91		:		Stati		-	COOK	Pass	d	ner		:	. (D):			'Or.	:	
Name of Office.		ate	oolis.	onish	at	· · · · · ·		port	ford.	ock.	V S ISI	orton	nsfiel	Cor	n	144	River	rd	ck.	ras d	OWIL	ford ton.
4		Advocate Harbour	Annapolis Royal	Antigonishe	Arichat	Ashby	Authorn	Avonport Station.	Aylesford	Baddeck	Salley's Brook	Barrington Passage	Barronsfield	Barss' Corner.	Sarton	Bayfield	Bear River (Dielay)	Bedford	3erwick	Big Bras d'Or.	Bill Town	Blandford
•		4	4 4	-4	4 -4	4	4		-4				-			, ,-	_		_	,	,	

a Non-Accounting from July 1, 1908. b Accounting from June 1, 1908.

STATEMENT showing the Accounting Offices in operation, &c., in Nova Scotia—Continued.

											9-	10	ED	WA	٩R	D '	۷II.	, A	1910
w. be rds, nt, and	cts.	888																: :	: :
Allow- ance towards, Rent, Fuel and Light.	69	EE 4		aa	22	200		7	ο ·	6	5	, co	- ā	গ্ৰ –	٠,	⊋ 4	(60)		
	cts.	:88			:8									38			38	٠.	
Forward Allow- ance.	69	11.2	8.48	9 8			∞ °C	:	7 7	68	S en 2	8	G	54.5	• 0	135	154		
<u> </u>	cts.	888	88	20	88	<u></u> ලිලි	88	388	38	3. S.	888	38	88	38	8	38	88	3 :	00
Salary	89	174 129 394	143	184 162	168 209	175 231	6.8 6.8	172	₹ 13 13 13 13 13 13 13 13 13 13 13 13 13	145 9.389	52	₹ ₹	94	35	96	431 398	287	0.039	190
on lto str.	cts.	2 76 0 62 0 01											1 03						5 73
Compensation paid to Post-masters on P. N. business.	60							:							_			:	6665
Compensation paid to Post-masters on S. B. business.	cts.	1 25								20.00						7.0			
Compen sation paid to Post- masters on S. B	66	:	:::	::	: :	: :	:	: :	: :	:	:	:		: :	:	:	:	: :	:::
on to streets	cts.	50 93																	4 08
Compensation paid to Post-masters on M. O. business.	60	20 38 38		01-		_ 4	,	٠,	-	1 %	3 1	ಞ	—	51		ದಾ ೮	. —	σ :	
12	cts.	52.52																	31
Total Amount of Postal Notes paid.	66	142 205 190						:					919						56,657
of nid.	ots.	1 19																	96
Total Amount of Money Orders paid	es.	3,471	5,63 2,86	3,217	2,44 18	1,72	2,28	1,1,1	85 83 84 83	20,02	1,45	8,00 20,00 20,00	1,78	1,11 92	1,11	6,00	1,29	6,20 	359,037
Total Amount of Money Orders paid.										٠	4							- : -	88 . :
4	İ	209 64 941	153	193	135	98 8	35	2-3	3 8	85	105	274	116	81	96	294	200	935	57,431
Number of Money Orders paid.										-	Ť.								57.
	cts.	6 67 8 19																	5 33
Total Commission received from Public.	lf _e 2	288	- 80 -	ର ପ	ක හර	ଷ୍ଟ	; <del>; ;</del> ;	š ~ (	ক ~	က်င့်	3 =	÷ ف	4 ers -	<del>-</del>	-	4, r	. es	7	1,155
of Jers	cts.	40.00																	5 61
Total Amount of loneyOrde issued.	•	5,181 4,417 16,263	4,790 2,730 3,722	5,877	6,331	3,847	4,463	132	3,086 $2,121$	7,843	2,767	2,686	8,107	9,418 3,840	19,72	8.128	6,425	8,420	8,851
Total Amount of Money Orders issued.			4				i ' -				,	=				7	-	on .	168,
h > m .		346	368	516	375	280	161	300	833	<u> </u>	566	849	351	537 226	206	744	363	852	102
Number of Money Orders issued.					-	î				Q	, , ,					•		1,	12,
	cts.	04 99					6.0						0.5	20 68	53		38		
ross Pos	60	286	336	335	333	307	168	301	139	247	104	520	184	185	184	877	305	1,482 *113.555	102,148 519
Gross Posta	0.0																	*	10
		::					: :		: :		: :	:	: :	:	: :	:	: :	: :	
99							: :	choi	: :		: :	:	: :	:		:			ws)
#O#				tion				Вага	: :	nt		:		:	ntre	rry.	: :		follo No.
Name of Office.		y	own.	h St	nds	llage	n.	se.	aux.	Poi	: : چې		tang	ré	e Ce	e Fe	ch	0.	ed as office ffice
N.a.		Economy	Enfield Englishtown	Eureka. Falmonth Station.	Five Islands	Folly Village	Frizzleton.	i Gabarouse Barachois	Gaspereaux Gav's Rive r	Getson's Point.	Glenwood	Goldboro	Grand Etang	Grand Pré	Granville Centre	Granville Ferry	Greenwich	Guysboro Halifax	"(Divided as follows) Head-office Sub-office No. 5.
		西に	Ent	Fall	Fiv	Fol		10 to 10 to 10 to 10 to 10 to 10 to 10 to 10 to 10 to 10 to 10 to 10 to 10 to 10 to 10 to 10 to 10 to 10 to 10 to 10 to 10 to 10 to 10 to 10 to 10 to 10 to 10 to 10 to 10 to 10 to 10 to 10 to 10 to 10 to 10 to 10 to 10 to 10 to 10 to 10 to 10 to 10 to 10 to 10 to 10 to 10 to 10 to 10 to 10 to 10 to 10 to 10 to 10 to 10 to 10 to 10 to 10 to 10 to 10 to 10 to 10 to 10 to 10 to 10 to 10 to 10 to 10 to 10 to 10 to 10 to 10 to 10 to 10 to 10 to 10 to 10 to 10 to 10 to 10 to 10 to 10 to 10 to 10 to 10 to 10 to 10 to 10 to 10 to 10 to 10 to 10 to 10 to 10 to 10 to 10 to 10 to 10 to 10 to 10 to 10 to 10 to 10 to 10 to 10 to 10 to 10 to 10 to 10 to 10 to 10 to 10 to 10 to 10 to 10 to 10 to 10 to 10 to 10 to 10 to 10 to 10 to 10 to 10 to 10 to 10 to 10 to 10 to 10 to 10 to 10 to 10 to 10 to 10 to 10 to 10 to 10 to 10 to 10 to 10 to 10 to 10 to 10 to 10 to 10 to 10 to 10 to 10 to 10 to 10 to 10 to 10 to 10 to 10 to 10 to 10 to 10 to 10 to 10 to 10 to 10 to 10 to 10 to 10 to 10 to 10 to 10 to 10 to 10 to 10 to 10 to 10 to 10 to 10 to 10 to 10 to 10 to 10 to 10 to 10 to 10 to 10 to 10 to 10 to 10 to 10 to 10 to 10 to 10 to 10 to 10 to 10 to 10 to 10 to 10 to 10 to 10 to 10 to 10 to 10 to 10 to 10 to 10 to 10 to 10 to 10 to 10 to 10 to 10 to 10 to 10 to 10 to 10 to 10 to 10 to 10 to 10 to 10 to 10 to 10 to 10 to 10 to 10 to 10 to 10 to 10 to 10 to 10 to 10 to 10 to 10 to 10 to 10 to 10 to 10 to 10 to 10 to 10 to 10 to 10 to 10 to 10 to 10 to 10 to 10 to 10 to 10 to 10 to 10 to 10 to 10 to 10 to 10 to 10 to 10 to 10 to 10 to 10 to 10 to 10 to 10 to 10 to 10 to 10 to 10 to 10 to 10 to 10 to 10 to 10 to 10 to 10 to 10 to 10 to 10 to 10 to 10 to 10 to 10 to 10 to 10 to 10 to 10 to 10 to 10 to 10 to 10 to 10 to 10 to 10 to 10 to 10 to 10 to 10 to 10 to 10 to 10 to 10 to 10 to 10 to 10 to 10 to 10 to 10 to 10 to 10 to 10 to 10 to 10 to 10 to 10 to 10 to 10 to 10 to 10 to 10 to 10 to 10 to 10 to 10 to 10 to 10 to 10 to 10 to 10 to 10 to 10 to 10 to 10 to 10 to 10 to 10 to 10 to 10 to 10 to 10 to 10 to 10 to 10 to 10 to 10 to 10 to	Gas	Get	G le	25	Gra	Gra Gra	Gra	Gra	Gre	Gu	*

SESSIONAL PA	APER No. 24				
888::888	888888888888888888888888888888888888888	288888	:88888		88: 88: 888
13 13 13 13 13 13 13 13 13 13 13 13 13 1	61 19 19 19 19 19 19	34 E & 62 E	150 750 133 6	13 28 51 125 125 120 130 130	# # # # # # # # # # # # # # # # # # #
			:	:	: :
3 8 8 9 9 9 9 9 9 9 9 9 9 9 9 9 9 9 9 9	88: 888:				7 13 4 6 2 6 6 6 6 6 6 6 6 6 6 6 6 6 6 6 6 6
	20.02	-00	15 : x = 1		134 16 134 134 134 11 11
8888888	: : :8888888	: : : : :	: : 22222		3888888888
					137 137 536 536 672 82 82 82 140 60 133 436 436
원문하품요근회	250 250 304 304 4296 63 63	00 m _ 01 m m	2,13	12 12 13 13 13 13 13 13 13 13 13 13 13 13 13	21,6
2 : 28284	F 4 8 5 5 5 5 5 8	88 9 9 6 5 9	32938		47635285858 47635485858
	0-00-00	********	1-H10H4	140048C-	1100818001
<u>:</u>					
8 00 55		: : : : : : : : : : : : : : : : : : :	0 113	3 45	60
25. 55. 55. 55. 55. 55. 55. 55. 55. 55.	-:::::::::::::::::::::::::::::::::::::	<u></u>	େ ଚାଡ଼େଉ ଲ ≔	m = 1-∞ = m in in	25.025.025.025.035.035.035.035.035.035.035.035.035.03
	25 25 25 25 25 25 25 25 25 25 25 25 25 2				31586641 31586641 3354055
		*****			,
. :23:32:4	38888888	82E88	888888	62 62 62 62 63 63 63 63 63 63 63 63 63 63 63 63 63	278888222
798 126 17	12 81 143 143 143 143 143 143 143 143 143 14	565 64 65 137 137 23	25 177 190 151 152 153 153 153 153 153 153 153 153 153 153	825 825 825 825 825 825 825 825 825 825	252 17 12 17 18 13 18 17 18 18 18 18 18 18 18 18 18 18 18 18 18
			<del>-</del> <del>-</del> <del>-</del> <del>-</del> <del>-</del> <del>-</del> <del>-</del> <del>-</del> <del>-</del> <del>-</del>	1,	
Q 11 Q 11 1 11	28 8 4 1 4 8 9 8 5 8 5 8 5 8 5 8 5 8 5 8 5 8 5 8 5				5008233644
163 547 336 936 805 805	868 3,924 3,924 3,146 1,163	E. 22 2 2 2 2 2 1 1	24,036 956 186,036 76,036 76,036 76,036 76,036 76,036 76,036 76,036 76,036 76,036 76,036 76,036 76,036 76,036 76,036 76,036 76,036 76,036 76,036 76,036 76,036 76,036 76,036 76,036 76,036 76,036 76,036 76,036 76,036 76,036 76,036 76,036 76,036 76,036 76,036 76,036 76,036 76,036 76,036 76,036 76,036 76,036 76,036 76,036 76,036 76,036 76,036 76,036 76,036 76,036 76,036 76,036 76,036 76,036 76,036 76,036 76,036 76,036 76,036 76,036 76,036 76,036 76,036 76,036 76,036 76,036 76,036 76,036 76,036 76,036 76,036 76,036 76,036 76,036 76,036 76,036 76,036 76,036 76,036 76,036 76,036 76,036 76,036 76,036 76,036 76,036 76,036 76,036 76,036 76,036 76,036 76,036 76,036 76,036 76,036 76,036 76,036 76,036 76,036 76,036 76,036 76,036 76,036 76,036 76,036 76,036 76,036 76,036 76,036 76,036 76,036 76,036 76,036 76,036 76,036 76,036 76,036 76,036 76,036 76,036 76,036 76,036 76,036 76,036 76,036 76,036 76,036 76,036 76,036 76,036 76,036 76,036 76,036 76,036 76,036 76,036 76,036 76,036 76,036 76,036 76,036 76,036 76,036 76,036 76,036 76,036 76,036 76,036 76,036 76,036 76,036 76,036 76,036 76,036 76,036 76,036 76,036 76,036 76,036 76,036 76,036 76,036 76,036 76,036 76,036 76,036 76,036 76,036 76,036 76,036 76,036 76,036 76,036 76,036 76,036 76,036 76,036 76,036 76,036 76,036 76,036 76,036 76,036 76,036 76,036 76,036 76,036 76,036 76,036 76,036 76,036 76,036 76,036 76,036 76,036 76,036 76,036 76,036 76,036 76,036 76,036 76,036 76,036 76,036 76,036 76,036 76,036 76,036 76,036 76,036 76,036 76,036 76,036 76,036 76,036 76,036 76,036 76,036 76,036 76,036 76,036 76,036 76,036 76,036 76,036 76,036 76,036 76,036 76,036 76,036 76,036 76,036 76,036 76,036 76,036 76,036 76,036 76,036 76,036 76,036 76,036 76,036 76,036 76,036 76,036 76,036 76,036 76,036 76,036 76,036 76,036 76,036 76,036 76,036 76,036 76,036 76,036 76,036 76,036 76,036 76,036 76,036 76,036 76,036 76,036 76,036 76,036 76,036 76,036 76,036 76,036 76,036 76,036 76,036 76,036 76,036 76,036 76,036 76,036 76,036 76,036 76,036 76,036 76,036 76,036 76,036 76,036 76,036 76,036 76,036 76,0	88,88,939,393,55,689,55,55,55,55,55,55,55,55,55,55,55,55,55	25,028 25,028 336 336 336 336 336 336 336 336 336 33
్ ట్రేల్	60 173 60	133	왕 쇼큐리	01510 01 01 0 4 F	.4,0,7,1,4, 1, 7,
:					
55. 25. 25. 25. 25. 25. 25. 25. 25. 25.	808 856 4 84 8 4 8 4 8 4 8 8 8 8 8 8 8 8 8 8 8	14449223	25. 25. 25. 36. 36. 36. 36. 36. 36. 36. 36. 36. 36	2012/18 132/18 193/18 193/18 193/18 193/18 193/18 193/18 193/18 193/18 193/18 193/18 193/18 193/18 193/18 193/18 193/18 193/18 193/18 193/18 193/18 193/18 193/18 193/18 193/18 193/18 193/18 193/18 193/18 193/18 193/18 193/18 193/18 193/18 193/18 193/18 193/18 193/18 193/18 193/18 193/18 193/18 193/18 193/18 193/18 193/18 193/18 193/18 193/18 193/18 193/18 193/18 193/18 193/18 193/18 193/18 193/18 193/18 193/18 193/18 193/18 193/18 193/18 193/18 193/18 193/18 193/18 193/18 193/18 193/18 193/18 193/18 193/18 193/18 193/18 193/18 193/18 193/18 193/18 193/18 193/18 193/18 193/18 193/18 193/18 193/18 193/18 193/18 193/18 193/18 193/18 193/18 193/18 193/18 193/18 193/18 193/18 193/18 193/18 193/18 193/18 193/18 193/18 193/18 193/18 193/18 193/18 193/18 193/18 193/18 193/18 193/18 193/18 193/18 193/18 193/18 193/18 193/18 193/18 193/18 193/18 193/18 193/18 193/18 193/18 193/18 193/18 193/18 193/18 193/18 193/18 193/18 193/18 193/18 193/18 193/18 193/18 193/18 193/18 193/18 193/18 193/18 193/18 193/18 193/18 193/18 193/18 193/18 193/18 193/18 193/18 193/18 193/18 193/18 193/18 193/18 193/18 193/18 193/18 193/18 193/18 193/18 193/18 193/18 193/18 193/18 193/18 193/18 193/18 193/18 193/18 193/18 193/18 193/18 193/18 193/18 193/18 193/18 193/18 193/18 193/18 193/18 193/18 193/18 193/18 193/18 193/18 193/18 193/18 193/18 193/18 193/18 193/18 193/18 193/18 193/18 193/18 193/18 193/18 193/18 193/18 193/18 193/18 193/18 193/18 193/18 193/18 193/18 193/18 193/18 193/18 193/18 193/18 193/18 193/18 193/18 193/18 193/18 193/18 193/18 193/18 193/18 193/18 193/18 193/18 193/18 193/18 193/18 193/18 193/18 193/18 193/18 193/18 193/18 193/18 193/18 193/18 193/18 193/18 193/18 193/18 193/18 193/18 193/18 193/18 193/18 193/18 193/18 193/18 193/18 193/18 193/18 193/18 193/18 193/18 193/18 193/18 193/18 193/18 193/18 193/18 193/18 193/18 193/18 193/18 193/18 193/18 193/18 193/18 193/18 193/18 193/18 193/18 193/18 193/18 193/18 193/18 193/18 193/18 193/18 193/18 193/18 193/18 193/18 193/18 193/18 193/18 193/18 193/18 193/18 193/18 193/18 1	25.05.75.25.25.25.25.25.25.25.25.25.25.25.25.25
			¢1 —	1	
6 :032485	88244588	8888888	27738877	86528688	306338343119
85.90	e 12888 855	185 185 185 185 185 185 185 185 185 185	35 8 25 8 30 8 30 8 30 8 30 8 30 8 30 8 30 8 3	23 88 83 8 8 8 8 8 8 8 8 8 8 8 8 8 8 8 8	62314745286374
<u>:</u>					
	20022222				25222222222222222222222222222222222222
423 3,881 3,395 3,986 3,197 3,193	1,772 4,675 1,500 7,982 7,1982 8,557 8,557	25,25,26	2,45 2,56 4,70 4,70 4,70 4,70 4,70 4,70 4,70 4,70	60,000	5,950 112,819 116,629 41,552 7,931 4,881 2,779 6,367 11,901
: : ग्रैं क् ध्री स् स्	man alfalatación	9., 9.94	# "H ". I I	83 28	,,,,,,,,,,,,,,,,,,,,,,,,,,,,,,,,,,,,,,
:	F088888	0 0 0 0 <del>1</del> 1-	#05T90	2828888	000000000000000000000000000000000000000
1,55 1,06 1,13,0 1,13,0 1,13,0 1,13,0 1,13,0 1,13,0 1,13,0 1,13,0 1,13,0 1,13,0 1,13,0 1,13,0 1,13,0 1,13,0 1,13,0 1,13,0 1,13,0 1,13,0 1,13,0 1,13,0 1,13,0 1,13,0 1,13,0 1,13,0 1,13,0 1,13,0 1,13,0 1,13,0 1,13,0 1,13,0 1,13,0 1,13,0 1,13,0 1,13,0 1,13,0 1,13,0 1,13,0 1,13,0 1,13,0 1,13,0 1,13,0 1,13,0 1,13,0 1,13,0 1,13,0 1,13,0 1,13,0 1,13,0 1,13,0 1,13,0 1,13,0 1,13,0 1,13,0 1,13,0 1,13,0 1,13,0 1,13,0 1,13,0 1,13,0 1,13,0 1,13,0 1,13,0 1,13,0 1,13,0 1,13,0 1,13,0 1,13,0 1,13,0 1,13,0 1,13,0 1,13,0 1,13,0 1,13,0 1,13,0 1,13,0 1,13,0 1,13,0 1,13,0 1,13,0 1,13,0 1,13,0 1,13,0 1,13,0 1,13,0 1,13,0 1,13,0 1,13,0 1,13,0 1,13,0 1,13,0 1,13,0 1,13,0 1,13,0 1,13,0 1,13,0 1,13,0 1,13,0 1,13,0 1,13,0 1,13,0 1,13,0 1,13,0 1,13,0 1,13,0 1,13,0 1,13,0 1,13,0 1,13,0 1,13,0 1,13,0 1,13,0 1,13,0 1,13,0 1,13,0 1,13,0 1,13,0 1,13,0 1,13,0 1,13,0 1,13,0 1,13,0 1,13,0 1,13,0 1,13,0 1,13,0 1,13,0 1,13,0 1,13,0 1,13,0 1,13,0 1,13,0 1,13,0 1,13,0 1,13,0 1,13,0 1,13,0 1,13,0 1,13,0 1,13,0 1,13,0 1,13,0 1,13,0 1,13,0 1,13,0 1,13,0 1,13,0 1,13,0 1,13,0 1,13,0 1,13,0 1,13,0 1,13,0 1,13,0 1,13,0 1,13,0 1,13,0 1,13,0 1,13,0 1,13,0 1,13,0 1,13,0 1,13,0 1,13,0 1,13,0 1,13,0 1,13,0 1,13,0 1,13,0 1,13,0 1,13,0 1,13,0 1,13,0 1,13,0 1,13,0 1,13,0 1,13,0 1,13,0 1,13,0 1,13,0 1,13,0 1,13,0 1,13,0 1,13,0 1,13,0 1,13,0 1,13,0 1,13,0 1,13,0 1,13,0 1,13,0 1,13,0 1,13,0 1,13,0 1,13,0 1,13,0 1,13,0 1,13,0 1,13,0 1,13,0 1,13,0 1,13,0 1,13,0 1,13,0 1,13,0 1,13,0 1,13,0 1,13,0 1,13,0 1,13,0 1,13,0 1,13,0 1,13,0 1,13,0 1,13,0 1,13,0 1,13,0 1,13,0 1,13,0 1,13,0 1,13,0 1,13,0 1,13,0 1,13,0 1,13,0 1,13,0 1,13,0 1,13,0 1,13,0 1,13,0 1,13,0 1,13,0 1,13,0 1,13,0 1,13,0 1,13,0 1,13,0 1,13,0 1,13,0 1,13,0 1,13,0 1,13,0 1,13,0 1,13,0 1,13,0 1,13,0 1,13,0 1,13,0 1,13,0 1,13,0 1,13,0 1,13,0 1,13,0 1,13,0 1,13,0 1,13,0 1,13,0 1,13,0 1,13,0 1,13,0 1,13,0 1,13,0 1,13,0 1,13,0 1,13,0 1,13,0 1,13,0 1,13,0 1,13,0 1,13,0 1,13,0 1,13,0 1,13,0 1,13,0 1,13,0 1,13,0 1,13,0 1,13,0 1,13,0 1,13,0 1,13,0 1,0 1,0 1,0 1,0 1,0 1,0 1,0 1,0 1,0 1	27.0 27.0 27.0 27.0 28.0 27.0 27.0 27.0 27.0 27.0 27.0 27.0 27	15. I	828	15.00 1.00 1.00 1.00 1.00 1.00 1.00 1.00	382 382 684 684 684 3,690 355 173 383 756
				41 00	
2288312	26282864	2282828	2011320	8852865	97441648332
321 21 267 00 6,176 00 4,189 26 1,270 64 297 71 408 01	181 292 292 546 636 638 650 98	284 107 362 940 940 285	5,975 322 846 1,354 224 115	314 649 649 649 1,790 1,311 302	244 1,250 366 4,936 182 252 252 93 286 766
<u>ರೈ</u>		ะป์	τς <del>1</del>	ਚੀ ਜੀਜੀ	L, 4,
et's				ė : : : : : : : : : : : : : : : : : : :	
ion					
ge t			ion i		ise
Tilla T. Set t		bou	Stati own	ry.	wine od I
Dutch Village Farview Station. Gottingen St. Morris St. Hantsport Harbour au Bouche Hazel Hill.	Bay Heatherton Hebron Hopewell Intbrard's	Inverness ona rish Cove saac's Harbour oggin Mines	Kentville. Kingsport. Kingston Station. Lawrencetown. Liscomb. Little Bras d'Or. Little Bras d'Or.	Lattile fitver Ausguodo- boil Liverpool Lockaber Lookeport Lookeport Louisburg Louisburg Lower Argis	Lower Extension Lower Landons Lower Stewnacke Lower Wood Harbour. Lanenburg Lydgate Lydgate Medray Mekay's Corner. Mabon.
oute forth forth forth forth red I	Bay. Feathertor Febron. Copewell. Intopard's Intopard's	erme li Co neès npti	ntvi ngsp ngst vren som	Little Ki boit Liverpool Lockepe Louisburg Lower Ar	Lower E. Lower St. Lower St. Lower W. Lunenbu Lydgate Lyon's B. McGray McKay's Mabou
TAUN SERE	E E E E E E E E E E E E E E E E E E E	Inversional John Pang Sang Sang Kem	PER PER PER PER PER PER PER PER PER PER		Ly Character Name of Name of Name of Name of Name of Name of Name of Name of Name of Name of Name of Name of Name of Name of Name of Name of Name of Name of Name of Name of Name of Name of Name of Name of Name of Name of Name of Name of Name of Name of Name of Name of Name of Name of Name of Name of Name of Name of Name of Name of Name of Name of Name of Name of Name of Name of Name of Name of Name of Name of Name of Name of Name of Name of Name of Name of Name of Name of Name of Name of Name of Name of Name of Name of Name of Name of Name of Name of Name of Name of Name of Name of Name of Name of Name of Name of Name of Name of Name of Name of Name of Name of Name of Name of Name of Name of Name of Name of Name of Name of Name of Name of Name of Name of Name of Name of Name of Name of Name of Name of Name of Name of Name of Name of Name of Name of Name of Name of Name of Name of Name of Name of Name of Name of Name of Name of Name of Name of Name of Name of Name of Name of Name of Name of Name of Name of Name of Name of Name of Name of Name of Name of Name of Name of Name of Name of Name of Name of Name of Name of Name of Name of Name of Name of Name of Name of Name of Name of Name of Name of Name of Name of Name of Name of Name of Name of Name of Name of Name of Name of Name of Name of Name of Name of Name of Name of Name of Name of Name of Name of Name of Name of Name of Name of Name of Name of Name of Name of Name of Name of Name of Name of Name of Name of Name of Name of Name of Name of Name of Name of Name of Name of Name of Name of Name of Name of Name of Name of Name of Name of Name of Name of Name of Name of Name of Name of Name of Name of Name of Name of Name of Name of Name of Name of Name of Name of Name of Name of Name of Name of Name of Name of Name of Name of Name of Name of Name of Name of Name of Name of Name of Name of Name of Name of Name of Name of Name of Name of Name of Name of Name of Name of Name of Name of Name of Name of Name of Name of Name of Name of Name of Name of Name of Name of N

a Non-accounting from September 1, 1908. b Including commission on box rents. c Including 82 ets. arrears night duty. d Including \$1.64 arrears night duty. c Commission to non-accounting offices, &c. f Salary, &c., entered in Auditor General's Report. g Including \$1.37 arrears night duty. Including \$1.37 arrears night duty.

STATEMENT showing the Accounting Offices in operation, &c., in Nova Scotia—Continued.

	9-10 EDWARD VII., A. 191
Allow- ance towards Rent, Fuel and Light.	\$\\ \frac{c}{120}\$ \\ \frac{c}
Forwad Allow- ance.	8 cts. 135 00 110 00 1132 00 1132 00 1132 00 1132 00 1132 00 1130 00 1110 50 1110 50 114 00
Salary.	\$ cts.  \$ cts.  270 00  797 50  88 000  428 000  182 00  1172 00  1182 00  1192 00  1192 00  1193 00  1193 00  1293 00  1293 00  1293 00  1393 00  1394 00  148 00  148 00  148 00  148 00  148 00  148 00  148 00  158 00  168 00  178 00  188 00  188 00  188 00  188 00  188 00  188 00  188 00  188 00  188 00  188 00  188 00  188 00  188 00  188 00  188 00  188 00  188 00  188 00  188 00  188 00  188 00  188 00  188 00  188 00  188 00  188 00  188 00  188 00  188 00  188 00  188 00  188 00  188 00  188 00  188 00  188 00  188 00  188 00  188 00  188 00  188 00
Compensation paid to Post-masters on P. N. business.	88 20 20 20 20 20 20 20 20 20 20 20 20 20
Compensation paid to Post-masters on S. E. business.	\$ cts. 3 12. 3 12. 5 64 4 43 1 1 79 8 5 8 37 8 0 89 8 8 9 89
Compensation paid to Post-masters on M. O. business.	8888871×31×8142×8155158×1188×8188888888888888888888888
Total Amount of Postal Notes paid.	681 73 68 68 68 68 68 68 68 68 68 68 68 68 68
Total Amount of Money Orders paid.	\$\\ \text{15}\\ \t
Number of Money Orders paid.	8.557.58.85.75.75.11.95.75.75.88.85.75.75.75.11.95.75.75.75.75.75.75.75.75.75.75.75.75.75
Total Commission received from Public.	2 c c c c c c c c c c c c c c c c c c c
Total Amount of MoneyOrders issued,	\$ c5. \$ c5. \$ 24,583 9.6 \$ 9,089 70 \$ 9,883 9.6 \$ 9,881 9.3 \$ 9,881 9.3 \$ 9,881 9.6 \$ 1,060 9.6 \$ 1,060 9.6 \$ 1,060 9.6 \$ 1,060 9.6 \$ 1,060 9.6 \$ 1,060 9.6 \$ 1,060 9.6 \$ 1,060 9.6 \$ 1,060 9.6 \$ 1,060 9.6 \$ 1,060 9.6 \$ 1,060 9.6 \$ 1,060 9.6 \$ 1,060 9.6 \$ 1,060 9.6 \$ 1,060 9.6 \$ 1,060 9.6 \$ 1,060 9.6 \$ 1,060 9.6 \$ 1,060 9.6 \$ 1,060 9.6 \$ 1,060 9.6 \$ 1,060 9.6 \$ 1,060 9.6 \$ 1,060 9.6 \$ 1,060 9.6 \$ 1,060 9.6 \$ 1,060 9.6 \$ 1,060 9.6 \$ 1,060 9.6 \$ 1,060 9.6 \$ 1,060 9.6 \$ 1,060 9.6 \$ 1,060 9.6 \$ 1,060 9.6 \$ 1,060 9.6 \$ 1,060 9.6 \$ 1,060 9.6 \$ 1,060 9.6 \$ 1,060 9.6 \$ 1,060 9.6 \$ 1,060 9.6 \$ 1,060 9.6 \$ 1,060 9.6 \$ 1,060 9.6 \$ 1,060 9.6 \$ 1,060 9.6 \$ 1,060 9.6 \$ 1,060 9.6 \$ 1,060 9.6 \$ 1,060 9.6 \$ 1,060 9.6 \$ 1,060 9.6 \$ 1,060 9.6 \$ 1,060 9.6 \$ 1,060 9.6 \$ 1,060 9.6 \$ 1,060 9.6 \$ 1,060 9.6 \$ 1,060 9.6 \$ 1,060 9.6 \$ 1,060 9.6 \$ 1,060 9.6 \$ 1,060 9.6 \$ 1,060 9.6 \$ 1,060 9.6 \$ 1,060 9.6 \$ 1,060 9.6 \$ 1,060 9.6 \$ 1,060 9.6 \$ 1,060 9.6 \$ 1,060 9.6 \$ 1,060 9.6 \$ 1,060 9.6 \$ 1,060 9.6 \$ 1,060 9.6 \$ 1,060 9.6 \$ 1,060 9.6 \$ 1,060 9.6 \$ 1,060 9.6 \$ 1,060 9.6 \$ 1,060 9.6 \$ 1,060 9.6 \$ 1,060 9.6 \$ 1,060 9.6 \$ 1,060 9.6 \$ 1,060 9.6 \$ 1,060 9.6 \$ 1,060 9.6 \$ 1,060 9.6 \$ 1,060 9.6 \$ 1,060 9.6 \$ 1,060 9.6 \$ 1,060 9.6 \$ 1,060 9.6 \$ 1,060 9.6 \$ 1,060 9.6 \$ 1,060 9.6 \$ 1,060 9.6 \$ 1,060 9.6 \$ 1,060 9.6 \$ 1,060 9.6 \$ 1,060 9.6 \$ 1,060 9.6 \$ 1,060 9.6 \$ 1,060 9.6 \$ 1,060 9.6 \$ 1,060 9.6 \$ 1,060 9.6 \$ 1,060 9.6 \$ 1,060 9.6 \$ 1,060 9.6 \$ 1,060 9.6 \$ 1,060 9.6 \$ 1,060 9.6 \$ 1,060 9.6 \$ 1,060 9.6 \$ 1,060 9.6 \$ 1,060 9.6 \$ 1,060 9.6 \$ 1,060 9.6 \$ 1,060 9.6 \$ 1,060 9.6 \$ 1,060 9.6 \$ 1,060 9.6 \$ 1,060 9.6 \$ 1,060 9.6 \$ 1,060 9.6 \$ 1,060 9.6 \$ 1,060 9.6 \$ 1,060 9.6 \$ 1,060 9.6 \$ 1,060 9.6 \$ 1,060 9.6 \$ 1,060 9.6 \$ 1,060 9.6 \$ 1,060 9.6 \$ 1,060 9.6 \$ 1,060 9.6 \$ 1,
Number of Money Orders issued.	2, 2, 2, 2, 2, 2, 2, 2, 2, 2, 2, 2, 2, 2
Gross Postal Revenue.	\$ cts.  1,974 66  1,974 66  1,974 66  1,974 66  1,974 66  1,974 15  1,974 66  1,974 15  1,974 15  1,974 15  1,974 15  1,974 15  1,974 15  1,974 15  1,974 15  1,974 15  1,974 15  1,974 15  1,974 15  1,974 15  1,974 15  1,974 15  1,974 15  1,974 15  1,974 15  1,974 15  1,974 15  1,974 15  1,974 15  1,974 15  1,974 15  1,974 15  1,974 15  1,974 15  1,974 15  1,974 15  1,974 15  1,974 15  1,974 15  1,974 15  1,974 15  1,974 15  1,974 15  1,974 15  1,974 15  1,974 15  1,974 15  1,974 15  1,974 15  1,974 15  1,974 15  1,974 15  1,974 15  1,974 15  1,974 15  1,974 15  1,974 15  1,974 15  1,974 15  1,974 15  1,974 15  1,974 15  1,974 15  1,974 15  1,974 15  1,974 15  1,974 15  1,974 15  1,974 15  1,974 15  1,974 15  1,974 15  1,974 15  1,974 15  1,974 15  1,974 15  1,974 15  1,974 15  1,974 15  1,974 15  1,974 15  1,974 15  1,974 15  1,974 15  1,974 15  1,974 15  1,974 15  1,974 15  1,974 15  1,974 15  1,974 15  1,974 15  1,974 15  1,974 15  1,974 15  1,974 15  1,974 15  1,974 15  1,974 15  1,974 15  1,974 15  1,974 15  1,974 15  1,974 15  1,974 15  1,974 15  1,974 15  1,974 15  1,974 15  1,974 15  1,974 15  1,974 15  1,974 15  1,974 15  1,974 15  1,974 15  1,974 15  1,974 15  1,974 15  1,974 15  1,974 15  1,974 15  1,974 15  1,974 15  1,974 15  1,974 15  1,974 15  1,974 15  1,974 15  1,974 15  1,974 15  1,974 15  1,974 15  1,974 15  1,974 15  1,974 15  1,974 15  1,974 15  1,974 15  1,974 15  1,974 15  1,974 15  1,974 15  1,974 15  1,974 15  1,974 15  1,974 15  1,974 15  1,974 15  1,974 15  1,974 15  1,974 15  1,974 15  1,974 15  1,974 15  1,974 15  1,974 15  1,974 15  1,974 15  1,974 15  1,974 15  1,974 15  1,974 15  1,974 15  1,974 15  1,974 15  1,974 15  1,974 15  1,974 15  1,974 15  1,974 15  1,974 15  1,974 15  1,974 15  1,974 15  1,974 15  1,974 15  1,974 15  1,974 15  1,974 15  1,974 15  1,974 15  1,974 15  1,974 15  1,974 15  1,974 15  1,974 15  1,974 15  1,974 15  1,974 15  1,974 15  1,974 15  1,974 15  1,974 15  1,974 15  1,974 15  1,974 15  1,974 15  1,974 15  1,974 15  1,974 15  1,974 15  1,974 15  1,974 15
Name of Office,	a Maccan Mahone Bay Main-a-Dieu Maitland, Hants Margaree Harbour Margaree Harbour Margaree Harbour Margaree Harbour Margaree Harbour Margareesville Mergonnish  b Meteghan Biver Middle Stewiacke. Middle Stewiacke. Middle Stewiacke. Middle Stewiacke. Middle Stewiacke. Middle Stewiacke. Middle West Pubnico. Mildle West Pubnico. Moveden New Germany. New Glasgow. New Glasgow. New Glasgow. New Glasgow. New Glasgow. New Ross.

d Including Commission on Box h Including \$1 arrears.

SESSIONAL PAPER No. 24
8888 : 8888368 : 88888888888888888888888
8       7       2       3       3       3       3       3       3       3       3       3       3       3       3       3       3       3       3       3       3       3       3       3       3       3       3       3       3       3       3       3       3       3       3       3       3       3       3       3       3       3       3       3       3       3       3       3       3       3       3       3       3       3       3       3       3       3       3       3       3       3       3       3       3       3       3       3       3       3       3       3       3       3       3       3       3       3       3       3       3       3       3       3       3       3       3       3       3       3       3       3       3       3       3       3       3       3       3       3       3       3       3       3       3       3       3       3       3       3       3       3       3       3       3       3       3       3       3
20 10 20 10 10 10 10 10 10 10 10 10 10 10 10 10
\$8888888888888888888888888888888888888
<b>888812888288888888888</b> 88888888888888888
- 1
1000000000000000000000000000000000000
2885828252845462452545666666666666666666
F830128-6-5-6-6-6-6-6-6-6-6-6-6-6-6-6-6-6-6-6-
<ul><li>第2412222323232323232323232323232323232323</li></ul>
######################################
### ##################################
2
: RESERVENCE NO SECURE SECURE SECURE SECURE SECURE SECURE SECURE SECURE SECURE SECURE SECURE SECURE SECURE SECURE SECURE SECURE SECURE SECURE SECURE SECURE SECURE SECURE SECURE SECURE SECURE SECURE SECURE SECURE SECURE SECURE SECURE SECURE SECURE SECURE SECURE SECURE SECURE SECURE SECURE SECURE SECURE SECURE SECURE SECURE SECURE SECURE SECURE SECURE SECURE SECURE SECURE SECURE SECURE SECURE SECURE SECURE SECURE SECURE SECURE SECURE SECURE SECURE SECURE SECURE SECURE SECURE SECURE SECURE SECURE SECURE SECURE SECURE SECURE SECURE SECURE SECURE SECURE SECURE SECURE SECURE SECURE SECURE SECURE SECURE SECURE SECURE SECURE SECURE SECURE SECURE SECURE SECURE SECURE SECURE SECURE SECURE SECURE SECURE SECURE SECURE SECURE SECURE SECURE SECURE SECURE SECURE SECURE SECURE SECURE SECURE SECURE SECURE SECURE SECURE SECURE SECURE SECURE SECURE SECURE SECURE SECURE SECURE SECURE SECURE SECURE SECURE SECURE SECURE SECURE SECURE SECURE SECURE SECURE SECURE SECURE SECURE SECURE SECURE SECURE SECURE SECURE SECURE SECURE SECURE SECURE SECURE SECURE SECURE SECURE SECURE SECURE SECURE SECURE SECURE SECURE SECURE SECURE SECURE SECURE SECURE SECURE SECURE SECURE SECURE SECURE SECURE SECURE SECURE SECURE SECURE SECURE SECURE SECURE SECURE SECURE SECURE SECURE SECURE SECURE SECURE SECURE SECURE SECURE SECURE SECURE SECURE SECURE SECURE SECURE SECURE SECURE SECURE SECURE SECURE SECURE SECURE SECURE SECURE SECURE SECURE SECURE SECURE SECURE SECURE SECURE SECURE SECURE SECURE SECURE SECURE SECURE SECURE SECURE SECURE SECURE SECURE SECURE SECURE SECURE SECURE SECURE SECURE SECURE SECURE SECURE SECURE SECURE SECURE SECURE SECURE SECURE SECURE SECURE SECURE SECURE SECURE SECURE SECURE SECURE SECURE SECURE SECURE SECURE SECURE SECURE SECURE SECURE SECURE SECURE SECURE SECURE SECURE SECURE SECURE SECURE SECURE SECURE SECURE SECURE SECURE SECURE SECURE SECURE SECURE SECURE SECURE SECURE SECURE SECURE SECURE SECURE SECURE SECURE SECURE SECURE SECURE SECURE SECURE SECURE SECURE SECURE SECURE SECURE SECURE SECURE SECURE SECURE SECURE SECURE SECURE
<b>283</b> 28 28 28 28 28 28 28 28 28 28 28 28 28
######################################
$\begin{array}{lll} & + i \mathbb{E}_{\frac{1}{2}} & - i \mathbb{E}_{\frac{1}{2}} \mathbb{E}_{\frac{1}{2}} \mathbb{E}_{\frac{1}{2}} \mathbb{E}_{\frac{1}{2}} \mathbb{E}_{\frac{1}{2}} \mathbb{E}_{\frac{1}{2}} \mathbb{E}_{\frac{1}{2}} \mathbb{E}_{\frac{1}{2}} \mathbb{E}_{\frac{1}{2}} \mathbb{E}_{\frac{1}{2}} \mathbb{E}_{\frac{1}{2}} \mathbb{E}_{\frac{1}{2}} \mathbb{E}_{\frac{1}{2}} \mathbb{E}_{\frac{1}{2}} \mathbb{E}_{\frac{1}{2}} \mathbb{E}_{\frac{1}{2}} \mathbb{E}_{\frac{1}{2}} \mathbb{E}_{\frac{1}{2}} \mathbb{E}_{\frac{1}{2}} \mathbb{E}_{\frac{1}{2}} \mathbb{E}_{\frac{1}{2}} \mathbb{E}_{\frac{1}{2}} \mathbb{E}_{\frac{1}{2}} \mathbb{E}_{\frac{1}{2}} \mathbb{E}_{\frac{1}{2}} \mathbb{E}_{\frac{1}{2}} \mathbb{E}_{\frac{1}{2}} \mathbb{E}_{\frac{1}{2}} \mathbb{E}_{\frac{1}{2}} \mathbb{E}_{\frac{1}{2}} \mathbb{E}_{\frac{1}{2}} \mathbb{E}_{\frac{1}{2}} \mathbb{E}_{\frac{1}{2}} \mathbb{E}_{\frac{1}{2}} \mathbb{E}_{\frac{1}{2}} \mathbb{E}_{\frac{1}{2}} \mathbb{E}_{\frac{1}{2}} \mathbb{E}_{\frac{1}{2}} \mathbb{E}_{\frac{1}{2}} \mathbb{E}_{\frac{1}{2}} \mathbb{E}_{\frac{1}{2}} \mathbb{E}_{\frac{1}{2}} \mathbb{E}_{\frac{1}{2}} \mathbb{E}_{\frac{1}{2}} \mathbb{E}_{\frac{1}{2}} \mathbb{E}_{\frac{1}{2}} \mathbb{E}_{\frac{1}{2}} \mathbb{E}_{\frac{1}{2}} \mathbb{E}_{\frac{1}{2}} \mathbb{E}_{\frac{1}{2}} \mathbb{E}_{\frac{1}{2}} \mathbb{E}_{\frac{1}{2}} \mathbb{E}_{\frac{1}{2}} \mathbb{E}_{\frac{1}{2}} \mathbb{E}_{\frac{1}{2}} \mathbb{E}_{\frac{1}{2}} \mathbb{E}_{\frac{1}{2}} \mathbb{E}_{\frac{1}{2}} \mathbb{E}_{\frac{1}{2}} \mathbb{E}_{\frac{1}{2}} \mathbb{E}_{\frac{1}{2}} \mathbb{E}_{\frac{1}{2}} \mathbb{E}_{\frac{1}{2}} \mathbb{E}_{\frac{1}{2}} \mathbb{E}_{\frac{1}{2}} \mathbb{E}_{\frac{1}{2}} \mathbb{E}_{\frac{1}{2}} \mathbb{E}_{\frac{1}{2}} \mathbb{E}_{\frac{1}{2}} \mathbb{E}_{\frac{1}{2}} \mathbb{E}_{\frac{1}{2}} \mathbb{E}_{\frac{1}{2}} \mathbb{E}_{\frac{1}{2}} \mathbb{E}_{\frac{1}{2}} \mathbb{E}_{\frac{1}{2}} \mathbb{E}_{\frac{1}{2}} \mathbb{E}_{\frac{1}{2}} \mathbb{E}_{\frac{1}{2}} \mathbb{E}_{\frac{1}{2}} \mathbb{E}_{\frac{1}{2}} \mathbb{E}_{\frac{1}{2}} \mathbb{E}_{\frac{1}{2}} \mathbb{E}_{\frac{1}{2}} \mathbb{E}_{\frac{1}{2}} \mathbb{E}_{\frac{1}{2}} \mathbb{E}_{\frac{1}{2}} \mathbb{E}_{\frac{1}{2}} \mathbb{E}_{\frac{1}{2}} \mathbb{E}_{\frac{1}{2}} \mathbb{E}_{\frac{1}{2}} \mathbb{E}_{\frac{1}{2}} \mathbb{E}_{\frac{1}{2}} \mathbb{E}_{\frac{1}{2}} \mathbb{E}_{\frac{1}{2}} \mathbb{E}_{\frac{1}{2}} \mathbb{E}_{\frac{1}{2}} \mathbb{E}_{\frac{1}{2}} \mathbb{E}_{\frac{1}{2}} \mathbb{E}_{\frac{1}{2}} \mathbb{E}_{\frac{1}{2}} \mathbb{E}_{\frac{1}{2}} \mathbb{E}_{\frac{1}{2}} \mathbb{E}_{\frac{1}{2}} \mathbb{E}_{\frac{1}{2}} \mathbb{E}_{\frac{1}{2}} \mathbb{E}_{\frac{1}{2}} \mathbb{E}_{\frac{1}{2}} \mathbb{E}_{\frac{1}{2}} \mathbb{E}_{\frac{1}{2}} \mathbb{E}_{\frac{1}{2}} \mathbb{E}_{\frac{1}{2}} \mathbb{E}_{\frac{1}{2}} \mathbb{E}_{\frac{1}{2}} \mathbb{E}_{\frac{1}{2}} \mathbb{E}_{\frac{1}{2}} \mathbb{E}_{\frac{1}{2}} \mathbb{E}_{\frac{1}{2}} \mathbb{E}_{\frac{1}{2}} \mathbb{E}_{\frac{1}{2}} \mathbb{E}_{\frac{1}{2}} \mathbb{E}_{\frac{1}{2}} \mathbb{E}_{\frac{1}{2}} \mathbb{E}_{\frac{1}{2}} \mathbb{E}_{\frac{1}{2}} \mathbb{E}_{\frac{1}{2}} \mathbb{E}_{\frac{1}{2}} \mathbb{E}_{\frac{1}{2}} \mathbb{E}_{\frac{1}{2}} \mathbb{E}_{\frac{1}{2}} \mathbb{E}_{\frac{1}{2}} \mathbb{E}_{\frac{1}{2}} \mathbb{E}_{\frac{1}{2}} \mathbb{E}_{\frac{1}{2}} \mathbb{E}_{\frac{1}{2}} $
M###AKMAAA#############################
2. 1. 1. 1. 1. 1. 1. 1. 1. 1. 1. 1. 1. 1.
68888888888888888888888888888888888888
25
ાર્ક તે જે જે હેં ને તે તે તે તે
British Wess
cockfield cockfield cockfield cockfield cockfield cockfield cockfield cockfield cockfield cockfield cockfield cockfield cockfield cockfield cockfield cockfield cockfield cockfield cockfield cockfield cockfield cockfield cockfield cockfield cockfield cockfield cockfield cockfield cockfield cockfield cockfield cockfield cockfield cockfield cockfield cockfield cockfield cockfield cockfield cockfield cockfield cockfield cockfield cockfield cockfield cockfield cockfield cockfield cockfield cockfield cockfield cockfield cockfield cockfield cockfield cockfield cockfield cockfield cockfield cockfield cockfield cockfield cockfield cockfield cockfield cockfield cockfield cockfield cockfield cockfield cockfield cockfield cockfield cockfield cockfield cockfield cockfield cockfield cockfield cockfield cockfield cockfield cockfield cockfield cockfield cockfield cockfield cockfield cockfield cockfield cockfield cockfield cockfield cockfield cockfield cockfield cockfield cockfield cockfield cockfield cockfield cockfield cockfield cockfield cockfield cockfield cockfield cockfield cockfield cockfield cockfield cockfield cockfield cockfield cockfield cockfield cockfield cockfield cockfield cockfield cockfield cockfield cockfield cockfield cockfield cockfield cockfield cockfield cockfield cockfield cockfield cockfield cockfield cockfield cockfield cockfield cockfield cockfield cockfield cockfield cockfield cockfield cockfield cockfield cockfield cockfield cockfield cockfield cockfield cockfield cockfield cockfield cockfield cockfield cockfield cockfield cockfield cockfield cockfield cockfield cockfield cockfield cockfield cockfield cockfield cockfield cockfield cockfield cockfield cockfield cockfield cockfield cockfield cockfield cockfield cockfield cockfield cockfield cockfield cockfield cockfield cockfield cockfield cockfield cockfield cockfield cockfield cockfield cockfield cockfield cockfield cockfield cockfield cockfield cockfield cockfield cockfield cockfield cockfield cockfield cockfield cockfield cockfield cockfield cockfi
Nictaux Palls  North Brockfield  North Sydney  Old Barns.  Orthyort  North Sydney  Old Bridgenort  Oxford  Parsboro  Parsboro  Petite Riviere Bridge. Picton  Picton  Port Hawkesbury  Port Hawkesbury  Port Hawkesbury  Port Hawkesbury  Port Hawkesbury  Port Hawkesbury  Port Hawkesbury  Port Hawkesbury  Port Hawkesbury  Port Hawkesbury  Port Hawkesbury  Port Hawkesbury  Port Hawkesbury  Port Hawkesbury  Port Hawkesbury  Port Hawkesbury  Port Hawkesbury  Port Hawkesbury  Port Hawkesbury  Port Hawkesbury  Port Hawkesbury  Port Hawkesbury  Port Hawkesbury  Port Hawkesbury  Port Hawkesbury  Port Hawkesbury  Port Hebert (West Side)  River John  River John  River John  River John  River John  River John  River John  River John  River John  River John  River John  River John  River John  River John  River John  River John  Sandy Cove.  Sandy Cove.  Sandy Cove.
NNOrd NNOrd NNOrd NNORD NNORD NNORD NNORD Port Port Port Port Port Port Port Port

e Accounting from Feb. 1st, 1909.
g Including 28 cts. arrears night duty. a Non-accounting from February 1, 1909. b Non-accounting from November 1, 1908. Rents. cIncluding 82 cts. arrears night duty. f Includes \$12 arrears night duty.

9-10 EDWARD VII., A. 1910

### APPENDIX C—Continued.

STATEMENT showing the Accounting Offices in operation, &c., in Nova Scotia—Concluded.

20 I	9-10 EDWARD VII.,	
Allow- ance towards Rent, Fuel and Light.	\$\\ \begin{array}{c} \text{S} & \text{S} & \text{S} & \text{S} & \text{S} & \text{S} & \text{S} & \text{S} & \text{S} & \text{S} & \text{S} & \text{S} & \text{S} & \text{S} & \text{S} & \text{S} & \text{S} & \text{S} & \text{S} & \text{S} & \text{S} & \text{S} & \text{S} & \text{S} & \text{S} & \text{S} & \text{S} & \text{S} & \text{S} & \text{S} & \text{S} & \text{S} & \text{S} & \text{S} & \text{S} & \text{S} & \text{S} & \text{S} & \text{S} & \text{S} & \text{S} & \text{S} & \text{S} & \text{S} & \text{S} & \text{S} & \text{S} & \text{S} & \text{S} & \text{S} & \text{S} & \text{S} & \text{S} & \text{S} & \text{S} & \text{S} & \text{S} & \text{S} & \text{S} & \text{S} & \text{S} & \text{S} & \text{S} & \text{S} & \text{S} & \text{S} & \text{S} & \text{S} & \text{S} & \text{S} & \text{S} & \text{S} & \text{S} & \text{S} & \text{S} & \text{S} & \text{S} & \text{S} & \text{S} & \text{S} & \text{S} & \text{S} & \text{S} & \text{S} & \text{S} & \text{S} & \text{S} & \text{S} & \text{S} & \text{S} & \text{S} & \text{S} & \text{S} & \text{S} & \text{S} & \text{S} & \text{S} & \text{S} & \text{S} & \text{S} & \text{S} & \text{S} & \text{S} & \text{S} & \text{S} & \text{S} & \text{S} & \text{S} & \text{S} & \text{S} & \text{S} & \text{S} & \text{S} & \text{S} & \text{S} & \text{S} & \text{S} & \text{S} & \text{S} & \text{S} & \text{S} & \text{S} & \text{S} & \text{S} & \text{S} & \text{S} & \text{S} & \text{S} & \text{S} & \text{S} & \text{S} & \text{S} & \text{S} & \text{S} & \text{S} & \text{S} & \text{S} & \text{S} & \text{S} & \text{S} & \text{S} & \text{S} & \text{S} & \text{S} & \text{S} & \text{S} & \text{S} & \text{S} & \text{S} & \text{S} & \text{S} & \text{S} & \text{S} & \text{S} & \text{S} & \text{S} & \text{S} & \text{S} & \text{S} & \text{S} & \text{S} & \text{S} & \text{S} & \text{S} & \text{S} & \text{S} & \text{S} & \text{S} & \text{S} & \text{S} & \text{S} & \text{S} & \text{S} & \text{S} & \text{S} & \text{S} & \text{S} & \text{S} & \text{S} & \text{S} & \text{S} & \text{S} & \text{S} & \text{S} & \	
4 3 2 4	: ::	:
Forward Allow- ance.		160 00
Fo A		:
lary.	\$\infty\$ \text{c} \$\infty\$ \text{c} \$\infty\$ \text{c} \$\infty\$ \text{c} \$\infty\$ \text{c} \$\infty\$ \text{c} \$\infty\$ \text{c} \$\infty\$ \text{c} \$\infty\$ \text{c} \$\infty\$ \text{c} \$\infty\$ \text{c} \$\infty\$ \text{c} \$\infty\$ \text{c} \$\infty\$ \text{c} \$\infty\$ \text{c} \$\infty\$ \text{c} \$\infty\$ \text{c} \$\infty\$ \text{c} \$\infty\$ \text{c} \$\infty\$ \text{c} \$\infty\$ \text{c} \$\infty\$ \text{c} \$\infty\$ \text{c} \$\infty\$ \text{c} \$\infty\$ \text{c} \$\infty\$ \text{c} \$\infty\$ \text{c} \$\infty\$ \text{c} \$\infty\$ \text{c} \$\infty\$ \text{c} \$\infty\$ \text{c} \$\infty\$ \text{c} \$\infty\$ \text{c} \$\infty\$ \text{c} \$\infty\$ \text{c} \$\infty\$ \text{c} \$\infty\$ \text{c} \$\infty\$ \text{c} \$\infty\$ \text{c} \$\infty\$ \text{c} \$\infty\$ \text{c} \$\infty\$ \text{c} \$\infty\$ \text{c} \$\infty\$ \text{c} \$\infty\$ \text{c} \$\infty\$ \text{c} \$\infty\$ \text{c} \$\infty\$ \text{c} \$\infty\$ \text{c} \$\infty\$ \text{c} \$\infty\$ \text{c} \$\infty\$ \text{c} \$\infty\$ \text{c} \$\infty\$ \text{c} \$\infty\$ \text{c} \$\infty\$ \text{c} \$\infty\$ \text{c} \$\infty\$ \text{c} \$\infty\$ \text{c} \$\infty\$ \text{c} \$\infty\$ \text{c} \$\infty\$ \text{c} \$\infty\$ \text{c} \$\infty\$ \text{c} \$\infty\$ \text{c} \$\infty\$ \text{c} \$\infty\$ \\ \text{c} \$\infty\$ \\ \infty\$ \\	
, ž		T.C
Compensation paid to Post-masters on P. N. business,	848882888148814888888888888888888888888	14 33 1 90 0 74 1 70
Compensation paid to Post-masters on S. B. business.	\$ cts. 1 24 0 42 35 63 35 63 11 21 12 27 25 24 12 04	47 51
Compensation paid to Post-masters on M. O. business.	\$\\ \frac{\text{ct}}{100} \\ \frac{\text{ct}}{	
Total Amount of Postal Notes paid.	\$\text{cts}\$  \$\text{cts}\$  \$\text{cts}\$  \$\text{cts}\$  \$\text{cts}\$  \$\text{cts}\$  \$\text{cts}\$  \$\text{cts}\$  \$\text{cts}\$  \$\text{cts}\$  \$\text{cts}\$  \$\text{cts}\$  \$\text{cts}\$  \$\text{cts}\$  \$\text{cts}\$  \$\text{cts}\$  \$\text{cts}\$  \$\text{cts}\$  \$\text{cts}\$  \$\text{cts}\$  \$\text{cts}\$  \$\text{cts}\$  \$\text{cts}\$  \$\text{cts}\$  \$\text{cts}\$  \$\text{cts}\$  \$\text{cts}\$  \$\text{cts}\$  \$\text{cts}\$  \$\text{cts}\$  \$\text{cts}\$  \$\text{cts}\$  \$\text{cts}\$  \$\text{cts}\$  \$\text{cts}\$  \$\text{cts}\$  \$\text{cts}\$  \$\text{cts}\$  \$\text{cts}\$  \$\text{cts}\$  \$\text{cts}\$  \$\text{cts}\$  \$\text{cts}\$  \$\text{cts}\$  \$\text{cts}\$  \$\text{cts}\$  \$\text{cts}\$  \$\text{cts}\$  \$\text{cts}\$  \$\text{cts}\$  \$\text{cts}\$  \$\text{cts}\$  \$\text{cts}\$  \$\text{cts}\$  \$\text{cts}\$  \$\text{cts}\$  \$\text{cts}\$  \$\text{cts}\$  \$\text{cts}\$  \$\text{cts}\$  \$\text{cts}\$  \$\text{cts}\$  \$\text{cts}\$  \$\text{cts}\$  \$\text{cts}\$  \$\text{cts}\$  \$\text{cts}\$  \$\text{cts}\$  \$\text{cts}\$  \$\text{cts}\$  \$\text{cts}\$  \$\text{cts}\$  \$\text{cts}\$  \$\text{cts}\$  \$\text{cts}\$  \$\text{cts}\$  \$\text{cts}\$  \$\text{cts}\$  \$\text{cts}\$  \$\text{cts}\$  \$\text{cts}\$  \$\text{cts}\$  \$\text{cts}\$  \$\text{cts}\$  \$\text{cts}\$  \$\text{cts}\$  \$\text{cts}\$  \$\text{cts}\$  \$\text{cts}\$  \$\text{cts}\$  \$\text{cts}\$  \$\text{cts}\$  \$\text{cts}\$  \$\text{cts}\$  \$\text{cts}\$  \$\text{cts}\$  \$\text{cts}\$  \$\text{cts}\$  \$\text{cts}\$  \$\text{cts}\$  \$\text{cts}\$  \$\text{cts}\$  \$\text{cts}\$  \$\text{cts}\$  \$\text{cts}\$  \$\text{cts}\$  \$\text{cts}\$  \$\text{cts}\$  \$\text{cts}\$  \$\text{cts}\$  \$\text{cts}\$  \$\text{cts}\$  \$\text{cts}\$  \$\text{cts}\$  \$\text{cts}\$  \$\text{cts}\$  \$\text{cts}\$  \$\text{cts}\$  \$\text{cts}\$  \$\text{cts}\$  \$\text{cts}\$  \$\text{cts}\$  \$\text{cts}\$  \$\text{cts}\$  \$\text{cts}\$  \$\text{cts}\$  \$\text{cts}\$  \$\text{cts}\$  \$\text{cts}\$  \$\text{cts}\$  \$\text{cts}\$  \$\text{cts}\$  \$\text{cts}\$  \$\text{cts}\$  \$\text{cts}\$  \$\text{cts}\$  \$\text{cts}\$  \$\text{cts}\$  \$\text{cts}\$  \$\text{cts}\$  \$\text{cts}\$  \$\text{cts}\$  \$\text{cts}\$  \$\text{cts}\$  \$\text{cts}\$  \$\text{cts}\$  \$\	
d.	3 48888899498883888888888888888888888888	323
Total Amount of Money Orders paid.	28. 1. 1. 25. 25. 25. 25. 25. 25. 25. 25. 25. 25	116,791 22,113 3,469 7,037
Number of Money Orders paid.	28.1 1.1 1.1 1.2 1.2 1.2 1.2 1.2 1.2 1.2 1	7,811 798 148 230
Total Commission received from Public.	\$\\\ \text{cs}\\ \text{2.5}\\\ \text{2.5}\\\\\\\\\\\\\\\\\\\\\\\\\\\\\\\\\\\\	
	3 12212882126812564831485528682188514857486	7054
Total Amount of Money Orders issued.	\$\text{cfs}\$ \text{cfs}\$ \text	
Number of Money Orders issued.	2, 490 1, 739 888 888 888 889 1, 739 1, 820 1, 1, 1, 1, 1, 1, 1, 1, 1, 1, 1, 1, 1, 1	5,846 846 236 439
Gross Postal Revenue.	\$6 Cts.  \$5.66 7.3  \$5.67 5.48 6.94  \$5.68 5.48 6.94  \$5.68 5.48 6.94  \$5.68 5.48 6.94  \$5.68 5.48 6.94  \$5.68 5.48 6.94  \$5.68 5.48 6.94  \$5.68 5.48 6.94  \$5.68 5.48 6.94  \$5.68 5.48 6.94  \$5.68 5.48 6.94  \$5.68 5.48 6.94  \$5.68 5.48 6.94  \$5.68 5.48 6.94  \$5.68 5.48 6.94  \$5.68 5.48 6.94  \$5.68 5.48 6.94  \$5.68 5.48 6.94  \$5.68 5.48 6.94  \$5.68 5.48 6.94  \$5.68 5.48 6.94  \$5.68 5.48 6.94  \$5.68 5.48 6.94  \$5.68 5.48 6.94  \$5.68 5.48 6.94  \$5.68 5.48 6.94  \$5.68 5.48 6.94  \$5.68 5.48 6.94  \$5.68 5.48 6.94  \$5.68 5.48 6.94  \$5.68 5.48 6.94  \$5.68 5.48 6.94  \$5.68 5.48 6.94  \$5.68 5.48 6.94  \$5.68 5.48 6.94  \$5.68 5.48 6.94  \$5.68 5.48 6.94  \$5.68 5.48 6.94  \$5.68 5.48 6.94  \$5.68 5.48 6.94  \$5.68 5.48 6.94  \$5.68 5.48 6.94  \$5.68 5.48 6.94  \$5.68 5.48 6.94  \$5.68 5.48 6.94  \$5.68 5.48 6.94  \$5.68 5.48 6.94  \$5.68 5.48 6.94  \$5.68 5.48 6.94  \$5.68 5.48 6.94  \$5.68 5.48 6.94  \$5.68 5.48 6.94  \$5.68 5.48 6.94  \$5.68 5.48 6.94  \$5.68 5.48 6.94  \$5.68 5.48 6.94  \$5.68 5.48 6.94  \$5.68 5.48 6.94  \$5.68 5.48 6.94  \$5.68 5.48 6.94  \$5.68 5.48 6.94  \$5.68 5.48 6.94  \$5.68 5.48 6.94  \$5.68 5.48 6.94  \$5.68 5.48 6.94  \$5.68 5.48 6.94  \$5.68 5.48 6.94  \$5.68 5.48 6.94  \$5.68 5.48 6.94  \$5.68 5.48 6.94  \$5.68 5.48 6.94  \$5.68 5.48 6.94  \$5.68 5.48 6.94  \$5.68 5.48 6.94  \$5.68 5.48 6.94  \$5.68 5.48 6.94  \$5.68 5.48 6.94  \$5.68 5.48 6.94  \$5.68 5.48 6.94  \$5.68 5.48 6.94  \$5.68 5.48 6.94  \$5.68 5.48 6.94  \$5.68 5.48 6.94  \$5.68 5.48 6.94  \$5.68 5.48 6.94  \$5.68 5.48 6.94  \$5.68 5.48 6.94  \$5.68 5.48 6.94  \$5.68 5.48 6.94  \$5.68 5.48 6.94  \$5.68 5.48 6.94  \$5.68 5.48 6.94  \$5.68 5.48 6.94  \$5.68 5.48 6.94  \$5.68 5.48 6.94  \$5.68 5.48 6.94  \$5.68 5.48 6.94  \$5.68 5.48 6.94  \$5.68 5.48 6.94  \$5.68 5.48 6.94  \$5.68 5.48 6.94  \$5.68 5.48 6.94  \$5.68 5.48 6.94  \$5.68 5.48 6.94  \$5.68 5.48 6.94  \$5.68 5.48 6.94  \$5.68 5.48 6.94  \$5.68 5.48 6.94  \$5.68 5.48 6.94  \$5.68 5.48 6.94  \$5.68 5.48 6.94  \$5.68 5.48 6.94  \$5.68 5.48 6.94  \$5.68 5.48 6.94  \$5.68 5.48 6.94  \$5.68 5.48 6.94  \$5.68 5.48 6.94  \$5.68 5.48 6.94  \$5.68 5.48 6.94  \$5.	
Name of Office.	Scotsburn Station Sheet Harbour Shelburne Shelburne Shubenacadie Sourerset Southampton South Parnington South Parnington South Parnington South Mailand South Ohio Springfield Springfield Springfield Springfield Springfield Springfield Springfield Springfield Springfield Springfield Springfield Springfiel Springfiel Springfiel Springfiel Springfiel Springfiel Springfiel Springfiel Springfiel Thombon's Station Thorburn Thorburn Thorburn Thorburn Thorburn Thorburn Thorburn Thorburn Thorburn Thorburn Thorburn Thorburn Thorburn Thorburn Thorburn Thorburn Thorburn Thorburn Thorburn Thorburn Thorburn Thorburn Thorburn Thorburn Thorburn Theaten	Truro Tusket Tusket Wedge Upper Musquodoboit

SESSIONAL	PAPER	No. 24
-----------	-------	--------

SESSIONAL PAPER No. 24	
	10,034 39
	14,667 52
\$29,000   1,100   1,100   1,100   1,100   1,100   1,100   1,100   1,100   1,100   1,100   1,100   1,100   1,100   1,100   1,100   1,100   1,100   1,100   1,100   1,100   1,100   1,100   1,100   1,100   1,100   1,100   1,100   1,100   1,100   1,100   1,100   1,100   1,100   1,100   1,100   1,100   1,100   1,100   1,100   1,100   1,100   1,100   1,100   1,100   1,100   1,100   1,100   1,100   1,100   1,100   1,100   1,100   1,100   1,100   1,100   1,100   1,100   1,100   1,100   1,100   1,100   1,100   1,100   1,100   1,100   1,100   1,100   1,100   1,100   1,100   1,100   1,100   1,100   1,100   1,100   1,100   1,100   1,100   1,100   1,100   1,100   1,100   1,100   1,100   1,100   1,100   1,100   1,100   1,100   1,100   1,100   1,100   1,100   1,100   1,100   1,100   1,100   1,100   1,100   1,100   1,100   1,100   1,100   1,100   1,100   1,100   1,100   1,100   1,100   1,100   1,100   1,100   1,100   1,100   1,100   1,100   1,100   1,100   1,100   1,100   1,100   1,100   1,100   1,100   1,100   1,100   1,100   1,100   1,100   1,100   1,100   1,100   1,100   1,100   1,100   1,100   1,100   1,100   1,100   1,100   1,100   1,100   1,100   1,100   1,100   1,100   1,100   1,100   1,100   1,100   1,100   1,100   1,100   1,100   1,100   1,100   1,100   1,100   1,100   1,100   1,100   1,100   1,100   1,100   1,100   1,100   1,100   1,100   1,100   1,100   1,100   1,100   1,100   1,100   1,100   1,100   1,100   1,100   1,100   1,100   1,100   1,100   1,100   1,100   1,100   1,100   1,100   1,100   1,100   1,100   1,100   1,100   1,100   1,100   1,100   1,100   1,100   1,100   1,100   1,100   1,100   1,100   1,100   1,100   1,100   1,100   1,100   1,100   1,100   1,100   1,100   1,100   1,100   1,100   1,100   1,100   1,100   1,100   1,100   1,100   1,100   1,100   1,100   1,100   1,100   1,100   1,100   1,100   1,100   1,100   1,100   1,100   1,100   1,100   1,100   1,100   1,100   1,100   1,100   1,100   1,100   1,100   1,100   1,100   1,100   1,100   1,100   1,100   1,100   1,100   1,100   1,100   1,100   1,100   1,10	50 192, 949 95
	1,504 55
	306 37
	11,823 46
68 68 68 68 68 68 68 68 68 68 68 68 68 6	151,821 61
25	2,953,677 52 1
27.0 27.1 27.1 27.1 28.2 28.2 28.2 28.2 28.2 28.3 28.3 28.3 28.3 28.3 28.3 28.3 28.3 28.3 28.3 28.3 28.3 28.3 28.3 28.3 28.3 28.3 28.3 28.3 28.3 28.3 28.3 28.3 28.3 28.3 28.3 28.3 28.3 28.3 28.3 28.3 28.3 28.3 28.3 28.3 28.3 28.3 28.3 28.3 28.3 28.3 28.3 28.3 28.3 28.3 28.3 28.3 28.3 28.3 28.3 28.3 28.3 28.3 28.3 28.3 28.3 28.3 28.3 28.3 28.3 28.3 28.3 28.3 28.3 28.3 28.3 28.3 28.3 28.3 28.3 28.3 28.3 28.3 28.3 28.3 28.3 28.3 28.3 28.3 28.3 28.3 28.3 28.3 28.3 28.3 28.3 28.3 28.3 28.3 28.3 28.3 28.3 28.3 28.3 28.3 28.3 28.3 28.3 28.3 28.3 28.3 28.3 28.3 28.3 28.3 28.3 28.3 28.3 28.3 28.3 28.3 28.3 28.3 28.3 28.3 28.3 28.3 28.3 28.3 28.3 28.3 28.3 28.3 28.3 28.3 28.3 28.3 28.3 28.3 28.3 28.3 28.3 28.3 28.3 28.3 28.3 28.3 28.3 28.3 28.3 28.3 28.3 28.3 28.3 28.3 28.3 28.3 28.3 28.3 28.3 28.3 28.3 28.3 28.3 28.3 28.3 28.3 28.3 28.3 28.3 28.3 28.3 28.3 28.3 28.3 28.3 28.3 28.3 28.3 28.3 28.3 28.3 28.3 28.3 28.3 28.3 28.3 28.3 28.3 28.3 28.3 28.3 28.3 28.3 28.3 28.3 28.3 28.3 28.3 28.3 28.3 28.3 28.3 28.3 28.3 28.3 28.3 28.3 28.3 28.3 28.3 28.3 28.3 28.3 28.3 28.3 28.3 28.3 28.3 28.3 28.3 28.3 28.3 28.3 28.3 28.3 28.3 28.3 28.3 28.3 28.3 28.3 28.3 28.3 28.3 28.3 28.3 28.3 28.3 28.3 28.3 28.3 28.3 28.3 28.3 28.3 28.3 28.3 28.3 28.3 28.3 28.3 28.3 28.3 28.3 28.3 28.3 28.3 28.3 28.3 28.3 28.3 28.3 28.3 28.3 28.3 28.3 28.3 28.3 28.3 28.3 28.3 28.3 28.3 28.3 28.3 28.3 28.3 28.3 28.3 28.3 28.3 28.3 28.3 28.3 28.3 28.3 28.3 28.3 28.3 28.3 28.3 28.3 28.3 28.3 28.3 28.3 28.3 28.3 28.3 28.3 28.3 28.3 28.3 28.3 28.3 28.3 28.3 28.3 28.3 28.3 28.3 28.3 28.3 28.3 28.3 28.3 28.3 28.3 28.3 28.3 28.3 28.3 28.3 28.3 28.3 28.3 28.3 28.3 28.3 28.3 28.3 28.3 28.3 28.3 28.3 28.3 28.3 28.3 28.3 28.3 28.3	101,671
25   :   :   :   :   :   :   :   :   :	22,008 42
7.28 8.25 8.25 8.25 8.25 8.25 8.25 8.25 8.25 8.25 8.25 8.25 8.25 8.25 8.25 8.25 8.25 8.25 8.25 8.25 8.25 8.25 8.25 8.25 8.25 8.25 8.25 8.25 8.25 8.25 8.25 8.25 8.25 8.25 8.25 8.25 8.25 8.25 8.25 8.25 8.25 8.25 8.25 8.25 8.25 8.25 8.25 8.25 8.25 8.25 8.25 8.25 8.25 8.25 8.25 8.25 8.25 8.25 8.25 8.25 8.25 8.25 8.25 8.25 8.25 8.25 8.25 8.25 8.25 8.25 8.25 8.25 8.25 8.25 8.25 8.25 8.25 8.25 8.25 8.25 8.25 8.25 8.25 8.25 8.25 8.25 8.25 8.25 8.25 8.25 8.25 8.25 8.25 8.25 8.25 8.25 8.25 8.25 8.25 8.25 8.25 8.25 8.25 8.25 8.25 8.25 8.25 8.25 8.25 8.25 8.25 8.25 8.25 8.25 8.25 8.25 8.25 8.25 8.25 8.25 8.25 8.25 8.25 8.25 8.25 8.25 8.25 8.25 8.25 8.25 8.25 8.25 8.25 8.25 8.25 8.25 8.25 8.25 8.25 8.25 8.25 8.25 8.25 8.25 8.25 8.25 8.25 8.25 8.25 8.25 8.25 8.25 8.25 8.25 8.25 8.25 8.25 8.25 8.25 8.25 8.25 8.25 8.25 8.25 8.25 8.25 8.25 8.25 8.25 8.25 8.25 8.25 8.25 8.25 8.25 8.25 8.25 8.25 8.25 8.25 8.25 8.25 8.25 8.25 8.25 8.25 8.25 8.25 8.25 8.25 8.25 8.25 8.25 8.25 8.25 8.25 8.25 8.25 8.25 8.25 8.25 8.25 8.25 8.25 8.25 8.25 8.25 8.25 8.25 8.25 8.25 8.25 8.25 8.25 8.25 8.25 8.25 8.25 8.25 8.25 8.25 8.25 8.25 8.25 8.25 8.25 8.25 8.25 8.25 8.25 8.25 8.25 8.25 8.25 8.25 8.25 8.25 8.25 8.25 8.25 8.25 8.25 8.25 8.25 8.25 8.25 8.25 8.25 8.25 8.25 8.25 8.25 8.25 8.25 8.25 8.25 8.25 8.25 8.25 8.25 8.25 8.25 8.25 8.25 8.25 8.25 8.25 8.25 8.25 8.25 8.25 8.25 8.25 8.25 8.25 8.25 8.25 8.25 8.25 8.25 8.25 8.25 8.25 8.25 8.25 8.25 8.25 8.25 8.25 8.25 8.25 8.25 8.25 8.25 8.25 8.25 8.25 8.25 8.25 8.25 8.25 8.25 8.25 8.25 8.25 8.25 8.25 8.25 8.25 8.25 8.25 8.25 8.25 8.25 8.25 8.25 8.25 8.25 8.25 8.25 8.25 8.25 8.25 8.25 8.25 8.25 8.25 8.25 8.25 8.25 8.25 8.25 8.25 8.25 8.25 8.25 8.25 8.25 8.25 8.25 8.25	3,863,258 73
1, 129 1, 129	278,631
	516,630 82
Upper Stewiacke Wallace Wallace Wateriel Waveriel West Arichat West Bay West Core West Core West Core West Pulmico West Pulmico West Pulmico West Pulmico West Pulmico West Pulmico West Pulmico West Pulmico West Pulmico West Pulmico West Pulmico West Pulmico West Pulmico West Pulmico West Pulmico West Pulmico West River Station West River Station West River Station West River Station West River Station West River Station West River Station West River Station West River Station West River Station West River Station West River Station West River Station West River Station West River Station West River Station West River Station West River Station West River Station West River Station West River Station West River Station West River Station West River Station West River Station West River Station West River Station West River Station West River Station West River Station West River Station West River Station West River Station West River Station West River Station West River Station West River Station West River Station West River Station West River Station West River Station West River Station West River Station West River Station West River Station West River Station West River Station West River Station West River Station West River Station West River Station West River Station West River Station West River Station West River Station West River Station West River Station West River Station West River Station West River Station West River Station West River Station West River Station West River Station West River Station West River Station West River Station West River Station West River Station West River Station West River Station West River Station West River Station West River Station West River Station West River Station West River Station West River Station West River Station West River Station West River Station West River Station West River Station West River Station West River Station West River Station West River Station West River Station West River Station West River Station West River Station West Ri	Lotals

c Including commission on box rents. 3. b Accounting from July 1, 1908. f Non-accounting from June 1, 1908. a Non-accounting from May 1, 1908.
c Including \$365 arrears.

d Including \$6 85 arrears night

#### APPENDIX C-Continued.

## PROVINCE OF NEW BRUNSWICK.

STATEMENT showing the Accounting Offices in operation, the Gross Postal Revenue, the number and amount of Money Orders issued and paid, and the amount of Commission thereon; the value of Postal Notes paid; and the Compensation, Salary and Allowances paid to the Postmaster at each Office respectively, during the year ended March 31, 1909.

						9	-10	EDV	VARD	VII.,	A. 1	910
ds ds tr.	cts.	888				388			8888			
Allow- ance towards Rent, Fuel and Light.	69	 38 13	58.2		26 :	922	38	<u>:</u>	3883			20.
Forward Allo.v- ance.	& cts.	32 36 4 00 20 00		- , -	360 00 3		3 00		116 00	34 00 22 75	34 00	-
Salary.	& cts.	384 00 177 00 72 00										
Compensation paid to Postmasters on P. N. business.	\$ cts.								4.70 c			
Compen- Costion project to Post- masters non S. B. on Susiness.	& cts.	11 02	10 80	: :	2 90 16 12		0.23		17 24 1 46		15 23	3 30
Compen-Sation E paid to FPost-masters mon M. O. or business.	\$ cts.	39 78 22 28 14 12										
Total Coordinate Samount of Postal m Notes on paid.	\$ cts.	192 88 78 90 37 55										_
Total A Amount of Money Orders paid.	s cts.	3,062 43 1,204 81 828 34										
Number of Money Orders O		202 76	334	8118 218	1,221	87 <del>28</del> 29	120 92	423	119 493 EE	3,040 1,040	221	647
Total Commission Sion received from Public.	\$ cts.	71 77 47 07 26 66										
Total Amount of Money Orders issued.	& cts.	14,319 33 9,627 72 5,158 96										
Number of Money Orders issued.		944 538 335	823 411	323 3353 3363 3363 3363	1,339	1,128 719 344	386 284	218 164 89	815 1,584	5,169	310 639 500	1,370
Gross Postal Revenue.	& cts.	600 87 332 70 149 22	714 48 506 18	301 20 301 20 344 89	849 15 3,762 70		355 87 699 38	72 94 235 66 1 119 09	541 39 906 71		437 66 717 95 196 11	946 91
Name of Office.		Albert. Alma. Anagance.	Andover.	Baker Brook Bass River	Bath Bathurst	Bayfield. Beaver Harbour	Benton.	Bloomfield Sta Boiestown	Bristol. Buctouche. Buntt's Comon	Butternut Ridge Campbellton	Campo Bello Canterbury Sta. Cape Bald	Caraquet

SESSIONAL PAPER No. 24
8:8888888:88888888888888888888888888888
# 188
: : : : : : : : : : : : : : : : : : :
4554 85 85 85 85 85 85 85 85 85 85 85 85 85
<del>28899888888888888888888888888888888888</del>
65
2 942243 942243 942243 942243 942243 942243 942243 942243 942243 942243 942243 942243 942243 942243 942243 942243 942243 942243 942243 942243 942243 942243 942243 942243 942243 942243 942243 942243 942243 942243 942243 942243 942243 942243 942243 942243 942243 942243 942243 942243 942243 942243 942243 942243 942243 942243 942243 942243 942243 942243 942243 942243 942243 942243 942243 942243 942243 942243 942243 942243 942243 942243 942243 942243 942243 942243 942243 942243 942243 942243 942243 942243 942243 942243 942243 942243 942243 942243 942243 942243 94243 94243 94243 94243 94243 94243 94243 94243 94243 94243 94243 94243 94243 94243 94243 94243 94243 94243 94243 94243 94243 94243 94243 94243 94243 94243 94243 94243 94243 94243 94243 94243 94243 94243 94243 94243 94243 94243 94243 94243 94243 9424 9424
SUBPRESENTA 4 SECTIONS AND SECTION SERVICES OF SECTION SERVICES OF SECTION SECTION SECTION SECTION SECTION SECTION SECTION SECTION SECTION SECTION SECTION SECTION SECTION SECTION SECTION SECTION SECTION SECTION SECTION SECTION SECTION SECTION SECTION SECTION SECTION SECTION SECTION SECTION SECTION SECTION SECTION SECTION SECTION SECTION SECTION SECTION SECTION SECTION SECTION SECTION SECTION SECTION SECTION SECTION SECTION SECTION SECTION SECTION SECTION SECTION SECTION SECTION SECTION SECTION SECTION SECTION SECTION SECTION SECTION SECTION SECTION SECTION SECTION SECTION SECTION SECTION SECTION SECTION SECTION SECTION SECTION SECTION SECTION SECTION SECTION SECTION SECTION SECTION SECTION SECTION SECTION SECTION SECTION SECTION SECTION SECTION SECTION SECTION SECTION SECTION SECTION SECTION SECTION SECTION SECTION SECTION SECTION SECTION SECTION SECTION SECTION SECTION SECTION SECTION SECTION SECTION SECTION SECTION SECTION SECTION SECTION SECTION SECTION SECTION SECTION SECTION SECTION SECTION SECTION SECTION SECTION SECTION SECTION SECTION SECTION SECTION SECTION SECTION SECTION SECTION SECTION SECTION SECTION SECTION SECTION SECTION SECTION SECTION SECTION SECTION SECTION SECTION SECTION SECTION SECTION SECTION SECTION SECTION SECTION SECTION SECTION SECTION SECTION SECTION SECTION SECTION SECTION SECTION SECTION SECTION SECTION SECTION SECTION SECTION SECTION SECTION SECTION SECTION SECTION SECTION SECTION SECTION SECTION SECTION SECTION SECTION SECTION SECTION SECTION SECTION SECTION SECTION SECTION SECTION SECTION SECTION SECTION SECTION SECTION SECTION SECTION SECTION SECTION SECTION SECTION SECTION SECTION SECTION SECTION SECTION SECTION SECTION SECTION SECTION SECTION SECTION SECTION SECTION SECTION SECTION SECTION SECTION SECTION SECTION SECTION SECTION SECTION SECTION SECTION SECTION SECTION SECTION SECTION SECTION SECTION SECTION SECTION SECTION SECTION SECTION SECTION SECTION SECTION SECTION SECTION SECTION SECTION SECTION SECTION SECTION SECTION SECTION SECTION SECTION SECTION SECTION SECTION SEC
· · · · · · · · · · · · · · · · · · ·
8 8 8 8 0 0 0 0 0 0 0 0 0 0 0 0 0 0 0 0
- 5 8 8 8 8 8 8 8 8 8 8 8 8 8 8 8 8 8 8
45228328288288288282222223232323282828282
organistants as a social transfer of the social transfer of the social transfer of the social transfer of the social transfer of the social transfer of the social transfer of the social transfer of the social transfer of the social transfer of the social transfer of the social transfer of the social transfer of the social transfer of the social transfer of the social transfer of the social transfer of the social transfer of the social transfer of the social transfer of the social transfer of the social transfer of the social transfer of the social transfer of the social transfer of the social transfer of the social transfer of the social transfer of the social transfer of the social transfer of the social transfer of the social transfer of the social transfer of the social transfer of the social transfer of the social transfer of the social transfer of the social transfer of the social transfer of the social transfer of the social transfer of the social transfer of the social transfer of the social transfer of the social transfer of the social transfer of the social transfer of the social transfer of the social transfer of the social transfer of the social transfer of the social transfer of the social transfer of the social transfer of the social transfer of the social transfer of the social transfer of the social transfer of the social transfer of the social transfer of the social transfer of the social transfer of the social transfer of the social transfer of the social transfer of the social transfer of the social transfer of the social transfer of the social transfer of the social transfer of the social transfer of the social transfer of the social transfer of the social transfer of the social transfer of the social transfer of the social transfer of the social transfer of the social transfer of the social transfer of the social transfer of the social transfer of the social transfer of the social transfer of the social transfer of the social transfer of the social transfer of the social transfer of the soci
404/41/200001012011000014000000000000000
24 4 2
242822223242232423242324232422222222222
30,242 30,242 30,242 30,242 30,242 30,242 30,242 30,242 30,242 30,242 30,242 30,242 30,242 30,242 30,242 30,242 30,242 30,242 30,242 30,242 30,242 30,242 30,242 30,242 30,242 30,242 30,242 30,242 30,242 30,242 30,242 30,242 30,242 30,242 30,242 30,242 30,242 30,242 30,242 30,242 30,242 30,242 30,242 30,242 30,242 30,242 30,242 30,242 30,242 30,242 30,242 30,242 30,242 30,242 30,242 30,242 30,242 30,242 30,242 30,242 30,242 30,242 30,242 30,242 30,242 30,242 30,242 30,242 30,242 30,242 30,242 30,242 30,242 30,242 30,242 30,242 30,242 30,242 30,242 30,242 30,242 30,242 30,242 30,242 30,242 30,242 30,242 30,242 30,242 30,242 30,242 30,242 30,242 30,242 30,242 30,242 30,242 30,242 30,242 30,242 30,242 30,242 30,242 30,242 30,242 30,242 30,242 30,242 30,242 30,242 30,242 30,242 30,242 30,242 30,242 30,242 30,242 30,242 30,242 30,242 30,242 30,242 30,242 30,242 30,242 30,242 30,242 30,242 30,242 30,242 30,242 30,242 30,242 30,242 30,242 30,242 30,242 30,242 30,242 30,242 30,242 30,242 30,242 30,242 30,242 30,242 30,242 30,242 30,242 30,242 30,242 30,242 30,242 30,242 30,242 30,242 30,242 30,242 30,242 30,242 30,242 30,242 30,242 30,242 30,242 30,242 30,242 30,242 30,242 30,242 30,242 30,242 30,242 30,242 30,242 30,242 30,242 30,242 30,242 30,242 30,242 30,242 30,242 30,242 30,242 30,242 30,242 30,242 30,242 30,242 30,242 30,242 30,242 30,242 30,242 30,242 30,242 30,242 30,242 30,242 30,242 30,242 30,242 30,242 30,242 30,242 30,242 30,242 30,242 30,242 30,242 30,242 30,242 30,242 30,242 30,242 30,242 30,242 30,242 30,242 30,242 30,242 30,242 30,242 30,242 30,242 30,242 30,242 30,242 30,242 30,242 30,242 30,242 30,242 30,242 30,242 30,242 30,242 30,242 30,242 30,242 30,242 30,242 30,242 30,242 30,242 30,242 30,242 30,242 30,242 30,242 30,242 30,242 30,242 30,242 30,242
<u> </u>
မ် မေးမေးမေးမေးမေးမေးမေးမေးမေးမေးမေးမေးမေးမ
188888888888888888888888888888888888888
2
######################################
18, 18, 18, 18, 18, 18, 18, 18, 18, 18,
004H 00 00 HD HH 4 H H H H H H H
55-56-56-56-56-56-56-56-56-56-56-56-56-5
258 268 268 268 268 268 268 268 26
F=rxcacxequatescetiscratescetore-sidescixscratescetore
28 527 11 11 11 11 11 11 11 11 11 11 11 11 11
### ### ##############################
Multiple on the control of the control of the control of the control of the control of the control of the control of the control of the control of the control of the control of the control of the control of the control of the control of the control of the control of the control of the control of the control of the control of the control of the control of the control of the control of the control of the control of the control of the control of the control of the control of the control of the control of the control of the control of the control of the control of the control of the control of the control of the control of the control of the control of the control of the control of the control of the control of the control of the control of the control of the control of the control of the control of the control of the control of the control of the control of the control of the control of the control of the control of the control of the control of the control of the control of the control of the control of the control of the control of the control of the control of the control of the control of the control of the control of the control of the control of the control of the control of the control of the control of the control of the control of the control of the control of the control of the control of the control of the control of the control of the control of the control of the control of the control of the control of the control of the control of the control of the control of the control of the control of the control of the control of the control of the control of the control of the control of the control of the control of the control of the control of the control of the control of the control of the control of the control of the control of the control of the control of the control of the control of the control of the control of the control of the control of the control of the control of the control of the control of the control of the control of the control of the control of the control of the control of the contr
treville.  1, 1813  1, 1813  1, 1813  1, 1813  1, 1813  1, 18 3, 18 6, 18 6, 18 6, 18 6, 18 6, 18 6, 18 6, 18 6, 18 6, 18 6, 18 6, 18 6, 18 6, 18 6, 18 6, 18 6, 18 6, 18 6, 18 6, 18 6, 18 6, 18 6, 18 6, 18 6, 18 6, 18 6, 18 6, 18 6, 18 6, 18 6, 18 6, 18 6, 18 6, 18 6, 18 6, 18 6, 18 6, 18 6, 18 6, 18 6, 18 6, 18 6, 18 6, 18 6, 18 6, 18 6, 18 6, 18 6, 18 6, 18 6, 18 6, 18 6, 18 6, 18 6, 18 6, 18 6, 18 6, 18 6, 18 6, 18 6, 18 6, 18 6, 18 6, 18 6, 18 6, 18 6, 18 6, 18 6, 18 6, 18 6, 18 6, 18 6, 18 6, 18 6, 18 6, 18 6, 18 6, 18 6, 18 6, 18 6, 18 6, 18 6, 18 6, 18 6, 18 6, 18 6, 18 6, 18 6, 18 6, 18 6, 18 6, 18 6, 18 6, 18 6, 18 6, 18 6, 18 6, 18 6, 18 6, 18 6, 18 6, 18 6, 18 6, 18 6, 18 6, 18 6, 18 6, 18 6, 18 6, 18 6, 18 6, 18 6, 18 6, 18 6, 18 6, 18 6, 18 6, 18 6, 18 6, 18 6, 18 6, 18 6, 18 6, 18 6, 18 6, 18 6, 18 6, 18 6, 18 6, 18 6, 18 6, 18 6, 18 6, 18 6, 18 6, 18 6, 18 6, 18 6, 18 6, 18 6, 18 6, 18 6, 18 6, 18 6, 18 6, 18 6, 18 6, 18 6, 18 6, 18 6, 18 6, 18 6, 18 6, 18 6, 18 6, 18 6, 18 6, 18 6, 18 6, 18 6, 18 6, 18 6, 18 6, 18 6, 18 6, 18 6, 18 6, 18 6, 18 6, 18 6, 18 6, 18 6, 18 6, 18 6, 18 6, 18 6, 18 6, 18 6, 18 6, 18 6, 18 6, 18 6, 18 6, 18 6, 18 6, 18 6, 18 6, 18 6, 18 6, 18 6, 18 6, 18 6, 18 6, 18 6, 18 6, 18 6, 18 6, 18 6, 18 6, 18 6, 18 6, 18 6, 18 6, 18 6, 18 6, 18 6, 18 6, 18 6, 18 6, 18 6, 18 6, 18 6, 18 6, 18 6, 18 6, 18 6, 18 6, 18 6, 18 6, 18 6, 18 6, 18 6, 18 6, 18 6, 18 6, 18 6, 18 6, 18 6, 18 6, 18 6, 18 6, 18 6, 18 6, 18 6, 18 6, 18 6, 18 6, 18 6, 18 6, 18 6, 18 6, 18 6, 18 6, 18 6, 18 6, 18 6, 18 6, 18 6, 18 6, 18 6, 18 6, 18 6, 18 6, 18 6, 18 6, 18 6, 18 6, 18 6, 18 6, 18 6, 18 6, 18 6, 18 6, 18 6, 18 6, 18 6, 18 6, 18 6, 18 6, 18 6, 18 6, 18 6, 18 6, 18 6, 18 6, 18 6, 18 6, 18 6, 18 6, 18 6, 18 6, 18 6, 18 6, 18 6, 18 6, 18 6, 18 6, 18 6, 18 6, 18 6, 18 6, 18 6, 18 6, 18 6, 18 6, 18 6, 18 6, 18 6, 18 6, 18 6, 18 6, 18 6, 18 6, 18 6, 18 6, 18 6, 18 6, 18 6, 18 6, 18 6, 18 6, 18 6, 18 6, 18 6, 18 6, 18 6, 18 6, 18 6, 18 6, 18 6, 18 6, 18 6, 18 6, 18 6, 18 6, 18 6, 18 6, 18 6, 18 6, 18 6, 1
Centravilla. Chatham. Chatham. Chatham. Clair. Collina. Collina. Collina. Collina. Collina. Collina. Collina. Collina. Collina. Cross Creek. Dalkousie. Dabkown. Dowkown. Dowkown. Dowkown. Dowkown. Dowkown. Ekl Kiver Crossing Ekl Kiver Crossing Ekl Kiver Crossing Ekl Kiver Crossing Ekl Kiver Crossing Ekl Kiver Crossing Ekl Kiver Crossing Ekl Kiver Crossing Ekl Kiver Crossing Ekl Kiver Crossing Ekl Kiver Crossing Ekl Kiver Crossing Ekl Kiver Crossing Ekl Kiver Crossing Ekl Kiver Crossing Ekl Kiver Crossing Ekl Kiver Crossing Ekl Kiver Crossing Ekler Crossing Ekl Kiver Crossing Ekler Cro
VODDDDOOSSSAAAAAAAAAAAAAAAAAAAAAAAAAAAAA

b Including commission on box rents. a Non-accounting from Nov. 1, 1908 to Jan. 31, 1909.

APPENDIX C-Continued.

Statement showing the Accounting Offices in operation, &c., in New Brunswick—Continued.

												)-1	O F	יח:	Λ/Δ	ВL	١ (	/11		Δ	10	10
Allow- ance towards Rent, Fuel and Light.	& cts.	13 00 19 00 8 6				00 9					3 ::	38 98	8	:	:8	88	38	38	3	38		8
Forward Allow- ance.	& cts.	18 00 18 00	40		16 00	13 38	94.00	i :	n	74 00	230	9 9		566	n6 50	128	042	104	190	1 15	1 <del>1</del> 2	
Salary.	& cts.	123 00																				
Compensation paid to Post-masters on P. N. business.	\$ cts.	2 79 0 65	000			1 13 2 26			4. c.1	2 74		1 71		_	-				_		17 19 5 80	3 44
Compensation paid to Postmasters on S. B. business.	& cts.	0 19			42.20				23 28		89 48	:		1 10		0 14	G L	21 1			3.04	,
Compensation paid to Post-masters on M. O. business.	& cts.	5 39	11 69																			
Total Amount of Postal Notes paid.	s cts.	74 31 18 35																				
Total Amount of Money-Orders paid.	& cts.	1,681 20					503 09		2,195 14 4,856 64				349 1.	39,388 32	936 75	3,384 63	1,241 32	3.308 19	5,988 70	10,464 46	7 814 15	1,640,69
Number of Money Orders paid.		95	37	34	328	293 43	, 59	75	13 <u>4</u>	162	10,163		24	1,519	51	189	515 615 615 615 615 615 615 615 615 615	167	285	268	210	116
Total Commission sion received from Public.	& cts.	10 28 11 30																				
Total Amount of MoneyOrders issued.	& cts.	2,124 17																				
Number of Money Orders issued.		111		817	1,472	597 59	193	239	633 942	614	7,036	309	98	ಯ್		692	547	325	940	526	1 097	1
Gross Postal Revenue.	& cts.			206 86	1,354 32	1,553 61	199 01		552 78		28,482 70	108 91			261 25		836 59				1,688 01	2012,1
Name of Office.		Kingston, Kings	Lepreaux	Lord's Cove.	Lower Caraquet	Marysville	Meductic	Middle Sackville	Millerton	Millville	Moncton	Mount Carmel	b Nauwigewank.	Newcastle	Newcastle Creek	North Head	Norton.	Oak Foint	Ossekeag.	Penobsquis	Perth	Detit Docker

SESSIONAL PAPER No. 24	
25 00 00 00 00 00 00 00 00 00 00 00 00 00	880 00 00 00 00 00 00 00 00 00 00 00 00
: : : : : : : : : : : : : : : : : : :	
:8:8:8:8:8:3:::::::::::::::::::::::::::	: :::::::::::::::::::::::::::::::::::::
85 44 0 0 0 0 0 0 0 0 0 0 0 0 0 0 0 0 0 0	88 4 2 4 2 8 1 8 1 8 1 8 1 8 1 8 1 8 1 8 1 8 1 8
888888888888888888888888888888888888888	683000000000000000000000000000000000000
28. 28. 28. 28. 28. 28. 28. 28. 28. 28.	250 250 250 250 250 250 250 250 250 250
2545534: 19264 254555468113811381 19264 2545554681138113811381 19264	. 0208 : :12 :408807:217:45888
004P 40P-0000040-4 0001 500040-000040-4	2010 :: 122 :: 10244204112-01
	3
33.4	7 833 0 273 0 273 13 20 14 85 14 85 2 35
	113881
48.38.98.98.98.98.98.98.98.98.98.98.98.98.98	11
244 25 H H 200 H E	
5368758865885887883:	
35.55	87.3 1.8 1.16 1.16 1.16 1.16 1.16 1.16 1.16
	: र्वे : : : : : : : : : : : : : : : : : : :
<u>54992642946946946886</u>	28 28 28 28 28 28 28 28 28 28 28 28 28 2
9,12,00 9,12,00 9,12,00 9,12,00 9,12,00 9,12,00 9,12,00 9,12,00 9,12,00 9,12,00 9,12,00 9,12,00 9,12,00 9,12,00 9,12,00 9,12,00 9,12,00 9,12,00 9,12,00 9,12,00 9,12,00 9,12,00 9,12,00 9,12,00 9,12,00 9,12,00 9,12,00 9,12,00 9,12,00 9,12,00 9,12,00 9,12,00 9,12,00 9,12,00 9,12,00 9,12,00 9,12,00 9,12,00 9,12,00 9,12,00 9,12,00 9,12,00 9,12,00 9,12,00 9,12,00 9,12,00 9,12,00 9,12,00 9,12,00 9,12,00 9,12,00 9,12,00 9,12,00 9,12,00 9,12,00 9,12,00 9,12,00 9,12,00 9,12,00 9,12,00 9,12,00 9,12,00 9,12,00 9,12,00 9,12,00 9,12,00 9,12,00 9,12,00 9,12,00 9,12,00 9,12,00 9,12,00 9,12,00 9,12,00 9,12,00 9,12,00 9,12,00 9,12,00 9,12,00 9,12,00 9,12,00 9,12,00 9,12,00 9,12,00 9,12,00 9,12,00 9,12,00 9,12,00 9,12,00 9,12,00 9,12,00 9,12,00 9,12,00 9,12,00 9,12,00 9,12,00 9,12,00 9,12,00 9,12,00 9,12,00 9,12,00 9,12,00 9,12,00 9,12,00 9,12,00 9,12,00 9,12,00 9,12,00 9,12,00 9,12,00 9,12,00 9,12,00 9,12,00 9,12,00 9,12,00 9,12,00 9,12,00 9,12,00 9,12,00 9,12,00 9,12,00 9,12,00 9,12,00 9,12,00 9,12,00 9,12,00 9,12,00 9,12,00 9,12,00 9,12,00 9,12,00 9,12,00 9,12,00 9,12,00 9,12,00 9,12,00 9,12,00 9,12,00 9,12,00 9,12,00 9,12,00 9,12,00 9,12,00 9,12,00 9,12,00 9,12,00 9,12,00 9,12,00 9,12,00 9,12,00 9,12,00 9,12,00 9,12,00 9,12,00 9,12,00 9,12,00 9,12,00 9,12,00 9,12,00 9,12,00 9,12,00 9,12,00 9,12,00 9,12,00 9,12,00 9,12,00 9,12,00 9,12,00 9,12,00 9,12,00 9,12,00 9,12,00 9,12,00 9,12,00 9,12,00 9,12,00 9,12,00 9,12,00 9,12,00 9,12,00 9,12,00 9,12,00 9,12,00 9,12,00 9,12,00 9,12,00 9,12,00 9,12,00 9,12,00 9,12,00 9,12,00 9,12,00 9,12,00 9,12,00 9,12,00 9,12,00 9,12,00 9,12,00 9,12,00 9,12,00 9,12,00 9,12,00 9,12,00 9,12,00 9,12,00 9,12,00 9,12,00 9,12,00 9,12,00 9,12,00 9,12,00 9,12,00 9,12,00 9,12,00 9,12,00 9,12,00 9,12,00 9,12,00 9,12,00 9,12,00 9,12,00 9,12,00 9,12,00 9,12,00 9,12,00 9,12,00 9,12,00 9,12,00 9,12,00 9,12,00 9,12,00 9,12,00 9,12,00 9,12,00 9,12,00 9,12,00 9,12,00 9,12,00 9,12,00 9,12,00 9,12,00 9,12,00 9,12,00 9,12,00 9,12,00 9,12,00 9,12,00 9,12,00 9,12,00 9,12,00 9,12,00 9,12,00 9,12,00 9,12,00 9,12,00 9,12,0	2, 443 43, 443 2, 965 2, 965 2, 965 3, 958 4, 677 4, 677 4, 677 4, 677 4, 677 4, 677 5, 33 6, 688 6,
ေ ဂါဂါက် ထွ်တ် ဝါ မ်ားက်ကို ဂါက်ာ	: අ ආ වූ : : දැප්වුබුණුපුණුණුණු පැ
866-0006-16-00-19-01-01-01-01-01-01-01-01-01-01-01-01-01-	· %1-81 · · 98 · / 588 88 60 47 19 2
88888888888888888888888888888888888888	3,488 111 111 111 111 111 111 111 112 113 113
	: : : : : : : : : : : : : : : : : : : :
5886685718804000457778 888668571880400045778	25 25 25 25 25 25 25 25 25 25 25 25 25 2
25.5 26.5 28.5 2.3 2.5 2.5 2.5 2.5 3.5 3.5 3.5 3.5 3.5 3.5 3.5 3.5 3.5 3	200 1184 1185 1185 1185 1185 1185 1185 1185 1185 1185 1185 1185 1185 1185 1185 1185 1185 1185 1185 1185 1185 1185 1185 1185 1185 1185 1185 1185 1185 1185 1185 1185 1185 1185 1185 1185 1185 1185 1185 1185 1185 1185 1185 1185 1185 1185 1185 1185 1185 1185 1185 1185 1185 1185 1185 1185 1185 1185 1185 1185 1185 1185 1185 1185 1185 1185 1185 1185 1185 1185 1185 1185 1185 1185 1185 1185 1185 1185 1185 1185 1185 1185 1185 1185 1185 1185 1185 1185 1185 1185 1185 1185 1185 1185 1185 1185 1185 1185 1185 1185 1185 1185 1185 1185 1185 1185 1185 1185 1185 1185 1185 1185 1185 1185 1185 1185 1185 1185 1185 1185 1185 1185 1185 1185 1185 1185 1185 1185 1185 1185 1185 1185 1185 1185 1185 1185 1185 1185 1185 1185 1185 1185 1185 1185 1185 1185 1185 1185 1185 1185 1185 1185 1185 1185 1185 1185 1185 1185 1185 1185 1185 1185 1185 1185 1185 1185 1185 1185 1185 1185 1185 1185 1185 1185 1185 1185 1185 1185 1185 1185 1185 1185 1185 1185 1185 1185 1185 1185 1185 1185 1185 1185 1185 1185 1185 1185 1185 1185 1185 1185 1185 1185 1185 1185 1185 1185 1185 1185 1185 1185 1185 1185 1185 1185 1185 1185 1185 1185 1185 1185 1185 1185 1185 1185 1185 1185 1185 1185 1185 1185 1185 1185 1185 1185 1185 1185 1185 1185 1185 1185 1185 1185 1185 1185 1185 1185 1185 1185 1185 1185 1185 1185 1185 1185 1185 1185 1185 1185 1185 1185 1185 1185 1185 1185 1185 1185 1185 1185 1185 1185 1185 1185 1185 1185 1185 1185 1185 1185 1185 1185 1185 1185 1185 1185 1185 1185 1185 1185 1185 1185 1185 1185 1185 1185 1185 1185 1185 1185 1185 1185 1185 1185 1185 1185 1185 1185 1185 1185 1185 1185 1185 1185 1185 1185 1185 1185 1185 1185 1185 1185 1185 1185 1185 1185 1185 1185 1185 1185 1185 1185 1185 1185 1185 1185 1185 1185 1185 1185 1185 1185 1
2828328651408468468488888888888888888888888888888	
2515 5 5 5 5 5 5 5 5 5 5 5 5 5 5 5 5 5 5	5547 0 676 4 676 4 676 4 6823 336 764 8 764 8 872 8 873 8 874 8 874 8 874 8 874 8 874 8 874 8 874 8 874 8 874 8 874 8 874 8 875 8 876 8 877 8 877 8 877 8 877 8 877 8 877 8 877 8 877 8 877 8 877 8 877 8 877 8 877 8 877 8 877 8 877 8 877 8 877 8 877 8 877 8 877 8 877 8 877 8 877 8 877 8 877 8 877 8 877 8 877 8 877 8 877 8 877 8 877 8 877 8 877 8 877 8 877 8 877 8 877 8 877 8 877 8 877 8 877 8 877 8 877 8 877 8 877 8 877 8 877 8 877 8 877 8 877 8 877 8 877 8 877 8 877 8 877 8 877 8 877 8 877 8 877 8 877 8 877 8 877 8 877 8 877 8 877 8 877 8 877 8 877 8 877 8 877 8 877 8 877 8 877 8 877 8 877 8 877 8 877 8 877 8 877 8 877 8 877 8 877 8 877 8 877 8 877 8 877 8 877 8 877 8 877 8 877 8 877 8 877 8 877 8 877 8 877 8 877 8 877 8 877 8 877 8 877 8 877 8 877 8 877 8 877 8 877 8 877 8 877 8 877 8 877 8 877 8 877 8 877 8 877 8 877 8 877 8 877 8 877 8 877 8 877 8 877 8 877 8 877 8 877 8 877 8 877 8 877 8 877 8 877 8 877 8 877 8 877 8 877 8 877 8 877 8 877 8 877 8 877 8 877 8 877 8 877 8 877 8 877 8 877 8 877 8 877 8 877 8 877 8 877 8 877 8 877 8 877 8 877 8 877 8 877 8 877 8 877 8 877 8 877 8 877 8 877 8 877 8 877 8 877 8 877 8 877 8 877 8 877 8 877 8 877 8 877 8 877 8 877 8 877 8 877 8 877 8 877 8 877 8 877 8 877 8 877 8 877 8 877 8 877 8 877 8 877 8 877 8 877 8 877 8 877 8 877 8 877 8 877 8 877 8 877 8 877 8 877 8 877 8 877 8 877 8 877 8 877 8 877 8 877 8 877 8 877 8 877 8 877 8 877 8 877 8 877 8 877 8 877 8 877 8 877 8 877 8 877 8 877 8 877 8 877 8 877 8 877 8 877 8 877 8 877 8 877 8 877 8 877 8 877 8 877 8 877 8 877 8 877 8 877 8 877 8 877 8 877 8 877 8 877 8 877 8 877 8 877 8 877 8 877 8 877 8 877 8 877 8 877 8 877 8 877 8 877 8 877 8 877 8 877 8 877 8 877 8 877 8 877 8 877 8 877 8 877 8 877 8 877 8 877 8 877 8 877 8 877 8 877 8 877 8 877 8 877 8 877 8 877 8 877 8 877 8 877 8 877 8 877 8 877 8 877 8 877 8 877 8 877 8 877 8 877 8 877 8 877 8 877 8 877 8 877 8 877 8 877 8 877 8 877 8 877 8 877 8 877 8 877 8 877 8 877 8 877 8 877 8 877 8 877 8 877 8 877 8 877 8 877 8 877 8 877 8 877 8 877 8 877 8 877 8 877 8 877 8 877 8 8
్షింగ్రాణ్ట్లు అగ్గుల న్యంలోలోట్ రాజంజరణు	
**************************************	25.160
	10,652 1,144 1,144 1,145 1,252 1,252 1,253 1,300 1,300 1,300 1,300 1,300 1,300 1,300 1,300 1,300 1,300 1,300 1,300 1,300 1,300 1,300 1,300 1,300 1,300 1,300 1,300 1,300 1,300 1,300 1,300 1,300 1,300 1,300 1,300 1,300 1,300 1,300 1,300 1,300 1,300 1,300 1,300 1,300 1,300 1,300 1,300 1,300 1,300 1,300 1,300 1,300 1,300 1,300 1,300 1,300 1,300 1,300 1,300 1,300 1,300 1,300 1,300 1,300 1,300 1,300 1,300 1,300 1,300 1,300 1,300 1,300 1,300 1,300 1,300 1,300 1,300 1,300 1,300 1,300 1,300 1,300 1,300 1,300 1,300 1,300 1,300 1,300 1,300 1,300 1,300 1,300 1,300 1,300 1,300 1,300 1,300 1,300 1,300 1,300 1,300 1,300 1,300 1,300 1,300 1,300 1,300 1,300 1,300 1,300 1,300 1,300 1,300 1,300 1,300 1,300 1,300 1,300 1,300 1,300 1,300 1,300 1,300 1,300 1,300 1,300 1,300 1,300 1,300 1,300 1,300 1,300 1,300 1,300 1,300 1,300 1,300 1,300 1,300 1,300 1,300 1,300 1,300 1,300 1,300 1,300 1,300 1,300 1,300 1,300 1,300 1,300 1,300 1,300 1,300 1,300 1,300 1,300 1,300 1,300 1,300 1,300 1,300 1,300 1,300 1,300 1,300 1,300 1,300 1,300 1,300 1,300 1,300 1,300 1,300 1,300 1,300 1,300 1,300 1,300 1,300 1,300 1,300 1,300 1,300 1,300 1,300 1,300 1,300 1,300 1,300 1,300 1,300 1,300 1,300 1,300 1,300 1,300 1,300 1,300 1,300 1,300 1,300 1,300 1,300 1,300 1,300 1,300 1,300 1,300 1,300 1,300 1,300 1,300 1,300 1,300 1,300 1,300 1,300 1,300 1,300 1,300 1,300 1,300 1,300 1,300 1,300 1,300 1,300 1,300 1,300 1,300 1,300 1,300 1,300 1,300 1,300 1,300 1,300 1,300 1,300 1,300 1,300 1,300 1,300 1,300 1,300 1,300 1,300 1,300 1,300 1,300 1,300 1,300 1,300 1,300 1,300 1,300 1,300 1,300 1,300 1,300 1,300 1,300 1,300 1,300 1,300 1,300 1,300 1,300 1,300 1,300 1,300 1,300 1,300 1,300 1,300 1,300 1,300 1,300 1,300 1,300 1,300 1,300 1,300 1,300 1,300 1,300 1,300 1,300 1,300 1,300 1,300 1,300 1,300 1,300 1,300 1,300 1,300 1,300 1,300 1,300 1,300 1,300 1,300 1,300 1,300 1,300 1,300 1,300 1,300 1,300 1,300 1,300 1,300 1,300 1,300 1,300 1,300 1,300 1,300 1,300 1,300 1,300 1,300 1,300 1,300 1,300 1,300 1,300 1,300 1,300 1,300 1,300 1,300 1,300 1,300 1,300 1,300 1,300 1,300
853455555555555555555555555555555555555	2. 0.00       1. 0.00       1. 0.00       1. 0.00       1. 0.00       1. 0.00       1. 0.00       1. 0.00       1. 0.00       1. 0.00       1. 0.00       1. 0.00       1. 0.00       1. 0.00       1. 0.00       1. 0.00       1. 0.00       1. 0.00       1. 0.00       1. 0.00       1. 0.00       1. 0.00       1. 0.00       1. 0.00       1. 0.00       1. 0.00       1. 0.00       1. 0.00       1. 0.00       1. 0.00       1. 0.00       1. 0.00       1. 0.00       1. 0.00       1. 0.00       1. 0.00       1. 0.00       1. 0.00       1. 0.00       1. 0.00       1. 0.00       1. 0.00       1. 0.00       1. 0.00       1. 0.00       1. 0.00       1. 0.00       1. 0.00       1. 0.00       1. 0.00       1. 0.00       1. 0.00       1. 0.00       1. 0.00       1. 0.00       1. 0.00       1. 0.00       1. 0.00       1. 0.00       1. 0.00       1. 0.00       1. 0.00       1. 0.00       1. 0.00       1. 0.00       1. 0.00       1. 0.00       1. 0.00       1. 0.00       1. 0.00       1. 0.00       1. 0.00       1. 0.00       1. 0.00       1. 0.00       1. 0.00       1. 0.00       1. 0.00       1. 0.00       1. 0.00       1. 0.00       1. 0.00       1. 0.00       1. 0.00       1. 0.00       1. 0.00       1. 0.00       1. 0.00
10	
1, 2, 2, 2, 4, 4, 5, 5, 5, 5, 5, 5, 5, 5, 5, 5, 5, 5, 5,	09,990 95,990 1,448 2,048 2,959 3,253 3,253 3,253 2,559 1,519 1,519 1,519 1,519 1,519 1,519 1,519 1,519 1,519 1,519 1,519 1,519 1,519 1,519 1,519 1,519 1,519 1,519 1,519 1,519 1,519 1,519 1,519 1,519 1,519 1,519 1,519 1,519 1,519 1,519 1,519 1,519 1,519 1,519 1,519 1,519 1,519 1,519 1,519 1,519 1,519 1,519 1,519 1,519 1,519 1,519 1,519 1,519 1,519 1,519 1,519 1,519 1,519 1,519 1,519 1,519 1,519 1,519 1,519 1,519 1,519 1,519 1,519 1,519 1,519 1,519 1,519 1,519 1,519 1,519 1,519 1,519 1,519 1,519 1,519 1,519 1,519 1,519 1,519 1,519 1,519 1,519 1,519 1,519 1,519 1,519 1,519 1,519 1,519 1,519 1,519 1,519 1,519 1,519 1,519 1,519 1,519 1,519 1,519 1,519 1,519 1,519 1,519 1,519 1,519 1,519 1,519 1,519 1,519 1,519 1,519 1,519 1,519 1,519 1,519 1,519 1,519 1,519 1,519 1,519 1,519 1,519 1,519 1,519 1,519 1,519 1,519 1,519 1,519 1,519 1,519 1,519 1,519 1,519 1,519 1,519 1,519 1,519 1,519 1,519 1,519 1,519 1,519 1,519 1,519 1,519 1,519 1,519 1,519 1,519 1,519 1,519 1,519 1,519 1,519 1,519 1,519 1,519 1,519 1,519 1,519 1,519 1,519 1,519 1,519 1,519 1,519 1,519 1,519 1,519 1,519 1,519 1,519 1,519 1,519 1,519 1,519 1,519 1,519 1,519 1,519 1,519 1,519 1,519 1,519 1,519 1,519 1,519 1,519 1,519 1,519 1,519 1,519 1,519 1,519 1,519 1,519 1,519 1,519 1,519 1,519 1,519 1,519 1,519 1,519 1,519 1,519 1,519 1,519 1,519 1,519 1,519 1,519 1,519 1,519 1,519 1,519 1,519 1,519 1,519 1,519 1,519 1,519 1,519 1,519 1,519 1,519 1,519 1,519 1,519 1,519 1,519 1,519 1,519 1,519 1,519 1,519 1,519 1,519 1,519 1,519 1,519 1,519 1,519 1,519 1,519 1,519 1,519 1,519 1,519 1,519 1,519 1,519 1,519 1,519 1,519 1,519 1,519 1,519 1,519 1,519 1,519 1,519 1,519 1,519 1,519 1,519 1,519 1,519 1,519 1,519 1,519 1,519 1,519 1,519 1,519 1,519 1,519 1,519 1,519 1,519 1,519 1,519 1,519 1,519 1,519 1,519 1,519 1,519 1,519 1,519 1,519 1,519 1,519 1,519 1,519 1,519 1,519 1,519 1,519 1,519 1,519 1,519 1,519 1,519 1,519 1,519 1,519 1,519 1,519 1,519 1,519 1,519 1,519 1,519 1,519 1,519 1,519 1,519 1,519 1,519 1,519 1,519 1,519 1,519 1,519 1,519 1,519 1,519 1,519 1,519 1,51
:	*
	: ::::::::::::::::::::::::::::::::::::
	vs)
	llown
Picrston. Plaster Rock. Points de Bute Port Elgin Red Bark Red Bark Red Bark Richibueto. Richibueto. Richibueto Richibueto Richibueto Richibueto Richibueto Richibueto Richibueto Richibueto Richibueto Richibueto Richibueto Richibueto Richibueto Richibueto Richibueto Richibueto Richibueto Richibueto Richibueto Richibueto Richibueto Richibueto Richibueto Richibueto Richibueto Rockland Rockland Rockland Rockland Rockland Rockland Rockland Rockland Rockland Rockland Rockland Rockland Rockland Rockland Rockland Rockland Rockland Rockland Rockland Rockland Rockland Rockland Rockland Rockland Rockland Rockland Rockland Rockland Rockland Rockland Rockland Rockland Rockland Rockland Rockland Rockland Rockland Rockland Rockland Rockland Rockland Rockland Rockland Rockland Rockland Rockland Rockland Rockland Rockland Rockland Rockland Rockland Rockland Rockland Rockland Rockland Rockland Rockland Rockland Rockland Rockland Rockland Rockland Rockland Rockland Rockland Rockland Rockland Rockland Rockland Rockland Rockland Rockland Rockland Rockland Rockland Rockland Rockland Rockland Rockland Rockland Rockland Rockland Rockland Rockland Rockland Rockland Rockland Rockland Rockland Rockland Rockland Rockland Rockland Rockland Rockland Rockland Rockland Rockland Rockland Rockland Rockland Rockland Rockland Rockland Rockland Rockland Rockland Rockland Rockland Rockland Rockland Rockland Rockland Rockland Rockland Rockland Rockland Rockland Rockland Rockland Rockland Rockland Rockland Rockland Rockland Rockland Rockland Rockland Rockland Rockland Rockland Rockland Rockland Rockland Rockland Rockland Rockland Rockland Rockland Rockland Rockland Rockland Rockland Rockland Rockland Rockland Rockland Rockland Rockland Rockland Rockland Rockland Rockland Rockland Rockland Rockland Rockland Rockland Rockland Rockland Rockland Rockland Rockland Rockland Rockland Rockland Rockland Rockland Rockland Rockland Rockland Rockland Rockland Rockland Rockland Rockland Rockland Rockland Rockland Rockland Rockland Rockland Rockland Rockland Rockl	St. John  (Divided as follows) Head Office. Garden Street. Haymarket Square. Indiantown. Marsh Bridge. Millidgeville. St. John Nort. St. John Nort. St. John Nort. St. John Nort. St. Loseph Westmoreland. St. Leonard Street. Choico Street. St. Loseph Westmoreland. St. Leonard Street. St. Loseph Westmoreland. St. Leonard Street. St. Loseph Westmoreland. St. Leonard Street. St. Landary Street. St. Martin's St. Martin's St. Martin's St. Stephen. St. Stephen. St. Stephen. Sackville. Sackville. Sackville. Sackville.
n Iko de la la la la la la la la la la la la la	nn I Offeren S. S. S. S. S. S. S. S. S. S. S. S. S.
Pierston Plaster Reck Points de Bute Port Elgiu Red Bank Rechous Bridge Rekon Richbueto Richbueto Rich Brook River Bank River Jente River Gorbte	St. John  (Invided as f. Head Office Carden Straten Straten Indiantown Marsh Brid, Marsh Brid, Millidgevill, St. John N. St. John N. St. John We St. Leonard S. Loseph We St. Louis de P. St. Mary's Fe St. Mary's Fe St. Mary's Fe St. Marin's St. Paul's  St. Jan's  St. Jan's  St. Stephen  St. Stephen  St. Stephen  St. Stephen  St. Stephen
	S X X X X X X X X X X X X X X X X X X X
24—A20	

a Accounting from May 1, 1908. b Non-accounting from November 1, 1908. c Including commission on box rents. d Accounting from March 1, 1909. c Commission to non-accounting offices, &c. f Salary, &c., entered in Auditor General's Report. g Non-accounting from July 1 to Sept. 1, 1908. h Including 50 cts. arrears.

#### APPENDIX C-Continued.

STATEMENT Showing the Accounting Offices in operation, &c., in New Brunswick—Concluded.

		0000	0 .0	000	00	.00	000	9-10	. 0	AND	<b>V</b> 11.,	70	,
Allow- ance towards Rent, Fuel and Light.	& cts.	2000 2000 2000 2000 2000		288 888			189 888		1,031 00			5,748 25	
Forward Allow- ance. F	& cts.	92 6 92 75 90 93 95		10 00			8 8	30 75 172 00 395 00	1,180 75			8,460 66	
Salary.	s cts.	186 00 191 00 373 00 87 00 456 00	c2,219 $c2,219$ $c2,219$	133 58 352	11.20	822	21012	248	48,807			57 116756 10	
Compensation paid to Post-masters on P. N. business.	\$ cts.	0 19 0 34 0 32 6 32	20 10 20 20 20 20 20 20 20 20 20 20 20 20 20					1 28	3 :			1,138	
Compensation paid to Post-masters on S. B. business.	\$ cts.		25 98	2 56								903 85	
Compensation paid to Post-masters on M. O. business.	\$ cts.		1402	ကြောင်္တ	∞ c1		252α	0 n w g			:	5,499 21	x rents.
Total amount of Postal Notes paid.	& cts.	143 48 92 51 70 00 47 49	2,593 2002	202 232	262	68 68 15	7 <del>5</del> 5	448			:	35 133,973 94	od no nois
Total Amount of Money Orders paid.	& cts.	2,493 645 1,397 3,187		205 76 4.746	443	2,560 2,560	1,166	1,091 2,395	44,400			1,792,153 35	c Including commission on box rents
Number of Money Orders paid.		102 48 64 156	2,204 388	40.0	88	1020	24.6	122	2,031		:	102,670	c Inch
Total Commission received from Public.	& cts.	8.12 8.23 8.83 8.83 8.83 8.83		20 0 5 4 1 5 5 5 5 5 5 5 5 5 5 5 5 5 5 5 5 5 5					202 78		:	12 12,668 77	. 1, 1908.
Total Amount of Money Orders issued.	& cts.	7,772 43 13,829 54 8,946 42 7,727 00	25,475 50 852 34 85,793 49 4 891 57		3,624 65 1,233 90						:	2,306,280 12	Accounting from Nov. 1, 1908
Number of Money Orders issued.		318 651 449 357	1,208 2,955	237	198	358	315 670	202 4.1 2.4 2.4 2.4 3.4 4.3 4.3 4.3 4.3 4.3 4.3 4.3 4.3 4	1,825			138,488	b Accoun
Gross Postal Revenue.	\$ cts.	101 37 319 74 761 38 186 08	1,145 24 327 61 6,352 47			127 35 213 00			9,031 17 59,680 07	366,847 35	315 95	366,531 40	ly 1, 1908.
Name of Office.		Sheffield Shippigan South Nelson Springfield.	Stanley. Surrey.	Taymouth.	Tracadle. Tracy Station.  ## Turgeon	Upham Upper Gagetown	Upper Pockmouche	Upper Woodstock Welsford Westfield	Woodstock	I wed - Wolne of meeters	stamps affixed to postal notes	Totals	a Accounting from July 1, 1908.

#### SESSIONAL PAPER No. 24

# PROVINCE OF PRINCE EDWARD ISLAND.

APPENDIN C-Continued.

STATEMENT showing the Accounting Offices in operation, the Gross Postal Revenue, the number and amount of Money Orders issued and paid, and the amount of Commission thereon; the value of Postal Notes paid; and the Compensation, Salary and Allowances and paid to the Destructor of compensation, during the very ended March 31, 1909. paid to the Postmuster at each Office respectively, during the year ended March 31, 1909.

En	No. 24																										
	Allow- ance towards Rent, Fuel and Light.	s cts.						19 00		:	19	13	20	31 00	19	25	9	:	19	31	25	_	_	_	31 00	_	:
	Forward Allow- ance.	s ets.	35	œ	16	148	30	36 00	118		46 00	œ	30	16	140	142	œ	160	15	20	13		3 00		26 00	17	124
	Salary.	s cts.						228 00																	332 00		
	Compensation paid to Post-masters on P. N. business.	\$ cts.	0+ 9	85	2 26	1 12	1 14	1 88	3 95	5165 44	1 46			32,58	-		_	_	_			66	1 93	1 20	08 9	80	7 91
	Compensation paid to Post-masters on S. E. business.	\$ cts.	1.46	:		:	:		1 28	:			2 69	:		-1 58		60 6		:	:					:	65
	Compensation paid to Post-masters on M.O. business.	\$ cts.						3 26		:									_		-				7 73		
	Total Amount of Postal Notes Paid.	ets.	_		-		-	84 43			_				•		_			•			-	-	-		
	Total Amount of Money Orders Paid.	s cts.	10,533 79	1,962 75	_	4,710 35	_	883 71					٠.	2,277 78	_						_				4,673 59		
	Number of Money Orders paid.		603	114	1.4	213	213	38	262	8,742	97	45	525	135	102	297	44	1,024	200	224	191	19	16.1	93	245	X	1,196
	Total Commission sion received from Publie.	s cts.						7 84																			
	Total Amount of MoneyOrders issued.	s cts.						1,718 64	_					_			-				-		-	_	_		
	Number of Money Orders issued.							72		4			_														_
	Gross Postal Revenue.	& cts.	1,554 64	258 50			159 55	350 39	464 72	24,163 43								1,833 80				93 72	368 88	158 27	638 34	231 80	2,133 01
	Name of Office.		Alberton	Bedeque	Belfast	Breadalbane	Bridgetown.	Cape Traverse	Cardigan Bridge	Charlottetown	Coleman	Freetown	Georgetown	Head of St. Peter's Bay.	Hunter's River	Kensington	Lot 56	Montague	Morell Station	Mount Stewart	Murray Harbour	Murray Harbour North	Murray River	New Glasgow	O'Leary Station	Peake Station	Souris, East

a Salary, etc., entered in Auditor General's Report. b Commission to non-accounting offices, etc. c Including \$25 arrears night duty. d Including commission on box rents.

APPENDIX C-Continued.

STATEMENT showing the Accounting Offices in operation, &c., in Prince Edward Island—Concluded.

Allow- ance towards Rent, Fuel and Light.	& cts.	13 00 6 99 6 00 13 00 6 00 13 00 13 00 13 00	66 696
Forward Allow- ance.	\$ cts.	200 00 20 02 20 02 44 00 525 75	1,920 78
Salary.	& cts.	136 00 22,307 00 125 00 125 00 1155 00 114 00 132 00 17,363 84	266 51 27,791 84
Compensation paid to Post-masters on P. N. business.	& cts.	2 34 11 09 14 72 2 39 1 39 1 1 39 1 1 79	266 51
Compensation paid to Post-masters on S. B. business.	& cts.	27 24 1 81 1 83 26	55 51
Compensation paid to Post-masters on M. O. business.	\$ cts.	15 88 109 01 52 28 28 8 28 24 6 47 9 29 114 66 10 97	761 08
Total Amount of Postal Notes paid.	\$ cts.	81 07 3,622 90 303 11 123 14 87 95 171 53 31 75 31 75	26,544 86
Total Amount of Money Orders paid.	& ets.	1,744 89 40,702 26 7,328 65 1,437 82 1,539 83 1,539 83 1,577 65 4,527 65 4,536 1,679 71	334,652 99 26,544 86
Number of Money Orders paid.		2,481 516 88 63 63 63 101	18,638
Total Commission received from Public.	& cts.	28 15 150 20 150 20 95 00 19 16 01 18 14 32 86 24 93	1,750 27
Total Amount of MoneyOrders issued,	\$ cts.	5,509 51 28,103 05 18,103 18 4,333 21 3,601 38 3,601 38 5,559 25 5,559 25	334,237 93
Number of Money Orders issued.		2,105 1,181 1,181 1,465 1,465 2,08 3,08 2,49	21,535
Gross Postal Revenue.	& cts.	280 63 7,034 09 146 25 216 25 217 21 224 12 277 31 19,912 02 67,188 41	67,137 45
Name of Оffice.		Stanley Bridge. Summerside. Tignish Tryon. Tyron. Tyron Valley. Vernon River Bridge. Victoria. Wellington Station. Non accounting Post Offices. LESS—Value of postage stamps affixed to postal notes.	Totals

a Including \$20 arrears night duty. b Including commission on box rent.

## APPENDIX C-Continued.

## PROVINCE OF MANITOBA

SES	SSIOI	NAL PAPER	R No. 24																-				
		s issued	Allow- ance towards Rent, Fuel and Light.	& cts.	94 00	94 00	109 50	16 00	9 9	125 90 19 00	125 00	88 88 88	125 00	13	153	19	13	82	188	250	38 00		00 CZ (
		ey Order	Forward Allow- auce.	\$ cts.			00 6	16 00	:		9	88	24	:	3 6 5 6 7 7 7 7	:		90 9	14 00	17			
		of Mono, Salary	Salary.	\$ cts.	516 00	552 00	567 00	200 50		560 00 164 00			623	161		162	143	68 9 1 08 0	854 00	1,215	325	10,798	
		amount	Compensation paid to Post-masters on P.N. business.	& cts.	7 28		11 71			9 44		190			16 34 5 10		1 79		:	16			යි ස
		ber and he Comp	Compensation baid to Post-masters on S. B. on P.N. business.	\$ cts.			4 86					:						:	:	L	1.9.1	1	
		he numl; and t 1909.	Compensation paid to Post-masters on M. O. business.	\$ cts.		3 S		13.0	œ		45	2 23	88	10	00 02	, -		31	106	145	49 82	3 : ;	17 88
ued.	OBA.	venue, totes paid arch 31,	Total Amount of Postal Notes paid.	& cts.	299		381	13.		307 73				28	495	50	l,	292	793	1,0	149	24	
C—Continued	OF MANITOBA	Postal Ref f Postal Na sar ended M	Total Amount of Money Orders paid.	\$ cts.		7,678 73				4,371 15		3,810 76			6,723 44	1,197 84	7,732	5,290	12,422 50	202	141 80 2 799 40	296,514	_
APPENDIX	NCE 0	e Gross value o g the ye	Number of Money Orders paid.			315											1,1		9		061	14,	20
APPE	PROVINCE	ttion, the	Total Commission received. from Public.	\$ cts.	140	136	174	35.0	56	211	107	107	86	20	109	8	30	92	183	273	8	1,076 83	<b>活</b>
		ces in opera nission there respectivel	Total Amount of Money Orders issued.	\$ cts.		22,196 32	34,694	18,681 8,205	6,036	39,192	20,176	9,289		3,737	19,221		5,808		28.142	46,541		150,828	11,522 97
		ing Offi f Comm ch Office	Number of Money Orders issued.		1,842	2.176	1,882	230 230 230 230 230 230 230 230 230 230	306	2,588	979	757	1,410	245	1,395	181	382	772	2.497	3,460	1 090	10,583	434
		the Account ne amount o naster at ea	Gross Postal Revenue.	\$ cts.	1,115 30	301 07	1,174 38	312 80	128 77	1,177 05	1,391 16	643 23	1.475 55	273 18	1,372 89	377 30	343 03	1,523 11	2.061 05	3,513 99	399 88	48,307 98	497 90
		Statement showing the Accounting Offices in operation, the Gross Postal Revenue, the number and amount of Money Orders issued and paid, and the amount of Commission thereon; the value of Postal Notes paid; and the Compensation, Salary and Allowances paid to the Postmaster at each Office respectively, during the year ended March 31, 1909.	Name of Office.		Alexander	Altamont	Arden	Arnaud	a Ashville	Austin	Baldur	Balmoral.	Beausejour	Beaver	Belmont	Beresford	Beulah	Binscarth	Birtle	Boissevain	b Bowsman Kiver	Brandon	Brookdale

a Accounting from September 1, 1908. b Accounting from January 1, 1909.

#### APPENIDX C-Continued.

STATEMENT showing the Accounting Offices in operation, &c., in Manitoba-Continued.

	9-10 EDWARD VII., A. 1910
Allow- ance towards. Rent, Fuel and Light.	\$\\\\\\\\\\\\\\\\\\\\\\\\\\\\\\\\\\\\\
Forward Allow- ance,	\$\\\\\\\\\\\\\\\\\\\\\\\\\\\\\\\\\\\\\
Salary.	\$\begin{align*} \text{a} & \text{c} & \text{c} & \text{c} & \text{c} & \text{c} & \text{c} & \text{c} & \text{c} & \text{c} & \text{c} & \text{c} & \text{c} & \text{c} & \text{c} & \text{c} & \text{c} & \text{c} & \text{c} & \text{c} & \text{c} & \text{c} & \text{c} & \text{c} & \text{c} & \text{c} & \text{c} & \text{c} & \text{c} & \text{c} & \text{c} & \text{c} & \text{c} & \text{c} & \text{c} & \text{c} & \text{c} & \text{c} & \text{c} & \text{c} & \text{c} & \text{c} & \text{c} & \text{c} & \text{c} & \text{c} & \text{c} & \text{c} & \text{c} & \text{c} & \text{c} & \text{c} & \text{c} & \text{c} & \text{c} & \text{c} & \text{c} & \text{c} & \text{c} & \text{c} & \text{c} & \text{c} & \text{c} & \text{c} & \text{c} & \text{c} & \text{c} & \text{c} & \text{c} & \text{c} & \text{c} & \text{c} & \text{c} & \text{c} & \text{c} & \text{c} & \text{c} & \text{c} & \text{c} & \text{c} & \text{c} & \text{c} & \text{c} & \text{c} & \text{c} & \text{c} & \text{c} & \text{c} & \text{c} & \text{c} & \text{c} & \text{c} & \text{c} & \text{c} & \text{c} & \text{c} & \text{c} & \text{c} & \text{c} & \text{c} & \text{c} & \text{c} & \text{c} & \text{c} & \text{c} & \text{c} & \text{c} & \text{c} & \text{c} & \text{c} & \text{c} & \text{c} & \text{c} & \text{c} & \text{c} & \text{c} & \text{c} & \text{c} & \text{c} & \text{c} & \text{c} & \text{c} & \text{c} & \text{c} & \text{c} & \text{c} & \text{c} & \text{c} & \text{c} & \text{c} & \text{c} & \text{c} & \text{c} & \text{c} & \text{c} & \text{c} & \text{c} & \text{c} & \text{c} & \text{c} & \text{c} & \text{c} & \text{c} & \text{c} & \text{c} & \text{c} & \text{c} & \text{c} & \text{c} & \text{c} & \text{c} & \text{c} & \text{c} & \text{c} & \text{c} & \text{c} & \text{c} & \text{c} & \text{c} & \text{c} & \text{c} & \text{c} & \text{c} & \text{c} & \text{c} & \text{c} & \text{c} & \text{c} & \text{c} & \text{c} & \text{c} & \text{c} & \text{c} & \text{c} & \text{c} & \text{c} & \text{c} & \text{c} & \text{c} & \text{c} & \text{c} & \text{c} & \text{c} & \text{c} &
Compensation paid to Post-masters on P. N. business.	8 0 1 1 1 2 1 2 2 2 2 2 2 2 2 2 2 2 2 2 2
Compensation paid to Post-masters on S. B. business.	66 cts. 67 0 0 3 3 0 0 1 1 1 2 4 3 3 3 3 3 3 4 4 3 4 4 3 4 4 4 4 4 4
Compensation paid to Post-masters on M. O. business.	\$ c5. \$
Total Amount of Postal Notes paid.	\$ cts. 1,938 15 1,938 15
Total Amount of Money Orders paid.	\$ cts.  22. 22. 22. 23. 25. 24. 24. 25. 25. 25. 25. 25. 25. 25. 25. 25. 25
Number of Money Orders paid.	1, 253 1, 253 1, 253 2, 252 2, 255 1, 255 1, 255 1, 255 2, 255 2, 255 2, 255 2, 255 2, 255 2, 255 2, 255 2, 255 2, 255 2, 255 2, 255 2, 255 2, 255 2, 255 2, 255 2, 255 2, 255 2, 255 2, 255 2, 255 2, 255 2, 255 2, 255 2, 255 2, 255 2, 255 2, 255 2, 255 2, 255 2, 255 2, 255 2, 255 2, 255 2, 255 2, 255 2, 255 2, 255 2, 255 2, 255 2, 255 2, 255 2, 255 2, 255 2, 255 2, 255 2, 255 2, 255 2, 255 2, 255 2, 255 2, 255 2, 255 2, 255 2, 255 2, 255 2, 255 2, 255 2, 255 2, 255 2, 255 2, 255 2, 255 2, 255 2, 255 2, 255 2, 255 2, 255 2, 255 2, 255 2, 255 2, 255 2, 255 2, 255 2, 255 2, 255 2, 255 2, 255 2, 255 2, 255 2, 255 2, 255 2, 255 2, 255 2, 255 2, 255 2, 255 2, 255 2, 255 2, 255 2, 255 2, 255 2, 255 2, 255 2, 255 2, 255 2, 255 2, 255 2, 255 2, 255 2, 255 2, 255 2, 255 2, 255 2, 255 2, 255 2, 255 2, 255 2, 255 2, 255 2, 255 2, 255 2, 255 2, 255 2, 255 2, 255 2, 255 2, 255 2, 255 2, 255 2, 255 2, 255 2, 255 2, 255 2, 255 2, 255 2, 255 2, 255 2, 255 2, 255 2, 255 2, 255 2, 255 2, 255 2, 255 2, 255 2, 255 2, 255 2, 255 2, 255 2, 255 2, 255 2, 255 2, 255 2, 255 2, 255 2, 255 2, 255 2, 255 2, 255 2, 255 2, 255 2, 255 2, 255 2, 255 2, 255 2, 255 2, 255 2, 255 2, 255 2, 255 2, 255 2, 255 2, 255 2, 255 2, 255 2, 255 2, 255 2, 255 2, 255 2, 255 2, 255 2, 255 2, 255 2, 255 2, 255 2, 255 2, 255 2, 255 2, 255 2, 255 2, 255 2, 255 2, 255 2, 255 2, 255 2, 255 2, 255 2, 255 2, 255 2, 255 2, 255 2, 255 2, 255 2, 255 2, 255 2, 255 2, 255 2, 255 2, 255 2, 255 2, 255 2, 255 2, 255 2, 255 2, 255 2, 255 2, 255 2, 255 2, 255 2, 255 2, 255 2, 255 2, 255 2, 255 2, 255 2, 255 2, 255 2, 255 2, 255 2, 255 2, 255 2, 255 2, 255 2, 255 2, 255 2, 255 2, 255 2, 255 2, 255 2, 255 2, 255 2, 255 2, 255 2, 255 2, 255 2, 255 2, 255 2, 255 2, 255 2, 255 2, 255 2, 255 2, 255 2, 255 2, 255 2, 255 2, 255 2, 255 2, 255 2, 255 2, 255 2, 255 2, 255 2, 255 2, 255 2, 255 2, 255 2, 255 2, 255 2, 255 2, 255 2, 255 2, 255 2, 255 2, 255 2, 255 2, 255 2, 255 2, 255 2, 255 2, 255 2, 255 2, 255 2, 255 2, 255 2, 255 2, 255 2, 255 2, 255 2, 255 2, 255 2, 255 2, 255 2, 255 2,
Total Commission received from Public.	6 cts. 252 252 252 253 253 253 253 253 253 253
Tota Amount f MoneyOrders issued.	\$ cts.  7,765 99  7,765 99  15,576 92  15,576 92  18,926 93  21,476 93  18,927 93  21,470 47  21,247 93  22,470 93  23,480 91  23,480 91  24,480 91  25,718 29  25,718 29  26,718 29  27,718 29  27,718 29  27,718 29  27,718 29  27,718 29  27,718 29  27,718 29  27,718 29  27,718 29  27,718 29  27,718 29  27,718 29  27,718 29  27,718 29  27,718 29  27,718 29  27,718 29  27,718 29  27,718 29  27,718 29  27,718 29  27,718 29  27,718 29  27,718 29  27,718 29  27,718 29  27,718 29  27,718 29  27,718 29  27,718 29  27,718 29  27,718 29  27,718 29  27,718 29  27,718 29  27,718 29  27,718 29  27,718 29  27,718 29  27,718 29  27,718 29  27,718 29  27,718 29  27,718 29  27,718 29  27,718 29  27,718 29  27,718 29  27,718 29  27,718 29  27,718 29  27,718 29  27,718 29  27,718 29  27,718 29  27,718 29  27,718 29  27,718 29  27,718 29  27,718 29  27,718 29  27,718 29  27,718 29  27,718 29  27,718 29  27,718 29  27,718 29  27,718 29  27,718 29  27,718 29  27,718 29  27,718 29  27,718 29  27,718 29  27,718 29  27,718 29  27,718 29  27,718 29  27,718 29  27,718 29  27,718 29  27,718 29  27,718 29  27,718 29  27,718 29  27,718 29  27,718 29  27,718 29  27,718 29  27,718 29  27,718 29  27,718 29  27,718 29  27,718 29  27,718 29  27,718 29  27,718 29  27,718 29  27,718 29  27,718 29  27,718 29  27,718 29  27,718 29  27,718 29  27,718 29  27,718 29  27,718 29  27,718 29  27,718 29  27,718 29  27,718 29  27,718 29  27,718 29  27,718 29  27,718 29  27,718 29  27,718 29  27,718 29  27,718 29  27,718 29  27,718 29  27,718 29  27,718 29  27,718 29  27,718 29  27,718 29  27,718 29  27,718 29  27,718 29  27,718 29  27,718 29  27,718 29  27,718 29  27,718 29  27,718 29  27,718 29  27,718 29  27,718 29  27,718 29  27,718 29  27,718 29  27,718 29  27,718 29  27,718 29  27,718 29  27,718 29  27,718 29  27,718 29  27,718 29  27,718 29  27,718 29  27,718 29  27,718 29  27,718 29  27,718 29  27,718 29  27,718 29  27,718 29  27,718 29  27,718 29  27,718 29  27,718 29  27,718 29  27,718 29  27,718 29  27,718 29  27,718 29  27,718 29  27,718 29  27,71
Number of Money Orders issued.	2,009,000,000,000,000,000,000,000,000,00
Gross Postal Revenue.	\$ cts. \$ 5.626 0.3 \$ 6.826 0.3 \$ 6.826 0.3 \$ 6.826 0.3 \$ 7.92 0.3 \$ 7.92 0.3 \$ 7.92 0.3 \$ 7.92 0.3 \$ 7.93 0.3 \$ 7.93 0.3 \$ 7.93 0.3 \$ 7.93 0.3 \$ 7.93 0.3 \$ 7.93 0.3 \$ 7.93 0.3 \$ 7.93 0.3 \$ 7.93 0.3 \$ 7.93 0.3 \$ 7.93 0.3 \$ 7.93 0.3 \$ 7.93 0.3 \$ 7.93 0.3 \$ 7.93 0.3 \$ 7.93 0.3 \$ 7.93 0.3 \$ 7.93 0.3 \$ 7.93 0.3 \$ 7.93 0.3 \$ 7.93 0.3 \$ 7.93 0.3 \$ 7.93 0.3 \$ 7.93 0.3 \$ 7.93 0.3 \$ 7.93 0.3 \$ 7.93 0.3 \$ 7.93 0.3 \$ 7.93 0.3 \$ 7.93 0.3 \$ 7.93 0.3 \$ 7.93 0.3 \$ 7.93 0.3 \$ 7.93 0.3 \$ 7.93 0.3 \$ 7.93 0.3 \$ 7.93 0.3 \$ 7.93 0.3 \$ 7.93 0.3 \$ 7.93 0.3 \$ 7.93 0.3 \$ 7.93 0.3 \$ 7.93 0.3 \$ 7.93 0.3 \$ 7.93 0.3 \$ 7.93 0.3 \$ 7.93 0.3 \$ 7.93 0.3 \$ 7.93 0.3 \$ 7.93 0.3 \$ 7.93 0.3 \$ 7.93 0.3 \$ 7.93 0.3 \$ 7.93 0.3 \$ 7.93 0.3 \$ 7.93 0.3 \$ 7.93 0.3 \$ 7.93 0.3 \$ 7.93 0.3 \$ 7.93 0.3 \$ 7.93 0.3 \$ 7.93 0.3 \$ 7.93 0.3 \$ 7.93 0.3 \$ 7.93 0.3 \$ 7.93 0.3 \$ 7.93 0.3 \$ 7.93 0.3 \$ 7.93 0.3 \$ 7.93 0.3 \$ 7.93 0.3 \$ 7.93 0.3 \$ 7.93 0.3 \$ 7.93 0.3 \$ 7.93 0.3 \$ 7.93 0.3 \$ 7.93 0.3 \$ 7.93 0.3 \$ 7.93 0.3 \$ 7.93 0.3 \$ 7.93 0.3 \$ 7.93 0.3 \$ 7.93 0.3 \$ 7.93 0.3 \$ 7.93 0.3 \$ 7.93 0.3 \$ 7.93 0.3 \$ 7.93 0.3 \$ 7.93 0.3 \$ 7.93 0.3 \$ 7.93 0.3 \$ 7.93 0.3 \$ 7.93 0.3 \$ 7.93 0.3 \$ 7.93 0.3 \$ 7.93 0.3 \$ 7.93 0.3 \$ 7.93 0.3 \$ 7.93 0.3 \$ 7.93 0.3 \$ 7.93 0.3 \$ 7.93 0.3 \$ 7.93 0.3 \$ 7.93 0.3 \$ 7.93 0.3 \$ 7.93 0.3 \$ 7.93 0.3 \$ 7.93 0.3 \$ 7.93 0.3 \$ 7.93 0.3 \$ 7.93 0.3 \$ 7.93 0.3 \$ 7.93 0.3 \$ 7.93 0.3 \$ 7.93 0.3 \$ 7.93 0.3 \$ 7.93 0.3 \$ 7.93 0.3 \$ 7.93 0.3 \$ 7.93 0.3 \$ 7.93 0.3 \$ 7.93 0.3 \$ 7.93 0.3 \$ 7.93 0.3 \$ 7.93 0.3 \$ 7.93 0.3 \$ 7.93 0.3 \$ 7.93 0.3 \$ 7.93 0.3 \$ 7.93 0.3 \$ 7.93 0.3 \$ 7.93 0.3 \$ 7.93 0.3 \$ 7.93 0.3 \$ 7.93 0.3 \$ 7.93 0.3 \$ 7.93 0.3 \$ 7.93 0.3 \$ 7.93 0.3 \$ 7.93 0.3 \$ 7.93 0.3 \$ 7.93 0.3 \$ 7.93 0.3 \$ 7.93 0.3 \$ 7.93 0.3 \$ 7.93 0.3 \$ 7.93 0.3 \$ 7.93 0.3 \$ 7.93 0.3 \$ 7.93 0.3 \$ 7.93 0.3 \$ 7.93 0.3 \$ 7.93 0.3 \$ 7.93 0.3 \$ 7.93 0.3 \$ 7.93 0.3 \$ 7.93 0.3 \$ 7.93 0.3 \$ 7.93 0.3 \$ 7.93 0.3 \$ 7.93 0.3 \$ 7.93 0.3 \$ 7.93 0.3 \$ 7.93 0.3 \$ 7.93 0.3 \$ 7.93 0.3 \$ 7.93 0.3 \$ 7.93 0.3 \$ 7.93 0.3 \$ 7.93 0.3 \$ 7.93 0.3 \$ 7.93 0.3 \$ 7.93 0.3 \$ 7.93 0.3 \$ 7.93 0.3 \$ 7.93 0.3 \$ 7.93 0.3
Name of Office.	Cameron Carberry Carman a Carmegie Carcull Carcwright Clarwater Clearwater Crandell Crystal City Crystal City Crystal City Dauphin Deleau Deleau Deloraine Dominion City Dominion City Dominion City Dominion City Dominion City Dominion City East Selkirk e 28 bor Station a Edrans Elleran Elle Creek Ellerin Elleran Elleran Elleran Elleran Elleran Elleran Elleran Elleran Elleran Elleran Elleran Elleran Elleran Elleran Elleran Elleran Elleran Elleran Elleran Elleran Elleran Elleran Elleran Elleran Elleran Elleran Elleran Elleran Elleran Elleran Elleran Elleran Elleran Elleran Elleran Elleran Elleran Elleran Elleran Elleran

a Accounting from January 1, 1909.

b Accounting from June 1, 1908.

f Accounting from July, 1908.

APPENDIX C-Continued.

STATEMENT showing the Accounting Offices in operation, &c., in Manitoba—Continued.

	9-10 EDWARD VII., A. 1910
Allowance towards Kent, Fuel and Light.	\$\begin{array}{c} \ \ \ \ \ \ \ \ \ \ \ \ \ \ \ \ \ \ \
Forward Allow- ance.	8 10 00 1
Salary.	\$ cts.  \$ cts.  1,092 00  1,092 00  552 00  1,434 00  1,434 00  1,434 00  1,434 00  1,434 00  1,434 00  1,434 00  1,434 00  1,449 00  1,434 00  1,449 00  1,449 00  1,449 00  1,449 00  1,449 00  1,449 00  1,449 00  1,449 00  1,449 00  1,449 00  1,449 00  1,449 00  1,449 00  1,449 00  1,449 00  1,449 00  1,449 00  1,449 00  1,449 00  1,449 00  1,449 00  1,449 00  1,449 00  1,449 00  1,449 00  1,449 00  1,449 00  1,449 00  1,449 00  1,449 00  1,449 00  1,449 00  1,449 00  1,449 00  1,449 00  1,449 00  1,449 00  1,449 00  1,449 00  1,449 00  1,449 00  1,449 00  1,449 00  1,449 00  1,449 00  1,449 00  1,449 00  1,449 00  1,449 00  1,449 00  1,449 00  1,449 00  1,449 00  1,449 00  1,449 00  1,449 00  1,449 00  1,449 00  1,449 00  1,449 00  1,449 00  1,449 00  1,449 00  1,449 00  1,449 00  1,449 00  1,449 00  1,449 00  1,449 00  1,449 00  1,449 00  1,449 00  1,449 00  1,449 00  1,449 00  1,449 00  1,449 00  1,449 00  1,449 00  1,449 00  1,449 00  1,449 00  1,449 00  1,449 00  1,449 00  1,449 00  1,449 00  1,449 00  1,449 00  1,449 00  1,449 00  1,449 00  1,449 00  1,449 00  1,449 00  1,449 00  1,449 00  1,449 00  1,449 00  1,449 00  1,449 00  1,449 00  1,449 00  1,449 00  1,449 00  1,449 00  1,449 00  1,449 00  1,449 00  1,449 00  1,449 00  1,449 00  1,449 00  1,449 00  1,449 00  1,449 00  1,449 00  1,449 00  1,449 00  1,449 00  1,449 00  1,449 00  1,449 00  1,449 00  1,449 00  1,449 00  1,449 00  1,449 00  1,449 00  1,449 00  1,449 00  1,449 00  1,449 00  1,449 00  1,449 00  1,449 00  1,449 00  1,449 00  1,449 00  1,449 00  1,449 00  1,449 00  1,449 00  1,449 00  1,449 00  1,449 00  1,449 00  1,449 00  1,449 00  1,449 00  1,449 00  1,449 00  1,449 00  1,449 00  1,449 00  1,449 00  1,449 00  1,449 00  1,449 00  1,449 00  1,449 00  1,449 00  1,449 00  1,449 00  1,449 00  1,449 00  1,449 00  1,449 00  1,449 00  1,449 00  1,449 00  1,449 00  1,449 00  1,449 00  1,449 00  1,449 00  1,449 00  1,440 00  1,440 00  1,440 00  1,440 00  1,440 00  1,440 00  1,440 00  1,440 00  1,440 00  1,440 00  1,440 00  1,440 00  1,440 00  1,
Compensation paid to Post-masters on P. N. business.	8 00110 0014 00 00 00 00 00 00 00 00 00 00 00 00 00
Compensation paid to Post-masters on S. B. business.	\$ cts. 6 30 6 30 7 4 46 7 6 41 7 1 21 7 1 1 73 7 1 73 7 2 2 35 7 72 7 72
Compensation paid to Post-masters on M. O. business.	\$\text{CE}\$ \text{CE}\$ \$\text{CE}\$ \$
Total Amount of Postal Notes paid.	\$\text{Corp.}\$\text{Corp.}\$\text{Corp.}\$\text{Corp.}\$\text{Corp.}\$\text{Corp.}\$\text{Corp.}\$\text{Corp.}\$\text{Corp.}\$\text{Corp.}\$\text{Corp.}\$\text{Corp.}\$\text{Corp.}\$\text{Corp.}\$\text{Corp.}\$\text{Corp.}\$\text{Corp.}\$\text{Corp.}\$\text{Corp.}\$\text{Corp.}\$\text{Corp.}\$\text{Corp.}\$\text{Corp.}\$\text{Corp.}\$\text{Corp.}\$\text{Corp.}\$\text{Corp.}\$\text{Corp.}\$\text{Corp.}\$\text{Corp.}\$\text{Corp.}\$\text{Corp.}\$\text{Corp.}\$\text{Corp.}\$\text{Corp.}\$\text{Corp.}\$\text{Corp.}\$\text{Corp.}\$\text{Corp.}\$\text{Corp.}\$\text{Corp.}\$\text{Corp.}\$\text{Corp.}\$\text{Corp.}\$\text{Corp.}\$\text{Corp.}\$\text{Corp.}\$\text{Corp.}\$\text{Corp.}\$\text{Corp.}\$\text{Corp.}\$\text{Corp.}\$\text{Corp.}\$\text{Corp.}\$\text{Corp.}\$\text{Corp.}\$\text{Corp.}\$\text{Corp.}\$\text{Corp.}\$\text{Corp.}\$\text{Corp.}\$\text{Corp.}\$\text{Corp.}\$\text{Corp.}\$\text{Corp.}\$\text{Corp.}\$\text{Corp.}\$\text{Corp.}\$\text{Corp.}\$\text{Corp.}\$\text{Corp.}\$\text{Corp.}\$\text{Corp.}\$\text{Corp.}\$\text{Corp.}\$\text{Corp.}\$\text{Corp.}\$\text{Corp.}\$\text{Corp.}\$\text{Corp.}\$\text{Corp.}\$\text{Corp.}\$\text{Corp.}\$\text{Corp.}\$\text{Corp.}\$\text{Corp.}\$\text{Corp.}\$\text{Corp.}\$\text{Corp.}\$\text{Corp.}\$\text{Corp.}\$\text{Corp.}\$\text{Corp.}\$\text{Corp.}\$\text{Corp.}\$\text{Corp.}\$\text{Corp.}\$\text{Corp.}\$\text{Corp.}\$\text{Corp.}\$\text{Corp.}\$\text{Corp.}\$\text{Corp.}\$\text{Corp.}\$\text{Corp.}\$\text{Corp.}\$\text{Corp.}\$\text{Corp.}\$\text{Corp.}\$\text{Corp.}\$\text{Corp.}\$\text{Corp.}\$\text{Corp.}\$\text{Corp.}\$\text{Corp.}\$\text{Corp.}\$\text{Corp.}\$\text{Corp.}\$\text{Corp.}\$\text{Corp.}\$\text{Corp.}\$\text{Corp.}\$\text{Corp.}\$\text{Corp.}\$\text{Corp.}\$\text{Corp.}\$\text{Corp.}\$\text{Corp.}\$\text{Corp.}\$\text{Corp.}\$\text{Corp.}\$\text{Corp.}\$\text{Corp.}\$\text{Corp.}\$\text{Corp.}\$\text{Corp.}\$\text{Corp.}\$\text{Corp.}\$\text{Corp.}\$\text{Corp.}\$\text{Corp.}\$\text{Corp.}\$\text{Corp.}\$\text{Corp.}\$\text{Corp.}\$\text{Corp.}\$\text{Corp.}\$\text{Corp.}\$\text{Corp.}\$\text{Corp.}\$\text{Corp.}\$\text{Corp.}\$\text{Corp.}\$\text{Corp.}\$\text{Corp.}\$\text{Corp.}\$\text{Corp.}\$\tex
Total Amount of Money Orders	\$ cts.  16,029 67  16,029 67  17,444 98  16,929 88  16,942 88  17,494 06  17,494 108  18,337 52  18,337 52  18,337 52  18,337 52  18,337 52  18,337 52  18,337 60  18,327 60  18,327 60  18,327 60  18,327 60  18,327 60  18,327 60  18,327 60  18,327 60  18,327 60  18,327 60  18,327 60  18,327 60  18,327 60  18,327 60  18,327 60  18,327 60  18,327 60  18,327 60  18,327 60  18,327 60  18,327 60  18,327 60  18,327 60  18,327 60  18,327 60  18,327 60  18,327 60  18,327 60  18,327 60  18,327 60  18,327 60  18,327 60  18,327 60  18,327 60  18,327 60  18,327 60  18,327 60  18,327 60  18,327 60  18,327 60  18,327 60  18,327 60  18,327 60  18,327 60  18,327 60  18,327 60  18,327 60  18,327 60  18,327 60  18,327 60  18,327 60  18,327 60  18,327 60  18,327 60  18,327 60  18,327 60  18,327 60  18,327 60  18,327 60  18,327 60  18,327 60  18,327 60  18,327 60  18,327 60  18,327 60  18,327 60  18,327 60  18,327 60  18,327 60  18,327 60  18,327 60  18,327 60  18,327 60  18,327 60  18,327 60  18,327 60  18,327 60  18,327 60  18,327 60  18,327 60  18,327 60  18,327 60  18,327 60  18,327 60  18,327 60  18,327 60  18,327 60  18,327 60  18,327 60  18,327 60  18,327 60  18,327 60  18,327 60  18,327 60  18,327 60  18,327 60  18,327 60  18,327 60  18,327 60  18,327 60  18,327 60  18,327 60  18,327 60  18,327 60  18,327 60  18,327 60  18,327 60  18,327 60  18,327 60  18,327 60  18,327 60  18,327 60  18,327 60  18,327 60  18,327 60  18,327 60  18,327 60  18,327 60  18,327 60  18,327 60  18,327 60  18,327 60  18,327 60  18,327 60  18,327 60  18,327 60  18,327 60  18,327 60  18,327 60  18,327 60  18,327 60  18,327 60  18,327 60  18,327 60  18,327 60  18,327 60  18,327 60  18,327 60  18,327 60  18,327 60  18,327 60  18,327 60  18,327 60  18,327 60  18,327 60  18,327 60  18,327 60  18,327 60  18,327 60  18,327 60  18,327 60  18,327 60  18,327 60  18,327 60  18,327 60  18,327 60  18,327 60  18,327 60  18,327 60  18,327 60  18,327 60  18,327 60  18,327 60  18,327 60  18,327 60  18,327 60  18,327 60  18,327 60  18,327 60  18,327 60  18,327 60  18
Number of Money Orders paid.	817 828 838 838 838 838 1,2887 1,748 1,2887 1,148 1,248 1,339 1,339 1,339 1,339 1,339 1,339 1,339 1,339 1,339 1,339 1,339 1,339 1,339 1,339 1,339 1,339 1,339 1,339 1,339 1,339 1,339 1,339 1,339 1,339 1,339 1,339 1,339 1,339 1,339 1,339 1,339 1,339 1,339 1,339 1,339 1,339 1,339 1,339 1,339 1,339 1,339 1,339 1,339 1,339 1,339 1,339 1,339 1,339 1,339 1,339 1,339 1,339 1,339 1,339 1,339 1,339 1,339 1,339 1,339 1,339 1,339 1,339 1,339 1,339 1,339 1,339 1,339 1,339 1,339 1,339 1,339 1,339 1,339 1,339 1,339 1,339 1,339 1,339 1,339 1,339 1,339 1,339 1,339 1,339 1,339 1,339 1,339 1,339 1,339 1,339 1,339 1,339 1,339 1,339 1,339 1,339 1,339 1,339 1,339 1,339 1,339 1,339 1,339 1,339 1,339 1,339 1,339 1,339 1,339 1,339 1,339 1,339 1,339 1,339 1,339 1,339 1,339 1,339 1,339 1,339 1,339 1,339 1,339 1,339 1,339 1,339 1,339 1,339 1,339 1,339 1,339 1,339 1,339 1,339 1,339 1,339 1,339 1,339 1,339 1,339 1,339 1,339 1,339 1,339 1,339 1,339 1,339 1,339 1,339 1,339 1,339 1,339 1,339 1,339 1,339 1,339 1,339 1,339 1,339 1,339 1,339 1,339 1,339 1,339 1,339 1,339 1,339 1,339 1,339 1,339 1,339 1,339 1,339 1,339 1,339 1,339 1,339 1,339 1,339 1,339 1,339 1,339 1,339 1,339 1,339 1,339 1,339 1,339 1,339 1,339 1,339 1,339 1,339 1,339 1,339 1,339 1,339 1,339 1,339 1,339 1,339 1,339 1,339 1,339 1,339 1,339 1,339 1,339 1,339 1,339 1,339 1,339 1,339 1,339 1,339 1,339 1,339 1,339 1,339 1,339 1,339 1,339 1,339 1,339 1,339 1,339 1,339 1,339 1,339 1,339 1,339 1,339 1,339 1,339 1,339 1,339 1,339 1,339 1,339 1,339 1,339 1,339 1,339 1,339 1,339 1,339 1,339 1,339 1,339 1,339 1,339 1,339 1,339 1,339 1,339 1,339 1,339 1,339 1,339 1,339 1,339 1,339 1,339 1,339 1,339 1,339 1,339 1,339 1,339 1,339 1,339 1,339 1,339 1,339 1,339 1,339 1,339 1,339 1,339 1,339 1,339 1,339 1,339 1,339 1,339 1,339 1,339 1,339 1,339 1,339 1,339 1,339 1,339 1,339 1,339 1,339 1,339 1,339 1,339 1,339 1,339 1,339 1,339 1,339 1,339 1,339 1,339 1,339 1,339 1,339 1,339 1,339 1,339 1,339 1,339 1,339 1,339 1,339 1,339 1,339 1,339 1,339 1,339 1,339 1,339 1,339 1,339 1,339 1,339 1,339 1,339 1,33
Total Commission received from Public.	\$\text{cts}\$ cts. \$\text{cts}\$ cts. \$\text{cts}\$ cts. \$\text{cts}\$ cts. \$\text{cts}\$ cts. \$\text{cts}\$ cts. \$\text{cts}\$ cts. \$\text{cts}\$ cts. \$\text{cts}\$ cts. \$\text{cts}\$ cts. \$\text{cts}\$ cts. \$\text{cts}\$ cts. \$\text{cts}\$ cts. \$\text{cts}\$ cts. \$\text{cts}\$ cts. \$\text{cts}\$ cts. \$\text{cts}\$ cts. \$\text{cts}\$ cts. \$\text{cts}\$ cts. \$\text{cts}\$ cts. \$\text{cts}\$ cts. \$\text{cts}\$ cts. \$\text{cts}\$ cts. \$\text{cts}\$ cts. \$\text{cts}\$ cts. \$\text{cts}\$ cts. \$\text{cts}\$ cts. \$\text{cts}\$ cts. \$\text{cts}\$ cts. \$\text{cts}\$ cts. \$\text{cts}\$ cts. \$\text{cts}\$ cts. \$\text{cts}\$ cts. \$\text{cts}\$ cts. \$\text{cts}\$ cts. \$\text{cts}\$ cts. \$\text{cts}\$ cts. \$\text{cts}\$ cts. \$\text{cts}\$ cts. \$\text{cts}\$ cts. \$\text{cts}\$ cts. \$\text{cts}\$ cts. \$\text{cts}\$ cts. \$\text{cts}\$ cts. \$\text{cts}\$ cts. \$\text{cts}\$ cts. \$\text{cts}\$ cts. \$\text{cts}\$ cts. \$\text{cts}\$ cts. \$\text{cts}\$ cts. \$\text{cts}\$ cts. \$\text{cts}\$ cts. \$\text{cts}\$ cts. \$\text{cts}\$ cts. \$\text{cts}\$ cts. \$\text{cts}\$ cts. \$\text{cts}\$ cts. \$\text{cts}\$ cts. \$\text{cts}\$ cts. \$\text{cts}\$ cts. \$\text{cts}\$ cts. \$\text{cts}\$ cts. \$\text{cts}\$ cts. \$\text{cts}\$ cts. \$\text{cts}\$ cts. \$\text{cts}\$ cts. \$\text{cts}\$ cts. \$\text{cts}\$ cts. \$\text{cts}\$ cts. \$\text{cts}\$ cts. \$\text{cts}\$ cts. \$\text{cts}\$ cts. \$\text{cts}\$ cts. \$\text{cts}\$ cts. \$\text{cts}\$ cts. \$\text{cts}\$ cts. \$\text{cts}\$ cts. \$\text{cts}\$ cts. \$\text{cts}\$ cts. \$\text{cts}\$ cts. \$\text{cts}\$ cts. \$\text{cts}\$ cts. \$\text{cts}\$ cts. \$\text{cts}\$ cts. \$\text{cts}\$ cts. \$\text{cts}\$ cts. \$\text{cts}\$ cts. \$\text{cts}\$ cts. \$\text{cts}\$ cts. \$\text{cts}\$ cts. \$\text{cts}\$ cts. \$\text{cts}\$ cts. \$\text{cts}\$ cts. \$\text{cts}\$ cts. \$\text{cts}\$ cts. \$\text{cts}\$ cts. \$\text{cts}\$ cts. \$\text{cts}\$ cts. \$\text{cts}\$ cts. \$\text{cts}\$ cts. \$\text{cts}\$ cts. \$\text{cts}\$ cts. \$\text{cts}\$ cts. \$\text{cts}\$ cts. \$\text{cts}\$ cts. \$\text{cts}\$ cts. \$\text{cts}\$ cts. \$\text{cts}\$ cts. \$\text{cts}\$ cts. \$\text{cts}\$ cts. \$\text{cts}\$ cts. \$\text{cts}\$ cts. \$\text{cts}\$ cts. \$\text{cts}\$
Total Amount of Money Orders issued.	\$ 6 cfs.  \$ 7.7 12 14.  \$ 7.7 12 14.  \$ 7.7 12 14.  \$ 8.6 5.0 4.  \$ 8.6 5.0 4.  \$ 8.6 5.0 4.  \$ 8.6 5.0 4.  \$ 8.6 5.0 4.  \$ 8.6 5.0 4.  \$ 8.6 5.0 4.  \$ 8.6 5.0 4.  \$ 8.6 5.0 4.  \$ 8.6 5.0 4.  \$ 8.6 5.0 4.  \$ 8.6 5.0 4.  \$ 8.6 5.0 4.  \$ 8.6 5.0 4.  \$ 8.6 5.0 4.  \$ 8.6 5.0 4.  \$ 8.6 5.0 4.  \$ 8.6 5.0 4.  \$ 8.6 5.0 4.  \$ 8.6 5.0 4.  \$ 8.6 5.0 4.  \$ 8.6 5.0 4.  \$ 8.6 5.0 4.  \$ 8.6 5.0 4.  \$ 8.6 5.0 4.  \$ 8.6 5.0 4.  \$ 8.6 5.0 4.  \$ 8.6 5.0 4.  \$ 8.6 5.0 4.  \$ 8.6 5.0 4.  \$ 8.6 5.0 4.  \$ 8.6 5.0 4.  \$ 8.6 5.0 4.  \$ 8.6 5.0 4.  \$ 8.6 5.0 4.  \$ 8.6 5.0 4.  \$ 8.6 5.0 4.  \$ 8.6 5.0 4.  \$ 8.6 5.0 4.  \$ 8.6 5.0 4.  \$ 8.6 5.0 4.  \$ 8.6 5.0 4.  \$ 8.6 5.0 4.  \$ 9.6 5.0 4.  \$ 9.6 5.0 4.  \$ 9.6 5.0 4.  \$ 9.6 5.0 4.  \$ 9.6 5.0 4.  \$ 9.6 5.0 4.  \$ 9.6 5.0 4.  \$ 9.6 5.0 4.  \$ 9.6 5.0 4.  \$ 9.6 5.0 4.  \$ 9.6 5.0 4.  \$ 9.6 5.0 4.  \$ 9.6 5.0 4.  \$ 9.6 5.0 4.  \$ 9.6 5.0 4.  \$ 9.6 5.0 4.  \$ 9.6 5.0 4.  \$ 9.6 5.0 4.  \$ 9.6 5.0 4.  \$ 9.6 5.0 4.  \$ 9.6 5.0 4.  \$ 9.6 5.0 4.  \$ 9.6 5.0 4.  \$ 9.6 5.0 4.  \$ 9.6 5.0 4.  \$ 9.6 5.0 4.  \$ 9.6 5.0 4.  \$ 9.6 5.0 4.  \$ 9.6 5.0 4.  \$ 9.6 5.0 4.  \$ 9.6 5.0 4.  \$ 9.6 5.0 4.  \$ 9.6 5.0 4.  \$ 9.6 5.0 4.  \$ 9.6 5.0 4.  \$ 9.6 5.0 4.  \$ 9.6 5.0 4.  \$ 9.6 5.0 4.  \$ 9.6 5.0 4.  \$ 9.6 5.0 4.  \$ 9.6 5.0 4.  \$ 9.6 5.0 4.  \$ 9.6 5.0 4.  \$ 9.6 5.0 4.  \$ 9.6 5.0 4.  \$ 9.6 5.0 4.  \$ 9.6 5.0 4.  \$ 9.6 5.0 4.  \$ 9.6 5.0 4.  \$ 9.6 5.0 4.  \$ 9.6 5.0 4.  \$ 9.6 5.0 4.  \$ 9.6 5.0 4.  \$ 9.6 5.0 4.  \$ 9.6 5.0 4.  \$ 9.6 5.0 4.  \$ 9.6 5.0 4.  \$ 9.6 5.0 4.  \$ 9.6 5.0 4.  \$ 9.6 5.0 4.  \$ 9.6 5.0 4.  \$ 9.6 5.0 4.  \$ 9.6 5.0 4.  \$ 9.6 5.0 4.  \$ 9.6 5.0 4.  \$ 9.6 5.0 4.  \$ 9.6 5.0 4.  \$ 9.6 5.0 4.  \$ 9.6 5.0 4.  \$ 9.6 5.0 4.  \$ 9.6 5.0 4.  \$ 9.6 5.0 4.  \$ 9.6 5.0 4.  \$ 9.6 5.0 4.  \$ 9.6 5.0 4.  \$ 9.6 5.0 4.  \$ 9.6 5.0 4.  \$ 9.6 5.0 4.  \$ 9.6 5.0 4.  \$ 9.6 5.0 4.  \$ 9.6 5.0 4.  \$ 9.6 5.0 4.  \$ 9.6 5.0 4.  \$ 9.6 5.0 4.  \$ 9.6 5.0 4.  \$ 9.6 5.0 4.  \$ 9.6 5.0 4.  \$ 9.6 5.0 4.  \$ 9.6 5.0 4.  \$ 9.6 5.0 4.  \$ 9.6 5.0 4.  \$ 9.6 5.0 4.  \$ 9.6 5.0 4.  \$ 9.6 5.0 4.  \$ 9.6 5.0 4.  \$ 9.6 5.0 4.  \$ 9.6 5.0 4.  \$ 9.6 5.0 4.  \$ 9.6 5.0 4.  \$ 9.6
Number of Money Orders issued.	2,2,2,2,2,2,2,2,2,2,2,2,2,2,2,2,2,2,2,
Gross Postal Revenue.	\$ cts. 3.281 20 1,316 98 1,316 98 1,316 98 1,590 63 1,590 63 1,047 75 1,047 75 1,047 75 1,047 75 1,047 75 1,047 75 1,047 75 1,047 75 1,047 75 1,047 75 1,047 75 1,047 75 1,047 75 1,047 75 1,050 96 1,390 107 1,1128 018 1,1128 018 1,087 82 1,1128 018 1,087 82 1,087 82 1,087 82 1,087 82 1,087 82 1,087 82 1,087 82 1,087 83
Name of Office.	Melita Miami Miniota Miniota Miniota Miniota Miniota Morebasa Minto Morepark Morden Morris Mowbray Mowbray Mowbray Mowbray Mowbray Mowbray Mowbray Mowbray Mowbray Mowbray Mowbray Mowbray Mowbray Mowbray Morebawa Neplawa Neplawa Neplawa Neplak Ninga Ninga Ninga Notre-Dame de Lourdes Oak kure Oak Lake Oak Kiver Oak Lake Oak River Oak Lake Poplar Point Oak Point Oak Lake Poplar Point Oak Point Oak Point Oak Point Oak Point Oak Point Oak Point Oak Point Oak Point Oak Point Oak Point Oak Point Oak Point Oak Point Oak Point Oak Point Oak Point Oak Point Oak Point Oak Point Oak Point Oak Point Oak Point Oak Point Oak Point Oak Point Oak Point

SESSIONAL PAPER No. 24	
8888 :8888888 :888888888888888888888888	£888888 °
**************************************	188 188 19 19 13 186 186 186 186 186 186
4 5 5 5 5 5 5 5 5 5 5 5 5 5 5 5 5 5 5 5	66 00 48 00 48 00 5 00 11 33
$\begin{array}{cccccccccccccccccccccccccccccccccccc$	
888888888888888888888888888888888888888	from : : :
\$38.55 \$38.55 \$38.55 \$38.55 \$38.55 \$38.55 \$38.55 \$38.55 \$38.55 \$38.55 \$38.55 \$38.55 \$38.55 \$38.55 \$38.55 \$38.55 \$38.55 \$38.55 \$38.55 \$38.55 \$38.55 \$38.55 \$38.55 \$38.55 \$38.55 \$38.55 \$38.55 \$38.55 \$38.55 \$38.55 \$38.55 \$38.55 \$38.55 \$38.55 \$38.55 \$38.55 \$38.55 \$38.55 \$38.55 \$38.55 \$38.55 \$38.55 \$38.55 \$38.55 \$38.55 \$38.55 \$38.55 \$38.55 \$38.55 \$38.55 \$38.55 \$38.55 \$38.55 \$38.55 \$38.55 \$38.55 \$38.55 \$38.55 \$38.55 \$38.55 \$38.55 \$38.55 \$38.55 \$38.55 \$38.55 \$38.55 \$38.55 \$38.55 \$38.55 \$38.55 \$38.55 \$38.55 \$38.55 \$38.55 \$38.55 \$38.55 \$38.55 \$38.55 \$38.55 \$38.55 \$38.55 \$38.55 \$38.55 \$38.55 \$38.55 \$38.55 \$38.55 \$38.55 \$38.55 \$38.55 \$38.55 \$38.55 \$38.55 \$38.55 \$38.55 \$38.55 \$38.55 \$38.55 \$38.55 \$38.55 \$38.55 \$38.55 \$38.55 \$38.55 \$38.55 \$38.55 \$38.55 \$38.55 \$38.55 \$38.55 \$38.55 \$38.55 \$38.55 \$38.55 \$38.55 \$38.55 \$38.55 \$38.55 \$38.55 \$38.55 \$38.55 \$38.55 \$38.55 \$38.55 \$38.55 \$38.55 \$38.55 \$38.55 \$38.55 \$38.55 \$38.55 \$38.55 \$38.55 \$38.55 \$38.55 \$38.55 \$38.55 \$38.55 \$38.55 \$38.55 \$38.55 \$38.55 \$38.55 \$38.55 \$38.55 \$38.55 \$38.55 \$38.55 \$38.55 \$38.55 \$38.55 \$38.55 \$38.55 \$38.55 \$38.55 \$38.55 \$38.55 \$38.55 \$38.55 \$38.55 \$38.55 \$38.55 \$38.55 \$38.55 \$38.55 \$38.55 \$38.55 \$38.55 \$38.55 \$38.55 \$38.55 \$38.55 \$38.55 \$38.55 \$38.55 \$38.55 \$38.55 \$38.55 \$38.55 \$38.55 \$38.55 \$38.55 \$38.55 \$38.55 \$38.55 \$38.55 \$38.55 \$38.55 \$38.55 \$38.55 \$38.55 \$38.55 \$38.55 \$38.55 \$38.55 \$38.55 \$38.55 \$38.55 \$38.55 \$38.55 \$38.55 \$38.55 \$38.55 \$38.55 \$38.55 \$38.55 \$38.55 \$38.55 \$38.55 \$38.55 \$38.55 \$38.55 \$38.55 \$38.55 \$38.55 \$38.55 \$38.55 \$38.55 \$38.55 \$38.55 \$38.55 \$38.55 \$38.55 \$38.55 \$38.55 \$38.55 \$38.55 \$38.55 \$38.55 \$38.55 \$38.55 \$38.55 \$38.55 \$38.55 \$38.55 \$38.55 \$38.55 \$38.55 \$38.55 \$38.55 \$38.55 \$38.55 \$38.55 \$38.55 \$38.55 \$38.55 \$38.55 \$38.55 \$38.55 \$38.55 \$38.55 \$38.55 \$38.55 \$38.55 \$38.55 \$38.55 \$38.55 \$38.55 \$38.55 \$38.55 \$38.55 \$38.55 \$38.55 \$38.55 \$38.55 \$38.55 \$38.55 \$38.55 \$38.55 \$38.55 \$38.55 \$38.55 \$38.55 \$38.55 \$38.55 \$38.55 \$38.55 \$38.55 \$38.55 \$38.55 \$38.55 \$38.55 \$38.55 \$38.55 \$38.55 \$38.55 \$38.55 \$38.55 \$38.55 \$38.55 \$38.55 \$38.55 \$3	1,
<u>833863888886884884238888883268888888</u>	655 40 40 40 40
<u> </u>	12 37 4 65 7 50 7 50 1 49 3 15 4 76 2 40 Non-Aecou
48 : : : : : : : : : : : : : : : : : : :	83
	· · · · · · · · · · · · · · · · · · ·
68233253862475654756525475475884868486884688846888468884688846	97 97 97 97 97 85 85 86 87
	Bo
<u> </u>	
- 第2条	1,
3254883748888488884888848888348888348888348888	
8,4905 6,505 6,505 6,505 6,505 6,505 6,505 6,505 6,505 6,505 6,505 6,505 6,505 6,505 6,505 6,505 6,505 6,505 6,505 6,505 6,505 6,505 6,505 6,505 6,505 6,505 6,505 6,505 6,505 6,505 6,505 6,505 6,505 6,505 6,505 6,505 6,505 6,505 6,505 6,505 6,505 6,505 6,505 6,505 6,505 6,505 6,505 6,505 6,505 6,505 6,505 6,505 6,505 6,505 6,505 6,505 6,505 6,505 6,505 6,505 6,505 6,505 6,505 6,505 6,505 6,505 6,505 6,505 6,505 6,505 6,505 6,505 6,505 6,505 6,505 6,505 6,505 6,505 6,505 6,505 6,505 6,505 6,505 6,505 6,505 6,505 6,505 6,505 6,505 6,505 6,505 6,505 6,505 6,505 6,505 6,505 6,505 6,505 6,505 6,505 6,505 6,505 6,505 6,505 6,505 6,505 6,505 6,505 6,505 6,505 6,505 6,505 6,505 6,505 6,505 6,505 6,505 6,505 6,505 6,505 6,505 6,505 6,505 6,505 6,505 6,505 6,505 6,505 6,505 6,505 6,505 6,505 6,505 6,505 6,505 6,505 6,505 6,505 6,505 6,505 6,505 6,505 6,505 6,505 6,505 6,505 6,505 6,505 6,505 6,505 6,505 6,505 6,505 6,505 6,505 6,505 6,505 6,505 6,505 6,505 6,505 6,505 6,505 6,505 6,505 6,505 6,505 6,505 6,505 6,505 6,505 6,505 6,505 6,505 6,505 6,505 6,505 6,505 6,505 6,505 6,505 6,505 6,505 6,505 6,505 6,505 6,505 6,505 6,505 6,505 6,505 6,505 6,505 6,505 6,505 6,505 6,505 6,505 6,505 6,505 6,505 6,505 6,505 6,505 6,505 6,505 6,505 6,505 6,505 6,505 6,505 6,505 6,505 6,505 6,505 6,505 6,505 6,505 6,505 6,505 6,505 6,505 6,505 6,505 6,505 6,505 6,505 6,505 6,505 6,505 6,505 6,505 6,505 6,505 6,505 6,505 6,505 6,505 6,505 6,505 6,505 6,505 6,505 6,505 6,505 6,505 6,505 6,505 6,505 6,505 6,505 6,505 6,505 6,505 6,505 6,505 6,505 6,505 6,505 6,505 6,505 6,505 6,505 6,505 6,505 6,505 6,505 6,505 6,505 6,505 6,505 6,505 6,505 6,505 6,505 6,505 6,505 6,505 6,505 6,505 6,505 6,505 6,505 6,505 6,505 6,505 6,505 6,505 6,505 6,505 6,505 6,505 6	1,165 9,283 9,283 9,552 8890 1,754 12,052 2,763 1uding
## K-#5444440 #8444444	nelı
24	245 245 100 119 0 1
t.	
83 28 2 2 2 2 2 2 2 2 2 2 2 2 2 2 2 2 2	
260 260 260 260 261 261 261 261 261 261 261 261	222 222 223 223 223 223 223 234 234 234
\$28848484848648884884817848488488488488488488488488488888888	90 92 92 92 92 90 90 90 90 90 90 90 90 90 90 90 90 90
7. 1052	19,361 39,214 6,378 8,143 11,386 6,258 4 ting from
ే. టై. ట్రి స్ట్రాల్లో చెక్కాల ఇట్టి స్ట్రాల్లో ట్రి స్ట్రాల్లో స్ట్రాల్లో ట్రెట్ స్ట్రాల్లో ట్రెట్ స్ట్రాల్లో ట్రెట్ స్ట్రాల్లో ట్రెట్ స్ట్రాల్లో ట్రెట్ స్ట్రాల్లో స్ట్రాల్లో స్ట్రాల్లో స్ట్రాల్లో స్ట్రాల్లో స్ట్రాల్లో స్ట్రాల్లో స్ట్రాల్లో స్ట్రాల్లో స్ట్రాల్లో స్ట్రాల్లో స్ట్రాల్లో స్ట్రాల్లో స్ట్రాల్లో స్ట్రాల్లో స్ట్రాల్లో స్ట్రాల్లో స్ట్రాల్లో స్ట్రాల్లో స్ట్రాల్లో స్ట్రాల్లో స్ట్రాల్లో స్ట్రాల్లో స్ట్రాల్లో స్ట్రాల్లో స్ట్రాల్లో స్ట్రాల్లో స్ట్రాల్లో స్ట్రాల్లో స్ట్రాల్లో స్ట్రాల్లో స్ట్రాల్లో స్ట్రాల్లో స్ట్రాల్లో స్ట్రాల్లో స్ట్రాల్లో స్ట్రాల్లో స్ట్రాల్లో స్ట్రాల్లో స్ట్రాల్లో స్ట్రాల్లో స్ట్రాల్లో స్ట్రాల్లో స్ట్రాల్లో స్ట్రాల్లో స్ట్రాల్లో స్ట్రాల్లో స్ట్రాల్లో స్ట్రాల్లో స్ట్రాల్లో స్ట్రాల్లో స్ట్రాల్లో స్ట్రాల్లో స్ట్రాల్లో స్ట్రాల్లో స్ట్రాల్లో స్ట్రాల్లో స్ట్రాల్లో స్ట్రాల్లో స్ట్రాల్లో స్ట్రాల్లో స్ట్రాల్లో స్ట్రాల్లో స్ట్రాల్లో స్ట్రాల్లో స్ట్రాల్లో స్ట్రాల్లో స్ట్రాల్లో స్ట్రాల్లో స్ట్రాల్లో స్ట్రాల్లో స్ట్రాల్లో స్ట్రాల్లో స్ట్రాల్లో స్ట్రాల్లో స్ట్రాల్లో స్ట్రాల్లో స్ట్రాల్లో స్ట్రాల్లో స్ట్రాల్లో స్ట్రాల్లో స్ట్రాల్లో స్ట్రాల్లో స్ట్రాల్లో స్ట్రాల్లో స్ట్రాల్లో స్ట్రాల్లో స్ట్రాల్లో స్ట్రాల్లో స్ట్రాల్లో స్ట్టాలో స్ట్రాల్లో స్ట్రాల్లో స్ట్రాల్లో స్ట్రాల్లో స్ట్రాల్లో స్ట్టాలో స్ట్రాల్లో స్ట్రాల్లో స్ట్రాల్లో స్ట్రాల్లో స్ట్రాల్లో స్ట్టాల్లో స్ట్రాల్లో స్ట్లో స్ట్రాల్లో స్ట్రాల్లో స్ట్రాల్లో స్ట్రాల్లో స్ట్రాల్లో స్ట్లాల్లో స్ట్రాల్లో స్ట్రాల్లో స్ట్రాల్లో స్ట్రాల్లో స్ట్రాల్లో స్ట్లో స్ట్రాల్లో స్ట్రాల్లో స్ట్రాల్లో స్ట్రాల్లో స్ట్రాల్లో స్ట్రాల్లో స్ట్రాల్లో స్ట్రాల్లో స్ట్రాల్లో స్ట్లాల్లో స్ట్లాల్లో స్ట్లాల్లో స్ట్లాల్లో స్ట్రాల్లో స్ట్లాల్లో స్ట్లాల్లో స్ట్లాల్లో	35 36 6 8 11 13 39 0 mting
88888334888888888888888888888888888888	365 365 365 543 819 819 3,418 354
ကိုးက် က်က်က်လို လို ကို လိုက်က် ကို က်က်ကြံ လို ကိ	3, 3, 4
	1221221
1, 1, 1, 1, 1, 1, 1, 1, 1, 1, 1, 1, 1, 1	1,122 2,238 813 861 350 2,060 436 1908.
ाम शन्त्वन हो हा हाथन निर्मा हो नि	Swan Lake         1,122           Swan River         2,238           Teation         813           Treesbank         350           Treherne         2,060           Tyndall         436           a Accounting from Sept. 1, 1908
T	
id Citor hwell bourn bourn bourn con vers him hand elbank enfeld seburn enfeld ser nichwaite ser nichwaite Ser Anne des Chenes Boniface Clandie Lean Baptiste Lean Baptiste Lean Baptiste Lean Baptiste Lean Baptiste Lean Baptiste Lean Baptiste Lean Baptiste Lean Baptiste Lean Baptiste Lean Baptiste Lean Baptiste Lean Baptiste Lean Baptiste Lean Baptiste Lean Baptiste Lean Baptiste Lean Baptiste Lean Baptiste Lean Baptiste Lean Baptiste Lean Baptiste Lean Baptiste Lean Baptiste Lean Baptiste Lean Baptiste Lean Baptiste Lean Baptiste Lean Baptiste Lean Baptiste Lean Baptiste Lean Baptiste Lean Baptiste Lean Baptiste Lean Baptiste Lean Baptiste Lean Baptiste Lean Baptiste Lean Baptiste Lean Baptiste Lean Baptiste Lean Baptiste Lean Baptiste Lean Baptiste Lean Baptiste Lean Baptiste Lean Baptiste Lean Baptiste Lean Baptiste Lean Baptiste Lean Baptiste Lean Baptiste Lean Baptiste Lean Baptiste Lean Baptiste Lean Baptiste Lean Baptiste Lean Baptiste Lean Baptiste Lean Baptiste Lean Baptiste Lean Baptiste Lean Baptiste Lean Baptiste Lean Baptiste Lean Baptiste Lean Baptiste Lean Baptiste Lean Baptiste Lean Baptiste Lean Baptiste Lean Baptiste Lean Baptiste Lean Baptiste Lean Baptiste Lean Baptiste Lean Baptiste Lean Baptiste Lean Baptiste Lean Baptiste Lean Baptiste Lean Baptiste Lean Baptiste Lean Baptiste Lean Baptiste Lean Baptiste Lean Baptiste Lean Baptiste Lean Baptiste Lean Baptiste Lean Baptiste Lean Baptiste Lean Baptiste Lean Baptiste Lean Baptiste Lean Baptiste Lean Baptiste Lean Baptiste Lean Baptiste Lean Baptiste Lean Baptiste Lean Baptiste Lean Baptiste Lean Baptiste Lean Baptiste Lean Baptiste Lean Baptiste Lean Baptiste Lean Baptiste Lean Baptiste Lean Baptiste Lean Baptiste Lean Baptiste Lean Baptiste Lean Baptiste Lean Baptiste Lean Baptiste Lean Baptiste Lean Baptiste Lean Baptiste Lean Baptiste Lean Baptiste Lean Baptiste Lean Baptiste Lean Baptiste Lean Baptiste Lean Baptiste Lean Baptiste Lean Baptiste Lean Baptiste Lean Baptiste Lean Baptiste Lean Baptiste Lean Baptiste Lean Baptiste Lean Baptist	to to
Chenes.  chac.  dion.	ng f
r tatic	dunti
City of the control of the control of the control of the control of the control of the control of the control of the control of the control of the control of the control of the control of the control of the control of the control of the control of the control of the control of the control of the control of the control of the control of the control of the control of the control of the control of the control of the control of the control of the control of the control of the control of the control of the control of the control of the control of the control of the control of the control of the control of the control of the control of the control of the control of the control of the control of the control of the control of the control of the control of the control of the control of the control of the control of the control of the control of the control of the control of the control of the control of the control of the control of the control of the control of the control of the control of the control of the control of the control of the control of the control of the control of the control of the control of the control of the control of the control of the control of the control of the control of the control of the control of the control of the control of the control of the control of the control of the control of the control of the control of the control of the control of the control of the control of the control of the control of the control of the control of the control of the control of the control of the control of the control of the control of the control of the control of the control of the control of the control of the control of the control of the control of the control of the control of the control of the control of the control of the control of the control of the control of the control of the control of the control of the control of the control of the control of the control of the control of the control of the control of the control of the control of the control of the control of the control of the control o	Lak Rive nill. ank ne
Rapid City Rathwell Readoun Readoun  Reston  O Rivers  Robin  Rosebank  Rosebank  Rosebank  Rosebank  Rosebank  Rosebank  Rosebank  Rosebank  Rosebank  Rosebank  Rosebank  Rosebank  Rosebank  Rosebank  Rosebank  Rosebank  Rosebank  Rosebank  Rosebank  Rosebank  Rosebank  Russell  St. Alphouse  St. Alphouse  St. Anne des Chenes  St. Anne des Chenes  St. Anne des Chenes  St. Anne des Chenes  St. Anne des Chenes  St. Anne des Chenes  St. Anne des Chenes  St. Anne des Chenes  St. Anne des Chenes  St. Anne des Chenes  St. Anne des Chenes  St. Anne des Chenes  St. Anne des Chenes  St. Claude  St. Claude  St. Claude  St. Claude  St. Claude  St. Claude  St. Claude  St. Claude  St. Claude  St. Claude  St. Claude  St. Claude  St. Claude  St. Claude  St. Claude  St. Orebert  St. Claude  St. Claude  St. Claude  St. Claude  St. Claude  St. Claude  St. Claude  St. Claude  St. Claude  St. Claude  St. Claude  St. Claude  St. Claude  St. Claude  St. Claude  St. Claude  St. Claude  St. Claude  St. Claude  St. Claude  St. Claude  St. Claude  St. Claude  St. Claude  St. Claude  St. Claude  St. Claude  St. Claude  St. Claude  St. Claude  St. Claude  St. Claude  St. Claude  St. Claude  St. Claude  St. Claude  St. Claude  St. Claude  St. Claude  St. Claude  St. Claude  St. Claude  St. Claude  St. Claude  St. Claude  St. Claude  St. Claude  St. Claude  St. Claude  St. Claude  St. Claude  St. Claude  St. Claude  St. Claude  St. Claude  St. Claude  St. Claude  St. Claude  St. Claude  St. Claude  St. Claude  St. Claude  St. Claude  St. Claude  St. Claude  St. Claude  St. Claude  St. Claude  St. Claude  St. Claude  St. Claude  St. Claude  St. Claude  St. Claude  St. Claude  St. Claude  St. Claude  St. Claude  St. Claude  St. Claude  St. Claude  St. Claude  St. Claude  St. Claude  St. Claude  St. Claude  St. Claude  St. Claude  St. Claude  St. Claude  St. Claude  St. Claude  St. Claude  St. Claude  St. Claude  St. Claude  St. Claude  St. Claude  St. Claude  St. Claude  St. Claude  St. Claude  St. Claude  St. Claude  St. Claude  St. Claude	Swan Lake Swan River Teudon Treesbank Treesbank Treherne Tyndall A Accounting from S
System of the control of the control of the control of the control of the control of the control of the control of the control of the control of the control of the control of the control of the control of the control of the control of the control of the control of the control of the control of the control of the control of the control of the control of the control of the control of the control of the control of the control of the control of the control of the control of the control of the control of the control of the control of the control of the control of the control of the control of the control of the control of the control of the control of the control of the control of the control of the control of the control of the control of the control of the control of the control of the control of the control of the control of the control of the control of the control of the control of the control of the control of the control of the control of the control of the control of the control of the control of the control of the control of the control of the control of the control of the control of the control of the control of the control of the control of the control of the control of the control of the control of the control of the control of the control of the control of the control of the control of the control of the control of the control of the control of the control of the control of the control of the control of the control of the control of the control of the control of the control of the control of the control of the control of the control of the control of the control of the control of the control of the control of the control of the control of the control of the control of the control of the control of the control of the control of the control of the control of the control of the control of the control of the control of the control of the control of the control of the control of the control of the control of the control of the control of the control of the control of the control of the control of the control	SYLLLIT

a Accounting from Sept. 1, 1908. b Accounting from June 1, 1908. c Accounting from January 1, 1909.

APPENDIX C-Continued.

STATEMENT showing the Accounting Offices in operation, &c., in Manitoba—Concluded.

	9-10 EDWARD VII., A. 1910
Allow- ance towards Rent, Fuel and Light.	\$ cts. 375 00 13 00 94 00 255 50 31 00 31 00 25 00 109 50 109 50 44 00 250 00 250 00
Forward Allow- ance.	8 cts. 2 00 00 00 00 00 00 00 00 00 00 00 00 0
Salaı y.	\$\text{cts}\$. cts.\$\text{1174 00}\$\text{119 01}\$\text{119 01}\$\text{573 50}\$\text{119 01}\$\text{573 50}\$\text{520 00}\$\text{520 00}\$520
Compensation paid to Post-masters on P. N. business.	\$ cts.  18 86 19 86 19 11 141 11 141 11 18 86 8 83 8 83 8 83 8 10 80 10 80 10 80 10 80 10 80 10 80 10 80 10 80 10 80 10 80 10 80 10 80 10 80 10 80 10 80 10 80 10 80 10 80 10 80 10 80 10 80 10 80 10 80 10 80 10 80 10 80 10 80 10 80 10 80 10 80 10 80 10 80 10 80 10 80 10 80 10 80 10 80 10 80 10 80 10 80 10 80 10 80 10 80 10 80 10 80 10 80 10 80 10 80 10 80 10 80 10 80 10 80 10 80 10 80 10 80 10 80 10 80 10 80 10 80 10 80 10 80 10 80 10 80 10 80 10 80 10 80 10 80 10 80 10 80 10 80 10 80 10 80 10 80 10 80 10 80 10 80 10 80 10 80 10 80 10 80 10 80 10 80 10 80 10 80 10 80 10 80 10 80 10 80 10 80 10 80 10 80 10 80 10 80 10 80 10 80 10 80 10 80 10 80 10 80 10 80 10 80 10 80 10 80 10 80 10 80 10 80 10 80 10 80 10 80 10 80 10 80 10 80 10 80 10 80 10 80 10 80 10 80 10 80 10 80 10 80 10 80 10 80 10 80 10 80 10 80 10 80 10 80 10 80 10 80 10 80 10 80 10 80 10 80 10 80 10 80 10 80 10 80 10 80 10 80 10 80 10 80 10 80 10 80 10 80 10 80 10 80 10 80 10 80 10 80 10 80 10 80 10 80 10 80 10 80 10 80 10 80 10 80 10 80 10 80 10 80 10 80 10 80 10 80 10 80 10 80 10 80 10 80 10 80 10 80 10 80 10 80 10 80 10 80 10 80 10 80 10 80 10 80 10 80 10 80 10 80 10 80 10 80 10 80 10 80 10 80 10 80 10 80 10 80 10 80 10 80 10 80 10 80 10 80 10 80 10 80 10 80 10 80 10 80 10 80 10 80 10 80 10 80 10 80 10 80 10 80 10 80 10 80 10 80 10 80 10 80 10 80 10 80 10 80 10 80 10 80 10 80 10 80 10 80 10 80 10 80 10 80 10 80 10 80 10 80 10 80 10 80 10 80 10 80 10 80 10 80 10 80 10 80 10 80 10 80 10 80 10 80 10 80 10 80 10 80 10 80 10 80 10 80 10 80 10 80 10 80 10 80 10 80 10 80 10 80 10 80 10 80 10 80 10 80 10 80 10 80 10 80 10 80 10 80 10 80 10 80 10 80 10 80 10 80 10 80 10 80 10 80 10 80 10 80 10 80 10 80 10 80 10 80 10 80 10 80 10 80 10 80 10 80 10 80 10 80 10 80 10 80 10 80 10 80 10 80 10 80 10 80 10 80 10 80 10 80 10 80 10 80 10 80 10 80 10 80 10 80 10 80 10 80 10 80 10 80 10 80 10 80 10 80 10 80 10 80 10 80 10 80 10 80 10 80 10 80 10 80 10 80 10 80 10 80 10 80 10 80 10 80 10 80 10 80 10 80 10 80 10 80 10 80 10 80 10 80 10 80 10 80 10 80 10 80 10 80 10 80 10
Compensation paid to Post-masters on S. B. business.	\$ cts. 12 18 12 18 2 08 2 085 2 085 1 180 0 44
Compensation paid to Post-masters on M. O. business.	8 cts. 255 cts. 255 cts. 255 cts. 255 cts. 255 cts. 255 cts. 255 cts. 255 cts. 255 cts. 255 cts. 255 cts. 255 cts. 255 cts. 255 cts. 255 cts. 255 cts. 255 cts. 255 cts. 255 cts. 255 cts. 255 cts. 255 cts. 255 cts. 255 cts. 255 cts. 255 cts. 255 cts. 255 cts. 255 cts. 255 cts. 255 cts. 255 cts. 255 cts. 255 cts. 255 cts. 255 cts. 255 cts. 255 cts. 255 cts. 255 cts. 255 cts. 255 cts. 255 cts. 255 cts. 255 cts. 255 cts. 255 cts. 255 cts. 255 cts. 255 cts. 255 cts. 255 cts. 255 cts. 255 cts. 255 cts. 255 cts. 255 cts. 255 cts. 255 cts. 255 cts. 255 cts. 255 cts. 255 cts. 255 cts. 255 cts. 255 cts. 255 cts. 255 cts. 255 cts. 255 cts. 255 cts. 255 cts. 255 cts. 255 cts. 255 cts. 255 cts. 255 cts. 255 cts. 255 cts. 255 cts. 255 cts. 255 cts. 255 cts. 255 cts. 255 cts. 255 cts. 255 cts. 255 cts. 255 cts. 255 cts. 255 cts. 255 cts. 255 cts. 255 cts. 255 cts. 255 cts. 255 cts. 255 cts. 255 cts. 255 cts. 255 cts. 255 cts. 255 cts. 255 cts. 255 cts. 255 cts. 255 cts. 255 cts. 255 cts. 255 cts. 255 cts. 255 cts. 255 cts. 255 cts. 255 cts. 255 cts. 255 cts. 255 cts. 255 cts. 255 cts. 255 cts. 255 cts. 255 cts. 255 cts. 255 cts. 255 cts. 255 cts. 255 cts. 255 cts. 255 cts. 255 cts. 255 cts. 255 cts. 255 cts. 255 cts. 255 cts. 255 cts. 255 cts. 255 cts. 255 cts. 255 cts. 255 cts. 255 cts. 255 cts. 255 cts. 255 cts. 255 cts. 255 cts. 255 cts. 255 cts. 255 cts. 255 cts. 255 cts. 255 cts. 255 cts. 255 cts. 255 cts. 255 cts. 255 cts. 255 cts. 255 cts. 255 cts. 255 cts. 255 cts. 255 cts. 255 cts. 255 cts. 255 cts. 255 cts. 255 cts. 255 cts. 255 cts. 255 cts. 255 cts. 255 cts. 255 cts. 255 cts. 255 cts. 255 cts. 255 cts. 255 cts. 255 cts. 255 cts. 255 cts. 255 cts. 255 cts. 255 cts. 255 cts. 255 cts. 255 cts. 255 cts. 255 cts. 255 cts. 255 cts. 255 cts. 255 cts. 255 cts. 255 cts. 255 cts. 255 cts. 255 cts. 255 cts. 255 cts. 255 cts. 255 cts. 255 cts. 255 cts. 255 cts. 255 cts. 255 cts. 255 cts. 255 cts. 255 cts. 255 cts. 255 cts. 255 cts. 255 cts. 255 cts. 255 cts. 255 cts. 255 cts. 255 cts. 255 cts. 255 cts. 255 cts. 255 cts. 255 c
Total Amount of Postal Notes paid.	\$ cts. 2,502 98 44 30 444 30 444 30 5,448 95 5,448 95 106 50 219 35 229 35 208 13 249 10 56 50 67 84 8,785 84 69 10 56 50 67 84 8,785 84 8,785 84 8,785 84 8,785 84 8,785 84
Total Amount of Money Orders paid.	\$ cts. 27,006 37 27,006 37 45,742 89 45,742 89 2,134 50 1,136 63 1,136 73 1,367 702 05 1,367 702 05 1,367 702 05 1,267 83 8,319 19 2,286 87 8,3819 19 2,286 87 8,3819 19 2,286 87 1,907 61 1,907 61 2,018 81
Number of Money Orders paid.	1,390 248 248 248 193 193 149 148 148 148 148 148 148 148 179 170 10 10 10 10 10 10 10 10 10 10 10 10 10
Total Commission received from Public.	\$ cts.  447 80  40 80  97 116  98 129  98 129  98 129  98 28 28  98 28 28  14 4 8 19 19 19 19 19 19 19 19 19 19 19 19 19
Total Amount of Money Orders issued.	\$ cts. 68,238 71 8,259 95 17,532 06 17,522 81 19,101 96 11,101 96 11,101 96 11,101 96 11,101 96 11,101 96 11,101 96 11,101 96 11,101 96 11,101 96 11,101 96 11,101 96 11,101 96 11,101 96 11,101 96 11,101 96 11,101 96 11,101 96 11,101 96 11,101 96 11,101 97 11,101 97 11,101 97 11,101 97 11,101 97 11,101 97 11,101 97 11,101 97 11,101 97 11,101 97 11,101 97 11,101 97 11,101 97 11,101 97 11,101 97 11,101 97 11,101 97 11,101 97 11,101 97 11,101 97 11,101 97 11,101 97 11,101 97 11,101 97 11,101 97 11,101 97 11,101 97 11,101 97 11,101 97 11,101 97 11,101 97 11,101 97 11,101 97 11,101 97 11,101 97 11,101 97 11,101 97 11,101 97 11,101 97 11,101 97 11,101 97 11,101 97 11,101 97 11,101 97 11,101 97 11,101 97 11,101 97 11,101 97 11,101 97 11,101 97 11,101 97 11,101 97 11,101 97 11,101 97 11,101 97 11,101 97 11,101 97 11,101 97 11,101 97 11,101 97 11,101 97 11,101 97 11,101 97 11,101 97 11,101 97 11,101 97 11,101 97 11,101 97 11,101 97 11,101 97 11,101 97 11,101 97 11,101 97 11,101 97 11,101 97 11,101 97 11,101 97 11,101 97 11,101 97 11,101 97 11,101 97 11,101 97 11,101 97 11,101 97 11,101 97 11,101 97 11,101 97 11,101 97 11,101 97 11,101 97 11,101 97 11,101 97 11,101 97 11,101 97 11,101 97 11,101 97 11,101 97 11,101 97 11,101 97 11,101 97 11,101 97 11,101 97 11,101 97 11,101 97 11,101 97 11,101 97 11,101 97 11,101 97 11,101 97 11,101 97 11,101 97 11,101 97 11,101 97 11,101 97 11,101 97 11,101 97 11,101 97 11,101 97 11,101 97 11,101 97 11,101 97 11,101 97 11,101 97 11,101 97 11,101 97 11,101 97 11,101 97 11,101 97 11,101 97 11,101 97 11,101 97 11,101 97 11,101 97 11,101 97 11,101 97 11,101 97 11,101 97 11,101 97 11,101 97 11,101 97 11,101 97 11,101 97 11,101 97 11,101 97 11,101 97 11,101 97 11,101 97 11,101 97 11,101 97 11,101 97 11,101 97 11,101 97 11,101 97 11,101 97 11,101 97 11,101 97 11,101 97 11,101 97 11,101 97 11,101 97 11,101 97 11,101 97 11,101 97 11,101 97 11,101 97 11,101 97 11,101 97 11,101 97 11,101 97 11,101 97 11,101 97 11,101 97 11,101 97 11,101 97 11,101 97 11,101 97 11,101 97 11,101 97 11,101 97 11,101 97
Number of Money Orders issued.	4644 4644 4644 927 2,507 624 624 473 473 473 473 473 1,405 1,405 1,637 1,637 1,838 1,838 1,838 1,838 1,838 1,838 1,838 1,838 1,838 1,838 1,838 1,838 1,838 1,838 1,838 1,838 1,838 1,838 1,838 1,838 1,838 1,838 1,838 1,838 1,838 1,838 1,838 1,838 1,838 1,838 1,838 1,838 1,838 1,838 1,838 1,838 1,838 1,838 1,838 1,838 1,838 1,838 1,838 1,838 1,838 1,838 1,838 1,838 1,838 1,838 1,838 1,838 1,838 1,838 1,838 1,838 1,838 1,838 1,838 1,838 1,838 1,838 1,838 1,838 1,838 1,838 1,838 1,838 1,838 1,838 1,838 1,838 1,838 1,838 1,838 1,838 1,838 1,838 1,838 1,838 1,838 1,838 1,838 1,838 1,838 1,838 1,838 1,838 1,838 1,838 1,838 1,838 1,838 1,838 1,838 1,838 1,838 1,838 1,838 1,838 1,838 1,838 1,838 1,838 1,838 1,838 1,838 1,838 1,838 1,838 1,838 1,838 1,838 1,838 1,838 1,838 1,838 1,838 1,838 1,838 1,838 1,838 1,838 1,838 1,838 1,838 1,838 1,838 1,838 1,838 1,838 1,838 1,838 1,838 1,838 1,838 1,838 1,838 1,838 1,838 1,838 1,838 1,838 1,838 1,838 1,838 1,838 1,838 1,838 1,838 1,838 1,838 1,838 1,838 1,838 1,838 1,838 1,838 1,838 1,838 1,838 1,838 1,838 1,838 1,838 1,838 1,838 1,838 1,838 1,838 1,838 1,838 1,838 1,838 1,838 1,838 1,838 1,838 1,838 1,838 1,838 1,838 1,838 1,838 1,838 1,838 1,838 1,838 1,838 1,838 1,838 1,838 1,838 1,838 1,838 1,838 1,838 1,838 1,838 1,838 1,838 1,838 1,838 1,838 1,838 1,838 1,838 1,838 1,838 1,838 1,838 1,838 1,838 1,838 1,838 1,838 1,838 1,838 1,838 1,838 1,838 1,838 1,838 1,838 1,838 1,838 1,838 1,838 1,838 1,838 1,838 1,838 1,838 1,838 1,838 1,838 1,838 1,838 1,838 1,838 1,838 1,838 1,838 1,838 1,838 1,838 1,838 1,838 1,838 1,838 1,838 1,838 1,838 1,838 1,838 1,838 1,838 1,838 1,838 1,838 1,838 1,838 1,838 1,838 1,838 1,838 1,838 1,838 1,838 1,838 1,838 1,838 1,838 1,838 1,838 1,838 1,838 1,838 1,838 1,838 1,838 1,838 1,838 1,838 1,838 1,838 1,838 1,838 1,838 1,838 1,838 1,838 1,838 1,838 1,838 1,838 1,838 1,838 1,838 1,838 1,838 1,838 1,838 1,838 1,838 1,838 1,838 1,838 1,838 1,838 1,838 1,838 1,838 1,838 1,838 1,838 1,838 1,838 1,838 1,838 1,838 1,838 1,838 1,838 1,838 1,838 1,838 1,838 1
Gross Postal Revenue.	\$ cts.  5,527 20  1,185 34  1,188 29  1,188 29  1,188 29  1,189 29  1,189 29  1,189 29  1,189 29  1,189 29  1,189 20  1,173 00  1,173 00  1,173 00  1,173 00  1,173 00  2,003 00  1,203 00  2,003 00  1,203 00  2,003 00  2,003 00  2,003 00  2,003 00  2,003 00  2,003 00  2,003 00  2,003 00  2,003 00  2,003 00  2,003 00  2,003 00  2,003 00  2,003 00  2,003 00  2,003 00  2,003 00  2,003 00  2,003 00  2,003 00  2,003 00  2,003 00  2,003 00  2,003 00  2,003 00  2,003 00  2,003 00  2,003 00  2,003 00  2,003 00  2,003 00  2,003 00  2,003 00  2,003 00  2,003 00  2,003 00  2,003 00  2,003 00  2,003 00  2,003 00  2,003 00  2,003 00  2,003 00  2,003 00  2,003 00  2,003 00  2,003 00  2,003 00  2,003 00  2,003 00  2,003 00  2,003 00  2,003 00  2,003 00  2,003 00  2,003 00  2,003 00  2,003 00  2,003 00  2,003 00  2,003 00  2,003 00  2,003 00  2,003 00  2,003 00  2,003 00  2,003 00  2,003 00  2,003 00  2,003 00  2,003 00  2,003 00  2,003 00  2,003 00  2,003 00  2,003 00  2,003 00  2,003 00  2,003 00  2,003 00  2,003 00  2,003 00  2,003 00  2,003 00  2,003 00  2,003 00  2,003 00  2,003 00  2,003 00  2,003 00  2,003 00  2,003 00  2,003 00  2,003 00  2,003 00  2,003 00  2,003 00  2,003 00  2,003 00  2,003 00  2,003 00  2,003 00  2,003 00  2,003 00  2,003 00  2,003 00  2,003 00  2,003 00  2,003 00  2,003 00  2,003 00  2,003 00  2,003 00  2,003 00  2,003 00  2,003 00  2,003 00  2,003 00  2,003 00  2,003 00  2,003 00  2,003 00  2,003 00  2,003 00  2,003 00  2,003 00  2,003 00  2,003 00  2,003 00  2,003 00  2,003 00  2,003 00  2,003 00  2,003 00  2,003 00  2,003 00  2,003 00  2,003 00  2,003 00  2,003 00  2,003 00  2,003 00  2,003 00  2,003 00  2,003 00  2,003 00  2,003 00  2,003 00  2,003 00  2,003 00  2,003 00  2,003 00  2,003 00  2,003 00  2,003 00  2,003 00  2,003 00  2,003 00  2,003 00  2,003 00  2,003 00  2,003 00  2,003 00  2,003 00  2,003 00  2,003 00  2,003 00  2,003 00  2,003 00  2,003 00  2,003 00  2,003 00  2,003 00  2,003 00  2,003 00  2,003 00  2,003 00  2,003 00  2,003 00  2,003 00  2,003 00  2,003 00  2,003 00  2,003 00
Name of Office.	Virden  Wakopa  Waxakada  Waxakada  Wasakada  Wasakada  Westbourne  Westbourne  Whitemouth Whitemouth  Winkler  Winkler  Winkler  Winkler  Winkler  Winkler  Sub-office No. 5.  """ f. 7.  "" f. 7.  """ . 7.  """ . 7.  """

No. 24

SESS	101	NAL	P	APE	R
670 59				189 00 2,553 44 130,346 22 4,123 57 16,594 60	2-1-2
659 75				4,123 57	0
21,085 98				30,346 22	
				2,553 44	
21,085 98				189 00	
				1,167 56	
				15,012 05 1	1
				,854 29 6	
				130 6,671	
				33 447,4	
			:	8 30,755	
				328,988 4,862,383 78 30,755 33 447,430 6,671,854 29 695,012 05 11,167 56	
			-	328,988	
33,358 38	901,463 23		886 69	900,576 54	
Non-accounting Post Offices		LESS—Value of postage stamps affixed to postal	notes,	Totals	

a Accounting from Aug. 1, 1908. b Accounting from Feb. 1, 1909. c Accounting from Nov. 1, 1908. d Commission to non-accounting offices, &c. e Salary, &c., entered in Auditor General's Report.

#### APPENDIX C-Continued.

## PROVINCE OF SASKATCHEWAN.

STATEMENT showing the Accounting Offices in operation, the Gross Postal Revenue, the number and amount of Money Orders issued and paid, and the amount of Commission thereon; the value of Postal Notes paid; and the Compensation, Salary and Allowances paid to the Postmaster at each office respectively, during the year ended March 31, 1909.

							9-	10	ED	WA	\RD	) V	II.,	Α.	191 <b>0</b>
Allow- ance towards Rent, Fuel and Light.	e cts.	25 90 125 90 156 90										_		_	
Forward Allow-	ets.		12 68 90 90				27 00 55 00			24 75			37 50		3 G 0 Ø
Salary.	& cts.	241 00 643 50 755 50	1,249	20 <del>4</del> 204 641	613 443	2,023	340	358	273 846	215	355	102	17 17 51 97 60 00	758	800
Compensation paid to Post-masters on P. N. business.	& cts.	2 49 7 47 9 70	6J 7O		900	19		2 96		1 67	4.	1 72	20 16 7 59		
Compensation paid to Post-marters on S. B. business.	\$ cts.	er.	0		1 62				1 54				:	90 0	I
Compensation paid to Post-masters on M. O. business.	& cts.	2 08 55 16 84 87	101	<u> </u>	57	159	388	43	125	11 ×	228	11	385	115	183
Total Amount of Postal Notes paid.	\$ cts.	125 37 448 36 316 10	236 1,601	878 124 451	3.5. c.	2,798	685	148	793	199 260	514	500	836	657	520
Total Amount of Money Orders paid.	& cts.	444 30 5,013 39 9,069 40					4,125 60								
Number of Money Orders paid.		208 395													
Total Commission sion received from Public.	\$ cts.	4 52 108 78 169 42													
Total Amount of MoneyOrders issued.	& cts.	941 91 19,149 24 31.834 71													
Number of Money Orders issued.		1,327			1,393	3,555	543	1,051	3,022	278	1,737				
Gross Postal Revenue.	& cts.	666 15 1,351 81 1,639 97	991 58		1,362 41					629 21 432 68			1,945 23		1,891 38
Name of Office.		aAberdeen. Abernethy. Alameda.	Antler.	Asquith. Aylesbury. Balcarres	Balgonie.	Battleford	Bethune. Bienfait	Bladworth	Broadview	bBrownlee	Buchanan	Cannington Manor	Canora.	Carlyle.	Caron

SESSIONAL PAPER No. 24
888888888888888888888888888888888888888
282 282 282 282 282 282 282 282 282 282
7 P : 889: 289: 888: 888: 888: 888: 888: 88
1   1   1   1   1   1   1   1   1   1
54558888888888888888888888888888888888
202 202 202 202 202 202 202 202 1,203 2,1,204 2,1,202 1,322 1,322 1,322 1,322 1,322 1,322 1,322 1,322 1,322 1,322 1,322 1,322 1,322 1,322 1,322 1,322 1,322 1,322 1,322 1,322 1,322 1,322 1,322 1,322 1,322 1,322 1,322 1,322 1,322 1,322 1,322 1,322 1,322 1,322 1,322 1,322 1,322 1,322 1,322 1,322 1,322 1,322 1,322 1,322 1,322 1,322 1,322 1,322 1,322 1,322 1,322 1,322 1,322 1,322 1,322 1,322 1,322 1,322 1,322 1,322 1,322 1,322 1,322 1,322 1,322 1,322 1,322 1,322 1,322 1,322 1,322 1,322 1,322 1,322 1,322 1,322 1,322 1,322 1,322 1,322 1,322 1,322 1,322 1,322 1,322 1,322 1,322 1,322 1,322 1,322 1,322 1,322 1,322 1,322 1,322 1,322 1,322 1,322 1,322 1,322 1,322 1,322 1,322 1,322 1,322 1,322 1,322 1,322 1,322 1,322 1,322 1,322 1,322 1,322 1,322 1,322 1,322 1,322 1,322 1,322 1,322 1,322 1,322 1,322 1,322 1,322 1,322 1,322 1,322 1,322 1,322 1,322 1,322 1,322 1,322 1,322 1,322 1,322 1,322 1,322 1,322 1,322 1,322 1,322 1,322 1,322 1,322 1,322 1,322 1,322 1,322 1,322 1,322 1,322 1,322 1,322 1,322 1,322 1,322 1,322 1,322 1,322 1,322 1,322 1,322 1,322 1,322 1,322 1,322 1,322 1,322 1,322 1,322 1,322 1,322 1,322 1,322 1,322 1,322 1,322 1,322 1,322 1,322 1,322 1,322 1,322 1,322 1,322 1,322 1,322 1,322 1,322 1,322 1,322 1,322 1,322 1,322 1,322 1,322 1,322 1,322 1,322 1,322 1,322 1,322 1,322 1,322 1,322 1,322 1,322 1,322 1,322 1,322 1,322 1,322 1,322 1,322 1,322 1,322 1,322 1,322 1,322 1,322 1,322 1,322 1,322 1,322 1,322 1,322 1,322 1,322 1,322 1,322 1,322 1,322 1,322 1,322 1,322 1,322 1,322 1,322 1,322 1,322 1,322 1,322 1,322 1,322 1,322 1,322 1,322 1,322 1,322 1,322 1,322 1,322 1,322 1,322 1,322 1,322 1,322 1,322 1,322 1,322 1,322 1,322 1,322 1,322 1,322 1,322 1,322 1,322 1,322 1,322 1,322 1,322 1,322 1,322 1,322 1,322 1,322 1,322 1,322 1,322 1,322 1,322 1,322 1,322 1,322 1,322 1,322 1,322 1,322 1,322 1,322 1,322 1,322 1,322 1,322 1,322 1,322 1,322 1,322 1,322 1,322 1,322 1,322 1,322 1,322 1,322 1,322 1,322 1,322 1,322 1,322 1,322 1,322 1,322 1,322 1,322 1,322 1,322 1,322 1,322 1,322 1,322 1,322 1,322 1,322 1,322 1,322 1,322 1,322
######################################
Han Han Han Han Han Han Han Han Han Han
Z.Y.
<u>84178888888888888488488787878888888884474744848888</u>
1988 138 14 14 14 15 15 16 16 16 16 16 16 16 16 16 16 16 16 16
84 86 86 86 86 86 86 86 86 86 86 86 86 86
1,128,111,128,128,128,128,138,138,138,138,138,138,138,138,138,13
F88868588888888888888888888888888888888
20 20 20 20 20 20 20 20 20 20 20 20 20 2
8
28. 18. 28. 28. 28. 28. 28. 28. 28. 28. 28. 2
### ##################################
888888888888888888888888888888888888888
13, 20, 20, 20, 20, 20, 20, 20, 20, 20, 20
1,057 1,195 1,195 1,195 1,195 1,195 1,195 1,195 1,195 1,195 1,195 1,195 1,195 1,195 1,195 1,195 1,195 1,195 1,195 1,195 1,195 1,195 1,195 1,195 1,195 1,195 1,195 1,195 1,195 1,195 1,195 1,195 1,195 1,195 1,195 1,195 1,195 1,195 1,195 1,195 1,195 1,195 1,195 1,195 1,195 1,195 1,195 1,195 1,195 1,195 1,195 1,195 1,195 1,195 1,195 1,195 1,195 1,195 1,195 1,195 1,195 1,195 1,195 1,195 1,195 1,195 1,195 1,195 1,195 1,195 1,195 1,195 1,195 1,195 1,195 1,195 1,195 1,195 1,195 1,195 1,195 1,195 1,195 1,195 1,195 1,195 1,195 1,195 1,195 1,195 1,195 1,195 1,195 1,195 1,195 1,195 1,195 1,195 1,195 1,195 1,195 1,195 1,195 1,195 1,195 1,195 1,195 1,195 1,195 1,195 1,195 1,195 1,195 1,195 1,195 1,195 1,195 1,195 1,195 1,195 1,195 1,195 1,195 1,195 1,195 1,195 1,195 1,195 1,195 1,195 1,195 1,195 1,195 1,195 1,195 1,195 1,195 1,195 1,195 1,195 1,195 1,195 1,195 1,195 1,195 1,195 1,195 1,195 1,195 1,195 1,195 1,195 1,195 1,195 1,195 1,195 1,195 1,195 1,195 1,195 1,195 1,195 1,195 1,195 1,195 1,195 1,195 1,195 1,195 1,195 1,195 1,195 1,195 1,195 1,195 1,195 1,195 1,195 1,195 1,195 1,195 1,195 1,195 1,195 1,195 1,195 1,195 1,195 1,195 1,195 1,195 1,195 1,195 1,195 1,195 1,195 1,195 1,195 1,195 1,195 1,195 1,195 1,195 1,195 1,195 1,195 1,195 1,195 1,195 1,195 1,195 1,195 1,195 1,195 1,195 1,195 1,195 1,195 1,195 1,195 1,195 1,195 1,195 1,195 1,195 1,195 1,195 1,195 1,195 1,195 1,195 1,195 1,195 1,195 1,195 1,195 1,195 1,195 1,195 1,195 1,195 1,195 1,195 1,195 1,195 1,195 1,195 1,195 1,195 1,195 1,195 1,195 1,195 1,195 1,195 1,195 1,195 1,195 1,195 1,195 1,195 1,195 1,195 1,195 1,195 1,195 1,195 1,195 1,195 1,195 1,195 1,195 1,195 1,195 1,195 1,195 1,195 1,195 1,195 1,195 1,195 1,195 1,195 1,195 1,195 1,195 1,195 1,195 1,195 1,195 1,195 1,195 1,195 1,195 1,195 1,195 1,195 1,195 1,195 1,195 1,195 1,195 1,195 1,195 1,195 1,195 1,195 1,195 1,195 1,195 1,195 1,195 1,195 1,195 1,195 1,195 1,195 1,195 1,195 1,195 1,195 1,195 1,195 1,195 1,195 1,195 1,195 1,195 1,195 1,195 1,195 1,195 1,195 1,195 1,195 1,195 1,195 1,195 1,195 1,195 1,195
8-5-2-3-2-3-3-3-3-3-3-3-3-3-3-3-3-3-3-3-3
2. 3. 3. 3. 3. 3. 3. 3. 3. 3. 3. 3. 3. 3.
er Ever ec ec ec ec ec ec ec ec ec ec ec ec ec
Churchbrie Craik Cracked Crocked Cupar Crocked Cupar Crocked Cupar Davidson a Davidson bisley Disley Disley Disley Disley Disley Disley Disley Disley Disley Disley Disley Disley Disley Disley Disley Disley Disley Disley Externacy Externacy Externacy Externacy Forming Forming Forming Forming Forming Forming Forming Forming Forming Forming Forming Forming Forming Govan Girvin Girvin Girvin Girvin Girvin Girvin Girvin Girvin Girvin Girvin Girvin Girvin Girvin Girvin Haptue Haptue Haptue Haptue Haptue Haptue Haptue Haptue Haptue Haptue Haptue Haptue Haptue Haptue Haptue Haptue Haptue Haptue Haptue Haptue Haptue Haptue Haptue Haptue Haptue Haptue Haptue Haptue Haptue Haptue Haptue Haptue Haptue Haptue Haptue Haptue Haptue Haptue Haptue Haptue Haptue Haptue Haptue Haptue Haptue Haptue Haptue Haptue Haptue Haptue Haptue Haptue Haptue Haptue Haptue Haptue Haptue Haptue Haptue Haptue Haptue Haptue Haptue Haptue Haptue Haptue Haptue Haptue Haptue Haptue Haptue Haptue Haptue Haptue Haptue Haptue Haptue Haptue Haptue Haptue Haptue Haptue Haptue Haptue Haptue Haptue Haptue Haptue Haptue Haptue Haptue Haptue Haptue Haptue Haptue Haptue Haptue Haptue Haptue Haptue Haptue Haptue Haptue Haptue Haptue Haptue Haptue Haptue Haptue Haptue Haptue Haptue Haptue Haptue Haptue Haptue Haptue Haptue Haptue Haptue Haptue Haptue Haptue Haptue Haptue Haptue Haptue Haptue Haptue Haptue Haptue Haptue Haptue Haptue Haptue Haptue Haptue Haptue Haptue Haptue Haptue Ha

j Including \$9 i Including \$1 arrears. h Including \$65 arrears. g Including \$360.75 arrears. f Including \$10.47 arrears. from Sept. 1, 1908. arrears.

APPENDIX C-Continued.

Statement showing the Accounting Offices in operation, &c., in Saskatchewan—Continued.

	9-10 EDWARD VII., A. 191
Allow- ance toward Rent, Fuel and Light.	egs. 6 cgs. 7 cgs. 6 cgs. 6 cgs. 7 cgs. 6 cgs. 6 cgs. 6 cgs. 6 cgs. 6 cgs. 6 cgs. 6 cgs. 6 cgs. 6 cgs. 6 cgs. 6 cgs. 6 cgs. 6 cgs. 6 cgs. 6 cgs. 6 cgs. 6 cgs. 6 cgs. 6 cgs. 6 cgs. 6 cgs. 6 cgs. 6 cgs. 6 cgs. 6 cgs. 6 cgs. 6 cgs. 6 cgs. 6 cgs. 6 cgs. 6 cgs. 6 cgs. 6 cgs. 6 cgs. 6 cgs. 6 cgs. 6 cgs. 6 cgs. 6 cgs. 6 cgs. 6 cgs. 6 cgs. 6 cgs. 6 cgs. 6 cgs. 6 cgs. 6 cgs. 6 cgs. 6 cgs. 6 cgs. 6 cgs. 6 cgs. 6 cgs. 6 cgs. 6 cgs. 6 cgs. 6 cgs. 6 cgs. 6 cgs. 6 cgs. 6 cgs. 6 cgs. 6 cgs. 6 cgs. 6 cgs. 6 cgs. 6 cgs. 6 cgs. 6 cgs. 6 cgs. 6 cgs. 6 cgs. 6 cgs. 6 cgs. 6 cgs. 6 cgs. 6 cgs. 6 cgs. 6 cgs. 6 cgs. 6 cgs. 6 cgs. 6 cgs. 6 cgs. 6 cgs. 6 cgs. 6 cgs. 6 cgs. 6 cgs. 6 cgs. 6 cgs. 6 cgs. 6 cgs. 6 cgs. 6 cgs. 6 cgs. 6 cgs. 6 cgs. 6 cgs. 6 cgs. 6 cgs. 6 cgs. 6 cgs. 6 cgs. 6 cgs. 6 cgs. 6 cgs. 6 cgs. 6 cgs. 6 cgs. 6 cgs. 6 cgs. 6 cgs. 6 cgs. 6 cgs. 6 cgs. 6 cgs. 6 cgs. 6 cgs. 6 cgs. 6 cgs. 6 cgs. 6 cgs. 6 cgs. 6 cgs. 6 cgs. 6 cgs. 6 cgs. 6 cgs. 6 cgs. 6 cgs. 6 cgs. 6 cgs. 6 cgs. 6 cgs. 6 cgs. 6 cgs. 6 cgs. 6 cgs. 6 cgs. 6 cgs. 6 cgs. 6 cgs. 6 cgs. 6 cgs. 6 cgs. 6 cgs. 6 cgs. 6 cgs. 6 cgs. 6 cgs. 6 cgs. 6 cgs. 6 cgs. 6 cgs. 6 cgs. 6 cgs. 6 cgs. 6 cgs. 6 cgs. 6 cgs. 6 cgs. 6 cgs. 6 cgs. 6 cgs. 6 cgs. 6 cgs. 6 cgs. 6 cgs. 6 cgs. 6 cgs. 6 cgs. 6 cgs. 6 cgs. 6 cgs. 6 cgs. 6 cgs. 6 cgs. 6 cgs. 6 cgs. 6 cgs. 6 cgs. 6 cgs. 6 cgs. 6 cgs. 6 cgs. 6 cgs. 6 cgs. 6 cgs. 6 cgs. 6 cgs. 6 cgs. 6 cgs. 6 cgs. 6 cgs. 6 cgs. 6 cgs. 6 cgs. 6 cgs. 6 cgs. 6 cgs. 6 cgs. 6 cgs. 6 cgs. 6 cgs. 6 cgs. 6 cgs. 6 cgs. 6 cgs. 6 cgs. 6 cgs. 6 cgs. 6 cgs. 6 cgs. 6 cgs. 6 cgs. 6 cgs. 6 cgs. 6 cgs. 6 cgs. 6 cgs. 6 cgs. 6 cgs. 6 cgs. 6 cgs. 6 cgs. 6 cgs. 6 cgs. 6 cgs. 6 cgs. 6 cgs. 6 cgs. 6 cgs. 6 cgs. 6 cgs. 6 cgs. 6 cgs. 6 cgs. 6 cgs. 6 cgs. 6 cgs. 6 cgs. 6 cgs. 6 cgs. 6 cgs. 6 cgs. 6 cgs. 6 cgs. 6 cgs. 6 cgs. 6 cgs. 6 cgs. 6 cgs. 6 cgs. 6 cgs. 6 cgs. 6 cgs. 6 cgs. 6 cgs. 6 cgs. 6 cgs. 6 cgs. 6 cgs. 6 cgs. 6 cgs. 6 cgs. 6 cgs. 6 cgs. 6 cgs. 6 cgs. 6 cgs. 6 cgs. 6 cgs. 6 cgs. 6 cg
Forward Allow- ance.	\$\\ \text{cts}\$, \\ \text{76} \\ \text{66} \\ \text{77}\$ \\ \text{66} \\ \text{77}\$ \\ \text{66} \\ \text{77}\$ \\ \text{66} \\ \text{77}\$ \\ \text{78} \\ \text{90} \\ \text{90} \\ \text{90} \\ \text{90} \\ \text{90} \\ \text{90} \\ \text{90} \\ \text{90} \\ \text{90} \\ \text{90} \\ \text{90} \\ \text{90} \\ \text{90} \\ \text{90} \\ \text{90} \\ \text{90} \\ \text{90} \\ \text{90} \\ \text{90} \\ \text{90} \\ \text{90} \\ \text{90} \\ \text{90} \\ \text{90} \\ \text{90} \\ \text{90} \\ \text{90} \\ \text{90} \\ \text{90} \\ \text{90} \\ \text{90} \\ \text{90} \\ \text{90} \\ \text{90} \\ \text{90} \\ \text{90} \\ \text{90} \\ \text{90} \\ \text{90} \\ \text{90} \\ \text{90} \\ \text{90} \\ \text{90} \\ \text{90} \\ \text{90} \\ \text{90} \\ \text{90} \\ \text{90} \\ \text{90} \\ \text{90} \\ \text{90} \\ \text{90} \\ \text{90} \\ \text{90} \\ \text{90} \\ \text{90} \\ \text{90} \\ \text{90} \\ \text{90} \\ \text{90} \\ \text{90} \\ \text{90} \\ \text{90} \\ \text{90} \\ \text{90} \\ \text{90} \\ \text{90} \\ \text{90} \\ \text{90} \\ \text{90} \\ \text{90} \\ \text{90} \\ \text{90} \\ \text{90} \\ \text{90} \\ \text{90} \\ \text{90} \\ \text{90} \\ \text{90} \\ \text{90} \\ \text{90} \\ \text{90} \\ \text{90} \\ \text{90} \\ \text{90} \\ \text{90} \\ \text{90} \\ \text{90} \\ \text{90} \\ \text{90} \\ \text{90} \\ \text{90} \\ \text{90} \\ \text{90} \\ \text{90} \\ \text{90} \\ \text{90} \\ \text{90} \\ \text{90} \\ \text{90} \\ \text{90} \\ \text{90} \\ \text{90} \\ \text{90} \\ \text{90} \\ \text{90} \\ \text{90} \\ \text{90} \\ \text{90} \\ \text{90} \\ \text{90} \\ \text{90} \\ \text{90} \\ \text{90} \\ \text{90} \\ \text{90} \\ \text{90} \\ \text{90} \\ \text{90} \\ \text{90} \\ \text{90} \\ \text{90} \\ \text{90} \\ \text{90} \\ \text{90} \\ \text{90} \\ \text{90} \\ \text{90} \\ \text{90} \\ \text{90} \\ \text{90} \\ \text{90} \\ \text{90} \\ \text{90} \\ \text{90} \\ \text{90} \\ \text{90} \\ \text{90} \\ \text{90} \\ \text{90} \\ \text{90} \\ \text{90} \\ \text{90} \\ \text{90} \\ \text{90} \\ 9
Salary.	\$ cts.  \$ cts.  2,376 60 2,876 80 2,876 80 2,877 90 2,877 90 2,877 90 2,877 90 2,877 90 2,877 90 2,877 90 2,877 90 2,877 90 2,877 90 2,877 90 2,877 90 2,877 90 2,877 90 2,877 90 2,877 90 2,877 90 2,877 90 2,877 90 2,877 90 2,877 90 2,877 90 2,877 90 2,877 90 2,877 90 2,877 90 2,877 90 2,877 90 2,877 90 2,877 90 2,877 90 2,877 90 2,877 90 2,877 90 2,877 90 2,877 90 2,877 90 2,877 90 2,877 90 2,877 90 2,877 90 2,877 90 2,877 90 2,877 90 2,877 90 2,877 90 2,877 90 2,877 90 2,877 90 2,877 90 2,877 90 2,877 90 2,877 90 2,877 90 2,877 90 2,877 90 2,877 90 2,877 90 2,877 90 2,877 90 2,877 90 2,877 90 2,877 90 2,877 90 2,877 90 2,877 90 2,877 90 2,877 90 2,877 90 2,877 90 2,877 90 2,877 90 2,877 90 2,877 90 2,877 90 2,877 90 2,877 90 2,877 90 2,877 90 2,877 90 2,877 90 2,877 90 2,877 90 2,877 90 2,877 90 2,877 90 2,877 90 2,877 90 2,877 90 2,877 90 2,877 90 2,877 90 2,877 90 2,877 90 2,877 90 2,877 90 2,877 90 2,877 90 2,877 90 2,877 90 2,877 90 2,877 90 2,877 90 2,877 90 2,877 90 2,877 90 2,877 90 2,877 90 2,877 90 2,877 90 2,877 90 2,877 90 2,877 90 2,877 90 2,877 90 2,877 90 2,877 90 2,877 90 2,877 90 2,877 90 2,877 90 2,877 90 2,877 90 2,877 90 2,877 90 2,877 90 2,877 90 2,877 90 2,877 90 2,877 90 2,877 90 2,877 90 2,877 90 2,877 90 2,877 90 2,877 90 2,877 90 2,877 90 2,877 90 2,877 90 2,877 90 2,877 90 2,877 90 2,877 90 2,877 90 2,877 90 2,877 90 2,877 90 2,877 90 2,877 90 2,877 90 2,877 90 2,877 90 2,877 90 2,877 90 2,877 90 2,877 90 2,877 90 2,877 90 2,877 90 2,877 90 2,877 90 2,877 90 2,877 90 2,877 90 2,877 90 2,877 90 2,877 90 2,877 90 2,877 90 2,877 90 2,877 90 2,877 90 2,877 90 2,877 90 2,877 90 2,877 90 2,877 90 2,877 90 2,877 90 2,877 90 2,877 90 2,877 90 2,877 90 2,877 90 2,877 90 2,877 90 2,877 90 2,877 90 2,877 90 2,877 90 2,877 90 2,877 90 2,877 90 2,877 90 2,877 90 2,877 90 2,877 90 2,877 90 2,877 90 2,877 90 2,877 90 2,877 90 2,877 90 2,877 90 2,877 90 2,877 90 2,877 90 2,877 90 2,877 90 2,877 90 2,877 90 2,877 90 2,877 90 2,877 90 2,877 90 2,877 90 2,877 90 2,877 90 2,877 90 2,877 90 2,877 90 2,877
Compensation paid to Post-masters on P. N. business.	* cts. 17
Compensation paid to Post-masters on S. B.	ee cts. 3 38 88 84 49
Compensation paid to Post-masters on M. O. business.	8188888887444472828888888888888888888888
Total Amount of Postal Notes paid.	\$ cs. 1,610 255 255 257 258 258 258 258 258 258 258 258 258 258
Total Amount of Money Orders paid.	\$ cfs.  \$ cfs.  \$ 22,067  \$ 3,326,885  \$ 1,432  \$ 3,336,885  \$ 1,540  \$ 3,336,885  \$ 3,560  \$ 3,560  \$ 3,560  \$ 3,560  \$ 3,560  \$ 3,560  \$ 3,560  \$ 3,560  \$ 3,560  \$ 3,560  \$ 3,560  \$ 3,560  \$ 3,560  \$ 3,560  \$ 3,560  \$ 3,560  \$ 3,560  \$ 3,560  \$ 3,560  \$ 3,560  \$ 3,560  \$ 3,560  \$ 3,560  \$ 3,560  \$ 3,560  \$ 3,560  \$ 3,560  \$ 3,560  \$ 3,560  \$ 3,560  \$ 3,560  \$ 3,560  \$ 3,560  \$ 3,560  \$ 3,560  \$ 3,560  \$ 3,560  \$ 3,560  \$ 3,560  \$ 3,560  \$ 3,560  \$ 3,560  \$ 3,560  \$ 3,560  \$ 3,560  \$ 3,560  \$ 3,560  \$ 3,560  \$ 3,560  \$ 3,560  \$ 3,560  \$ 3,560  \$ 3,560  \$ 3,560  \$ 3,560  \$ 3,560  \$ 3,560  \$ 3,560  \$ 3,560  \$ 3,560  \$ 3,560  \$ 3,560  \$ 3,560  \$ 3,560  \$ 3,560  \$ 3,560  \$ 3,560  \$ 3,560  \$ 3,560  \$ 3,560  \$ 3,560  \$ 3,560  \$ 3,560  \$ 3,560  \$ 3,560  \$ 3,560  \$ 3,560  \$ 3,560  \$ 3,560  \$ 3,560  \$ 3,560  \$ 3,560  \$ 3,560  \$ 3,560  \$ 3,560  \$ 3,560  \$ 3,560  \$ 3,560  \$ 3,560  \$ 3,560  \$ 3,560  \$ 3,560  \$ 3,560  \$ 3,560  \$ 3,560  \$ 3,560  \$ 3,560  \$ 3,560  \$ 3,560  \$ 3,560  \$ 3,560  \$ 3,560  \$ 3,560  \$ 3,560  \$ 3,560  \$ 3,560  \$ 3,560  \$ 3,560  \$ 3,560  \$ 3,560  \$ 3,560  \$ 3,560  \$ 3,560  \$ 3,560  \$ 3,560  \$ 3,560  \$ 3,560  \$ 3,560  \$ 3,560  \$ 3,560  \$ 3,560  \$ 3,560  \$ 3,560  \$ 3,560  \$ 3,560  \$ 3,560  \$ 3,560  \$ 3,560  \$ 3,560  \$ 3,560  \$ 3,560  \$ 3,560  \$ 3,560  \$ 3,560  \$ 3,560  \$ 3,560  \$ 3,560  \$ 3,560  \$ 3,560  \$ 3,560  \$ 3,560  \$ 3,560  \$ 3,560  \$ 3,560  \$ 3,560  \$ 3,560  \$ 3,560  \$ 3,560  \$ 3,560  \$ 3,560  \$ 3,560  \$ 3,560  \$ 3,560  \$ 3,560  \$ 3,600  \$ 3,600  \$ 3,600  \$ 3,600  \$ 3,600  \$ 3,600  \$ 3,600  \$ 3,600  \$ 3,600  \$ 3,600  \$ 3,600  \$ 3,600  \$ 3,600  \$ 3,600  \$ 3,600  \$ 3,600  \$ 3,600  \$ 3,600  \$ 3,600  \$ 3,600  \$ 3,600  \$ 3,600  \$ 3,600  \$ 3,600  \$ 3,600  \$ 3,600  \$ 3,600  \$ 3,600  \$ 3,600  \$ 3,600  \$ 3,600  \$ 3,600  \$ 3,600  \$ 3,600  \$ 3,600  \$ 3,600  \$ 3,600  \$ 3,600  \$ 3,600  \$ 3,600  \$ 3,600  \$ 3,600  \$ 3,600  \$ 3,600  \$ 3,600  \$ 3,600  \$ 3,600  \$ 3,600  \$ 3,600  \$ 3,600  \$ 3,600  \$ 3,600  \$ 3,600  \$ 3,600  \$ 3,600  \$ 3,600  \$ 3,600  \$ 3,600  \$ 3,600  \$ 3,600  \$ 3,600  \$ 3,600  \$ 3,600  \$ 3,600  \$
Number of Money Orders paid.	1, 1, 1, 1, 1, 1, 1, 1, 1, 1, 1, 1, 1, 1
Total Commission received from Public.	26. cts. 12. 2. 2. 2. 2. 2. 2. 2. 2. 2. 2. 2. 2. 2
Total Amount of Money Orders issued.	\$\text{c}\$ cs. \tag{c}\$ cs. \ta
Number of Money Orders issued.	4,626 272 272 272 272 2900 1,075 1,075 1,1075 1,119 2,004 3,65 3,65 3,65 3,65 3,65 1,119 1,119 1,119 1,119 1,119 1,119 1,119 1,119 1,119 1,119 1,119 1,119 1,119 1,119 1,119 1,119 1,119 1,119 1,119 1,119 1,119 1,19 1,19 1,19 1,19 1,19 1,19 1,19 1,19 1,19 1,19 1,19 1,19 1,19 1,19 1,19 1,19 1,19 1,19 1,19 1,19 1,19 1,19 1,19 1,19 1,19 1,19 1,19 1,19 1,19 1,19 1,19 1,19 1,19 1,19 1,19 1,19 1,19 1,19 1,19 1,19 1,19 1,19 1,19 1,19 1,19 1,19 1,19 1,19 1,19 1,19 1,19 1,19 1,19 1,19 1,19 1,19 1,19 1,19 1,19 1,19 1,19 1,19 1,19 1,19 1,19 1,19 1,19 1,19 1,19 1,19 1,19 1,19 1,19 1,19 1,19 1,19 1,19 1,19 1,19 1,19 1,19 1,19 1,19 1,19 1,19 1,19 1,19 1,19 1,19 1,19 1,19 1,19 1,19 1,19 1,19 1,19 1,19 1,19 1,19 1,19 1,19 1,19 1,19 1,19 1,19 1,19 1,19 1,19 1,19 1,19 1,19 1,19 1,19 1,19 1,19 1,19 1,19 1,19 1,19 1,19 1,19 1,19 1,19 1,19 1,19 1,19 1,19 1,19 1,19 1,19 1,19 1,19 1,19 1,19 1,19 1,19 1,19 1,19 1,19 1,19 1,19 1,19 1,19 1,19 1,19 1,19 1,19 1,19 1,19 1,19 1,19 1,19 1,19 1,19 1,19 1,19 1,19 1,19 1,19 1,19 1,19 1,19 1,19 1,19 1,19 1,19 1,19 1,19 1,19 1,19 1,19 1,19 1,19 1,19 1,19 1,19 1,19 1,19 1,19 1,19 1,19 1,19 1,19 1,19 1,19 1,19 1,19 1,19 1,19 1,19 1,19 1,19 1,19 1,19 1,19 1,19 1,19 1,19 1,19 1,19 1,19 1,19 1,19 1,19 1,19 1,19 1,19 1,19 1,19 1,19 1,19 1,19 1,19 1,19 1,19 1,19 1,19 1,19 1,19 1,19 1,19 1,19 1,19 1,19 1,19 1,19 1,19 1,19 1,19 1,19 1,19 1,19 1,19 1,19 1,19 1,19 1,19 1,19 1,19 1,19 1,19 1,19 1,19 1,19 1,19 1,19 1,19 1,19 1,19 1,19 1,19 1,19 1,19 1,19 1,19 1,19 1,19 1,19 1,19 1,19 1,19 1,19 1,19 1,19 1,19 1,19 1,19 1,19 1,19 1,19 1,19 1,19 1,19 1,19 1,19 1,19 1,19 1,19 1,19 1,19 1,19 1,19 1,19 1,19 1,19 1,19 1,19 1,19 1,19 1,19 1,19 1,19 1,19 1,19 1,19 1,19 1,19 1,19 1,19 1,19 1,19 1,19 1,19 1,19 1,19 1,19 1,19 1,19 1,19 1,19 1,19 1,19 1,19 1,19 1,19 1,19 1,19 1,19 1,19 1,19 1,19 1,19 1,19 1,19 1,19 1,19 1,19 1,19 1,19 1,19 1,19 1,19 1,19 1,19 1,19 1,19 1,19 1,19 1,19 1,19 1,19 1,19 1,19 1,19 1,19 1,19 1,19 1,19 1,19 1,19 1,19 1,19 1,19 1,19 1,19 1,19 1,19 1,19 1,19 1,19 1,19 1,19 1,19 1,19 1,19 1,19 1,19 1,
Gross Postal Revenue.	\$ ces.  6,860 96,860 1,506 1,506 1,506 1,506 1,506 1,106 1,483 1,485 1,486 1,683 1,486 1,683 1,486 1,683 1,486 1,486 1,486 1,486 1,486 1,486 1,486 1,486 1,486 1,486 1,486 1,486 1,486 1,486 1,486 1,486 1,486 1,486 1,486 1,486 1,486 1,486 1,486 1,486 1,486 1,486 1,486 1,486 1,486 1,486 1,486 1,486 1,486 1,486 1,486 1,486 1,486 1,486 1,486 1,486 1,486 1,486 1,486 1,486 1,486 1,486 1,486 1,486 1,486 1,486 1,486 1,486 1,486 1,486 1,486 1,486 1,486 1,486 1,486 1,486 1,486 1,486 1,486 1,486 1,486 1,486 1,486 1,486 1,486 1,486 1,486 1,486 1,486 1,486 1,486 1,486 1,486 1,486 1,486 1,486 1,486 1,486 1,486 1,486 1,486 1,486 1,486 1,486 1,486 1,486 1,486 1,486 1,486 1,486 1,486 1,486 1,486 1,486 1,486 1,486 1,486 1,486 1,486 1,486 1,486 1,486 1,486 1,486 1,486 1,486 1,486 1,486 1,486 1,486 1,486 1,486 1,486 1,486 1,486 1,486 1,486 1,486 1,486 1,486 1,486 1,486 1,486 1,486 1,486 1,486 1,486 1,486 1,486 1,486 1,486 1,486 1,486 1,486 1,486 1,486 1,486 1,486 1,486 1,486 1,486 1,486 1,486 1,486 1,486 1,486 1,486 1,486 1,486 1,486 1,486 1,486 1,486 1,486 1,486 1,486 1,486 1,486 1,486 1,486 1,486 1,486 1,486 1,486 1,486 1,486 1,486 1,486 1,486 1,486 1,486 1,486 1,486 1,486 1,486 1,486 1,486 1,486 1,486 1,486 1,486 1,486 1,486 1,486 1,486 1,486 1,486 1,486 1,486 1,486 1,486 1,486 1,486 1,486 1,486 1,486 1,486 1,486 1,486 1,486 1,486 1,486 1,486 1,486 1,486 1,486 1,486 1,486 1,486 1,486 1,486 1,486 1,486 1,486 1,486 1,486 1,486 1,486 1,486 1,486 1,486 1,486 1,486 1,486 1,486 1,486 1,486 1,486 1,486 1,486 1,486 1,486 1,486 1,486 1,486 1,486 1,486 1,486 1,486 1,486 1,486 1,486 1,486 1,486 1,486 1,486 1,486 1,486 1,486 1,486 1,486 1,486 1,486 1,486 1,486 1,486 1,486 1,486 1,486 1,486 1,486 1,486 1,486 1,486 1,486 1,486 1,486 1,486 1,486 1,486 1,486 1,486 1,486 1,486 1,486 1,486 1,486 1,486 1,486 1,486 1,486 1,486 1,486 1,486 1,486 1,486 1,486 1,486 1,486 1,486 1,486 1,486 1,486 1,486 1,486 1,486 1,486 1,486 1,486 1,486 1,486 1,486 1,486 1,486 1,486 1,486 1,486 1,486 1,486 1,486 1,486 1,486 1,486 1,486 1,486 1,486 1,486 1,486 1,486 1,4
Name of Office,	Indian Head Invernay Kamsack Kenaston Kennedy Killaly Killaly Kinistmo Killaly Kuroki Langham Langenburg Langham Langham Lashburn Lebret Lebret Lebret Lebret Lebret Lebret Lebret Lebret Lebret Lebret Lebret Lebret Lebret Anacdowall Marklet Macdowall Marken Maroum Manor Mary Marylet Markinch Markinch Markinch Markinch Markinch Markinch Markinch Markinch Markinch Markinch Markinch Markinch Markinch Markinch Markinch Markinch Markinch Markinch Markinch Markinch Markinch Markinch Markinch

SESSIONAL	PAPER	No. 24
888888	::88	8888

SESSIONAL PA	PER No. 24	
8888888:	845688888: : : 8888: 888888888888888888888	88288
38 117 117 118 119 119 119	25 25 25 25 25 25 25 25 25 25 25 25 25 2	4: 25 25 25 din
	. 4	1 2 2 clu
00		F . 2020
90 8 8 8 8		•
182 : : : : : : : : : : : : : : : : : : :	71-11-12-12-12-12-12-12-12-12-12-12-12-12	
		: 60
82828884	85288888889 : 8888888888888888888888888888	E 82228 .
344 948 109 179 179 179	222222 222222 222222 222222 22222 22222 22222 22222 22222 22222 22222 22222 22222 22222 22222 22222 22222 22222 22222 22222 22222 22222 22222 22222 22222 22222 22222 22222 22222 22222 22222 22222 22222 22222 22222 22222 22222 22222 22222 22222 22222 22222 22222 22222 22222 22222 22222 22222 22222 22222 22222 22222 22222 22222 22222 22222 22222 22222 22222 22222 22222 22222 22222 22222 22222 22222 22222 22222 22222 22222 22222 22222 22222 22222 22222 22222 22222 22222 22222 22222 22222 22222 22222 22222 22222 22222 22222 22222 22222 22222 22222 22222 22222 22222 22222 22222 22222 22222 22222 22222 22222 22222 22222 22222 22222 22222 22222 22222 22222 22222 22222 22222 22222 22222 22222 22222 22222 22222 22222 22222 22222 22222 22222 22222 22222 22222 22222 22222 22222 22222 22222 22222 22222 22222 22222 22222 22222 22222 22222 22222 22222 22222 22222 22222 22222 22222 22222 22222 22222 22222 22222 22222 22222 22222 22222 22222 22222 22222 22222 22222 22222 22222 22222 22222 22222 22222 22222 22222 22222 22222 22222 22222 22222 22222 22222 22222 22222 22222 22222 22222 22222 22222 22222 22222 22222 22222 22222 22222 22222 22222 22222 22222 22222 22222 22222 22222 22222 22222 22222 22222 22222 22222 22222 22222 22222 22222 22222 22222 22222 22222 22222 22222 22222 22222 22222 22222 22222 22222 22222 22222 22222 22222 22222 22222 22222 22222 22222 2222 22222 22222 22222 22222 22222 22222 22222 22222 22222 22222 22222 22222 22222 22222 22222 22222 22222 22222 22222 22222 22222 22222 22222 22222 22222 22222 22222 22222 22222 22222 22222 22222 22222 22222 22222 22222 22222 22222 22222 22222 22222 22222 22222 22222 22222 22222 22222 22222 22222 22222 22222 22222 22222 22222 2222 2222 22222 22222 22222 22222 22222 22222 22222 22222 2	568 568 525 525 1157 1157 1157
8,33	£	1, Ma
3238822:	648 28 8 6 2 2 4 5 6 8 8 8 8 8 8 8 8 8 8 8 8 8 8 8 8 8 8	B 24 28 8
+1-481-00	5-82588125214450086 - 51688305311	0
		50
		1 0
	8	1.4 1.3 1.3
		A. : : .
	<u> </u>	: : . 7
1686448	6848484848484848888888888 : 0004878884115	683283
282238u :	88888888888888888888888888888888888888	130 130 190 190 190 190 190 190 190 190 190 19
		19
<u> </u>	8221234804 . 6865688864030489888	32889
830 834 7 7 7 8 8 8 8 8 8 8 8 8 8 8 8 8 8 8 8		
8 % A L N M L L	2356 2356 2356 2356 2356 2356 256 256 256 256 256 256 256 256 256 2	
=======================================		<u></u>
	445 25 25 25 25 25 25 25 25 25 25 25 25 25	
285 285 285 285 288 288 288	: 855 - 85 - 85 - 85 - 85 - 85 - 85 - 85	9 4 8 4 6 E
्रम् _{थ्} थ्युथ्युथ्युच्च ट्रि	\$\\\\\\\\\\\\\\\\\\\\\\\\\\\\\\\\\\\\\	6 212 10
_		550
<u> </u>	· • • • • • • • • • • • • • • • • • • •	C 10 20 00 0
# 9 1 % 9 E E	999-999-999-999-999-999-999-999-999-99	ñ ñ.~
_		
8538#8538	+41162438888888888414183141888888888888888888	88482 8
205 205 169 169 113 334 7 7	180 180 180 180 180 180 180 180 180 180	2 27 1
200000		ent ent
	28.28.28.28.29.	
2438 605 605 605 605 605 605 605 605 605 605	8834 8834 8834 8834 8834 8834 8834 8834 8834 8834 8834 8834 8834 8834 8834 8834 8834 8834 8834 8834 8834 8834 8834 8834 8834 8834 8834 8834 8834 8834 8834 8834 8834 8834 8834 8834 8834 8834 8834 8834 8834 8834 8834 8834 8834 8834 8834 8834 8834 8834 8834 8834 8834 8834 8834 8834 8834 8834 8834 8834 8834 8834 8834 8834 8834 8834 8834 8834 8834 8834 8834 8834 8834 8834 8834 8834 8834 8834 8834 8834 8834 8834 8834 8834 8834 8834 8834 8834 8834 8834 8834 8834 8834 8834 8834 8834 8834 8834 8834 8834 8834 8834 8834 8834 8834 8834 8834 8834 8834 8834 8834 8834 8834 8834 8834 8834 8834 8834 8834 8834 8834 8834 8834 8834 8834 8834 8834 8834 8834 8834 8834 8834 8834 8834 8834 8834 8834 8834 8834 8834 8834 8834 8834 8834 8834 8834 8834 8834 8834 8834 8834 8834 8834 8834 8834 8834 8834 8834 8834 8834 8834 8834 8834 8834 8834 8834 8834 8834 8834 8834 8834 8834 8834 8834 8834 8834 8834 8834 8834 8834 8834 8834 8834 8834 8834 8834 8834 8834 8834 8834 8834 8834 8834 8834 8834 8834 8834 8834 8834 8834 8834 8834 8834 8834 8834 8834 8834 8834 8834 8834 8834 8834 8834 8834 8834 8834 8834 8834 8834 8834 8834 8834 8834 8834 8834 8834 8834 8834 8834 8834 8834 8834 8834 8834 8834 8834 8834 8834 8834 8834 8834 8834 8834 8834 8834 8834 8834 8834 8834 8834 8834 8834 8834 8834 8834 8834 8834 8834 8834 8834 8834 8834 8834 8834 8834 8834 8834 8834 8834 8834 8834 8834 8834 8834 8834 8834 8834 8834 8834 8834 8834 8834 8834 8834 8834 8834 8834 8834 8834 8834 8834 8834 8834 8834 8834 8834 8834 8834 8834 8834 8834 8834 8834 8834 8834 8834 8834 8834 8834 8834 8834 8834 8834 8834 8834 8834 8834 8834 8834 8834 8834 8834 8834 8834 8834 8834 8834 8834 8834 8834 8834 8834 8834 8834 8834 8834 8834 8834 8834 8834 8834	
5 8 4 8 E	. ష్ల్యుబ్ల్లో చేశ్ర జాగ్రాహ్హ్హ్హ్హ్హ్హ్హ్హ్హ్హ్హ్హ్హ్హ్హ్హ్హ్హ	31, 31, 37, 37, 37, 37, 37, 37, 37, 37, 37, 37
_		ıtiı
<b>888年8999</b>	$\cdot$	01 00 00 01 0 E
_ <u>wasdangting</u>	2,1444 2,133 3,133 3,134 1,104 1,104 1,104 1,104 1,104 1,104 1,104 1,104 1,104 1,104 1,104 1,104 1,104 1,104 1,104 1,104 1,104 1,104 1,104 1,104 1,104 1,104 1,104 1,104 1,104 1,104 1,104 1,104 1,104 1,104 1,104 1,104 1,104 1,104 1,104 1,104 1,104 1,104 1,104 1,104 1,104 1,104 1,104 1,104 1,104 1,104 1,104 1,104 1,104 1,104 1,104 1,104 1,104 1,104 1,104 1,104 1,104 1,104 1,104 1,104 1,104 1,104 1,104 1,104 1,104 1,104 1,104 1,104 1,104 1,104 1,104 1,104 1,104 1,104 1,104 1,104 1,104 1,104 1,104 1,104 1,104 1,104 1,104 1,104 1,104 1,104 1,104 1,104 1,104 1,104 1,104 1,104 1,104 1,104 1,104 1,104 1,104 1,104 1,104 1,104 1,104 1,104 1,104 1,104 1,104 1,104 1,104 1,104 1,104 1,104 1,104 1,104 1,104 1,104 1,104 1,104 1,104 1,104 1,104 1,104 1,104 1,104 1,104 1,104 1,104 1,104 1,104 1,104 1,104 1,104 1,104 1,104 1,104 1,104 1,104 1,104 1,104 1,104 1,104 1,104 1,104 1,104 1,104 1,104 1,104 1,104 1,104 1,104 1,104 1,104 1,104 1,104 1,104 1,104 1,104 1,104 1,104 1,104 1,104 1,104 1,104 1,104 1,104 1,104 1,104 1,104 1,104 1,104 1,104 1,104 1,104 1,104 1,104 1,104 1,104 1,104 1,104 1,104 1,104 1,104 1,104 1,104 1,104 1,104 1,104 1,104 1,104 1,104 1,104 1,104 1,104 1,104 1,104 1,104 1,104 1,104 1,104 1,104 1,104 1,104 1,104 1,104 1,104 1,104 1,104 1,104 1,104 1,104 1,104 1,104 1,104 1,104 1,104 1,104 1,104 1,104 1,104 1,104 1,104 1,104 1,104 1,104 1,104 1,104 1,104 1,104 1,104 1,104 1,104 1,104 1,104 1,104 1,104 1,104 1,104 1,104 1,104 1,104 1,104 1,104 1,104 1,104 1,104 1,104 1,104 1,104 1,104 1,104 1,104 1,104 1,104 1,104 1,104 1,104 1,104 1,104 1,104 1,104 1,104 1,104 1,104 1,104 1,104 1,104 1,104 1,104 1,104 1,104 1,104 1,104 1,104 1,104 1,104 1,104 1,104 1,104 1,104 1,104 1,104 1,104 1,104 1,104 1,104 1,104 1,104 1,104 1,104 1,104 1,104 1,104 1,104 1,104 1,104 1,104 1,104 1,104 1,104 1,104 1,104 1,104 1,104 1,104 1,104 1,104 1,104 1,104 1,104 1,104 1,104 1,104 1,104 1,104 1,104 1,104 1,104 1,104 1,104 1,104 1,104 1,104 1,104 1,104 1,104 1,104 1,104 1,104 1,104 1,104 1,104 1,104 1,104 1,104 1,104 1,104 1,104 1,104 1,104	£ 89 9 8 9 5 1
		20 20
200000000000		85828
893 1,742 1,165 3,140 393 25,601	7,1102 858 858 858 865 1,002 1,002 1,103 1,103 1,103 1,103 1,103 1,103 1,103 1,103 1,103 1,103 1,103 1,103 1,103 1,103 1,103 1,103 1,103 1,103 1,103 1,103 1,103 1,103 1,103 1,103 1,103 1,103 1,103 1,103 1,103 1,103 1,103 1,103 1,103 1,103 1,103 1,103 1,103 1,103 1,103 1,103 1,103 1,103 1,103 1,103 1,103 1,103 1,103 1,103 1,103 1,103 1,103 1,103 1,103 1,103 1,103 1,103 1,103 1,103 1,103 1,103 1,103 1,103 1,103 1,103 1,103 1,103 1,103 1,103 1,103 1,103 1,103 1,103 1,103 1,103 1,103 1,103 1,103 1,103 1,103 1,103 1,103 1,103 1,103 1,103 1,103 1,103 1,103 1,103 1,103 1,103 1,103 1,103 1,103 1,103 1,103 1,103 1,103 1,103 1,103 1,103 1,103 1,103 1,103 1,103 1,103 1,103 1,103 1,103 1,103 1,103 1,103 1,103 1,103 1,103 1,103 1,103 1,103 1,103 1,103 1,103 1,103 1,103 1,103 1,103 1,103 1,103 1,103 1,103 1,103 1,103 1,103 1,103 1,103 1,103 1,103 1,103 1,103 1,103 1,103 1,103 1,103 1,103 1,103 1,103 1,103 1,103 1,103 1,103 1,103 1,103 1,103 1,103 1,103 1,103 1,103 1,103 1,103 1,103 1,103 1,103 1,103 1,103 1,103 1,103 1,103 1,103 1,103 1,103 1,103 1,103 1,103 1,103 1,103 1,103 1,103 1,103 1,103 1,103 1,103 1,103 1,103 1,103 1,103 1,103 1,103 1,103 1,103 1,103 1,103 1,103 1,103 1,103 1,103 1,103 1,103 1,103 1,103 1,103 1,103 1,103 1,103 1,103 1,103 1,103 1,103 1,103 1,103 1,103 1,103 1,103 1,103 1,103 1,103 1,103 1,103 1,103 1,103 1,103 1,103 1,103 1,103 1,103 1,103 1,103 1,103 1,103 1,103 1,103 1,103 1,103 1,103 1,103 1,103 1,103 1,103 1,103 1,103 1,103 1,103 1,103 1,103 1,103 1,103 1,103 1,103 1,103 1,103 1,103 1,103 1,103 1,103 1,103 1,103 1,103 1,103 1,103 1,103 1,103 1,103 1,103 1,103 1,103 1,103 1,103 1,103 1,103 1,103 1,103 1,103 1,103 1,103 1,103 1,103 1,103 1,103 1,103 1,103 1,103 1,103 1,103 1,103 1,103 1,103 1,103 1,103 1,103 1,103 1,103 1,103 1,103 1,103 1,103 1,103 1,103 1,103 1,103 1,103 1,103 1,103 1,103 1,103 1,103 1,103 1,103 1,103 1,103 1,103 1,103 1,103 1,103 1,103 1,103 1,103 1,103 1,103 1,103 1,103 1,103 1,103 1,103 1,103 1,103 1,103 1,103 1,103 1,103 1,103 1,103 1,103 1,103 1,103 1,103 1,103 1,103 1,103 1	2,951 2,951 2,951 2,951
24	20 1 2 141111 20 20 20 20 20 20 20 20 20 20 20 20 20	- 34
		ri
		145   845     1,498   1,498     1,498   674     1,498   2,951     1,408   2,951     2,451     3,451     4,400     4,400     4,400     4,400     6,400     7,400     7,400     7,400     7,400     7,400     7,400     7,400     7,400     7,400     7,400     7,400     7,400     7,400     7,400     7,400     7,400     7,400     7,400     7,400     7,400     7,400     7,400     7,400     7,400     7,400     7,400     7,400     7,400     7,400     7,400     7,400     7,400     7,400     7,400     7,400     7,400     7,400     7,400     7,400     7,400     7,400     7,400     7,400     7,400     7,400     7,400     7,400     7,400     7,400     7,400     7,400     7,400     7,400     7,400     7,400     7,400     7,400     7,400     7,400     7,400     7,400     7,400     7,400     7,400     7,400     7,400     7,400     7,400     7,400     7,400     7,400     7,400     7,400     7,400     7,400     7,400     7,400     7,400     7,400     7,400     7,400     7,400     7,400     7,400     7,400     7,400     7,400     7,400     7,400     7,400     7,400     7,400     7,400     7,400     7,400     7,400     7,400     7,400     7,400     7,400     7,400     7,400     7,400     7,400     7,400     7,400     7,400     7,400     7,400     7,400     7,400     7,400     7,400     7,400     7,400     7,400     7,400     7,400     7,400     7,400     7,400     7,400     7,400     7,400     7,400     7,400     7,400     7,400     7,400     7,400     7,400     7,400     7,400     7,400     7,400     7,400     7,400     7,400     7,400     7,400     7,400     7,400     7,400     7,400     7,400     7,400     7,400     7,400     7,400     7,400     7,400     7,400     7,400     7,400     7,400     7,400     7,400     7,400     7,400     7,400     7,400     7,400     7,400     7,400     7,400     7,400     7,400     7,400     7,400     7,400     7,400     7,400     7,400     7,400     7,400     7,400     7,400     7,400     7,400     7,400     7,400     7,400     7,400     7,400     7,400     7,400     7,400     7,400     7,400
		::::::
1 1 1 1 1 1 1 2		i i i j
		iii elle
		. : : : : : : : : : : : : : : : : : : :
w in k	Shiring Shiring Shiring Shiring Shiring Shiring Shiring Shiring Shiring Shiring Shiring Shiring Shiring Shiring Shiring Shiring Shiring Shiring Shiring Shiring Shiring Shiring Shiring Shiring Shiring Shiring Shiring Shiring Shiring Shiring Shiring Shiring Shiring Shiring Shiring Shiring Shiring Shiring Shiring Shiring Shiring Shiring Shiring Shiring Shiring Shiring Shiring Shiring Shiring Shiring Shiring Shiring Shiring Shiring Shiring Shiring Shiring Shiring Shiring Shiring Shiring Shiring Shiring Shiring Shiring Shiring Shiring Shiring Shiring Shiring Shiring Shiring Shiring Shiring Shiring Shiring Shiring Shiring Shiring Shiring Shiring Shiring Shiring Shiring Shiring Shiring Shiring Shiring Shiring Shiring Shiring Shiring Shiring Shiring Shiring Shiring Shiring Shiring Shiring Shiring Shiring Shiring Shiring Shiring Shiring Shiring Shiring Shiring Shiring Shiring Shiring Shiring Shiring Shiring Shiring Shiring Shiring Shiring Shiring Shiring Shiring Shiring Shiring Shiring Shiring Shiring Shiring Shiring Shiring Shiring Shiring Shiring Shiring Shiring Shiring Shiring Shiring Shiring Shiring Shiring Shiring Shiring Shiring Shiring Shiring Shiring Shiring Shiring Shiring Shiring Shiring Shiring Shiring Shiring Shiring Shiring Shiring Shiring Shiring Shiring Shiring Shiring Shiring Shiring Shiring Shiring Shiring Shiring Shiring Shiring Shiring Shiring Shiring Shiring Shiring Shiring Shiring Shiring Shiring Shiring Shiring Shiring Shiring Shiring Shiring Shiring Shiring Shiring Shiring Shiring Shiring Shiring Shiring Shiring Shiring Shiring Shiring Shiring Shiring Shiring Shiring Shiring Shiring Shiring Shiring Shiring Shiring Shiring Shiring Shiring Shiring Shiring Shiring Shiring Shiring Shiring Shiring Shiring Shiring Shiring Shiring Shiring Shiring Shiring Shiring Shiring Shiring Shiring Shiring Shiring Shiring Shiring Shiring Shiring Shiring Shiring Shiring Shiring Shiring Shiring Shiring Shiring Shiring Shiring Shiring Shiring Shiring Shiring Shiring Shiring Shiring Shiring Shiring Shiring Shiring Shirin	
mo ort livil ta. de stor	ooserjan, ooserjan, ooserjan, ooserjan, ooserjan, ooserjan, ooten menster andorf kounis. kounis. kounis. tauna apge apge apge apge apge apge apge apg	ley b Child ling
Maymont Melfort. b Melville Meota. Midale. Midstone o Mistatim. Moosejaw.	Moosonin Mortlach, Monetlach, Neudorf, Nordin Battleford, North Portal. North Portal. North Portal. North Portal. Osber Osber Osber Obbow Pense Ophow Pense Outhook Outhook Outhook Outhook Outhook Outhook Pense A Outlook Outhook Outhook Pense A Outlook Outhook Outhook Pense A Outlook Outhook Pense A Coull Lake Redyeas. Redyeas. Redyeas. Redyeas. Redyeas. Redyeas. Sub-odfice No. 1 Rouleau. Rouleau. Rouleau. Rouleau. Rouleau. Salutoods. Salutoods.	j Sedley Sintaluta j Southey Sonth Qu'Appelle Spalding a Accounting from A
ARCHAR SA	RESERVANCE SERREGERANDESER	.2 x -2 x Z

a Accounting from April 1, 1903. b Accounting from Sept. 1, 1908. c Accounting from Jan. 1, 1903. a Accounting from Mar. 1, 1909. commission on flow lents. f Including 27 cents. g Including \$15.50 arrears. i Accounting from Nov. 1, 1908. j Accounting from Including from May. 1, 1908.

APPENDIX C-Continued.

STATEMENT showing the Accounting Offices in operation, &c., in Saskatchewan—Concluded.

	9-10 EDWARD VII., A. 1910
Allow- ance towards Rent, Fuel and Light.	* ct. 2
Forward Allow- ance.	8 0 0 1 1 1 1 1 1 1 1 1 1 1 1 1 1 1 1 1
Salary.	\$\begin{align*} \text{Stripped} & \text{Cf.} & \text{Cf.} & \text{Cf.} & \text{Cf.} & \text{Cf.} & \text{Cf.} & \text{Cf.} & \text{Cf.} & \text{Cf.} & \text{Cf.} & \text{Cf.} & \text{Cf.} & \text{Cf.} & \text{Cf.} & \text{Cf.} & \text{Cf.} & \text{Cf.} & \text{Cf.} & \text{Cf.} & \text{Cf.} & \text{Cf.} & \text{Cf.} & \text{Cf.} & \text{Cf.} & \text{Cf.} & \text{Cf.} & \text{Cf.} & \text{Cf.} & \text{Cf.} & \text{Cf.} & \text{Cf.} & \text{Cf.} & \text{Cf.} & \text{Cf.} & \text{Cf.} & \text{Cf.} & \text{Cf.} & \text{Cf.} & \text{Cf.} & \text{Cf.} & \text{Cf.} & \text{Cf.} & \text{Cf.} & \text{Cf.} & \text{Cf.} & \text{Cf.} & \text{Cf.} & \text{Cf.} & \text{Cf.} & \text{Cf.} & \text{Cf.} & \text{Cf.} & \text{Cf.} & \text{Cf.} & \text{Cf.} & \text{Cf.} & \text{Cf.} & \text{Cf.} & \text{Cf.} & \text{Cf.} & \text{Cf.} & \text{Cf.} & \text{Cf.} & \text{Cf.} & \text{Cf.} & \text{Cf.} & \text{Cf.} & \text{Cf.} & \text{Cf.} & \text{Cf.} & \text{Cf.} & \text{Cf.} & \text{Cf.} & \text{Cf.} & \text{Cf.} & \text{Cf.} & \text{Cf.} & \text{Cf.} & \text{Cf.} & \text{Cf.} & \text{Cf.} & \text{Cf.} & \text{Cf.} & \text{Cf.} & \text{Cf.} & \text{Cf.} & \text{Cf.} & \text{Cf.} & \text{Cf.} & \text{Cf.} & \text{Cf.} & \text{Cf.} & \text{Cf.} & \text{Cf.} & \text{Cf.} & \text{Cf.} & \text{Cf.} & \text{Cf.} & \text{Cf.} & \text{Cf.} & \text{Cf.} & \text{Cf.} & \text{Cf.} & \text{Cf.} & \text{Cf.} & \text{Cf.} & \text{Cf.} & \text{Cf.} & \text{Cf.} & \text{Cf.} & \text{Cf.} & \text{Cf.} & \text{Cf.} & \text{Cf.} & \text{Cf.} & \text{Cf.} & \text{Cf.} & \text{Cf.} & \text{Cf.} & \text{Cf.} & \text{Cf.} & \text{Cf.} & \text{Cf.} & \text{Cf.} & \text{Cf.} & \text{Cf.} & \text{Cf.} & \text{Cf.} & \text{Cf.} & \text{Cf.} & \text{Cf.} & \text{Cf.} & \text{Cf.} & \text{Cf.} & \text{Cf.} & \text{Cf.} & \text{Cf.} & \text{Cf.} & \text{Cf.} & \text{Cf.} & \text{Cf.} & \text{Cf.} & \text{Cf.} & \text{Cf.} & \text{Cf.} & \text{Cf.} & \text{Cf.} & \text{Cf.} & \text{Cf.} & \text{Cf.} & \text{Cf.} & \text{Cf.} & \text{Cf.} & \text{Cf.} & \text{Cf.}
Compensation paid to Post-masters on P. N. business.	8 c c s s c c c s c c c c c c c c c c c
Compensation paid to Post-masters on S. B. business.	& cts. 8 08 1 1 81
Compensation paid to Post-masters on M. O.	8882128885138882222323333333333333333333
Total Amount of Postal Notes paid.	65. 65. 17. 17. 17. 17. 17. 17. 17. 17. 17. 17
Total Amount of Money Orders paid.	\$\\ \text{3.5} \\ \text{5.5} \
Number of Money Orders paid.	### 1985   1985   1985   1985   1985   1985   1985   1985   1985   1985   1985   1985   1985   1985   1985   1985   1985   1985   1985   1985   1985   1985   1985   1985   1985   1985   1985   1985   1985   1985   1985   1985   1985   1985   1985   1985   1985   1985   1985   1985   1985   1985   1985   1985   1985   1985   1985   1985   1985   1985   1985   1985   1985   1985   1985   1985   1985   1985   1985   1985   1985   1985   1985   1985   1985   1985   1985   1985   1985   1985   1985   1985   1985   1985   1985   1985   1985   1985   1985   1985   1985   1985   1985   1985   1985   1985   1985   1985   1985   1985   1985   1985   1985   1985   1985   1985   1985   1985   1985   1985   1985   1985   1985   1985   1985   1985   1985   1985   1985   1985   1985   1985   1985   1985   1985   1985   1985   1985   1985   1985   1985   1985   1985   1985   1985   1985   1985   1985   1985   1985   1985   1985   1985   1985   1985   1985   1985   1985   1985   1985   1985   1985   1985   1985   1985   1985   1985   1985   1985   1985   1985   1985   1985   1985   1985   1985   1985   1985   1985   1985   1985   1985   1985   1985   1985   1985   1985   1985   1985   1985   1985   1985   1985   1985   1985   1985   1985   1985   1985   1985   1985   1985   1985   1985   1985   1985   1985   1985   1985   1985   1985   1985   1985   1985   1985   1985   1985   1985   1985   1985   1985   1985   1985   1985   1985   1985   1985   1985   1985   1985   1985   1985   1985   1985   1985   1985   1985   1985   1985   1985   1985   1985   1985   1985   1985   1985   1985   1985   1985   1985   1985   1985   1985   1985   1985   1985   1985   1985   1985   1985   1985   1985   1985   1985   1985   1985   1985   1985   1985   1985   1985   1985   1985   1985   1985   1985   1985   1985   1985   1985   1985   1985   1985   1985   1985   1985   1985   1985   1985   1985   1985   1985   1985   1985   1985   1985   1985   1985   1985   1985   1985   1985   1985   1985   1985   1985   1985   1985   1985   1985   1985   1985
Total Commission received from Public,	8. 8. 8. 8. 8. 8. 8. 8. 8. 8. 8. 8. 8. 8
Total Amount of Money Orders issued.	\$ c65.  \$ 6,140 \$ 558 93 \$ 11,6523 98 \$ 3,852 96 \$ 3,852 96 \$ 3,852 96 \$ 3,852 96 \$ 3,852 96 \$ 3,852 96 \$ 3,852 96 \$ 3,852 96 \$ 3,852 96 \$ 3,852 96 \$ 3,852 96 \$ 3,852 96 \$ 3,852 96 \$ 3,852 96 \$ 3,852 96 \$ 3,852 96 \$ 3,852 96 \$ 3,852 96 \$ 3,852 96 \$ 3,852 96 \$ 3,852 96 \$ 3,852 96 \$ 3,852 96 \$ 3,852 96 \$ 3,852 96 \$ 3,852 96 \$ 3,852 96 \$ 3,852 96 \$ 3,852 96 \$ 3,852 96 \$ 3,852 96 \$ 3,852 96 \$ 3,852 96 \$ 3,852 96 \$ 3,852 96 \$ 3,852 96 \$ 3,852 96 \$ 3,852 96 \$ 3,852 96 \$ 3,852 96 \$ 3,852 96 \$ 3,852 96 \$ 3,852 96 \$ 3,852 96 \$ 3,852 96 \$ 3,852 96 \$ 3,852 96 \$ 3,852 96 \$ 3,852 96 \$ 3,852 96 \$ 3,852 96 \$ 3,852 96 \$ 3,852 96 \$ 3,852 96 \$ 3,852 96 \$ 3,852 96 \$ 3,852 96 \$ 3,852 96 \$ 3,852 96 \$ 3,852 96 \$ 3,852 96 \$ 3,852 96 \$ 3,852 96 \$ 3,852 96 \$ 3,852 96 \$ 3,852 96 \$ 3,852 96 \$ 3,852 96 \$ 3,852 96 \$ 3,852 96 \$ 3,852 96 \$ 3,852 96 \$ 3,852 96 \$ 3,852 96 \$ 3,852 96 \$ 3,852 96 \$ 3,852 96 \$ 3,852 96 \$ 3,852 96 \$ 3,852 96 \$ 3,852 96 \$ 3,852 96 \$ 3,852 96 \$ 3,852 96 \$ 3,852 96 \$ 3,852 96 \$ 3,852 96 \$ 3,852 96 \$ 3,852 96 \$ 3,852 96 \$ 3,852 96 \$ 3,852 96 \$ 3,852 96 \$ 3,852 96 \$ 3,852 96 \$ 3,852 96 \$ 3,852 96 \$ 3,852 96 \$ 3,852 96 \$ 3,852 96 \$ 3,852 96 \$ 3,852 96 \$ 3,852 96 \$ 3,852 96 \$ 3,852 96 \$ 3,852 96 \$ 3,852 96 \$ 3,852 96 \$ 3,852 96 \$ 3,852 96 \$ 3,852 96 \$ 3,852 96 \$ 3,852 96 \$ 3,852 96 \$ 3,852 96 \$ 3,852 96 \$ 3,852 96 \$ 3,852 96 \$ 3,852 96 \$ 3,852 96 \$ 3,852 96 \$ 3,852 96 \$ 3,852 96 \$ 3,852 96 \$ 3,852 96 \$ 3,852 96 \$ 3,852 96 \$ 3,852 96 \$ 3,852 96 \$ 3,852 96 \$ 3,852 96 \$ 3,852 96 \$ 3,852 96 \$ 3,852 96 \$ 3,852 96 \$ 3,852 96 \$ 3,852 96 \$ 3,852 96 \$ 3,852 96 \$ 3,852 96 \$ 3,852 96 \$ 3,852 96 \$ 3,852 96 \$ 3,852 96 \$ 3,852 96 \$ 3,852 96 \$ 3,852 96 \$ 3,852 96 \$ 3,852 96 \$ 3,852 96 \$ 3,852 96 \$ 3,852 96 \$ 3,852 96 \$ 3,852 96 \$ 3,852 96 \$ 3,852 96 \$ 3,852 96 \$ 3,852 96 \$ 3,852 96 \$ 3,852 96 \$ 3,852 96 \$ 3,852 96 \$ 3,852 96 \$ 3,852 96 \$ 3,852 96 \$ 3,852 96 \$ 3,852 96 \$ 3,852 96 \$ 3,852 96 \$ 3,852 96 \$ 3,852 96 \$ 3,852 96 \$ 3,852 96 \$ 3,852 96 \$ 3,852 96 \$ 3,852 96 \$ 3,852 96 \$ 3,852 96 \$ 3,852 96 \$ 3,852 96 \$ 3,852 96 \$ 3,852 96 \$ 3,85
Number of Money Orders issued.	252 262 262 262 262 262 262 262 262 262
Gross Postal Revenue.	\$ c8. 28. 1.02. 28. 29. 20. 20. 20. 20. 20. 20. 20. 20
Name of Office.	Springside  a Spy Hill Star City Stockholm Stockholm Stoughton Strassburg Stn Strassburg Stn Strassburg Stn Trantallon Trantallon Trantallon Trantallon Trisdale Trisdale Trisdale Trisdale Trisdale Trisdale Trisdale Trisdale Trisdale Trisdale Trisdale Trisdale Trisdale Trisdale Trisdale Trisdale Trisdale Trisdale Trisdale Trisdale Trisdale Trisdale Trisdale Trisdale Trisdale Trisdale Trisdale Trisdale Trisdale Trisdale Trisdale Trisdale Trisdale Trisdale Trisdale Trisdale Trisdale Trisdale Trisdale Trisdale Trisdale Trisdale Trisdale Trisdale Trisdale Trisdale Trisdale Trisdale Trisdale Trisdale Trisdale Trisdale Trisdale Trisdale Trisdale Trisdale Trisdale Trisdale Trisdale Trisdale Trisdale Trisdale Trisdale Trisdale Trisdale Trisdale Trisdale Trisdale Trisdale Trisdale Trisdale Trisdale Trisdale Trisdale Trisdale Trisdale Trisdale Trisdale Trisdale Trisdale Trisdale Trisdale Trisdale Trisdale Trisdale Trisdale Trisdale Trisdale Trisdale Trisdale Trisdale Trisdale Trisdale Trisdale Trisdale Trisdale Trisdale Trisdale Trisdale Trisdale Trisdale Trisdale Trisdale Trisdale Trisdale Trisdale Trisdale Trisdale Trisdale Trisdale Trisdale Trisdale Trisdale Trisdale Trisdale Trisdale Trisdale Trisdale Trisdale Trisdale Trisdale Trisdale Trisdale Trisdale Trisdale Trisdale Trisdale Trisdale Trisdale Trisdale Trisdale Trisdale Trisdale Trisdale Trisdale Trisdale Trisdale Trisdale Trisdale Trisdale Trisdale Trisdale Trisdale Trisdale Trisdale Trisdale Trisdale Trisdale Trisdale Trisdale Trisdale Trisdale Trisdale Trisdale Trisdale Trisdale Trisdale Trisdale Trisdale Trisdale Trisdale Trisdale Trisdale Trisdale Trisdale Trisdale Trisdale Trisdale Trisdale Trisdale Trisdale Trisdale Trisdale Trisdale Trisdale Trisdale Trisdale Trisdale Trisdale Trisdale Trisdale Trisdale Trisdale Trisdale Trisdale Trisdale Trisdale Trisdale Trisdale Trisdale Trisdale Trisdale Trisdale Trisdale Trisdale Trisdale Trisdale Trisdale Trisdale Trisdale Trisdale Trisdale Trisdale Trisdale Trisdale Trisdale Trisdale Trisdale Trisdale Trisdale Tris

			0 4 0 5 5		0.4
SES	SIO	NAL	PAPER	(No.	. 24

SESS	IONAL	PAPER	No. 2	4
888	00 %	. :	89	18
313 313 219	438 00 601 78		83 44 1,725 58 158,165 05 5,771 87 20,235 68	e Accounting
ಬ ಬ	4 0		30,5	con
8:8	8 8	- :	1 12	Ac
∞ : 01 			8	0
32	355 653			
		1:::		00
288			53	13
1,521 45 959	390		165	1,
1,1	ည် ရှိ	: :	58,	Peb
4 4 4 4 4 4 4 4 4 4 4 4 4 4 4 4 4 4 4	<u> </u>	:	135	9
2010			133	fro
		: :	1,7	ngu
9 :0	-		1 -	nti
2 60	<u>.</u> :	: :	8	COII
		: :	200	d Accounting from Feb. 1, 1909.
	:		1	p
888		: :	90	
179 12 154	<u> </u>	: :	593	908
, , , , ,	:	: :	11,	, 15
25.55 25.55 25.55 25.55 25.55 25.55 25.55 25.55 25.55 25.55 25.55 25.55 25.55 25.55 25.55 25.55 25.55 25.55 25.55 25.55 25.55 25.55 25.55 25.55 25.55 25.55 25.55 25.55 25.55 25.55 25.55 25.55 25.55 25.55 25.55 25.55 25.55 25.55 25.55 25.55 25.55 25.55 25.55 25.55 25.55 25.55 25.55 25.55 25.55 25.55 25.55 25.55 25.55 25.55 25.55 25.55 25.55 25.55 25.55 25.55 25.55 25.55 25.55 25.55 25.55 25.55 25.55 25.55 25.55 25.55 25.55 25.55 25.55 25.55 25.55 25.55 25.55 25.55 25.55 25.55 25.55 25.55 25.55 25.55 25.55 25.55 25.55 25.55 25.55 25.55 25.55 25.55 25.55 25.55 25.55 25.55 25.55 25.55 25.55 25.55 25.55 25.55 25.55 25.55 25.55 25.55 25.55 25.55 25.55 25.55 25.55 25.55 25.55 25.55 25.55 25.55 25.55 25.55 25.55 25.55 25.55 25.55 25.55 25.55 25.55 25.55 25.55 25.55 25.55 25.55 25.55 25.55 25.55 25.55 25.55 25.55 25.55 25.55 25.55 25.55 25.55 25.55 25.55 25.55 25.55 25.55 25.55 25.55 25.55 25.55 25.55 25.55 25.55 25.55 25.55 25.55 25.55 25.55 25.55 25.55 25.55 25.55 25.55 25.55 25.55 25.55 25.55 25.55 25.55 25.55 25.55 25.55 25.55 25.55 25.55 25.55 25.55 25.55 25.55 25.55 25.55 25.55 25.55 25.55 25.55 25.55 25.55 25.55 25.55 25.55 25.55 25.55 25.55 25.55 25.55 25.55 25.55 25.55 25.55 25.55 25.55 25.55 25.55 25.55 25.55 25.55 25.55 25.55 25.55 25.55 25.55 25.55 25.55 25.55 25.55 25.55 25.55 25.55 25.55 25.55 25.55 25.55 25.55 25.55 25.55 25.55 25.55 25.55 25.55 25.55 25.55 25.55 25.55 25.55 25.55 25.55 25.55 25.55 25.55 25.55 25.55 25.55 25.55 25.55 25.55 25.55 25.55 25.55 25.55 25.55 25.55 25.55 25.55 25.55 25.55 25.55 25.55 25.55 25.55 25.55 25.55 25.55 25.55 25.55 25.55 25.55 25.55 25.55 25.55 25.55 25.55 25.55 25.55 25.55 25.55 25.55 25.55 25.55 25.55 25.55 25.55 25.55 25.55 25.55 25.55 25.55 25.55 25.55 25.55 25.55 25.55 25.55 25.55 25.55 25.55 25.55 25.55 25.55 25.55 25.55 25.55 25.55 25.55 25.55 25.55 25.55 25.55 25.55 25.55 25.55 25.55 25.55 25.55 25.55 25.55 25.55 25.55 25.55 25.55 25.55 25.55 25.55 25.55 25.55 25.55 25.55 25.55 25.55 25.55 25.55 25.55 25.55 25.55 25.55 25.55 25.55 25.55 25.55 25.55 25.55 25.55		: :	9	e Accounting from Sept. 1, 1908.
		: :	10	ept
1,550 275 683	ດ໌ ວ່າ :		9,7	ž.
		: :	3 15	roi
468	e :		30	28
16,905 556 11,406	9		125	ıti
11,	<del>-</del> :	:	386	ono
	:		1,5	100
21:01-	<u> </u>		1 20	2 2
802 15 517	ž. :		34,	
			55	80
50 ES ES	Z.		85 88,498	2:
337 ( 23 :			=	, -,
8, 9	¹ 분 :		6,0	be
	~ :		21	)ctc
112 8			12	2 C
52,539 4,523 44,095	6 :		7	5
52 4 4		: :	381,	50
	:	: :	4,	nti
<b>= 21.5</b>	<u> </u>		295,292 4,681,144 50 25,944 85 88,498 1,986,458 83 59,710 60 11,593 06	b Accounting from October 1, 1908.
4,281 302 3,729	5,3	: :	5,30	.Acc
4 6/3	:	: :	29:	2
2779		<del>2</del> <del>2</del>	15	
				60
5,900 400 2,802	6,537 51,501	446,620	446,223	. 19
	5	7	4+6	h 1,
				arc
: . :	: ; :	in :	:	M
Wolseley bWynyard Yellow Grass	Non-accounting Pos (	LESS—Value of postage stamps affixed to postal notes.	Totals	<ul> <li>a Accounting from March 1, 1909, from Aug. 1, 1908.</li> </ul>
	: :	103	:	S. fr
:::	: 52 .	ed :	:	190
	12.	ne ffix		unt I,
rid Gir	: com	/al	als	eco ug.
nya nya	acc	mp es.	ota	44
Vyy Fello	OFF OFF	ESS sta		mc
= 52	77	-		fr
1	21—A:	11		

9-10 EDWARD VII., A. 1910

#### APPENDIN C-Continued.

### PROVINCE OF ALBERTA.

Statement showing the Accounting Offices in operation, the Gross Postal Revenue, the number and amount of Money Orders issued and paid, and the amount of Commission thereon; the value of Postal Notes paid; and the Compensation, Salary and Allowances paid to the Postmaster at each Office respectively, during the year ended March, 31, 1909.

	9-10 EDWARD VII., A. 191
Allow- ance towards Rent, Fuel and Light.	\$\\ \frac{0}{1} \\ \ \ \ \ \ \ \ \ \ \ \ \ \ \ \ \ \
Forward Allow- ance.	\$ cts.  179 566 667 739 668 688 88 89 89 89 89 89 89 89 89 89 89 89 8
Salary.	\$ cts.  \$ cts.  \$ cts.  \$ cts.  \$ cts.  \$ cts.  \$ cts.  \$ cts.  \$ cts.  \$ cts.  \$ cts.  \$ cts.  \$ cts.  \$ cts.  \$ cts.  \$ cts.  \$ cts.  \$ cts.  \$ cts.  \$ cts.  \$ cts.  \$ cts.  \$ cts.  \$ cts.  \$ cts.  \$ cts.  \$ cts.  \$ cts.  \$ cts.  \$ cts.  \$ cts.  \$ cts.  \$ cts.  \$ cts.  \$ cts.  \$ cts.  \$ cts.  \$ cts.  \$ cts.  \$ cts.  \$ cts.  \$ cts.  \$ cts.  \$ cts.  \$ cts.  \$ cts.  \$ cts.  \$ cts.  \$ cts.  \$ cts.  \$ cts.  \$ cts.  \$ cts.  \$ cts.  \$ cts.  \$ cts.  \$ cts.  \$ cts.  \$ cts.  \$ cts.  \$ cts.  \$ cts.  \$ cts.  \$ cts.  \$ cts.  \$ cts.  \$ cts.  \$ cts.  \$ cts.  \$ cts.  \$ cts.  \$ cts.  \$ cts.  \$ cts.  \$ cts.  \$ cts.  \$ cts.  \$ cts.  \$ cts.  \$ cts.  \$ cts.  \$ cts.  \$ cts.  \$ cts.  \$ cts.  \$ cts.  \$ cts.  \$ cts.  \$ cts.  \$ cts.  \$ cts.  \$ cts.  \$ cts.  \$ cts.  \$ cts.  \$ cts.  \$ cts.  \$ cts.  \$ cts.  \$ cts.  \$ cts.  \$ cts.  \$ cts.  \$ cts.  \$ cts.  \$ cts.  \$ cts.  \$ cts.  \$ cts.  \$ cts.  \$ cts.  \$ cts.  \$ cts.  \$ cts.  \$ cts.  \$ cts.  \$ cts.  \$ cts.  \$ cts.  \$ cts.  \$ cts.  \$ cts.  \$ cts.  \$ cts.  \$ cts.  \$ cts.  \$ cts.  \$ cts.  \$ cts.  \$ cts.  \$ cts.  \$ cts.  \$ cts.  \$ cts.  \$ cts.  \$ cts.  \$ cts.  \$ cts.  \$ cts.  \$ cts.  \$ cts.  \$ cts.  \$ cts.  \$ cts.  \$ cts.  \$ cts.  \$ cts.  \$ cts.  \$ cts.  \$ cts.  \$ cts.  \$ cts.  \$ cts.  \$ cts.  \$ cts.  \$ cts.  \$ cts.  \$ cts.  \$ cts.  \$ cts.  \$ cts.  \$ cts.  \$ cts.  \$ cts.  \$ cts.  \$ cts.  \$ cts.  \$ cts.  \$ cts.  \$ cts.  \$ cts.  \$ cts.  \$ cts.  \$ cts.  \$ cts.  \$ cts.  \$ cts.  \$ cts.  \$ cts.  \$ cts.  \$ cts.  \$ cts.  \$ cts.  \$ cts.  \$ cts.  \$ cts.  \$ cts.  \$ cts.  \$ cts.  \$ cts.  \$ cts.  \$ cts.  \$ cts.  \$ cts.  \$ cts.  \$ cts.  \$ cts.  \$ cts.  \$ cts.  \$ cts.  \$ cts.  \$ cts.  \$ cts.  \$ cts.  \$ cts.  \$ cts.  \$ cts.  \$ cts.  \$ cts.  \$ cts.  \$ cts.  \$ cts.  \$ cts.  \$ cts.  \$ cts.  \$ cts.  \$ cts.  \$ cts.  \$ cts.  \$ cts.  \$ cts.  \$ cts.  \$ cts.  \$ cts.  \$ cts.  \$ cts.  \$ cts.  \$ cts.  \$ cts.  \$ cts.  \$ cts.  \$ cts.  \$ cts.  \$ cts.  \$ cts.  \$ cts.  \$ cts.  \$ cts.  \$ cts.  \$ cts.  \$ cts.  \$ cts.  \$ cts.  \$ cts.  \$ cts.  \$ cts.  \$ cts.  \$ cts.  \$ cts.  \$ cts.  \$ cts.  \$ cts.  \$ cts.  \$ cts.  \$ cts.  \$ cts.
Compensation paid to Post-masters on P.N. business.	\$ cts. 111111111111111111111111111111111111
Compensation paid to Post-masters on S. B. business.	es cts. 89 22 22 22 22 22 22 22 22 22 22 22 22 22
Compensation paid to Post-masters on M. O. business.	8 cts. 11 122 21 15 22 11 15 22 11 15 22 11 15 22 11 15 22 11 15 22 11 15 22 11 15 22 11 15 22 11 15 22 11 15 22 11 15 22 11 15 22 11 15 22 11 15 22 11 15 22 11 15 22 11 15 22 11 15 22 11 15 22 11 15 22 11 15 22 11 15 22 11 15 22 11 15 22 11 15 22 11 15 22 11 15 22 11 15 22 11 15 22 11 15 22 11 15 22 11 15 22 11 15 22 11 15 22 11 15 22 11 15 22 11 15 22 11 15 22 11 15 22 11 15 22 11 15 22 11 15 22 11 15 22 11 15 22 11 15 22 11 15 22 11 15 22 11 15 22 11 15 22 11 15 22 11 15 22 11 15 22 11 15 22 11 15 22 11 15 22 11 15 22 11 15 22 11 15 22 11 15 22 11 15 22 11 15 22 11 15 22 11 15 22 11 15 22 11 15 22 11 15 22 11 15 22 11 15 22 11 15 22 11 15 22 11 15 22 11 15 22 11 15 22 11 15 22 11 15 22 11 15 22 11 15 22 11 15 22 11 15 22 11 15 22 11 15 22 11 15 22 11 15 22 11 15 22 11 15 22 11 15 22 11 15 22 11 15 22 11 15 22 11 15 22 11 15 22 11 15 22 11 15 22 11 15 22 11 15 22 11 15 22 11 15 22 11 15 22 11 15 22 11 15 22 11 15 22 11 15 22 11 15 22 11 15 22 11 15 22 11 15 22 11 15 22 11 15 22 11 15 22 11 15 22 11 15 22 11 15 22 11 15 22 11 15 22 11 15 22 11 15 22 11 15 22 11 15 22 11 15 22 11 15 22 11 15 22 11 15 22 11 15 22 11 15 22 11 15 22 11 15 22 11 15 22 11 15 22 11 15 22 11 15 22 11 15 22 11 15 22 11 15 22 11 15 22 11 15 22 11 15 22 11 15 22 11 15 22 11 15 22 11 15 22 11 15 22 11 15 22 11 15 22 11 15 22 11 15 22 11 15 22 11 15 22 11 15 22 11 15 22 11 15 22 11 15 22 11 15 22 11 15 22 11 15 22 11 15 22 11 15 22 11 15 22 11 15 22 11 15 22 11 15 22 11 15 22 11 15 22 11 15 22 11 15 22 11 15 22 11 15 22 11 15 22 11 15 22 11 15 22 11 15 22 11 15 22 11 15 22 11 15 22 11 15 22 11 15 22 11 15 22 11 15 22 11 15 22 11 15 22 11 15 22 11 15 22 11 15 22 11 15 22 11 15 22 11 15 22 11 15 22 11 15 22 11 15 22 11 15 22 11 15 22 11 15 22 11 15 22 11 15 22 11 15 22 11 15 22 11 15 22 11 15 22 11 15 22 11 15 22 11 15 22 11 15 22 11 15 22 11 15 22 11 15 22 11 15 22 11 15 22 11 15 22 11 15 22 11 15 22 11 15 22 11 15 22 11 15 22 11 15 22 11 15 22 11 15 22 11 15 22 11 15 22 11 15 22 11 15 22 11 15 22 11 15 22 11 15 22 11 15 22 11 15 22 11 15 2
Total Amount of Postal Notes paid.	\$ cts.  227 95. 287 55. 287 13. 287 13. 287 13. 287 13. 287 13. 287 13. 287 13. 287 13. 287 13. 287 13. 287 13. 287 13. 287 13. 287 13. 287 13. 287 13. 287 13. 287 13. 287 13. 287 13. 287 13. 287 13. 287 13. 287 13. 287 13. 287 13. 287 13. 287 13. 287 13. 287 13. 287 13. 287 13. 287 13. 287 13. 287 13. 287 13. 287 13. 287 13. 287 13. 287 13. 287 13. 287 13. 287 13. 287 13. 287 13. 287 13.
Total Amount of Money Orders paid.	\$ cts. 2,423 68 3,72 25 25 3,131 92 1,1677 012 1,045 33 1,045 33 1,045 33 1,045 33 1,045 33 1,045 33 1,045 33 1,045 33 1,045 33 1,045 33 1,045 33 1,045 33 1,045 33 1,045 33 1,045 33 1,045 33 1,045 33 1,045 33 1,045 33 1,045 33 1,045 33 1,045 33 1,045 33 1,045 33 1,045 33 1,045 33 1,045 33 1,045 33 1,045 33 1,045 33 1,045 33 1,045 33 1,045 33 1,045 33 1,045 33 1,045 33 1,045 33 1,045 33 1,045 33 1,045 33 1,045 33 1,045 33 1,045 33 1,045 33 1,045 33 1,045 33 1,045 33 1,045 33 1,045 33 1,045 33 1,045 33 1,045 33 1,045 33 1,045 33 1,045 33 1,045 33 1,045 33 1,045 33 1,045 33 1,045 33 1,045 33 1,045 33 1,045 33 1,045 33 1,045 33 1,045 33 1,045 33 1,045 33 1,045 33 1,045 33 1,045 33 1,045 33 1,045 33 1,045 33 1,045 33 1,045 33 1,045 33 1,045 33 1,045 33 1,045 33 1,045 33 1,045 33 1,045 33 1,045 33 1,045 33 1,045 33 1,045 33 1,045 33 1,045 33 1,045 33 1,045 33 1,045 33 1,045 33 1,045 33 1,045 33 1,045 33 1,045 33 1,045 33 1,045 33 1,045 33 1,045 33 1,045 33 1,045 33 1,045 33 1,045 33 1,045 33 1,045 33 1,045 33 1,045 33 1,045 33 1,045 33 1,045 33 1,045 33 1,045 33 1,045 33 1,045 33 1,045 33 1,045 33 1,045 33 1,045 33 1,045 33 1,045 33 1,045 33 1,045 33 1,045 33 1,045 33 1,045 33 1,045 33 1,045 33 1,045 33 1,045 33 1,045 33 1,045 33 1,045 33 1,045 33 1,045 33 1,045 33 1,045 33 1,045 33 1,045 33 1,045 33 1,045 33 1,045 33 1,045 33 1,045 33 1,045 33 1,045 33 1,045 33 1,045 33 1,045 33 1,045 33 1,045 33 1,045 33 1,045 33 1,045 33 1,045 33 1,045 33 1,045 33 1,045 33 1,045 33 1,045 33 1,045 33 1,045 33 1,045 33 1,045 33 1,045 33 1,045 33 1,045 33 1,045 33 1,045 33 1,045 33 1,045 33 1,045 33 1,045 33 1,045 33 1,045 33 1,045 33 1,045 33 1,045 33 1,045 33 1,045 33 1,045 33 1,045 33 1,045 33 1,045 33 1,045 33 1,045 33 1,045 33 1,045 33 1,045 33 1,045 33 1,045 33 1,045 33 1,045 33 1,045 33 1,045 33 1,045 33 1,045 33 1,045 33 1,045 33 1,045 33 1,045 33 1,045 33 1,045 33 1,045 33 1,045 33 1,045 33 1,045 33 1,045 33 1,045 33 1,045 33 1,045 33 1,045 33 1,045 33 1,045 33 1,045 33 1,045 33 1,045 33 1,045 33 1,045 33 1,045 33 1,045 33 1
Number of Money Orders paid.	103 179 179 179 179 179 188 188 198 198 198 198 198 198 198 19
Total Commission received from Public.	8 2 2 2 2 2 2 2 2 2 2 2 2 2 2 2 2 2 2 2
er Total Amount of Noncy Orders issued.	\$ cts.  \$ 329 11  \$ 328 11  \$ 315 77  \$ 1315 77  \$ 1315 77  \$ 1315 77  \$ 1315 77  \$ 1315 77  \$ 1315 77  \$ 1315 77  \$ 1315 77  \$ 1315 77  \$ 1315 77  \$ 1315 77  \$ 1315 77  \$ 1315 77  \$ 1315 77  \$ 1315 77  \$ 1315 77  \$ 1315 77  \$ 1315 77  \$ 1315 77  \$ 1315 77  \$ 1315 77  \$ 1315 77  \$ 1315 77  \$ 1315 77  \$ 1315 77  \$ 132 77  \$ 132 77  \$ 132 77  \$ 132 77  \$ 132 77  \$ 132 77  \$ 132 77  \$ 132 77  \$ 132 77  \$ 132 77  \$ 132 77  \$ 132 77  \$ 132 77  \$ 132 77  \$ 132 77  \$ 132 77  \$ 132 77  \$ 132 77  \$ 132 77  \$ 132 77  \$ 132 77  \$ 132 77  \$ 132 77  \$ 132 77  \$ 132 77  \$ 132 77  \$ 132 77  \$ 132 77  \$ 132 77  \$ 132 77  \$ 132 77  \$ 132 77  \$ 132 77  \$ 132 77  \$ 132 77  \$ 132 77  \$ 132 77  \$ 132 77  \$ 132 77  \$ 132 77  \$ 132 77  \$ 132 77  \$ 132 77  \$ 132 77  \$ 132 77  \$ 132 77  \$ 132 77  \$ 132 77  \$ 132 77  \$ 132 77  \$ 132 77  \$ 132 77  \$ 132 77  \$ 132 77  \$ 132 77  \$ 132 77  \$ 132 77  \$ 132 77  \$ 132 77  \$ 132 77  \$ 132 77  \$ 132 77  \$ 132 77  \$ 132 77  \$ 132 77  \$ 132 77  \$ 132 77  \$ 132 77  \$ 132 77  \$ 132 77  \$ 132 77  \$ 132 77  \$ 132 77  \$ 132 77  \$ 132 77  \$ 132 77  \$ 132 77  \$ 132 77  \$ 132 77  \$ 132 77  \$ 132 77  \$ 132 77  \$ 132 77  \$ 132 77  \$ 132 77  \$ 132 77  \$ 132 77  \$ 132 77  \$ 132 77  \$ 132 77  \$ 132 77  \$ 132 77  \$ 132 77  \$ 132 77  \$ 132 77  \$ 132 77  \$ 132 77  \$ 132 77  \$ 132 77  \$ 132 77  \$ 132 77  \$ 132 77  \$ 132 77  \$ 132 77  \$ 132 77  \$ 132 77  \$ 132 77  \$ 132 77  \$ 132 77  \$ 132 77  \$ 132 77  \$ 132 77  \$ 132 77  \$ 132 77  \$ 132 77  \$ 132 77  \$ 132 77  \$ 132 77  \$ 132 77  \$ 132 77  \$ 132 77  \$ 132 77  \$ 132 77  \$ 132 77  \$ 132 77  \$ 132 77  \$ 132 77  \$ 132 77  \$ 132 77  \$ 132 77  \$ 132 77  \$ 132 77  \$ 132 77  \$ 132 77  \$ 132 77  \$ 132 77  \$ 132 77  \$ 132 77  \$ 132 77  \$ 132 77  \$ 132 77  \$ 132 77  \$ 132 77  \$ 132 77  \$ 132 77  \$ 132 77  \$ 132 77  \$ 132 77  \$ 132 77  \$ 132 77  \$ 132 77  \$ 132 77  \$ 132 77  \$ 132 77  \$ 132 77  \$ 132 77  \$ 132 77  \$ 132 77  \$ 132 77  \$ 132 77  \$ 132 77  \$ 132 77  \$ 132 77  \$ 132 77  \$ 132 77  \$ 132 77  \$ 132 77  \$ 132 77  \$ 132 77  \$ 132 77  \$ 132 77  \$ 132 77  \$ 132 77  \$ 1
Number of Money Orders issued.	25736 1,7873 1,7873 1,0611 1,0611 1,0611 1,0611 1,0611 1,0611 1,0611 1,0611 1,0611 1,0611 1,0611 1,0611 1,0611 1,0611 1,0611 1,0611 1,0611 1,0611 1,0611 1,0611 1,0611 1,0611 1,0611 1,0611 1,0611 1,0611 1,0611 1,0611 1,0611 1,0611 1,0611 1,0611 1,0611 1,0611 1,0611 1,0611 1,0611 1,0611 1,0611 1,0611 1,0611 1,0611 1,0611 1,0611 1,0611 1,0611 1,0611 1,0611 1,0611 1,0611 1,0611 1,0611 1,0611 1,0611 1,0611 1,0611 1,0611 1,0611 1,0611 1,0611 1,0611 1,0611 1,0611 1,0611 1,0611 1,0611 1,0611 1,0611 1,0611 1,0611 1,0611 1,0611 1,0611 1,0611 1,0611 1,0611 1,0611 1,0611 1,0611 1,0611 1,0611 1,0611 1,0611 1,0611 1,0611 1,0611 1,0611 1,0611 1,0611 1,0611 1,0611 1,0611 1,0611 1,0611 1,0611 1,0611 1,0611 1,0611 1,0611 1,0611 1,0611 1,0611 1,0611 1,0611 1,0611 1,0611 1,0611 1,0611 1,0611 1,0611 1,0611 1,0611 1,0611 1,0611 1,0611 1,0611 1,0611 1,0611 1,0611 1,0611 1,0611 1,0611 1,0611 1,0611 1,0611 1,0611 1,0611 1,0611 1,0611 1,0611 1,0611 1,0611 1,0611 1,0611 1,0611 1,0611 1,0611 1,0611 1,0611 1,0611 1,0611 1,0611 1,0611 1,0611 1,0611 1,0611 1,0611 1,0611 1,0611 1,0611 1,0611 1,0611 1,0611 1,0611 1,0611 1,0611 1,0611 1,0611 1,0611 1,0611 1,0611 1,0611 1,0611 1,0611 1,0611 1,0611 1,0611 1,0611 1,0611 1,0611 1,0611 1,0611 1,0611 1,0611 1,0611 1,0611 1,0611 1,0611 1,0611 1,0611 1,0611 1,0611 1,0611 1,0611 1,0611 1,0611 1,0611 1,0611 1,0611 1,0611 1,0611 1,0611 1,0611 1,0611 1,0611 1,0611 1,0611 1,0611 1,0611 1,0611 1,0611 1,0611 1,0611 1,0611 1,0611 1,0611 1,0611 1,0611 1,0611 1,0611 1,0611 1,0611 1,0611 1,0611 1,0611 1,0611 1,0611 1,0611 1,0611 1,0611 1,0611 1,0611 1,0611 1,0611 1,0611 1,0611 1,0611 1,0611 1,0611 1,0611 1,0611 1,0611 1,0611 1,0611 1,0611 1,0611 1,0611 1,0611 1,0611 1,0611 1,0611 1,0611 1,0611 1,0611 1,0611 1,0611 1,0611 1,0611 1,0611 1,0611 1,0611 1,0611 1,0611 1,0611 1,0611 1,0611 1,0611 1,0611 1,0611 1,0611 1,0611 1,0611 1,0611 1,0611 1,0611 1,0611 1,0611 1,0611 1,0611 1,0611 1,0611 1,0611 1,0611 1,0611 1,0611 1,0611 1,0611 1,0611 1,0611 1,0611 1,0611 1,0611 1,0611 1,0611 1,0611 1,0611 1,0611 1,0611 1,0611 1,0
Gross Postal Revenue.	\$ cts. \$ cts. \$ 6.45 28 \$ 804 35 \$ 214 01 \$ 9692 38 \$ 14,130 91 \$ 1,256 77 \$ 14,130 91 \$ 1,256 77 \$ 1,006 98 \$ 423 20 \$ 423 20 \$ 423 20 \$ 423 20 \$ 423 20 \$ 423 20 \$ 423 20 \$ 7,200 84 \$ 7,200 84 \$ 7,200 84 \$ 7,200 84 \$ 7,200 84 \$ 7,200 84 \$ 7,200 84 \$ 7,200 84 \$ 7,200 84 \$ 7,200 84 \$ 7,200 84 \$ 7,200 84 \$ 7,200 84 \$ 7,200 84 \$ 7,200 84 \$ 7,200 84 \$ 7,200 84 \$ 7,200 84 \$ 7,200 84 \$ 7,200 84 \$ 7,200 84 \$ 7,200 84 \$ 7,200 84 \$ 7,200 84 \$ 7,200 84 \$ 7,200 84 \$ 7,200 84 \$ 7,200 84 \$ 7,200 84 \$ 7,200 84 \$ 7,200 84 \$ 7,200 84 \$ 7,200 84 \$ 7,200 84 \$ 7,200 84 \$ 7,200 84 \$ 7,200 84 \$ 7,200 84 \$ 7,200 84 \$ 7,200 84 \$ 7,200 84 \$ 7,200 84 \$ 7,200 84 \$ 7,200 84 \$ 7,200 84 \$ 7,200 84 \$ 7,200 84 \$ 7,200 84 \$ 7,200 84 \$ 7,200 84 \$ 7,200 84 \$ 7,200 84 \$ 7,200 84 \$ 7,200 84 \$ 7,200 84 \$ 7,200 84 \$ 7,200 84 \$ 7,200 84 \$ 7,200 84 \$ 7,200 84 \$ 7,200 84 \$ 7,200 84 \$ 7,200 84 \$ 7,200 84 \$ 7,200 84 \$ 7,200 84 \$ 7,200 84 \$ 7,200 84 \$ 7,200 84 \$ 7,200 84 \$ 7,200 84 \$ 7,200 84 \$ 7,200 84 \$ 7,200 84 \$ 7,200 84 \$ 7,200 84 \$ 7,200 84 \$ 7,200 84 \$ 7,200 84 \$ 7,200 84 \$ 7,200 84 \$ 7,200 84 \$ 7,200 84 \$ 7,200 84 \$ 7,200 84 \$ 7,200 84 \$ 7,200 84 \$ 7,200 84 \$ 7,200 84 \$ 7,200 84 \$ 7,200 84 \$ 7,200 84 \$ 7,200 84 \$ 7,200 84 \$ 7,200 84 \$ 7,200 84 \$ 7,200 84 \$ 7,200 84 \$ 7,200 84 \$ 7,200 84 \$ 7,200 84 \$ 7,200 84 \$ 7,200 84 \$ 7,200 84 \$ 7,200 84 \$ 7,200 84 \$ 7,200 84 \$ 7,200 84 \$ 7,200 84 \$ 7,200 84 \$ 7,200 84 \$ 7,200 84 \$ 7,200 84 \$ 7,200 84 \$ 7,200 84 \$ 7,200 84 \$ 7,200 84 \$ 7,200 84 \$ 7,200 84 \$ 7,200 84 \$ 7,200 84 \$ 7,200 84 \$ 7,200 84 \$ 7,200 84 \$ 7,200 84 \$ 7,200 84 \$ 7,200 84 \$ 7,200 84 \$ 7,200 84 \$ 7,200 84 \$ 7,200 84 \$ 7,200 84 \$ 7,200 84 \$ 7,200 84 \$ 7,200 84 \$ 7,200 84 \$ 7,200 84 \$ 7,200 84 \$ 7,200 84 \$ 7,200 84 \$ 7,200 84 \$ 7,200 84 \$ 7,200 84 \$ 7,200 84 \$ 7,200 84 \$ 7,200 84 \$ 7,200 84 \$ 7,200 84 \$ 7,200 84 \$ 7,200 84 \$ 7,200 84 \$ 7,200 84 \$ 7,200 84 \$ 7,200 84 \$ 7,200 84 \$ 7,200 84 \$ 7,200 84 \$ 7,200 84 \$ 7,200 84 \$ 7,200 84 \$ 7,200 84 \$ 7,200 84 \$ 7,200 84 \$ 7,200 84 \$ 7,200 84 \$ 7,200 84 \$ 7,200 84 \$ 7,200 84 \$ 7,200 84 \$ 7,200 84 \$ 7,
Name of Office.	Airdrie Aldersyde Alha. Ahla. Ahla. Ban Khad Ban Khad Ban Khad Bassano Bawlf Babellevie Babellevie Bellevie Bentley Blackfads Bowden Calsow Island Cara Khovided as follows)— Head Office. Sub-office No. 1 Sub-office No. 1 Sub-office No. 1 Camrose Canrose Carbon A Cardiff Cardiff Cardiff

AFOOLONIAL BARER No. 04
SESSIONAL PAPER No. 24
96689688888888888888888888888888888888
日本 1 2 2 2 2 2 2 2 2 2 2 2 2 2 2 2 2 2 2
8: 38: 8: 88: 6: 8: 88: 88: 88: 88: 88: 88:
2
828888888888888888888888888888888888888
200 200 200 200 200 200 200 200 200 200
** SAMPENEGENE NULL NULL STEEDENE HEREAMNED LANCE AND AND AND AND AND AND AND AND AND AND
361-173836246846124746464666666666666666666641888418884188
######################################
\$\frac{1}{2} \cdot \frac{1}{2}
\$\text{\$\frac{1}{2}\text{\$\frac{1}{2}\text{\$\frac{1}{2}\text{\$\frac{1}{2}\text{\$\frac{1}{2}\text{\$\frac{1}{2}\text{\$\frac{1}{2}\text{\$\frac{1}{2}\text{\$\frac{1}{2}\text{\$\frac{1}{2}\text{\$\frac{1}{2}\text{\$\frac{1}{2}\text{\$\frac{1}{2}\text{\$\frac{1}{2}\text{\$\frac{1}{2}\text{\$\frac{1}{2}\text{\$\frac{1}{2}\text{\$\frac{1}{2}\text{\$\frac{1}{2}\text{\$\frac{1}{2}\text{\$\frac{1}{2}\text{\$\frac{1}{2}\text{\$\frac{1}{2}\text{\$\frac{1}{2}\text{\$\frac{1}{2}\text{\$\frac{1}{2}\text{\$\frac{1}{2}\text{\$\frac{1}{2}\text{\$\frac{1}{2}\text{\$\frac{1}{2}\text{\$\frac{1}{2}\text{\$\frac{1}{2}\text{\$\frac{1}{2}\text{\$\frac{1}{2}\text{\$\frac{1}{2}\text{\$\frac{1}{2}\text{\$\frac{1}{2}\text{\$\frac{1}{2}\text{\$\frac{1}{2}\text{\$\frac{1}{2}\text{\$\frac{1}{2}\text{\$\frac{1}{2}\text{\$\frac{1}{2}\text{\$\frac{1}{2}\text{\$\frac{1}{2}\text{\$\frac{1}{2}\text{\$\frac{1}{2}\text{\$\frac{1}{2}\text{\$\frac{1}{2}\text{\$\frac{1}{2}\text{\$\frac{1}{2}\text{\$\frac{1}{2}\text{\$\frac{1}{2}\text{\$\frac{1}{2}\text{\$\frac{1}{2}\text{\$\frac{1}{2}\text{\$\frac{1}{2}\text{\$\frac{1}{2}\text{\$\frac{1}{2}\text{\$\frac{1}{2}\text{\$\frac{1}{2}\text{\$\frac{1}{2}\text{\$\frac{1}{2}\text{\$\frac{1}{2}\text{\$\frac{1}{2}\text{\$\frac{1}{2}\text{\$\frac{1}{2}\text{\$\frac{1}{2}\text{\$\frac{1}{2}\text{\$\frac{1}{2}\text{\$\frac{1}{2}\text{\$\frac{1}{2}\text{\$\frac{1}{2}\text{\$\frac{1}{2}\text{\$\frac{1}{2}\text{\$\frac{1}{2}\text{\$\frac{1}{2}\text{\$\frac{1}{2}\text{\$\frac{1}{2}\text{\$\frac{1}{2}\text{\$\frac{1}{2}\text{\$\frac{1}{2}\text{\$\frac{1}{2}\text{\$\frac{1}{2}\text{\$\frac{1}{2}\text{\$\frac{1}{2}\text{\$\frac{1}{2}\text{\$\frac{1}{2}\text{\$\frac{1}\text{\$\frac{1}{2}\text{\$\frac{1}{2}\text{\$\frac{1}{2}\text{\$\frac{1}{2}\text{\$\frac{1}{2}\text{\$\frac{1}{2}\text{\$\frac{1}{2}\text{\$\frac{1}{2}\text{\$\frac{1}{2}\text{\$\frac{1}{2}\text{\$\frac{1}{2}\text{\$\frac{1}{2}\text{\$\frac{1}{2}\text{\$\frac{1}{2}\text{\$\frac{1}{2}\text{\$\frac{1}{2}\text{\$\frac{1}{2}\text{\$\frac{1}{2}\text{\$\frac{1}{2}\text{\$\frac{1}\text{\$\frac{1}\text{\$\frac{1}\text{\$\frac{1}\text{\$\frac{1}\text{\$\frac{1}\$\frac{1
\$\$\frac{1}{2} \frac{1}{2} \fra
45284533835784588886885583585688558835848633865386558458
864
8259136885178888775281538153888879351531588888888888888888888888888888888
90.00000000000000000000000000000000000
6440re88888888888888888888888888888888888
会主任5 2 2 2 2 2 2 2 2 2 2 2 2 2 2 2 2 2 2 2
251005240655574C274C47575C27574C45556C010445755574C4555
66666666666666666666666666666666666666
######################################
84.85.85.85.85.85.85.85.85.85.85.85.85.85.
ergrafigure E. H. H. Eweresumana
#:0#:00 = 0 = 10 0 0 0 0 0 0 0 0 0 0 0 0 0 0
2. 2. 2. 2. 2. 2. 2. 2. 2. 2. 2. 2. 2. 2
of present a to a state of the state of the state of the state of the state of the state of the state of the state of the state of the state of the state of the state of the state of the state of the state of the state of the state of the state of the state of the state of the state of the state of the state of the state of the state of the state of the state of the state of the state of the state of the state of the state of the state of the state of the state of the state of the state of the state of the state of the state of the state of the state of the state of the state of the state of the state of the state of the state of the state of the state of the state of the state of the state of the state of the state of the state of the state of the state of the state of the state of the state of the state of the state of the state of the state of the state of the state of the state of the state of the state of the state of the state of the state of the state of the state of the state of the state of the state of the state of the state of the state of the state of the state of the state of the state of the state of the state of the state of the state of the state of the state of the state of the state of the state of the state of the state of the state of the state of the state of the state of the state of the state of the state of the state of the state of the state of the state of the state of the state of the state of the state of the state of the state of the state of the state of the state of the state of the state of the state of the state of the state of the state of the state of the state of the state of the state of the state of the state of the state of the state of the state of the state of the state of the state of the state of the state of the state of the state of the state of the state of the state of the state of the state of the state of the state of the state of the state of the state of the state of the state of the state of the state of the state of the state of the state of the state of the
<u>6.418.878.6574598.658489898888888888884459844</u>
11. 1. 1. 1. 1. 1. 1. 1. 1. 1. 1. 1. 1.
र्श के निर्मा तिनी हैं। निर्धानित के हिं हैं। वह की की
<u> </u>
c c c c c c c c c c c c c c c c c c c
Carstairs. Cayley. Colaresholm Coleman. Coleman. Conker Cowley Cowley Cowley Crossfield Daysland Daysland Daysland Daysland Daysland Daysland Daysland Daysland Daysland Daysland Daysland Daysland Daysland Daysland Daysland Daysland Didsbury Duhamel Fickville Edmonton Fickville Edmonton Fickville Edmonton Firank Giethen Gramun Hardisch Hardisch Hardisch Hardisch Hardisch Hardisch Hardisch Hardisch Hardisch Hardisch Hardisch Hardisch Hardisch Hardisch Hardisch Hardisch Hardisch Hardisch Hardisch Hardisch Hardisch Hardisch Hardisch Hardisch Hardisch Hardisch Hardisch Hardisch Hardisch Hardisch Hardisch Hardisch Hardisch Hardisch Hardisch Hardisch Hardisch Hardisch Hardisch Hardisch Hardisch Hardisch Hardisch Hardisch Hardisch Hardisch Hardisch Hardisch Hardisch Hardisch Hardisch Hardisch Hardisch Hardisch Hardisch Hardisch Hardisch Hardisch Hardisch Hardisch Hardisch Hardisch Hardisch Hardisch Hardisch Hardisch Hardisch Hardisch Hardisch Hardisch Hardisch Hardisch Hardisch Hardisch Hardisch Hardisch Hardisch Hardisch Hardisch Hardisch Hardisch Hardisch Hardisch Hardisch Hardisch Hardisch Hardisch Hardisch Hardisch Hardisch Hardisch Hardisch Hardisch Hardisch Hardisch Hardisch Hardisch Hardisch Hardisch Hardisch Hardisch Hardisch Hardisch Hardisch Hardisch Hardisch Hardisch Hardisch Hardisch Hardisch Hardisch Hardisch Hardisch Hardisch Hardisch Hardisch Hardisch Hardisch Hardisch Hardisch Hardisch Hardisch Hardisch Hardisch Hardisch Hardisch Hardisch Hardisch Hardisch Hardisch Hardisch Hardisch Hardisch Hardisch Hardisch Hardisch Hardisch Hardisch Hardisch Hardisch Hardisch Hardisch Hardisch Hardisch Hardisch Hardisch Hardisch Hardisch Hardisch Hardisch Hardisch Hardisch Hardisch Hardisch Hardisch Hardisch Hardisch Hardisch Hardisch Hardisch Hardisch Hardisch Hardisch Hardisch Hardisch Hardisch Hardisch Hardisch Hardisch Hardisch Hardisch Hardisch Hardisch Hardisch Hardisch Hardisch Hardisch Hardisch Hardisch Hardisch Hardisch Hardisch Hardisch Hardisch Hardisch Hardisch Hardisch Hardisch Hardisch Hardisch Hardisch
Carstain Sayley Sayley Solumen Solumen Solumen Solumen Story Duham Duham Duham Duham Britan Britan Britan Britan Britan Britan Britan Britan Britan Britan Britan Britan Britan Britan Britan Britan Britan Britan Britan Britan Britan Britan Britan Britan Britan Britan Britan Britan Britan Britan Britan Britan Britan Britan Britan Britan Britan Britan Britan Britan Britan Britan Britan Britan Britan Britan Britan Britan Britan Britan Britan Britan Britan Britan Britan Britan Britan Britan Britan Britan Britan Britan Britan Britan Britan Britan Britan Britan Britan Britan Britan Britan Britan Britan Britan Britan Britan Britan Britan Britan Britan Britan Britan Britan Britan Britan Britan Britan Britan Britan Britan Britan Britan Britan Britan Britan Britan Britan Britan Britan Britan Britan Britan Britan Britan Britan Britan Britan Britan Britan Britan Britan Britan Britan Britan Britan Britan Britan Britan Britan Britan Britan Britan Britan Britan Britan Britan Britan Britan Britan Britan Britan Britan Britan Britan Britan Britan Britan Britan Britan Britan Britan Britan Britan Britan Britan Britan Britan Britan Britan Britan Britan Britan Britan Britan Britan Britan Britan Britan Britan Britan Britan Britan Britan Britan Britan Britan Britan Britan Britan Britan Britan Britan Britan Britan Britan Britan Britan Britan Britan Britan Britan Britan Britan Britan Britan Britan Britan Britan Britan Britan Britan Britan Britan Britan Britan Britan Britan Britan Britan Britan Britan Britan Britan Britan Britan Britan Britan Britan Britan Britan Britan Britan Britan Britan Britan Britan Britan Britan Britan Britan Britan Britan Britan Britan Britan Britan Britan Britan Britan Britan Britan Britan Britan Britan Britan Britan Britan Britan Britan Britan Britan Britan Britan Britan Britan Britan Britan Britan Britan Britan Britan Britan Britan Britan Britan Britan Britan Britan Britan Britan Britan Britan Britan Britan Britan Britan Britan Britan Britan Britan Britan Britan Britan Britan Britan Britan Britan Britan Br
しつむりのひひひりしょんには、対対対対対ははは対対対対対対対対対対対対対対対対

a Accounting from February 1, 1908. b Accounting from August 1, 1908. c Accounting from January 1, 1909. d Accounting from September 1, 1908. c Accounting from Oct. 1, 1908. f Accounting from Dec. 1, 1908. g Commission to non-accounting offices, &c. h Salary, &c., entered in Auditor General's Report. i Accounting from June 1, 1908. j Non-accounting from Angust 1, 1908. k Accounting from April 1, 1908. l Including \$1.75 arrears.

APPENDIX C-Continued.

STATEMENT showing the Accounting Offices in operation, &c., in Alberta—Concluded.

	9-10 EDWARD VII., A. 1910
Allow- ance towards Rent, Fuel and Light.	\$\\ \text{c} \text{c} \text{s} \\ \text{c} \\ \text{c} \\ \text{c} \\ \text{c} \\ \text{c} \\ \text{c} \\ \text{c} \\ \text{c} \\ \text{c} \\ \text{c} \\ \text{c} \\ \text{c} \\ \text{c} \\ \text{c} \\ \text{c} \\ \text{c} \\ \text{c} \\ \text{c} \\ \text{c} \\ \text{c} \\ \text{c} \\ \text{c} \\ \text{c} \\ \text{c} \\ \text{c} \\ \text{c} \\ \text{c} \\ \text{c} \\ \text{c} \\ \text{c} \\ \text{c} \\ \text{c} \\ \text{c} \\ \text{c} \\ \text{c} \\ \text{c} \\ \text{c} \\ \text{c} \\ \text{c} \\ \text{c} \\ \text{c} \\ \text{c} \\ \text{c} \\ \text{c} \\ \text{c} \\ \text{c} \\ \text{c} \\ \text{c} \\ \text{c} \\ \text{c} \\ \text{c} \\ \text{c} \\ \text{c} \\ \text{c} \\ \text{c} \\ \text{c} \\ \text{c} \\ \text{c} \\ \text{c} \\ \text{c} \\ \text{c} \\ \text{c} \\ \text{c} \\ \text{c} \\ \text{c} \\ \text{c} \\ \text{c} \\ \text{c} \\ \text{c} \\ \text{c} \\ \text{c} \\ \text{c} \\ \text{c} \\ \text{c} \\ \text{c} \\ \text{c} \\ \text{c} \\ \text{c} \\ \text{c} \\ \text{c} \\ \text{c} \\ \text{c} \\ \text{c} \\ \text{c} \\ \text{c} \\ \text{c} \\ \text{c} \\ \text{c} \\ \text{c} \\ \text{c} \\ \text{c} \\ \text{c} \\ \text{c} \\ \text{c} \\ \text{c} \\ \text{c} \\ \text{c} \\ \text{c} \\ \text{c} \\ \text{c} \\ \text{c} \\ \text{c} \\ \text{c} \\ \text{c} \\ \text{c} \\ \text{c} \\ \text{c} \\ \text{c} \\ \text{c} \\ \text{c} \\ \text{c} \\ \text{c} \\ \text{c} \\ \text{c} \\ \text{c} \\ \text{c} \\ \text{c} \\ \text{c} \\ \text{c} \\ \text{c} \\ \text{c} \\ \text{c} \\ \text{c} \\ \text{c} \\ \text{c} \\ \text{c} \\ \text{c} \\ \text{c} \\ \text{c} \\ \text{c} \\ \text{c} \\ \text{c} \\ \text{c} \\ \text{c} \\ \text{c} \\ \text{c} \\ \text{c} \\ \text{c} \\ \text{c} \\ \text{c} \\ \text{c} \\ \text{c} \\ \text{c} \\ \text{c} \\ \text{c} \\ \text{c} \\ \text{c} \\ \text{c} \\ \text{c} \\ \text{c} \\ \text{c} \\ \text{c} \\ \text{c} \\ \text{c} \\ \text{c} \\ \text{c} \\ \text{c} \\ \text{c} \\ \text{c} \\ \text{c} \\ \text{c} \\ \text{c} \\ \text{c} \\ \text{c} \\ \text{c} \\ \text{c} \\ \text{c} \\ \text{c}
Forward Allow- ance.	8 c c s. 1 c c s. 2 c c s. 2 c c s. 2 c c s. 2 c c s. 2 c c s. 2 c c s. 2 c c s. 2 c c s. 2 c c s. 2 c c s. 2 c c c s. 2 c c c c c c c c c c c c c c c c c c
Salary.	\$ cts.  \$ cts.  20
Compensation paid to Post-masters on P.N. business.	8 cc 25. 22 cd 26 cd 26 cd 27 cd 27 cd 27 cd 27 cd 27 cd 27 cd 27 cd 27 cd 27 cd 27 cd 27 cd 27 cd 27 cd 27 cd 27 cd 27 cd 27 cd 27 cd 27 cd 27 cd 27 cd 27 cd 27 cd 27 cd 27 cd 27 cd 27 cd 27 cd 27 cd 27 cd 27 cd 27 cd 27 cd 27 cd 27 cd 27 cd 27 cd 27 cd 27 cd 27 cd 27 cd 27 cd 27 cd 27 cd 27 cd 27 cd 27 cd 27 cd 27 cd 27 cd 27 cd 27 cd 27 cd 27 cd 27 cd 27 cd 27 cd 27 cd 27 cd 27 cd 27 cd 27 cd 27 cd 27 cd 27 cd 27 cd 27 cd 27 cd 27 cd 27 cd 27 cd 27 cd 27 cd 27 cd 27 cd 27 cd 27 cd 27 cd 27 cd 27 cd 27 cd 27 cd 27 cd 27 cd 27 cd 27 cd 27 cd 27 cd 27 cd 27 cd 27 cd 27 cd 27 cd 27 cd 27 cd 27 cd 27 cd 27 cd 27 cd 27 cd 27 cd 27 cd 27 cd 27 cd 27 cd 27 cd 27 cd 27 cd 27 cd 27 cd 27 cd 27 cd 27 cd 27 cd 27 cd 27 cd 27 cd 27 cd 27 cd 27 cd 27 cd 27 cd 27 cd 27 cd 27 cd 27 cd 27 cd 27 cd 27 cd 27 cd 27 cd 27 cd 27 cd 27 cd 27 cd 27 cd 27 cd 27 cd 27 cd 27 cd 27 cd 27 cd 27 cd 27 cd 27 cd 27 cd 27 cd 27 cd 27 cd 27 cd 27 cd 27 cd 27 cd 27 cd 27 cd 27 cd 27 cd 27 cd 27 cd 27 cd 27 cd 27 cd 27 cd 27 cd 27 cd 27 cd 27 cd 27 cd 27 cd 27 cd 27 cd 27 cd 27 cd 27 cd 27 cd 27 cd 27 cd 27 cd 27 cd 27 cd 27 cd 27 cd 27 cd 27 cd 27 cd 27 cd 27 cd 27 cd 27 cd 27 cd 27 cd 27 cd 27 cd 27 cd 27 cd 27 cd 27 cd 27 cd 27 cd 27 cd 27 cd 27 cd 27 cd 27 cd 27 cd 27 cd 27 cd 27 cd 27 cd 27 cd 27 cd 27 cd 27 cd 27 cd 27 cd 27 cd 27 cd 27 cd 27 cd 27 cd 27 cd 27 cd 27 cd 27 cd 27 cd 27 cd 27 cd 27 cd 27 cd 27 cd 27 cd 27 cd 27 cd 27 cd 27 cd 27 cd 27 cd 27 cd 27 cd 27 cd 27 cd 27 cd 27 cd 27 cd 27 cd 27 cd 27 cd 27 cd 27 cd 27 cd 27 cd 27 cd 27 cd 27 cd 27 cd 27 cd 27 cd 27 cd 27 cd 27 cd 27 cd 27 cd 27 cd 27 cd 27 cd 27 cd 27 cd 27 cd 27 cd 27 cd 27 cd 27 cd 27 cd 27 cd 27 cd 27 cd 27 cd 27 cd 27 cd 27 cd 27 cd 27 cd 27 cd 27 cd 27 cd 27 cd 27 cd 27 cd 27 cd 27 cd 27 cd 27 cd 27 cd 27 cd 27 cd 27 cd 27 cd 27 cd 27 cd 27 cd 27 cd 27 cd 27 cd 27 cd 27 cd 27 cd 27 cd 27 cd 27 cd 27 cd 27 cd 27 cd 27 cd 27 cd 27 cd 27 cd 27 cd 27 cd 27 cd 27 cd 27 cd 27 cd 27 cd 27 cd 27 cd 27 cd 27 cd 27 cd 27 cd 27 cd 27 cd 27 cd 27 cd 27 cd 27 cd 27 cd 27
Compensation paid to Post-masters on S.B. business.	8 cts. 25 94 6 87
Compensation paid to Post-masters on M.O. business.	8 6 5 8 8 8 8 8 8 8 8 8 8 8 8 8 8 8 8 8
Total Amount of Postal Notes paid.	\$ cts.  \$ cts.  \$ cts.  \$ cts.  \$ cts.  \$ cts.  \$ cts.  \$ cts.  \$ cts.  \$ cts.  \$ cts.  \$ cts.  \$ cts.  \$ cts.  \$ cts.  \$ cts.  \$ cts.  \$ cts.  \$ cts.  \$ cts.  \$ cts.  \$ cts.  \$ cts.  \$ cts.  \$ cts.  \$ cts.  \$ cts.  \$ cts.  \$ cts.  \$ cts.  \$ cts.  \$ cts.  \$ cts.  \$ cts.  \$ cts.  \$ cts.  \$ cts.  \$ cts.  \$ cts.  \$ cts.  \$ cts.  \$ cts.  \$ cts.  \$ cts.  \$ cts.  \$ cts.  \$ cts.  \$ cts.  \$ cts.  \$ cts.  \$ cts.  \$ cts.  \$ cts.  \$ cts.  \$ cts.  \$ cts.  \$ cts.  \$ cts.  \$ cts.  \$ cts.  \$ cts.  \$ cts.  \$ cts.  \$ cts.  \$ cts.  \$ cts.  \$ cts.  \$ cts.  \$ cts.  \$ cts.  \$ cts.  \$ cts.  \$ cts.  \$ cts.  \$ cts.  \$ cts.  \$ cts.  \$ cts.  \$ cts.  \$ cts.  \$ cts.  \$ cts.  \$ cts.  \$ cts.  \$ cts.  \$ cts.  \$ cts.  \$ cts.  \$ cts.  \$ cts.  \$ cts.  \$ cts.  \$ cts.  \$ cts.  \$ cts.  \$ cts.  \$ cts.  \$ cts.  \$ cts.  \$ cts.  \$ cts.  \$ cts.  \$ cts.  \$ cts.  \$ cts.  \$ cts.  \$ cts.  \$ cts.  \$ cts.  \$ cts.  \$ cts.  \$ cts.  \$ cts.  \$ cts.  \$ cts.  \$ cts.  \$ cts.  \$ cts.  \$ cts.  \$ cts.  \$ cts.  \$ cts.  \$ cts.  \$ cts.  \$ cts.  \$ cts.  \$ cts.  \$ cts.  \$ cts.  \$ cts.  \$ cts.  \$ cts.  \$ cts.  \$ cts.  \$ cts.  \$ cts.  \$ cts.  \$ cts.  \$ cts.  \$ cts.  \$ cts.  \$ cts.  \$ cts.  \$ cts.  \$ cts.  \$ cts.  \$ cts.  \$ cts.  \$ cts.  \$ cts.  \$ cts.  \$ cts.  \$ cts.  \$ cts.  \$ cts.  \$ cts.  \$ cts.  \$ cts.  \$ cts.  \$ cts.  \$ cts.  \$ cts.  \$ cts.  \$ cts.  \$ cts.  \$ cts.  \$ cts.  \$ cts.  \$ cts.  \$ cts.  \$ cts.  \$ cts.  \$ cts.  \$ cts.  \$ cts.  \$ cts.  \$ cts.  \$ cts.  \$ cts.  \$ cts.  \$ cts.  \$ cts.  \$ cts.  \$ cts.  \$ cts.  \$ cts.  \$ cts.  \$ cts.  \$ cts.  \$ cts.  \$ cts.  \$ cts.  \$ cts.  \$ cts.  \$ cts.  \$ cts.  \$ cts.  \$ cts.  \$ cts.  \$ cts.  \$ cts.  \$ cts.  \$ cts.  \$ cts.  \$ cts.  \$ cts.  \$ cts.  \$ cts.  \$ cts.  \$ cts.  \$ cts.  \$ cts.  \$ cts.  \$ cts.  \$ cts.  \$ cts.  \$ cts.  \$ cts.  \$ cts.  \$ cts.  \$ cts.  \$ cts.  \$ cts.  \$ cts.  \$ cts.  \$ cts.  \$ cts.  \$ cts.  \$ cts.  \$ cts.  \$ cts.  \$ cts.  \$ cts.  \$ cts.  \$ cts.  \$ cts.  \$ cts.  \$ cts.  \$ cts.  \$ cts.  \$ cts.  \$ cts.  \$ cts.  \$ cts.  \$ cts.  \$ cts.  \$ cts.  \$ cts.  \$ cts.  \$ cts.  \$ cts.  \$ cts.  \$ cts.  \$ cts.  \$ cts.  \$ cts.
Total Amount of Money Orders paid.	\$6 65. \$7.79 \$7.79 \$7.79 \$7.79 \$7.79 \$7.79 \$7.79 \$7.79 \$7.79 \$7.79 \$7.79 \$7.79 \$7.79 \$7.79 \$7.79 \$7.79 \$7.79 \$7.79 \$7.79 \$7.79 \$7.79 \$7.79 \$7.79 \$7.79 \$7.79 \$7.79 \$7.79 \$7.79 \$7.79 \$7.79 \$7.79 \$7.79 \$7.79 \$7.79 \$7.79 \$7.79 \$7.79 \$7.79 \$7.79 \$7.79 \$7.79 \$7.79 \$7.79 \$7.79 \$7.79 \$7.79 \$7.79 \$7.79 \$7.79 \$7.79 \$7.79 \$7.79 \$7.79 \$7.79 \$7.79 \$7.79 \$7.79 \$7.79 \$7.79 \$7.79 \$7.79 \$7.79 \$7.79 \$7.79 \$7.79 \$7.79 \$7.79 \$7.79 \$7.79 \$7.79 \$7.79 \$7.79 \$7.79 \$7.79 \$7.79 \$7.79 \$7.79 \$7.79 \$7.79 \$7.79 \$7.79 \$7.79 \$7.79 \$7.79 \$7.79 \$7.79 \$7.79 \$7.79 \$7.79 \$7.79 \$7.79 \$7.79 \$7.79 \$7.79 \$7.79 \$7.79 \$7.79 \$7.79 \$7.79 \$7.79 \$7.79 \$7.79 \$7.79 \$7.79 \$7.79 \$7.79 \$7.79 \$7.79 \$7.79 \$7.79 \$7.79 \$7.79 \$7.79 \$7.79 \$7.79 \$7.79 \$7.79 \$7.79 \$7.79 \$7.79 \$7.79 \$7.79 \$7.79 \$7.79 \$7.79 \$7.79 \$7.79 \$7.79 \$7.79 \$7.79 \$7.79 \$7.79 \$7.79 \$7.79 \$7.79 \$7.79 \$7.79 \$7.79 \$7.79 \$7.79 \$7.79 \$7.79 \$7.79 \$7.79 \$7.79 \$7.79 \$7.79 \$7.79 \$7.79 \$7.79 \$7.79 \$7.79 \$7.79 \$7.79 \$7.79 \$7.79 \$7.79 \$7.79 \$7.79 \$7.79 \$7.79 \$7.79 \$7.79 \$7.79 \$7.79 \$7.79 \$7.79 \$7.79 \$7.79 \$7.70 \$7.70 \$7.70 \$7.70 \$7.70 \$7.70 \$7.70 \$7.70 \$7.70 \$7.70 \$7.70 \$7.70 \$7.70 \$7.70 \$7.70 \$7.70 \$7.70 \$7.70 \$7.70 \$7.70 \$7.70 \$7.70 \$7.70 \$7.70 \$7.70 \$7.70 \$7.70 \$7.70 \$7.70 \$7.70 \$7.70 \$7.70 \$7.70 \$7.70 \$7.70 \$7.70 \$7.70 \$7.70 \$7.70 \$7.70 \$7.70 \$7.70 \$7.70 \$7.70 \$7.70 \$7.70 \$7.70 \$7.70 \$7.70 \$7.70 \$7.70 \$7.70 \$7.70 \$7.70 \$7.70 \$7.70 \$7.70 \$7.70 \$7.70 \$7.70 \$7.70 \$7.70 \$7.70 \$7.70 \$7.70 \$7.70 \$7.70 \$7.70 \$7.70 \$7.70 \$7.70 \$7.70 \$7.70 \$7.70 \$7.70 \$7.70 \$7.70 \$7.70 \$7.70 \$7.70 \$7.70 \$7.70 \$7.70 \$7.70 \$7.70 \$7.70 \$7.70 \$7.70 \$7.70 \$7.70 \$7.70 \$7.70 \$7.70 \$7.70 \$7.70 \$7.70 \$7.70 \$7.70 \$7.70 \$7.70 \$7.70 \$7.70 \$7.70 \$7.70 \$7.70 \$7.70 \$7.70 \$7.70 \$7.70 \$7.70 \$7.70 \$7.70 \$7.70 \$7.70 \$7.70 \$7.70 \$7.70 \$7.70 \$7.70 \$7.70 \$7.70 \$7.70 \$7.70 \$7.70 \$7.70 \$7.70 \$7.70 \$7.70 \$7.70 \$7.70 \$7.70 \$7.70 \$7.70 \$7.70 \$7.70 \$7.70 \$7.70 \$7.70 \$7.70 \$7.70 \$7.70 \$7.70 \$7.70 \$7.70 \$7.70 \$7.70 \$7.70 \$7.70 \$7.70 \$7.70 \$7.70 \$7.70 \$7.70 \$7.70 \$7.70 \$7.70 \$7.70 \$7.70 \$7.70 \$7.70 \$7.70 \$7.70 \$7.70 \$7.70 \$7.70 \$7.70 \$7.70 \$7.70 \$7.70 \$7.70 \$7.70
Number of Money Orders paid.	831 2 4 4 4 4 8 8 8 8 8 8 8 8 8 8 8 8 8 8 8
Total Commission received from Public.	\$ cfs. cfs. cfs. cfs. cfs. cfs. cfs. cfs.
Total Amount of MoneyOrders issued.	\$ cts.  \$ cts.  \$ 24,257 72 65.  \$ 24,257 72 72 65.  \$ 25,257 16.  \$ 25,257 17.  \$ 25,257 17.  \$ 25,257 17.  \$ 25,257 17.  \$ 25,257 17.  \$ 25,257 17.  \$ 25,257 17.  \$ 25,257 17.  \$ 25,257 17.  \$ 25,257 17.  \$ 25,257 17.  \$ 25,257 17.  \$ 25,257 17.  \$ 25,257 17.  \$ 25,257 17.  \$ 25,257 17.  \$ 25,257 17.  \$ 25,257 17.  \$ 25,257 17.  \$ 25,257 17.  \$ 25,257 17.  \$ 25,257 17.  \$ 25,257 17.  \$ 25,257 17.  \$ 25,257 17.  \$ 25,257 17.  \$ 25,257 17.  \$ 25,257 17.  \$ 25,257 17.  \$ 25,257 17.  \$ 25,257 17.  \$ 25,257 17.  \$ 25,257 17.  \$ 25,257 17.  \$ 25,257 17.  \$ 25,257 17.  \$ 25,257 17.  \$ 25,257 17.  \$ 25,257 17.  \$ 25,257 17.  \$ 25,257 17.  \$ 25,257 17.  \$ 25,257 17.  \$ 25,257 17.  \$ 25,257 17.  \$ 25,257 17.  \$ 25,257 17.  \$ 25,257 17.  \$ 25,257 17.  \$ 25,257 17.  \$ 25,257 17.  \$ 25,257 17.  \$ 25,257 17.  \$ 25,257 17.  \$ 25,257 17.  \$ 25,257 17.  \$ 25,257 17.  \$ 25,257 17.  \$ 25,257 17.  \$ 25,257 17.  \$ 25,257 17.  \$ 25,257 17.  \$ 25,257 17.  \$ 25,257 17.  \$ 25,257 17.  \$ 25,257 17.  \$ 25,257 17.  \$ 25,257 17.  \$ 25,257 17.  \$ 25,257 17.  \$ 25,257 17.  \$ 25,257 17.  \$ 25,257 17.  \$ 25,257 17.  \$ 25,257 17.  \$ 25,257 17.  \$ 25,257 17.  \$ 25,257 17.  \$ 25,257 17.  \$ 25,257 17.  \$ 25,257 17.  \$ 25,257 17.  \$ 25,257 17.  \$ 25,257 17.  \$ 25,257 17.  \$ 25,257 17.  \$ 25,257 17.  \$ 25,257 17.  \$ 25,257 17.  \$ 25,257 17.  \$ 25,257 17.  \$ 25,257 17.  \$ 25,257 17.  \$ 25,257 17.  \$ 25,257 17.  \$ 25,257 17.  \$ 25,257 17.  \$ 25,257 17.  \$ 25,257 17.  \$ 25,257 17.  \$ 25,257 17.  \$ 25,257 17.  \$ 25,257 17.  \$ 25,257 17.  \$ 25,257 17.  \$ 25,257 17.  \$ 25,257 17.  \$ 25,257 17.  \$ 25,257 17.  \$ 25,257 17.  \$ 25,257 17.  \$ 25,257 17.  \$ 25,257 17.  \$ 25,257 17.  \$ 25,257 17.  \$ 25,257 17.  \$ 25,257 17.  \$ 25,257 17.  \$ 25,257 17.  \$ 25,257 17.  \$ 25,257 17.  \$ 25,257 17.  \$ 25,257 17.  \$ 25,257 17.  \$ 25,257 17.  \$ 25,257 17.  \$ 25,257 17.  \$ 25,257 17.  \$ 25,257 17.  \$ 25,257 17.  \$ 25,257 17.  \$ 25,257 17.  \$ 25,257 17.  \$ 25,257 17.  \$ 25,257 17.  \$ 25,257 17.  \$ 25,257 17.  \$ 25,257 17.  \$ 25,257 17.  \$ 25,257 17.  \$ 25,257 17.  \$ 25,
Number of Money Orders issued.	2.90.2 1.36.4.6.6.7.1.1.2.2.2.2.2.2.2.2.2.2.2.2.2.2.2.2.2
Gross Postal Revenue.	8 68.2 1, 29.9 1, 04.0 6.0 1,
Name of Office,	Magrath.  Mannville.  Markerville.  d'Mayvrille.  d'Mayvrille.  Midnapore.  Midnaville.  Millatville.  Morinville.  Morinville.  Morinville.  Morinville.  Morinville.  Aparao.  Namao.  Nantom  New Norway  Olds.  Parken.  Penhold.  Penhold.  Princher Station.  Princher Creek.  d'Pincher Station.  Princher Station.  Princher Station.  Princher Station.  Princher Station.  Princher Station.  Ranturly.

SESSIONAL PAPER No. 24	
\$\$\$\$\$\$\$\$\$\$\$\$\$\$\$\$\$\$\$\$\$\$\$	:   5
85 45 9 15 15 15 15 15 15 15 15 15 15 15 15 15	13,336
8:800000:800000000000000000000000000000	
01 112 212 212 213 21 22 21 22 21 22 22 22 22 22 22 22 22	5,185
	1 25
2, 128 9 9 1 1 1 1 1 1 1 1 1 1 1 1 1 1 1 1 1	88,937
######################################	67.9
\$14 HW 4 F- :	2,276
	1: .   72
	47.1.7
	: : 4
: 25683388944459893939 : 26683388944459899	: :   3
8212821	
	8,090
· 888888888888888888888888888888888888	: : : : : : : : : : : : : : : : : : : :
25.50 25.50 25.50 25.50 25.50 25.50 25.50 25.50 25.50 25.50 25.50 25.50 25.50 25.50 25.50 25.50 25.50 25.50 25.50 25.50 25.50 25.50 25.50 25.50 25.50 25.50 25.50 25.50 25.50 25.50 25.50 25.50 25.50 25.50 25.50 25.50 25.50 25.50 25.50 25.50 25.50 25.50 25.50 25.50 25.50 25.50 25.50 25.50 25.50 25.50 25.50 25.50 25.50 25.50 25.50 25.50 25.50 25.50 25.50 25.50 25.50 25.50 25.50 25.50 25.50 25.50 25.50 25.50 25.50 25.50 25.50 25.50 25.50 25.50 25.50 25.50 25.50 25.50 25.50 25.50 25.50 25.50 25.50 25.50 25.50 25.50 25.50 25.50 25.50 25.50 25.50 25.50 25.50 25.50 25.50 25.50 25.50 25.50 25.50 25.50 25.50 25.50 25.50 25.50 25.50 25.50 25.50 25.50 25.50 25.50 25.50 25.50 25.50 25.50 25.50 25.50 25.50 25.50 25.50 25.50 25.50 25.50 25.50 25.50 25.50 25.50 25.50 25.50 25.50 25.50 25.50 25.50 25.50 25.50 25.50 25.50 25.50 25.50 25.50 25.50 25.50 25.50 25.50 25.50 25.50 25.50 25.50 25.50 25.50 25.50 25.50 25.50 25.50 25.50 25.50 25.50 25.50 25.50 25.50 25.50 25.50 25.50 25.50 25.50 25.50 25.50 25.50 25.50 25.50 25.50 25.50 25.50 25.50 25.50 25.50 25.50 25.50 25.50 25.50 25.50 25.50 25.50 25.50 25.50 25.50 25.50 25.50 25.50 25.50 25.50 25.50 25.50 25.50 25.50 25.50 25.50 25.50 25.50 25.50 25.50 25.50 25.50 25.50 25.50 25.50 25.50 25.50 25.50 25.50 25.50 25.50 25.50 25.50 25.50 25.50 25.50 25.50 25.50 25.50 25.50 25.50 25.50 25.50 25.50 25.50 25.50 25.50 25.50 25.50 25.50 25.50 25.50 25.50 25.50 25.50 25.50 25.50 25.50 25.50 25.50 25.50 25.50 25.50 25.50 25.50 25.50 25.50 25.50 25.50 25.50 25.50 25.50 25.50 25.50 25.50 25.50 25.50 25.50 25.50 25.50 25.50 25.50 25.50 25.50 25.50 25.50 25.50 25.50 25.50 25.50 25.50 25.50 25.50 25.50 25.50 25.50 25.50 25.50 25.50 25.50 25.50 25.50 25.50 25.50 25.50 25.50 25.50 25.50 25.50 25.50 25.50 25.50 25.50 25.50 25.50 25.50 25.50 25.50 25.50 25.50 25.50 25.50 25.50 25.50 25.50 25.50 25.50 25.50 25.50 25.50 25.50 25.50 25.50 25.50 25.50 25.50 25.50 25.50 25.50 25.50 25.50 25.50 25.50 25.50 25.50 25.50 25.50 25.50 25.50 25.50 25.50 25.50 25.50 25.50 25.50 25.50 25.50 25.50 25.50 25.50 25.50	244
L 00 00 LL 4	39 191,244 93
2726494867948797948797979	
9,997 11,194 11,194 13,937 2,853 3,90 14,476 3,40 13,40 11,027 11,027 11,027 11,027 11,027 12,03 13,730 22,706 23,730 22,706 3,83 3,83 3,83 3,83 3,83 3,83 3,83 3,8	1,718,574
Q 1 1	718,
	- i - i - i
\$\frac{1}{8}\frac{1}{12}\frac{1}{12}\frac{1}{12}\frac{1}{12}\frac{1}{12}\frac{1}{12}\frac{1}{12}\frac{1}{12}\frac{1}{12}\frac{1}{12}\frac{1}{12}\frac{1}{12}\frac{1}{12}\frac{1}{12}\frac{1}{12}\frac{1}{12}\frac{1}{12}\frac{1}{12}\frac{1}{12}\frac{1}{12}\frac{1}{12}\frac{1}{12}\frac{1}{12}\frac{1}{12}\frac{1}{12}\frac{1}{12}\frac{1}{12}\frac{1}{12}\frac{1}{12}\frac{1}{12}\frac{1}{12}\frac{1}{12}\frac{1}{12}\frac{1}{12}\frac{1}{12}\frac{1}{12}\frac{1}{12}\frac{1}{12}\frac{1}{12}\frac{1}{12}\frac{1}{12}\frac{1}{12}\frac{1}{12}\frac{1}{12}\frac{1}{12}\frac{1}{12}\frac{1}{12}\frac{1}{12}\frac{1}{12}\frac{1}{12}\frac{1}{12}\frac{1}{12}\frac{1}{12}\frac{1}{12}\frac{1}{12}\frac{1}{12}\frac{1}{12}\frac{1}{12}\frac{1}{12}\frac{1}{12}\frac{1}{12}\frac{1}{12}\frac{1}{12}\frac{1}{12}\frac{1}{12}\frac{1}{12}\frac{1}{12}\frac{1}{12}\frac{1}{12}\frac{1}{12}\frac{1}{12}\frac{1}{12}\frac{1}{12}\frac{1}{12}\frac{1}{12}\frac{1}{12}\frac{1}{12}\frac{1}{12}\frac{1}{12}\frac{1}{12}\frac{1}{12}\frac{1}{12}\frac{1}{12}\frac{1}{12}\frac{1}{12}\frac{1}{12}\frac{1}{12}\frac{1}{12}\frac{1}{12}\frac{1}{12}\frac{1}{12}\frac{1}{12}\frac{1}{12}\frac{1}{12}\frac{1}{12}\frac{1}{12}\frac{1}{12}\frac{1}{12}\frac{1}{12}\frac{1}{12}\frac{1}{12}\frac{1}{12}\frac{1}{12}\frac{1}{12}\frac{1}{12}\frac{1}{12}\frac{1}{12}\frac{1}{12}\frac{1}{12}\frac{1}{12}\frac{1}{12}\frac{1}{12}\frac{1}{12}\frac{1}{12}\frac{1}{12}\frac{1}{12}\frac{1}{12}\frac{1}{12}\frac{1}{12}\frac{1}{12}\frac{1}{12}\frac{1}{12}\frac{1}{12}\frac{1}{12}\frac{1}{12}\frac{1}{12}\frac{1}{12}\frac{1}{12}\frac{1}{12}\frac{1}{12}\frac{1}{12}\frac{1}{12}\frac{1}{12}\frac{1}{12}\frac{1}{12}\frac{1}{12}\frac{1}{12}\frac{1}{12}\frac{1}{12}\frac{1}{12}\frac{1}{12}\frac{1}{12}\frac{1}{12}\frac{1}{12}\frac{1}{12}\frac{1}{12}\frac{1}{12}\frac{1}{12}\frac{1}{12}\frac{1}{12}\frac{1}{12}\frac{1}{12}\frac{1}{12}\frac{1}{12}\frac{1}{12}\frac{1}{12}\frac{1}{12}\frac{1}{12}\frac{1}{12}\frac{1}{12}\frac{1}{12}\frac{1}{12}\frac{1}{12}\frac{1}{12}\frac{1}{12}\frac{1}{12}\frac{1}{12}\frac{1}{12}\frac{1}{12}	:   :   :   :
<del>,</del> <del>,</del> <del>,</del> <del>,</del> <del>,</del> <del>,</del> <del>,</del> <del>,</del> <del>,</del> <del>,</del>	80,733
: 8688888318866888188938	: : : : : : : : : : : : : : : : : : : :
35.5 2 2 2 2 2 2 2 2 2 2 2 2 2 2 2 2 2 2	
	22,371
	200
	638
27,264 3,089 3,089 13,087 11,05 11,05 11,05 11,05 11,05 11,05 11,05 11,05 11,05 11,05 11,05 11,05 11,05 11,05 11,05 11,05 11,05 11,05 11,05 11,05 11,05 11,05 11,05 11,05 11,05 11,05 11,05 11,05 11,05 11,05 11,05 11,05 11,05 11,05 11,05 11,05 11,05 11,05 11,05 11,05 11,05 11,05 11,05 11,05 11,05 11,05 11,05 11,05 11,05 11,05 11,05 11,05 11,05 11,05 11,05 11,05 11,05 11,05 11,05 11,05 11,05 11,05 11,05 11,05 11,05 11,05 11,05 11,05 11,05 11,05 11,05 11,05 11,05 11,05 11,05 11,05 11,05 11,05 11,05 11,05 11,05 11,05 11,05 11,05 11,05 11,05 11,05 11,05 11,05 11,05 11,05 11,05 11,05 11,05 11,05 11,05 11,05 11,05 11,05 11,05 11,05 11,05 11,05 11,05 11,05 11,05 11,05 11,05 11,05 11,05 11,05 11,05 11,05 11,05 11,05 11,05 11,05 11,05 11,05 11,05 11,05 11,05 11,05 11,05 11,05 11,05 11,05 11,05 11,05 11,05 11,05 11,05 11,05 11,05 11,05 11,05 11,05 11,05 11,05 11,05 11,05 11,05 11,05 11,05 11,05 11,05 11,05 11,05 11,05 11,05 11,05 11,05 11,05 11,05 11,05 11,05 11,05 11,05 11,05 11,05 11,05 11,05 11,05 11,05 11,05 11,05 11,05 11,05 11,05 11,05 11,05 11,05 11,05 11,05 11,05 11,05 11,05 11,05 11,05 11,05 11,05 11,05 11,05 11,05 11,05 11,05 11,05 11,05 11,05 11,05 11,05 11,05 11,05 11,05 11,05 11,05 11,05 11,05 11,05 11,05 11,05 11,05 11,05 11,05 11,05 11,05 11,05 11,05 11,05 11,05 11,05 11,05 11,05 11,05 11,05 11,05 11,05 11,05 11,05 11,05 11,05 11,05 11,05 11,05 11,05 11,05 11,05 11,05 11,05 11,05 11,05 11,05 11,05 11,05 11,05 11,05 11,05 11,05 11,05 11,05 11,05 11,05 11,05 11,05 11,05 11,05 11,05 11,05 11,05 11,05 11,05 11,05 11,05 11,05 11,05 11,05 11,05 11,05 11,05 11,05 11,05 11,05 11,05 11,05 11,05 11,05 11,05 11,05 11,05 11,05 11,05 11,05 11,05 11,05 11,05 11,05 11,05 11,05 11,05 11,05 11,05 11,05 11,05 11,05 11,05 11,05 11,05 11,05 11,05 11,05 11,05 11,05 11,05 11,05 11,05 11,05 11,05 11,05 11,05 11,05 11,05 11,05 11,05 11,05 11,05 11,05 11,05 11,05 11,05 11,05 11,05 11,05 11,05 11,05 11,05 11,05 11,05 11,05 11,05 11,05 11,05 11,05 11,05 11,05 11,05 11,05 11,05 11,05 11,05 11,05 11,05 11,05 11,05 11,05 11,05 11,05 11,0	53,6
	3,453,
313550018735563374403	1 : 8
2 133 2 14 1 1 1 1 1 1 1 1 1 1 1 1 1 1 1 1 1 1	235,790
:	
1,612 ±28 66 238 66 238 66 4,517 30 433 86 1,180 80 1,180 80 1,180 80 1,180 80 3,492 96 3,492 96 3,506 72 1,506 99 1,506 99	366 90
1,612 938 1,668 1,668 1,180 1,180 1,180 1,180 1,180 1,180 1,180 1,180 1,180 1,180 1,180 1,180 1,180 1,180 1,180 1,180 1,180 1,180 1,180 1,180 1,180 1,180 1,180 1,180 1,180 1,180 1,180 1,180 1,180 1,180 1,180 1,180 1,180 1,180 1,180 1,180 1,180 1,180 1,180 1,180 1,180 1,180 1,180 1,180 1,180 1,180 1,180 1,180 1,180 1,180 1,180 1,180 1,180 1,180 1,180 1,180 1,180 1,180 1,180 1,180 1,180 1,180 1,180 1,180 1,180 1,180 1,180 1,180 1,180 1,180 1,180 1,180 1,180 1,180 1,180 1,180 1,180 1,180 1,180 1,180 1,180 1,180 1,180 1,180 1,180 1,180 1,180 1,180 1,180 1,180 1,180 1,180 1,180 1,180 1,180 1,180 1,180 1,180 1,180 1,180 1,180 1,180 1,180 1,180 1,180 1,180 1,180 1,180 1,180 1,180 1,180 1,180 1,180 1,180 1,180 1,180 1,180 1,180 1,180 1,180 1,180 1,180 1,180 1,180 1,180 1,180 1,180 1,180 1,180 1,180 1,180 1,180 1,180 1,180 1,180 1,180 1,180 1,180 1,180 1,180 1,180 1,180 1,180 1,180 1,180 1,180 1,180 1,180 1,180 1,180 1,180 1,180 1,180 1,180 1,180 1,180 1,180 1,180 1,180 1,180 1,180 1,180 1,180 1,180 1,180 1,180 1,180 1,180 1,180 1,180 1,180 1,180 1,180 1,180 1,180 1,180 1,180 1,180 1,180 1,180 1,180 1,180 1,180 1,180 1,180 1,180 1,180 1,180 1,180 1,180 1,180 1,180 1,180 1,180 1,180 1,180 1,180 1,180 1,180 1,180 1,180 1,180 1,180 1,180 1,180 1,180 1,180 1,180 1,180 1,180 1,180 1,180 1,180 1,180 1,180 1,180 1,180 1,180 1,180 1,180 1,180 1,180 1,180 1,180 1,180 1,180 1,180 1,180 1,180 1,180 1,180 1,180 1,180 1,180 1,180 1,180 1,180 1,180 1,180 1,180 1,180 1,180 1,180 1,180 1,180 1,180 1,180 1,180 1,180 1,180 1,180 1,180 1,180 1,180 1,180 1,180 1,180 1,180 1,180 1,180 1,180 1,180 1,180 1,180 1,180 1,180 1,180 1,180 1,180 1,180 1,180 1,180 1,180 1,180 1,180 1,180 1,180 1,180 1,180 1,180 1,180 1,180 1,180 1,180 1,180 1,180 1,180 1,180 1,180 1,180 1,180 1,180 1,180 1,180 1,180 1,180 1,180 1,180 1,180 1,180 1,180 1,180 1,180 1,180 1,180 1,180 1,180 1,180 1,180 1,180 1,180 1,180 1,180 1,180 1,180 1,180 1,180 1,180 1,180 1,180 1,180 1,180 1,180 1,180 1,180 1,180 1,180 1,180 1,180 1,180 1,180 1,180 1,180 1,180 1,180 1,180 1,180 1,	38.
1 14 11 1	939
ing Post	LESS—Value of postage stamps affixed to postal notes
	boat to 1
	of ed
out.	ule vfffix
Land Land Land Land Land Land Land Land	Val ps g tes tals
Sedgewick. Spring Lake. Spring Lake. Stavely Stariling String Strathcom. d'Urathmore. q Strome. d'Strome. d'Strome. d'Strome. d'Trochel i'Trochel i'Trochel v'Valley Gity Vegreville. Vermilion Walsh Myalsh Myalsh Washwin j'Wahnwright Weanskwin j'Wahnwright Weanskwin j'Wannyright Weanskwin j'Wannyright	ess—Value of postage stamps affixed to post al notes
NWW Veg all Tan Strong No.	LES

a Accounting from June 1, 1908. b Accounting from April 1, 1908. cAccounting from December 1, 1908. d Accounting from January 1, 1909. e Accounting from July 1, 1908. f Accounting from March 1, 1909. g Accounting from Feb. 1, 1909. h Accounting from Aug. 1, 1908. i Accounting from Nov. 1, 1908.

9-10 EDWARD VII., A. 1910

### APPENDIX C-Continued.

## PROVINCE OF BRITISH COLUMBIA.

and paid, and the amount of Commission thereon; the value of Postal Notes paid; and the Compensation, Salary and Allowances paid to the Postmaster at each Office respectively, during the year ended March 31, 1909. STATEMENT showing the Accounting Offices in operation, the Gross Postal Revenue, the number and amount of Money Orders issued

										9	1-1	0	ΕI	ΟV	٧A	RI	י כ	۷I	١.,	Α	. 1	1910
Allow ance towards Rent, Fuel and Light.	\$ cts.	94 00																				125 (*) 281 00
Forward Allow-	e cts.	62 00		8 00		90 9	20 00					:	:	:			:		· · · · · · · · · · · · · · · · · · ·	:		00 911
Salary.	\$ cts.	369 50	-		_					_	_			-	_	-	-	-	_	_	_	
Compensation paid to Post-masters on P. N. business.	& cts.	3 86 - 8	-			— ∞	18	9	26	4	-	_	<b>—</b> с	N			1					36 21
Compensation paid to Post-masters on S. B.	\$ cts.	4 34	3 60	- 12			25	00	6 4		22		22	:		5 11			:	:		2 843
Compensation paid to Post-masters on M. O. business.	\$ cts.	79 49				13 38																76 99 74 03
Total Amount of Postal Notes paid.	\$ cts.	355 19 27 00	_		_		-						-		-		-	_	-		_	
Total Amount of Money Orders paid.	\$ cts.	7,734 80																				
Number of Money Orders paid.		369	186	304	10.0	8 S	567	338	825	14	123	15	127	7.5	9	16	88	10	88	97	95.	879
Total Commission received from Public.	\$ cts.	37 34																				
Total Amount of Money Orders issued.	e cts.	33,937 42 7.193 42																				
Number of Money Orders issued.		1,895	1,486	419	t-1	320 224	2,641	2,218	1,729	260	539	859	906	910	525	470	427	103	921	610	102	1,857
Gross Postal Revenue.	& cts.	1,331 89		181 97 981 09		342 24		1,886 52					577 90									4,278 83
Name of Office.		Abbottsford	Agassiz	Ainsworth	a Aldergrove	Alert Bay	Armstrong	Arrowhead	Asheroft	Bamfield	Barkerville	Barnet	Beaumont	Benndary Falls	b Brackendale	Britannia Beach	Camborne.	c Campbell River	Cascade	Castlegar	Central Fark	Chilliwack

SESSIONAL PAPER No. 24	
888888888888888888888888888888888888888	
	9.14
R : 28 : : : : 8 : 8 : : : : : : : : : :	
8	
	2888
1157 1157 1157 1157 1157 1157 1157 1157 1157 1157 1157 1157 1157 1157 1157 1157 1157 1157 1157 1157 1157 1157 1157 1157 1157 1157 1157 1157 1157 1157 1157 1157 1157 1157 1157 1157 1157 1157 1157 1157 1157 1157 1157 1157 1157 1157 1157 1157 1157 1157 1157 1157 1157 1157 1157 1157 1157 1157 1157 1157 1157 1157 1157 1157 1157 1157 1157 1157 1157 1157 1157 1157 1157 1157 1157 1157 1157 1157 1157 1157 1157 1157 1157 1157 1157 1157 1157 1157 1157 1157 1157 1157 1157 1157 1157 1157 1157 1157 1157 1157 1157 1157 1157 1157 1157 1157 1157 1157 1157 1157 1157 1157 1157 1157 1157 1157 1157 1157 1157 1157 1157 1157 1157 1157 1157 1157 1157 1157 1157 1157 1157 1157 1157 1157 1157 1157 1157 1157 1157 1157 1157 1157 1157 1157 1157 1157 1157 1157 1157 1157 1157 1157 1157 1157 1157 1157 1157 1157 1157 1157 1157 1157 1157 1157 1157 1157 1157 1157 1157 1157 1157 1157 1157 1157 1157 1157 1157 1157 1157 1157 1157 1157 1157 1157 1157 1157 1157 1157 1157 1157 1157 1157 1157 1157 1157 1157 1157 1157 1157 1157 1157 1157 1157 1157 1157 1157 1157 1157 1157 1157 1157 1157 1157 1157 1157 1157 1157 1157 1157 1157 1157 1157 1157 1157 1157 1157 1157 1157 1157 1157 1157 1157 1157 1157 1157 1157 1157 1157 1157 1157 1157 1157 1157 1157 1157 1157 1157 1157 1157 1157 1157 1157 1157 1157 1157 1157 1157 1157 1157 1157 1157 1157 1157 1157 1157 1157 1157 1157 1157 1157 1157 1157 1157 1157 1157 1157 1157 1157 1157 1157 1157 1157 1157 1157 1157 1157 1157 1157 1157 1157 1157 1157 1157 1157 1157 1157 1157 1157 1157 1157 1157 1157 1157 1157 1157 1157 1157 1157 1157 1157 1157 1157 1157 1157 1157 1157 1157 1157 1157 1157 1157 1157 1157 1157 1157 1157 1157 1157 1157 1157 1157 1157 1157 1157 1157 1157 1157 1157 1157 1157 1157	
हाँ ने हाँ नेनेने 	
2995-2513888888889891351: 848888898884135451868888888888888888888888888888888888	2 7 2 7 3 7 3 7 3 7 3 7 3 7 3 7 3 7 3 7
28. 1. 1. 1. 1. 1. 1. 1. 1. 1. 1. 1. 1. 1.	
2 1 2 1 2 1 2 1 2 2 2 2 2 2 2 2 2 2 2 2	
24883428483286446644664868266 88886834888834888488888	
222448244926475156446   817788624475244488945889600000000000000000000000000000000000	12008
84888888888888888888888888888888888888	0-110
25	
1 1 1 1 1 1 1 1 1 1 1 1 1 1 1 1 1 1 1	
\$12810\$000000000000000000000000000000000	
4.00 4.00 4.00 4.00 4.00 4.00 4.00 4.00 4.00 4.00 4.00 4.00 4.00 4.00 4.00 4.00 4.00 4.00 4.00 4.00 4.00 4.00 4.00 4.00 4.00 4.00 4.00 4.00 4.00 4.00 4.00 4.00 4.00 4.00 4.00 4.00 4.00 4.00 4.00 4.00 4.00 4.00 4.00 4.00 4.00 4.00 4.00 4.00 4.00 4.00 4.00 4.00 4.00 4.00 4.00 4.00 4.00 4.00 4.00 4.00 4.00 4.00 4.00 4.00 4.00 4.00 4.00 4.00 4.00 4.00 4.00 4.00 4.00 4.00 4.00 4.00 4.00 4.00 4.00 4.00 4.00 4.00 4.00 4.00 4.00 4.00 4.00 4.00 4.00 4.00 4.00 4.00 4.00 4.00 4.00 4.00 4.00 4.00 4.00 4.00 4.00 4.00 4.00 4.00 4.00 4.00 4.00 4.00 4.00 4.00 4.00 4.00 4.00 4.00 4.00 4.00 4.00 4.00 4.00 4.00 4.00 4.00 4.00 4.00 4.00 4.00 4.00 4.00 4.00 4.00 4.00 4.00 4.00 4.00 4.00 4.00 4.00 4.00 4.00 4.00 4.00 4.00 4.00 4.00 4.00 4.00 4.00 4.00 4.00 4.00 4.00 4.00 4.00 4.00 4.00 4.00 4.00 4.00 4.00 4.00 4.00 4.00 4.00 4.00 4.00 4.00 4.00 4.00 4.00 4.00 4.00 4.00 4.00 4.00 4.00 4.00 4.00 4.00 4.00 4.00 4.00 4.00 4.00 4.00 4.00 4.00 4.00 4.00 4.00 4.00 4.00 4.00 4.00 4.00 4.00 4.00 4.00 4.00 4.00 4.00 4.00 4.00 4.00 4.00 4.00 4.00 4.00 4.00 4.00 4.00 4.00 4.00 4.00 4.00 4.00 4.00 4.00 4.00 4.00 4.00 4.00 4.00 4.00 4.00 4.00 4.00 4.00 4.00 4.00 4.00 4.00 4.00 4.00 4.00 4.00 4.00 4.00 4.00 4.00 4.00 4.00 4.00 4.00 4.00 4.00 4.00 4.00 4.00 4.00 4.00 4.00 4.00 4.00 4.00 4.00 4.00 4.00 4.00 4.00 4.00 4.00 4.00 4.00 4.00 4.00 4.00 4.00 4.00 4.00 4.00 4.00 4.00 4.00 4.00 4.00 4.00 4.00 4.00 4.00 4.00 4.00 4.00 4.00 4.00 4.00 4.00 4.00 4.00 4.00 4.00 4.00 4.00 4.00 4.00 4.00 4.00 4.00 4.00 4.00 4.00 4.00 4.00 4.00 4.00 4.00 4.00 4.00 4.00 4.00 4.00 4.00 4.00 4.00 4.00 4.00 4.00 4.00 4.00 4.00 4.00 4.00 4.00 4.00 4.00 4.00 4.00 4.00 4.00 4.00 4.00 4.00 4.00 4.00 4.00 4.00 4.00 4.00 4.00 4.00 4.00 4.00	1,18 1,18
T	
1. 1. 1. 1. 1. 1. 1. 1. 1. 1. 1. 1. 1. 1	1975 1975 1975 1975 1975 1975 1975 1975
್ ೆ ್	٥
277558888888888888888888888888888888888	
4588894	38 10 38 10 10
7 8 8 7 8 7 8 7 8 7 8 7 8 7 8 7 8 8 7 8 8 8 8 8 8 8 8 8 8 8 8 8 8 8 8 8 8 8 8	2078
4.4.4.4.4.4.4.4.4.4.4.4.4.4.4.4.4.4.4.	018 182 513
<u>ాలలైని డి.బై.వై. చై.వై.వై.వై.వై.వై.వై.వై.వై.వై.వై.వై.వై.వై</u>	र्क्षेत्र में
WIGHTON TO THE TOTAL TO THE TOTAL TOTAL TOTAL TOTAL TOTAL TOTAL TOTAL TOTAL TOTAL TOTAL TOTAL TOTAL TOTAL TOTAL TOTAL TOTAL TOTAL TOTAL TOTAL TOTAL TOTAL TOTAL TOTAL TOTAL TOTAL TOTAL TOTAL TOTAL TOTAL TOTAL TOTAL TOTAL TOTAL TOTAL TOTAL TOTAL TOTAL TOTAL TOTAL TOTAL TOTAL TOTAL TOTAL TOTAL TOTAL TOTAL TOTAL TOTAL TOTAL TOTAL TOTAL TOTAL TOTAL TOTAL TOTAL TOTAL TOTAL TOTAL TOTAL TOTAL TOTAL TOTAL TOTAL TOTAL TOTAL TOTAL TOTAL TOTAL TOTAL TOTAL TOTAL TOTAL TOTAL TOTAL TOTAL TOTAL TOTAL TOTAL TOTAL TOTAL TOTAL TOTAL TOTAL TOTAL TOTAL TOTAL TOTAL TOTAL TOTAL TOTAL TOTAL TOTAL TOTAL TOTAL TOTAL TOTAL TOTAL TOTAL TOTAL TOTAL TOTAL TOTAL TOTAL TOTAL TOTAL TOTAL TOTAL TOTAL TOTAL TOTAL TOTAL TOTAL TOTAL TOTAL TOTAL TOTAL TOTAL TOTAL TOTAL TOTAL TOTAL TOTAL TOTAL TOTAL TOTAL TOTAL TOTAL TOTAL TOTAL TOTAL TOTAL TOTAL TOTAL TOTAL TOTAL TOTAL TOTAL TOTAL TOTAL TOTAL TOTAL TOTAL TOTAL TOTAL TOTAL TOTAL TOTAL TOTAL TOTAL TOTAL TOTAL TOTAL TOTAL TOTAL TOTAL TOTAL TOTAL TOTAL TOTAL TOTAL TOTAL TOTAL TOTAL TOTAL TOTAL TOTAL TOTAL TOTAL TOTAL TOTAL TOTAL TOTAL TOTAL TOTAL TOTAL TOTAL TOTAL TOTAL TOTAL TOTAL TOTAL TOTAL TOTAL TOTAL TOTAL TOTAL TOTAL TOTAL TOTAL TOTAL TOTAL TOTAL TOTAL TOTAL TOTAL TOTAL TOTAL TOTAL TOTAL TOTAL TOTAL TOTAL TOTAL TOTAL TOTAL TOTAL TOTAL TOTAL TOTAL TOTAL TOTAL TOTAL TOTAL TOTAL TOTAL TOTAL TOTAL TOTAL TOTAL TOTAL TOTAL TOTAL TOTAL TOTAL TOTAL TOTAL TOTAL TOTAL TOTAL TOTAL TOTAL TOTAL TOTAL TOTAL TOTAL TOTAL TOTAL TOTAL TOTAL TOTAL TOTAL TOTAL TOTAL TOTAL TOTAL TOTAL TOTAL TOTAL TOTAL TOTAL TOTAL TOTAL TOTAL TOTAL TOTAL TOTAL TOTAL TOTAL TOTAL TOTAL TOTAL TOTAL TOTAL TOTAL TOTAL TOTAL TOTAL TOTAL TOTAL TOTAL TOTAL TOTAL TOTAL TOTAL TOTAL TOTAL TOTAL TOTAL TOTAL TOTAL TOTAL TOTAL TOTAL TOTAL TOTAL TOTAL TOTAL TOTAL TOTAL TOTAL TOTAL TOTAL TOTAL TOTAL TOTAL TOTAL TOTAL TOTAL TOTAL TOTAL TOTAL TOTAL TOTAL TOTAL TOTAL TOTAL TOTAL TOTAL TOTAL TOTAL TOTAL TOTAL TOTAL TOTAL TOTAL TOTAL TOTAL TOTAL TOTAL TOTAL TOTAL TOTAL TOTAL TOTAL TOTAL TOTAL TOTAL TOTAL TOTAL TOTAL TOTAL TOTAL TOTAL TOTAL TOTAL TOTAL TO	2001-01
5.50	1,645
	~
286 88 25 26 88 25 26 88 25 26 88 25 26 88 26 26 88 26 26 88 26 26 88 26 26 88 26 26 88 26 26 88 26 26 88 26 26 88 26 26 26 26 26 26 26 26 26 26 26 26 26	1,148 00 137 1- 1,247 80 1,247 80
10 110 110 110 110 110 110 110 110 110	1,148
	<u>.</u>
ings.	
of to other than the control of the control of the control of the control of the control of the control of the control of the control of the control of the control of the control of the control of the control of the control of the control of the control of the control of the control of the control of the control of the control of the control of the control of the control of the control of the control of the control of the control of the control of the control of the control of the control of the control of the control of the control of the control of the control of the control of the control of the control of the control of the control of the control of the control of the control of the control of the control of the control of the control of the control of the control of the control of the control of the control of the control of the control of the control of the control of the control of the control of the control of the control of the control of the control of the control of the control of the control of the control of the control of the control of the control of the control of the control of the control of the control of the control of the control of the control of the control of the control of the control of the control of the control of the control of the control of the control of the control of the control of the control of the control of the control of the control of the control of the control of the control of the control of the control of the control of the control of the control of the control of the control of the control of the control of the control of the control of the control of the control of the control of the control of the control of the control of the control of the control of the control of the control of the control of the control of the control of the control of the control of the control of the control of the control of the control of the control of the control of the control of the control of the control of the control of the control of the control of the control of the control of the	ay
Clayburn. Clayoquot Clovedale. Coloredale. Coloundia. Colonubia. Coloredale Hill Coloredale Courtenay Comics Corried Courtenay Corried Corried Courtenay Corried Courtenay Corried Courtenay Corried Courtenay Corried Courtenay Corried Corrieda Corrieda Corrieda Corrieda Corrieda Corrieda Corrieda Corrieda Corrieda Corrieda Corrieda Corrieda Corrieda Corrieda Corrieda Corrieda Corrieda Corrieda Corrieda Corrieda Corrieda Corrieda Corrieda Corrieda Corrieda Corrieda Corrieda Corrieda Corrieda Corrieda Corrieda Corrieda Corrieda Corrieda Corrieda Corrieda Corrieda Corrieda Corrieda Corrieda Corrieda Corrieda Corrieda Corrieda Corrieda Corrieda Corrieda Corrieda Corrieda Corrieda Corrieda Corrieda Corrieda Corrieda Corrieda Corrieda Corrieda Corrieda Corrieda Corrieda Corrieda Corrieda Corrieda Corrieda Corrieda Corrieda Corrieda Corrieda Corrieda Corrieda Corrieda Corrieda Corrieda Corrieda Corrieda Corrieda Corrieda Corrieda Corrieda Corrieda Corrieda Corrieda Corrieda Corrieda Corrieda Corrieda Corrieda Corrieda Corrieda Corrieda Corrieda Corrieda Corrieda Corrieda Corrieda Corrieda Corrieda Corrieda Corrieda Corrieda Corrieda Corrieda Corrieda Corrieda Corrieda Corrieda Corrieda Corrieda Corrieda Corrieda Corrieda Corrieda Corrieda Corrieda Corrieda Corrieda Corrieda Corrieda Corrieda Corrieda Corrieda Corrieda Corrieda Corrieda Corrieda Corrieda Corrieda Corrieda Corrieda Corrieda Corrieda Corrieda Corrieda Corrieda Corrieda Corrieda Corrieda Corrieda Corrieda Corrieda Corrieda Corrieda Corrieda Corrieda Corrieda Corrieda Corrieda Corrieda Corrieda Corrieda Corrieda Corrieda Corrieda Corrieda Corrieda Corrieda Corrieda Corrieda Corrieda Corrieda Corrieda Corrieda Corrieda Corrieda Corrieda Corrieda Corrieda Corrieda Corrieda Corrieda Corrieda Corrieda Corrieda Corrieda Corrieda Corrieda Corrieda Corrieda Corrieda Corrieda Corrieda Corrieda Corrieda Corrieda Corrieda Corrieda Corrieda Corrieda Corrieda Corrieda Corrieda Corrieda Corrieda Corrieda Corrieda Corrieda Corrieda Corrieda Corrieda Corrieda Corrieda Corr	Heddey 1,148 00 Heriot Bay 137 14 137 14 148 0 Hillerest 1,247 87 14 1 108
COORDINATION OF THE PROPERTY OF THE PROPERTY OF THE PROPERTY OF THE PROPERTY OF THE PROPERTY OF THE PROPERTY OF THE PROPERTY OF THE PROPERTY OF THE PROPERTY OF THE PROPERTY OF THE PROPERTY OF THE PROPERTY OF THE PROPERTY OF THE PROPERTY OF THE PROPERTY OF THE PROPERTY OF THE PROPERTY OF THE PROPERTY OF THE PROPERTY OF THE PROPERTY OF THE PROPERTY OF THE PROPERTY OF THE PROPERTY OF THE PROPERTY OF THE PROPERTY OF THE PROPERTY OF THE PROPERTY OF THE PROPERTY OF THE PROPERTY OF THE PROPERTY OF THE PROPERTY OF THE PROPERTY OF THE PROPERTY OF THE PROPERTY OF THE PROPERTY OF THE PROPERTY OF THE PROPERTY OF THE PROPERTY OF THE PROPERTY OF THE PROPERTY OF THE PROPERTY OF THE PROPERTY OF THE PROPERTY OF THE PROPERTY OF THE PROPERTY OF THE PROPERTY OF THE PROPERTY OF THE PROPERTY OF THE PROPERTY OF THE PROPERTY OF THE PROPERTY OF THE PROPERTY OF THE PROPERTY OF THE PROPERTY OF THE PROPERTY OF THE PROPERTY OF THE PROPERTY OF THE PROPERTY OF THE PROPERTY OF THE PROPERTY OF THE PROPERTY OF THE PROPERTY OF THE PROPERTY OF THE PROPERTY OF THE PROPERTY OF THE PROPERTY OF THE PROPERTY OF THE PROPERTY OF THE PROPERTY OF THE PROPERTY OF THE PROPERTY OF THE PROPERTY OF THE PROPERTY OF THE PROPERTY OF THE PROPERTY OF THE PROPERTY OF THE PROPERTY OF THE PROPERTY OF THE PROPERTY OF THE PROPERTY OF THE PROPERTY OF THE PROPERTY OF THE PROPERTY OF THE PROPERTY OF THE PROPERTY OF THE PROPERTY OF THE PROPERTY OF THE PROPERTY OF THE PROPERTY OF THE PROPERTY OF THE PROPERTY OF THE PROPERTY OF THE PROPERTY OF THE PROPERTY OF THE PROPERTY OF THE PROPERTY OF THE PROPERTY OF THE PROPERTY OF THE PROPERTY OF THE PROPERTY OF THE PROPERTY OF THE PROPERTY OF THE PROPERTY OF THE PROPERTY OF THE PROPERTY OF THE PROPERTY OF THE PROPERTY OF THE PROPERTY OF THE PROPERTY OF THE PROPERTY OF THE PROPERTY OF THE PROPERTY OF THE PROPERTY OF THE PROPERTY OF THE PROPERTY OF THE PROPERTY OF THE PROPERTY OF THE PROPERTY OF THE PROPERTY OF THE PROPERTY OF THE PROPERTY OF THE PROPERTY OF THE PROPERTY OF THE PROPERTY OF THE PROPERTY OF THE PROPERTY OF THE PROPERTY O	Hed Heri

a Non-accounting from June 1, 1908. b Accounting from Sept. 1, 1908. c Accounting from Oct. 1, 1908. d Salary, &c., entered in Auditor General's Report. c Accounting from Dec. 1, 1908. f Accounting from July 1, 1908. g Accounting from August 1, 1908. h Salary, &c., entered in Auditor General's Report.

APPENDIX C-Continued.

STATEMENT showing the Accounting Offices in operation, &c., in British Columbia — Continued.

	9-10 EDWARD VII., A. 19	910
Allow- ance towards Rent, Fuel and Light.	\$\begin{array}{c} \cdot \cdot \cdot \cdot \cdot \cdot \cdot \cdot \cdot \cdot \cdot \cdot \cdot \cdot \cdot \cdot \cdot \cdot \cdot \cdot \cdot \cdot \cdot \cdot \cdot \cdot \cdot \cdot \cdot \cdot \cdot \cdot \cdot \cdot \cdot \cdot \cdot \cdot \cdot \cdot \cdot \cdot \cdot \cdot \cdot \cdot \cdot \cdot \cdot \cdot \cdot \cdot \cdot \cdot \cdot \cdot \cdot \cdot \cdot \cdot \cdot \cdot \cdot \cdot \cdot \cdot \cdot \cdot \cdot \cdot \cdot \cdot \cdot \cdot \cdot \cdot \cdot \cdot \cdot \cdot \cdot \cdot \cdot \cdot \cdot \cdot \cdot \cdot \cdot \cdot \cdot \cdot \cdot \cdot \cdot \cdot \cdot \cdot \cdot \cdot \cdot \cdot \cdot \cdot \cdot \cdot \cdot \cdot \cdot \cdot \cdot \cdot \cdot \cdot \cdot \cdot \cdot \cdot \cdot \cdot \cdot \cdot \cdot \cdot \cdot \cdot \cdot \cdot \cdot \cdot \cdot \cdot \cdot \cdot \cdot \cdot \cdot \cdot \cdot \cdot \cdot \cdot \cdot \cdot \cdot \cdot \cdot \cdot \cdot \cdot \cdot \cdot \cdot \cdot \cdot \cdot \cdot \cdot \cdot \cdot \cdot \cdot \cdot \cdot \cdot \cdot \cdot \cdot \cdot \cdot \cdot \cdot \cdot \cdot \cdot \cdot \cdot \cdot \cdot \cdot \cdot \cdot \cdot \cdot \cdot \cdot \cdot \cdot \cdot \cdot \cdot \cdot \cdot \cdot \cdot \cdot \cdot \cdot \cdot \cdot \cdot \cdot \cdot \cdot \cdot \cdot \cdot \cdot \cdot \cdot \cdot \cdot \cdot \cdot \cdot \cdot \cdot \cdot \cdot \cdot \cdot \cdot \cdot \cdot \cdot \cdot \cdot \cdot \cdot \cdot \cdot \cdot \cdot \cdot \cdot \cdot \cdot \cdot \cdot \cdot \cdot \cdot \cdot \cdot \cdot \cdot \cdot \cdot \cdot \cdot \cdot \cdot \cdot \cdot \cdot \cdot \cdot \cdot \cdot \cdot \cdot \cdot \cdot \cdot \cdot \cdot \cdot \cdot \cdot \cdot \cdot \cdot \cdot \cdot \cdot \cdot \cdot \cdot \cdot \cdot \cdot \cdot \cdot \cdot \cdot \cdot \cdot \cdot \cdot \cdot \cdot \cdot \cdot \cdot \cdot \cdot \cdot \cdot \cdot \cdot \cdot \cdot \cdot \cdot \cdot \cdot \cdot \cdot \cdot \cdot \cdot \cdot \cdot \cdot \cdot \cdot \cdot \cdot \cdot \cdot \cdot \cdot \cdot \cdot \cdot \cdot \cdot \cdot \cdot \cdot \cdot \cdot \cdot \cdot \cdot \cdot \cdot \cdot	00 46
Forward Allow- ance.		6.45 7.55 7.55 7.55 7.55 7.55 7.55 7.55 7
Salary.	\$ cts.  \$ cts.  74 000  670 000  670 000  988 000  1,395 500  1,395 500  1,395 500  1,395 500  1,395 500  1,395 500  1,395 500  1,395 500  1,395 500  1,395 500  1,395 500  1,395 500  1,395 500  1,395 500  1,395 500  1,495 500  1,495 500  1,495 500  1,495 500  1,495 500  1,495 500  1,495 500  1,495 500  1,495 500  1,495 500  1,495 500  1,495 500  1,495 500  1,495 500  1,495 500  1,495 500  1,495 500  1,495 500  1,495 500  1,495 500  1,495 500  1,495 500  1,495 500  1,495 500  1,495 500  1,495 500  1,495 500  1,495 500  1,495 500  1,495 500  1,495 500  1,495 500  1,495 500  1,495 500  1,495 500  1,495 500  1,495 500  1,495 500  1,495 500  1,495 500  1,495 500  1,495 500  1,495 500  1,495 500  1,495 500  1,495 500  1,495 500  1,495 500  1,495 500  1,495 500  1,495 500  1,495 500  1,495 500  1,495 500  1,495 500  1,495 500  1,495 500  1,495 500  1,495 500  1,495 500  1,495 500  1,495 500  1,495 500  1,495 500  1,495 500  1,495 500  1,495 500  1,495 500  1,495 500  1,495 500  1,495 500  1,495 500  1,495 500  1,495 500  1,495 500  1,495 500  1,495 500  1,495 500  1,495 500  1,495 500  1,495 500  1,495 500  1,495 500  1,495 500  1,495 500  1,495 500  1,495 500  1,495 500  1,495 500  1,495 500  1,495 500  1,495 500  1,495 500  1,495 500  1,495 500  1,495 500  1,495 500  1,495 500  1,495 500  1,495 500  1,495 500  1,495 500  1,495 500  1,495 500  1,495 500  1,495 500  1,495 500  1,495 500  1,495 500  1,495 500  1,495 500  1,495 500  1,495 500  1,495 500  1,495 500  1,495 500  1,495 500  1,495 500  1,495 500  1,495 500  1,495 500  1,495 500  1,495 500  1,495 500  1,495 500  1,495 500  1,495 500  1,495 500  1,495 500  1,495 500  1,495 500  1,495 500  1,495 500  1,495 500  1,495 500  1,495 500  1,495 500  1,495 500  1,495 500  1,495 500  1,495 500  1,495 500  1,495 500  1,495 500  1,495 500  1,495 500  1,495 500  1,495 500  1,495 500  1,495 500  1,495 500  1,495 500  1,495 500  1,495 500  1,495 500  1,495 500  1,495 500  1,495 500  1,495 500  1,495 500  1,495 500  1,495 500  1,495 500  1,495 500  1,495 500  1,495 500  1,49	
Compensation paid to Post-masters on P. N. business.	8 411000% L 122228 4 1 1 1 1 1 1 1 1 1 1 1 1 1 1 1 1 1 1	
Compensation paid to Post-masters on S. B. business.	8 cts. 77 71 71 71 71 71 71 71 71 71 71 71 71 7	90
Compensation paid to Post-masters on M. O. business.	* 1974 ct 1 1982 23 23 23 25 25 25 25 25 25 25 25 25 25 25 25 25	2,62
Total Amount of Postal Notes paid.	\$ cts. 194 4 4 195 75 39 75 75 75 75 75 75 75 75 75 75 75 75 75	8,450 747
Total Amount of Money Orders paid.	\$ ccs. \$ 8.32.71 \$ 11,28.42 \$ 11,28.41 \$ 10.00 \$ 10.00 \$ 10.00 \$ 10.00 \$ 10.00 \$ 10.00 \$ 10.00 \$ 10.00 \$ 10.00 \$ 10.00 \$ 10.00 \$ 10.00 \$ 10.00 \$ 10.00 \$ 10.00 \$ 10.00 \$ 10.00 \$ 10.00 \$ 10.00 \$ 10.00 \$ 10.00 \$ 10.00 \$ 10.00 \$ 10.00 \$ 10.00 \$ 10.00 \$ 10.00 \$ 10.00 \$ 10.00 \$ 10.00 \$ 10.00 \$ 10.00 \$ 10.00 \$ 10.00 \$ 10.00 \$ 10.00 \$ 10.00 \$ 10.00 \$ 10.00 \$ 10.00 \$ 10.00 \$ 10.00 \$ 10.00 \$ 10.00 \$ 10.00 \$ 10.00 \$ 10.00 \$ 10.00 \$ 10.00 \$ 10.00 \$ 10.00 \$ 10.00 \$ 10.00 \$ 10.00 \$ 10.00 \$ 10.00 \$ 10.00 \$ 10.00 \$ 10.00 \$ 10.00 \$ 10.00 \$ 10.00 \$ 10.00 \$ 10.00 \$ 10.00 \$ 10.00 \$ 10.00 \$ 10.00 \$ 10.00 \$ 10.00 \$ 10.00 \$ 10.00 \$ 10.00 \$ 10.00 \$ 10.00 \$ 10.00 \$ 10.00 \$ 10.00 \$ 10.00 \$ 10.00 \$ 10.00 \$ 10.00 \$ 10.00 \$ 10.00 \$ 10.00 \$ 10.00 \$ 10.00 \$ 10.00 \$ 10.00 \$ 10.00 \$ 10.00 \$ 10.00 \$ 10.00 \$ 10.00 \$ 10.00 \$ 10.00 \$ 10.00 \$ 10.00 \$ 10.00 \$ 10.00 \$ 10.00 \$ 10.00 \$ 10.00 \$ 10.00 \$ 10.00 \$ 10.00 \$ 10.00 \$ 10.00 \$ 10.00 \$ 10.00 \$ 10.00 \$ 10.00 \$ 10.00 \$ 10.00 \$ 10.00 \$ 10.00 \$ 10.00 \$ 10.00 \$ 10.00 \$ 10.00 \$ 10.00 \$ 10.00 \$ 10.00 \$ 10.00 \$ 10.00 \$ 10.00 \$ 10.00 \$ 10.00 \$ 10.00 \$ 10.00 \$ 10.00 \$ 10.00 \$ 10.00 \$ 10.00 \$ 10.00 \$ 10.00 \$ 10.00 \$ 10.00 \$ 10.00 \$ 10.00 \$ 10.00 \$ 10.00 \$ 10.00 \$ 10.00 \$ 10.00 \$ 10.00 \$ 10.00 \$ 10.00 \$ 10.00 \$ 10.00 \$ 10.00 \$ 10.00 \$ 10.00 \$ 10.00 \$ 10.00 \$ 10.00 \$ 10.00 \$ 10.00 \$ 10.00 \$ 10.00 \$ 10.00 \$ 10.00 \$ 10.00 \$ 10.00 \$ 10.00 \$ 10.00 \$ 10.00 \$ 10.00 \$ 10.00 \$ 10.00 \$ 10.00 \$ 10.00 \$ 10.00 \$ 10.00 \$ 10.00 \$ 10.00 \$ 10.00 \$ 10.00 \$ 10.00 \$ 10.00 \$ 10.00 \$ 10.00 \$ 10.00 \$ 10.00 \$ 10.00 \$ 10.00 \$ 10.00 \$ 10.00 \$ 10.00 \$ 10.00 \$ 10.00 \$ 10.00 \$ 10.00 \$ 10.00 \$ 10.00 \$ 10.00 \$ 10.00 \$ 10.00 \$ 10.00 \$ 10.00 \$ 10.00 \$ 10.00 \$ 10.00 \$ 10.00 \$ 10.00 \$ 10.00 \$ 10.00 \$ 10.00 \$ 10.00 \$ 10.00 \$ 10.00 \$ 10.00 \$ 10.00 \$ 10.00 \$ 10.00 \$ 10.00 \$ 10.00 \$ 10.00 \$ 10.00 \$ 10.00 \$ 10.00 \$ 10.00 \$ 10.00 \$ 10.00 \$ 10.00 \$ 10.00 \$ 10.00 \$ 10.00 \$ 10.00 \$ 10.00 \$ 10.00 \$ 10.00 \$ 10.00 \$ 10.00 \$ 10.00 \$ 10.00 \$ 10.00 \$ 10.00 \$ 10.00 \$ 10.00 \$ 10.00 \$ 10.00 \$ 10.00 \$ 10.00 \$ 10.00 \$ 10.00 \$ 10.00 \$ 10.00 \$ 10.00 \$ 10.00 \$ 10.00	
Number of Money Orders paid.	28 28 29 29 29 29 29 29 29 29 29 29 29 29 29	
Total Commission received from Public.	8 cts. 16 cts. 16 cts. 17 cts. 17 cts. 17 cts. 17 cts. 17 cts. 17 cts. 17 cts. 17 cts. 17 cts. 17 cts. 17 cts. 17 cts. 17 cts. 17 cts. 17 cts. 17 cts. 17 cts. 17 cts. 17 cts. 17 cts. 17 cts. 17 cts. 17 cts. 17 cts. 17 cts. 17 cts. 17 cts. 17 cts. 17 cts. 17 cts. 17 cts. 17 cts. 17 cts. 17 cts. 17 cts. 17 cts. 17 cts. 17 cts. 17 cts. 17 cts. 17 cts. 17 cts. 17 cts. 17 cts. 17 cts. 17 cts. 17 cts. 17 cts. 17 cts. 17 cts. 17 cts. 17 cts. 17 cts. 17 cts. 17 cts. 17 cts. 17 cts. 17 cts. 17 cts. 17 cts. 17 cts. 17 cts. 17 cts. 17 cts. 17 cts. 17 cts. 17 cts. 17 cts. 17 cts. 17 cts. 17 cts. 17 cts. 17 cts. 17 cts. 17 cts. 17 cts. 17 cts. 17 cts. 17 cts. 17 cts. 17 cts. 17 cts. 17 cts. 17 cts. 17 cts. 17 cts. 17 cts. 17 cts. 17 cts. 17 cts. 17 cts. 17 cts. 17 cts. 17 cts. 17 cts. 17 cts. 17 cts. 17 cts. 17 cts. 17 cts. 17 cts. 17 cts. 17 cts. 17 cts. 17 cts. 17 cts. 17 cts. 17 cts. 17 cts. 17 cts. 17 cts. 17 cts. 17 cts. 17 cts. 17 cts. 17 cts. 17 cts. 17 cts. 17 cts. 17 cts. 17 cts. 17 cts. 17 cts. 17 cts. 17 cts. 17 cts. 17 cts. 17 cts. 17 cts. 17 cts. 17 cts. 17 cts. 17 cts. 17 cts. 17 cts. 17 cts. 17 cts. 17 cts. 17 cts. 17 cts. 17 cts. 17 cts. 17 cts. 17 cts. 17 cts. 17 cts. 17 cts. 17 cts. 17 cts. 17 cts. 17 cts. 17 cts. 17 cts. 17 cts. 17 cts. 17 cts. 17 cts. 17 cts. 17 cts. 17 cts. 17 cts. 17 cts. 17 cts. 17 cts. 17 cts. 17 cts. 17 cts. 17 cts. 17 cts. 17 cts. 17 cts. 17 cts. 17 cts. 17 cts. 17 cts. 17 cts. 17 cts. 17 cts. 17 cts. 17 cts. 17 cts. 17 cts. 17 cts. 17 cts. 17 cts. 17 cts. 17 cts. 17 cts. 17 cts. 17 cts. 17 cts. 17 cts. 17 cts. 17 cts. 17 cts. 17 cts. 17 cts. 17 cts. 17 cts. 17 cts. 17 cts. 17 cts. 17 cts. 17 cts. 17 cts. 17 cts. 17 cts. 17 cts. 17 cts. 17 cts. 17 cts. 17 cts. 17 cts. 17 cts. 17 cts. 17 cts. 17 cts. 17 cts. 17 cts. 17 cts. 17 cts. 17 cts. 17 cts. 17 cts. 17 cts. 17 cts. 17 cts. 17 cts. 17 cts. 17 cts. 17 cts. 17 cts. 17 cts. 17 cts. 17 cts. 17 cts. 17 cts. 17 cts. 17 cts. 17 cts. 17 cts. 17 cts. 17 cts. 17 cts. 17 cts. 17 cts. 17 cts. 17 cts. 17 cts. 17 cts. 17 cts. 17 cts. 17 cts.	
Total Amount of Money Orders issued.	\$ cts.  \$ 13,3143  \$ 25,748  \$ 25,748  \$ 25,748  \$ 25,748  \$ 25,748  \$ 25,748  \$ 25,748  \$ 25,748  \$ 25,748  \$ 25,748  \$ 25,748  \$ 25,748  \$ 25,748  \$ 25,748  \$ 25,748  \$ 25,748  \$ 25,748  \$ 25,748  \$ 25,748  \$ 25,748  \$ 25,748  \$ 25,748  \$ 25,748  \$ 25,748  \$ 25,748  \$ 25,748  \$ 25,748  \$ 25,748  \$ 25,748  \$ 25,748  \$ 25,748  \$ 25,748  \$ 25,748  \$ 25,748  \$ 25,748  \$ 25,748  \$ 25,748  \$ 25,748  \$ 25,748  \$ 25,748  \$ 25,748  \$ 25,748  \$ 25,748  \$ 25,748  \$ 25,748  \$ 25,748  \$ 25,748  \$ 25,748  \$ 25,748  \$ 25,748  \$ 25,748  \$ 25,748  \$ 25,748  \$ 25,748  \$ 25,748  \$ 25,748  \$ 25,748  \$ 25,748  \$ 25,748  \$ 25,748  \$ 25,748  \$ 25,748  \$ 25,748  \$ 25,748  \$ 25,748  \$ 25,748  \$ 25,748  \$ 25,748  \$ 25,748  \$ 25,748  \$ 25,748  \$ 25,748  \$ 25,748  \$ 25,748  \$ 25,748  \$ 25,748  \$ 25,748  \$ 25,748  \$ 25,748  \$ 25,748  \$ 25,748  \$ 25,748  \$ 25,748  \$ 25,748  \$ 25,748  \$ 25,748  \$ 25,748  \$ 25,748  \$ 25,748  \$ 25,748  \$ 25,748  \$ 25,748  \$ 25,748  \$ 25,748  \$ 25,748  \$ 25,748  \$ 25,748  \$ 25,748  \$ 25,748  \$ 25,748  \$ 25,748  \$ 25,748  \$ 25,748  \$ 25,748  \$ 25,748  \$ 25,748  \$ 25,748  \$ 25,748  \$ 25,748  \$ 25,748  \$ 25,748  \$ 25,748  \$ 25,748  \$ 25,748  \$ 25,748  \$ 25,748  \$ 25,748  \$ 25,748  \$ 25,748  \$ 25,748  \$ 25,748  \$ 25,748  \$ 25,748  \$ 25,748  \$ 25,748  \$ 25,748  \$ 25,748  \$ 25,748  \$ 25,748  \$ 25,748  \$ 25,748  \$ 25,748  \$ 25,748  \$ 25,748  \$ 25,748  \$ 25,748  \$ 25,748  \$ 25,748  \$ 25,748  \$ 25,748  \$ 25,748  \$ 25,748  \$ 25,748  \$ 25,748  \$ 25,748  \$ 25,748  \$ 25,748  \$ 25,748  \$ 25,748  \$ 25,748  \$ 25,748  \$ 25,748  \$ 25,748  \$ 25,748  \$ 25,748  \$ 25,748  \$ 25,748  \$ 25,748  \$ 25,748  \$ 25,748  \$ 25,748  \$ 25,748  \$ 25,748  \$ 25,748  \$ 25,748  \$ 25,748  \$ 25,748  \$ 25,748  \$ 25,748  \$ 25,748  \$ 25,748  \$ 25,748  \$ 25,748  \$ 25,748  \$ 25,748  \$ 25,748  \$ 25,748  \$ 25,748  \$ 25,748  \$ 25,748  \$ 25,748  \$ 25,748  \$ 25,748  \$ 25,748  \$ 25,748  \$ 25,748  \$ 25,748  \$ 25,748  \$ 25,748  \$ 25,748  \$ 25,748  \$ 25,748  \$ 25,748  \$ 25,748  \$ 25,748  \$ 25,748  \$ 25,748  \$ 25,748  \$ 25,748  \$ 25,748  \$ 25,748  \$ 25,748  \$ 25,74	10,808
Number of Money Orders issued,	88 4,851 66 4,109 1,109 1,109 1,108 1,108 1,108 1,109 1,109 1,109 1,109 1,109 1,109 1,109 1,109 1,109 1,109 1,109 1,109 1,109	
Gross Postal Revenue.	\$ cs.  \$ cs.  \$ 2,737	22,535 59 892 48
Name of Office.	Hope Hosmer Hosmer Histillewaet, Kamloops Kaslo Kelowna, Kelowna, Kereneos Centre Kereneos Station, Kimberley Lad Hashe, Ladysmith Langley Lillooet, Lower Nicola Lytton Mayne Mayne Mayne Mayne Mayne Mayne Mayne Mayne Mayne Mayne Mayne Mayne Mayne Mayne Mayne Mayne Mayne Mayne Mayne Mayne Mayne Mayne Mayne Mayne Mayne Mayne Mayne Mayne Mayne Mayne Mayne Mayne Mayne Mayne Mayne Mayne Mayne Mayne Mayne Mayne Mayne Mayne Mayne Mayne Mayne Mayne Mayne Mayne Mayne Mayne Mayne Mayne Mayne Mayne Mayne Mayne Mayne Mayne Mayne Mayne Mayne Mayne Mayne Mayne Mayne Mayne Mayne Mayne Mayne Mayne Mayne Mayne Mayne Mayne Mayne Mayne Mayne Mayne Mayne Mayne Mayne Mayne Mayne Mayne Mayne Mayne Mayne Mayne Mayne Mayne Mayne Mayne Mayne Mayne Mayne Mayne Mayne Mayne Mayne Mayne Mayne Mayne Mayne Mayne Mayne Mayne Mayne Mayne Mayne Mayne Mayne Mayne Mayne Mayne Mayne Mayne Mayne Mayne Mayne Mayne Mayne Mayne Mayne Mayne Mayne Mayne Mayne Mayne Mayne Mayne Mayne Mayne Mayne Mayne Mayne Mayne Mayne Mayne Mayne Mayne Mayne Mayne Mayne Mayne Mayne Mayne Mayne Mayne Mayne Mayne Mayne Mayne Mayne Mayne Mayne Mayne Mayne Mayne Mayne Mayne Mayne Mayne Mayne Mayne Mayne Mayne Mayne Mayne Mayne Mayne Mayne Mayne Mayne Mayne Mayne Mayne Mayne Mayne Mayne Mayne Mayne Mayne Mayne Mayne Mayne Mayne Mayne Mayne Mayne Mayne Mayne Mayne Mayne Mayne Mayne Mayne Mayne Mayne Mayne Mayne Mayne Mayne Mayne Mayne Mayne Mayne Mayne Mayne Mayne Mayne Mayne Mayne Mayne Mayne Mayne Mayne Mayne Mayne Mayne Mayne Mayne Mayne Mayne Mayne Mayne Mayne Mayne Mayne Mayne Mayne Mayne Mayne Mayne Mayne Mayne Mayne Mayne Mayne Mayne Mayne Mayne Mayne Mayne Mayne Mayne Mayne Mayne Mayne Mayne Mayne Mayne Mayne Mayne Mayne Mayne Mayne Mayne Mayne Mayne Mayne Mayne Mayne Mayne Mayne Mayne Mayne Mayne Mayne Mayne Mayne Mayne Mayne Mayne Mayne Mayne Mayne Mayne Mayne Mayne Mayne Mayne Mayne Mayne Mayne Mayne Mayne Mayne Mayne Mayne Mayne Mayne Mayne Mayne Mayne Mayne Mayne Mayne Mayne Mayne Mayne Mayne Mayne Mayne Mayne Mayne Mayne Mayne Mayne Mayne Mayne Mayne Mayne Mayne	Nicola

SESSIONAL PAPER No. 24
888888888888888888888888888888888888888
58885555555555555555555555555555555555
: :88 :8 : 88 :8 :8 :8 :8 :8 :8 :8 :8 : 8 : 8 : 8 : 8 : 8 : 8 : 8 : 8 : 8 : 8 : 8 : 8 : 8 : 8 : 8 : 8 : 8 : 8 : 8 : 8 : 8 : 8 : 8 : 8 : 8 : 8 : 8 : 8 : 8 : 8 : 8 : 8 : 8 : 8 : 8 : 8 : 8 : 8 : 8 : 8 : 8 : 8 : 8 : 8 : 8 : 8 : 8 : 8 : 8 : 8 : 8 : 8 : 8 : 8 : 8 : 8 : 8 : 8 : 8 : 8 : 8 : 8 : 8 : 8 : 8 : 8 : 8 : 8 : 8 : 8 : 8 : 8 : 8 : 8 : 8 : 8 : 8 : 8 : 8 : 8 : 8 : 8 : 8 : 8 : 8 : 8 : 8 : 8 : 8 : 8 : 8 : 8 : 8 : 8 : 8 : 8 : 8 : 8 : 8 : 8 : 8 : 8 : 8 : 8 : 8 : 8 : 8 : 8 : 8 : 8 : 8 : 8 : 8 : 8 : 8 : 8 : 8 : 8 : 8 : 8 : 8 : 8 : 8 : 8 : 8 : 8 : 8 : 8 : 8 : 8 : 8 : 8 : 8 : 8 : 8 : 8 : 8 : 8 : 8 : 8 : 8 : 8 : 8 : 8 : 8 : 8 : 8 : 8 : 8 : 8 : 8 : 8 : 8 : 8 : 8 : 8 : 8 : 8 : 8 : 8 : 8 : 8 : 8 : 8 : 8 : 8 : 8 : 8 : 8 : 8 : 8 : 8 : 8 : 8 : 8 : 8 : 8 : 8 : 8 : 8 : 8 : 8 : 8 : 8 : 8 : 8 : 8 : 8 : 8 : 8 : 8 : 8 : 8 : 8 : 8 : 8 : 8 : 8 : 8 : 8 : 8 : 8 : 8 : 8 : 8 : 8 : 8 : 8 : 8 : 8 : 8 : 8 : 8 : 8 : 8 : 8 : 8 : 8 : 8 : 8 : 8 : 8 : 8 : 8 : 8 : 8 : 8 : 8 : 8 : 8 : 8 : 8 : 8 : 8 : 8 : 8 : 8 : 8 : 8 : 8 : 8 : 8 : 8 : 8 : 8 : 8 : 8 : 8 : 8 : 8 : 8 : 8 : 8 : 8 : 8 : 8 : 8 : 8 : 8 : 8 : 8 : 8 : 8 : 8 : 8 : 8 : 8 : 8 : 8 : 8 : 8 : 8 : 8 : 8 : 8 : 8 : 8 : 8 : 8 : 8 : 8 : 8 : 8 : 8 : 8 : 8 : 8 : 8 : 8 : 8 : 8 : 8 : 8 : 8 : 8 : 8 : 8 : 8 : 8 : 8 : 8 : 8 : 8 : 8 : 8 : 8 : 8 : 8 : 8 : 8 : 8 : 8 : 8 : 8 : 8 : 8 : 8 : 8 : 8 : 8 : 8 : 8 : 8 : 8 : 8 : 8 : 8 : 8 : 8 : 8 : 8 : 8 : 8 : 8 : 8 : 8 : 8 : 8 : 8 : 8 : 8 : 8 : 8 : 8 : 8 : 8 : 8 : 8 : 8 : 8 : 8 : 8 : 8 : 8 : 8 : 8 : 8 : 8 : 8 : 8 : 8 : 8 : 8 : 8 : 8 : 8 : 8 : 8 : 8 : 8 : 8 : 8 : 8 : 8 : 8 : 8 : 8 : 8 : 8 : 8 : 8 : 8 : 8 : 8 : 8 : 8 : 8 : 8 : 8 : 8 : 8 : 8 : 8 : 8 : 8 : 8 : 8 : 8 : 8 : 8 : 8 : 8 : 8 : 8 : 8 : 8 : 8 : 8 : 8 : 8 : 8 : 8 : 8 : 8 : 8 : 8 : 8 : 8 : 8 : 8 : 8 : 8 : 8 : 8 : 8 : 8 : 8 : 8 : 8 : 8 : 8 : 8 : 8 : 8 : 8 : 8 : 8 : 8 : 8 : 8 : 8 : 8 : 8 : 8 : 8 : 8 : 8 : 8 : 8 : 8 : 8 : 8 : 8 : 8 : 8 : 8 : 8 : 8 : 8 : 8 : 8 : 8 : 8 : 8 : 8 : 8 : 8 : 8 : 8 : 8 : 8 : 8 : 8 : 8 : 8 : 8 : 8 : 8 : 8 : 8 : 8 : 8 : 8 : 8 : 8 : 8 : 8 : 8 : 8 : 8 : 8 : 8 : 8 : 8 : 8 : 8 : 8 : 8 : 8 : 8 : 8 : 8
30 00 00 00 00 00 00 00 00 00 00 00 00 0
282838282828282888888888888888888888888
25.50
. 1. 2/ &
1440mo-25c-19c-10c-10c-10c-14-10c-10c-10c-10c-10c-10c-10c-10c-10c-10c
we will be a second of the second of the second of the second of the second of the second of the second of the second of the second of the second of the second of the second of the second of the second of the second of the second of the second of the second of the second of the second of the second of the second of the second of the second of the second of the second of the second of the second of the second of the second of the second of the second of the second of the second of the second of the second of the second of the second of the second of the second of the second of the second of the second of the second of the second of the second of the second of the second of the second of the second of the second of the second of the second of the second of the second of the second of the second of the second of the second of the second of the second of the second of the second of the second of the second of the second of the second of the second of the second of the second of the second of the second of the second of the second of the second of the second of the second of the second of the second of the second of the second of the second of the second of the second of the second of the second of the second of the second of the second of the second of the second of the second of the second of the second of the second of the second of the second of the second of the second of the second of the second of the second of the second of the second of the second of the second of the second of the second of the second of the second of the second of the second of the second of the second of the second of the second of the second of the second of the second of the second of the second of the second of the second of the second of the second of the second of the second of the second of the second of the second of the second of the second of the second of the second of the second of the second of the second of the second of the second of the second of the second of the second of the second of the second of the second of the sec
<u> </u>
6 : 1 : 1 : 1 : 1 : 1 : 1 : 1 : 1 : 1 :
\$2.78.23.88.23.23.23.23.23.23.23.23.23.24.23.25.23.23.23.23.23.23.23.23.23.23.23.23.23.
88 5 1 2 1 2 2 2 2 2 2 2 2 2 2 2 2 2 2 2 2
0085464585455555555555555555555555555555
- 65522223
7821288: 53286828138615151515151855185868686868686868686868
### ### ##############################
<u>468574668866688666886668888888886788 888628558865</u>
ने र्वा
######################################
868-645-5545-588-445-45-688-588-588-58-58-58-58-58-58-58-58-58-58
7A
\$\$\$\$\$\$\$\$\$\$\$\$\$\$\$\$\$\$\$\$\$\$\$\$\$\$\$\$\$\$\$\$\$\$\$\$\$\$
945888888888888888888888888888888888888
क्षीश्चन्य्रन्त्रम् संबद्धियुर्घे द्रार्थास्य युर्वे युर्वे युर्वे युर्वे युर्वे युर्वे युर्वे युर्वे युर्वे युर्वे युर्वे युर्वे युर्वे युर्वे युर्वे युर्वे युर्वे युर्वे युर्वे युर्वे युर्वे युर्वे युर्वे युर्वे युर्वे युर्वे युर्वे युर्वे युर्वे युर्वे युर्वे युर्वे युर्वे युर्वे युर्वे युर्वे युर्वे युर्वे युर्वे युर्वे युर्वे युर्वे युर्वे युर्वे युर्वे युर्वे युर्वे युर्वे युर्वे युर्वे युर्वे युर्वे युर्वे युर्वे युर्वे युर्वे युर्वे युर्वे युर्वे युर्वे युर्वे युर्वे युर्वे युर्वे युर्वे युर्वे युर्वे युर्वे युर्वे युर्वे युर्वे युर्वे युर्वे युर्वे युर्वे युर्वे युर्वे युर्वे युर्वे युर्वे युर्वे युर्वे युर्वे युर्वे युर्वे युर्वे युर्वे युर्वे युर्वे युर्वे युर्वे युर्वे युर्वे युर्वे युर्वे युर्वे युर्वे युर्वे युर्वे युर्वे युर्वे युर्वे युर्वे युर्वे युर्वे युर्वे युर्वे युर्वे युर्वे युर्वे युर्वे युर्वे युर्वे युर्वे युर्वे युर्वे युर्वे युर्वे युर्वे युर्वे युर्वे युर्वे युर्वे युर्वे युर्वे युर्वे युर्वे युर्वे युर्वे युर्वे युर्वे युर्वे युर्वे युर्वे युर्वे युर्वे युर्वे युर्वे युर्वे युर्वे युर्वे युर्वे युर्वे युर्वे युर्वे युर्वे युर्वे युर्वे युर्वे युर्वे युर्वे युर्वे युर्वे युर्वे युर्वे युर्वे युर्वे युर्वे युर्वे युर्वे युर्वे युर्वे युर्वे युर्वे युर्वे युर्वे युर्वे युर्वे युर्वे युर्वे युर्वे युर्वे युर्वे युर्वे युर्वे युर्वे युर्वे युर्वे युर्वे युर्वे युर्वे युर्वे युर्वे युर्वे युर्वे युर्वे युर्वे युर्वे युर्वे युर्वे युर्वे युर्वे युर्वे युर्वे युर्वे युर्वे युर्वे युर्वे युर्वे युर्वे युर्वे युर्वे युर्वे युर्वे युर्वे युर्वे युर्वे युर्वे युर्वे युर्वे युर्वे युर्वे युर्वे युर्वे युर्वे युर्वे युर्वे युर्वे युर्वे युर्वे युर्वे युर्वे युर्वे युर्वे युर्वे युर्वे युर्वे युर्वे युर्वे युर्वे युर्वे युर्वे युर्वे युर्वे युर्वे युर्वे युर्वे युर्वे युर्वे युर्वे युर्वे युर्वे युर्वे युर्वे युर्वे युर्वे युर्वे युर्वे युर्वे युर्वे युर्वे युर्वे युर्वे युर्वे युर्वे युर्वे युर्वे युर्वे युर्वे युर्वे युर्वे युर्वे युर्वे युर्वे युर्वे युर्वे युर्वे युर्वे युर्वे युर्वे युर्वे युर्वे युर्वे युर्वे युर्वे युर्वे युर्वे युर्वे युर्वे युर्वे युर्वे युर्वे युर्वे युर्वे युर्वे युर्व
\$\$\$5.45\\\ \$2.5\\\\\\\\\\\\\\\\\\\\\\\\\\\\\\\\\\\\
<u>84888668646886686468686866866666666666</u>
3, 3, 3, 3, 3, 3, 3, 3, 3, 3, 3, 3, 3, 3
ကို ကြောက်ချို့ချို့ တို့ တို့ ခြင်းမြင့်
end ancouve (ill land)  fau I Land land land land land land land land l
Van Hill Hill Hill Hill Hill Hill Hill Hil
North Bend North Vancouver North Vancouver North Uill Gokangan Landing 150 Mile House Palliser  g Panlsen Peachland Penticton Pert Hammond Port Essington Port Hammond Port Hammond Port Hammond Port Hammond Port Hammond Port Kimpson Port Simpson Princeton Princeton Princeton Princeton Princeton Procter Guests Rupert Revelstoke: Revelstoke: Revelstoke: Revelstoke: Revelstoke: Revelstoke: Revelstoke: Revelstoke: Revelstoke: Revelstoke: Revelstoke: Revelstoke: Revelstoke: Revelstoke: Revelstoke: Revelstoke: Revelstoke: Revelstoke: Revelstoke: Revelstoke: Revelstoke: Revelstoke: Sallnon Arm Sallnon Arm Sallney Sallney Sallney Sallney Sallney Sallney Sallney Sallney Sallney Sallney Sallney Sallney Sallney Sallney Sallney Sallney Sallney Sallney Sallney Sallney Sallney Sallney Sallney Sallney Sallney Sallney Sallney Sallney Sallney Sallney Sallney Sallney Sallney Sallney Sallney Sallney Sallney Sallney Sallney Sallney Sallney Sallney Sallney Sallney Sallney Sallney Sallney Sallney Sallney Sallney Sallney Sallney Sallney Sallney Sallney Sallney Sallney Sallney Sallney Sallney Sallney Sallney Sallney Sallney Sallney Sallney Sallney Sallney Sallney Sallney Sallney Sallney Sallney Sallney Sallney Sallney Sallney Sallney Sallney Sallney Sallney Sallney Sallney Sallney Sallney Sallney Sallney Sallney Sallney Sallney Sallney Sallney Sallney Sallney Sallney Sallney Sallney Sallney Sallney Sallney Sallney Sallney Sallney Sallney Sallney Sallney Sallney Sallney Sallney Sallney Sallney Sallney Sallney Sallney Sallney Sallney Sallney Sallney Sallney Sallney Sallney Sallney Sallney Sallney Sallney Sallney Sallney Sallney Sallney Sallney Sallney Sallney Sallney Sallney Sallney Sallney Sallney Sallney Sallney Sallney Sallney Sallney Sallney Sallney Sallney Sallney Sallney Sallney Sallney Sallney Sallney Sallney Sallney Sallney Sallney Sallney Sallney Sallney Sallney Sallney Sallney Sallney Sallney Sallney Sallney Sallney Sallney Sallney Sallney Sallney Sallney Sallney Sallney Sallney Sallney Sallney Sallney Sallney Sallney Sallney S
North Bend North Vane North Vane North Vane North Vane North Vane Palliser Palliser Perfection Perfection Prince Rupp Port Kimps Port Kimps Port Kimps Port Simps Port Simps Port Simps Prince Rup Prince Rup Prince Rup Prince Rup Prince Rup Prince Rup Prince Rup Prince Rup Revelstoke Revelstoke Rock Bay Rock Gree Roger's Pas Rossland Salmon Arm Salmon Arm Salmon Arm Salmon Arm Salmon Arm Salmon Arm Salmon Arm Salmon Arm Salmon Arm Salmon Arm Salmon Arm Salmon Arm Salmon Arm Salmon Arm Salmon Salmon Silley Silley Silley Silley Silley Silley Silley Silley Silley Silley Silley Silley Silley Silley Silley Silley Silley Silley Silley Silley Silley Silley Silley Silley Silley Silley Silley Silley Silley Silley Silley Silley Silley Silley Silley Silley Silley Silley Silley Silley Silley Silley Silley Silley Silley Silley Silley Silley Silley Silley Silley Silley Silley Silley Silley Silley Silley Silley Silley Silley Silley Silley Silley Silley Silley Silley Silley Silley Silley Silley Silley Silley Silley Silley Silley Silley Silley Silley Silley Silley Silley Silley Silley Silley Silley Silley Silley Silley Silley Silley Silley Silley Silley Silley Silley Silley Silley Silley Silley Silley Silley Silley Silley Silley Silley Silley Silley Silley Silley Silley Silley Silley Silley Silley Silley
24—A22

a Accounting from July 1, 1908. b Accounting from April 1, 1908. c Accounting from March 1, 1909. d Non-accounting from June 1, 1908. c Including commission on box rants. f Accounting from Sept. 1, 1908. g Accounting from Dec. 1, 1908. h Accounting from Oct. I, 1908. i Accounting from Feb. 1, 1909. j Including 310 arrears, night duty. k Non-accounting from Jeb. 1, 1909.

APPENDIN C-Continued.

STATEMENT showing the Accounting Offices in operation, &c., in British Columbia—Concluded.

				9-10 EDWARD VII., A. 191
Allow- ance towards Rent, Fuel and Light.	& cts.	38 00 250 00 31 50 38 00 31 00		563 00 563 00 13 00 19 00 19 00
Forward Allow- ance.	\$ cts.	14 00	0 55	145 00
Salary.	& cts.	308 50 1,106 00 272 50 324 50 275 00	100 00 100	
Compensation paid to Post-masters on P.N. business.	S cts.	2 2 2 2 2 3 3 3 3 3 3 3 3 3 3 3 3 3 3 3	66 6 6 6 6 6 6 6 6 6 6 6 6 6 6 6 6 6 6	6 0 46 0 46 0 46 0 46 0 46 0 46 0 46 0
Compensation paid to Post-masters on S. B. business.	\$ cts.	46. 64	0 56	(8)
Compensation paid to Post masters on M. O. business.	\$ cts.	25 31 178 40 51 94 69 32 56 62	18 19 19 19 19 19 19 19 19 19 19 19 19 19	185 24 2 2 2 2 2 2 2 2 2 2 2 2 2 2 2 2 2 2
Total Amount of Postal Notes paid.	& cts.	60 00 459 56 139 05 48 00 43 60	72,524 64 47 65 69 33 77 77 77 75 75 60 00 627 39 627 39 627 38 63 00 83 00 83 00 83 00 83 00 83 00 83 00 83 00 83 00 83 00 83 00 83 00 84 00 85 00 85 00 86 00 87 00 87 00 87 00 87 00 87 00 87 00 87 00 87 00 87 00 87 00 87 00 87 00 87 00 87 00 87 00 87 00 87 00 87 00 87 00 87 00 87 00 87 00 87 00 87 00 87 00 87 00 87 00 87 00 87 00 87 00 87 00 87 00 87 00 87 00 87 00 87 00 87 00 87 00 87 00 87 00 87 00 87 00 87 00 87 00 87 00 87 00 87 00 87 00 87 00 87 00 87 00 87 00 87 00 87 00 87 00 87 00 87 00 87 00 87 00 87 00 87 00 87 00 87 00 87 00 87 00 87 00 87 00 87 00 87 00 87 00 87 00 87 00 87 00 87 00 87 00 87 00 87 00 87 00 87 00 87 00 87 00 87 00 87 00 87 00 87 00 87 00 87 00 87 00 87 00 87 00 87 00 87 00 87 00 87 00 87 00 87 00 87 00 87 00 87 00 87 00 87 00 87 00 87 00 87 00 87 00 87 00 87 00 87 00 87 00 87 00 87 00 87 00 87 00 87 00 87 00 87 00 87 00 87 00 87 00 87 00 87 00 87 00 87 00 87 00 87 00 87 00 87 00 87 00 87 00 87 00 87 00 87 00 87 00 87 00 87 00 87 00 87 00 87 00 87 00 87 00 87 00 87 00 87 00 87 00 87 00 87 00 87 00 87 00 87 00 87 00 87 00 87 00 87 00 87 00 87 00 87 00 87 00 87 00 87 00 87 00 87 00 87 00 87 00 87 00 87 00 87 00 87 00 87 00 87 00 87 00 87 00 87 00 87 00 87 00 87 00 87 00 87 00 87 00 87 00 87 00 87 00 87 00 87 00 87 00 87 00 87 00 87 00 87 00 87 00 87 00 87 00 87 00 87 00 87 00 87 00 87 00 87 00 87 00 87 00 87 00 87 00 87 00 87 00 87 00 87 00 87 00 87 00 87 00 87 00 87 00 87 00 87 00 87 00 87 00 87 00 87 00 87 00 87 00 87 00 87 00 87 00 87 00 87 00 87 00 87 00 87 00 87 00 87 00 87 00 87 00 87 00 87 00 87 00 87 00 87 00 87 00 87 00 87 00 87 00 87 00 87 00 87 00 87 00 87 00 87 00 87 00 87 00 87 00 87 00 87 00 87 00 87 00 87 00 87 00 87 00 87 00 87 00 87 00 87 00 87 00 87 00 87 00 87 00 87 00 87 00 87 00 87 00 87 00 87 00 87 00 87 00 87 00 87 00 87 00 87 00 87 00 87 00 87 00 87 00 87 00 87 00 87 00 87 00 87 00 87 00 87 00 87 00 87 00 87 00 87 00 87 00 87 00 87 00 87 00 87 00 87 00 87 00 87 00 87 00 87 00 87 00 87 00 87 00 87 00 87 00 87 00 87 00 87 00 87 00 87 00 87 00 87 00 87 00 87 00 87	370 8 8 8.45 15 143 15 15 143 80 80 80 83 83 84 84 84 84 84 84 84 84 84 84 84 84 84
Total Amount of Money Orders paid.	S cts.	1,076 89 9,007 50 3,411 57 3,498 13 2,301 92	1,050,116 87 50 460 50 460 38 10 28 85 959 34 6,529 37 1,480	
Number of Money Orders paid		231 166 136 88 86	27,74 20,77 111 12,75 12,75 14,75 14,75 14,75 14,75 14,75 14,75 14,75 14,75 14,75 14,75 14,75 14,75 14,75 14,75 14,75 14,75 14,75 14,75 14,75 14,75 14,75 14,75 14,75 14,75 14,75 14,75 14,75 14,75 14,75 14,75 14,75 14,75 14,75 14,75 14,75 14,75 14,75 14,75 14,75 14,75 14,75 14,75 14,75 14,75 14,75 14,75 14,75 14,75 14,75 14,75 14,75 14,75 14,75 14,75 14,75 14,75 14,75 14,75 14,75 14,75 14,75 14,75 14,75 14,75 14,75 14,75 14,75 14,75 14,75 14,75 14,75 14,75 14,75 14,75 14,75 14,75 14,75 14,75 14,75 14,75 14,75 14,75 14,75 14,75 14,75 14,75 14,75 14,75 14,75 14,75 14,75 14,75 14,75 14,75 14,75 14,75 14,75 14,75 14,75 14,75 14,75 14,75 14,75 14,75 14,75 14,75 14,75 14,75 14,75 14,75 14,75 14,75 14,75 14,75 14,75 14,75 14,75 14,75 14,75 14,75 14,75 14,75 14,75 14,75 14,75 14,75 14,75 14,75 14,75 14,75 14,75 14,75 14,75 14,75 14,75 14,75 14,75 14,75 14,75 14,75 14,75 14,75 14,75 14,75 14,75 14,75 14,75 14,75 14,75 14,75 14,75 14,75 14,75 14,75 14,75 14,75 14,75 14,75 14,75 14,75 14,75 14,75 14,75 14,75 14,75 14,75 14,75 14,75 14,75 14,75 14,75 14,75 14,75 14,75 14,75 14,75 14,75 14,75 14,75 14,75 14,75 14,75 14,75 14,75 14,75 14,75 14,75 14,75 14,75 14,75 14,75 14,75 14,75 14,75 14,75 14,75 14,75 14,75 14,75 14,75 14,75 14,75 14,75 14,75 14,75 14,75 14,75 14,75 14,75 14,75 14,75 14,75 14,75 14,75 14,75 14,75 14,75 14,75 14,75 14,75 14,75 14,75 14,75 14,75 14,75 14,75 14,75 14,75 14,75 14,75 14,75 14,75 14,75 14,75 14,75 14,75 14,75 14,75 14,75 14,75 14,75 14,75 14,75 14,75 14,75 14,75 14,75 14,75 14,75 14,75 14,75 14,75 14,75 14,75 14,75 14,75 14,75 14,75 14,75 14,75 14,75 14,75 14,75 14,75 14,75 14,75 14,75 14,75 14,75 14,75 14,75 14,75 14,75 14,75 14,75 14,75 14,75 14,75 14,75 14,75 14,75 14,75 14,75 14,75 14,75 14,75 14,75 14,75 14,75 14,75 14,75 14,75 14,75 14,75 14,75 14,75 14,75 14,75 14,75 14,75 14,75 14,75 14,75 14,75 14,75 14,75 14,75 14,75 14,75 14,75 14,75 14,75 14,75 14,75 14,75 14,75 14,75 14,75 14,75 14,75 14,75 14,75 14,75 14,75 14,75 14,75 14,75 14,75 14,75 14,75 14,75 14,75 14,75 14,75 14,75 14,75 14	\$\frac{2}{4}\frac{2}{8}\frac{2}{4}\frac{2}{8}\frac{2}{4}\frac{2}{4}\frac{2}{4}\frac{2}{4}\frac{2}{4}\frac{2}{4}\frac{2}{4}\frac{2}{4}\frac{2}{4}\frac{2}{4}\frac{2}{4}\frac{2}{4}\frac{2}{4}\frac{2}{4}\frac{2}{4}\frac{2}{4}\frac{2}{4}\frac{2}{4}\frac{2}{4}\frac{2}{4}\frac{2}{4}\frac{2}{4}\frac{2}{4}\frac{2}{4}\frac{2}{4}\frac{2}{4}\frac{2}{4}\frac{2}{4}\frac{2}{4}\frac{2}{4}\frac{2}{4}\frac{2}{4}\frac{2}{4}\frac{2}{4}\frac{2}{4}\frac{2}{4}\frac{2}{4}\frac{2}{4}\frac{2}{4}\frac{2}{4}\frac{2}{4}\frac{2}{4}\frac{2}{4}\frac{2}{4}\frac{2}{4}\frac{2}{4}\frac{2}{4}\frac{2}{4}\frac{2}{4}\frac{2}{4}\frac{2}{4}\frac{2}{4}\frac{2}{4}\frac{2}{4}\frac{2}{4}\frac{2}{4}\frac{2}{4}\frac{2}{4}\frac{2}{4}\frac{2}{4}\frac{2}{4}\frac{2}{4}\frac{2}{4}\frac{2}{4}\frac{2}{4}\frac{2}{4}\frac{2}{4}\frac{2}{4}\frac{2}{4}\frac{2}{4}\frac{2}{4}\frac{2}{4}\frac{2}{4}\frac{2}{4}\frac{2}{4}\frac{2}{4}\frac{2}{4}\frac{2}{4}\frac{2}{4}\frac{2}{4}\frac{2}{4}\frac{2}{4}\frac{2}{4}\frac{2}{4}\frac{2}{4}\frac{2}{4}\frac{2}{4}\frac{2}{4}\frac{2}{4}\frac{2}{4}\frac{2}{4}\frac{2}{4}\frac{2}{4}\frac{2}{4}\frac{2}{4}\frac{2}{4}\frac{2}{4}\frac{2}{4}\frac{2}{4}\frac{2}{4}\frac{2}{4}\frac{2}{4}\frac{2}{4}\frac{2}{4}\frac{2}{4}\frac{2}{4}\frac{2}{4}\frac{2}{4}\frac{2}{4}\frac{2}{4}\frac{2}{4}\frac{2}{4}\frac{2}{4}\frac{2}{4}\frac{2}{4}\frac{2}{4}\frac{2}{4}\frac{2}{4}\frac{2}{4}\frac{2}{4}\frac{2}{4}\frac{2}{4}\frac{2}{4}\frac{2}{4}\frac{2}{4}\frac{2}{4}\frac{2}{4}\frac{2}{4}\frac{2}{4}\frac{2}{4}\frac{2}{4}\frac{2}{4}\frac{2}{4}\frac{2}{4}\frac{2}{4}\frac{2}{4}\frac{2}{4}\frac{2}{4}\frac{2}{4}\frac{2}{4}\frac{2}{4}\frac{2}{4}\frac{2}{4}\frac{2}{4}\frac{2}{4}\frac{2}{4}\frac{2}{4}\frac{2}{4}\frac{2}{4}\frac{2}{4}\frac{2}{4}\frac{2}{4}\frac{2}{4}\frac{2}{4}\frac{2}{4}\frac{2}{4}\frac{2}{4}\frac{2}{4}\frac{2}\frac{2}{4}\frac{2}{4}\frac{2}{4}\frac{2}{4}\frac{2}{4}\frac{2}{4}\frac{2}{4}\frac{2}{4}\frac{2}{4}\frac{2}{4}\frac{2}{4}\frac{2}{4}\frac{2}{4}\frac{2}{4}\frac{2}{4}\frac{2}{4}\frac{2}{4}\frac{2}{4}\frac{2}{4}\frac{2}{4}\frac{2}{4}\frac{2}{4}\frac{2}{4}\f
Total Commission sion received from Public.	\$ cts.	102 19 752 96 93 21 278 01 118 23	8,698 31 33 00 60 69 69 83 23 23 77 11 77 11 115 01 115 01 208 27	
Total Amount of Money Orders issued,	& cts.	14,977 85 87,339 47 15,961 89 49,339 11 22,814 82	1,044,618 14 4,194 45 7,482 45 11,394 77 4,531 09 11,679 13 88,700 63 88,700 63 13,875 13 13,875 13 13,875 13 13,875 13 13,875 13	
Number of Money Orders issued.		625 4,337 1,257 1,699 1,394	19,270 452 829 1,087 1,032 3,618 1,068 1,068 1,528	: 67 : : :
Gross Postal Revenue.	\$ cts.	426 00 3,326 60 148 55 771 74 553 778	180,475 60 180,475 60 1,034 70 1,975 08 1,555 30 1,555 30 1,770 89 1,988 354	7,808 00 2,740 05 00 8,8,805 00 2,20 00 1,268 00 11,268 00 11,268 00 181 00 181 00 181 00 181 00 182 00 183 00 183 00 183 00 184 00 185 00 185 00 185 00 185 00 185 00 185 00 185 00 185 00 185 00 185 00 185 00 185 00 185 00 185 00 185 00 185 00 185 00 185 00 185 00 185 00 185 00 185 00 185 00 185 00 185 00 185 00 185 00 185 00 185 00 185 00 185 00 185 00 185 00 185 00 185 00 185 00 185 00 185 00 185 00 185 00 185 00 185 00 185 00 185 00 185 00 185 00 185 00 185 00 185 00 185 00 185 00 185 00 185 00 185 00 185 00 185 00 185 00 185 00 185 00 185 00 185 00 185 00 185 00 185 00 185 00 185 00 185 00 185 00 185 00 185 00 185 00 185 00 185 00 185 00 185 00 185 00 185 00 185 00 185 00 185 00 185 00 185 00 185 00 185 00 185 00 185 00 185 00 185 00 185 00 185 00 185 00 185 00 185 00 185 00 185 00 185 00 185 00 185 00 185 00 185 00 185 00 185 00 185 00 185 00 185 00 185 00 185 00 185 00 185 00 185 00 185 00 185 00 185 00 185 00 185 00 185 00 185 00 185 00 185 00 185 00 185 00 185 00 185 00 185 00 185 00 185 00 185 00 185 00 185 00 185 00 185 00 185 00 185 00 185 00 185 00 185 00 185 00 185 00 185 00 185 00 185 00 185 00 185 00 185 00 185 00 185 00 185 00 185 00 185 00 185 00 185 00 185 00 185 00 185 00 185 00 185 00 185 00 185 00 185 00 185 00 185 00 185 00 185 00 185 00 185 00 185 00 185 00 185 00 185 00 185 00 185 00 185 00 185 00 185 00 185 00 185 00 185 00 185 00 185 00 185 00 185 00 185 00 185 00 185 00 185 00 185 00 185 00 185 00 185 00 185 00 185 00 185 00 185 00 185 00 185 00 185 00 185 00 185 00 185 00 185 00 185 00 185 00 185 00 185 00 185 00 185 00 185 00 185 00 185 00 185 00 185 00 185 00 185 00 185 00 185 00 185 00 185 00 185 00 185 00 185 00 185 00 185 00 185 00 185 00 185 00 185 00 185 00 185 00 185 00 185 00 185 00 185 00 185 00 185 00 185 00 185 00 185 00 185 00 185 00 185 00 185 00 185 00 185 00 185 00 185 00 185 00 185 00 185 00 185 00 185 00 185 00 185 00 185 00 185 00 185 00 185 00 185 00 185 00 185 00 185 00 185 00 185 00 185 00 185 00 185 00 185 00 185 00 185 00 185 00 185 00 185 00 185 00 185 00 185
Name of Office.		Three Valley Trail Tront Lake Union Bay	Allyrided as follows):— Head Office. No. 1. Sub-office No. 2. No. 3. No. 3. No. 4. No. 5. No. 6. No. 7. No. 12. No. 14. No. 15. No. 15.	b West End  West End  West End  West End  Vernon  *Upivided as follows):— Head Office No. 1 Sub-Office No. 2  s Sub-Office No. 3  Victoria West  Wardner  Wardner  Whenca

0	ECC	ION	ΔΙ	DΔI	DE	2 N	. 24
S	E55	NOI	AL	PA!	アヒト	7 IN (	). 24

SESSION	IAL	PAPER	No. 24
88288	25	1	:12
55 48 64 48 84 66	7		: 23
- 00014	1,104		36
			:   =
10 00	50		:   8
91 : : :	207		27
	23		: 15
00000		1	
28888	98		: 15
157 70 300 210 340	416		:   9
	20,419		:   ;
282 111 888 09	:	i	: 15
\$0 \ \psi \ \psi \ \psi \ \psi \ \psi \ \psi \ \psi \ \psi \ \psi \ \psi \ \psi \ \psi \ \psi \ \psi \ \psi \ \psi \ \psi \ \psi \ \psi \ \psi \ \psi \ \psi \ \psi \ \psi \ \psi \ \psi \ \psi \ \psi \ \psi \ \psi \ \psi \ \psi \ \psi \ \psi \ \psi \ \psi \ \psi \ \psi \ \psi \ \psi \ \psi \ \psi \ \psi \ \psi \ \psi \ \psi \ \psi \ \psi \ \psi \ \psi \ \psi \ \psi \ \psi \ \psi \ \psi \ \psi \ \psi \ \psi \ \psi \ \psi \ \psi \ \psi \ \psi \ \psi \ \psi \ \psi \ \psi \ \psi \ \psi \ \psi \ \psi \ \psi \ \psi \ \psi \ \psi \ \psi \ \psi \ \psi \ \psi \ \psi \ \psi \ \psi \ \psi \ \psi \ \psi \ \psi \ \psi \ \psi \ \psi \ \psi \ \psi \ \psi \ \psi \ \psi \ \psi \ \psi \ \psi \ \psi \ \psi \ \psi \ \psi \ \psi \ \psi \ \psi \ \psi \ \psi \ \psi \ \psi \ \psi \ \psi \ \psi \ \psi \ \psi \ \psi \ \psi \ \psi \ \psi \ \psi \ \psi \ \psi \ \psi \ \psi \ \psi \ \psi \ \psi \ \psi \ \psi \ \psi \ \psi \ \psi \ \psi \ \psi \ \psi \ \psi \ \psi \ \psi \ \psi \ \psi \ \psi \ \psi \ \psi \ \psi \ \psi \ \psi \ \psi \ \psi \ \psi \ \psi \ \psi \ \psi \ \psi \ \psi \ \psi \ \psi \ \psi \ \psi \ \psi \ \psi \ \psi \ \psi \ \psi \ \psi \ \psi \ \psi \ \psi \ \psi \ \psi \ \psi \ \psi \ \psi \ \psi \ \psi \ \psi \ \psi \ \psi \ \psi \ \psi \ \psi \ \psi \ \psi \ \psi \ \psi \ \psi \ \psi \ \psi \ \psi \ \psi \ \psi \ \psi \ \psi \ \psi \psi			. 75
			: 1
•	:		.
0 03	:		: 25:
° : : : :	:		: 52
	:		; <del> </del>
62 17 27 52 52 52			- 12
18 6 14 1 13 8 13 8 44 5			: 12
H-H-4	:	1	: 5
	:		2,756,477 64 184,479 13 11,247 47 1,423 37 1,424 87 116,994 67 7,127 69 13,892 79
24888	:		:   ==
96 11 14 153 153	:		7.9
	:		÷ = = = = = = = = = = = = = = = = = = =
57.5			2
22.3.2.5.2.			- 5
758 224 383 2,593 1,465			
2,-		İ	: 99
	:		1 2
	:		
242 243	:		181
		1	25
			1 =
62888	:		. 88
28888	:		:   92
	:	,	.   3
30 22 20 30 30 30 30 30 30 30 30 30 30 30 30 30	· ·	1	·   <del>-  </del>
00000	:		50
5,313 2,834 6,060 4,693 15,736			: 8
్ బ్రబ్డ్ ఈ బ్	:		36,
	:		6,1
10 110110		1	110
351 351 342 090 090			. 57 #40
i,	:		. ±
OF 1 10 11	:	1	04 344,549 6,136,009 89 45,386 98 128,181
8528	40	597,370 78	S00 04
309 146 351 595	38,584	370	596,800
	38,	97,	96,8
		10	15
	12		
Wilmer. Windermere. Wycliffe. Yale.	Non-accounting Post Offices.	Less—Value of postage stamps affixed to postal	Totals
	T :	ost	
:::::	Z :	2 5	: :
	t;	of	
Te .	11 1	Hi.y	, x
me.	c 0	Val	Fotals
Wilmer Wyloffee Yale: Yale: Yale:	on-accounting Post Offices	du	T
Zill.	on- Off	ESS	no
ニニニンツ	Z		

d Salary, &c., entered in Auditor a Accounting from April 1, 1908. b Non-accounting from Sept. 1, 1908. c Commission to non-accounting offices, &c. General's Report. c Accounting from May 1, 1908. f Accounting from Oct. 1, 1908.

#### APPENDIX C—Concluded. YUKON.

and paid, and the amount of Commission thereon; the value of Postal Notes paid; and the Compensation, Salary and Allowances paid to the Postmaster at each Office respectively, during the year ended March 31, 1909. STATEMENT showing the Accounting Offices in operation, the Gross Postal Revenue, the number and amount of Money Orders issued

Forward Allow- Allow- ance. Fuel and Light.	cts.		
Salary. All an	e cts.		: : : :
Compensation paid to Post-masters on P. N. business.	& cus.		
Compensation paid to Post-masters on S. B. B. business.	& cts.		
Compen- sation paid to Post- masters on M. O. chusiness.	\$ cts.		:
Total Amount of Postal Notes paid.	\$ cts.	42 00 110 70 57 07 67 87 65 39 83 25 83 25 600 35 800 35 800 35	
Total Amount of Money Orders paid.	\$ cts.	1,370 92 2,952 19 6,952 75 2,260 07 2,260 07 11,733 82 11,733 82 68,823 53	-
Number of Money Orders paid.		25.5 25.5 25.5 25.5 25.5 36.5 36.5 36.5 36.5 36.5 36.5 36.5 3	:
Total Commission received from Public.	& cts.	168 59 171 44 171 44 182 50 312 30 55 61 66 66 692 70 83 847 32	:
Total C Amount of Money Orders r issued.	& cts.	21,132,09 20,282,43 10,485,635 320,635,638 40,945,78 6,789,54 57,685,28 57,685,28 486,619,04	
Number of Money Orders issued.		637 2855 7,306 7,306 713 219 240 1,878	:
Gross Postal Revenue.	& cts.	289 68 449 16 113,562 66 358 20 117 66 117 66 3,034 99 798 83 798 83 18,916 34 18,916 34	470 87
Name of Office.		Bonanza. Careross. Coareross. Coareros Dawrad. Granville. Hunker. White Horse. Non-ac co un t in g Post Offices. Less—Value of postage stamps affixed to postal notes. Totals.	Dead Letter Office

a Non-accounting from December 1, 1908. b Salary, &c., entered in Auditor General's Report.

#### APPENDIX D

#### REVENUE, SALARIES AND ALLOWANCES

IN CONNECTION WITH

NON-ACCOUNTING POST OFFICES



# APPENDIX D

# NON-ACCOUNTING POST OFFICES.

REVENUE Collected by, and Salaries and Allowances paid to Postmasters of Non-Accounting Post Offices in the Dominion of Canada during the year ended March 31, 1909.

Name of Post Office.	Electoral District.	Revenue.	Salary (based on revenue of previous year.)	Forward Allow- ance.	Rent Allow- ance.
		\$ cts.	\$ cts.	\$ ets.	\$ cts.
Abenakis	Pictou         N.S           Grey, S. R         0           Inverness         N.S           Bruce, N.R         0           Souris         M           Lincoln         0           Kings         P.E.J           Yarmouth         N.S           Prince         P.E.J           Norfolk         0           Digby         N.S           Kent         N.B           Kent         N.B           Simcoc, S.R         0           Inverness         N.S           York         N.B           Grenville         0           Qu'Appelle         Sask           Bruce, N.R         0           Brome         Q           Kent         N.B           Battleford,         Sask           Megantic         Q           Portage la Prairie         M           Antigonishe         N.S           Middlesex, N.R         0           Yale & Caribou         B.C           Renfrew, S.R         0           Renfrew, S.R         0           Renfrew, S.R         0	52 00 213 25 339 66 81 54 26 50 46 09 20 00 69 40 17 00 85 00 111 05 16 20 37 00 143 70 56 75 75 50 35 40 10 00 126 59 31 75 237 75 165 03 30 19 19 00 167 90 152 60 93 16 92 01 25 50 11 00	47 00 117 00 117 450 39 00 35 00 35 00 35 00 35 00 35 00 35 00 35 00 35 00 35 00 35 00 35 00 35 00 35 00 35 00 35 00 35 00 35 00 35 00 35 00 35 00 35 00 35 00 35 00 35 00 35 00 35 00 35 00 35 00 35 00 35 00 35 00 35 00 35 00 35 00 35 00 35 00 35 00 35 00 35 00 35 00 35 00 35 00 35 00	3 00 8 00 18 00	6 00 6 00 13 00 6 00 6 00 6 00 6 00
α Advance	Algoma, E. R. O Medicine Hat Alta Antigonishe N.S Queens. P. E. I Antigonishe N.S Victoria Alta	23 75 79 50 158 00 7 29 27 25 115 70 25 00	24 06 35 00 70 00 35 00 35 00 56 00 ††58 33	16 00	6 00
* Winter office has been made a		Including	290 night o	llowance	++ Includ

# APPENDIX D-Continued.

Name of Post Office.	Electoral District.	Revenue.	Salary (based on revenue of previous year).	Forward Allow- ance-	Rent Allow- ance.
		\$ cts.	\$ cts.	\$ ets.	\$ cts.
Ahuntsic. d Aikensville Aiselie Glen Aird Airile Air Line Junction Aitkin's Ferry Akerly. Alain Alaindale. Alainbourg. Alba. Albany Albany Cross. Alberty Plains Albert Bridge. Albert Canyon Albert Mines Albert Mines Albert Mines Alberton o Alberton o Alberton Albion. Albion. Albion. Albion. Albion. Aldion. Aldion. Aldorn Aldion. Aldorn Alder River Alder River Alder River Aldersville Aldersville Aldersville Aldersville Alderdale Alderdale Aldersville Alderdale Alderdale Alderdale Alderdale Alderdale Aldersville Alderdale Aldersville Aldina Aldouane Aldred. Alexandra Alexandra Alexandria Alexandria Alexandria Alexandria Alexandria Alexis Creek Alford Junction Alfred Centre Algonquin Park Alice.	Nipissing O Renfrew, N.R O Prince Albert Sask Westmoreland. N. B Yale & Caribou. B.C Saskatoon. Sask	49 50 162 50 48 75 15 20 38 00 47 75 56 00 179 93 17 50 26 00 21 00 21 00 48 27 186 95 180 95 150 75 151 13 203 00 215 50 14 50 38 13 160 45 76 50 31 00 43 00 44 95 22 51 45 00 179 98 47 31 4 46 286 48 45 50 19 00 17 50 18 00 17 50 19 00 17 50 19 00 17 50 19 00 17 50 17 50 19 00 17 50 19 00 17 50 19 00 17 50 19 00 17 50 19 00 17 50 19 00 17 50 19 00 17 50 19 00 17 50 19 00 17 50 19 00 17 50 19 00 17 50 19 00 17 50 19 00 17 50 19 00 17 50 19 00 17 50 19 00 17 50 19 00 17 50 18 00 19 00 19 57 30 51 10 00 30 51 10 00 30 61 31 00 31 00 31 00 31 00 31 00 31 00 31 00 31 00 31 00 31 00 31 00 31 00 31 00 31 00 31 00 31 00 31 00 31 00 31 00	35 00 99 00 35 00 35 00 35 00 35 00 35 00 35 00 35 00 35 00 35 00 35 00 35 00 35 00 35 00 35 00 35 00 35 00 35 00 35 00 35 00 35 00 35 00 35 00 35 00 35 00 35 00 35 00 35 00 35 00 35 00 35 00 35 00 40 00 41 00 35 00 35 00 35 00 44 00 35 00 35 00 35 00 35 00 44 00 35 00 35 00 35 00 35 00 35 00 35 00 44 00 35 00 35 00 35 00 35 00 35 00 35 00 35 00 35 00 35 00 35 00 35 00 35 00 35 00 35 00 35 00 35 00 35 00 35 00 35 00 35 00 35 00 35 00 35 00 35 00 35 00 35 00 35 00 35 00 35 00 35 00 35 00 35 00 35 00 35 00 35 00 35 00 35 00 35 00 35 00 35 00 35 00 35 00 35 00 35 00 35 00 35 00 35 00 35 00 35 00 35 00 35 00 35 00 35 00 35 00 35 00 35 00 35 00 35 00 35 00 35 00 35 00 35 00 35 00 35 00 35 00 35 00 35 00 35 00 35 00 35 00 35 00 35 00 35 00 35 00 35 00 35 00 35 00 35 00 35 00 35 00 35 00 35 00 35 00 35 00 35 00 35 00 35 00 35 00 35 00 35 00 35 00 35 00 35 00 35 00 35 00 35 00 35 00 35 00 35 00 35 00 35 00 35 00 35 00 35 00 35 00 35 00 35 00 35 00 35 00 35 00 35 00 35 00 35 00 35 00 35 00 35 00 35 00 35 00 35 00 35 00 35 00 35 00 35 00 35 00 35 00 35 00 35 00 35 00 35 00 35 00 35 00 35 00 35 00 35 00 35 00 35 00 35 00 35 00 35 00 35 00 35 00 35 00 35 00 35 00 35 00 35 00 35 00 35 00 35 00 35 00 35 00 35 00 35 00 35 00 35 00 35 00 35 00 35 00 35 00 35 00 35 00 35 00 35 00 35 00 35 00 35 00 35 00 35 00 35 00 35 00 35 00 35 00 35 00 35 00 35 00 35 00 35 00 35 00 35 00 35 00 35 00 35 00 35 00 35 00 35 00 35 00 35 00 35 00 35 00 35 00 35 00 35 00 35 00 35 00 35 00 35 00 35 00 35 00 35 00 35 00 35 00 35 00 35 00 35 00 35 00 35 00 35 00 35 00 35 00 35 00 35 00 35 00 35 00 35 00 35 00 35 00 35 00 35 00 35 00 35 00 35 00 35 00 35 00 35 00 35 00 35 00 35 00 35 00 35 00 35 00 35 00 35 00 35 00 35 00 35 00 35 00 35 00 35 00 35 00 35 00 35 00 35 00 35 00 35 00 35 00 35 00 35 00 35 00 35 00 35 00 35 00 35 00 35 00 35 00 35 00 35 00 35 00 35 00 35 00 35 00 35 00 35 00 35 00 35 00 35 00 35 00 35 00 35 00 35 00 35 00 35 00 35 00 35 00 35 00 35 00 35 00 35 00 35 00 35 00 35 00 35 00 35 00 35 00 30 30 30 30 30 30 30 30 30 30 30 30 3	50 00 50 00 10 00	6 00 6 00 6 00 6 00 6 00 6 00 13 00 13 00
Allandale	YorkN.B		35 00   allowance. ened 1-1-09		uding \$12 ned 1-6-08.

# APPENDIX D-Continued.

Name of Post Office.	Electoral District.	Revenue.	Salary (based on revenue of previous year).	Forward Allow- ance.	Rent Allow- ance.
		\$ ets.	\$ ets.	\$ cts.	\$ cts.
Allanlea	DauphinM	3 00	35 00		
Allan's Corners.	Chateauguay Q Lanark, S.R O	151 00	++104 00		
Allan's Mills	BonaventureQ	106 00 49 30	48 00 35 00		
AllardAllen	Frontenac	20 00	35 00		
c Allen Grove	Yale-Cariboo B.C	10 80	35 00		
Allendale	Shelburne & Queens . N.S	232 96	100 00		13 00
Allen's Mills	Portneuf	$60 69 \\ 117 19$	$\begin{array}{cccccccccccccccccccccccccccccccccccc$		
Allisonville.	Prince Edward0	117 19 112 00	41 00		
Alliance	Middlesex, W.RO	89 00	37 50		
Alliston	King P. E. I	50 05	35 00		
Alloa	PeelO	72 30 19 00	35 00 35 00		
Allumette Island	Victoria & Haliburton O Pontiac Q	72 00	35 00		
Alluvia	New WestminsterB.C	28 13	35 00		
Alma	PictouN.S	97 60	54 00		6.00
Alma	Prince P. E. I	114 60	‡60 00	3 00	
Almasippi	MacdonaldM ChamplainQ	24 00 50 65	35 00 36 00		
Almira.	York, C.R	70 00	35 00		
Alpha	Qu'Appelle Sask	39 80	35 00		
Alpine	Dauphin	40 15	35 00		
Alport	Muskoka O	120 35	48 00		
Alsfeldt.	Parry Sound O Grey, S.R	17 50 292 53	$\begin{array}{cccccccccccccccccccccccccccccccccccc$		
	Assiniboia Sask	37 75	35 00		
Althorpe	Lanark, S.RO	26 25	35 00		
Alton	Colchester N.S	62 10	35 00		
Altona	Ontario, S. R O	78 67	50 00		
Alvena.	BromeQ SaskatoonSask	158 89 17 00	55 00 35 00		
Alward		16 97	35 00		
Amaranth Station	Dufferin	28 40	35 00		
Amber	York, C.R	35 25	35 00		
Amberley	Huron, W. R	159 86	78 00	5 00	
Ambleside	Norfolk	20 33 35 50	35 00 +28 66		
u Ambrose	CumberlandN.S	57 50	36 00		
Amiens	Middlesex, N.RO	35 00	35 00		
Amirault Hill	YarmouthN.S	89 00	38 00		
b Amisk	Strathcona Alta	75 61	30 75		
Ammon	Westmoreland N. B Perth, N. R O	6 00 89 09	35 00 41 00		
Anagance Ridge	Kings & AlbertN.B	18 25	35 00		
Anaham Lake	Comox-Atlin B.C	15 00	35 00		
Ancienne Lorette	Quebec Q	225 25	98 00	1 00	
Anderson	Perth, S.R	122 71	54 00	1 50	6 00
Anderson's Corners	WestmerelandN.B HuntingdonQ	$\frac{22}{74} \frac{00}{25}$	35 00 35 00		
Andrew.	VictoriaAlta	168 50	82 00	25 00	6 00
Andrewsville	Lanark, S.R	60 00	35 00		
Anerley	MoosejawSask	120 03	35 00		
Angove	MackenzieSask	15 75	35 00 69 00		6 00
Ange Gardien		164 50 178 00	71 00	14 00	6 00
Angus Ridge.	StrathconaAlta	44 55	35 00		
Angus Ridge.	HumboldtSask	152 56	66 00		6 00
Annan	Grey, NR O	181 00	92 00		
+ Including \$6,60 night allowance	ce. †† Including \$15	night allow	ance.	# Including	g \$12 night

# APPENDIX D—Continued.

Non-Accounting Post Offices—Revenue, Salaries and Allowances—Continued.

Name of Post Office.	Electoral District.	Revenue.	Salary (based on revenue of previous year).	Forward Allow- ance.	Rent Allow- ance,
		\$ ets.	\$ cts.	\$ cts.	\$ cts.
	Pontiac	13 00	35 00		
Annidale	Sunbury & Queens. N.B.	44 20	35 00	20 00	
Annis	Yale-CaribooB.C Hastings, W.RO	86 65 75 30	$\begin{array}{c ccccccccccccccccccccccccccccccccccc$		
Ansonia	Algoma, E.RO	6 00	35 00		
α Antelope	MoosejawSask	41 00	17 50		
Anten Mills	MoosejawSask Simcoe, N.RO	99 00	44 00		
Antigonishe Harbour	AntigonisheN.S	31 79	35 00		
Antigonishe Harbour (south side) Antioch	AntigonisheN.S	$\begin{array}{ccc} 12 & 00 \\ 9 & 00 \end{array}$	35 00 34 02		
Antrim	Muskoka O Halifax N.S	17 50	35 00		
Antrim	CarletonO	154 99	93 00		
Anvil Island	Comox AtlinB.C	11 75	35 00		
Appin Road	QueensP.E.I	29 00	35 00		
ApplebyAppleby Corner	HaltonO	$146 18 \\ 35 25$	$72\ 00$ $35\ 00$		6 00
Appledore	NipissingO Kent, E.RO	15 00	35 00		
Apple Grove	Stanstead	33 75	35 00		
Apple River	CumberlandN.S	128 75	‡130 00	15 00	6 00
Appleton	Lanark, N.R	276 21	137 50		13 00
Apto	Simcoe, N.R	47 25	34 50		
Aratc Arawana	ReginaSask BrandonMan	$\begin{array}{c} 14 \ 00 \\ 40 \ 12 \end{array}$	35 00 34 50	*****	
Arbakka	ProvencherMan	56 13	35 00		
Arbury	HumboldtSask	61 00	35 00		
Archer	DundasO	23 90	35 00		
Archibald	ColchesterN.S	24 10	35 00		
Archibald Settlement	RestigoucheN.B SelkirkM	$17 00 \\ 100 10$	35 00 35 00		
Ardness	PictouN.S	23 00	35 00		
Ardoch	FrontenacO	114 25	69 00		6 00
Ardtrea	Simcoe, E.R	65 00	35 00		
Arelee	BattlefordSask	35 00	35 00		
Argentite $dA$ rgentenay		94 25 11 03	152 14 ++36 73		
Argyle		46 30	35 00		
Argyle	YarmouthN.S	87 15	*43 00	16 00	
Argyle	Macdonald	77 10	35 00		
Argyle Head		95 00	*44 00		
Argyle Shore		$\begin{array}{c ccccccccccccccccccccccccccccccccccc$	35 00 42 00		
Ariel	Parry SoundO	11 45	35 00		
b Ariss		59 75	27 80		
Arisaig	AntigonisheN.S	2 00	35 00		
Arkell		116 00	46 00		
Arklan	Lanark, N.RO Simcoe, S.RO	$\begin{array}{c c} 9 & 50 \\ 21 & 00 \end{array}$	35 00 35 00		
Arlington	KingsN.S	16 00	35 00		
Arlington	PrinceP.E.I	29 25	35 00		
Arlington Beach	HumboldtSask	81 51	37 00		
Arlington Hotel	Comox AtlinB.C	111 75	39 00		
Armadale	York, C.RO	40 35 53 30	35 00 35 00	4 00	
Armand	Kings P.E.I TémiscouataQ	216 07	86 00		6 00
Armitage	York, N.R	45 40	35 00		
Armitage	CarletonN.B	23 00	35 00		
Armstrong	Kings & Albert N. B	7 00	35 00	1	

g Including \$12 night allowance. †† Including \$1.73 arrears salary. ‡ Including \$40 night allowance. ** Including \$8 night allowance. † Including \$20 night allowance. a Opened 1-10-08. b Opened 15-6-08. c Late Ebor. d Cosed 8-10-08.

### APPENDIX D-Continued.

Name of Post Office.	Electoral District.	Revenue.	Salary (based on revenue of previous year).	Forward Allow-	Rent Allow- ance.
		\$ ets.	S ets.	\$ ets.	\$ ets.
Armstrong	BeauceQ	11 00	35 00	3 00	
Armstrong's Brook	Restigouche N.B	59 10	35 00		
Armstrong's Corner	Sunbury & Queens N. B	60 00	36 00		
Armstrong's Mills	Wellington, S.RO	20 00	35 00		
Arner	Essex, S.R	149 05	67 00		6 00
Arnes	Shelbunna & Oussen 3° S	$\frac{60\ 00}{27\ 00}$	35 00 35 00		
Arnott	Grov E R	130 25	62 00		6 00
Arnstein		139 05	69 00		6 00
Aroostook Junction	VictoriaN.B	246 41	144 00	16 00	13 00
Arrandale	Comox AtlinB.C	72 78	45 00		
a Arrow Park	Kootenay B.C	64 91	11 66		
Arrowton	Marquette		35 00		
d Arrowwood	Macleod Alta	12 00	2 91		
Arthurette	VictoriaN.B	84 33	35 00		
Arthurvale	Red DeerAlta BellechasseQ	69 74 38 12	38 00 35 00	4.00	
e Artland	Battleford Sask	e7 00	35 00		
Ascot Corner.		314 71	†163 00	6 00	13 00
Asessippi		165 95	69 00		6 00
Ash	HaltonO	62 70	35 00		
Ashdad	Renfrew, S.R	76 75	35 00		
Ashdale	AntigonisheN.S	4 00	35 00		
Ashfield	Inverness	35 00	35 0)		
b Ashtord	BattlefordSask	17 00 100 20	26 25		
Ashgrove Ashiand	Halton	20 75	58 00 35 00		0 00
Ashley.		25 75	35 00		
Ashmore	Digby N.S	81 00	35 00		
Ashmore. Ashouapmouchouan	Chicoutimi & Saguenay Q	21 00	35 00	1 35	
c Ashton Station	Lanark, S. K	49 91	11 66		
Asker	Red DeerAlta	115 50	35 00		
Askilton	Inverness	15 00	35 00		
Aspdin	MuskokaO	121 70	75 00		6 00
Aspen	GuysboroughN.S	72.75 $61.12$	*52 00 35 00	3 00	
Aspen Grove	Lunanhura XS	18 50	945 00		
Assametquaghan		37 05	35 00		
Asselstine		32 05	35 00		
Aston Junction	Nicolet ()	87 00	51 00		6 00
Aston Station	NicoletQ	110 55	70 00		0.00
Astorville	Nipissing	138 50	39 00		
Astwood	MackenzieSask	96 17	40 00		
Atalanta	QuebecQ Ontario, S.R	28 50 29 25	35 00		
Athalmer	KootenayB.C	251 53	$\begin{array}{c} 35 & 00 \\ 128 & 00 \end{array}$		13 00
Athelstan.	HuntingdonQ	366 00	++236 00		19 00
Atherton	NorfolkO	38 03	42 00		
Athlone	Simcoe, S.R	153 00	69 00		
Athol	Glengarry	107 00	44 00		
Atikokan	Thunder Bay & Rainy-	0.			
A 41-1	River O	300 33	**161 43		19 00
	Lambton, E.RO	64 00	35 00 35 00		
Atkinson		39 25 28 50	35 00		
Attercliffe		159 73	125 00		
## T1-1: 510 09 1:14 11					and and and a

^{**} Including \$10.93 night allowance. † Including \$20 night allowance. † Including \$65 night allowance, \$20 of which is arrears. ‡ Including \$15 night allowance. * Including \$16 night allowance. of Credit for a new office not yet opened. * a Opened 1-1208. * Depend 1-7-08. * Opened 1-12-08. * d Opened 1-3-69.

# APPENDIX D-Continued.

			Allowances—Continued.
Name of Post Office.	Electoral District.	Revenue.	Salary (based on Forward revenue of Allow-previous year).
	-	\$ cts.	\$ cts. \$ cts. \$ c
Attercliffe Station	(Haldiman )		\$ cts. \$ cts. \$ c
Atwater	HaldimandO SaltcoatsSask	160 72	91 00   14 00   6
Atwell	Macdonald M	24 01 59 50	2 91
Atwood's Brook.	Shelburne & Queens N S	63 09	35 00 35 00
Aubigny	Provencher M	54 65	35 00
Auburn	ChateauguayQ	174 55	++103 00   6
Auburndale,	Queens. P.E.I Lunenburg N.S	19 00	35 00
Auburndale	Strathcona Alta	$\begin{array}{c ccccccccccccccccccccccccccccccccccc$	35 00
Auburnton	AssimiboiaSask	6 92	$\begin{array}{c ccccccccccccccccccccccccccccccccccc$
Audet. Audley	Beauce. ()	77 63	35 00 35 00
Audrey.	Untario, S.R	57 75	35 00
lugnrim	Assiniboia. Sask Lambton, E.R. O	30 70	35 00 [
Lugsburg	Renfrew, N. R O	45 00   51 20	35 00
Augustine Cove.	Trince P E II	67 40	
Auld Auld's Cove	Essex, S.R	60 35	e47 00
	Guysborough. N.S.	12 25	35 00
Verv's Portago	Portneuf. Q	94 25	53 00   6 0
Voca	York N.B	74 25 152 00	35 00
***************************************	Eigin, E.R.	173 00	$\begin{array}{c ccccccccccccccccccccccccccccccccccc$
	Megantic ()	22 10	97 50 9 5
vondale	rertn, S.R	80 30	35 00
vondale	rictou	43 50	35 00
vongale	Carleton . N. B Queens P.E. I	86 42	42 00
Volidale Station	Pictou N.S	35 00 45 00	35 00
***************************************	Qu'Appelle Sask	76 40	35 00 2 00
vonport	Kings & Albert N. B	41 71	35 00
Vonry	Kings. N.S Lambton, W.R. O	62 75	35 00
vonton	Perth, S.R	16 00	35 00
weine	Portage la Prairie M	$\begin{array}{c ccccccccccccccccccccccccccccccccccc$	86 00 40 00 6 00
	Carry Sound (1)	44 20	35 00 35 00
	Inunder Bay & Rainv.		
zilda	River O Algoma, E.RO	45 45 121 10	35 00
ACCARO	Shelburne & O		54 00
ack Bay	Shelburne & Queens, N.S.	130 00	$b72 00   \dots   6 00$
ack Lands		$\begin{bmatrix} 173 & 75 \\ 8 & 00 \end{bmatrix}$	108 00
		12 00	147 00
Baddeck Bay	North Cape Breton and	-2 00	T40 00
ddeck Bridge	Victoria	35 00	d41 00 8 00
ddeck River, North Branch	Victoria N.S	28 00	35 00
	Wist Steel Breton and	12 00	35 00
	v ictoria		
ddowwobbi	VictoriaN.S retoria & Haliburton.O		05 00
ddow	ictoria & Haliburton.O	53 55 89 77	35 00 ‡49 97
ddowwobbi	rovencherM LackenzieSask	53 55	35 00

d Opened 1-3-09. †† Including \$15 night allowance. ε Including \$12 night allowance. \$5 night allowance from March 1, '08 to January 25, '09. † Including \$10 night allowance. b Including \$6 night allowance for summer season, 1908. ‡ Including \$7.97 night allowance.

# APPENDIX D-Continued.

Name of Post Office.   Electoral District.   Revenue.   Salary   Cased on previous   Allow ance.   Section   Section   Section   Section   Section   Section   Section   Section   Section   Section   Section   Section   Section   Section   Section   Section   Section   Section   Section   Section   Section   Section   Section   Section   Section   Section   Section   Section   Section   Section   Section   Section   Section   Section   Section   Section   Section   Section   Section   Section   Section   Section   Section   Section   Section   Section   Section   Section   Section   Section   Section   Section   Section   Section   Section   Section   Section   Section   Section   Section   Section   Section   Section   Section   Section   Section   Section   Section   Section   Section   Section   Section   Section   Section   Section   Section   Section   Section   Section   Section   Section   Section   Section   Section   Section   Section   Section   Section   Section   Section   Section   Section   Section   Section   Section   Section   Section   Section   Section   Section   Section   Section   Section   Section   Section   Section   Section   Section   Section   Section   Section   Section   Section   Section   Section   Section   Section   Section   Section   Section   Section   Section   Section   Section   Section   Section   Section   Section   Section   Section   Section   Section   Section   Section   Section   Section   Section   Section   Section   Section   Section   Section   Section   Section   Section   Section   Section   Section   Section   Section   Section   Section   Section   Section   Section   Section   Section   Section   Section   Section   Section   Section   Section   Section   Section   Section   Section   Section   Section   Section   Section   Section   Section   Section   Section   Section   Section   Section   Section   Section   Section   Section   Section   Section   Section   Section   Section   Section   Section   Section   Section   Section   Section   Section   Secti			-			
Revenue				Salary		
Baic de la Trinité	Name of Post Office.	Electoral District.	Revenue.	(based on revenue of	Allow-	Allow-
Baie de la Trinité.   Chicoutini & Saguenay   23 25   145 00     Baie des Bacons.   Chicoutini & Saguenay   20 68   35 00     Baie des Bacohes   Charlevoix   Q   16 75   145 00     Baie des Rechers   Charlevoix   Q   16 75   145 00     Baie d'Urfe.   Jacques Cartier   Q   10 00   20 00     Baie Verte Road   Westmoreland   N.B   21 00   35 00     Baildon   Moosejaw   Sask   48 00   35 00   35 00     Baildon   Moosejaw   Sask   48 00   35 00   30 00     Bairdwille.   Charlotte   N.B   31 00   35 00   30 00     Bairdwille.   Victoria   N.B   42 85   35 00   6 00   0     Bairdwille.   Victoria   N.B   42 85   35 00   6 00   0     Baker   Kootenay   B.C   138 55   65 00   6 00   0     Baker Settlement.   Lunenburg   N. S   78 00   37 50   0     Balcomo.   Vale Carebon   B.C   214 88   78 00   6 00     Balcomo.   Vale Carebon   B.C   214 88   78 00   6 00     Balcomo.   Vale Carebon   B.C   214 88   78 00   6 00     Balcomi   Went, W.R   O   156 00   71 50   6 00     Balcomi   Went, W.R   O   156 00   71 50   6 00     Balcomi   Went, W.R   O   156 00   71 50   6 00     Balcomi   Went, W.R   O   156 00   71 50   6 00     Balcomi   Went, W.R   O   156 00   71 50   6 00     Balcomi   Went, W.R   O   156 00   71 50   6 00     Balcomi   Went, W.R   O   156 00   71 50   6 00     Balcomi   Went, W.R   O   156 00   71 50   6 00     Balcomi   Went, W.R   O   156 00   71 50   6 00     Balcomi   Went, W.R   O   156 00   71 50   6 00     Balcomi   Went, W.R   O   156 00   71 50   6 00     Balcomi   Went, W.R   O   156 00   71 50   6 00     Balcomi   Went, W.R   O   156 00   71 50   6 00     Balcomi   Went, W.R   O   156 00   71 50   6 00     Balcomi   Went, W.R   O   156 00   71 50   6 00     Balcomi   Went, W.R   O   156 00   71 50   6 00     Balcomi   Went, W.R   O   156 00   71 50   6 00     Balcomi   Went, W.R   O   156 00   71 50   6 00     Balcomi   Went, W.R   O   156 00   71 50   71 50     Balcomi   Went, W.R   O   156 00   71 50   71 50     Balcomi   Went, W.R   O   150 00   71 50   71 50     Balcomi   Went, W.R   O					ance.	ance.
Baie de la Trinité.   Chicoutini & Saguenay   23 25   145 00     Baie des Bacons.   Chicoutini & Saguenay   20 68   35 00     Baie des Bacohes   Charlevoix   Q   16 75   145 00     Baie des Rechers   Charlevoix   Q   16 75   145 00     Baie d'Urfe.   Jacques Cartier   Q   10 00   20 00     Baie Verte Road   Westmoreland   N.B   21 00   35 00     Baildon   Moosejaw   Sask   48 00   35 00   35 00     Baildon   Moosejaw   Sask   48 00   35 00   30 00     Bairdwille.   Charlotte   N.B   31 00   35 00   30 00     Bairdwille.   Victoria   N.B   42 85   35 00   6 00   0     Bairdwille.   Victoria   N.B   42 85   35 00   6 00   0     Baker   Kootenay   B.C   138 55   65 00   6 00   0     Baker Settlement.   Lunenburg   N. S   78 00   37 50   0     Balcomo.   Vale Carebon   B.C   214 88   78 00   6 00     Balcomo.   Vale Carebon   B.C   214 88   78 00   6 00     Balcomo.   Vale Carebon   B.C   214 88   78 00   6 00     Balcomi   Went, W.R   O   156 00   71 50   6 00     Balcomi   Went, W.R   O   156 00   71 50   6 00     Balcomi   Went, W.R   O   156 00   71 50   6 00     Balcomi   Went, W.R   O   156 00   71 50   6 00     Balcomi   Went, W.R   O   156 00   71 50   6 00     Balcomi   Went, W.R   O   156 00   71 50   6 00     Balcomi   Went, W.R   O   156 00   71 50   6 00     Balcomi   Went, W.R   O   156 00   71 50   6 00     Balcomi   Went, W.R   O   156 00   71 50   6 00     Balcomi   Went, W.R   O   156 00   71 50   6 00     Balcomi   Went, W.R   O   156 00   71 50   6 00     Balcomi   Went, W.R   O   156 00   71 50   6 00     Balcomi   Went, W.R   O   156 00   71 50   6 00     Balcomi   Went, W.R   O   156 00   71 50   6 00     Balcomi   Went, W.R   O   156 00   71 50   6 00     Balcomi   Went, W.R   O   156 00   71 50   6 00     Balcomi   Went, W.R   O   156 00   71 50   6 00     Balcomi   Went, W.R   O   156 00   71 50   6 00     Balcomi   Went, W.R   O   156 00   71 50   71 50     Balcomi   Went, W.R   O   156 00   71 50   71 50     Balcomi   Went, W.R   O   150 00   71 50   71 50     Balcomi   Went, W.R   O						
Baie des Bacons			\$ ets.	\$ cts.	\$ cts.	\$ cts.
Baie des Rochers   Charlevoix   Q   16 75   #155 00	Baie de la Trinité	Chicoutimi & SaguenayQ				
Baie d'Urfe	Baie des Bacons	Charlesoir & SaguenayQ				
Baie Verte Road			10 00	20 00		
Baillie	Baie Verte Road	WestmorelandN.B		35 00		
Bairdsville.						
Baker						
Baker Settlement.						
Balcomo.   Yale Carebon   B.C   214 88   78 00   6 00   Baldown   Kent, W.R.   O   82 10   33 00     Baldown   York, N.R.   O   156 00   71 50   6 00   Baldwin's Mills   Stanstead   O   156 00   71 50   6 00   Baldwin's Moad   Kings.   P.E.   1 30 0   35 00   Baldwin's Road   Kings.   P.E.   1 30 0   35 00   Bald Hill   Sunbury & Queens   N.B   8 00   5 83   Baleine   South Cape Breton   N.S   8 70   35 00   Balfour   Prince Edward   O   14 00   145 00   Balfour   Kootenay   B.C   40 15   35 00   Balfour   Kootenay   B.C   40 15   35 00   Balfour   Kootenay   B.C   40 15   35 00   Balfour   King & Albert   N.B   25 75   35 00   Balfour   Stanstead   York, N.R.   O   250 31   112 50   13 00   Ballantrae   York, N.R.   O   250 31   112 50   13 00   Ballantyne's Cov.   Antigonishe.   N.S   60 00   45 00   Ballantyne's Station   Frontenac   O   15 50   35 00   Ballyuff   Durham   O   88 25   35 00   Ballyuff   Durham   O   88 25   35 00   Ballmoral   Haldimand   O   14 00   75   46 50   Balmoral   Haldimand   O   14 00   7123 00   6 00   Balmoral   Richmond   N.S   19 00   35 00   Balmoral   Richmond   N.S   19 00   35 00   Balmoral   Richmond   N.S   19 00   35 00   Balmoral   Richmond   N.S   19 00   35 00   Balsam   Bay   Selkirk   M   21 32   35 00   Balsam Bay   Selkirk   M   21 32   35 00   Balsam Bay   Selkirk   M   21 32   35 00   Balsam Lake   Victoria & Haliburton   O   120   50   35 00   Balsam Lake   Victoria & Haliburton   O   22 00   35 00   Balsam Lake   Victoria & Haliburton   O   20 0   35 00   Balsam Lake   Victoria & Haliburton   O   20 0   35 00   Balsam Sancor   N.R   O   104 00   45 00   Balmora   Renfrew   S.R   O   104 00   45 00   Balmora   Renfrew   S.R   O   104 00   45 00   Balmora   Sancor   Saltocats   Sask   20 00   35 00   Balmora   Sancor   N.R   0   104 00   45 00   Banberg   Waterloo, N.R   O   104 00   45 00   Banbara   Sancor   Saltocats   Sask   20 00   35 00   Banbara   Sancor   Saltocats   Sask   20 00   35 00   Banbara   Ordan   Sancor   Saltocats   Sask   20 00   35 0			78 60	35 00		
Baldoon	Balaclava	Grey, N.Ř				
Baldwin's Road	Balcomo	Yale CarebouB.C	214 88			
Baldwin's Road	Reldwin	Vork N R	156 00			6.00
Baldwin's Road	Baldwin's Mills	Stanstead	334 15			13 00
Baleine	Baldwin's Road	Kings P.E.I.	13 00			
Balfour	a Bald Hill	Sunbury & QueensN.B				
Balfour   Kootenay   B. C   40 15   35 00		Prince Filmerd O				
Balfron   King & Albert   N.B   25 75   35 00   10 50     Baljennie   Battleford   Sask   20 13   35 00   10 50     Ballantyne   Sask   20 13   35 00   10 50     Ballantyne   Sask   20 13   35 00   10 50     Ballantyne   Sask   20 13   35 00   10 50     Ballantyne   Sask   Sask   20 13   35 00     Ballantyne   Sask   Sask   Sask   Sask   Sask   Sask   Sask   Sask   Sask   Sask   Sask   Sask   Sask   Sask   Sask   Sask   Sask   Sask   Sask   Sask   Sask   Sask   Sask   Sask   Sask   Sask   Sask   Sask   Sask   Sask   Sask   Sask   Sask   Sask   Sask   Sask   Sask   Sask   Sask   Sask   Sask   Sask   Sask   Sask   Sask   Sask   Sask   Sask   Sask   Sask   Sask   Sask   Sask   Sask   Sask   Sask   Sask   Sask   Sask   Sask   Sask   Sask   Sask   Sask   Sask   Sask   Sask   Sask   Sask   Sask   Sask   Sask   Sask   Sask   Sask   Sask   Sask   Sask   Sask   Sask   Sask   Sask   Sask   Sask   Sask   Sask   Sask   Sask   Sask   Sask   Sask   Sask   Sask   Sask   Sask   Sask   Sask   Sask   Sask   Sask   Sask   Sask   Sask   Sask   Sask   Sask   Sask   Sask   Sask   Sask   Sask   Sask   Sask   Sask   Sask   Sask   Sask   Sask   Sask   Sask   Sask   Sask   Sask   Sask   Sask   Sask   Sask   Sask   Sask   Sask   Sask   Sask   Sask   Sask   Sask   Sask   Sask   Sask   Sask   Sask   Sask   Sask   Sask   Sask   Sask   Sask   Sask   Sask   Sask   Sask   Sask   Sask   Sask   Sask   Sask   Sask   Sask   Sask   Sask   Sask   Sask   Sask   Sask   Sask   Sask   Sask   Sask   Sask   Sask   Sask   Sask   Sask   Sask   Sask   Sask   Sask   Sask   Sask   Sask   Sask   Sask   Sask   Sask   Sask   Sask   Sask   Sask   Sask   Sask   Sask   Sask   Sask   Sask   Sask   Sask   Sask   Sask   Sask   Sask   Sask   Sask   Sask   Sask   Sask   Sask   Sask   Sask   Sask   Sask   Sask   Sask   Sask   Sask   Sask   Sask   Sask   Sask   Sask   Sask   Sask   Sask   Sask   Sask   Sask   Sask   Sask   Sask   Sask   Sask   Sask   Sask   Sask   Sask   Sask   Sask   Sask   Sask   Sask   Sask   Sask   Sask   Sask   Sask   Sask   Sask   Sask   Sask   Sas						
Ballennie		King & Albert N. B				
Ballantyne's Cove.	Baljennie	BattlefordSask				
Ballantyme's Station						
Ballyduff.         Durham.         0         58 25         35 00           Ballymote         Middlesex, E.R.         0         106 75         46 50           Balmoral.         Haldimand         0         141 60         n123 00         6 00           Balmoral.         Restigouche.         N.B         52 75         35 00            Balmoral.         Richmond         N.S         19 00         35 00            Balmoral.         Richmond         N.S         19 00         35 00            Balmoral Mills.         Colchester         N.S         60 03         35 00            Balmy Beach         York, S.R.         0         15         1             Balsam         Ontario, S.R.         0         165 71         83 60         6 00            Balsam Bay         Selkirk.         M.         21 32         35 00 <td></td> <td></td> <td></td> <td></td> <td></td> <td></td>						
Ballymote         Middlesex, E.R.         0         106 75         46 50            Balmoral.         Haldimand         0         141 60         n123 00         6 00           Balmoral.         Restigouche.         N.B         52 75         35 00            Balmoral.         Richmond         N.S         19 00         35 00            Balmoral.         Releach         Vork, S.R.         0         165 71         ### **********************************						
Balmoral.         Restigouche.         N.B.         52 75         35 00           Balmoral.         Richmond         N.S.         19 00         35 00           Balmoral Mills.         Colchester.         N.S.         66 03         35 00           Balmy Beach         York, S.R.         0         15 71         83 00         6 00           Balsam Bay         Selkirk         M         21 32         35 00         35 00           Balsam Grove         Victoria & Haliburton. O         13 00         35 00         35 00           Balsam Hill.         Renfrew, S.R.         0         29 50         35 00         35 00           Baltic.         Prince         P.E.I.         45 40         35 00         35 00         35 00           Balvenie.         Renfrew, S.R.         0         13 75         35 00         35 00         35 00         35 00         35 00         35 00         35 00         35 00         35 00         35 00         35 00         35 00         35 00         35 00         35 00         35 00         35 00         35 00         35 00         35 00         35 00         35 00         35 00         35 00         35 00         35 00         35 00         35 00         35 00	Ballymote	Middlesex, E.RO				
Balmoral         Richmond         N.S.         19 00         35 00           Balmoral Mills         Colchester         N.S         66 03         35 00           Balmy Beach         York, S.R.         0         1;         #           Balsam         Ontario, S.R.         0         165 71         83 60         6 00           Balsam Bay         Selkirk         M         21 32         35 00         80           Balsam Grove         Victoria & Haliburton.0         13 00         35 00         85 00           Balsam Lake         Victoria & Haliburton.0         22 00         35 00         85 00           Baltie         Prince         P.E.I.         45 40         35 00           Balvenie         Renfrew, S.R.         0         13 75         35 00           Bamberg         Waterloo, N.R.         0         104 00         45 00           Banda.         Simcoe, N.R.         0         10 40         45 00           Bangor         Saltcoats.         Sask         29 00         29 1           Bangor         Saltcoats.         Sask         29 00         29 1           Bangor         Kings.         P.E.I.         32 00         35 00           <	Balmoral	HaldimandO				
Balmoral Mills         Colchester         N.S         66 03         35 00           Balmy Beach         York, S.R.         0         12         2           Balsam         Ontario, S.R.         0         165 71         83 00         6 00           Balsam Bay         Selkirk         M         21 32         35 00         35 00           Balsam Grove         Victoria & Haliburton, O         13 00         35 00         35 00           Balsam Hill         Renfrew, S.R.         0         29 50         35 00         35 00           Balsam Lake         Victoria & Haliburton, O         22 00         35 00         35 00         35 00           Baltic         Prince         P.E.I         45 40         35 00         35 00         35 00           Balvenie         Renfrew, S.R.         0         13 75         35 00         35 00         35 00           Bamburg         Waterloo, N.R.         0         104 00         45 00         35 00         35 00         35 00           Banbury         Parry Sound         0         8 06 35 00         35 00         35 00         35 00         35 00         35 00         35 00         35 00         35 00         35 00         35 00         3	Ralmoral					
Balmy Beach         York, S.R.         O         ‡‡         ##           Balsam         Ontario, S.R.         O         165         71         83         60         6         60           Balsam Bay         Selkirk         M         21         32         35         60         80           Balsam Grove         Victoria & Haliburton, O         13         00         35         90         80         80         80         80         80         80         80         80         80         80         80         80         80         80         80         80         80         80         80         80         80         80         80         80         80         80         80         80         80         80         80         80         80         80         80         80         80         80         80         80         80         80         80         80         80         80         82         80         80         80         80         80         80         80         80         80         80         80         80         80         80         80         80         80         80         80         80	Balmoral Mills					
Balsam         Ontario, S.R.         0         165         71         83         60         600           Balsam Bay         Selkirk         M         21         32         35         00            Balsam Grove         Victoria & Haliburton, O         13         00         35         00            Balsam Hill         Renfrew, S.R.         0         29         50         35         00            Baltie         Prince         P.E.I         45         40         35         00	Balmy Beach		<b>‡</b> ‡	++		
Balsam Grove         Victoria & Haliburton O         13 00         35 00           Balsam Hill         Renfrew, S.R.         0 29 50         35 00           Balsam Lake         Victoria & Haliburton O         22 00         35 00           Baltie         Prince         P.E.I         45 40         35 00           Balvenie         Renfrew, S.R.         0 13 75         35 00           Bawberie         Renfrew, S.R.         0 104 00         45 00           Bamberg         Waterloo, N.R.         0 104 00         45 00           Banda         Simcoe, N.R.         0 61 00         35 00           Bangor         Saltcoats         Sask         29 00         2 91           Bangor         Kings.         P.E.I         32 00         35 00           Banks         Grey, E.R.         0 103 45         37 00           Banks of Broad Cove         Inverness         N.S         20 00         35 00           Bannern         Oxford, S.R.         0 45 70         35 00           Bannerman         Souris         M         183 02         036 55           Bannerman         Souris         M         183 02         036 55           Barachois         Westmoreland	Balsam	Ontario, S.R	165 71			
Balsam Hill         Renfrew, S.R.         0         29         50         35         00           Balsam Lake         Victoria & Haliburton. O         22         00         35         00           Baltie         Prince         P.E.I         45         40         35         00           Balvenie         Renfrew, S.R.         0         13         75         35         00           Bamberg         Waterloo, N.R.         0         104         00         45         00           Bamberg         Parry Sound         0         8         06         35         00           Banda         Simcoe, N.R.         0         61         00         35         00           Bangor         Saltcoats         Sask         29         00         2         91           Bangor         Kings         P.E.I         32         00         35         00           Banks         Grey, E.R.         0         103         45         37         00           Banks of Broad Cove         Inverness         N.S         20         00         35         00           Banner         Oxford, S.R.         0         45         70         35 <td></td> <td>Selkirk</td> <td></td> <td></td> <td></td> <td></td>		Selkirk				
Balsam Lake         Victoria & Haliburton, O         22 00         35 00           Baltic         Prince         P. E. I         45 40         35 00           Balvenie         Renfrew, S.R.         0         13 75         35 00           Bamberg         Waterloo, N.R.         0         104 00         45 00           Banbury         Parry Sound         0         8 06         35 00           Banda         Simcoe, N.R.         0         61 00         35 00           Bangor         Saltcoats         Sask         29 00         2 91           Bangor         Kings         P. E. I         32 00         35 00           Banks         Grey, E.R.         0         103 45         37 00           Banks of Broad Cove         Inverness         N.S         20 00         35 00           Banner         Oxford, S.R.         0         45 70         35 00           Bannerman         Souris         M         183 02         36 55           Bannen         Carleton         N.B         27 30         35 00           Barachois         Westmoreland         N.B         27 30         35 00           Barachois Harbour         North Cape Breton and         Victo		Renfrey S.R. O	29 50			
Balvenie         Renfrew, S.R.         O         13 75         35 00           Bamberg         Waterloo, N.R.         O         104 00         45 00           Banbury         Parry Sound         O         8 06         35 00           Banda         Simcoe, N.R.         O         61 00         35 00           Bangor         Saltcoats         Sask         29 00         2 91           Bangor         Kings         P.E.I.         32 00         35 00           Banks         Grey, E.R.         O         103 45         37 00           Banks of Broad Cove         Inverness         N.S         20 00         35 00           Banner         Oxford, S.R.         O         45 70         35 00           Bannerman         Souris         M         183 02         o36 55           Bannon         Carleton         N.B         27 30         35 00           Barachois         Westmoreland         N.B         27 30         35 00           Barachois Harbour         North Cape Breton and Victoria         N.S         38 00         35 00           Barb         Prescott         O         126 83         58 00         6 00           b Barbue de St-Césaire <td></td> <td>Victoria &amp; Haliburton. O</td> <td>22 00</td> <td></td> <td></td> <td></td>		Victoria & Haliburton. O	22 00			
Bamberg.         Waterloo, N.R.         O         104 00         45 00           Banbury.         Parry Sound.         O         8 06         35 00           Banda.         Simcoe, N.R.         O         61 00         35 00           f Bangor.         Saltcoats.         Sask         29 00         2 91           Bangor.         Kings.         P.E.I.         32 00         35 00           Banks.         Grey, E.R.         O 103 45         37 00           Banks of Broad Cove         Inverness         N.S         20 00         35 00           Banner         Oxford, S.R.         O         45 70         35 00           Bannerman         Souris         M         183 02         o36 55           Bannen         Carleton         N.B         27 30         35 00           Barachois.         Westmoreland         N.B         37 50         34 50           Barachois Harbour         North Cape Breton and Victoria         N.S         38 00         35 00           Barb         Prescott         O         126 83         58 00         6 00           b Barbue de St-Césaire         Rouville         Q         18 75         25 77	Baltic	Prince P. F. I	45 40			
Banbury         Parry Sound         O         8 06         35 00           Banda         Simcoe, N.R.         O         61 00         35 00           Bangor         Saltcoats.         Sask         29 00         2 91           Bangor         Kings.         P.E.I.         32 00         35 00           Banks.         Grey, E.R.         O 103 45         37 00           Banks of Broad Cove.         Inverness.         N.S.         20 00         35 00           Banner.         Oxford, S.R.         O         45 70         35 00           Bannerman         Souris         M         183 02         o36 55           Bannon         Carleton         N.B.         27 30         35 00           Barachois.         Westmoreland         N.B.         37 50         34 50           Barachois Harbour.         North Cape Breton and Victoria         N.S.         38 00         35 00           Barb.         Prescott         O         126 83         58 00         6 00           b Barbue de St-Césaire         Rouville         Q         18 75         25 77		Renfrew, S.R	13 75			
Banda.         Simcoe, N.R.         O         61 00         35 00           f Bangor         Saltcoats.         Sask         29 00         2 91           Bangor         Kings.         P.E.I.         32 00         35 00           Banks.         Grey, E.R.         O         103 45         37 00           Banks of Broad Cove         Inverness         N.S.         20 00         35 00           Banner         Oxford, S.R.         O         45 70         35 00           Bannerman         Souris         M         183 02         036 55           Bannon         Carleton         N.B.         27 30         35 00           Barachois         Westmoreland         N.B.         27 30         35 00           Barachois Harbour         North Cape Breton and Victoria         N.S.         38 00         35 00           Barb         Prescott         O         126 83         58 00         6 00           b Barbue de St-Césaire         Rouville         Q         18 75         25 77		Parry Sound	8 06			
$ \begin{array}{c ccccccccccccccccccccccccccccccccccc$						
$\begin{array}{c ccccccccccccccccccccccccccccccccccc$	f Bangor	Saltcoats Sask	29 00			
Banks of Broad Cove         Inverness         N.S         20 00         35 00           Banner         Oxford, S.R.         O         45 70         35 00           Bannerman         Souris         M         183 02         o36 55           Bannen         Carleton         N.B         27 30         35 00           Barachois.         Westmoreland         N.B         37 50         34 50           Barachois Harbour         North Cape Breton and Victoria         N.S         38 00         35 00           Barb         Prescott         O         126 83         58 00         6 00           b Barbue de St-Césaire         Rouville         Q         18 75         25 77		KingsP.E.I.				
Banner         Oxford, S.R.         O         45 70         35 00           Bannerman         Souris         M         183 02         o36 55           Bannon         Carleton         N.B         27 30         35 00           Barachois.         Westmoreland         N.B         27 30         34 50           Barachois Harbour         North Cape Breton and Victoria         N.S         38 00         35 00           Barb         Prescott         O         126 83         58 00         6 00           b Barbue de St-Césaire         Rouville         Q         18 75         25 77	Banks of Broad Cova	Inverses	20, 00			
$ \begin{array}{c ccccccccccccccccccccccccccccccccccc$		Oxford, S.R				
$ \begin{array}{c ccccccccccccccccccccccccccccccccccc$			183 02	036 55		L
		CarletonN.B				
Barb         Prescott         O         126         83         58         00         6         00           Barbue de St-Césaire         Rouville         Q         18         75         25         77				34 50		
$ \begin{array}{c ccccccccccccccccccccccccccccccccccc$	Darachols Harbour			35.00		
<i>b</i> Barbue de St-Césaire Rouville	Barb			58 00		
Simcoe, S.R	b Barbue de St-Césaire	RouvilleQ	18 75			
	Barclay	Simcoe, S.R	26 00	35 00		

^{*}Summer office. † Including \$10 night allowance. †† Including \$20 night allowance. a Opened 1–2–09. b Opened 6–7–08. n Including \$50 night allowance. \$25 of which is arrears. †† For Revenue, etc. See Appendix C. under Toronto sub-offices. o Including \$1.55 arrears.

# APPENDIX D-Continued.

Non-Accounting Post Offices—Revenue, Salaries and Allowances—Continued.

Name of Post Office.	Electoral District.	Revenue.	Salary (based on revenue of previous year).	Forward Allow- ance.	Rent Allow- ance,
		\$ cts.	\$ ets.	\$ cts.	\$ ets
d Barclay Siding	Thunder Bay and Rainy	17 00	7 38		
Bardal	RiverO BrandonM	9 22	35 00		
c Bar de Cocagne	KentN.B	18 00	15 31		
Bardo	Strathcona Alta	134 75	74 00		6 00
Bardolph.	Lannay & Addington O	22 70	35 00		
e Baring	On'Asmalla Saals	73 50	23 33		
Bardsville. Bark Lake	Muskoka0	49 25	35 00		
Barkway	Musicalta	$\frac{19\ 00}{47\ 05}$	35 00 †45 00		
Barnaby River	Northumberland N B	237 25	133 00	3 00	13 00
Barnesdale.	Parry SoundO	130 85	73 00	3 00	6 00
Barnesville	Kings & Albert N.B	103 92	52 00		6 00
Barney River Station	PictouN.S	59 25	35 00		
Barney's Brook	Hants N.S Pietou N.S	58 00	35 00		
Barney's River.	Pictou	149 99	74 00	12 00	6 00
Darmart	Thunder Bay & Rainy RiverO	67 20	35 00		
Barnsley	Macdonald M	47 51	35 00		
m Barnwell	Medicine HatAlta	m10 00			
a Baronet	Macleod Alta	15 10	8 75		
Barra Glen	North Cape Breton and				
	VictoriaN.S	35 00	35 00		
Barra Head	RichmondN.S Lennox & AddingtonO	41 00 14 00	35 00 35 00		
kBarrettsholme	King Albert N.B	2 37	2 91		
Barretville	Essex, S.R	24 80	35 00		
b Barrhill	Medicine HatAlta	72 26	29 16		
Barrie Island	Algoma, E.RO	35 00	35 00		
s Barrie Hill	Wellington, S.RO	56 58	33 13	• • • • • • • •	
p Barrier Lake Barrington	HumboldtSask	23 50	17 50 ‡61 00		
Barrington West	Huntingdon Q Shelburne & Queens. N.S	100 75 42 52	35 00		
Barrio's Beach	Antigonishe NS	20 75	34 50		
Bar River	Algoma, W.RO	126 65	58 00		
Barr Settlement	HantsN.S	12 50	35 00		
Barry's Corner	LunenburgN.S	15 00	35 00		
Barryville	Renfrew, S.R	58 50 15 00	35 00 35 00		
Bartholomew.	NorthumberlandN.B NorthumberlandN.B	6 00	35 00		
Bartibog	Nough and N. D.	16 00	35 00		
Bartibog Bridge	Northumberland. N.B Northumberland. N.B Northumberland. N.B Charlotte. N.B	67 75	48 00		
Bartibogue Station	NorthumberlandN.B	18 95	35 00		
Bartlett Mills	CharlotteN.B	48 25	35 00		
f Barry River z Barville	rontiaeQ	16 00	11 66		
~ 3301 + IIIC · · · · · · · · · · · · · · · · ·	Drummond & Arthabas- kaQ	40 00	29 16		
Bas de la Baie	Charlevoix Q	20 71	++47 00		
Bas de l'Anse	Charlevoix	21 00	35 00		
Bas de Ste. Rose	LavalQ	16 25	35 00		
Bas du Sault	Laval Q				
Basingstoke	Lincoln	66 05	36 00 ' 60 50		6 00
Baskatong	Wright Q	$\begin{bmatrix} 157 & 13 \\ 29 & 00 \end{bmatrix}$	35 00		
Bassin du Lièvre	Labelle	88 20	47 00		
Basswood Ridge	CharlotteN.B	24 00	35 00		
d Opened 15-1-09. c Opened 24		+ Includin	g \$10 night	allowance.	k Closed

d Opened 15–1–09. c Opened 24–10–98. e Opened 1–8–08. † Including \$10 night allowance. k Closed 1–5–08. b Opened 1–6–08. s Opened 20–4–08. p Opened 1–10–08. (m) Credit for a new office not yet opened. a Opened 1–10–99. z Opened 1–6–08. † Opened 1–12–08. † Including \$15 night allowance. † Including \$12 night allowance.

# APPENDIX D-Continued.

Name of Post Office.	Electoral District.	Revenue.	Salary (based on revenue of previous year).	Forward Allow- ance.	Rent Allow- ance.
		S ets.	\$ cts.	\$ cts	\$ cts.
Bates	Kings P. E. I. Kings P. E. I. Elgin, E. R. O Colchester N. S Halifax N. S Hastings, W.R. O Northumberland N. B Charlotte N.B North Cape Breton and Victoria N.S Joliette Q North Cape Breton and Victoria N.S Kootenay B.C Kings & Albert N. B Lumenburg N.S Carleton O Digby N.S St. John N.B Queens P. E. I Grey, N.R. O Shelburne & Queens N.S Kings P. E. I Colchester N.S Macdonald M Oxford, S.R. O Jacques Cartier Q Victoria N.B Russell O Muskoka O Muskoka	51 50 23 00 28 75 231 00 28 75 231 00 29 00 58 95 95 75 262 94 119 80 65 71 35 42 8 75 52 41 31 17 77 00 35 05 204 55 12 25 15 00 9 50 0 42 00 174 01 35 00 24 10 82 00 55 25 35 04 93 82 41 50 240 50 56 00 574 65 67 00 81 50 68 62 67 90 19 40 131 50 68 62 25 00	\$ cts.  35 00  **45 00 38 500 129 000 35 00 35 00 53 500 51 00 35 00 35 00 35 00 35 00 35 00 35 00 35 00 35 00 35 00 35 00 35 00 35 00 35 00 35 00 35 00 35 00 35 00 35 00 35 00 35 00 35 00 35 00 35 00 35 00 35 00 35 00 35 00 35 00 35 00 35 00 35 00 35 00 35 00 35 00 35 00 35 00 35 00 35 00 35 00 35 00 35 00 35 00 35 00 35 00 35 00 35 00 35 00 35 00 35 00 35 00 35 00 35 00 35 00 35 00 35 00 35 00 35 00 35 00 35 00 35 00 35 00 35 00 35 00 35 00 35 00 35 00 35 00 35 00 35 00 35 00 35 00 35 00 35 00 35 00 35 00	3 00 3 00 4 00 8 00	13 00 3 00 13 00 6 00 13 00 6 00
Bear Cove Bear Island Bear Island Bear Point Bear River Beard Creek Bearn	Kootenay B.C	26 25 57 00 74 78 86 05 15 53 57 00	35 00 35 00 38 00 45 00 38 00 35 00		

h Opened 18–1–09. i Opened 1–9–08. j Gpened 1–1–09. ** Including \$10 night allowance. † Including \$20 night allowance. vv Including \$2.58 night allowance. *** For revenue, &c., see Appendix C, under Ottawa sub-offices.

# APPENDIX D-Continued.

Beaton   Kootenay   B.C   122 90   87 00   38 00   6 00   Beaton   Shills   Queens   P.E.   45 00   35 00   5 00   Beatrice   Muskoka   O 73 50   35 00   5 00   Beatry   Prince Albert   Sask   105 78   21 78   1 75   Beaudoin   Humboldt   Sask   105 78   21 78   1 75   Beaudoin   Megantic   Q 9 00   55 00   1 6 16   Beaudoin   Centre   Richmond & Wolfe   Q   15 00   16 16   Beaudryrille   Macdonald   Man   23 58   23 33   3						
Beaton   Kootenay   B.C   122 90   87 00   38 00   6 00   Beaton   Shills   Queens   P.E.   45 00   35 00   5 00   Beatrice   Muskoka   O 73 50   35 00   5 00   Beatry   Prince Albert   Sask   105 78   21 78   1 75   Beaudoin   Humboldt   Sask   105 78   21 78   1 75   Beaudoin   Megantic   Q 9 00   55 00   1 6 16   Beaudoin   Centre   Richmond & Wolfe   Q   15 00   16 16   Beaudryrille   Macdonald   Man   23 58   23 33   3	Name of Post Office.	Electoral District.	Revenue.	(based on revenue of previous	Allow-	Allow-
Beaton   Mills   Queens			\$ cts.	\$ cts.	\$ cts.	\$ cts
Beatrice   Muskoka   0   73 50   35 00					38 00	6 00
Beauty						
Beauchamp		Prince Albert . Sask			1 75	
Beaudoin, Centre   Richmond & Wolfe.   Q   15 00   16 16	Beauchamp	HumboldtSask	64 75			
Beaudryville	Beaudoin	MeganticQ				
Beaufort   Carleton   N.B   72 00   35 00   Beaufort   Sol 05 00   Sol 06   Seauline   Montcalm   Q   15 30   35 00   Seauline   Montmorency   Q   182 66   81 00   6 00   Sol 06   Seaumont   Belechasse   Q   124 50   469 00   6 00   Seaumont   Bellechasse   Q   124 50   469 00   6 00   Seaumont   Strathcona   Alta   117 50   88 00   6 00   Seaumont   Strathcona   Alta   117 50   88 00   6 00   Seaumont   Strathcona   Alta   117 50   88 00   6 00   Seaumont   Strathcona   Alta   117 50   88 00   6 00   Seaumont   Strathcona   Alta   117 50   Se 00   Sol 0   Seaumont   Strathcona   Alta   117 50   Se 00   Sol 0   Seaumont   Alta   Seaumont   Alta   Seaumont   Alta   Seaumont   Alta   Seaumont   Alta   Seaumont   Alta   Seaumont   Alta   Seaumont   Alta   Seaumont   Alta   Seaumont   Alta   Seaumont   Alta   Seaumont   Alta   Seaumont   Alta   Seaumont   Alta   Seaumont   Alta   Seaumont   Alta   Seaumont   Alta   Seaumont   Alta   Seaumont   Alta   Seaumont   Alta   Seaumont   Alta   Seaumont   Alta   Seaumont   Alta   Seaumont   Alta   Seaumont   Alta   Seaumont   Alta   Seaumont   Alta   Seaumont   Alta   Seaumont   Alta   Seaumont   Alta   Seaumont   Alta   Seaumont   Alta   Seaumont   Alta   Seaumont   Alta   Seaumont   Alta   Seaumont   Alta   Seaumont   Alta   Seaumont   Alta   Seaumont   Alta   Seaumont   Alta   Seaumont   Alta   Seaumont   Alta   Seaumont   Alta   Seaumont   Alta   Seaumont   Alta   Seaumont   Alta   Seaumont   Alta   Seaumont   Alta   Seaumont   Alta   Seaumont   Alta   Seaumont   Alta   Seaumont   Alta   Seaumont   Alta   Seaumont   Alta   Seaumont   Alta   Seaumont   Alta   Seaumont   Alta   Seaumont   Alta   Seaumont   Alta   Seaumont   Alta   Seaumont   Alta   Seaumont   Alta   Seaumont   Alta   Seaumont   Alta   Seaumont   Alta   Seaumont   Alta   Seaumont   Alta   Seaumont   Alta   Seaumont   Alta   Seaumont   Alta   Seaumont   Alta   Seaumont   Alta   Seaumont   Alta   Seaumont   Alta   Seaumont   Alta   Seaumont   Alta   Seaumont   Alta   Seaumont   Alta   Seaumont   Alta   Sea		Macdonald Man				
Beaulien	Beaufort	CarletonN.B				
Beauly						6.00
Beaumont   Bellechasse   Q   124 50   793 00   6 00     Beaumont   Westmoreland   N.B   26 00   35 00     Beaumont   Strathcona   Alta   117 50   58 00   6 00     Beaumort East   Quebec   Q   22 80   35 00     Beaurppaire   Jacques Cartier   Q   40 00   20 00     Beauvori   Vaudreuil   Q   31 20   35 00     Beaver   Huntingdon   Q   39 25   35 00     Beaver   Huntingdon   Q   39 25   35 00     Beaver Bank   Halifax   N.S   74 05   35 00   8 00     Beaver Bank   Halifax   N.S   74 05   35 00   8 00     Beaver Brook   Kings & Albert   N.B   25 00   35 00     Beaver Brook   Colchester   N.S   27 75   35 00     Beaver Brook   Northumberland   N.B   18 00   35 00     Beaver Brook   Station   Northumberland   N.B   18 00   35 00     Beaver Creek   Comex Atlin   B.C   107 05   35 00     Beaver Dale   Mackenzie   Sask   50 65   35 00     Beaver Dale   Mackenzie   Sask   50 65   35 00     Beaver Dale   Mackenzie   Sask   50 65   35 00     Beaver Harbour   Halifax   N.S   41 25   35 00     Beaver Harbour   Halifax   N.S   41 25   35 00     Beaver Lake   Victoria   Alta   98 50   37 00     Beaver Lake   Victoria   Alta   98 50   37 00     Beaver Lake   Victoria   Alta   12 75   35 00     Beaver Lake   Victoria   Alta   12 75   35 00     Beaver Lake   Victoria   Alta   12 75   35 00     Beaver Lake   Victoria   Alta   12 75   35 00     Beaver Lake   Victoria   Alta   12 75   35 00     Beaver Lake   Victoria   Alta   12 75   35 00     Beaver Lake   Victoria   Alta   12 75   35 00     Beaver Lodge   Edmonton   Alta   12 75   35 00     Beaver Lodge   Edmonton   Alta   12 75   35 00     Beaver Lodge   Edmonton   B.C   70 50   35 00     Beaver Meadow   Lambton, W.R.   0 54 48   35 00     Beaver Meadow   Lambton, W.R.   0 54 48   35 00     Beaver Meadow   Lambton, W.R.   0 54 48   35 00     Beaver Meadow   Lambton, W.R.   0 54 48   35 00     Beaver Meadow   Lambton, W.R.   0 55 00     Beaver Meadow   Digby   N.S   172 65 75 00     Beacen Hill   Lunenburg   N.S   15 00     Becch Hill   Lunenburg   N.S   15 00     Becch Hill   L		AntigonisheN.S				0 00
Beaumont	Beaumont	Bellechasse Q	124 50	†69 00		6 00
Beauport East	Beaumont	WestmorelandN.B				c 00
Beauverlaire						
Beauvoir   Vaudreuil   Q   31 20   35 00   Beaver   Huntingdon   Q   33 25   35 00   Beaver   Huntingdon   Q   33 25   35 00   Beaver Bank.   Halifax   N.S   74 05   35 00   8 00   Beaver Brook   Kings & Albert   N.B   25 00   35 00   Beaver Brook   Colchester   N.S   27 75   35 00   Beaver Brook   Colchester   N.S   27 75   35 00   Beaver Brook   Station   Northumberland   N.B   18 00   35 00   Beaver Brook Station   Northumberland   N.B   18 00   35 00   Beaver Cove   North Cape Breton and   Victoria.   N.S   43 50   35 00   Beaver Brook Station   Northumberland   N.B   North Cape Breton and   Victoria.   N.S   43 50   35 00   Beaver Brook Station   North Cape Breton and   Victoria.   N.S   43 50   35 00   Beaver Dale   Mackenzie   Sask   50 65   35 00   Beaver Dale   Mackenzie   Sask   50 65   35 00   Beaver Dale   Mackenzie   Sask   50 65   35 00   Beaver Dam   York   N.B   41 25   35 00   Beaver Harbour   Halifax   N.S   56 75   35 00   Beaver Harbour   Halifax   N.S   56 75   35 00   Beaver Halls   Victoria   Alta   98 50   37 00   3 00   Beaver Lake   Victoria   Alta   98 50   37 00   3 00   Beaver Lake   Victoria   Alta   41 10 00   Beaver Lake   Victoria   Alta   41 10 00   Beaver Dodge   Edmonton   Alta   H10 00   Beaver Dodge   Edmonton   Alta   H10 00   Beaver Point   Nanaimo   B.C   70 50   35 00   Beaver Dodge   Edmonton   Alta   Alta   37 86   35 00   Beaver Meadow   Lambton, W.R.   0 54 48   35 00   Beaver Meadow   Lambton, W.R.   0 54 48   35 00   Beaver Meadow   Lambton, W.R.   0 54 48   35 00   Beaver Meadow   Lambton, W.R.   0 54 48   35 00   Beaver Meadow   Lambton, W.R.   0 54 48   35 00   Beaver Meadow   Lambton, W.R.   0 54 48   35 00   Beaver Meadow   Lambton, W.R.   0 54 48   35 00   Beaver Meadow   Lambton, W.R.   0 54 48   35 00   Beaver Meadow   Lambton, W.R.   0 54 48   35 00   Beaver Meadow   Lambton, W.R.   0 54 48   35 00   Beaver Meadow   Lambton, W.R.   0 54 48   35 00   Beaver Meadow   Lambton, W.R.   0 54 48   35 00   Beaver Meadow   Lambton, W.R.   0 54 48   35 00   Beave	‡Beaurepaire		40 00			
Beaver   Huntingdon   Q   39 25   35 00	Beauvallon			25 00		
Reaver Bank						
Beaver Brook   Kings & Albert   N.B   25 00   35 00   Beaver Brook   Colchestér   N.S   27 75   35 00   Beaver Brook Station   Northumberland   N.B   8 00   35 00   Beaver Cove   North Cape Breton and Victoria.   N.S   43 50   35 00   3 00   Beaver Cove   North   Cape Breton and Victoria.   N.S   43 50   35 00   3 00   Month   Cape Breton and Victoria.   N.S   43 50   35 00   Month   Cape Breton and Victoria.   N.S   43 50   35 00   Month   Cape Breton and Victoria.   N.S   43 50   35 00   Month   Cape Breton and Victoria.   N.S   43 50   35 00   Month   Cape Breton and Victoria.   N.S   43 50   Month   Cape Breton and Victoria.   N.S   Month   Cape Breton and Victoria.   N.S   Month   Cape Breton   Mackenzie.   Sask   So   65   35 00   Month   Cape Breton   Month   Cape Breton   Month   Cape Breton   Month   Cape Breton   Month   Cape Breton   Month   Cape Breton   Month   Cape Breton   Month   Cape Breton   Month   Cape Breton   Month   Cape Breton   Month   Cape Breton   Month   Cape Breton   Month   Cape Breton   Month   Cape Breton   Month   Cape Breton   Month   Cape Breton   Month   Cape Breton   Month   Cape Breton   Month   Cape Breton   Month   Cape Breton   Month   Cape Breton   Month   Month   Cape Breton   Month   Cape Breton   Month   Cape Breton   Month   Cape Breton   Month   Cape Breton   Month   Cape Breton   Month   Cape Breton   Month   Cape Breton   Month   Cape Breton   Month   Cape Breton   Month   Cape Breton   Month   Cape Breton   Month   Cape Breton   Month   Cape Breton   Month   Cape Breton   Month   Cape Breton   Month   Cape Breton   Month   Cape Breton   Month   Cape Breton   Month   Cape Breton   Month   Cape Breton   Month   Cape Breton   Month   Cape Breton   Month   Cape Breton   Month   Cape Breton   Month   Cape Breton   Month   Cape Breton   Month   Cape Breton   Month   Cape Breton   Month   Cape Breton   Month   Cape Breton   Month   Cape Breton   Month   Cape Breton   Month   Cape Breton   Month   Cape Breton   Month   Cape Breton   Month   Cape Breton   Month   Cape	Beaver	KootenayB.C	129 00	72 50		6 00
Beaver Brook   Colchester   N.S   27 75   35 00     Beaver Brook Station   Northumberland   N.B   18 00   35 00     Beaver Cove   North Cape Breton and Victoria.   N.S   43 50   35 00     Beaver Creek.   Comex Atlin   B.C   107 05   35 00     Beaver Dale.   Mackenzie   Sask   50 65   35 00     Beaver Dale.   Mackenzie   Sask   50 65   35 00     Beaver Dam   York   N.B   41 25   35 00     Beaver Dam   Yale & Cariboo   B.C   67 00   35 00     Beaver Harbour   Halifax   N.S   56 75   35 00     Beaver Hills   Victoria   Alta   98 50   37 00   3 00     Beaver Lake   Vale & Cariboo   B.C   25 75   35 00     Beaver Lake   Victoria   Alta   12 75   35 00     Beaver Lake   Victoria   Alta   12 75   35 00     Beaver Meadow   Lambton, W.R.   O   54 48   35 00     Beaver Meadow   Lambton, W.R.   O   54 48   35 00     Beaver River   Digby   N.S   172 65   75 00   6 00     Beaver River   Digby   N.S   172 65   75 00   6 00     Beaker Medicine Hat   Alta   37 86   35 00     Beckenham   Humboltdt   Sask   42 00   55 00   6 00     Beckenham   Humboltdt   Sask   42 00   55 00   6 00     Beckenham   Humboltdt   Sask   42 00   55 00   6 00     Beckenhim   Queens   P.E.I   68 95   35 00     Bedford Mills   Frontenac   O   209 66   86 00   6 00     Bedford Station   Queens   P.E.I   68 95   35 00     Beech Hill   Kings & Albert   N.B   17 50   35 00     Beech Hill   Kings & Albert   N.B   17 50   35 00     Beech Hill   Lunenburg   N.S   15 00   35 00     Beech Hill   Lunenburg   N.S   15 00   35 00     Beech Hout   Hastings, W.R.   O   15 25   35 00     Beech Beech Hill   Lunenburg   N.S   15 00   35 00     Beech Beech Hill   Recent   N.S   15 00   35 00     Beech Hill   Recent   N.S   15 00   35 00     Beech Hill   Recent   N.S   15 00   35 00     Beech Hill   Recent   N.S   15 00   35 00     Beech Hill   Recent   N.S   15 00   35 00     Beech Hill   Recent   N.S   15 00   35 00     Beech Hill   Recent   N.S   15 00   35 00     Beech Hill   Recent   N.S   15 00   35 00     Beech Hill   Recent   N.S   15 00   35 00     Recent Hidl	Beaver Bank	Halifax N.S				
Beaver Brook Station	Beaver Brook	Colchester N.S.				
Victoria	Beaver Brook Station	NorthumberlandN.B				
Beaver Creek.         Comox Atlin.         B.C         107 05         35 00           Beaverdale         Grey, E.R.         0 32 75         35 00           Beaver Dale.         Mackenzie.         Sask         50 65         35 00           Beaver Dam.         York.         N.B.         41 25         35 00           Beaver Dam.         York.         N.B.         41 25         35 00           Beaver Dam.         Yale & Cariboo.         B.C.         67 00         35 00           Beaver Haills.         Victoria.         Alta.         98 50         37 00         3 00           Beaver Halls.         Victoria.         Alta.         12 75         35 00         30           Beaver Lake.         Vale & Cariboo.         B.C.         25 75         35 00         30           Beaver Lake.         Victoria.         Alta.         12 75         35 00         30           Beaver Lodge.         Edmonton.         Alta.         12 75         35 00         30           Beaver Meadow.         Lambton, W.R.         0         54 48         35 00         35 00           Beaver River.         Digby.         N.S.         172 65         75 00         60           Beazer. <td>Beaver Cove</td> <td></td> <td>49 50</td> <td>25.00</td> <td>2 00</td> <td></td>	Beaver Cove		49 50	25.00	2 00	
Beaverdale         Grey, E.R.         O. 32 75         35 00           Beaver Dale.         Mackenzie.         Sask 50 65         35 00           Beaver Dam.         York.         N.B. 41 25         35 00           Beaver Dam.         York.         N.B. 41 25         35 00           Beaver Harbour.         Halifax.         N.S. 56 75         35 00           Beaver Hills.         Victoria.         Alta.         98 50         37 00         3 00           Beaver Lake.         Yale & Cariboo.         B.C. 25 75         35 00         30         300           Beaver Lake.         Yietoria.         Alta.         12 75         35 00         30         300         300         300         300         300         300         300         300         300         300         300         300         300         300         300         300         300         300         300         300         300         300         300         300         300         300         300         300         300         300         300         300         300         300         300         300         300         300         300         300         300         300         300         300 <td>Beaver Creek</td> <td></td> <td></td> <td></td> <td></td> <td></td>	Beaver Creek					
Beaver Dale.         Mackenzie.         Sask 50 65 35 00 50 00 00 00 00 00 00 00 00 00 00 00	Beaverdale	Grey, E.R		35 00		
Beaverdell		MackenzieSask				
Beaver Harbour         Halifax         N.S.         56 75         35 00           Beaver Hills         Victoria         Alta         98 50         37 00         3 00           Beaver Lake         Yale & Cariboo         B.C         25 75         35 00         35 00           Beaver Lake         Victoria         Alta         12 75         35 00         35 00           Beaver Lake         Victoria         Alta         12 75         35 00         35 00           Beaver Lake         Victoria         Alta         12 75         35 00         35 00           Beaver Redow         Lambton, W.R.         0         54 48         35 00         0           Beaver Meadow         Lambton, W.R.         0         54 48         35 00         0           Beaver River         Digby         N.S         172 65         75 00         6 00           Beazer         Medicine Hat         Alta         37 86         35 00         6 00           Beckenham         Humboltdt         Sask         142 00         55 00         6 00           Beckethad         Dundas         0         18 00         35 00         0           Beckwith         Cumberland         N.S         28		Vale & Cariboo B C				
Beaver Lake.         Yale & Cariboo.         B.C.         25 75         35 00           Beaver Lake.         Victoria         Alta         12 75         35 00           Beaver Lodge         Edmonton.         Alta         110 00           Beaver Meadow         Lambton, W.R.         0         54 48         35 00           Beaver Point         Nanaimo         B.C.         70 50         35 00           Beaver River         Digby         N.S.         172 65         75 00         6 06           Beazer         Medicine Hat         Alta         37 86         35 00         6 06           Beckenham         Humboltdt         Sask         142 00         55 00         6 06           Beckstead         Dundas.         0         18 00         35 00         6 06           Beckwith         Cumberland         N.S.         28 25         35 00         6 06           Bedford Mills         Frontenac.         0         209 66         86 00         6 06           Beedford Station.         Queens.         P.E.I.         68 95         35 00         16 00           Beech Hill.         Kings & Albert         N.B.         17 50         35 00         0           Beec	Beaver Harbour	Halifax N.S	56 75	35 00		
Beaver Lake.         Victoria         Alta         12 75         35 00           Beaver Lodge         Edmonton         Alta         #10 00           Beaver Meadow         Lambton, W.R.         O         54 48         35 00           Beaver Point         Nanaimo         B.C         70 50         35 00           Beaver River         Digby         N.S         172 65         75 00         6 00           Beazer         Medicine Hat         Alta         37 86         35 00         6           Beckenham         Humboltdt         Sask         142 00         55 00         6 00           Beckentham         Dundas         O         18 00         35 00         6           Beckenham         Cumberland         N.S         28 25         35 00         6           Beckenth         Cumberland         N.S         28 25         35 00         6           Becklenth         Carleton         N.B         26 35         35 00         6           Bedford Mills         Frontenac         O         209 66         86 00         6 00           Beech Grove         Pontiac         Q         17 25         35 00         6           Beech Hill         King						
Beaver Lodge         Edmonton         Alta         #10 00            Beaver Meadow         Lambton, W.R.         0         54 48         35 00            Beaver Point         Nanaimo         B.C         70 50         35 00            Beaver River         Digby         N.S         172 65         75 00         6 06           Becker         Medicine Hat         Alta         37 86         35 00            Beckenham         Humboltdt         Sask         142 00         55 00          6 00           Beckstead         Dundas          0         18 00         35 00	Beaver Lake					
Beaver Point         Nanaimo         B.C.         70 50         35 00            Beaver River.         Digby         N.S.         172 65         75 00         6 06           Beezer         Medicine Hat         Alta         37 86         35 00            Beckenham         Humboltdt         Sask         142 00         55 00          6 00           Beckentham         Dundas         O 18 00         35 00	Beaver Lodge	EdmontonAlta	++10 00			
Beaver River         Digby         N.S         172 65         75 00         6 06           Beazer         Medicine Hat         Alta         37 86         35 00         6 06           Beekenham         Humboltdt         Sask         142 00         55 00         6 06           Beckstead         Dundas         0         18 00         35 00         6 06           Beckwith         Cumberland         N.S         28 25         35 00         6 06           Bedell         Carleton         N.B         26 35         35 00         6 06           Bedford Mills         Frontenac         0         209 66         86 00         6 06           Bedford Station         Queens         P.E.I         68 95         35 00         16 00           Beech Grove         Pontiac         Q         17 25         35 00         80           Beech Hill         Kings & Albert         N.B         17 50         35 00         80           Beech Lane         Norfolk         O         21 00         ‡55 00         80           Beechmont         South Cape Breton         N.S         8 00         35 00         80           Beechmout         Hastings, W.R.         0         <						
Beazer         Medicine Hat         Alta         37         86         35         00            Beckenham         Humboltdt         Sask         142         00         55         00         6         00           Beckstead         Dundas         O         18         90         35         00            Beckwith         Cumberland         N.S         28         25         35         00            Bedford Mills         Frontenac         O         209         66         86         00         6         60           Bedford Station         Queens         P.E. I         68         95         35         00         16         00           Beech Grove         Pontiac         Q         17         25         35         00         16         00           Beech Hill         Kings & Albert         N.B         17         50         35         00         10         10         10         10         10         10         10         10         10         10         10         10         10         10         10         10         10         10         10         10         10 <t< td=""><td>Beaver River.</td><td>Dighy N.S</td><td></td><td></td><td></td><td></td></t<>	Beaver River.	Dighy N.S				
Beckstead         Dundas.         O         18 00         35 00           Beckwith         Cumberland         N.S         28 25         35 00           Bedell         Carleton         N.B         26 35         35 00           Bedford Mills         Frontenac.         O         209 66         86 00         6 00           Bedford Station.         Queens         P.E.I         68 95         35 00         16 00            Beech Grove         Pontiac         Q         17 25         35 00	Beazer	Medicine HatAlta	37 86	35 00		
Beckwith         Cumberland         N.S         28         25         35         00           Bedell         Carleton         N.B         26         35         35         00           Bedford Mills         Frontenac         O         209         66         86         00         60           Bedford Station         Queens         P.E.I         68         95         35         00         16         00           Beech Grove         Pontiac         Q         17         25         35         00         16         00           Beech Hill         Kings & Albert         N.B         17         50         35         00         18           Beech Lane         Norfolk         O         21         00         ‡55         00         15         50         00         15         25         35         00         15         26         35         00         15         26         35         00         15         26         35         00         15         26         35         00         15         26         35         00         15         26         35         00         15         26         35         00 <t< td=""><td>Beckenham</td><td></td><td></td><td></td><td></td><td>6 00</td></t<>	Beckenham					6 00
Bedell         Carleton         NB         26         35         35         00           Bedford Mills         Frontenac.         O         209         66         86         00         6         60           Bedford Station.         Queens.         P.E.I         68         95         35         00         16         00           Beech Grove.         Pontiac         Q         17         25         35         00           Beech Hill.         Kings & Albert         N.B         17         50         35         00           Beech Hill.         Lunenburg         N.S         15         00         35         00           Beech Lane.         Norfolk         O         21         00         ‡55         00           Beechmont         South Cape Breton         N.S         8         00         35         00           Beechmount         Hastings, W.R.         O         15         25         35         00           Beech Ridge         Argenteuil         Q         55         75         35         00	Beckwith.	Cumberland N S				
Bedford Station.         Queens.         P.E.I         68 95         35 00         16 00           Beech Grove.         Pontiac         Q 17 25         35 00            Beech Hill.         Kings & Albert         N.F. 17 50         35 00            Beech Hill.         Lunenburg         N.S. 15 00         35 00            Beech Lane.         Norfolk         O 21 00         ‡55 00            Beechmont         South Cape Breton         N.S. 8 00         35 00            Beechmount         Hastings, W.R.         O 15 25         35 00            Beech Ridge         Argenteuil         Q 55 75         35 00	Bedell	CarletonN.B	26 35	35 00		
Beech Grove.         Pontiac         Q         17 25         35 00           Beech Hill.         Kings & Albert         N.B         17 50         35 00           Beech Hill.         Lunenburg         N.S         15 00         35 00           Beech Lane.         Norfolk         O         21 00         ‡55 00           Beechmont         South Cape Breton         N.S         8 00         35 00           Beechmount         Hastings, W.R.         O         15 25         35 00           Beech Ridge         Argenteuil         Q         55 75         35 00	Bedford Station	Frontenac0			16.00	
Beech Hill.         Kings & Albert         N.B.         17 50         35 00           Beech Hill.         Lunenburg         N.S.         15 00         35 00           Beech Lane.         Norfolk         O         21 00         ‡55 00           Beechmont         South Cape Breton. N.S.         8 00         35 00           Beechmount         Hastings, W.R.         O         15 25         35 00           Beech Ridge         Argenteuil         Q         55 75         35 00	Beech Grove	Pontiae	17 25			
Beech Hill.         Lunenburg         N.S         15 00         35 00           Beech Lane.         Norfolk         O         21 00         ‡55 00           Beechmont         South Cape Breton. N.S         8 00         35 00           Beechmount         Hastings, W.R.         O         15 25         35 00           Beech Ridge         Argenteuil         Q         55 75         35 00	Beech Hill	Kings & Albert N. B	17 50	35 00		
Beechmont         South Cape Breton. N.S         8 00         35 00            Beechmount         Hastings, W.R.         0         15 25         35 00            Beech Ridge         Argenteuil         Q         55 75         35 00	Beech Lane	LunenburgN.S	15 00			
Beechmount       Hastings, W.R.       O       15 25       35 00          Beech Ridge       Argenteuil       Q       55 75       35 00	Beechmont	South Cape Breton. N.S.	8 00			
Beech Ridge	Beechmount	Hastings, W.RO	15 25	35 00		
Beechville	Beech RidgeBeechville	ArgenteuilQ	55 75			1
Beechwood						
Beechwood			82 22		3 50	6 00

a Opened, 17-8-08. b Opened, 15-10-08, c Opened, 1-8-08.  $\ddagger$  Summer ffice. d Credit for a new office not yet opened.  $\ddagger$  Including \$15 night allowance.  $\ddagger$  Including \$20 night allowance, \$10 of which is arsrrea.

# APPENDIX D-Continued.

Name of Post Office.	Electoral District.	Revenue.	Salary (based on revenue of previous year).	Forward Allow- ance.	Rent Allow- ance.
		\$ cts.	\$ cts.	\$ cts.	\$ ets.
Beersville. Beeston Beith. Bekevar Bélair Beland Beland Belanger Belcourt. Belfast Belisle's Mills. Bella Bella Bellamy's Belle Côte Belle Côte Belle Creek Belle Creek Belledune. Bellefontaine. Bellefontaine. Bellefsle Belleisle Belleisle Belleisle Belleisle Belleisle Belleisle Belleisle Bay Belleisle Bay Belleisle Belleisle Belleisle Belleisle Belleisle Belleisle Belleisle Belleisle Belleisle Belleisle Belleisle Belleisle Belleisle Belleisle Belleisle Belleisle Belleisle Belleisle Belleisle Belleisle Belleisle Belleisle Belleisle Belleisle Belleisle Belleisle Belleisle Belleisle Belleisle Bellevile Belleview Belleview Belleview Bellevile Belleville Belleville Belleville Bell Fwart Bellhampton Bellingham Belliveaux-Cove Belliveaux-Village Bell-Mount Belloni Bell Rapids Belloni Bell Rapids Bellshill Belmeade Belmina Belmont Belmort Belmore	Qu'Appelle. Sask Huntingdon. Q Qu'Appelle Sask Portneuf. Q Beauce. Q Moosejaw. Sask Macdonald. M Huron, W.R. O Terrebonne. Q Comox Atlin. B.C Brockville. O Gaspé. Q Inverness. N.S Queens. P.E.I Gloucester. N.B Gloucester. N.B Victoria. N.B Victoria. N.B Victoria. N.B Antigonishe. N.S Assimiboia. Sask Annapolis. N.S Kings & Albert. N.B Kings & Albert. N.B Kings & Albert. N.B Hoverness. N.S Sunbury & Queens. N.B Two Mountains. Q St. Jean & Iberville. Q Queens. P.E.I. Brandon. M Hastings, W.R. O Carleton. N.B Yarmouth. N.S Simcoe, S.R. O Dauphin. Man Algoma, E.R. O Digby. N.S Westmoreland. N.B Pontiac. Q South Cape Breton. N.S Haussell. O Kichmond & Wolfe. Q Prince. P.E.I. Colchester. N.S Bruce, S.R. O Bruce, S.R. O O Richmond & Wolfe. Q Prince. P.E.I.	54 00 12 05 89 00 6 00 93 50 '16 21 30 00 47 66 228 80 103 00 196 45 86 33 72 51 110 70 51 00 99 75 45 25 8 75 112 06 295 56 47 50 131 65 182 87 140 00 225 03 25 00 19 10 177 30 13 00 88 25 13 00 16 15 95 00 16 15 95 00 17 50 18 00 18 25 00 19 10 17 30 18 25 00 19 10 17 30 18 25 00 19 10 17 30 18 25 00 19 10 17 30 18 25 00 19 10 17 30 18 25 00 19 10 17 30 18 25 00 19 10 17 30 18 25 00 19 10 17 30 18 25 00 19 10 17 30 18 25 00 19 10 19 10 19 10 19 10 19 10 19 10 19 10 19 10 19 10 19 10 19 10 19 10 19 10 19 10 19 10 19 10 19 10 19 10 19 10 19 10 19 10 19 10 19 10 19 10 19 10 19 10 19 10 19 10 19 10 19 10 19 10 19 10 19 10 19 10 19 10 19 10 19 10 19 10 19 10 19 10 19 10 19 10 19 10 19 10 19 10 19 10 19 10 19 10 19 10 19 10 19 10 19 10 19 10 19 10 19 10 19 10 19 10 19 10 19 10 19 10 19 10 19 10 19 10 19 10 19 10 19 10 19 10 19 10 19 10 19 10 19 10 19 10 19 10 19 10 19 10 19 10 19 10 19 10 19 10 19 10 19 10 19 10 19 10 19 10 19 10 19 10 19 10 19 10 19 10 19 10 19 10 19 10 19 10 19 10 19 10 19 10 19 10 19 10 19 10 19 10 19 10 19 10 19 10 19 10 19 10 19 10 19 10 19 10 19 10 19 10 19 10 19 10 19 10 19 10 19 10 19 10 19 10 19 10 19 10 19 10 19 10 19 10 19 10 19 10 19 10 19 10 19 10 19 10 19 10 19 10 19 10 19 10 19 10 19 10 19 10 19 10 19 10 19 10 19 10 19 10 19 10 19 10 19 10 19 10 19 10 19 10 19 10 19 10 19 10 19 10 19 10 19 10 19 10 19 10 19 10 19 10 19 10 19 10 19 10 19 10 19 10 19 10 19 10 19 10 19 10 19 10 19 10 19 10 19 10 19 10 19 10 19 10 19 10 19 10 19 10 19 10 19 10 19 10 19 10 19 10 19 10 19 10 19 10 19 10 19 10 19 10 19 10 19 10 19 10 19 10 19 10 19 10 19 10 19 10 19 10 19 10 19 10 19 10 19 10 19 10 19 10 19 10 19 10 19 10 19 10 19 10 19 10 19 10 19 10 19 10 19 10 19 10 19 10 19 10 19 10 19 10 19 10 19 10 19 10 19 10 19 10 19 10 19 10 19 10 19 10 19 10 19 10 19 10 19 10 19 10 19 10 19 10 19 10 19 10 19 10 19 10 19 10 19 10 19 10 19 10 19 10 19 10 19 10 19 10 19 10 19 10 19 10 19 10 19 10 19 10 19 10 19 10 19 10 19 10 19 10 19 10 19 10 19 10 19 10 19 10 19 10 19 10 19 10 19 10 19 10 19 10 19 10 19 10 19 10 19	35 00 35 00 35 00 35 00 35 00 35 00 35 00 35 00 35 00 35 00 35 00 35 00 37 00 37 00 37 00 35 00 35 00 35 00 35 00 35 00 35 00 35 00 35 00 35 00 35 00 35 00 35 00 35 00 35 00 35 00 35 00 35 00 35 00 35 00 35 00 35 00 35 00 35 00 35 00 35 00 35 00 35 00 35 00 35 00 35 00 35 00 35 00 35 00 35 00 35 00 35 00 35 00 35 00 35 00 35 00 35 00 35 00 35 00 35 00	12 00	13 00 6 00 13 00 6 00 6 00 6 00 6 00 13 00 6 00 6 00 6 00 6 00 13 00 6 00
Belvedere. Belyea's Cove. Benacadie.	Edmonton. Alta Sunbury & QueensN.B North Cape & Breton Vic- toria	163 20 49 50 23 10	\$6 00 35 00 35 00		6 00
Benacadie Pond.  Ben Allen. Benbecula Benchonzie. Bendale	North Cape Breton & Victoria N.S. Grey, N.R. O Qu'Appelle Sask	16 10 22 25 18 00 150 55 60 75	35 00 35 00 35 00 60 00 35 00		6 00.
Dendale		00,10			

⁽a) Opened 15-6-08. #Including \$15 night allowance. #Including \$10 night allowance. #Including \$3 night allowance.

# APPENDIX D-Continued.

Name of Post Office.	Electoral District.	Revenue.	Salary (based on revenue of previous year).	Forward Allow- ance.	Rent Allow- ance.
		\$ cts.	\$ ets.	\$ ets.	\$ cts.
Bender	Qu'Appelle Sask	371 65	107 50	6 00	13 00
Ben Eoin	South Cape BretonN.S	8 00 6 00	$\begin{array}{cccccccccccccccccccccccccccccccccccc$		
cBender Hamlet Benjamin's Mills		67 64	64 00		6 00
dBenjamin River	RestigoucheN.B	155 50	35 00		
aBen Lake	Victoria Alta	20 (0	14 58		
Ben Lomond	St. JohnN.B	40 00	35 00		
Bennett	MéganticQ	18 00	35 00	• • • • • • • • • •	
Bennington	Oxford, N.RO RussellO	$\frac{73\ 00}{38\ 00}$	$\begin{array}{cccccccccccccccccccccccccccccccccccc$		
bBensfort	Peterborough, W.RO	113 50	58 00	1 50	6 00
Benson	AssiniboiaSask	47 75	35 00		
Bentpath		24 01	35 00		
Bent River	MuskokaO	59 25	38 00		
Beranger	Missisquoi Q Selkirk M	$\begin{array}{c} 20 & 00 \\ 25 & 75 \end{array}$	35 <b>60</b> 35 00		
Berens River	GloucesterN.B	90 00	59 00		
Beresina	SaltcoatsSask	12 50	35 00		
Bergen	Red Deer Alta	75 70	35 00		
Bergland	Thunder Bay & R. RiverO	106 85	35 00		
Bernard	Lévis Q Moosejaw Sask	$\frac{26}{16} \frac{50}{78}$	35 00 ‡35 38		
Bernier	MéganticQ	9 75	35 00		
Berriedale	Parry Sound	188 45	74 00		
Berry Hill	ColchesterN.S	9 00	35 00		
Berry Mill Station	WestmorelandN.B	152 63	61 00	• • • • • • • • • •	6 00
p Berryland	Perth, S.R O Kings & Albert N.B	$\begin{array}{cccc} 26 & 00 \\ 9 & 00 \end{array}$	$\begin{array}{c c} 17 & 50 \\ 35 & 00 \end{array}$		
Berryton	Leeds	45 00	35 00		
Bersimis	Chicoutimi & Saguenay Q	107 16	†80 00		
Bertdale	Humboldt Sask	65 00	35 00		
Berthaville		26 25	35 00		
BerthelotBerthier Junction	MontmorencyQ BerthierQ	27 15 59 00	35 00 35 00	10 00	
Berton	Portage la Prairie M	128 25	55 00	10 00	6 00
Bertrand	GloucesterN.B	50 25	35 00	3 00	
Berwick West Bethany.	KingsN.S	13 00	35 00		
Bethany.	SheffordQ	52 00	$\begin{array}{c c} 35 & 00 \\ 42 & 00 \end{array}$		
Bethany	MarquetteM SheffordQ	$153 58 \\ 68 12$	53 00		6 00
Bethel	Prince EdwardÖ	31 25	35 00		0 00
Bethel Grove	Northumberland, W.R.O	29 86			
Bethesda	York, N.RO	180 35			6 00
Beulah	Kings N. B	34 95			
v Beverley	Brandon	$\frac{18}{96} \frac{00}{10}$	5 83 J 58 00 J		6 00
Bexhill	VictoriaAlta	10 00	35 00		
Bexley	victoria & Hallburton. O	200 35	71 00	6 00	6 00
Bickford	Lambton, W.RO	134 80	58 00		6 00
Big Bank	North Cape Breton & Vic-	90 50	25 00		
Big Bar Creek	toriaN.S Yale & CaribouB.C	$\begin{array}{c} 26 & 50 \\ 26 & 75 \end{array}$	35 00 35 00		
Big Beach.	North Cape Breton & Vic-	20 10	00 00		
	toria	17 00	35 00		
Big Brook	Inverness	7 00	35 00		
Big Cove	Sunbury & Queens. N.B.	$\begin{array}{ccc} 14 & 00 \\ 22 & 00 \end{array}$	$\begin{bmatrix} 35 & 00 \\ 35 & 00 \end{bmatrix}$		
Dig Creek		22 00	35 00 )		

c Opened 1-3-09. a Opened 1-11-08. b Opened 1-5-08. ‡ Including 38 cts. arrears. p Opened 1-10-08. v Opened 1-2-09. † Including \$40 special salary allowance. ** Including \$110 special forward allowance for winter 1908-09.

# APPENDIX D-Continued.

Name of Post Office.	Electoral District.	Revenue.	Salary (based on revenue of previous year).	Forward Allow- ance.	Rent Allow- ance.
		\$ cts.	\$ ets.	\$ cts.	\$ ets.
e BigfordBig Eddy	MoosejawSask KootenayB.C	37 10 * 25 00	23 33		
Big Fork	Thunder Bay & Rainy	110 83	52 00		6 00
Biggar	River O Bartleford Sask	* 7 00			
Biggar Ridge	CarletonN.B South Cape Breton. N.S	76 00 21 00	35 00 ± 45 00		
Big Harbour	North Cape Breton& Vic- toriaN.S	11 00	35 00		
Big Harbour Island	Inverness N.S	14 00	35 00		
Big Hill	North Cape Breton Vic- toria	20 00	†† 41 00		
Big Intervale (Cape North)	North Cape Breton & VictoriaN.S	24 00	35 00		
Big Intervale (Margaree) Big Island	InvernessN.S PictouN.S	11 00 29 50	35 00 35 00		
Big Island	Prince Edward	21 00	35 00		
Big Lake	South Cape Breton N.S	53 50 36 50	35 00 35 00		
Big Marsh Big Point.	AntigonisheN.S Kent, W.RO	$\frac{18}{69} \frac{00}{61}$	35 00 35 00		
Big Pond	South Cape Breton., N.S.	45 97 36 00	34 50 35 60	7 00	
Big Port L'Hébert	Shelburne & Queens . N.S	10 00	35 00 35 00		
Big Quill	HumboldtSask South Cape BretonN.S	41 01 11 00	35 00		
Big Ridge South		33 25 128 00	35 00 91 00	12 00	6 00
Big Valley		66 70 303 57	35 00 150 00		13 00
Binbrook Bingham Road, Binkham.	HaldimandO Wellington, S.RO	27 07 14 00	# 55 00 35 00		
Birch Brook	PietouN.S	35 00	35 00		
b Birch Cliffe Birch Creek	York, C.R O Prince Albert Sask	51 64 7 00	30 09		
Birch Hills.	South Cape BretonN.S Prince AlbertSask	10 00 632 83	35 00 208 00	3 00	
Birch Ridge	VictoriaN.B	30 15 23 98	35 00 29 16		
Birchtown	. Shelburne & Queens. N.S	69 00	v 41 00 35 00		
BirehwoodBirdell	Cumberland N.S. Grey, E.R. O. Hastings, W.R. O.	38 90 157 00	80 00		6 00
Bird's Creek	Hastings, W.RO Peterborough, E.RO	243 76 72 95	+ 74 50 39 50	24 00	6 00
Birdton	. York N.B	20 00 76 60	35 00 35 00		
Birkendale a Birmingham.	Muskoka O	166 50	123 00 ** 35 20		13 00
Birnam	. Lambton, E.R O	90 80	40 00		
Birnie	.]Middlesex, E.RO	144 75	138 00 69 00	3 00	6 00
Birson. Bishop Mountain			35 00 35 00		
Bishopville	Kings N.S	16 00	35 00 35 00		
Overed 1 ( 00 + 0 - 3)		d		a \$10 night	

c Opened 1-6-08. * Credit for a new office not yet opened. ‡ Including \$10 night allowance. † Including \$6 night allowance for summer season 1908. b Opened 22-5-08. c Opened 20-3-09. b Opened 1-8-08 a Opened 30-3-08. ‡ Including \$20 night allowance, \$10 of which is arrears. r Including \$7.16 night allowance. † Including \$1.50 night allowance. * Including 20 cts. arrears. g Including 50e, arrears.

### APPENDIX D-Continued.

Name of Post Office.	Electoral District.	Revenue.	Salary (based on revenue of previous year).	Forward Allow- ance.	Rent Allow- ance.
		\$ cts.	\$ cts.	\$ cts.	\$ tes
Bison	Battleford Sask	33 17	35 00		
Bissett Creek	Nipissing0	65 50	42 00		
Bisson Bissonnette		35 50 69 25	35 00 ++ 58 00		
Bittern Lake		77 04	54 00	7 63	
Black Avon		26 75	35 00		
Black Bank	Dufferin O	48 92	35 00		
Black Brook		90.00	97 00		
D11 1	toria N.S	$ \begin{array}{c ccccccccccccccccccccccccccccccccccc$	35 00 35 00		
Blackburn  Blackburn Mine		45 00	26 25		
Black Diamond	MacleodAlta	137 00	37 00		
Black Creek	Welland O	145 25	74 50		6 00
Black Donald	Renfrew, S.R O	6 00	35 00		
Black Hawk		150.00	54.00		6 00
Dlask Hooth	RiverO WentworthO	$150 00 \\ 218 00$	54 00 105 00		6 00 9 50
Black HeathBlackett's Lake		10 00	35 00		
Blackfoot Hills		55 50	± 56 00		
Black Land	. Restigouche N.B	76 75	35 00		
Black Pines Black Point	Yale & CaribooB.C	47 00	35 00		
	RestigoucheN.B	11370 $14900$	56 00 * 81 16		
Black Point	Halifax	40 00	35 00		0.00
Black River	NorthumberlandN.B	35 50	35 00		
Black River	St. John N.B	63 05	35 00		
Black River Bridge	Prince EdwardO	56 50	35 00		
Black River Bridge	N Northumberland $N$ .	83 00	36 00		6 00
Black River Depot	PontiacQ CumberlandN.S	86 25	78 50 35 00		
Black Rock	Gloucester N.B	0 00	35 00		
Black Rock	North Cape Breton and				
	VictoriaN.S	14 00	35 00		
Black's Corners	Dufferin O	41 00	35 00		95 00
Black's Harbour		293 75 29 75	216 00 33 65		25 00
Black Spring Ridge		24 80	35 00		
a Blackstone Lake	Parry Sound O	45 75	27 70		
Blackwater	Ontario, N.R0		84 50	22 00	6 00
Blackwell			35 00		
BlackwoodBlaine Lake			35 00 35 00		
Blaire Lake	Sunbury & Queens. N.B		59 00		
Blair Athol	Restigouche N.B		35 00		
Blairhampton		18 55	35 00		
Blairmore			e 566 00		
Blairton			35 00 35 00		
BlaisBlake	BeauceQ Huron, S.RO		78 00		
	Sunbury & Queens. N.B		35 00		
Blakeney	Lanark, N.RO	148 26	92 50		6 00
Blanchard Road	. Pictou N.S	11 00	35 00		
Blanchard Settlement		$\begin{array}{cccccccccccccccccccccccccccccccccccc$	35 00 + 86 50		6 00
Blanche Blanche	Shelburne & Oceans N S		b 38 00		
Blanchet			38 00		
Blandford			47 00	5 53	
d Opened 1-7-08. ++ Includi:	ng \$15 night allowance. ‡ 1 20-3-09. a Opened 16	Including	\$20 night a	llowance.	* Including

# APPENDIX D-Continued.

Name of Post Office.	Electoral District.	Revenue.	Salary (based on revenue of previous year).	Forward Allow-ance.	Rent Allow- ance.
		\$ ets.	\$ cts.	\$ cts.	\$ ets.
Blandford Station	Oxford, N.R	70 50	38 00		
Blaney Ridge	YorkN.B	15 75	35 00		
Blantyre	Grey, E.R	117 00	50 00 35 00		
Blayney	NorfolkO	79 90 86 81	35 (0)		
Blayney. Blessington	Macleod Alta Hastings, E.R O	80 00	39 00		
Blissfield	NorthumberlandN.B	102 75	54 00		
Blissville	Sunbury & Queens N. B	17 70	35 00		
Block House	LunenburgN.S	153 00	72 00	4 50	6 00
Blomidon	Kings N.S	16 50	34 50		
Bloomfield	Prince	$\begin{array}{c} 25 & 00 \\ 41 & 25 \end{array}$	35 00 35 00		
Bloomfield Ridge	DigbyN.S YorkN.B	31 00	35 00	18 00	
Bloomfield Station	Prince	182 95	‡ 123 00	18 00	6 00
Bloomingdale		149 00	66 50		6 00
Blooming Point	Queens	18 50	35 00		
Blooming Point North	QueensP.E.1	17 00	35 00		
Bloomington	AnnapolisN.S York, N.RO	21 98 79 00	35 00 48 00		3.00
Bloomington	Norfolk	112 00	54 00		6 00
Blount	Dufferin O	22 00	35 00		
Blouin	LévisQ	17 00	35 00		
b Blucher	SaskatoonSask	59 38	18 16		
Blucher Hall		8 25	35 00		
Blue Bell	VictoriaN.B	$\frac{40}{29} \frac{00}{45}$	35 00 35 00		
Blue Cove	GloucesterN.B	18 75	35 00		
Blue Hill	Moosejaw Sask	51 60	35 00		
Blue Lake	Brant O	223 75	62 00		7 00
Blue Mountain		88 50	38 50		
Blue Mountain Bend	Victoria N. B	12 05 42 00	35 00 35 00		
Blue Rock	Cumborland XS	29 50	35 00		
Blue Sea Lake	Wright Q	117 05	45 00		
Blue's Mill	InvernessN.S	28 75	35 00		
Bluff Centre	Red Deer Alta	74 75	35 00	1 00	
Blythfield		13 75	41 50		
Bocabee	CharlotteN.B	65 57	39 00		
Bocabec Cove	Charlotte N.B. Hastings, E.RO	60 75 92 00	35 00 48 00	3 00	3 00
Bogart	HumboldtSask	17 00	5 83		
Boharm	Mooseiaw Sask	184 75	68 50		6 00
c Boilard	Megantic Que	15 00	10 27		
Boileau	LabelleQ	85 75	44 00	5 00	
Bois Blane	Maskinongé Q	96 65	54 00		6 00
BoisbriandBoisdale	Chateauguay Q North Cape Breton and Terrebonne Q	47 00	35 00		
Bois de Filion	Terrebonne	9.00	35 00		
Bois Franc	Wright Q	36 15	35 00		
Bois des Hurons	LotbinièreQ	40 50	47 00		
2:11	VictoriaN.S	82 00	35 00	3 00	
Boishebert	Gloucester N.B	21 00 53 75	35 00 35 00		
BoissonneaultBoivin		10 00	35 00		
Bolduc's Siding	Compton	44 25	35 00		
Bolingbroke	Lanark, S.R O	43 75	35 00		
Bolsover. Bolton Forest.	Vietoria & Haliburton . O	161 25	87 00		6 00
Bolton Forest	Brome	35 00	34 50		
b Opened 23-9-08. ‡ Includir	ig \$25 night allowance.	a Opened 1	-2-09. c O	pened 16-1:	2-08. * In-

cluding \$12 night allowance.

# APPENDIX D-Continued.

Name of Post Office.	Electoral District.	Revenue.	Salary (based on revenue of previous year).	Forward Allow- ance.	Rent Allow- ance
		\$ ets.	\$ cts.	\$ ets.	\$ ets.
Bolton Glen	Brome	35 25	35 00		
Bolton Springs	Brome Que Northumberland, W.R.O	29 00	26 55		
BomantonBon Accord	Victoria	22 80 35 00	35 00 35 00		
Bon Accord	Edmonton Alta	52 83	34 50		
Bon Accord	New WestminsterB.C	79 65	35 00		
Bonaventure East	BonaventureQ	108 62	65 00		
Bonayenture, Island	GaspéQ	33 40	35 00		
Bon Conseil	Drum'nd& Arthabaska.Q	147 30	74 00		6 00
Bon Désir	Chicoutimi & Saguenay. Q	15 00	†45 00		
Bon Echo	Frontenac	52 00 50 38	35 00 35 00		
Bondville	Mackenzie. Sask Brome Q	190 65	††101 00		
Boninville	Algoma, E. R	78 77	35 00		0 00
Bongard's Corners	Prince EdwardO	63 75	35 00		
Bonheur	Thunder Bay and Rainy				
	River	157 00	140 00		13 00
Bonnechère	Renfrew, S.R	36 30	35 00		
Bonne Espérance	Chicoutimi & Saguenay Q	45 00	†45 00	<b>‡10 00</b>	
Bonne Mådone	Prince Albert. Sask Charlotte N.B	91 85 201 20	$\begin{array}{c c} 37 & 00 \\ 101 & 00 \end{array}$	8 00	9 50
Bonnie Doon		26 00	35 00	0 00	9 50
Bonnie Glen	StrathconaAlta		51 00	3 00	6 00
Bonnie View	MoosejawSask		35 00		
Bon Secours	KentN.B	32 00	35 00		
Bonshaw	QueensP.E.I	149 50	62 00	3 00	6 00
Bonville	StormontO	61 67	35 00		
Bonwell	QueensP.E.I Norfolk	$\begin{array}{c} 22 & 90 \\ 163 & 50 \end{array}$	35 00 92 00		6 00
Boom Road	NorthumberlandN.B	93 25	48 00		0 00
Booth	Pontiae	83 25	35 00		
Boraston	Battleford Sask	19 45	35 00	3 00	
Boothville	Grey, S.R O Laval Q	80 25	36 00		
Bord à Plouffe	LavalQ		40 00	3 00	
Bordeaux	LavalQ	249 00	129 00		
Bord à Plouffe Ouest Bord de l'Eau	Laval Q Portneuf Q	26 22 35 00	35 00 35 00		
Borromée	RussellO	20 15	35 00		
Boscobel			59 00		
Boscurvis	AssiniboiaSask	38 50	35 00		
Boskung	Victoria & Haliburton.O	28 00	35 00		
30sse		6 00	35 00		
Boston	NorfolkO	167 76	102 00		
Boston Mills	Peel	50 90 56 00	35 00 35 00		
Boswell	Kootenay, B.C.	55.75	35 00		
Boswell	VictoriaAlta	55 75 16 00	35 00		
Bothwell	KingsP.E.I	36 00	35 00		
Bothwell Corners	Grev.N.R O	25 50	35 00		
Botreaux	Chateauguay Q	10 00	35 00		
Botsford Portage.	Battleford Sask	24 06	34 80		
sotstord Portage,		21 00	35 00		
	Westmoreland N. B				
Boucherville	Thunder Bay & Rainy		35.00		
Boucherville	RiverO	45 00	35 00 80 50	10.00	6 00
Bouck's Hill.	RiverO DundasO	45 00 169 21	35 00 80 50 35 00	10 00	
Boucherville	River. O Dundas. O Westmoreland. N.B Compton. Q	45 00 169 21 32 75 22 25	80 50		6 00

c Summer office ; re-opened 1-7-08. \$\dagger Including \$10 night allowance. \$\dagger Including \$16 night allowance. \$\dagger Including \$16 night allowance. \$\dagger Opened 3-4-08.

# APPENDIX D-Continued.

Name of Post Office.	Electoral District.	Revenue.	Salary (based on revenue of previous year),	Forward Allow- ance.	Rent Allow- ance.
*		\$ ets.	\$ ets.	\$ cts.	\$ cts.
Bougginville	(Casnó O	20.75	35 00	1	
BougainvilleBoughton Island	Kings PEI	10 78	35 00		
Boulardarie	NorthCapeBreton & Vic-				
	toriaN.S	43 00	35 00	4 00	
Boulardarie Centre	North Cape Breton & Vic-				
	toria N.S	29 00	00 سرن 3		
Boulardarie East	North CapeBreton & Vic-	20.00	0.5		
T) 1 1 1 317	toriaN.S	30 00	35 00		
Boulardarie West	North CapeBreton & Vic-	05 00	9= 00		
Daylaward St. Davil	toriaN.S	25 00	35 00		19 00
Boulevard St. Paul	Jacques Cartier Q	254 28	108 00		13 00
Boulogne	Drumind & Arthabaska Q Hastings, E.RO	36 58	35 00		
Boulter	Madagina Hat	92 50 22 25	45 00		
Boundary Creek	Medecine Hat Alta	155 50	35 00 68 00	8 00	6 00
Boundary Creek	Westmoreland N. B.	14 00	35 00		
Boundary, Presqu'lleaBourbon	Carleton N.B	15 00	30 75		
Bourdeau		13 75	35 00		
Bourgeois		35 00	35 00		
Bourg Louis.		69 50	38 00		
* Bourlamaque	SherbrookeQ	5 00	15 00		
Bournival	Three Rivers & St. Mau-	., 00	100		
	_ rice Q	30 00	35 00		1
Bout de l'Isle	Laval ()	31 00	35 00		
bBout du Monde	Maskinongé Q	16 91	29 16	1	
Boutilier Point	HalifaxN.Š	64 05	†42 16		
Bowell	Leeds,	31 00	35 00		
Bowell	Medicine Hat Alta	162 00	58 00		6 00
Bowen Island	Comox AtlinB.C	197 70	76 00		
Bowesville	Russell O	_106 50	97 00		
Bowling Green	DufferinO	131 29	59 50		6 00
Bown	ComptonQ	49 38	35 00		
Bowood	Middlesex, N.R O	50 19	35 00		
Bowser Station	Halifax N.S	$\begin{array}{c} 21 & 85 \\ 23 & 00 \end{array}$	± 43 00		
d Bowtell	Strathcona Alta	241 40	12 25 87 00	5 38	6 00
Box Alder.	Medicine HatAlta Thunder Bay & Rainy	241 40	GI CH	0 00	0.00
	River	47 25	35 00		
Boxall	Elgin, W.R	42 25	35 00		
Box Grove	York, C.R	60-25	37 00		
Boyd	Renfrew, N.R	80 00	37 00		
Boyd's	AntigonisheN.S	16 00	35 00		
Boyer	BellechasseQ	45 00	35 00		
Boyle	LincolnO	63 00	35 00		
Boyne	Halton	35 30	35 00		
Boyne	Sunbury & QueensN.B	10 00	35 00		
Boyne Lake	VietriaAlta	34 50	35 00 88 00	18 00	6 00
Boynton	Stanstead Q	186 66			
Bracken	MéganticQ	16 83 37 15	35 00 35 00		
Brackenrig	Muskoka	91 69	45 00		
Padshawp Bradwell		247 75	64 00		6 00
Brackley Beach	Oneens. P.E.I.	55 (8)	35 00		
Brackley Point	Oncens P.E.I.	24 25	35 00		
Brackley Point Road	QueensP.E.I	12 00	35 00		
Bradford	PrinceP.E.I	32 30	++ 45 00		
Bradley	Bruce, S.R	29 00	35 (H)		
Bradley Creek	Prescott	19 02	35 00		
Bradore Bay	Chicoutimi & Saguenay.Q	8 75	35 00		
a Oronad 15 5.02 * Summer		Opened 1.	6.08 4.0	llosed 1-7-0	s +In-

a Opened 15-5-08. * Summer office, closed 1998). b Opened 1-6-08. d Closed 1-7-08. † Including \$7.16 night allowance. p Late Sunny Plain. † Including \$8 night allowance. †† Including \$15 night allowance. 24— $D2\frac{1}{2}$ 

# APPENDIX D-Continued.

Shelburne & Queens, AS   30   30   30   30   30   30   30   3	Non-Accounting Post Off	ices—itevenue, same				
Prince	Name of Post Office.	Electoral District.	Revenue.	(based on revenue of previous	Allow-	Allow-
raie Lake			\$ ets.	\$ cts.	\$ ets.	\$ ets.
Tail Lake		Prince P.E.1	90 50			
Carleton   N.B   5 40   35 00   raneht La Have   Lunenburg   N.S   5 40   35 00   raneht La Have   Lunenburg   N.S   5 88   52 85   35 00   rancepeth   Waterloo, S.R   O   228 62   35 00   randon Hills   Norfolk   O   31 38   35 00   randon Verek   Naterloo, S.R   O   0   0   0   0   0   0   0   0   0	rae	Parry Sound				6.00
Carleton		Oxford, N.R	158 30			0.00
ranch La Have		CarletonN.D	43 00			
rancepeth ranchon. Branchon. Branchon. Branchon. Branchon. Branchon. Branchon. M. 56 25 35 00 mrandy Creek. Norfolk. O 31 38 35 00 mrandy Creek. Norfolk. O 31 38 35 00 mrandy Creek. Norfolk. O 31 38 35 00 mranchon. See See See See See See See See See Se		Lunenburg	40 00		1	
	Paramonnoth		00			6 00
	2 manchton	77 (000) 131-111	00 20			
Paraisfield   Northumberland   N.B   21 00   35 00   10   10   10   10   10   10   10	Prondon Hills	Norfolk	91 90			
Shelburne & Queens, N.S.   98 90   0   0   0   0   0   0   0   0   0	Brandy Creek	Northumberland N. I	ਹੁੰਦਰ ਹ			
Press   Fill   Property   Property   Property   Property   Property   Property   Property   Property   Property   Property   Property   Property   Property   Property   Property   Property   Property   Property   Property   Property   Property   Property   Property   Property   Property   Property   Property   Property   Property   Property   Property   Property   Property   Property   Property   Property   Property   Property   Property   Property   Property   Property   Property   Property   Property   Property   Property   Property   Property   Property   Property   Property   Property   Property   Property   Property   Property   Property   Property   Property   Property   Property   Property   Property   Property   Property   Property   Property   Property   Property   Property   Property   Property   Property   Property   Property   Property   Property   Property   Property   Property   Property   Property   Property   Property   Property   Property   Property   Property   Property   Property   Property   Property   Property   Property   Property   Property   Property   Property   Property   Property   Property   Property   Property   Property   Property   Property   Property   Property   Property   Property   Property   Property   Property   Property   Property   Property   Property   Property   Property   Property   Property   Property   Property   Property   Property   Property   Property   Property   Property   Property   Property   Property   Property   Property   Property   Property   Property   Property   Property   Property   Property   Property   Property   Property   Property   Property   Property   Property   Property   Property   Property   Property   Property   Property   Property   Property   Property   Property   Property   Property   Property   Property   Property   Property   Property   Property   Property   Property   Property   Property   Property   Property   Property   Property   Property   Property   Property   Property   Property   Property   Property   Property   Property   Prope	Dwontville	NorthumberlandN.E				6 00
Start Lake	Dwogs Hill	Differential Co.				
Stray's Crossing   Yarmouth   N.S.   103 46   55 00   3 00   5 00	Prott Inko	Qu'Appelle			:	
Sireada Bane   Nicolet   Q   32 00   33 00   Sireault Mill   Kent   N B   53 25   35 00   Sireault Mill   Kent   N B   53 25   35 00   Sireault Mill   Kent   N B   53 25   35 00   Sireault Mill   Kent   N B   53 25   35 00   Sireault Mill   Kent   N B   53 25   35 00   Sireault Mill   Kent   N B   60 55 50   3 00   Sireault Mill   Kent   N B   60 55 50   3 00   Sireault Mill   Kent   N B   60 75 50   3 00   Sireault Mill   Kent   N B   60 75 50   3 00   6 00   Sireault Mill   Kent   N B   60 75 50   6 00   Sireault Mill   Kent   N B   60 75 50   6 00   Sireault Mill   Kent   N B   60 75 50   6 00   Sireault Mill   Kent   N B   60 75 50   6 00   Sireault Mill   Kent   N B   60 75 50   6 00   Sireault Mill   Kent   N B   60 75 50   6 00   Sireault Mill   Kent   N B   60 75 50   6 00   Sireault Mill   Kent   N B   60 75 50   6 00   Sireault Mill   Kent   N B   60 75 50   6 00   Sireault Mill   Kent   N B   6 00   Sireault Mill   Kent   N B   6 00   Sireault Mill   Kent   N B   6 00   Sireault Mill   Kent   N B   6 00   Sireault Mill   Kent   N B   6 00   Sireault Mill   Kent   N B   6 00   Sireault Mill   Kent   N B   6 00   Sireault Mill   Kent   N B   6 00   Sireault Mill   Kent   N B   6 00   Sireault Mill   Kent   N B   6 00   Sireault Mill   Kent   N B   6 00   Sireault Mill   Kent   N B   6 00   Sireault Mill   Kent   N B   6 00   Sireault Mill   Kent   N B   6 00   Sireault Mill   Kent   N B   6 00   Sireault Mill   Kent   N B   6 00   Sireault Mill   Kent   N B   6 00   Sireault Mill   Kent   N B   Sireault Mill   Kent   N B   Sireault Mill   Kent   N B   Sireault Mill   Sireault Mill   Kent   N B   Sireault Mill   Kent   N B   Sireault Mill   Kent   N B   Sireault Mill   Kent   N B   Sireault Mill   Kent   N B   Sireault Mill   Kent   N B   Sireault Mill   Kent   N B   Sireault Mill   Kent   N B   Sireault Mill   Kent   N B   Sireault Mill   Kent   N B   Sireault Mill   Kent   N B   Sireault Mill   Kent   N B   Sireault Mill   Kent   N B   Sireault Mill   Kent   N B   Sireault Mill   Kent   N B   Sireau	Bray's Crossing	Vermouth	J TOO 10		3 00	6 00
Steaut Mill	Brazii Lake	Glengarry	10 00			
Steau Village	Breault Mill	Nicolot	/			
Srèche Manon	Ducan Village	. Kent	5 00 40			
Salteoats   Sask   96	Proche Manon	. Graspe		55 50		. 3 00
Nipissing	Umaahin	Saltagate	k 96 75	53 00		
Serenton	Bredenbury	Ninissing	) 55 50			
Simcoe, N.R.   123 00   125 00   127 00   127 00   127 00   127 00   127 00   127 00   127 00   127 00   127 00   127 00   127 00   127 00   127 00   127 00   127 00   127 00   127 00   127 00   127 00   127 00   127 00   127 00   127 00   127 00   127 00   127 00   127 00   127 00   127 00   127 00   127 00   127 00   127 00   127 00   127 00   127 00   127 00   127 00   127 00   127 00   127 00   127 00   127 00   127 00   127 00   127 00   127 00   127 00   127 00   127 00   127 00   127 00   127 00   127 00   127 00   127 00   127 00   127 00   127 00   127 00   127 00   127 00   127 00   127 00   127 00   127 00   127 00   127 00   127 00   127 00   127 00   127 00   127 00   127 00   127 00   127 00   127 00   127 00   127 00   127 00   127 00   127 00   127 00   127 00   127 00   127 00   127 00   127 00   127 00   127 00   127 00   127 00   127 00   127 00   127 00   127 00   127 00   127 00   127 00   127 00   127 00   127 00   127 00   127 00   127 00   127 00   127 00   127 00   127 00   127 00   127 00   127 00   127 00   127 00   127 00   127 00   127 00   127 00   127 00   127 00   127 00   127 00   127 00   127 00   127 00   127 00   127 00   127 00   127 00   127 00   127 00   127 00   127 00   127 00   127 00   127 00   127 00   127 00   127 00   127 00   127 00   127 00   127 00   127 00   127 00   127 00   127 00   127 00   127 00   127 00   127 00   127 00   127 00   127 00   127 00   127 00   127 00   127 00   127 00   127 00   127 00   127 00   127 00   127 00   127 00   127 00   127 00   127 00   127 00   127 00   127 00   127 00   127 00   127 00   127 00   127 00   127 00   127 00   127 00   127 00   127 00   127 00   127 00   127 00   127 00   127 00   127 00   127 00   127 00   127 00   127 00   127 00   127 00   127 00   127 00   127 00   127 00   127 00   127 00   127 00   127 00   127 00   127 00   127 00   127 00   127 00   127 00   127 00   127 00   127 00   127 00   127 00   127 00   127 00   127 00   127 00   127 00   127 00   127 00   127 00   127 00   127 00   127 00   127	Brentha					
Brentwood   Battleford   Sask   334 16   151 00   2 91   19 00	Property ond	Simcoe, N.R	J 120 00			•
Bresaylor   Frontenac.	Prontspood	Colcitescoi				19 00
Brewer's Mills.				76 00		
Brewster   Grey, E.R.   O   23 00   35 00   Brice Hill   Grey, E.R.   O   118 00   37 00   Grey, E.R.   O   118 00   37 00   Grey, E.R.   O   118 00   37 00   Grey, E.R.   O   118 00   37 00   Grey, E.R.   O   118 00   37 00   Grey, E.R.   O   118 00   37 00   Grey, E.R.   O   144 10   58 00   Grey, E.R.   O   166 70   76 00   Grey, E.R.   O   166 70   76 00   Grey, E.R.   O   166 70   76 00   Grey, E.R.   O   166 70   76 00   Grey, E.R.   O   160 70   G		VorkN.	B 22 93	$\frac{35}{100}$		
Brickley	Brewer's Mills	Huron S B	0 0 0 0 0	·		
Northumberland, E.R. O	Dmoo Hill	Grey, E.R	0 20 0	0 = 0.0		
Brickton   Yale & Cariboo   B.C   166 70   6 00   6 00   Bridge Creek   Portage la Prairie   M   24 25   35 00   Bridge Creek   Kings & Albert   N.B   27 87   35 00   Bridge End   Glengarry   O   94 11   42 00   Materloo, N.R   O   267 94   131 00   Materloo, N.R   O   267 94   131 00   Materloo, N.R   O   267 94   131 00   Materloo, N.R   O   267 94   131 00   Materloo, N.R   O   267 94   131 00   Materloo, N.R   O   267 94   Materloo, N.R   O   267 94   Materloo, N.R   O   267 94   Materloo, N.R   O   267 94   Materloo, N.R   O   267 94   Materloo, N.R   O   267 94   Materloo, N.R   O   267 94   Materloo, N.R   O   267 94   Materloo, N.R   O   267 94   Materloo, N.R   O   267 94   Materloo, N.R   O   267 94   Materloo, N.R   O   267 94   Materloo, N.R   O   267 94   Materloo, N.R   O   267 94   Materloo, N.R   O   267 94   Materloo, N.R   O   267 94   Materloo, N.R   O   267 94   Materloo, N.R   O   267 94   Materloo, N.R   O   267 94   Materloo, N.R   O   267 94   Materloo, N.R   O   267 94   Materloo, N.R   O   267 94   Materloo, N.R   O   267 94   Materloo, N.R   O   267 94   Materloo, N.R   O   267 94   Materloo, N.R   O   267 94   Materloo, N.R   O   267 94   Materloo, N.R   O   267 94   Materloo, N.R   O   267 94   Materloo, N.R   O   267 94   Materloo, N.R   O   267 94   Materloo, N.R   O   267 94   Materloo, N.R   O   267 94   Materloo, N.R   O   267 94   Materloo, N.R   O   267 94   Materloo, N.R   O   267 94   Materloo, N.R   O   267 94   Materloo, N.R   O   267 94   Materloo, N.R   O   267 94   Materloo, N.R   O   267 94   Materloo, N.R   O   267 94   Materloo, N.R   O   267 94   Materloo, N.R   O   267 94   Materloo, N.R   O   267 94   Materloo, N.R   O   267 94   Materloo, N.R   O   267 94   Materloo, N.R   O   267 94   Materloo, N.R   O   267 94   Materloo, N.R   O   267 94   Materloo, N.R   O   267 94   Materloo, N.R   O   267 94   Materloo, N.R   O   267 94   Materloo, N.R   O   267 94   Materloo, N.R   O   267 94   Materloo, N.R   O   267 94   Materloo, N.R   O   267 94   Materloo, N.R   O	Prioblev	Northumberland, E.R.	0 110 0	58 00	)	6 00
Bridgesville         Portage la Prairie         M         24 25 35 00         35 00           Bridge Creek         Kings & Albert         N.B         27 87 35 00         35 00           Bridgedale         Glengarry         0 94 11         42 00         13 0           Bridge End         Waterloo, N.R         0 267 94         131 00         13 0           Bridgevile         Gaspé         0 89 98 35 00         35 00         6           Bridgevile         Carleton         0 80 94 35 00         6         6           Bridgeview         Moosejaw         Sask         104 00         51 00         6         6           Brierwood         Brandon         M         31 75 35 00         35 00         6         6           Brigg's Corner         Brome         Q         235 46 130 00         0 76 13 0         6         6           Bright Bank         Brome         Q         235 46 130 00         0 76 13 0         6         6           Bright Bank         Digby         N.S         152 36 84 00         6         6           Brightholme         Lanark, N.R. O         28 75 35 00         8         9         12           Brightwiew         Yale-Cariboo         B.C	Rmakton	T)	N	76 00	0 6 0	0 6 00
Bridge Otek   Kings & Albert   N. B   27 87   39 00     Bridge End.   Glengarry   O   267 94   131 00   131 00     Bridgeport.   Gaspé   O   89 98   35 00     Bridgeview   Gaspé   O   80 94   35 00   0     Bridgeview   Moosejaw   Sask   104 00   51 00   0   6 0     Briercrest.   Moosejaw   Sask   104 00   51 00   0   6 0     Brierwood   Brandon   M   31 75   35 00   0     Brigrys Corner   Brome   O   235 46   130 00   0 76   13 0     Bright Bank   Digby   N.S   152 36   84 00   0   6 0     Brightton   Digby   N.S   152 36   84 00   6 0     Brightton   Prince Albert   Sask   7 00   6 12     a Brightwiew   Prince Albert   Sask   7 00   6 12     b Brightwee   Strathcona   Alta   69 28   35 00     Brightwee   Strathcona   Alta   69 28   35 00     Brightwee   Strathcona   Alta   69 28   35 00     Brightwater   Kootenay   B.C   55 50   14 58     c Brilliant   Kootenay   B.C   55 50   14 58     Broadway   Macleod   Alta   96 00   30 75     d Brocket   Macleod   Alta   96 00   30 75     d Brocksden   Prince   P.E.I   9 00   35 00     Brocksden   Prince   P.E.I   9 00   35 00     Brocksden   Prince   N.B   63 64   35 00     Brocksden   Prince   N.B   63 64   35 00     Brockway   Humboldt   Sask   164 35   35 00	Bridesville	Portage la Prairie	M 24 2	$5 \mid 35 0$	0	
Bridge End.         Glengarry         0         94         131         00         13 0           Bridgeport.         Waterloo, N.R.         0         267         94         131 00         13 0           Bridgevile.         Gaspé         Q         89 98         35 00         35 00           Bridgeview.         Carleton         O         80 94         35 00         6 0           Briercrest.         Moosejaw         Sask         104 00         51 00         6 0           Brierwood         Sunbury & Queens. N.B.         57 25         35 00         35 00           Brigg's Corner         Brome         Q         235 46         130 00         0 76         13 0           Brigham.         Edmonton         Alta         69 50         †35 10         6 0           Brighton.         Digby         N.S         152 36         84 00         6 0           Brightholme         Lanark, N.R.         O         28 75         35 00         5 00           Brightide         Sask         700         46 12         6 0           Brightwater         Yale-Cariboo         B.C         82 83         35 00           Broadway         Yale-Cariboo         B.C <t< td=""><td>Bridge Creek</td><td>L'inga &amp; Albert N.</td><td>B 26 0</td><td></td><td>0  </td><td></td></t<>	Bridge Creek	L'inga & Albert N.	B 26 0		0	
Bridgeport         Waterloo, Nr. Gaspé         Q Gaspé         89 98 35 00 35 00 35 00 35 00 35 00 35 00 35 00 35 00 35 00 35 00 35 00 35 00 35 00 35 00 35 00 35 00 35 00 35 00 35 00 35 00 35 00 35 00 35 00 35 00 35 00 35 00 35 00 35 00 35 00 35 00 35 00 35 00 35 00 35 00 35 00 35 00 35 00 35 00 35 00 35 00 35 00 35 00 35 00 35 00 35 00 35 00 35 00 35 00 35 00 35 00 35 00 35 00 35 00 35 00 35 00 35 00 35 00 35 00 35 00 35 00 35 00 35 00 35 00 35 00 35 00 35 00 35 00 35 00 35 00 35 00 35 00 35 00 35 00 35 00 35 00 35 00 35 00 35 00 35 00 35 00 35 00 35 00 35 00 35 00 35 00 35 00 35 00 35 00 35 00 35 00 35 00 35 00 35 00 35 00 35 00 35 00 35 00 35 00 35 00 35 00 35 00 35 00 35 00 35 00 35 00 35 00 35 00 35 00 35 00 35 00 35 00 35 00 35 00 35 00 35 00 35 00 35 00 35 00 35 00 35 00 35 00 35 00 35 00 35 00 35 00 35 00 35 00 35 00 35 00 35 00 35 00 35 00 35 00 35 00 35 00 35 00 35 00 35 00 35 00 35 00 35 00 35 00 35 00 35 00 35 00 35 00 35 00 35 00 35 00 35 00 35 00 35 00 35 00 35 00 35 00 35 00 35 00 35 00 35 00 35 00 35 00 35 00 35 00 35 00 35 00 35 00 35 00 35 00 35 00 35 00 35 00 35 00 35 00 35 00 35 00 35 00 35 00 35 00 35 00 35 00 35 00 35 00 35 00 35 00 35 00 35 00 35 00 35 00 35 00 35 00 35 00 35 00 35 00 35 00 35 00 35 00 35 00 35 00 35 00 35 00 35 00 35 00 35 00 35 00 35 00 35 00 35 00 35 00 35 00 35 00 35 00 35 00 35 00 35 00 35 00 35 00 35 00 35 00 35 00 35 00 35 00 35 00 35 00 35 00 35 00 35 00 35 00 35 00 35 00 35 00 35 00 35 00 35 00 35 00 35 00 35 00 35 00 35 00 35 00 35 00 35 00 35 00 35 00 35 00 35 00 35 00 35 00 35 00 35 00 35 00 35 00 35 00 35 00 35 00 35 00 35 00 35 00 35 00 35 00 35 00 35 00 35 00 35 00 35 00 35 00 35 00 35 00 35 00 35 00 35 00 35 00 35 00 35 00 35 00 35 00 35 00 35 00 35 00 35 00 35 00 35 00 35 00 35 00 35 00 35 00 35 00 35 00 35 00 35 00 35 00 35 00 35 00 35 00 35 00 35 00 35 00 35 00 35 00 35 00 35 00 35 00 35 00 35 00 35 00 35 00 35 00 35 00 35 00 35 00 35 00 35 00 35 00 35 00 35 00 35 00 35 00 35 00 35 00 35 00 35 00 35 00 3	Pridge End	Glengarry	0 94 1		0	13 0
Bridgeview.         Carleton         Sask Moosejaw         104 00         51 00         6 6           Briercrest.         Moosejaw         Sask         104 00         51 00         6 6           Brierwood.         Brandon         M         31 75         35 00         35 00           Brigg's Corner         Brome         Q         235 46         130 00         0 76         13 0           Bright Bank         Brome         Q         235 46         130 00         0 76         13 0           Bright Bank         Edmonton         Alta         69 50         †35 10         6         6           Brightholme         Digby         N.S         152 36         84 00         6         6           Brightholme         Lanark, N.R.         O         28 75         35 00         35 00           Brightwiew         Strathcona         Alta         69 28         35 00         35 00           Brightwiew         Yale-Cariboo         B.C         82 83         *27 33         3           b Brightwater         Kootenay         B.C         55 50         14 58         48           c Brilliant         Kootenay         B.C         55 50         14 58         48	Bridge port	Waterloo, N.R	0 201 9		0	
Bridgeview.         Moosejaw.         Sask Briererest.         104 00         51 00         0 0           Briererest.         Brandon.         M         31 75         35 00         35 00         0           Brigys Corner.         Brome.         Q         235 46         130 00         0 76         13 0           Brigham.         Brome.         Q         235 46         130 00         0 76         13 0           Brightam.         Edmonton.         Alta         69 50         435 10         6         6           Brighton.         Prince Albert         Sask         7 00         6 12         6         6           Brightside.         Lanark, N.R.         O         28 75         35 00         35 00         8           Brightview.         Strathcona.         Alta         69 28         35 00         8         8         27 33         0         8         28 75         35 00         8         90         8         28 75         35 00         8         90         8         8         27 33         9         9         8         8         27 33         9         9         8         8         27 33         9         9         9         8         8 <td>Pridouville</td> <td>Gaspé</td> <td>0 80 9</td> <td></td> <td>0</td> <td></td>	Pridouville	Gaspé	0 80 9		0	
Briercrest.         Brandon         M         31,75         35,00         Brierwood           Brigg's Corner         Sumbury & Queens, N.B.         57,25         35,00         0         0           Brigham.         Brome         Q. 235,46         130,00         0,76         13,0           Brightam.         Edmonton         Alta         69,50         +35,10         6           Bright Bank         Digby         N.S.         152,36         84,00         6         6           Brightholme         Prince Albert         Sask         7,00         6,12         12         6         12         6         12         6         12         6         12         6         12         6         12         6         12         6         12         6         12         6         12         6         12         6         12         6         12         6         12         12         12         13         14         14         14         12         14         14         14         14         14         14         14         14         14         14         14         14         15         14         14         14         14         14	Pridraguay	Ottile committee committee committee committee committee committee committee committee committee committee committee committee committee committee committee committee committee committee committee committee committee committee committee committee committee committee committee committee committee committee committee committee committee committee committee committee committee committee committee committee committee committee committee committee committee committee committee committee committee committee committee committee committee committee committee committee committee committee committee committee committee committee committee committee committee committee committee committee committee committee committee committee committee committee committee committee committee committee committee committee committee committee committee committee committee committee committee committee committee committee committee committee committee committee committee committee committee committee committee committee committee committee committee committee committee committee committee committee committee committee committee committee committee committee committee committee committee committee committee committee committee committee committee committee committee committee committee committee committee committee committee committee committee committee committee committee committee committee committee committee committee committee committee committee committee committee committee committee committee committee committee committee committee committee committee committee committee committee committee committee committee committee committee committee committee committee committee committee committee committee committee committee committee committee committee committee committee committee committee committee committee committee committee committee committee committee committee committee committee committee committee committee committee committee committee committee committee committee committee committee committee committee committee commi		$0 \mid 51 \mid 0$	0	0 0
Brigg's Corner	Daignonout	Brandon	747		0	
Broine	Brierwood	Sunbury & QueensN.	D. 01 2		0	6 13 0
Bright Bank         Digby         N.S.         152 36         84 00         0           Brighton.         Prince Albert         Sask         7 00         6 12         0           a Brightholme         Lanark, N.R.         O         28 75         35 00         0           Brightside.         Strathcona.         Alta         69 28         35 00         0           Brightwater         Yale-Cariboo.         B.C.         82 83         *27 33         0           b Brightwater         Kootenay         B.C.         55 50         14 58         0           c Brilliant         Pictou         N.S.         26 00         35 00         0           Broadway         Macleod.         Alta         96 00         30 75         0           d Brocket         Macleod.         Alta         96 07         35 00         0           Brock Road         Perth, N.R.         O         32 25         35 00         0           Brocksden         Prince         P.E.I.         9 00         35 00         0           Brockton         Prince         N.B.         63 64         35 00         0           Brockway         Humboldt         Sask         164 35	Deschots	$\dots$ Brome	Q: 200		0	
a Brightholme         Lanark, N.R.         O         28 75         35 00           Brightside.         Stratheona.         Alta         69 28         35 00           Brightview         Yale-Cariboo.         B.C         82 83         *27 33           b Brightwater.         Yale-Cariboo.         B.C         55 50         14 58           c Brilliant         Pictou.         N.S         26 00         35 00           Broaket         Macleod.         Alta         96 00         30 75           d Brock Road         Ontario, S.R.         O         16 75         35 00           Brock Road         Perth, N.R.         O         32 25         35 00           Brocksden         Prince         P.E.I.         9 00         35 00           Brocksdon         Vork         N.B         36 64         35 00           Brockway.         Humboldt         Sask         164 35         35 00	Bright Bank	Edmonton N			10	
a Brightholme         Lanark, N.R.         O         28 75         35 00           Brightside.         Stratheona.         Alta         69 28         35 00           Brightview         Yale-Cariboo.         B.C         82 83         *27 33           b Brightwater.         Yale-Cariboo.         B.C         55 50         14 58           c Brilliant         Pictou.         N.S         26 00         35 00           Broaket         Macleod.         Alta         96 00         30 75           d Brock Road         Ontario, S.R.         O         16 75         35 00           Brock Road         Perth, N.R.         O         32 25         35 00           Brocksden         Prince         P.E.I.         9 00         35 00           Brocksdon         Vork         N.B         36 64         35 00           Brockway.         Humboldt         Sask         164 35         35 00	Brighton	Digby Drive Albert Sa		00   -6 1	$2 \mid \dots$	
Stratheona	a Reachtholme	Lonark N.R.	$O_1 = 20$		$00$ $  \dots $	
$ \begin{array}{c ccccccccccccccccccccccccccccccccccc$	Deichtman	StrathconaA	ita 05		33	
c Brilliant         Kootenay         B. S.         26 00         35 00           Broadway         Pictou         N. S.         26 00         35 00           d Broeket         Macleod.         Alta         96 00         30 75           Brock Road         Ontario, S. R.         O         16 75         35 00           Brock Road         Perth, N. R.         O         32 25         35 00           Brocksden         Prince         P. E. I.         9 00         35 00           Brockton         Prince         N. B. B.         63 64         35 00           Brockway.         Humboldt         Sask         164 35         35 00	7. Priorhtwater	Yale-Cariboo E	0.0		58	
Broadway         Macleod         Alta         96 00         30 75           d Brocket         Macleod         O 16 75         35 00           Brock Road         Ontario, S.R.         O 32 25         35 00           Brocksden         Perth, N.R.         O 32 25         35 00           Brockton         Prince         P.E.I         9 00         35 00           Brockway         York         N.B         63 64         35 00           Humboldt         Sask         164 35         35 00	c Brilliant.	Kootenay	5,0		00	
d Brocket         Masteron         35 00           Brock Road         Ontario, S.R.         0 32 25         35 00           Brocksden         Perth, N.R.         0 32 25         35 00           Brocksden         Prince         P.E.I         9 00         35 00           Brockton         Prince         N.B         63 64         35 00           Brockway         York         N.B         63 64         35 00           Humboldt         Sask         164 35         35 00	Broadway	Pictou		00 30 3	75 )	
Brocksden         Pertil, N.B.         9 00         35 00           Brockton         Prince         P.E.I.         9 00         35 00           Brockway.         York         N.B         63 64         35 00           Humboldt         Sask         164 35         35 00	d Browleat	Ontario S R	.0 16	75 35	00	
Brockway. York Sask 164 35 35 00	Brock Koad	Perth, N.R	.0 32		00	
Brockway. York Sask 164 35 35 00	Brookton	PrinceP.1	E.1 9		00	
Humboldt	Production	York	1,15		00	
		Humboldt	TO IN A	00	00 ]	

^{††}Including \$15 night allowance. a Opened 28-1-09. b Opened 1-11-08. c Opened 1-11-08. d Opened 15-5-08. c Late Chromar. † Including 10c. arrears. * Including \$4 night allowance.

# APPENDIX D-Continued.

Name of Post Office.	Electoral District.	Revenue.	Salary (based on revenue of previous year).	Forward Allow- ance.	Rent Allow- ance.
		\$ ets.	\$ cts.	\$ cts.	\$ cts.
Brinkman's Corners	Bruce, N.RO	33 00	35 00	[	
Brisbane	Wellington, S.R O	55 05	35 00	5 00	
Brisco. Brisson	Kootenay B.C Russell O	89 20 31 65	38 00 35 00		
	Kings	153 07	72 00		6 00
Bristol	Pontiae Q	98 10	44 00		
Bristol Ridge,	PontiaeQ	54 00	40 00		
Britainville	Algoma, E.RO PeelO	$\begin{array}{cccccccccccccccccccccccccccccccccccc$	35 00 38 00		
Britannia Bay	CarletonO	280 95	123 00		13 00
Britannia Mills.	Bagot Q	28 25	35 00		
Briteola	Vancouver CityB.C	162 62	35 00		
Briton Cove	North Cape Breton &	e= =0	25 00		
Britonville	VictoriaN.S TerrebonneQ	$\begin{array}{c} 67 & 70 \\ 27 & 50 \end{array}$	35 00 35 00	3 00	
Britton	Perth, N.R 0	149 08	73 00	3 00	6 00
Broadbent	Parry Sound O	74 00	36 00		
Broad Cove (Lunenburg)	LunenburgN.S	81 97	37 00		
Broad Cove Chapel	Inverness N.S.	40 00	1145 00	3 00	
Broad Cove Marsh	Inverness N.S Bonaventure Q	$\frac{12}{41} \frac{00}{25}$	7+45 00 35 00	3.00	
Brodeur	Rouville Q	53 75	35 00		
Brodie	Glengarry	71 70	44 00		
Brokenhead	SelkirkM	64 50	35 00		
Broken Shell.	Regina Sask	98 50 67 50	43 00 35 00		
Brombury	HumboldtSask	53 50	†50 00		
Bromley	Brome	67 90	35 00		
Bromley Line	Renfrew, N.R 0	119 00	52 00		6 09
Brompton	Richmond & Wolfe,Q	27 50	35 00		
Brookbury	Hastings, E.RQ	36 00 40 50	35 00 35 00		
Brookdale	CumberlandN.S	17 50	35 00		
Brookdale	LabelleQ	97 96	62 00		
Brooke	Lanark, S.R	66 15	35 00		
Brookfield	QueensP.E.I	$ \begin{array}{r} 86 & 87 \\ 254 & 91 \end{array} $	$\frac{35}{138} \frac{00}{00}$		12 (10)
Brookfield Station	Welland O Pietou N.S	40 50	35 00		13 00
Brooklet	HuntingdonQ	66 44	40 00		
Brooklyn	KingsP.E.I	49 30	35 00		
Brooklyn		68 50	35 00		(* 00
Brooklyn Corner		$132 50 \\ 24 00$	64 00 35 00		6 00
Brookside	Northumberland, W. R. O	36 25	35 00		
Brookside	Qu'Appelle Sask	48 25	35 00		
Brooksley	Red Deer Alta	38 03	*36 25		
Brooks Station		189 47	99 00 35 00	0 88	
Brookvale	Halifax X S	34 00 38 40	35 00		
Brook Village	Inverness	119 76	**107 00	10 50	6.00
Brookville	Pictou N.S	6 00	35 00		
Brookville	Carleton	14 00	35 00		
Brookville Station Broomhill	Sourie M.	$\begin{array}{r} 310 & 00 \\ 45 & 00 \end{array}$	176 00 36 50		19 00
Broungs	antigonishe	49 00	35 00		
Brosseau	VictoriaAlta	141 67	52 00	17 95	6 00
Brosseau Station	Laprairie & Napierville Q	48 00	35 00		
Brotherston	Perth, N.R O	78 21	35 00		

^{††} Including \$10 night allowance. †Including \$12 night allowance. * Including \$1.25 arrears. ** Including \$15 night allowance.

# APPENDIX D—Continued.

Name of Post Office.	Electoral District.	Revenue.	Salary (based on revenue of previous year).	Forward Allowance.	Rent Allow- ance.
		\$ cts.	\$ cts.	\$ cts.	\$ cts.
Broughdale	Middlesex, E.R O	68 25	35 00		
Brouseville	Grenville O	91 00 57 50	61 00 35 00		6 00
Brown Brownfield	LisgarM Red DeerAlta	110 58	38 00		
Brown Hill	York, N.RO	147 01	80 50	3 00	6 00
Brown Hill	Stanstead Q	42 75	35 00		
Brownleigh Place	Drummond & Artha'ka.Q	32 00	35 00		
Brown's Brae	MuskokaO	$\begin{array}{c ccccccccccccccccccccccccccccccccccc$	76 00 35 00		6 00
Brown's Brook	CumberlandN.S York, C.RO	86 95	41 50		
Brown's Flats.	Kings & AlbertN.B	160 52	62 00		6 00
Brown's Mountain	Antigonishe N.S	5 00	35 00		
Brownsville	PictouN.S	38 00	35 00	12.00	
Brownsville	Kings & Albert N.B Souris M	$\begin{array}{cccccccccccccccccccccccccccccccccccc$	35 00 175 00	12 00	19 00
Brudenell	Renfrew, S.RO	116 25	76 00		
a Brudenell	Kings P.E.I	17 00	29 74		
Bruederheim	VictoriaAlta	207 00	<b>‡64</b> 58		
Brůlé	ColchesterN.S		35 00		
Brûlé Shore	ColchesterN.S MacKenzieSask	53 83 14 00	35 00 35 00		
Brunner	Perth, N.RO	93 75	58 00		
Brunswick	DurhamO		35 00		
Brnnkild	Macdonald M	210 65	91 00		
Bruxelles	MacdonaldM		58 00		
Bryanston	Middlesex, E.RO   MoosejawiSask	$\begin{array}{c ccccccccccccccccccccccccccccccccccc$	70 00 35 00		
Bryenton	NorthumberlandN.B		56 00		6 00
*Bryon Island	Gaspé Q	6 00	35 00		
Brysonville	Chateauguay Q	87 97	†54 00		
Buchanan	Rentrew, N.R O	9 00	35 00		
Buckfield	Shelburne & Queens N.S Red DeerAlta	16 05 38 53	35 00 35 00		
Buck Lake	Frontenac O	61 00	37 00		
Buckland	BellechasseQ	120 90	62 00		
Bucklaw	North Cape Breton &				
Bustougha Pau	VictoriaN.S	16 92	p45 00		
Buctouche Bay	Kent. N.B Renfrew, N.R. O Battleford. Sask	32 95 34 45	35 00 35 00		
Buffalo	BattlefordSask	51 00	35 00		
Buffalo Plains	Qu'Appelle, Sask	. 19 70	35 00		
Buffin	Regina Sask	56 50	38 00		
Buford Bulger	StrathconaAlta Renfrew, N.RO	37 00	35 00		
Buller	Victoria & Haliburton. O	84 00 15 00	40 00 35 00		
Bull Moose Hill	Kings & Albert. N. B.		35 00		
Bullocksville	Red Deer, Alta	51 10	35 00		
Bull's Creek	Carleton N. B	25 75	35 00		
Bulstrode Station	Drum'd & ArthabaskaQ	79 50	58 00		
Bulwer. Bunclody		$\begin{array}{c} 229 & 30 \\ 42 & 70 \end{array}$	$\frac{115}{35} \frac{00}{00}$		
Bunessan	Grey, S.R0		55 00		
Bunesville	Mackenzie: Sask	22 75	35 00		
Bungay	QueensP.E.I	26 25	35 00		
Bunyan	Lambton, W.R	72 00	38 00		
Burbidge	York. N.B	198 97 42 25	$\begin{array}{cccccccccccccccccccccccccccccccccccc$		6 00
Burdett.	Medicine HatAlta		c 36 53		
- (111100 11000	- T 1 11 - Common 1 1		4 /4	01	. 1 1:

a Closed 1-1-09, reopened 13-09. ‡ Including \$17.58 night allowance. * Summer office. p Including \$1 0 night allowance. c Including \$1.53 arrears. †† Including \$1.25. arrears. † Including \$12 night allowance.

# APPENDIX D—Continued.

Name of Post Office.	Electoral District.	Revenue.	Salary (based on revenue of previous year).	Forward Allow- ance.	Rent Allow- ance.
	Ì	\$ ets.	\$ cts.	\$ ets.	\$ cts.
Bureau du Moulin	BellechasseQ	45 25	35 00	3 00	
Burgess Mines	Hastings, E.RO Bruce, N.RO	$\frac{36\ 00}{184\ 00}$	35 00 84 00		6 00
Burk's Corners	Labelle Q	44 50	35 00		
Burleigh	Peterborough, E.RO	30 00	35 00		
Burleigh Falls Burlington	PrinceP.E.I	153 25 34 25	62 00 35 00		
Burlington	Kings N.S	59 50	35 00	5 00	
Burnaby Lake	New Westminster B.C	228 30	116 00 56 00		13 00 6 00
Burnbank	WellandO MarquetteM	$\begin{array}{c} 141 \ 47 \\ 124 \ 53 \end{array}$	73 00		6 00
Burnbrae	Northumberland, E.RO	40 00	35 00	4 00	
a Burnham	MoosejawSask	9 00 183 18	11 66 ‡82 00		6.00
c Burnhouse	Grey, N.R	13 57	24 34		6 00
Burnley	Northumberland, W.R.O	115 89	47 00		
b Burnmore. Burns.	HumboldtSask Perth, N.RO	6 00 76 00	29 44 40 00		
Burnside	Portage la PrairieM	252 70	136 00		13 00
Burnside	PictouN.S Simcoe, E.RO	19 25 13 00	35 00 35 00		
Burnstown	Renfrew, S.R	134 70	63 00	7 00	6 00
Burnsville		140 50	67 00		
Burntehureh		191 00 19 00	96 50 35 00		6 00
Burnt Lake	Red DeerAlta	40 10	35 00	3 00	
Burnt Land Brook Burquitlam	VictoriaN.B	71 25 57 25	35 00 35 00		
Burr	Humboldt Sask	25 75	35 00		
Burrard Inlet	Vancouver City B.C.	20 12	35 00		
Burridge	Thunder Bay and Rainy	115 75	63 00		6 00
	River	80 65	46 00		
Burton.	Brantford0	151 56 48 25	60 00 35 00		6 00
Burton	Durham O Sunbury & Queens . N.B	57 60	35 00		
Barton	Prince	34 50	35 00		30.00
Burton		337 65 67 75	†125 00 35 00		13 00
Bury's Green	Victoria & Haliburton	15 00	35 00		
Bush Glen	Stormont	47 50 25 00	35 00 35 00		
	MeganticQ Sunbury & QueenN.B	16 00	35 00		
Butler		19 75	35 00		
Buttonville	York, C. RO	128 70 $284 24$	70 00 108 00		
p Byersville	Peterboro, W.RO	116 00	29 16		
Byng Parth	Haldimand	80 80 214 50	35 00 117 50		13 00
Byng Inlet North	Assinibaia Sask	43 00	35 00		15 00
Byrnedale Byrne's Road	Essex, N.R	10 00	35 00	1	
Byrne's Road	Kings	$ \begin{array}{c ccccccccccccccccccccccccccccccccccc$	35 00 144 50		13 00
O					
CABANE Ronde	L'Assomption O	49 25	35 00		
Cable Head	Kings	3 (10)	35 00		
Cable Head West	Kings P. E. I	29 00	35 00		
a Overed 1.19.08 h Opened	29.5.08 e Closed 11.19	2.08	. Including	\$10 night	allowance

a Opened 1-12-08. b Opened 29-5-08. c Closed 11-12-08.  $\ddag$  Including \$10 night allowance. p Opened 1-6-08.  $\dag$  Including \$5 night allowance.

# APPENDIX D-Continued.

Name of Post Office.	Electoral District.	Revenue.	Salary (based on revenue of previous year).	Forward Allow- ance.	Rent Allow- ance.
		\$ cts.	\$ cts.	\$ ets.	\$ cts_
Cache Creek	Yale & Caribou B.C	97 00	52 00		6 00
*Cacouna South	TemiscouataQ	$\frac{17}{25} \frac{69}{00}$	14 00 35 00		
Cadmus	Durham	375 54	112 00		13 00
b Cadogan Cadot	Montcalm Q	8 00 154 25	2 91 †45 00		
Cæsarea	Durham	138 50	45 00		
Cahilty	Yale & CaribouB.C	15 75 39 95	35 00 35 00		
Cailmount	Qu'Appelle Sask	49 50	35 00		
Cain's Mountain	North Cape Breton & Vic- toria	17 50	35 00		
Cain's River	Northumberland N. B	50 50	35 00	3 00	
Caintown Cairngorm		229 90 85 00	$109 00 \\ 41 00$	3 00	13 00
Cairnside	Chateauguay 0	83 55	44 00		
Caistor Centre Calder.	Middlesex, W. R O	157 51 41 00	88 00 35 00		6 00
Calderwood	Grey, S R	103 00	56 00		6 00
Caldwell	PeelO PontiaeQ	$\frac{38}{143} \frac{75}{85}$	35 00 94 00		6 00
Caldwell	Medicine HatAlta	209 37	72 00	1 11	6 00
Caldwell's Mills.	Guysborough V.S	$\begin{array}{r} 235 \ 32 \\ 91 \ 00 \end{array}$	126 50 ++59 00	3 00	13 00
Caledonia	QueensP.E-I.	70 28	40 00	2 50	
Caledonia Mills	Antigonishe N.S. Kings & Albert N.B.	18 00 15 40	35 00 35 00		
Calhoun	Westmoreland N.B	110 50	57 50		6 00
California		25 00 12 00	35 00 35 00		
Call Mill	BromeQ	35 00	35 00		
Calmar	Strathcona Alta	129 25 134 05	52 00 59 00	18 00	6 00 6 00
Caltor. Calvert	Middlesex, W. R O	38 00	35 00		
Calvin	Nipissing 0	25 00 62 40	35 00 35 00		
Cambria	ArgenteuilQ	87 25	45 00		
Cambridge	Russell O	69 47 160 09	34 50 64 00	35 00	
Cambridge	HantsN.S	45 50	35 00		
Cambridge Road	Kings P.F.I	41 75 41 00	35 00 35 00		
Camel Chute	Renfrew, S.R O	99 35	46 00		
Cameron's Mills	Victoria & Haliburton.O	167 50 17 50	83 00 35 00		6 00
Cameron Settlement	GuysboroughN.S	10 10	‡45 00		
v Camholt	HumboldtSask	65 42 195 50	29 44 96 00		6 96
Campania	Dufferin	16 80	35 00	3 00	
Campbell Creek.	InvernessN.S	112 25 32 00	40 00 35 00		
Campbell Lake.	Victoria Alta	21 00	35 00		
Campbell Mountain. Campbell's Corner.	InvernessN.S	7 00	35 00		
Campbell's Cove	Kings P. E. I	51 50 24 95	35 00 35 00		
Campbell's Cross	Peel	127 25	60 00		6 00
Campbell Settlement	Elgin, W. R 0	45 00 65 00	35 00 35 00		
*Summer office 1 Overed 1				noned 90 5	

^{*}Summer office. b Opened 1-3-09. + Including \$10 night allowance. r Opened 29-5-08. + Including \$12 night allowance. + Including \$10 night allowance. a Opened 1-2-09. a Calgary Sub-Office No. 6 Altu. ** For Revenue, &c. See Appendix C. Calgary Sub-Offices.

# APPENDIX D-Continued.

Name of Post Office.	Electoral District.	Revenue.	Salary (based on revenue of previous year).	Forward Allow- ance.	Rent Allow- ance.
		\$ cts.	\$ cts.	\$ ets.	\$ cts.
Camperdown	Grev, E. R 0	176 89	62 00		6 00
Camperdown	LunenburgN.S	3 00	35 00		
Camperville	Marquette	567 56	163 00 35 00		
Camp McKinney	Yarmonth X S	26 50 9 00	35 00		
Canaan		68 24	35 00		
Canaan		50 60	35 00		
d Canaan Rapids	Sunbury & Queens. N. B	8 32	16 07	90.00	
Canada Creek.	WestmorelandN.B KingsN.S	77 18 29 75	37 00 35 00	32 00	
Canard	Kings	135 40	70 00		
Canard River	Essex, N. R	49 00	35 00		
c Cando	Battleford Sask Yale & Cariboo. B. C	10 10 142 90	6 90 49 00		
Cannamore	Stormont	185 85	87 00		
Cannes	Richmond VS	135 70	78 00		6.00
Cannifton	Hastings, E.RO Oxford, N.RO	261 20	141 00		13 00
Canning Canobie Canobie	GloucesterN.B	94 50 23 00	35 00 35 00		
Canoe Cove.	QueensP.E.I	48 25	35 00		
Canoe Lake	South Cape Breton. N.S.	15 00	35 00		
Canous	CharlotteN.B	20 20	35 00		
Cantal. Cante	Assiniboia Sask Témiscouata Q	$\frac{39.00}{140.22}$	35 00 60 00		
Canterbury.	ComptonQ	37 00	35 00		0 00
Cantin	Lévis Q	21 50	35 00		
Cantley		174 00	82 00	24 (10)	6 00
Canton Taché	Chicontinui & Saguenay ()	111 95 76 40	60 00 35 00	1 38	6 00
Canuta	Two Mountains ()	32 00	35 00		
Canyon	Red DeerAlta	45 20	35,00	g 3 10	
Cap à la Baleine	RimouskiQ	25 10	d 55 00		19.00
Cap à l'Aigle	Charlevoix	296 52 15 00	+++171 00 ++47 00	6 00	13 00
	GaspéQ	25 00	35 00		
Cap aux Os		29 75	35 00		
Cap d'Espoir	GaspėQ	196 70 54 50	$\frac{d}{35} \frac{128}{00} \frac{00}{00}$		
Cape Augnet	Richmond X-S	29 50	35 00		
Cape Chin		35 00	35 00		
Cape Croker	Bruce, N.R 0	66-00	35 00		
Cape Dauphin	North Cape Breton & Vic- toriaN.S	27 00	35 00		
Cape de Moiselle Creek	Kings & AlbertN.B	41 95	35 00		
Cape d'Or	CumberlandN.S	4 03	39 00		3 00
Cape Egmont	Prince P.F.I	35 00	35 00		
Cape Enrage		20 57 100 00	35 (b) 50 00		6 00
Cape (George	AntigonisheN.S	28 50	35 00		
Cape George Harbour	RichmondN.S	17 00	35 00		
Cape Negro	Shelburne & Queens. N.S.	97 66	48 00		
Cape Negro Island	Shelburne & QueensN.S Grey, N.R	35 00 17 00	35 00 35 00		
Cape Sable Island	Shelburne & Queens. N.S.	116 94	44 00		
Cape Sable Island, S. side	Shelburne & Queens . N.S.	180 65	85 00		6.00
Cape Scott	Comox Atlm, B.C	39 31	35 (0)		
Cape Spear	vestinorelandN.B	37 05	35 00		

### APPENDIX D-Continued.

NON-ACCOUNTING Post Offices—Revenue, Salaries and Allowances—Continued.

Name of Post Office.	Electoral District.	Revenue.	Salary (based on revenue of <b>p</b> revious year).	Forward Allow- ance.	Rent Allow- ance,
,		\$ cts.	\$ cts.	\$ cts.	\$ cts.
Cape Station	Kings & AlbertN.B	59 75	35 00		
Cape Tormentine	WestmorelandN.B	142 50	70 00	4 00	6 00
Cape Wolfe	PrinceP.E.I	59 50	35 00		
Cap Laurentides	RichmondN.S QuebecQ	$\begin{array}{cccccccccccccccccccccccccccccccccccc$	35 00 35 00		
Cap Lumière	Kent. N.B	8 00	35 00		
Cap Ronge	InvernessN.S	6 00	35 00		
a Cap St. Gabriel	BerthieQ	16 00	16 16		
Cap Saint Ignace, Station	MontmagnyQ	211 30	129 00	1 38	13 00
Cap Saint Martin	North Cape Breton & Vic-	26 00	35 00	30 00	
Capstick	toria N.S	10 50	35 00		
c Capucins	RimouskiQ	28 41	*47 16		
Carden	Victoria & Haliburton. O	15 00	35 00		
Cardinal	MacdonaldM	243 94	94 00	18 66	6 00
b Carey	Kings P.E.I Provencher M	$\begin{array}{cccccccccccccccccccccccccccccccccccc$	35 00 20 41		
Carholme.	NorfolkO	60 52	+ 55 00		
Cariboo Gold Mines	HalifaxN.S	260 05	116 00		
Cariboo Island	Pictou	12 00	35 00		
Cariboo-Islands	Chicoutimi & SaguenayQ	20 75	n45 00		
Cariboo Marsh	South Cape Breton. N.S. Pictou N.S.	17 50 45 01	35 00 35 00		
Carillon	Argenteuil	375 62	±±225 00	30 00	13 00
Carleton	PrinceP.E.I	77 15	†††47 00		
Carleton	YarmouthN.S	232 60	106 00	3 00	13 00
Carleton Village	Shelburne & Queens. N.S	29 75	35 00		
(g) Carley	SimcoeO ArgenteuilQ	$\frac{g8}{5} \frac{74}{00}$	35 00		
Carling	Parry SoundÖ	41 00	35 00		
Carlingford	VictoriaN.B	9 05	35 00		
Carlisle	WentworthO	223 85	109 00		
Carlisle	CarletonN.B	18 75	35 00		
Carlow	Huron, W.RO CarletonN.B	113 76 27 50	66 50 35 00		6 00
Carlowrie	Provencher M	10 00	35 00		
Carlton	Prince AlbertSask	28 90	35 00		
Carluke	Wentworth	108 49	59 00		
Carlyon	Simcoe, E.RO	17 00	35 00		
v Carmaeks	Yukon Territory MacleodAlta	74 58 104 30	35 00	3 75	
Carmanville	Lennox & AddingtonO	28 75	35 00		
Carmel	Northumberland, W.R.O	14 00	35 00		
Carmel	Drum'nd & Arthabaska. Q	178 28	++131 00	10 00	13 00
Carmi	Yale-Caribou B.C	$\begin{array}{c} 12 \ 34 \\ 72 \ 66 \end{array}$	35 00 29 16		
q Carmichael	Moosejaw Sask Perth, S. R O	26 75	35 00		
Carnaryon	Victoria & Haliburton.O	134 35	73 00		6 00
Carnoustie	Qu'Appelle Sask	30 10	35 00		
s Caroline	Red Deer Alta	25 51	22 01		
Caron-Brook.	Chicoutimi & SaguenayQ	25 83 357 43	35 00 155 00	16 00	19 00
Carpenter	VictoriaN.B Sunbury & QueensN.B	45 00	35 00	10 00	
Carr	Parry-SoundO	46 12	35 00		
				,	

a Opened 15-10-08. c Opened 20-1-09. b Opened 1-9-0. *Including \$1.60 arrears of salary and 56 cents arrears night allowance. † Including \$20 night allowance, \$10 of which is arrears. g Credit for a new office not yet opened. v Opened 1-8-08. g Opened 1-6-08. s Opened 15-8-08. ‡ Including \$70 night allowance and \$25 special salary allowance. n Including \$10 night allowance. †† Including \$12 night allowance. ** Salary, &c., entered in Auditor General's Report. †† Including \$15 night allowance. (g) Opened 1-4-09. c Late Grands Capacins.

# APPENDIX D-Continued.

Name of Post Office.	Electoral District.	Revenue.	Salary (based on revenue of previous year).	Forward Allow- ance.	Rent Allow- ance.
		\$ ets.	\$ ets.	S cts.	\$ et
rier	Lévis,Q	11 00	35 00	1	
rroll	PontiaeQ	15 56	35 00		
rroll's Corners	. Halifax N.S		35 00		
rol's Crossing.	NorthumberlandN.B		35 C0 *45 00		
r's Brook	Colchester N.S York, W.R O	93 90	156 00		
rson	Yale & CaribouB.C		102 00		
rsonby	CarletonO		49 00		
sonville	Kings & Albert N. B		35 00		
rswell	Renfrew, S.R	64 00	35 00		
thage	Perth, N.R.		56 00		
rter's-Point	Kings & Albert N. B		35 00	3 00	
tier	Beauharnois Q Jacques Cartier Q		72 00	5 00	
vell	Carleton N.B		35 00		
sault			35 00		
scades	WrightQ	201 50	76 00		
scades Point			111 00		
aseleyvllle			26 25		
shel	York, C.RO GlengarryO		43 00 35 00		
hmere	Middlesex, W.R0		35 00		
shtown.			35 00		
askeyville			20 41		
ss Bridge	. Dundas O		69 00		
ssburn	Prescott0		35 00		
ssel			79 00		
ssilisssville	NorthumberlandN.B StansteadQ		35 00 35 00		
stalia	C11 2 2 2 2 2 2 2 2 2 2 2 2 2 2 2 2 2 2		63 00		
staway			35 00		
stile	. Renfrew, N.RO	16 50	35 00		
stleavery		46 25	35 00		
stle Bay			35 00		
stlebar	Drum'nd & Arthab'ska, Q		46 00		
stledergstleford	Peel	110 50	64 00		
tleford Station		85 10	40 00		
stlemore		88.10	35 00		
stlereagh	. Colchester N.S		35 00		
talone	South Cape Breton . N.S.	25 28	35 00		
talone Gut	South Cape Breton . N.S.	20 00	35 00 35 00		
tarone Koadtaraet	Peel Cape Breton, N.S.	15 00 $109 50$	56 00		
tchacoma			54 00		1
teville			35 00	3.00	
ughnawaga			193 00		
valier			35 00	11 00	
van			108 00		
vendish	BagotQ	98.05 $76.00$	43 00 +47 00		
vignae			35 00		
xton			35 00		
zaville	HuntingdonQ	275 75	126 00	1 38	13 (
cebe	. Parry Sound	32 01	35 00		
eil			35 00		1
dardarbrae.			35 00 35 00		

# APPENDIX D-Continued.

Name of Post Office.	Electoral District,	Revenue	Salary (based on revenue of previous year).	Forward Allow-ance.	Rent Allow- ance.
		\$ cts.	\$ cts.	\$ ets.	\$ cts.
Cedar Bridge	Leeds 0	7 00	35 00		1
Cedar Camp	Kings & AlbertN.B	$\begin{array}{c} 8 \ 00 \\ 446 \ 01 \end{array}$	$\begin{array}{cccccccccccccccccccccccccccccccccccc$		
b Cedar Cottage	VancouverB.C York, C.RO	109 01	54 00		6 00
Cedar Hill	Lanark, N.R O	48 50	35 00		
Cedar Lake	Digby. N.S	42 00	35 00 35 00		
Cedar Lake	MackenzieSask PeelO	20 00	35 00	3 00	
Cedars Station	SoulangesQ	49 00	35 00		
Cedoux	Regina	$\frac{26\ 00}{26\ 12}$	35 00		
a Celista	Yale & CaribooB.C InvernessN.S	$\begin{array}{c} 36 \ 13 \\ 32 \ 56 \end{array}$	23 33 35 00		
Central	FrontenacO	28 00	35 00		
Central Argyle	YarmouthN.S	126 50	*63 25	4.00	6 00
Central Bedeque	Prince	$ \begin{array}{cccccccccccccccccccccccccccccccccccc$	‡117 00 80 00	4 00	13 00 6 00
Central Butte	MoosejawSask	323 00	90 00		6 00
Central Cambridge	Sunbury & Queens N. B	21 25	35 00		
Central Chebogue	YarmouthN.S AnnapolisN.S	39 00 95 50	35 00 45 00		
Central Grove	DigbyN.S	69 50	++41 00		
Central Hampstead	Sunbury & Queens N.B.	91 50	50 50	5 00	3 00
Central Haynesville Central Keswick Ridge	York N.B   York N B	$\begin{array}{cccccccccccccccccccccccccccccccccccc$	$\begin{array}{cccccccccccccccccccccccccccccccccccc$		
Central Kingsclear	York	56 68	36 00		
€ Central Maugerville	Sunbury & Queens . N. B	19 00	16 07		
Central New Annan Central North River	ColchesterN.S ColchesterN.S	87 00 12 50	39 00 35 00		
Central Norton	Kings & AlbertN.B	11 50	35 00		
Central Onslow	Colchester N.S	10 00	41 00		
Central Waterville Central Wood Harbour	York	40 00 41 75	$\begin{array}{cccccccccccccccccccccccccccccccccccc$		
Centre Acadie	KentN.B	39 00	35 00		
Centre Augusta	GrenvilleO	18 00	35 00		
Centre Dummer.	PictouN.S Peterboro, E.RO	$\begin{array}{c} 12 & 00 \\ 45 & 25 \end{array}$	$\begin{array}{c} 35 \ 00 \\ 35 \ 00 \end{array}$		
a Centrefield		26 00	23 33		
Centre Hampton	Prescott O Kings & Albert N. B	20 10	35 00		
CentreleaCentre Musquodoboit	AnnapolisN.S HalifaxN.S	$67  ext{ } 53$ $126  ext{ } 70$	$\begin{array}{cccccccccccccccccccccccccccccccccccc$		
c Centre Millstream	King's & Albert N.B	20 75	35 00		
Centre Nappan	NorthumberlandN.B	26 25	35 00		
Centreton.	Northumberland, W.R.O Kings & AlbertN.B	$191 67 \\ 9 00$	97 00 35 00		6 00
Centre Village	WestmorelandN.B	9 00	35 00		
Centreville	Digby N.S	305 50	125 00		13 00
Centreville East. Chacoura	Inverness N.S Maskinongé Q	$\begin{array}{ccc} 25 & 00 \\ 31 & 25 \end{array}$	35 00 35 00		
Chaffey's Locks	Leeds	401 85	†194 00		
Chailey	VictoriaAlta	34 91	35 00		
Chambers	ReginaSask Lennox & Addington O	543 34 12 00	$ \begin{array}{c ccccccccccccccccccccccccccccccccccc$	3 00	31 60
Chambers Settlement	King's & Albert N. B	$\frac{12}{2} \frac{00}{00}$	35 00		
Chambord	VictoriaN.B	85 45	35 00		6 00
Chambord Junction Champigny	Chicontimi & Saguenay Q Québec. Q	210 00 84 58	$g103 00 \ 39 50$	h3 08	
h Late Enworth // Opened 1.	-				x \$10 night

### APPENDIX D-Continued.

Name of Post Office.	Electoral District.	Revenue.	Salary (based on revenue of previous year).	Forward Allow- ance.	Rent Allow- ance.
		\$ cts.	\$ cts.	\$ cts.	\$ cts.
Chance Harbour	St. JohnN.B	63 50	35 00		
Chance Harbour	PictouN.S	8 00	35 00		
Chandonnet	MeganticQ	25 75	35 00		
Chandos	Peterborough, E.RO	15 25 51 25	35 00 35 00		
dChantelle	Brome	2 00	8 75		
Chantler	Welland	117 05	52 00		
Chantry	LeedsO	148 72	72 00		
* Chapleau Station	ArgenteuilQ	1 00			
Chaplin	MoosejawSask	408 90	140 00		13 00
Chaplin	Halifax, N.S	15 00	35 00		
Chapman	Hastings, E.R	77 93	35 00		
Chapman	WestmorelandN.B	54 25 32 25	35 00		
Chapman Settlement	CumberlandN.S	36 95	35 00 35 00		
Chard	PrescottO Thunder Bay & Rainy-	-50 55	35 00		
Спаруле	RiverO	32 04	35 00		
Charlecote	DurhamO	35 85	35 00		
Charlemont	Durham O Lambton, W.R O	42 75	35 00		
Charlesbourg West	Québec Q	37 10	35 00		6 00
Charleston	Brockville O	108 55	64 00		
Charleston	Carleton	17 50	35 00		
Charleston	Shelburne & Queens N.S.	30 50 31 00	35 00 35 00		
Charleville	GrenvilleO GuysboroughN.S	87 66	46 00		
Charlo Station	RestigoucheN.B	208 35	140 00	16.00	13 00
e Charlottenhof	HumboldtSask	60 88	33 45		
Charnwood	Kings P.E.I	8 00	35 00		
Charrington	Compton Q	16 00	35 00		
a Charters	YorkN.B	21 00	26 25	10.00	
Charteris	PontiacQ	67 70 20 00	35 00 35 00		
Chartersville	Westmoreland N.B	40 75	35 00		
Chartrand	Yale & Caribou B.C	215 00	+21 50		
Chase Corners	Peterboro, E.RO	68 50	38 00		
Chaswood	Halifax	137 40	65 00		
Chatboro'	ArgenteuilQ	26 25	35 00		
Chater	Brandon M	194 63	84.00		6 00
Chatfield	Dauphin M	30 27	35 00	3 00	
Chatillon	YamaskaQ	110 85	46 00		
Chatterton	Hastings, W.R	63 00 57 50	35 00 35 00		
Chaudiere Basin	Lévis Q Lévis Q	69 90	42 00		
Chaumont	Lotbinière Q	34 50	35 00		
c Chanvin	StrathconaAlta	58 80	7 01		
Cheadle	Calgary Alta	270 15	73 00		6 00
Oneam	New WestminsterB.C	35 00	35 00		
Chebogue Point	Yarmouth N.S	44 10	35 00		
Cheddar	Victoria & HaliburtonO	20 43	+45 00		
Chedoke	WentworthO	132 50	$\frac{35}{42} \frac{00}{90}$		
Chegoggin	YarmouthN.S Prince Albert Sask	55 47 63 10	42 00		
Chelinsford.	NorthumberlandN.B		44 00		
Chelsea	LunenburgN.S	36 30	35 00		
Chelsea Green	Middlesev E.R. O	112 00	50 06		
Chelton	PrinceP.E.I	17 75	35 00		
Chemical Road	Kings & AlbertN.B	18 50	35 00		
			T) . (0)	* *00	01

d Closed 1–7–08. * Summer office ; has been constituted a regular Post office 1–10–08. c Closed 15–3–09. d Opened 1–7–08. b Opened 1–10–08. c Opened 20–4–09. † Including \$4 night a bwance. ‡ Including \$10 night allowance.

# APPENDIX D-Continued.

Name of Post Office.	Electoral District.	Revenue.	Salary (based on revenue of previous year.)	Forward Allow- ance.	Rent Allow- ance.
		\$ cts.	\$ ets.	S cts.	\$ cts.
p Chemin Gouin	LabelleQ Kings & AlbertN.B	55 00	14 58		, 
Cheney Settlement	RussellO	$\frac{4}{64} \frac{50}{50}$	35 00 a 36 00		
Chenier	WrightQ	40 00	35 00		
Chepstow	Kmgs	7 00	35 00		
Chering	Bruce, S.RO Qu'AppelleSask	$\frac{267}{27} \frac{08}{00}$	116 00 35 00		
Cherryfield	LunenburgN.S	43 80	35 00	3 00	
Cherryfield	[WestmorelandN.B]	19 00	35 00		
Cherry Grove	Kings P.E.I	20 00	35 00		
Cherry Grove	Middlesex, E.RO LunenburgN.S	$\begin{array}{c} 43 & 75 \\ 72 & 80 \end{array}$	35 00 35 06		
Cherry Hill Cherry Hill	Kings P.E.I	15 00	35 00		
Cherry Vale	Sunbury & Queen s . N. B	35 00	35 00		
Cherry Valley	Prince Edward0 QueensP.E.1	$\begin{array}{ccc} 230 & 93 \\ 65 & 00 \end{array}$	96 00 35 00	19.00	6 00
Cherry Valley	Queens P.E.I	17 25	35 00	12 00	• • • • • • • • •
Cherrywood	Ontario, S.R	116 05	62 00		
Chester Grant.	Carleton	$\begin{array}{c} 36 \ 50 \\ 22 \ 50 \end{array}$	35 00		
Chester Nord	LunenburgN.S Drum'nd & Arthabaska Q	17 08	$\begin{array}{cccccccccccccccccccccccccccccccccccc$		
Chesterwold	StratheonaAlta	90 54	48 00		
Uneticamp	InvernessN.S	20 00	35 00		
c Chevrefils	Richmond & WolfeQ Yale & Caribon B.C	$\frac{34}{35} \frac{60}{75}$	26 25 35 00		
Chiasson	GloucesterN.B	16 50	35 00		
Chichester	Pontiac Q	109 61	52 00	5 00	6 00
Chicot Chigwell	BerthierQ	$112 \ 15$ $128 \ 00$	86 00 51 50	00.17	6 00
Chilanco Forks.	Red DeerAlta Yale & CaribouB.C	35 85	35 00	20 17	2 50
Chilcoten	Yale & CaribouB.C	69 95	58 00	2 25	6 00
b Chimney Rock	Macleod Alta	10 00	11 66		
China Creek	InvernessN.S KootenayB.C	$\begin{array}{c c} 11 & 15 \\ 26 & 72 \end{array}$	$\frac{35}{35} \frac{00}{00}$		
China Point	Queen'sP.E.I	19 10	35 00		
Chipman	Victoria Alta	408 36	‡138 00	78 76	13 00
Chipman's Brook Chipman's Corners	KingsN.S KingsN.S	17 75 35 00	35 00 35 00		
Chippawa Hill	Bruce, N.R	62 15	44 00		
Chishelm	Huron, S.R.	89 45	38 00		
Chisholm	Prince EdwardO NipissingO	$\begin{bmatrix} 109 & 05 \\ 20 & 60 \end{bmatrix}$	51 00 35 00		6 00
Chlorydornies	Gaspé	92 58			
Chocolate Cove	Charlotte N.B	30 00	35 00		
f ChopakaChoquette	Yale & Caribou B.C. Montmagny Q	$\begin{bmatrix} 24 & 00 \\ 26 & 00 \end{bmatrix}$	$\begin{array}{c c} 20 & 41 \\ 35 & 00 \end{array}$		
Chortitz	ProvencherM	89 20	36 00		
Christian Island	MuskokaO	34 75	†45 00		
d Christian Valley	Parry SoundO	18 75	5 83		
Christieville.	YorkN.B ArgentenilQ	18 75   54 30			
Christina	Argenteuil Q Middlesex, W.R O	52 75	35 00		
Christy's Lake	Lanark, S.RO	41 37	35 00		
Church Hill	Yale & CaribouB.C King & AlbertN.B	$\begin{bmatrix} 34 & 65 \\ 20 & 00 \end{bmatrix}$	35 00 35 00		
Churchill	PrinceP.E.I	22 30	35 00	5 00	
Church Over	Shelburne & Queens .N.S	65 75	35 00		19.00
n Opened 1 11 02	Kings	178 10	102 00 ]		

p Opened 1-11-08.  $\epsilon$  Opened 1-7-08. b Opened 1-12-08. f Closed 1-9-08. d Opened 1-2-09.  $\ddagger$  Including \$24 night allowance. + Including \$10 night allowance.

# APPENDIX D-Continued.

N					
Name of Post Office.	Electoral District.	Revenue.	Salary (based on revenue of previous year).	Forward Allowance.	Rent Allow- ance.
•		S cts.	\$ cts.	\$ cts.	\$ ets.
Churchville Churchville Churchville Chute Leon Chute Panet. Chute Ste Ursulc. City View Clachan Clair Claire Fontaine Clairvaux de Bagot. Clairvaux de Charlevoix. Clairville Clam Bay. Clam Harbour Clanbrassil. Clandeboye. Clanricarde. Clapperton Clappison's Corners. a Clapton Clare. Clarendon Station. Clarendon Station. Clarendon Station. Clarendon Station. Clarendon Clark's Corners Clark's Corners Clark's Corners Clark's Corners Clark's Corners Clark's Road Clarkville Clarkville Clarkville Clarkville Clarkville Clarkville Clarkville Clarkville Clarkville Clarde Clavet Clavet Clavet Clavet Clavet Clavet Clartel Clavet Clartel Clavet Clartel Clavet Clartel Clavet Clartel Clavet Clartel Clavet Clavet Clarake Clear Springs Clear Springs Clear Springs Clear Springs Clear Springs Clear Springs Clear View	York. N. B. Victoria. Alta Northumberland O Nipissing O New Westminster B. C. Peel O Inverness X. S. Grey, N.R O Sask Sask Comox Atlim B. C. Renfrew, S. R C. Regina Sask Sask Comox Atlim B. C. Reigna Sask Sask C. Regina Sask Sask C. Regina Sask C. Regina Sask C. Regina Sask C. Regina Sask C. Regina Sask C. Regina Sask C. Regina Sask C. Regina Sask C. Regina Sask C. Regina Sask C. Regina Sask C. Regina Sask C. C. Regina Sask C. C. C. C. C. C. C. C. C. C. C. C.	132 75 43 08 15 00 134 08 36 25 21 50 229 05 225 75 269 24 19 00 88 65 15 00 113 75 14 00 106 07 15 75 33 00 62 60 48 00 22 00 43 75 175 20 107 45 79 63 48 25 75 46 00 101 75 63 48 25 75 46 00 113 75 110 00 1145 00 115 00 117 15 110 00 117 15 111 25 110 00 117 15 110 00 117 15 110 00 117 15 110 00 117 15 110 00 117 15 110 00 117 15 110 00 117 15 110 00 117 15 110 00 117 15 110 00 117 15 110 00 117 15 110 00 117 15 110 00 117 15 110 00 117 15 110 00 117 15 110 00 117 15 110 00 117 15 110 00 117 15 110 00 117 15 110 00 117 15 110 00 117 15 110 00 117 15 110 00 117 15 110 00 117 15 110 00 117 15 110 00 117 15 110 00 117 15 110 00 117 15 110 00 117 15 110 00 117 15 110 00 117 15 110 00 117 15 110 01 117 15 110 01 117 15 110 01 117 15 110 01 117 15 110 01 117 15 110 01 117 15 110 01 117 15 110 01 117 15 110 01 117 15 110 01 117 15 110 01 117 15 110 01 117 15 110 01 117 15 110 01 117 15 110 01 117 15 110 01 117 15 110 01 117 15 110 01 117 15 110 01 117 15 110 01 117 15 110 01 117 15 110 01 117 15 110 01 117 15 110 01 117 15 110 01 117 15 110 01 117 15 110 01 117 15 110 01 117 15 110 01 117 15 110 01 117 15 110 01 117 15 110 01 117 15 110 01 117 15 110 01 117 15 110 01 117 15 110 01 117 15 110 01 117 15 110 01 117 15 110 01 117 15 110 01 117 15 110 01 117 15 110 01 117 15 110 01 117 15 110 01 117 15 110 01 117 15 110 01 117 15 110 01 117 15 110 01 117 15 110 01 117 15 110 01 117 15 110 01 117 15 110 01 117 15 110 01 117 15 110 01 117 15 110 01 117 15 110 01 117 15 110 01 117 15 110 01 117 15 110 01 117 15 110 01 110 01 110 01 110 01 110 01 110 01 110 01 110 01 110 01 110 01 110 01 110 01 110 01 110 01 110 01 110 01 110 01 110 01 110 01 110 01 110 01 110 01 110 01 110 01 110 01 110 01 110 01 110 01 110 01 110 01 110 01 110 01 110 01 110 01 110 01 110 01 110 01 110 01 110 01 110 01 110 01 110 01 110 01 110 01 110 01 110 01 110 01 110 01 110 01 110 01 110 01 110 01 110 01 110 01 110 01 110 01 110 01 110 01 110 01 110 01 110 01 110 01 110 01 110 01 110 01 110 01 110 01 110 01 110 01 110 01 110 01 110 01 110 01 110 01 110	52 00 35 00 8 75 35 00 35 00 35 00 35 00 35 00 35 00 35 00 35 00 35 00 35 00 35 00 35 00 35 00 35 00 35 00 35 00 35 00 35 00 35 00 35 00 35 00 35 00 35 00 35 00 35 00 35 00 35 00 35 00 35 00 35 00 35 00 35 00 35 00 35 00 35 00 35 00 35 00 35 00 35 00 35 00 35 00 35 00 35 00 35 00 35 00 35 00 35 00 35 00 35 00 35 00 35 00 35 00 35 00 35 00 35 00 35 00 35 00 35 00 35 00 35 00 35 00 35 00 35 00 35 00 35 00 35 00 35 00	12 00 5 00 28 00	6 00 13 00 13 00 13 00 6 00 6 00 6 00 6 00 13 00 6 00 13 00 6 00
Clearville. Cleland Corners. Clement. Clermont. Clevelands.	Prince P.E.I Kings & Albert N.E	$\begin{array}{cccccccccccccccccccccccccccccccccccc$	39 00 35 00 35 00 35 00 35 00		b Opened

c Opened 1-1-09. c Opened 15-8-08. a Opened 27-3-08. ++ Including 47 cts. arrears. b Opened 15-3-09. d Late French v Opened 16-2-09. p Opened 1-12-08. ++ Including \$12 night allowance.

# APPENDIX D-Continued.

Non-Accounting Post Offices—Revenue, Salaries and Allowances—Continued.

S cts.   S cts.   S cts.   S cts.   S cts.   S cts.   S cts.   S cts.   S cts.   S cts.   S cts.   S cts.   S cts.   S cts.   S cts.   S cts.   S cts.   S cts.   S cts.   S cts.   S cts.   S cts.   S cts.   S cts.   S cts.   S cts.   S cts.   S cts.   S cts.   S cts.   S cts.   S cts.   S cts.   S cts.   S cts.   S cts.   S cts.   S cts.   S cts.   S cts.   S cts.   S cts.   S cts.   S cts.   S cts.   S cts.   S cts.   S cts.   S cts.   S cts.   S cts.   S cts.   S cts.   S cts.   S cts.   S cts.   S cts.   S cts.   S cts.   S cts.   S cts.   S cts.   S cts.   S cts.   S cts.   S cts.   S cts.   S cts.   S cts.   S cts.   S cts.   S cts.   S cts.   S cts.   S cts.   S cts.   S cts.   S cts.   S cts.   S cts.   S cts.   S cts.   S cts.   S cts.   S cts.   S cts.   S cts.   S cts.   S cts.   S cts.   S cts.   S cts.   S cts.   S cts.   S cts.   S cts.   S cts.   S cts.   S cts.   S cts.   S cts.   S cts.   S cts.   S cts.   S cts.   S cts.   S cts.   S cts.   S cts.   S cts.   S cts.   S cts.   S cts.   S cts.   S cts.   S cts.   S cts.   S cts.   S cts.   S cts.   S cts.   S cts.   S cts.   S cts.   S cts.   S cts.   S cts.   S cts.   S cts.   S cts.   S cts.   S cts.   S cts.   S cts.   S cts.   S cts.   S cts.   S cts.   S cts.   S cts.   S cts.   S cts.   S cts.   S cts.   S cts.   S cts.   S cts.   S cts.   S cts.   S cts.   S cts.   S cts.   S cts.   S cts.   S cts.   S cts.   S cts.   S cts.   S cts.   S cts.   S cts.   S cts.   S cts.   S cts.   S cts.   S cts.   S cts.   S cts.   S cts.   S cts.   S cts.   S cts.   S cts.   S cts.   S cts.   S cts.   S cts.   S cts.   S cts.   S cts.   S cts.   S cts.   S cts.   S cts.   S cts.   S cts.   S cts.   S cts.   S cts.   S cts.   S cts.   S cts.   S cts.   S cts.   S cts.   S cts.   S cts.   S cts.   S cts.   S cts.   S cts.   S cts.   S cts.   S cts.   S cts.   S cts.   S cts.   S cts.   S cts.   S cts.   S cts.   S cts.   S cts.   S cts.   S cts.   S cts.   S cts.   S cts.   S cts.   S cts.   S cts.   S cts.   S cts.   S cts.   S cts.   S cts.   S cts.   S						
Clewerville	Name of Post Office.	Electoral District.	Revenue.	(based on revenue of previous	Allow-	Allow-
Clifford   Victoria   N. B   70   14   1436   05   120   16   17   17   18   14   19   3   3   00   12   16   17   17   18   14   10   18   10   18   17   18   14   10   18   10   18   10   18   10   10			\$ cts.	\$ cts.	\$ cts.	\$ cts
Clifton	Cleverville	Macleod Alta	254 62	35 00		
Clifton						
Clinch's Mills						
Clinton   Queens   P. E. I   66 40   33 00   Cliones   Sunbury & Queens   N. B   41 95   36 00   Cliontar   Renfrew   S. R.   O   45 50   33 00   Cliontar   Renfrew   S. R.   O   15 00   33 00   Cliontar   Renfrew   S. R.   O   15 00   33 00   Cliontar   Renfrew   S. R.   O   15 00   33 00   Cliontar   Renfrew   S. R.   O   15 00   33 00   Cliontar   Renfrew   S. R.   O   15 00   35 00   Cliover   Renfrew   S. R.   O   15 00   35 00   Cliover   Renfrew   Renfrew   S. R.   O   15 00   35 00   Cliover   Renfrew   Renfrew   Renfrew   Renfrew   Renfrew   Renfrew   Renfrew   Renfrew   Renfrew   Renfrew   Renfrew   Renfrew   Renfrew   Renfrew   Renfrew   Renfrew   Renfrew   Renfrew   Renfrew   Renfrew   Renfrew   Renfrew   Renfrew   Renfrew   Renfrew   Renfrew   Renfrew   Renfrew   Renfrew   Renfrew   Renfrew   Renfrew   Renfrew   Renfrew   Renfrew   Renfrew   Renfrew   Renfrew   Renfrew   Renfrew   Renfrew   Renfrew   Renfrew   Renfrew   Renfrew   Renfrew   Renfrew   Renfrew   Renfrew   Renfrew   Renfrew   Renfrew   Renfrew   Renfrew   Renfrew   Renfrew   Renfrew   Renfrew   Renfrew   Renfrew   Renfrew   Renfrew   Renfrew   Renfrew   Renfrew   Renfrew   Renfrew   Renfrew   Renfrew   Renfrew   Renfrew   Renfrew   Renfrew   Renfrew   Renfrew   Renfrew   Renfrew   Renfrew   Renfrew   Renfrew   Renfrew   Renfrew   Renfrew   Renfrew   Renfrew   Renfrew   Renfrew   Renfrew   Renfrew   Renfrew   Renfrew   Renfrew   Renfrew   Renfrew   Renfrew   Renfrew   Renfrew   Renfrew   Renfrew   Renfrew   Renfrew   Renfrew   Renfrew   Renfrew   Renfrew   Renfrew   Renfrew   Renfrew   Renfrew   Renfrew   Renfrew   Renfrew   Renfrew   Renfrew   Renfrew   Renfrew   Renfrew   Renfrew   Renfrew   Renfrew   Renfrew   Renfrew   Renfrew   Renfrew   Renfrew   Renfrew   Renfrew   Renfrew   Renfrew   Renfrew   Renfrew   Renfrew   Renfrew   Renfrew   Renfrew   Renfrew   Renfrew   Renfrew   Renfrew   Renfrew   Renfrew   Renfrew   Renfrew   Renfrew   Renfrew   Renfrew   Renfrew   Renfrew   Renfrew   Renfrew   Renfrew   Renfrew   Renfrew   Renfrew						
Clones	Clinton	Queens P.E.I				
Clova   Mackenzie   Sask   32 00   26 29   6 0	Clones	Sunbury & Queens N. B				
Clova   Mackenzie   Sask   32 00   26 29   6 0		Renfrew, S. R O				
Clover Bar   Edmonton		Magkangia Sask				
Cloverdale						6 00
Cloverdale East	Cloverdale	Colchester N.S.		35 00		
Clover Hill	Cloverdale East	Carleton N. B				
Clover Valley	Cloverdale	Carleton N. B				
Clover Valley	Clover Valley					
Cloverville						
Clumber	Cloverville	AntigonishN.S	3 00	35 00		
**Clumber         Saltcoats         Sask         35 25         35 00         Clumy           Cluny         Bruce, N.R.         O         22 75         35 00         Climy           Clyde         Wentworth         O         73 00         36 00         Clyde           Clyde         Edmonton         Alta         120 85         45 00         7 25           Clyde         Queens         P.E.I         40 00         35 00         Clyde ster           Clyde Side         Queens         P.E.I         12 00         35 00         Clyde station           Clyde Station         Queens         P.E.I         12 00         35 00         Clydes vale           Coal Banks         Red Deer         N.S         15 50         35 00         Collecter           Coal Banks         Red Deer         Alta         42 25         35 00         15 0           Coal Banks         Red Deer         Alta         42 25         35 00         15 0           Coal Branch Station         Kent         N.B         12 1 38         58 00         10 00         6 0           Coaldres         Mills         Sabury & Queens N.B         93 05         38 00         8 00           Coatars Mills	Club-Shawinigan		94.50	95.00		
Cluy   Station   Medicine   Hat   Alta   10   00   Clyde   Wentworth   O   73   00   36   00   Clyde   Edmonton   Alta   120   85   45   00   7   25   Clyde   Clyde   Clyde   Clyde   Clyde   Clyde   Clyde   Clyde   Clyde   Clyde   Clyde   Clyde   Clyde   Clyde   Clyde   Clyde   Clyde   Clyde   Clyde   Clyde   Clyde   Clyde   Clyde   Clyde   Clyde   Clyde   Clyde   Clyde   Clyde   Clyde   Clyde   Clyde   Clyde   Clyde   Clyde   Clyde   Clyde   Clyde   Clyde   Clyde   Clyde   Clyde   Clyde   Clyde   Clyde   Clyde   Clyde   Clyde   Clyde   Clyde   Clyde   Clyde   Clyde   Clyde   Clyde   Clyde   Clyde   Clyde   Clyde   Clyde   Clyde   Clyde   Clyde   Clyde   Clyde   Clyde   Clyde   Clyde   Clyde   Clyde   Clyde   Clyde   Clyde   Clyde   Clyde   Clyde   Clyde   Clyde   Clyde   Clyde   Clyde   Clyde   Clyde   Clyde   Clyde   Clyde   Clyde   Clyde   Clyde   Clyde   Clyde   Clyde   Clyde   Clyde   Clyde   Clyde   Clyde   Clyde   Clyde   Clyde   Clyde   Clyde   Clyde   Clyde   Clyde   Clyde   Clyde   Clyde   Clyde   Clyde   Clyde   Clyde   Clyde   Clyde   Clyde   Clyde   Clyde   Clyde   Clyde   Clyde   Clyde   Clyde   Clyde   Clyde   Clyde   Clyde   Clyde   Clyde   Clyde   Clyde   Clyde   Clyde   Clyde   Clyde   Clyde   Clyde   Clyde   Clyde   Clyde   Clyde   Clyde   Clyde   Clyde   Clyde   Clyde   Clyde   Clyde   Clyde   Clyde   Clyde   Clyde   Clyde   Clyde   Clyde   Clyde   Clyde   Clyde   Clyde   Clyde   Clyde   Clyde   Clyde   Clyde   Clyde   Clyde   Clyde   Clyde   Clyde   Clyde   Clyde   Clyde   Clyde   Clyde   Clyde   Clyde   Clyde   Clyde   Clyde   Clyde   Clyde   Clyde   Clyde   Clyde   Clyde   Clyde   Clyde   Clyde   Clyde   Clyde   Clyde   Clyde   Clyde   Clyde   Clyde   Clyde   Clyde   Clyde   Clyde   Clyde   Clyde   Clyde   Clyde   Clyde   Clyde   Clyde   Clyde   Clyde   Clyde   Clyde   Clyde   Clyde   Clyde   Clyde   Clyde   Clyde   Clyde   Clyde   Clyde   Clyde   Clyde   Clyde   Clyde   Clyde   Clyde   Clyde   Clyde   Clyde   Clyde   Clyde   Clyde   Clyde   Clyde   Clyde   Clyde   Clyde   Clyde   Clyde	*Clumber	Saltcoats Sask				
Cluy   Station   Medicine   Hat   Alta   10   00   Clyde   Wentworth   O   73   00   36   00   Clyde   Edmonton   Alta   120   85   45   00   7   25   Clyde   Clyde   Clyde   Clyde   Clyde   Clyde   Clyde   Clyde   Clyde   Clyde   Clyde   Clyde   Clyde   Clyde   Clyde   Clyde   Clyde   Clyde   Clyde   Clyde   Clyde   Clyde   Clyde   Clyde   Clyde   Clyde   Clyde   Clyde   Clyde   Clyde   Clyde   Clyde   Clyde   Clyde   Clyde   Clyde   Clyde   Clyde   Clyde   Clyde   Clyde   Clyde   Clyde   Clyde   Clyde   Clyde   Clyde   Clyde   Clyde   Clyde   Clyde   Clyde   Clyde   Clyde   Clyde   Clyde   Clyde   Clyde   Clyde   Clyde   Clyde   Clyde   Clyde   Clyde   Clyde   Clyde   Clyde   Clyde   Clyde   Clyde   Clyde   Clyde   Clyde   Clyde   Clyde   Clyde   Clyde   Clyde   Clyde   Clyde   Clyde   Clyde   Clyde   Clyde   Clyde   Clyde   Clyde   Clyde   Clyde   Clyde   Clyde   Clyde   Clyde   Clyde   Clyde   Clyde   Clyde   Clyde   Clyde   Clyde   Clyde   Clyde   Clyde   Clyde   Clyde   Clyde   Clyde   Clyde   Clyde   Clyde   Clyde   Clyde   Clyde   Clyde   Clyde   Clyde   Clyde   Clyde   Clyde   Clyde   Clyde   Clyde   Clyde   Clyde   Clyde   Clyde   Clyde   Clyde   Clyde   Clyde   Clyde   Clyde   Clyde   Clyde   Clyde   Clyde   Clyde   Clyde   Clyde   Clyde   Clyde   Clyde   Clyde   Clyde   Clyde   Clyde   Clyde   Clyde   Clyde   Clyde   Clyde   Clyde   Clyde   Clyde   Clyde   Clyde   Clyde   Clyde   Clyde   Clyde   Clyde   Clyde   Clyde   Clyde   Clyde   Clyde   Clyde   Clyde   Clyde   Clyde   Clyde   Clyde   Clyde   Clyde   Clyde   Clyde   Clyde   Clyde   Clyde   Clyde   Clyde   Clyde   Clyde   Clyde   Clyde   Clyde   Clyde   Clyde   Clyde   Clyde   Clyde   Clyde   Clyde   Clyde   Clyde   Clyde   Clyde   Clyde   Clyde   Clyde   Clyde   Clyde   Clyde   Clyde   Clyde   Clyde   Clyde   Clyde   Clyde   Clyde   Clyde   Clyde   Clyde   Clyde   Clyde   Clyde   Clyde   Clyde   Clyde   Clyde   Clyde   Clyde   Clyde   Clyde   Clyde   Clyde   Clyde   Clyde   Clyde   Clyde   Clyde   Clyde   Clyde   Clyde   Clyde   Clyde   Clyde	Cluny	Bruce, N.RO				
Edmonton	Cluny Station	Medicine Hat Alta	<b>‡10 00</b>			
Clyde River         Queens         P.E.I         40 00         35 00           Clyde's Corners         Huntingdon         Q         45 25         35 00         Clydesdale           Clyde Station         Queens         P.E.I         12 00         35 00         Clydes Station           Clydes vale         Colchester         N.S         15 50         35 00         Codal Station           Coad Settlement         Inverness         N.S         2 09         35 00         Codal Station           Coal Banks         Red Deer         Alta         42 25         35 00         1 50           Coal Branch Station         Kent         N.B         121 38         58 00         1 00         6 0           Coal Branch Station         Kent         N.B         121 38         58 00         1 00         6 0           Coal Creek         Sunbury & Queens N.B         120 35         50 0         1 00         6 0           Coald Creek         Sunbury & Queens N.B         93 05         38 00         8 00         6 0           Coald Mines         Sunbury & Queens N.B         10 00         35 00         6 0           Coald Mines         Sunbury & Queens N.B         10 00         35 00         6 0						
Clyde's Corners	Clyde River					
Peterborough, E.R.   0   197 20   37 00	Clyde's Corners	Huntingdon				
Clydes vale.   Colchester   N.S   15 50   35 00   Coldy Settlement   Colchester   N.S   15 50   35 00   Cold Settlement   Colchester   N.S   2 09   35 00   Cold Banks.   Red Deer   Alta   42 25   35 00   1 50   Cold Banks.   Red Deer   Alta   42 25   35 00   1 0 00   6 0   Cold Banks   Red Deer   Alta   42 25   35 00   10 00   6 0   Cold Banks   Red Deer   Alta   42 25   35 00   10 00   6 0   Cold Banks   Red Deer   Alta   42 25   35 00   10 00   6 0   Cold Banks   Red Deer   Alta   42 25   35 00   10 00   6 0   Cold Banks   Red Deer   Alta   42 25   35 00   10 00   6 0   Cold Banks   Red Deer   Alta   42 25   35 00   10 00   6 0   Cold Banks   Red Deer   Alta   42 25   35 00   10 00   6 0   Cold Banks   Red Deer   Alta   42 25   35 00   8 00   S 00   S 00   Cold Banks   Red Deer   Alta   Red Deer   Alta   Red Deer   Alta   Red Deer   Alta   Red Deer   Alta   Red Deer   Alta   Red Deer   Alta   Red Deer   Alta   Red Deer   Alta   Red Deer   Alta   Red Deer   Alta   Red Deer   Alta   Red Deer   Alta   Red Deer   Alta   Red Deer   Alta   Red Deer   Alta   Red Deer   Alta   Red Deer   Alta   Red Deer   Alta   Red Deer   Alta   Red Deer   Alta   Red Deer   Alta   Red Deer   Alta   Red Deer   Alta   Red Deer   Alta   Red Deer   Alta   Red Deer   Alta   Red Deer   Alta   Red Deer   Alta   Red Deer   Alta   Red Deer   Alta   Red Deer   Alta   Red Deer   Alta   Red Deer   Alta   Red Deer   Alta   Red Deer   Alta   Red Deer   Alta   Red Deer   Alta   Red Deer   Alta   Red Deer   Alta   Red Deer   Alta   Red Deer   Alta   Red Deer   Alta   Red Deer   Alta   Red Deer   Alta   Red Deer   Alta   Red Deer   Alta   Red Deer   Alta   Red Deer   Alta   Red Deer   Alta   Red Deer   Alta   Red Deer   Alta   Red Deer   Alta   Red Deer   Alta   Red Deer   Alta   Red Deer   Alta   Red Deer   Alta   Red Deer   Alta   Red Deer   Alta   Red Deer   Alta   Red Deer   Alta   Red Deer   Alta   Red Deer   Alta   Red Deer   Alta   Red Deer   Alta   Red Deer   Alta   Red Deer   Alta   Red Deer   Alta   Red Deer   Alta   Red Deer   Alta   Re	Clydesdale	Peterborough, E.R. O.				
Coad Settlement         Inverness         N.S         2 09         35 00            Coal Banks         Red Deer         Alta         42 25         35 00         1 50            Coal Branch Station         Kent         N.B         121 38         58 00         10 00         6 0           Coal Decement         Pictou         N.S         88 15         35 00         8 00            Coal Creek         Sunbury & Queens N.B         93 05         38 00         8 00             Coaldale         Medioine Hat         Alta         202 90         55 00         6 0            Coal Sulls         Kent         N.B         10 00         35 00              Coales' Mills         Kent         N.B         41 00         35 00		QueensP.E.1				
Coal Banks.         Red Deer         Alta         42 25         35 00         1 50            Coal Branch Station         Kent         N.B         121 38         58 00         10 00         6 0           Coal Creek         Sunbury & Queens. N.B         93 05         38 00         8 00            Coal Creek         Sunbury & Queens. N.B         93 05         38 00         8 00            Coal Mines         Sunbury & Queens. N.B         10 00         35 00          6 0           Coates' Mills         Kent         N.B         41 00         35 00             Coble Hill         Middlesex, E.R.         0 26 20         35 00              Coburn         York         N.B.         98 00         62 00          6 0           Coburn         Nanaimo         B.C         160 75         73 00          6 0           Cocagne-Cape         Kent         N.B.         34 96         35 00             Codhran's Lake         South Cape Breton. N.S.         17 50         35 00             Coddle's Harbour         Guys		Inverness N.S.				
Coal Branch Station         Kent.         N.B. Biggraph         121 38         58 00         10 00         6 0           Coalburn         Pictou         N.S. 88 15         35 00 <td< td=""><td>Coal Banks</td><td></td><td></td><td></td><td></td><td></td></td<>	Coal Banks					
Coal Creek         Sunbury & Queens . N. B         93 05         38 00         8 00         . Coaldale           Coaldale         Medicine Hat         Alta         202 90         55 00         6 0           Coal Mines         Sunbury & Queens . N. B         10 00         35 00         3 00           Coates' Mills         Kent         N. B         41 00         35 00         3 00           Coblent         Middlesex, E. R. O         26 20         35 00         3 00         3 00           Coburn         York         N. B         98 00         62 00         6 0           Coburn         Nanaino         B. C         160 75         73 00         6 0           Coburn         Nanaino         B. C         160 75         73 00         6 0           Coburn         Nanaino         B. C         160 75         73 00         6 0           Coburn         Nanaino         B. C         160 75         73 00         6 0           Cochran's Lake         South Cape Breton         N. S         35 00         0           Coffley's Corners         Huntingdon         Q         34 75         35 00         0           Coffley's Corners         Huntingdon         Q         35	Coal Branch Station	KentN.B			10 00	6 00
Coaldale         Medicine Hat         Alta         202 90         55 00         6 0           Coal Mines         Sunbury & Queens         N.B         10 00         35 00         30 00           Coates' Mills         Kent         N.B         41 00         35 00         3 00           Cobble Hill         Middlesex, E.R.         0         26 20         35 00         3 00           Coblenz.         Battleford         Sask         70 00         6 41         6 00           Coburn         York         N.B         98 00         62 00         6 0           Coburn         Nanaimo         B.C         160 75         73 00         6 0           Cocagne-Cape         Kent         N.B         34 96         35 00         6 0           Cocdale's Harbour         Guysborough         N.S         17 50         35 00         6 0           Cofflinscroft         Shelburne & Queens         N.S         35 00         4 00         0           Coffinscroft         Shelburne & Queens         N.S         32 00         35 00         0           Cofflinscroft         Shelburne & Queens         N.S         32 00         35 00         0           Cofflinscroft         Shelburne </td <td></td> <td>PietouN.S</td> <td></td> <td></td> <td>0 00</td> <td></td>		PietouN.S			0 00	
Coal Mines         Sunbury & Queens N. B         10 00         35 00            Coates' Mills         Kent         N. B         41 00         35 00         3 00           Cobble Hill         Middlesex, E. R. O         26 20         35 00         3 00           a Coblenz         Battleford         Sask         70 00         6 41           Coburn         York         N. B         98 00         62 00         6 0           Coburn         Nanaino         B.C         160 75         73 00         6 0           Coburn         Nanaino         B.C         160 75         73 00         6 0           Cocagne-Cape         Kent         N. B         34 96         35 00         6 0           Cochran's Lake         South Cape Breton         N. S         10 00         35 00         6 0           Codfleys Corners         Huntingdon         Q         34 75         35 00         6 0           Coffley's Corners         Huntingdon         Q         34 75         35 00         4 00           Cofflinscroft         Shelburne & Queens         N. S         32 00         35 00         6 0           Cogmagun River         Hants         N. S         32 00         3						6 00
Coates' Mills         Kent         N.B. and the control of the control of the control of the control of the control of the control of the control of the control of the control of the control of the control of the control of the control of the control of the control of the control of the control of the control of the control of the control of the control of the control of the control of the control of the control of the control of the control of the control of the control of the control of the control of the control of the control of the control of the control of the control of the control of the control of the control of the control of the control of the control of the control of the control of the control of the control of the control of the control of the control of the control of the control of the control of the control of the control of the control of the control of the control of the control of the control of the control of the control of the control of the control of the control of the control of the control of the control of the control of the control of the control of the control of the control of the control of the control of the control of the control of the control of the control of the control of the control of the control of the control of the control of the control of the control of the control of the control of the control of the control of the control of the control of the control of the control of the control of the control of the control of the control of the control of the control of the control of the control of the control of the control of the control of the control of the control of the control of the control of the control of the control of the control of the control of the control of the control of the control of the control of the control of the control of the control of the control of the control of the control of the control of the control of the control of the control of the control of the control of the control of the control of the control	Coal Mines					
a Coblenz.         Battleford.         Sask (70 00)         6 41         Coburn.         Vork.         N.B.         98 00         6 2 00         6 0         6 0           Coburn.         Nanaino.         B.C.         160 75         73 00         6 0         6 0           Cocagne-Cape.         Kent.         N.B.         34 96         35 00         5 00         6 0           Cochran's Lake.         South Cape Breton. N.S.         10 00         35 00         5 00         6 0           Coddle's Harbour.         Guysborough.         N.S.         17 50         35 00         4 00         6 0           Coffinscroft.         Shelburne & Queens. N.S.         38 00         35 00         4 00         6 0           Coffinscroft.         Shelburne & Queens. N.S.         32 00         35 00         6 0         6 0           Cogmagun River.         Hants.         N.S.         32 00         35 00         6 0         6 0           Collbeck.         Dufferin.         0 66 21         35 50         0         6 0         6 0           Colbeck.         Dufferin.         0 66 21         35 50         0         6 0         6 0           Colclester.         Essex, S.R.         0 177 44	Coates' Mills	KentN.B				
Coburn         York         N.B.         98 00         62 00         6 0           Coburn         Nanaino         B.C.         160 75         73 00         6 0           Cocagne-Cape         Kent         N.B.         34 96         35 00            Cochran's Lake         South Cape Breton         N.S.         10 00         35 00            Codfles Harbour         Guysborough         N.S.         17 50         35 00             Coffley's Corners         Huntingdon         Q         34 75         35 00 <td>Coblens</td> <td>Middlesex, E. RO</td> <td>26 20</td> <td></td> <td></td> <td></td>	Coblens	Middlesex, E. RO	26 20			
Coburn         Nanaimo         B.C         160 75         73 00         6 0           Cocagne-Cape         Kent         N.B         34 96         35 00            Cochran's Lake         South Cape Breton         N.S         10 00         35 00            Coddle's Harbour         Guysborough         N.S         17 50         35 00            Coffey's Corners         Huntingdon         Q         34 75         35 00         4 00            Coffinscroft         Shelburne & Queens         N.S         38 00         35 00             Cogmagun River         Hants         N.S         32 00         35 00                                                  <	Coburn	Vork N.B.				6 00
Cocagne-Cape         Kent         N.B         34 96         35 00           Cochran's Lake         South Cape Breton. N.S         10 00         35 00           Cofflow's Corners.         Guysborough         N.S         17 50         35 00           Cofflow's Corners.         Huntingdon         Q         34 75         35 00         4 00           Cofflow's Corners.         Huntingdon         Q         34 75         35 00         4 00           Cofflow's Corners.         Hunts         N.S         38 00         35 00         0           Cofflow's Corners.         Hants         N.S         32 00         35 00         0           Cogmagum River         Hants         N.S         32 00         35 00         0           Coin Rond         Chambly & Vercheres         Q         20 37         13 12         13           Colbeck         Dufferin         O         66 21         35 50         0           Colbeck         Dufferin         O         66 21         35 50         0           Colchester         Essex, S.R         O         177 44         80 00         6 0           Cold Springs         Dauphin         M         M         66 00         35 00	Coburn	Nanaimo B.C				6 00
Cochran's Lake	Cocagne-Cape	Kent N.B	34 96	35 00		
Coffey's Corners.         Huntingdon         Q         34 75         35 00         4 00           Coffinscroft         Shelburne & Queens, N.S.         38 00         35 00            Cogmagun River         Hants         N.S.         32 00         35 00            c Coin Rond         Chambly & Vercheres, Q         20 37         13 12            Colbeck         Dufferin         0         66 21         35 50            Colbert         Portneuf         Q         22 00         35 00             Colchester         Essex, S.R.         0         177 44         80 00         6 0         6 0           d Coldbrook         St. John         N.B         31 00         29 16            Cold Springs         Dauphin         M         66 00         35 00            Cold Springs         Northumberland, W.R.O         181 60         95 00         6 0           Coldstream         Colchester         N.S         16 00         35 00            Coldstream         Carleton         N.B         20 00         35 00            Colebbrook         Lennox & Addington	Cochran's Lake	South Cape Breton. N.S.				
Coffinscroft         Shelburne & Queens N.S         38 00         35 00           Cogmagum River         Hants         N.S         32 00         35 00           c Coin Rond         Chambly & Vercheres Q         20 37         13 12           Colbeck         Dufferin         0         66 21         35 50           Collester         Portneuf         Q         22 00         35 00           Colclester         Essex, S.R         0         177 44         80 00         6 0           d Coldbrook         St. John         N.B         31 00         29 16         0           Cold Springs         Dauphin         M         66 00         35 00         0           Cold Springs         Northumberland, W.R.O         181 60         95 00         6 0           Coldstream         Colchester         N.S         16 00         35 00         0           Coldstream         Carleton         N.B         20 00         35 00         0           Colebrook         Lennox & Addington         220 50         113 00         13 00						
Cogmagun River         Hants         N.S.         32 00         35 00         ccoin Rond         Chambly & Vercheres Q         20 37         13 12            Colbeck         Dufferin         O         66 21         35 50            Colbett         Portneuf         Q         22 00         35 00            Colcluster         Essex, S.R.         O         177 44         80 00         6 0           d Coldbrook         St. John         N.B.         31 00         29 16            Cold Springs         Dauphin         M         66 00         35 00            Cold Springs         Northumberland, W.R.O         181 60         95 00         6 0           Coldstream         Colchester         N.B         20 00         35 00           Coldstream         Carleton         N.B         20 00         35 00           Colebrook         Lennox & Addington         220 50         113 00         13 00	Coffinscroft	Shelburne & Oneens, N.S.	38 00	35 00		
$ \begin{array}{c ccccccccccccccccccccccccccccccccccc$	Cogmagun River	HantsN.S				
Collect         Portneuf         Q         22 00         35 00            Colclester         Essex, S.R.         0         177 44         80 00         6 0         6 0           d Coldbrook         St. John         N.B         31 00         29 16            Cold Springs.         Dauphin         M         66 00         35 00            Cold Springs.         Northumberland, W.R.O         181 60         95 00         6 0           Coldstream.         Colchester         N.S         16 00         35 00            Coldstream East         Carleton         N.B         20 00         35 00            Colebrook         Lemox & Addington         220 50         113 00         13 00		Defferin				
Colchester         Essex, S.R.         O         177         44         80         00         6         0           d'Coldbrook         St. John         N.B         31         00         29         16         20         16         20         20         20         20         20         20         20         20         20         20         20         20         20         20         20         20         20         20         20         20         20         20         20         20         20         20         20         20         20         20         20         20         20         20         20         20         20         20         20         20         20         20         20         20         20         20         20         20         20         20         20         20         20         20         20         20         20         20         20         20         20         20         20         20         20         20         20         20         20         20         20         20         20         20         20         20         20         20         20         20         20						
Cold Springs   Dauphin   M   66 00   35 00   Cold Springs   Northumberland, W.R.O   181 60   95 00   6 00   Cold Stream   East   Carleton   N.B   20 00   35 00   Colebrook   Lennox & Addington   O   220 50   113 00   13 00   Colebrook   Colebrook   Colebrook   Colebrook   Colebrook   Colebrook   Colebrook   Colebrook   Colebrook   Colebrook   Colebrook   Colebrook   Colebrook   Colebrook   Colebrook   Colebrook   Colebrook   Colebrook   Colebrook   Colebrook   Colebrook   Colebrook   Colebrook   Colebrook   Colebrook   Colebrook   Colebrook   Colebrook   Colebrook   Colebrook   Colebrook   Colebrook   Colebrook   Colebrook   Colebrook   Colebrook   Colebrook   Colebrook   Colebrook   Colebrook   Colebrook   Colebrook   Colebrook   Colebrook   Colebrook   Colebrook   Colebrook   Colebrook   Colebrook   Colebrook   Colebrook   Colebrook   Colebrook   Colebrook   Colebrook   Colebrook   Colebrook   Colebrook   Colebrook   Colebrook   Colebrook   Colebrook   Colebrook   Colebrook   Colebrook   Colebrook   Colebrook   Colebrook   Colebrook   Colebrook   Colebrook   Colebrook   Colebrook   Colebrook   Colebrook   Colebrook   Colebrook   Colebrook   Colebrook   Colebrook   Colebrook   Colebrook   Colebrook   Colebrook   Colebrook   Colebrook   Colebrook   Colebrook   Colebrook   Colebrook   Colebrook   Colebrook   Colebrook   Colebrook   Colebrook   Colebrook   Colebrook   Colebrook   Colebrook   Colebrook   Colebrook   Colebrook   Colebrook   Colebrook   Colebrook   Colebrook   Colebrook   Colebrook   Colebrook   Colebrook   Colebrook   Colebrook   Colebrook   Colebrook   Colebrook   Colebrook   Colebrook   Colebrook   Colebrook   Colebrook   Colebrook   Colebrook   Colebrook   Colebrook   Colebrook   Colebrook   Colebrook   Colebrook   Colebrook   Colebrook   Colebrook   Colebrook   Colebrook   Colebrook   Colebrook   Colebrook   Colebrook   Colebrook   Colebrook   Colebrook   Colebrook   Colebrook   Colebrook   Colebrook   Colebrook   Colebrook   Colebrook   Colebrook   Colebrook   Colebrook   Colebrook   Colebro	Colchester	Essex. S.R	177 44	80 00		6 00
Cold springs         Northumberland, W.R.O         181 60         35 00         0 0           Coldstream         Colchester         N.S         16 00         35 00            Coldstream East         Carleton         N.B         20 00         35 00            Colebrook         Lennox & Addington         220 50         113 00	d Coldbrook	St. John N.B				
Coldstream.         Colchester         N.S         16 00         35 00            Coldstream East         Carleton         N.B         20 00         35 00            Colebrook         Lennox & Addington         220 50         113 00          13 00	Cold Springs	Dauphin M				6.00
Coldstream East         Carleton         N.B         20 00         35 00             Colebrook         Lennox & Addington         220 50         113 00          13 0	Coldstream	Colchester N.S				
Colebrook Lennox & Addington O 220 50 113 00 13 00	Coldstream East	Carleton N. B	20 00	35 00		
	Colebrook	Lennox & AddingtonO	220 - 50	113 00		

Opened 1-7-08. *Summer Office. ‡ Credit for a new office not yet opened. †† Including \$1.0 arrears salary. a Opened 25-1-09. d Opened 1-6-08.

# APPENDIX D-Continued.

Name of Post Office,	Electoral District.	Revenue.	Salary (based on revenue of previous year).	Forward Allow- ance.	Rent Allow- ance.
		\$ cts.	\$ ets.	\$ ets.	\$ cts.
Cole Harbour	GnysboroughN.S	88 65	67 00		6 00
Cole Harbour-Road	Halifax	8 50	35 00		
Cole Lake	Frontenac	101 80	39 00		
Coleman Corner	Kings & AlbertN.B	14 48 9 00	35 00 35 00		
Coleraine.	Grey, N.R	103 50	46 00		
Coleraine Station	Mégantic Q	136 25	85 50	22.00	6 00
Coleridge	Medicine Hat Alta	198 50	91 00		6 00
Cole's Island	Sunbury & Queens N. B	187 58	98 00	13 38	6 00
c Coleville	BattlefordSask	32 00	32 08		
Colgan	Simcoe, S.R	104 00 6 00	$\begin{array}{cccccccccccccccccccccccccccccccccccc$		
h Colin.	VictoriaN.B Lambton, W.RO	74 48	2 91 35 00		
Colinville	WestmorelandN.B	187 48	103 00		
College Grant.	AntigonisheN.S	15 00	35 00		
Collegeville.	Antigonishe N.S	31 25	35 00		
Colley	MoosejawSask	100 75	35 00		
Collette	Northumberland, N.B	43 00	35 00		
Collinia Inlat	Pontiac	33 45 195 44	35 00 145 00		13 00
Collin's Inlet	HumboldtSask	194 50	30 19		10 00
Colpitts	Kings & Albert N.B	43 11	35 00		
Colquhoun	DundasO	40 00	35 00		
Colquitz	NanaimoB.C	119 00	88 00		6 00
Columbia Gardens	Kootenay B.C	90 02	35 00		
Colwell	Simcoe, S.R0	58 72 67 00	35 00 46 00		
Colwood	NauaimoB.C YarmouthN.S	27 05	35 00		
Comeauville	Digby N.S	146 35	69 00		6.00
Comet	Digby N.S Essex, S.R O	52 75	35 00		
Comin's Mills	Compton	47 75	35 00		13 00
Commanda	Parry Sound	180 60	103 00	20 00	13 60
Commercial Cross	KingsP.E.I	$\begin{array}{c c} 46 & 50 \\ 265 & 97 \end{array}$	35 00 181 00		19 00
Compton Station	Compton	200 00	35 00		1
Concession.	DigbyN.S	155 70	68 00		6 00
Concord	Pictou N.S	5 00	34 50		
Concord	York, C.R	146 00	84 00		
g Condé	Chicoutimi & SaguenayQ	17 00	15 79		
Condon Settlement	KingsN.S	4 00	35 00 35 00		
Coningsby	Wellington, S.R	30 42 205 11	157 53		+24 20
Conjuring Creek	Nipissing O Stratheona Alta		34 50	1 50	
a Connaught		12 00	7 73		
Connell	Carleton N. B	34 50	35 00		
Connor		146 37	70 00		6 00
Connor	Vietoria N.B	172 78	88 00	3 00	
Conn's Mills	CumberlandN.S Dufferin O		38 00 35 00		
Conover	Lunenburg	125 00	35 00		
Conquerall Mills	Lunenburg N.S	39 46	35 00		
& Conroy	Perth, S.RO Huron, W.RO	18 05	25 01		
b Conroy Constance	Huron, W.R	147 63	84 00		6 (0)
Conway	Lennox & Addington O		70 00 56 00		0.00
Conway Station	Prince	87 64 59 50	35 00		
Coocoocache Cooking Lake	Stratheona	46 00	35 00	5 69	
Cook's Brook.	Halifax	58 65	35 00		
	10000	() 1.4	0 10 60 1		

e Opened 1–5–03. f Opened 21–5–08. h Opened 1–3–09. g Opened 19–10–08. † Including \$5.20 arrears of rent. a Closed 20–4–08 ; re-opened 1–2–09. b Re-opened 14–7–08. 24—p3

# APPENDIX D-Continued.

Name of Post Office.	Electoral District.	Revenue.	Salary (based on revenue of previous year).	Forward Allow- ance.	Rent Allow- ance.
		\$ cts.	\$ cts.	\$ cts.	\$ cts.
Cook's Cove	Guysborough N.S	46 00	† 45 00		[ 
Cook's Creek.	Selkirk M Westmoreland N.B	$106\ 10$ $24\ 25$	43 00 35 06		
Cookville	VictoriaAlta	7 00	35 00		
Cooper	Hastings, E.RO	98 50	58 00		6 00
Cooper's Falls	Ontario, N.R	114 55 111 80	62 00 35 00		6 00
Copenhagen	HumboldtSask Elgin, E.RO	96 78	46 00		
Cope's Falls	Victoria & Haliburton O	6 25	35 00		
Copperfield	SourisM	20 00	35 00 35 00		
Copper River	Mégantic	$\frac{19}{25} \frac{00}{00}$	5 83		
Coppiee Hill	VictoriaAlta	17 00	35 00		
Copper Lake	AntigonisheN.S	35 00	35 00		95 00
Coral.	New WestminsterB.C Northumberland, W.R.O	598 82 21 00	$\begin{bmatrix} 235,00 \\ 35,00 \end{bmatrix}$		25 00
Corbeil	NipissingO	30 25	35 00		
Corbett	DigbyN.S	75 52 $130 00$	† 47 00 53 00		
Corbin	Huron, S.RO HuntingdonQ	42 38	35 00	8 00	6 00
Corbin	Kootenay B.C	‡ 15 00			
Corbyville	Hastings, E.R	382 50	193 00		
Cordova	MarquetteM Sunbury & QueensN.B	39 00 18 00	35 00 35 00		
d Corinne	AssimiboiaSask	118 00	17 50		
	Carleton	10 00	5 83		
Cork Station	York N.B Stanstead Q	49 55 37 45	$\begin{array}{cccccccccccccccccccccccccccccccccccc$		
Cormac	Renfrew, S.R	35 00	35 00		
Cormier's Cove	WestmorelandN.B	11 00	35 00		
	Westmoreland N.B Kent N.B	28 75 48 75	35 00 35 00		
Cornell	Oxford, S.R	110 00	83 00		6 00
	GaspéQ	138 00	80 00		6 00
	Kings & Albert N.B Queens P.E.I	$102 \ 00 \ 109 \ 80$	37 00 46 50	3 00	
Cornwall Centre	Stormont	83 35	35 00		
f Cornwall Island	Stormont O Victoria N. B	15 00	29 16		
Coronation	Kings P.E.I	$\begin{bmatrix} 20 & 00 \\ 12 & 00 \end{bmatrix}$	35 00   35 00		
Corris	Richmond & WolfeQ	30 55	35 00		
Corson's Siding	Victoria & Haliburton. O	131 50	98 00		6 00
Corwhin	Wellington, S.RO Comox AtlinB.C	$\begin{array}{c ccccccccccccccccccccccccccccccccccc$	53 00 35 00		6 00
Cosby	Nipissing	163 25	85 00		6 00
Costigan	VictoriaN.B	35 00	35 00		
	Two Mountains Q Jacques Cartier Q	$\begin{bmatrix} 54 & 70 \\ 67 & 65 \end{bmatrix}$	35 00 50 00		3 00
Côte des Perron	LavalQ	44 85	35 00		
Côte Double	Two Mountains	31 10			
	Quebec Q Richmond & Wolfe Q	$\begin{bmatrix} 244 & 00 \\ 26 & 25 \end{bmatrix}$	$ \begin{array}{c ccccccccccccccccccccccccccccccccccc$		9 75
	GaspéQ	24 41			
	Two MountainsQ	59 75			
a Côte Ste. Anne	$\begin{array}{cccccccccccccccccccccccccccccccccccc$	$\begin{bmatrix} 24 & 00 \\ 46 & 25 \end{bmatrix}$	$\begin{array}{c c} 20 & 41 \\ 35 & 00 \end{array}$		
b Côte St. Etienne	Two MountainsQ	35 00			

c Opened 1–2–09. d Opened 1–10–08. e Opened 1–2–09. f Opened 1–16–08. g Opened 15–7–08.  ‡  Credit for a new office not yet onened.  ‡  Including \$10 night allowance. a Opened 1-9-08. b Opened 1-10-08.

# APPENDIX D-Continued.

Name of Post Office.	Electoral District.	Revenue.	Salary (based on revenue of previous year).	Forward Allow- ance.	Rent Allow- ance.
		\$ ets.	\$ ets.	\$ ets.	S ets.
Côte S.t Joseph	Richmond & WolfeQ LavalQ	28 00 6 00	35 00 35 00		
Côte St. Michel	LavalQ	58 50	52 00		6 00
Côte St. Pierre	LabelleQ Laprairie & Napierville.Q	$103 \ 35 \ 25 \ 00$	‡53 00 35 00		 
Côte St. Vincent	Two MountainsQ	29 60	35 00		
Côte St. Vincent	MaisonneuveQ	63 75 23 75	63 00		6 00
Cotham	Saltcoats Sask Wellington, N.R O	77 00	35 00		
Cottesloe	Peterborough, E.RO	47 12	35 00		
Cotterview	VictoriaAlta ReginaSask	15 00 63 64	35 00 35 00		
Cottonwood	Yale & Cariboo B.C	111 00	49 00		3 00
CoughlanCoulee	NorthumberlandN.B MoosejawSask	57 32 62 15	35 00 35 00		
Coulombe	DorchesterQ	68 50	35 00		
Coulson	Simcoe, N.R	104 25	†72 00	10 00	6 00
Coulter	Souris M Souris M	171 45 26 25	††106 00 35 00		0 00
Country Harbour Mines	Guysborough	99 50	‡47 00		
c Courval	Moosejaw Sask Durham O	15 00 147 00	17 50 51 00		6 00
Cousineau	Wright Q	15 00	35 00		
Coutts			52 00 35 00	1 20	3 00
Couttsville	NipissingO RimouskiQ	72 76	35 00		
Covehead Road	Queens P.E.I	13 88	35 00		
Coverdale	Peel O Kings & Albert N.B	26 00 44 00	35 00 35 00		
Cove Rcad	Colchester N.S	102 00	†60 00	* * *	j f
Covey Hill	HuntingdonQ Elgin, W.RO	$96 00 \\ 74 00$	45 00 44 00		
Cowan Creek	Gloucester N.B	15 05	35 00		
Cowan's	Huntingdon Q	38 50 31 25	35 00 35 00		
cow Baye Cowdery	Halifax N.S Dauphin M	7 00	2 91		
Cowichan Bay	Nanaimo B.C	109 54	35 00		6 00
Cowichan Lake	Nanaimo B.C Nanaimo B.C	96 70 480 60	62 00 184 00	*7 08	19 00
Coxby	Prince Albert Sask	27 25	35 00	3 00	
Coxheath	South Cape Breton, N.S. Sunbury & Queens N.B.	$\frac{40\ 00}{40\ 00}$	35 00 35 00		
d Coyote Valley	Victoria Alta	24 91	20 41		
Crabtree Mills	Joliette Q Comox Atlin B.C	142 50 44 00	80 00 54 00		
Craeroft		20 75	35 00	2 00	
Craigie Lea	Muskoka	107 53	56 00		6 00
Craigleith Craigmore Craigsholme Craig's Road Station	Inverness	68 00 11 00	44 00 35 00		
Craigsholme	Wellington, N.RO	35 00	35 00		
Craigvale	Lévis	45 00 206 25	36 00 111 00	18 00	13 00
Crampton	Middlesex, E.R O	161 20	68 00		6 00
Cranberry	Megantic Q	30 07	35 00 35 00		
Cranbourne Crandall Road.	DorchesterQ InvernessN.S		35 00		6 00
Crane Lake	MoosejawSask	177 14	87 00		6.00

c Opened 1-10-08. c Opened 1-3-09. d Opened 1-9-08. ‡ Including \$12 night allowance. † Including \$10 night allowance. † Including \$30 night allowance. * Including \$2.08 arrears. b Opened 18-1-09.  $24 - D3\frac{1}{2}$ 

# APPENDIX D-Continued.

Non-Accounting Post Offices—Revenue, Salaries and Allowances—Continued.

Name of Post Office.	Electoral District.	Revenue.	Salary (based on revenue of previous year).	Forward Allow-ance.	Rent Allow- ance.
		\$ cts.	\$ cts.	\$ ets.	\$ cts.
Cranston		83 35	44 00	[	
Cranton Section	InvernessN.S LeedsO	38 75 15 00	35 00 35 00		
Crapaud	Queens P.E.I	291 80	‡157 00	5 00	13 00
Crathie	Middlesex, N.RO	18 00	35 00		
Crawford	Grey, S.R	43 50	35 00		
Crawford Bay	Kootenay B.C Simcoe, E.R O	106 00	57 00		6 00
a Crane Creek	Battleford Sask	13 20	29 16		
Credit Forks	Peel	141 50	75 00		
Crediton East	Huron, S.RO	163 50	68 00		
Creeford	Brandon M	$36 50 \\ 74 75$	35 00 36 00		
Creekfield.	Wellington, N.R O Saskatoon Sask	39 25	35 00		
Creek Road	KingsN.B	12 58	35 00		
Creemorne	PontiacQ	23 07	35 00		
Creighton	Simcoe, E.RO Yale & CaribooB.C	$ \begin{array}{cccc} 80 & 00 \\ 29 & 85 \end{array} $	37 00 35 00		
Creignish Rear.	Inverness N.S	4 25	35 00		
Cremona	Calgary Alta	147 58	36 00		
Crescent	Souris	15 00	35 00		
Crescent Beach	Lunenburg N.S Humboldt Sask	51 50 13 78	35 00 35 00		
Crescent Lake	SaltcoatsSask	17 50	35 00		
Crescent	New WestminsterB.C	44 70	48 00		
Cressman	HumboldtSask	208 35	185 00	12 00	19 00
Cresswell Cressy	Victoria & Haliburton.O Prince EdwardO	136 65 30 00	69 00 35 00	8 00	6 00
Crewe	Marquette M	23 75	35 00		
Crewe	Huron W P	64 00	35 00		
Crewson's Corners	Wellington, S.R O	61 95	39 50		
Crieff	Wellington, S.RO Elgin, W.RO	$60 08 \\ 71 00$	35 00 35 00		
Crockett	VictoriaN.B	55 24	35 00		
c Croft	AntigonisheN.S	13 00	32 14		
Crofton Cromar	Prince EdwardO	98 25	37 00		6 00
Cromarty	Lambton, W.RO Perth, S.RO	$120 50 \\ 162 47$	†84 00 84 00		6 00
Cromwell	SelkirkM	3 00	35 00		
Crosby	LeedsO	261 86	‡155 00	1 75	13 00
Crossbury	Compton Q Waterloo, N.R. O	$\begin{array}{c} 6 & 00 \\ 142 & 30 \end{array}$	35 00		
Cross Lake	Nipissing O	16 00	++79 00 35 00		6 00
Crossland	Nipissing O Simcoe, N.R O	120 18	53 00		3 00
Crosspoint	Bonaventure Q	43 00	35 00		
Cross Roads, Leitche's Creek	NorthCape Breton & Vic-	105 40	48 00	24 00	
Cross Roads, Mid. Melford	toriaN.S GuysboroughN.S	48 20	35 00	24 00	
Cross Roads, Ohio	AntigonisheN.S	58 65	35 00	3 00	
Cross Roads Roger Hill	Pictou N.S	31 94	35 00		
Crosswoods	HumboldtSask HumboldtSask	*7 00   71 75	35 00		
Croton	Kent, E.R.	172 22	68 00		6 00
Crouse Town	LunenburgN.S	42 25	35 00		
Crowel	Shelburne & Queens. N.S	220 70	110 00		13 00
Crowe's Mills. Crowfoot.	Medicine Hat. Alta	$\frac{4}{48} \frac{00}{30}$	35 (0 35 00		
	,	10.00	00 00		

a Opened 1-6-08. c Closed from 15 Aug. to 15 Sept. ‡ Including \$12 night allowance. † Including \$20 night allowance, \$10 of which is arrears. † Including \$20 night allowance.

# APPENDIX D-Continued.

Name of Post Office.	Electoral District.	Revenue,	Salary (based on revenue of previous year).	Ferward Allow- ance.	Rent Allow- ance.
		\$ ets.	\$ ets.	\$ ets.	\$ ets.
Cumberland. Cumberland House. Cumberland Mills. Cumberland Point. Cumnings Cove Cumning's Mountain Cumnock. Cunnock. Curlew. Currie's Crossing. Curry Hill. Curry Hill. Curry Lake Cut Hul. Cut Bank Cutbert. Cut Knife. Cymbria.	Lennox & Addington, O Th. Bay & Rainy R. O Grey, N.R. O Middlesex, E.R. O Welland O Argenteuil Q Grenville O Prince Albert Sask Sask Red Deer Alta Dorchester Q Oxford, S.R. O Digby N.S Queens. P.E.I Renfrew, S.R. O Macdonald M Norfolk O Sunbury & Queens N.B Queens. P.E.I Prince Albert Sask Beauce. Q Sunbury & Queens N.B Charlotte N.B Charlotte N.B Charlotte N.B Pictou N.S Strathcona Alta Wellington, S.R. O Simoe, N.R. O Red Deer Alta York N.B Oxford, S.R. O Glengarry. O Kings & Albert N.B Assa Sask Peterborough, W.R. O Frontenac. O Macleod Alta Lambton, W.R. O Battleford Sask Queens. P.E.I	21 00 70 95 14 00 23 00 15 00 90 26 67 22	\$\begin{array}{cccccccccccccccccccccccccccccccccccc	15 00	13 00 38 00 6 00 6 00 6 00 6 00
Cypress. b Cyr Cyrville.		$\begin{array}{c} 18 \ 43 \\ 10 \ 00 \\ 97 \ 00 \end{array}$	35 00 8 75 38 00		
DACRE. Dacotah v Dalinda Daigle. Dairy Valley. D'Aiguillon D Aillebout e Dale	Renfrew, S. R. O. Macdonald. M. Regina Sask Victoria N. B. Missisquoi Q. Gaspé. Q. Québec. Q. Durham O. Kings N. S.	137 44 14 00 46 50 19 60 29 00 17 86 10 11	95 00 54 00 14 58 35 00 35 00 35 00 *35 86 31 88 35 00	h	

c Summer office ; has been constituted a regular office, 14-12-08. a Opened 1-1-09. b Opened 1-1-09. v Opened 1-11-08. e Closed 27-2-09. * Including 86 cents arrears. + Including \$12 night allowance,

# APPENDIX D-Continued.

Name of Post Office.	Electoral District.	Revenue.	Salary (based on revenue of previous year).	Forward Allow- ance.	Rent Allow- ance.
		\$ cts.	\$ ets.	\$ cts.	\$ cts.
Dalesboro'	Assa Sask	19 50	35 00	[	
Dalesville	ArgenteuilQ   KingsN.S	129 65 71 47	70 00 39 50	$\begin{array}{c ccccccccccccccccccccccccccccccccccc$	6 00
Dalhousie Junction	RistigoucheN.B	82 00	‡57 00	3 00	
Dalhousie Lake.	Lanark, N.RO	46 00	35 00		
Dalliousie Mills	Glengarry O	85 15	48 00		
Dalhousie Road	LunenburgN.S	85 32	44 00	8 00	
Dalhousie Settlement	PictouN.S AnnapolisN.S	54 25 48 40	\$\frac{1}{35} \frac{00}{00}\$		
Dalibaire.	Rimouski Q	230 82	++123 00		13 00
Dalkeith	GlengarryÖ	262 00	121 00		
Dalling	SheffordQ	49 00	40 00		
a Dalmas	Chicoutimi & Saguenay.Q	54 25	36 00		
Dalmeny.	Russell O	$\begin{array}{c ccccccccccccccccccccccccccccccccccc$	$\begin{array}{c c} 60 & 00 \\ 42 & 00 \end{array}$	3 00	6 00
Dalston	Victoria & Haliburton.O Simcoe, N.RO	154 80	76 00	3 00	6 00
Daly			35 00		
Damascus	Brandon	137 40	70 00		6 00
Damascus	Kings N.B Algoma, W.R O	8 50	35 00		
Dam Creek	Algoma, W.RO	49 70	41 50	04.00	
Danbury	Drum'nd & Arthabaska.Q MacKenzie Sask		42 00 35 00	24 00	
c Dane.	Nipissing O	148 82	26 25		
Danesville	Shelburne & Queens . N.S		35 00		
Danford Lake	Pontiac Q	219 25	82 00	3 00	6 00
Danforth	York, C.R	40 75	35 00		
Daniel		49 53 47 00	$\begin{array}{cccccccccccccccccccccccccccccccccccc$		
d Dante	Kent, E.R O		36 66		
Danvers	Digby N.S	58 00	35 00		
Danvers	MarquetteM	33 95	35 00		
Danville			35 00 35 00		
D'Arcy Darcy ville			35 00		
D'Argenson	Laval	14 00	35 00		
Darling Lake	YarmouthN.S	40 50	35 00		
Darling Road	HaldimandO	230 83	+124 00		13 00
Darlington	Durham	99 65	54 00 35 00	12 00	6 00
Darlington	Queens	81 65	36 00	12 00	
Darrell	Kent, E.RO	35 50	35 00		
D'Artagnan	Lévis Q	26 50	35 00	3 00	
Dartford	Northumberland, E.R.O	132 75	56 00		6 00
Dartmoor. Dartville.	Victoria & HaliburtonO	35 50	35 00 35 00		
Darveau	Colchester N.S Lévis Q	19 00 48 10	35 00		
n Davidson Corners	WrightQ	20 00	26 25		
Davidson Hill	Shefford Q	27 25	35 00		
Davin	Qu'AppelleSask		35 00		
Davis	Kings & Albert N.B	$\begin{array}{cccccccccccccccccccccccccccccccccccc$	35 00 35 00		
Davis Davisburg	Prince AlbertSask MacleodAlta	91 00	54 00		
Davis Mills	Renfrew, N.RO	16 00	35 00		
Davison Street	KingsN.S	42 75	<b>35</b> 00		
Dawn Mills	Kent, E.RO	96 50	46 00		3 00
Dawn Valley	Lambton, W.RO RussellO	25 75 41 56	35 00 35 00		
Dawson	trussell	41 90	35 00	]	

a Late Little Peribonca. c Opened 1-7-08. d Closed 1-5-08: re-opened 1-6-08. ‡ Including \$10 night allowance. †† Including \$20 night allowance. † Including \$12 night allowance. n Opened 1-7-08.

## APPENDIX D-Continued.

Name of Post Office.	Electoral District.	Revenue,	Salary (based on revenue of previous year).	Forward Allow-ance.	Rent Allow- ance.
		\$ cts.	\$ ets.	\$ ets.	\$ cts.
Dawson Settlement. Dawsonville Day Mills Day's Corner Dayspring. b Daysville Dayton. Dayton. Dayton Deacon Deadwood Dealtown Dead Creek. Dead Moose Lake. Dean Deanton Deanton Deanton Deanton Deanton Deanton Deanton Deanton Deanton Deby Cove DeBlois Station DeCewsville De Clare. Deemerton Deep Brook Deep Creek Deep Creek Deepdale Deerpdale Deerpdale Deerhook Deerfield Deer Lake Deer Lake Deer Lake Deer Lake Deer Lake Deer Lake Deer Park. Deerville. Deerville. Deerwille. Dedrassi Point DeGros Marsh. Delagrave Delamarre Delamarre Delamare Dell's Corners Delmort Delmort Delmort Delmorestville d Demorestville d Demorestville d Demorestville d Demorestville d Demorestville d Demorestville d Demison's Mills	Kings & Albert N.B Ristigouche N. B Ristigouche N. B Algoma, E. R O Kings & Albert N.B Lunenburg N.S Battleford Sask Yarmouth N.S Algoma, E. R O Renfrew, N.R O Yale & Cariboo B.C Kent, W.R O Frontenac O Humboldt Sask Halifax N.S Moosejaw Sask Haldimand O Halifax N.S Prince P. E. I Haldimand O Marquette M Bruce, S.R O Annapolis N.S South Cape Breton N.S Yale & Cariboo B.C Inverness N.S Marquette M Essex, N.R O Yarmouth N.S Dauphin M Simcoe, S.R O Victoria & Haliburton O Prince Albert Sask Kootenay B.C Carleton N.B Macdonald M Bonaventure Q Simcoe, S.R O Kings P. E. I Montinagny Q Megantic Q Annapolis N.S Compton Q Annapolis N.S Southing N.S Compton Q Annapolis N.S Compton Q Annapolis N.S Compton Q Annapolis N.S Compton Q Annapolis N.S Compton Q Annapolis N.S Compton Q Annapolis N.S Compton Q Annapolis N.S Battleford Sask Oxford, S.R O Chicoutini & Saguenay, Q Prince Edward O Brandon M Richmond & Wolfe Q	24 60 16 00 86 40 23 00 85 75 49 62 27 00 36 35 12 50 28 25 28 55 28 55 74 12 54 00 99 25 53 00 15 00 10 50 12 50 20 10 50 13 75 128 00 10 50 11 50 12 50 13 00 14 50 15 00 10 65 51 50 10 7 41 24 50 10 60 52 30 10 60 50	35 00 35 00 35 00 35 00 35 00 35 00 35 00 35 00 35 00 35 00 35 00 35 00 35 00 35 00 35 00 35 00 35 00 35 00 35 00 35 00 35 00 35 00 35 00 35 00 35 00 35 00 35 00 35 00 35 00 35 00 35 00 35 00 35 00 35 00 35 00 35 00 35 00 35 00 35 00 35 00 35 00 35 00 35 00 35 00 35 00 35 00 35 00 35 00 35 00 35 00 35 00 35 00 35 00 35 00 35 00 35 00 35 00 35 00 35 00 35 00 35 00 35 00 35 00 35 00 35 00 35 00 35 00 35 00 35 00 35 00 35 00 35 00 35 00 35 00	4 25 6 00 5 00 5 13 5 00 3 00	6 00 13 00 13 00 6 00 6 00 13 00 13 00
Denison .  Denman Island .  Dennington .  Dennistown .  Denonville .  Densmore's Mills .  * Summ	Regina Sask Comox Atlin B.C Assa Sask Inverness N.S Chicontimi & Saguenay, Q Hants N.S	97 89 210 75 8 75 35 00 15 00 33 50	35 00 82 00 35 00 35 00 35 00 35 00	b Includin	6 00

b Re-opened 29-1-09. * Summer Office. †† Including 76 cents arrears. † Including \$10 night allowance. d Closed 1-7-08.

# APPENDIX D-Continued.

Name of Post Office.	Electoral District.	Revenue.	Salary (based on revenue of previous year).	Forward Allow- ance.	Rent Allow- ance.
		\$ ets.	\$ cts.	\$ cts.	\$ cts.
Denver.	GuysboroughN.S	20 00	‡45 00		
<i>b</i> Depew	Humboldt Sask	37 64	29 44		
De Queylus	LavalQ Chicoutimi & Saguenay.Q	99 78 244 65	$\begin{array}{c ccccccccccccccccccccccccccccccccccc$		18 00
De-Ramsey	Joliette Q	53 05	‡45 00		
Derby	Northumberland N.B	149 00	66 00		6 00
c Derby Junction	NorthumberlandN.B Grey, N.R	58 00 18 30	24 91 35 00		
Dereham Centre	Oxford, S.R	107 70	44 00		
Dermid	Th'nder B. & Rainy R.O.	5 00	35 00		
Derrynane		$9\ 00$ $126\ 45$	35 0 ₀ 58 00		
Derry, West	PeelO	22 50	35 00		
Derwent		94 10	44 00		
De Sable	Queens P.E.I Nipissing 0	73 59 27 27	36 00 35 00		
Deschambault Station	PortneufQ	50 30	35 60		
Deschênes Mills.	WrightQ	211 50	$92\ 00$ $35\ 00$		
Desert Lake		42 00 130 47	35 00		
Deshaies	Nicolet Q	55 05	35 00		
Desjarlais Desmond	VictoriaAlta	36 76	35 00 35 00		
Desmond	Lennox & AddingtonO Hastings, E.RO	$\begin{array}{c} 36 \ 05 \\ 162 \ 00 \end{array}$	75 00		6 00
Detlor	DorchesterQ	18 50	35 00		
Devils Lake	Mackenzie Sask	18 35	35 00 35 00		
Devizes		$\begin{array}{cccccccccccccccccccccccccccccccccccc$	35 00		
Dewberry	VictoriaAlta	144 95	52 00	3 00	6 00
DeWinton		264 05 273 60	$125 00 \\ +155 00$	56 00 8 00	13 00 13 00
De Wolfe.	Huntingdon Q Charlotte N.B	48 18	35 00		15 00
Dexter	Elgin, E.RO	66 00	35 00		
Diamond	Carleton	55 81 41 00	35 00 ‡45 00		
Diamond City	PictouN.S Medicine HatAlta	109 34	35 00		
Dickson	Red DeerAlta	38 80	35 00		
Dieppe	St. John's & Iberville . Q Edmonton , Alta	$\begin{array}{c} 35 & 00 \\ 42 & 00 \end{array}$	35 00 35 00		
Diligent River		174 20	87 00		6 00
Dillon Port	Parry Sound	27 20	35 00		
a Dimock Creek		41 50 48 90	17 50		
Dingwall		40 30	† <del>+</del> 35 57		
	Victoria	49 38	35 00		
Dingwell's Mills	King's P.E.I Thunder Bay and Rainy	12 00	35 00		
	RiverÖ	570 12	535 50		50 00
Dinsmore	MoosejawSask	189 77	94 00	4 57	6 00
Dinton	Macleod Alta	57 50 23 00	35 00 35 00		
v Diova	SaskatoonSask	27 00	29 07		
v Diova Dipper Harbour	St. John N. B	29 00	35 00		
Dipper Harbour, West	St. John N. B	28 00 49 50	35 00 38 00		
Diver	Nippissing	209 10	35 00		
Dixon	Stormont	53 83	37 50		
Dixon					

### APPENDIX D-Continued.

Dixon's Corners	Name of Post Office.	Electoral District.	Revenue.	Salary (based on revenue of previous year).	Forward Allowance.	Rent Allow- ance.
Dimester			8 cts.	\$ cts.	\$ cts.	\$ cts.
Dobsou's Corner	Dixon's Corners	DundasO	189 03	75 00	16 00	6 00
Dector's Brook   Antigonishe   N.S   16 00   35 00   e		MackenzieSask				
Doed Lake						
Dog Creek   Yale & Caribou   B.C   65 00   42 00   8 00   Dog Creek   Dauphin   M   32 20   35 00   3 00   Sopherty   Sumbury & Queens   N.B   18 00   35 00   3 00   Dog Porun   Calgary   Atta   152 55   78 00   2 00   Doherty   Pontiac   Q   19 25   35 00   Sopherty   Q   Dominion   Yukon   26 00   Yukon   26 00   Sopherty   Prince Albert   Sask   Sopherty   Prince Albert   Sask   Sopherty   Prince Albert   Sask   Sopherty   Prince Albert   Sask   Sopherty   Prince Albert   Sask   Sopherty   Prince Albert   Sask   Sopherty   Prince Albert   Sask   Sopherty   Prince Albert   Sask   Sopherty   Prince Albert   Sask   Sopherty   Prince Albert   Sask   Sopherty   Prince Albert   Sask   Sopherty   Prince Albert   Sask   Sopherty   Prince Albert   Sask   Sopherty   Prince Albert   Sask   Sopherty   Prince Albert   Sask   Sopherty   Prince Albert   Sask   Sopherty   Prince Albert   Sask   Sopherty   Prince Albert   Sask   Sopherty   Prince Albert   Sask   Sopherty   Prince Albert   Sask   Sopherty   Prince Albert   Sask   Sopherty   Prince Albert   Sask   Sopherty   Prince Albert   Sask   Sopherty   Prince Albert   Sask   Sopherty   Prince Albert   Sask   Sopherty   Prince Albert   Sask   Sopherty   Sopherty   Prince Albert   Sask   Sopherty   Prince Albert   Sask   Sopherty   Prince Albert   Sask   Sopherty   Prince Albert   Sask   Sopherty   Prince Albert   Sask   Sopherty   Prince Albert   Sask   Sopherty   Prince Albert   Sask   Sopherty   Prince Albert   Sask   Sopherty   Prince Albert   Sask   Sopherty   Prince Albert   Sask   Sopherty   Prince Albert   Sask   Sopherty   Prince Albert   Sask   Sopherty   Prince Albert   Sask   Sopherty   Prince Alberty			11 66			
Dog Creek	Doe Lake	Parry Sound				
Dogherty						
Dop   Pound						
Dolbeau   Chicoutimik Sagnenay, Q   102 38   44 00   Dollar   York, C.R.   O   47 25   35 00   Dominion   Yukon   26 00   26 00   27 00   27 00   28 00   28 00   28 00   28 00   28 00   28 00   28 00   28 00   28 00   28 00   28 00   28 00   28 00   28 00   28 00   28 00   28 00   28 00   28 00   28 00   28 00   28 00   28 00   28 00   28 00   28 00   28 00   28 00   28 00   28 00   28 00   28 00   28 00   28 00   28 00   28 00   28 00   28 00   28 00   28 00   28 00   28 00   28 00   28 00   28 00   28 00   28 00   28 00   28 00   28 00   28 00   28 00   28 00   28 00   28 00   28 00   28 00   28 00   28 00   28 00   28 00   28 00   28 00   28 00   28 00   28 00   28 00   28 00   28 00   28 00   28 00   28 00   28 00   28 00   28 00   28 00   28 00   28 00   28 00   28 00   28 00   28 00   28 00   28 00   28 00   28 00   28 00   28 00   28 00   28 00   28 00   28 00   28 00   28 00   28 00   28 00   28 00   28 00   28 00   28 00   28 00   28 00   28 00   28 00   28 00   28 00   28 00   28 00   28 00   28 00   28 00   28 00   28 00   28 00   28 00   28 00   28 00   28 00   28 00   28 00   28 00   28 00   28 00   28 00   28 00   28 00   28 00   28 00   28 00   28 00   28 00   28 00   28 00   28 00   28 00   28 00   28 00   28 00   28 00   28 00   28 00   28 00   28 00   28 00   28 00   28 00   28 00   28 00   28 00   28 00   28 00   28 00   28 00   28 00   28 00   28 00   28 00   28 00   28 00   28 00   28 00   28 00   28 00   28 00   28 00   28 00   28 00   28 00   28 00   28 00   28 00   28 00   28 00   28 00   28 00   28 00   28 00   28 00   28 00   28 00   28 00   28 00   28 00   28 00   28 00   28 00   28 00   28 00   28 00   28 00   28 00   28 00   28 00   28 00   28 00   28 00   28 00   28 00   28 00   28 00   28 00   28 00   28 00   28 00   28 00   28 00   28 00   28 00   28 00   28 00   28 00   28 00   28 00   28 00   28 00   28 00   28 00   28 00   28 00   28 00   28 00   28 00   28 00   28 00   28 00   28 00   28 00   28 00   28 00   28 00   28 00   28 00   28 00   28 00   28 00   28 00   28 00   28	Dog Pound	Calgary Alta				6 00
Dollar		Chicoutimi & Sagnenay ()				
Dominion   Yukon   26 00   74 00   15 00   15 00   15 00   15 00   15 00   15 00   15 00   15 00   15 00   15 00   15 00   15 00   15 00   15 00   15 00   15 00   15 00   15 00   15 00   15 00   15 00   15 00   15 00   15 00   15 00   15 00   15 00   15 00   15 00   15 00   15 00   15 00   15 00   15 00   15 00   15 00   15 00   15 00   15 00   15 00   15 00   15 00   15 00   15 00   15 00   15 00   15 00   15 00   15 00   15 00   15 00   15 00   15 00   15 00   15 00   15 00   15 00   15 00   15 00   15 00   15 00   15 00   15 00   15 00   15 00   15 00   15 00   15 00   15 00   15 00   15 00   15 00   15 00   15 00   15 00   15 00   15 00   15 00   15 00   15 00   15 00   15 00   15 00   15 00   15 00   15 00   15 00   15 00   15 00   15 00   15 00   15 00   15 00   15 00   15 00   15 00   15 00   15 00   15 00   15 00   15 00   15 00   15 00   15 00   15 00   15 00   15 00   15 00   15 00   15 00   15 00   15 00   15 00   15 00   15 00   15 00   15 00   15 00   15 00   15 00   15 00   15 00   15 00   15 00   15 00   15 00   15 00   15 00   15 00   15 00   15 00   15 00   15 00   15 00   15 00   15 00   15 00   15 00   15 00   15 00   15 00   15 00   15 00   15 00   15 00   15 00   15 00   15 00   15 00   15 00   15 00   15 00   15 00   15 00   15 00   15 00   15 00   15 00   15 00   15 00   15 00   15 00   15 00   15 00   15 00   15 00   15 00   15 00   15 00   15 00   15 00   15 00   15 00   15 00   15 00   15 00   15 00   15 00   15 00   15 00   15 00   15 00   15 00   15 00   15 00   15 00   15 00   15 00   15 00   15 00   15 00   15 00   15 00   15 00   15 00   15 00   15 00   15 00   15 00   15 00   15 00   15 00   15 00   15 00   15 00   15 00   15 00   15 00   15 00   15 00   15 00   15 00   15 00   15 00   15 00   15 00   15 00   15 00   15 00   15 00   15 00   15 00   15 00   15 00   15 00   15 00   15 00   15 00   15 00   15 00   15 00   15 00   15 00   15 00   15 00   15 00   15 00   15 00   15 00   15 00   15 00   15 00   15 00   15 00   15 00   15 00   15 00   15 00   15 00   15 00   15 00   1						
Domreuny		Yukon		* * * * * * * * * * * * * * * * * * *		
Domville						
Don						
Donaldston	Don					
Donaldston						
Donegal				35 00		
Donegal		ComptonQ	144 75			
Dongola		Ferth, N.K	2 00			
Donlands			0.00			
Donnybrook   Pictou   N.S   7 00   35 00   Dora   Red Deer   Alta   92 42   59 00   Dorchester Crossing   Westunoreland   N.B   46 00   34 50   5 00   Dorchelee   Red Deer   Alta   46 35   35 00   1 50   Dorching   Wellington, N.R   0   68 09   35 00   1 50   Dorking   Wellington, N.R   0   68 09   35 00   Dornald   Lennox & Addington   0   128 95   492 00   Dornald   Dornald   Medicine Hat   Alta   167 85   35 00   Dorothy.   Medicine Hat   Alta   167 85   35 00   Dorothy.   Medicine Hat   Alta   167 85   35 00   Dorothy   Medicine Hat   Alta   167 85   35 00   Dorothy   Medicine Hat   Alta   167 85   35 00   Dorothy   Medicine Hat   Alta   167 85   35 00   Dorothy   Medicine Hat   Alta   167 85   35 00   Dorothy   Medicine Hat   Alta   167 85   35 00   Dorothy   Medicine Hat   Alta   167 85   35 00   Dorothy   Medicine Hat   Alta   167 85   35 00   Dorothy   Medicine Hat   Alta   167 85   35 00   Dorothy   Medicine Hat   Alta   167 85   35 00   Dorothy   Medicine Hat   Alta   167 85   35 00   Dorothy   Medicine Hat   Alta   167 85   35 00   Dorothy   Medicine Hat   Alta   167 85   35 00   Dorothy   Medicine Hat   Alta   167 85   35 00   Dorothy   Medicine Hat   Alta   167 85   35 00   Dorotal   Jacques Cartier   Q   441 53   214 50   291   Dorotal   Jacques Cartier   Q   269 15   125 00   Douglas Station   Jacques Cartier   Q   269 15   125 00   Douglas   Medicine Hat   Medicine Hat   Alta   167 85   35 00   Douglas Harbour   Medicine Hat   Alta   167 85   35 00   Douglas Harbour   Medicine Hat   Alta   167 85   35 00   Douglas Lake   Yale & Cariboo   B.C   58 75   35 00   Douglas West   Gaspé   Q   21 00   35 00   Dovedale   Saltcoats   Sask   42 00   35 00   Dovedale   Saltcoats   Sask   42 00   35 00   Dovedale   Saltcoats   Sask   42 00   35 00   Dovedale   Saltcoats   Sask   42 00   35 00   Dovedale   Medicine Hat   Alta   Medicine Hat   Alta   167 85   Medicine Hat   Alta   167 85   Medicine Hat   Alta   167 85   Medicine Hat   Alta   167 85   Medicine Hat   Alta   167 85   Medicine Hat   Alta   167 8						
Dora						
Dorchester Crossing						6 00
Dorking	Dorchester Crossing					
Dorland	Dorling	Wellington N R (i)	68 09			
Dorothy.   Medicine Hat   Alta   167 85   35 00   e Dorris   Red Deer.   Alta   16 95   22 01   f Dot   Yale-Cariboo.   B.C   20 00   2 91   Dorval Station   Jacques Cartier   Q   269 15   125 00   1 Doucettrille   Digby.   N.S   69 30   35 00   Doucettrille   Digby.   N.S   69 30   35 00   Douglas   York   N.B   50 25   35 00   Douglasburg.   Laprairie & Napierville, Q   15 00‡ ‡45 00   Douglasharbour.   Sumbury & Queens N.B   50 60   35 00   Douglas Harbour.   Sumbury & Queens N.B   58 62   35 00   Douglaston   Assa   Sask   65 00   34 50   Douglas West   Gaspé   Q   Q   Q   Q   Q   Q   Q   Dover Centre   Westmoreland   N.B   28 75   35 00   Dover Centre   Kent, W.R   0   72 50   44 50   Dover Centre   Kent, W.R   0   72 50   44 50   Dover South   Kent, W.R   0   143 25   67 00   Dover South   Kent, W.R   0   143 25   67 00   Dover South   Kent, W.R   0   143 25   67 00   Dover South   Kent, W.R   0   143 25   67 00   Dover South   Kent, W.R   0   143 25   67 00   Dover South   Kent, W.R   0   143 25   67 00   Dover South   Kent, W.R   0   143 25   67 00   Dover South   Kent, W.R   0   143 25   67 00   Dover South   Kent, W.R   0   143 25   67 00   Dover South   South Red South Red South Red South Red South Red South Red South Red South Red South Red South Red South Red South Red South Red South Red South Red South Red South Red South Red South Red South Red South Red South Red South Red South Red South Red South Red South Red South Red South Red South Red South Red South Red South Red South Red South Red South Red South Red South Red South Red South Red South Red South Red South Red South Red South Red South Red South Red South Red South Red South Red South Red South Red South Red South Red South Red South Red South Red South Red South Red South Red South Red South Red South Red South Red South Red South Red South Red South Red South Red South Red South Red South Red South Red South Red South Red South Red South Red South Red South Red South Red South Red South Red South Red South Red South Red South Red S	Dorland	Lennox & Addington O	128 95	†92 00		6 00
e Dorris         Red Deer.         Alta         16 95         22 01           f Dot.         Yale-Cariboo.         B.C         20 00         2 91           Dorval Station         Jacques Cartier         Q         20 15         21 50         2           Dorval         Jacques Cartier         Q         269 15         125 00         1           Doucettville         Digby.         N.S         69 30         35 00         1           Douglas         York         N.B         50 25         35 00         0           Douglasburg         Laprairie & Napierville, Q         15 00‡         ‡45 00         0           Douglasheld         Northumberland         N.B         6 00         35 00         0           Douglas Harbour.         Sumbury & Queens         N.B         58 62         35 00         0           Douglas Lake         Yale & Cariboo         B.C         58 75         35 00         0           Douglas West         Gaspé         Q         21 00         35 00         0           Dower South         Peterborough, E.R.O         131 25         65 00         0           Dover Centre         Kent, W.R.O         72 50         44 50         0	Dorn Ridge	York	11 00			
f Dot.         Yale-Cariboo.         B.C.         20 00         2 91           Dorval Station         Jacques Cartier         Q         441 53         214 50         2           Dorval         Jacques Cartier         Q         269 15         125 00         1           Doucettville         Digby         N.S         69 30         35 00         0           Douglas         York         N.B         50 25         35 00         0           Douglasburg         Laprairie & Napierville, Q         15 00‡         ‡45 00         0           Douglas Harbour         Sunbury & Queens         N.B         50 02         35 00         0           Douglas Harbour         Sunbury & Queens         N.B         58 62         35 00         0           Douglas Lake         Yale & Cariboo         B.C         58 75         35 00         0           Douglaston         Assa         Sask         65 00         34 50         0           Douglas West         Gaspé         Q         21 00         35 00         0           Dover South         Westnoreland         N.B         28 75         35 00         0           Dover Fouth         Kent, W.R         0         72 50			10 00			
Dorval Station				2 91		
Douglas   Digby   N.S   69 30   35 00	Dorval Station	Jacques Cartier Q	000 48			25 00 13 00
Douglas		Lighy N				
Douglasburg				35 00		
Douglasfield	Douglas	York	50 25			
Douglas Harbour.         Sunbury & Queens. N.B.         58 62         35 00           Douglas Lake.         Yale & Cariboo. B.C.         58 75         35 00           Douglaston         Assa. Sask         65 00         34 50           Douglas West.         Gaspé. Q. 21 00         35 00           Douro.         Peterborough, E.R. O. 131 25         65 00           Dover dale.         Saltcoats. Sask         42 00         35 00           Dover.         Westnoreland. N.B. 28 75         35 00           Dover Centre.         Keut, W.R. O. 72 50         44 50           Dover Hill.         Victoria         N.B. 16 00         35 00           Dover South         Kent, W.R. O. 143 25         67 00           Power West         Halifay         N.S. 33 00         35 00		Northumberland V P				
Douglas Lake			58 62	35 00		
Douglas West         Gaspé         Q         21 00         35 00           Douro         Peterborough, E.R., O         131 25         65 00           Dovedale         Saltcoats         Sas         42 00         35 00           Dover         Westmoreland         N.B         28 75         35 00           Dover Centre         Keut, W.R.         0         72 50         44 50           Dover Hill         Victoria         N.B         16 00         35 00           Dover South         Kent, W.R.         0         143 25         67 00           Dover West         Halifay         N.S         33 00         35 00	Douglas Lake	Yale & Cariboo B.C	58 75			
Douro   Peterborough, E.R.   O   131 25   65 00			0.4			
Dover dale	Douro	Peterborough, E.RC	131 25	65 00		6 00
Dover Centre   Kent, W.R.   O     (2 50   44 50   10   10   10   10   10   10   10	Dovedale	Saltcoats Sask	42 00			
Dover Hall   Victoria   N.B   10 00   65 00	Dover Centre	IKont W R . C	12 00			
Dover South	Dover Hill	Victoria N. E	16 00	35 00		
Hover West Halitax	Dover South	Kent, W.R O	143 25			6 00
Dowd Hill Battleford Sask 28 00 135 67	Dowd Hill	Battleford Sask	28 00			=
Downeyville	Downeyville	Vietoria & Haliburton . O	139 50	57 00		6.00
Dowd Hill.   Battleford   Sask   28 00   r35 67	Downeyville	Kings & Albert N. B	48 25			
c Opened 1-12-08. Opened 1-10-08. c Opened 15-8-08. f Opened 1-3-09. #Including 8 night allowance. *Salary entered in Auditor General's Re-	e Opened 1-12-08. Opened	1-10-08. e Opened 15-8-	(15) f ( )1)6	red in And	itor Genera	d'ing Sto.00 d's Report.

## APPENDIX D-Continued.

Name of Post Office.	Electoral District.	Revenue.	Salary (based on revenue of previous year).	Forward Allow- ance.	Rent Allow- ance.
		\$ cts.	\$ cts.	\$ ets.	\$ cts.
f Duguesclin Duhamel. Dumas Dumbarton Station. Dumblane Dumfries Dumoine. Dunallen Dunany Dunara.	York, S.R. O Peterboro, E.R. O York N.B York N.B Pontiac Q Kent, W.R. O Northumberland N.B Restigouche. N.B Laprairie & Napierville. Q Wellington, N.R. O Humboldt Sask Wellington, N.R. O Wellington, N.R. O Queens P.E.I Saltcoats Sask Guysboro N.S Lanark, S.R. O Victoria N.B Richmond N.S Peterboro, E.R. O Victoria N.B Richmond N.S Peterboro, E.R. O Wacleod Alta Souris M Huron, S.R. O Wright. Q Yale & Cariboo B.C Sunbury & Queens N.B Dauphin M Muskoka O Richmond & Wolfe Q Richmond & Wolfe Q Richmond & Wolfe Q Richmond & Wolfe Q Richmond & Wolfe Q Richmond & Wolfe Q Richmond & Wolfe Q Richmond & Wolfe Q Richmond & Wolfe Q Richmond & Wolfe Q Richmond & Wolfe Q Richmond & Wolfe Q Richmond & Wolfe Q Richmond & Wolfe Q Richmond & Wolfe Q Richmond & Wolfe Q Richmond & Wolfe Q Richmond & Wolfe Q Richmond & Wolfe Q Richmond & Wolfe Q Richmond & Wolfe Q Richmond & Wolfe Q Richmond & Wolfe Q Richmond & Wolfe Q Richmond & Wolfe Q Richmond & Wolfe Q Richmond & Wolfe Q Richmond & Wolfe Q Richmond & Wolfe Q Richmond & Wolfe Q Richmond & Wolfe Q Richmond & Wolfe Q Richmond & Wolfe Q Richmond & Wolfe Q Richmond & Wolfe Q Richmond & Wolfe Q Richmond & Wolfe Q Richmond & Wolfe Q Richmond & Wolfe Q Richmond & Wolfe Q Richmond & Wolfe Q Richmond & Wolfe Q Richmond & Wolfe Q Richmond & Wolfe Q Richmond & Wolfe Q Richmond & Wolfe Q Richmond & Wolfe Q Richmond & Wolfe Q Richmond & Wolfe Q Richmond & Wolfe Q Richmond & Wolfe Q Richmond & Wolfe Q Richmond & Wolfe Q Richmond & Wolfe Q Richmond & Wolfe Q Richmond & Wolfe Q Richmond & Wolfe Q Richmond & Wolfe Q Richmond & Wolfe Q Richmond & Wolfe Q Richmond & Wolfe Q Richmond & Wolfe Q Richmond & Wolfe Q Richmond & Wolfe Q Richmond & Wolfe Q Richmond & Wolfe Q Richmond & Wolfe Q Richmond & Wolfe Q Richmond & Wolfe Q Richmond & Wolfe Q Richmond & Wolfe Q Richmond & Wolfe Q Richmond & Wolfe Q Richmond & Wolfe Q Richmond & Wolfe Q Richmond & Wolfe Q Richmond & Wolfe Q Richmond & Wolfe Q Richmond & Wolfe Q Richmond & Wolfe Q Richmond & Wolfe Q Richmond & Wolfe Q Richmond & Wolfe Q Richmond & Wo	\$ cts.  118 38 13 00	\$ cts. 68 00 29 16 35 00 36 50 35 00 35 00 35 00 35 00 35 00 35 00 35 00 35 00 35 00 35 00 35 00 35 00 35 00 35 00 35 00 35 00 35 00 35 00 35 00 35 00 35 00 35 00 35 00 35 00 35 00 35 00 35 00 35 00 35 00 35 00 35 00 35 00 35 00 35 00 35 00 35 00 35 00 35 00 35 00 35 00 35 00 35 00 35 00 35 00 35 00 35 00 35 00 35 00 35 00 35 00 35 00 35 00 35 00 35 00 35 00	3 00	6 00
Dunboyne. Duncan	Missisquoi         Q           Elgin, E.R.         O           Grey, E.R         O           Lunenburg.         N.S	$ \begin{array}{c} 35 & 00 \\ 38 & 50 \\ 113 & 05 \\ 55 & 10 \end{array} $	34 50 35 00 47 00 35 00		

### APPENDIX D-Continued.

Name of Post Office.	Electoral District.	Revenue.	Salary (based on revenue of previous year).	Forward Allow- ance.	Rent Allow- ance.
		\$ ets.	\$ ets.	\$ cts.	\$ cts.
Ouncan Cove	HalifaxN.S	9 00	35 00		
Ouncan Station	Drum'd & ArthabaskaQ	57 75	49 00		
Ouncrief	Middlesex, N.R	120 00	44 00		
Qundas	KentN.B	15 00 218 40	35 00 97 00		6 00
Oundas	Kings P.E.I Restigouche N.B	15 00	35 00		
Oundee Oundee	SelkirkM	49 02	35 00		
Oundee	RichmondN.S	9 00	35 00		
Oundee Centre	HuntingdonQ	170 50	57 50		6 00 6 00
Oundela	DundasO	110 90	73 00		6 00
Oundonald	Northumberland, E.R.O	121 00 139 50	$\begin{array}{cccc} 62 & 00 \\ 70 & 00 \end{array}$		
Ounedin  Ounedin	Simcoe, N.RO QueensP.E.I	19 00	35 00		
Oungiven	WestmorelandN.B	27 00	35 00		
Ounkeld	Bruce, S.R	25 75	35 00		
Ounkerron	Simcoe, S.R	54 50	35 00		
Dunkin	Brome Q	115 85	†77 00 27 00		6.04
Ounleath	Mackenzie Sask	7 00	35 00 47 00		
Ounlop	Huron, W.RO GloucesterN.B	85 00 26 00	35 00		
Ounlop Ounmaglass		15 25	35 00	3 00	
Ounmore	AntigonisheN.S	13 00	35 00		
Ounmore	Renfrew, N.RO	50 61	35 00		
Ounnet	Nipissing O Algoma, .E.R O Pontiac	48 25	35 00		
Ounn's Valley	Algoma, .E.RO	31 25 94 29	35 00 53 00	1 00	6.0
Ounrayen	Pontiac	172 80	80 00		6 0
Ounrobin Ounsford			109 50	3 00	13 0
Ounstable			‡35 10	6 56	
		19 00	35 00		
Ounstaffnage Ounvegan	Inverness N.S	49 00	++51 00	10 00	
Dunstan Duvernay	LisgarM		35 00 35 00		
Duvernay	Edmonton Alta		35 00		
Duvar Road Duval	PrinceP.E.I HumboldtSask		35 00	2 62	
Dupey's Corner			35 00		
Dupuis	Qu'AppelleSask	36 55	39 50		
Dupnis Corners	HuntingdonQ	39 41	16 16		
Ourell	Kings P.E.1	20 00	35 00	5 00	6.0
Ourham Bridge	York	149 00	74 00 110 00	5 00	13
Ourham Centre		$ \begin{array}{c ccccccccccccccccccccccccccccccccccc$	23 33		
Outch Brook	Victoria Alta   South Cape Breton . N.S		35 00		
Outch Settlement			35 00		
Outhie	New WestminsterB.C	57 50	35 00		
Outhill	Lambton, W.RO	49 00	35 00 106 00		13.0
Owight	Muskoka		65 00		
Owyer Hill	Carleton		35 00		
Oyer Oyer's Bay	Stormont		50 00		
Oynient					
	River, Ont		35 00		
Oynevor	Selkirk		35 00		
Dysart	. SalteoatsSask	249 35	*123 00		10
13					1
LADY	Simcoe, E.R	120 80	74 00		
Eagle Butte			73 00		6 (

a Opened 15-10-08. b Opened 1-8-08. c Late Mountain Side. d Late Nelson. c Late South Bend. † Including \$20 night allowance. † Including \$10 arrears. † Including \$16 night allowance.

# APPENDIX D-Continued.

Name of Post Office.   Electoral District.   Revenue.   Forward Allow ance.   Forward						
Eagle Creek	Name of Post Office.	Electoral District.	Revenue.	(based on revenue of previous	Allow-	Allow-
Eagle Head			\$ cts.	\$ cts.	\$ ets.	\$ cts.
Eagle IABLE   Party Sound   O   19 50   35 00   2 75   6 00	Eagle Creek	SaskSask			10 00	
Eagleton	Eagle Hill	Red Deer Alta	103 75		0.75	
Eagleton	Eagle Lake	Parry Sound O				
Earner S Corners	Eagleton	Souris		43 00		
Eardley	Eamer's Corners	Saltcoats Sask				
Earling	Eardley	Wright				
Earlswood.	Earling	StrathconaAlta				
Earnschiffe	Earlswood	Qu'Appelle Sask		35 00		
Earl Ville	Earnscliffe	Oueens P E 1				
East Advocate   Cumberland   N.S   51 30   30 00						
East Altherst		Cumberland N.S	51 30			
East Baltic.   Kings.   P.E.     25 00   35 00	C East Aldfield	Pontiae				
East Bay, North Side	East Baltic.	Kinos PEI				
East Bay, North Side	East Bay	Dauphin M				
East Bolton	East Bay, North Side	North Cape Breton and				
b East Bernton         Humboldt         Sask         10 00         27 21         e           a East Brighton         Carleton         N.B         21 61         35 00            East Brookvile         Gunberland         N.S         19 50         35 00            d East Burnaby         New Westminster         B.C         244 00         88 00         6 00           East Chebogue         Yarmouth         N.S         36 00         35 00         5 00           East Chezzetcook         Halifax         N.S         75 00         35 00         5 00           East Chilliwack         New Westminister         B.C         51 00         23 33         33           East Clover Bar         Victoria         Alta         115 25         35 00         2 45           East Dudswell         Richmond & Wolfe         Q 20 90         35 00         2 45           East Dunham         Missisquoi         Q 57 85         #45 00           East End         Moosejaw         Sask         119 50         59 00           East Ferry         Digby         N.S         36 50         33 30           East Faserville         Cumberland         N.S         35 50         26 25 </td <td>East Bolton</td> <td>Promo N.S</td> <td>16 70</td> <td></td> <td></td> <td></td>	East Bolton	Promo N.S	16 70			
e East Brenton         Varmouth         N.S         11 00         17 50           a East Brighton         Carleton         N.B         21 61         35 00           East Brookvile         Cumberland         N.S         19 50         35 00           d Eastburg         Edmonton         Alta         20 00         19 92           East Chebogue         Yarmouth         N.S         36 00         35 00         6 00           East Chebogue         Yarmouth         N.S         36 00         35 00         5 00           East Chebogue         Yarmouth         N.S         36 00         35 00         5 00           East Chilliwack         New Westminister         B.C         51 00         35 00         5 00           East Clifton         Compton         Q         102 00         54 00         3 00         6 00           East Clifton         Compton         Q         102 00         54 00         3 00         6 00           East Clifton         Compton         Alta         115 25         35 00         2 45           East Clifton         Compton         Alta         115 25         35 00         2 45           East Classid         Mossia         Role         2 0	b Eastbourne	Humboldt Sask		788 UU 27 21		
Carleton	e East Brenton	YarmouthN.S				
East Burnaby	a East Brighton	CarletonN.B				
Halifax   N.S   75 00   35 00   5 00	d Eastburg	Edmonton Alto				
Halifax   N.S   75 00   35 00   5 00	East Burnaby	New Westminster B.C				
Halifax   N.S   75 00   35 00   5 00	East Chebogue	YarmouthN.S	36 00	35 00		
East Clitton	f East Chilliwack	Now Westwinister P.C.			5 00	
East Uover Bar	East Clifton	ComptonO			3.00	6.00
East Dover	East Clover Bar	Victoria Alta	115 25			
East Dunham.         Missisquoi         Q         57         85         †45         00           East Earltown         Colchester         N.S         68         30         36         50           East End         Moosejaw         Sask         119         50         59         00         6         00           East Ferry         Digby         N.S         10         55         35         00           East Fraserville         Colchester         N.S         33         65         35         00           East Fraserville         Cumberland         N.S         33         50         *35         70           East Galloway         Kent         N.B         12         00         26         25           East Glassville         Eamonton         Alta         h8         00         26         25           East Hall's Harbour Road         Kings         N.S         26         25         35         00           East Hill         Brome         Q         20         0         47         00           East Hungerford         Hastings, E.R         0         15         75         35         00           East Jeddore         H	East Dudewell	HalifaxN.S				
East Earltown         Colchester         N.S. Mosejaw         68 30 So So So So So So So So So So So So So						
East End.         Moosejaw         Sask Long Factor         119 50         59 00         6 00         6 00           East Ferey         Digby         N.S         5 00         23 33         33         33         33         33         30	East Earltown	Colchester N.S				
East Ferry         Digby.         N.S.         10 55         35 00           East Folly Mountain         Colchester.         N.S.         33 65         35 00           East Fraserville.         Cumberland         N.S.         35 50         *35 70           g East Galloway         Kent         N.B.         12 00         26 25           h Eastgate         Edmonton         Alta         h8 00           East Hall's Harbour Road         Kings         N.S.         26 25         35 00           East Hereford         Compton         Q 120 20         56 00         6 00           East Hill         Brome         Q 20 00         147 00         6 00           East Inglisville         Hastings, E.R.         0         15 75         35 00         0           East Jeddore         Halifax         N.S.         67 90         35 00         0           East Kemptville         Yarmouth         N.S.         28 75         35 00         0           East Leicester         Cumberland         N.S.         15 00         35 00         0           East Linden         Cumberland         N.S.         16 20         35 00         0           East Magdala         Megantic         Q<	East End	Moosejaw Sask	119 50	59 00		6 00
East Folly Mountain	East Ferry	HumboldtSask				
$ \begin{array}{c ccccccccccccccccccccccccccccccccccc$	Last Folly Mountain	Colchester. N.S				
h Eastgate.         Edmonton         Alta         h8 00           East Glassville         Carleton         N.B. 28 40         35 00           East Harbour Road.         Kings         N.S. 26 25         35 00           East Hereford         Compton         Q 120 20         56 00         6 00           East Hill         Brome         Q 20 00         47 00         East Hill           East Hungerford         Hastings, E.R.         O 15 75         35 00         East Inglisville         Annapolis         N.S. 20 67         35 00         East Jeddore.         Halifax         N.S. 67 90         35 00         East Kemptville         Yarmouth.         N.S. 28 75         35 00         East Leister East Leicester         Cumberland         N.S. 15 00         35 00         East Leicester East Linden         Cumberland         N.S. 88 50         54 00         3 00         East Linden         Cumberland         N.S. 16 20         35 00         East Magdala         Megantic         Q         20 0         35 00         East Magdala         Megantic         Q         20 0         35 00         East Magdala         Cumberland         N.S. 20 50         35 00         East Magdala         East Magdala         Cumberland         N.S. 20 50         35 00         East Magdala         East Magdala	East Fraserville	CumberlandN.S	33 50			
East Glassville         Carleton         N.B.         28.40         35.00           East Hall's Harbour Road.         Kings         N.S.         26.25         35.00           East Hereford         Compton.         Q.         120.20         56.00         6.00           East Hill.         Brome.         Q.         20.00         ‡47.00         247.00           East Hungerford.         Hastings, E.R.         O.         15.75         35.00         35.00           East Inglisville.         Annapolis.         N.S.         20.67         35.00         35.00           East Jeddore.         Halifax         N.S.         28.75         35.00         35.00           East Kemptville.         Yarmouth.         N.S.         28.75         35.00         35.00           East Leicester         Cumberland         N.S.         88.50         54.00         3.00           East Linden         Cumberland         N.S.         16.20         35.00         30.0           East Magdala.         Megantic         Q.         2.00         35.00         35.00           East Mappleton         Cumberland         N.S.         20.50         35.00         35.00	b East Galloway			26 25		
East Harl's Harbour Road   Kings   N.S   26 25   35 00     East Hereford   Compton   Q   120 20   56 00   6 00     East Hill   Brome   Q   20 00   147 00     East Hungerford   Hastings, E.R.   O   15 75   35 00     East Inglisville   Annapolis   N.S   20 67   35 00     East Jeddore   Halifax   N.S   26 79 0   35 00     East Kemptville   Yarmouth   N.S   28 75   35 00     East Linton   East Linton   Section   Se	East Glassville			35.00		
East Hereford   Compton   Q   120 20 56 00   6 00	East Hall's Harbour Road					
East Hungerford         Hastings, E.R.         O         15 75         35 00           East Inglisville         Annapolis         N.S         20 67         35 00           East Jeddore.         Halifax         N.S         67 90         35 00           East Kemptville         Yarmouth.         N.S         28 75         35 00           Eastlake         Inverness.         N.S         15 00         35 00           East Leicester         Cumberland         N.S         88 50         54 00         3 00           East Linden         Cumberland         N.S         16 20         35 00         35 00           East Magdala         Grey, N.R         O         31 00         35 00         35 00           East Mapleton         Cumberland         N.S         20 50         35 00         35 00		Compton Q				6 00
East Inglisville         Annapolis         N.S         20 67         35 00           East Jeddore.         Halifax         N.S         67 90         35 00           East Kemptville         Yarmouth         N.S         28 75         35 00           Eastlake         Inverness         N.S         15 00         35 00           East Leicester         Cumberland         N.S         88 50         54 00         3 00           East Linden         Cumberland         N.S         16 20         35 00         300           East Magdala         Grey, N.R         0         31 00         35 00         35 00           East Mapleton         Cumberland         N.S         20 50         35 00         35 00           East Mayeavere         Cumberland         N.S         20 50         35 00         35 00	TO A TY CO.	Hastings F.P.				
Halitax   N.S   67 90   35 00	East Inglisville.	Annapolis N.S				
Hast Remptvine	rast deggore	HalifaxN.S	67 90	35 00		
East Leicester         Cumberland         N.S         88 50         54 00         3 00           East Linden         Cumberland         N.S         16 20         35 00         35 00           East Linton         Grey, N.R         O         31 00         35 00         35 00           East Magdala         Megantic         Q         2 00         35 00         35 00           East Mapleton         Cumberland         N.S         20 50         35 00         35 00	Eastlake			35 00		
East Linden   Cumberland   N.S   16 20   35 00   East Linton   Grey, N.R   0   31 00   35 00   East Magdala   Megantic   Q   2 00   35 00   East Mapleton   Cumberland   N.S   20 50   35 00   East Maprage   Cumberland   N.S   20 50   35 00   East Maprage   Cumberland   N.S   20 50   35 00   East Maprage   Cumberland   N.S   20 50   35 00   East Maprage   Cumberland   N.S   20 50   35 00   East Maprage   Cumberland   N.S   20 50   35 00   East Maprage   Cumberland   N.S   20 50   35 00   East Maprage   Cumberland   N.S   20 50   35 00   East Maprage   Cumberland   N.S   20 50   35 00   East Maprage   Cumberland   N.S   20 50   35 00   East Maprage   Cumberland   N.S   20 50   35 00   East Maprage   Cumberland   N.S   20 50   35 00   East Maprage   Cumberland   N.S   20 50   East Maprage   Cumberland   N.S   East Maprage   Cumberland   N.S   East Maprage   Cumberland   N.S   East Maprage   Cumberland   N.S   East Maprage   Cumberland   N.S   East Maprage   Cumberland   N.S   East Maprage   Cumberland   N.S   East Maprage   Cumberland   N.S   East Maprage   Cumberland   N.S   East Maprage   Cumberland   N.S   East Maprage   Cumberland   N.S   East Maprage   Cumberland   Cumberland   Cumberland   Cumberland   Cumberland   Cumberland   Cumberland   Cumberland   Cumberland   Cumberland   Cumberland   Cumberland   Cumberland   Cumberland   Cumberland   Cumberland   Cumberland   Cumberland   Cumberland   Cumberland   Cumberland   Cumberland   Cumberland   Cumberland   Cumberland   Cumberland   Cumberland   Cumberland   Cumberland   Cumberland   Cumberland   Cumberland   Cumberland   Cumberland   Cumberland   Cumberland   Cumberland   Cumberland   Cumberland   Cumberland   Cumberland   Cumberland   Cumberland   Cumberland   Cumber	East Leicester	Cumberland N.S.				
East Linton.       Grey, N.R.       O       31 00       35 00         East Magdala.       Megantic.       Q       2 00       35 00         East Mapleton.       Cumberland.       N.S.       20 50       35 00	East Linden	CumberlandN.S	16 20			
East Mapleton	East Linton.	Grey, N.RO	31 00	35 00		
Hast Mayrange		Cumberland N.S.		0		
		InvernessN.S				

# APPENDIX D-Continued.

Name of Post Office.	Electoral District.	Revenue.	Salary (based on revenue of previous year).	Forward Allow- ance.	Rent Allow- ance.
		\$ ets.	S ets.	\$ cts.	\$ ct
ast Margaretsville	AnnapolisN.S	81 50	35 00		
ast Mines Station	ColchesterN.S	94 75	67 00		
ast Mountain	ColchesterN.S	30 00	35 00		
	ColchesterN.S	24 00	35 00		
ast Newbridge	CarletonN.B	10 50	35 00 35 00		
ast Oro	Cronville	53 85 30 25	35 00		
ast Oxford	Missisanai 0	27 00	†47 00		
ast Pinnacle	Kings P.E.I	30 00	35 00		
ast Port Medway	Shelburne & Queens. N.S	84 00	39 00		
ast River	Lunenburg N.S	69 48	35 00	1	
ast River, St. Mary's	Pictou	76 50	+50 00	4 00	
ast River, Sheet Harbour	HalifaxN.S	125 41	+76 00		6.0
ast Rogerville	Northumberland, N.B	26 25	35 00		
ast Roman Valley		48 00	35 00 35 00		
ast Royaltyast Sable River		11 00 52 40	35 00		
ast Scotch Settlement		16 00	35 00		
ist Side Port L'Hébert		44 50	35 00		
ast Side of Ragged Island	Shelburne & Queens . N.S	55 76	35 00		
ast Sooke,	NanaimoB.C	34 50	35 00		
ast Southampton		99 65	43 00		
astview		40 00	35 00		
astville		123 56	61 00		
ast Wallace		29 00	35 00		
ast Walton		28 50 29 75	35 00 35 00		
ast Watervilleast Wellington		49 75	35 00		
ast Wentworth		133 42	62 00		
ast Williamsburg	Dundas	18 00	35 00		
aton		170 38	75 00		6 0
atonville	Cumberland N.S	51 25	35 00		
bbsfleet	PrinceP.E.I	27 98	35 00		
benezer	Queens P.E.I	26 25	35 00		
benezer	Mackenzie Sask		35 00		
berts	Kent, E.R O	115 48 95 25	46 00		
bordale cho Place	Grey, S.RO	145 00	85 00		
cho Vale		70 70	35 00		
conomy Point		53 00	+48 00		
cum Secum		118 61	67 00		
cum Secum Bridge	HalifaxN.S	145 95	96 00		9 ?
Edam		33 87	32 08		
dberg		168 05	82 00		
ddystonedenden	Northumberland, W.K.O	$71 95 \\ 201 52$	36 00 †118 30		
den Grove	Bruce S R		+101 00		6 (
Edenbridge		27 00	11 66		
den Lake		28 35	+47 00		
denland		15 30	35 00		
den Mills	Wellington, S.RO	223 61			
den Valley	Mackenzie Sask	30 00	35 00		
densville		76 35	40 00		
denwold	KeginaSask	15 00	35 00		
dgar Mills	Essay S R	202 70 42 25	97 00 35 00		
doe Hill	Grev. S.R	50 52	35 00		
dge Hill	Qu'AppelleSask	54 50	35 00		
0	P				

# APPENDIX D-Continued.

Name of Post Office.	Electoral District.	Revenue.	Salary (based on revenue of previous year).	Forward Allow- ance.	Rent Allow- ance.
		\$ cts.	\$ cts.	\$ cts.	\$ cts
b Edgerton Station	StrathconaAlta	59 44	33 65		
Edgett's Landing	Kings & Albert N.B	172 50	56 00		6 00
Edgewood c Ednaburg	Kootenay B.C	79 52	39 00		
d Ednaville	BattlefordSask StrathconaAlta	$\begin{array}{c} 14 \ 33 \\ 20 \ 00 \end{array}$	32 0S 29 16		• • • • • • • • •
i Edina	ArgenteuilQ	13 00	24 45		
Edison	EdmontonAlta	161 00	47 00	17 26	
Edmondville	Lotbinière Q	58 00	35 00		
EdmoreEdville	Humboldt Sask	12 50	35 00		
Edward	Northumberland, E.RO VictoriaAlta	80 00 30 25	36 00 35 00		
Edwards	Russell O	122 78	60 00		6 00
e Edwards Point	SelkirkM	29 33	23 23		0 00
Edwardsville	South Cape Breton . N.S	14 50	35 00		
Edwell	Red DeerAlta	76 02	35 00		
Edwin Edy's Mills	Portage la PrairieM Lambton, W.RO	$82 00 \\ 131 82$	$\begin{array}{c c} 47 & 00 \\ 62 & 00 \end{array}$	3 00	6 00
Eel Brook	Yarmouth N.S	140 30	*88 50	3 00	6 00
Eel Cove	North Cape Breton and				0 00
Fol Cools	Victoria N.S	34 00	35 00		
Eel CreekEel River Bridge	CumberlandN.S NorthumberlandN.B	30 00	35 00		
Eel River Lake.	YorkN.B	$\begin{array}{c} 40 & 75 \\ 42 & 25 \end{array}$	$\begin{vmatrix} 35 & 00 \\ 35 & 00 \end{vmatrix}$		
Effingham	Welland O	96 00	+55 00		
Egan Creek	Hastings, E.R	37 25	35 00		
Egbert	Simcoe, S.RO	112 00	68 00		6 00
Egg Island.	Wellington, N.RO Chicoutimi & Saguenay.Q	94 75 19 52	39 00 ‡45 00		
Egg Lake	EdmontonAlta	11 00	35 00		
Egmondville	Huron, S.R	425 25	188 00		
Egmont Bay	Prince P.E.I	22 00	35 00		
f Egremont	EdmontonAlta	19 50			
g Eigenheim	Shefford	39 00 17 30			
Eight Island Lake	GuysboroughN.S	28 00	35 00		
Ekfrid	Middlesex, W.R O	206 95	84 00		
Elba Elbow River	Dufferin O	17 00			
Elcho	CalgaryAlta LincolnO	$ \begin{array}{cccccccccccccccccccccccccccccccccccc$	35 00		
Elder	Dufferin	21 50			
Elder's Mills	York, C.RO	64 00			
Eldon Station.	Victoria & HaliburtonO	113 72	52 00		3 00
Electric Elford	Kent, W.R	45 75	00 00		
Elfrida	Essex, S.RO WentworthO	37 92 49 00	0.00	1	
j Elfros	HumboldtSask	ji 00			
Elgin	PictouN.S	18 50	35 00		
Elgin	New WestminsterB.C	66 85			
Elginburg Elginfield	Frontenac. O Middlesex, E.R. O	$ \begin{array}{c cccc} 129 & 77 \\ 52 & 25 \end{array} $			3 00
"*Elgin House	MuskokaO	200 00			13 00
Elgin Mills	York, C.R	189 00			6 00
Elgin Road	L'IsletQ	51 50	35 00		
	York, S.RO MacleodAlta	54 25		11 09	
Elizabethville	Durham	$\begin{vmatrix} 130 & 43 \\ 224 & 31 \end{vmatrix}$	$\begin{bmatrix} 60 & 00 \\ 102 & 00 \end{bmatrix}$	11 83	6 00 9 50
7.0		227 01 )	102 00		3 30

b Opened 15-4-08. c Opened 1-5-08. d Opened 1-6-08. e Opened 1-8-08. i Closed 12-12-08. f Opened 1-5-08. g Opened 27-4-08. j Credit for a new office not yet opened. * Including \$15.50 night allowance. † Including \$12 night allowance. † Including \$10 night allowance. ** Summer offices.

#### APPENDIX D-Continued.

Name of Post Office.	Electoral District.	Revenue.	Salary (based on revenue of previous year).	Forward Allow- ance.	Rent Allow- ance.
		\$ cts.	\$ ets.	\$ cts.	\$ ets.
Elizabeth Bay	Algoma, E.R O	15 00	35 00		
Elkmouth	KootenayB.C	120 00	119 00		12 50
Elkton	Red Deer Alta	78 40	35 00	1 75	
a Elk Creek	New Westminster B.C	105 75 15 90	23 33 35 00		
Elk Prairie Elkwater.	KootenayB.C Medicine HatAlta	185 30	89 00		6 00
Ellaton	Norfolk	46 00	35 00		
Fllengowan	Bruce, S.R	18 25	35 00		
Ellen's Town	Northumberland N.B	29 00	35 00		
Ellerslie		88 49	39 00	14 00	
Ellesmere	York, C.R	102 00	64 00		6 00
Elliott		39 00	35 00		
Elliott's Corners		42 75	35 00		
Elliott's Mills		44 20 16 50	35 00 35 00		
**Ellis Bay		25 00	35 00	±±10 00	
Ellisboro'		234 30	113 50		
Ellis River	Prince P. E. 1	16 80	35 (0)		
Ellisville	Leeds	195 00	41 00		
Ellwood	Russell O	56 00	35 00		
Elm		27 60	35 00		0.50
Elma	Dundas	166 89	70 00 51 00		6 00
Elmbank Elm Brook	Prince Edward O	107 65 51 35	35 00		
Elmeroft	CharlotteN.B	17 50	35 00		
Elmfield	PietouN.S	25 00	35 00		
<i>b</i> Elm Grove	ProvencherM	15 11	10 46		
Elmgrove	Simcoe, S.RO Grey, N.RO	66 00	35 00		
Elmhedge	Grey. N.R	16 00	35 00		
c Elm Hill	Sunbury and Queens. N. B	18 50	17 50		
Elmhurst	Kings & Albert N.B' Kings P E.I	$\begin{array}{cccccccccccccccccccccccccccccccccccc$	35 00 35 00		
Elmira	AssaSask	106 20	43 00		
Elmsdale	Prince P.E.I	199 20	±135 00		
Elmside	Pontiac Q	139 26	84 00		6.00
Elm Springs	MoosejawSask	67 60	35 00		
Elmstead	Essex, N.R	172 10	+64 66		6 00
Elmsvale	HalifaxN.S	121 88	52 00		6 00
d Elmview	Northumberland O	45 66 133 80	29 16 51 00		
Elmsville Elm Tree	CharlotteN.B FrontenacO	77 75	35 00		0 00
Elm Valley	BrandonM	7 15	35 00		
i Elm Valley	Kings & Albert N.B		8 75	1	
Elmwood		19.75	35 00		
Elmwood	QueensP.E.I	7 50	35 00		
e Elnora	Red Deer Alta	17 00	20 41		
Eloida		233 75	41 00		
g Elsie	Price N R	12 50 135 20	29 16 58 00		6 00
Elsinore		26 25	35 00		
h Elsevir	Hastings, E.RO	44 50	32 08		
Emard	Beauharnois Q	3 00	35 00		
Emberson	Muskoka	11 00	35 00		
Emerald	Lennox & Addington. O	148 25	73 00		
Emerald	InvernessN.S	6 00	35 00	101.00	
Emerald	QueensP.E.I	135 95 24 00	84 00 35 00	104 00	6 00
Emerson.	KentN.B	24 00	99 00		. (11

a Opened 1-8-08. b Opened 14-12-08. c Opened 1-10-08. d Opened 1-6-08. c Opened 19-08. g Closed 14-3-08; re-opened 1-5-08. h Opened 1-5-08. i Closed 1-7-08. ** Summer officer.  $\ddagger$  Including \$20 night allowance. + Including \$11.66 night allowance. + For summer 1908.

### APPENDIX D-Continued.

Name of Post Office.	Electoral District.	Revenue.	Salary (based on revenue of previous year).	Forward Allow- ance.	Rent Allow- ance.
		\$ cts.	\$ ets.	\$ cts.	\$ cts.
Emery	York, S.R	84 25	40 00		·
Emileville	Bagot Q	100 05	50 00		3 00
Emmaville	Battleford Sask Renfrew, S.R O	$\begin{array}{c ccccccccccccccccccccccccccccccccccc$	35 00 35 00		
Empey.	Hastings, E.RO	45 00	35 00		
a Empey Hill	Lennox & Addington. Ont	14 00	14 58		
Empire	HaldimandO	35 87	35 00		
b Emsburg Emyvale	Red DeerAlta	60 00 56 00	20 41 35 00		
e Ena.	Queens P.E.I Calgary Alta	35 87	27 70	4 84	
Enfield	DurhamO	282 70	100 00	3 01	6 00
English Corner	HalifaxN.S	79 75	++51 00		
f English Cove	Yale & CaribooB.C	23 00	2 91		
d Enid Englefeld	HumboldtSask	$12 00 \\ 191 70$	5 83 66 00		
Enmore	Humboldt Sask Prince P.E.I	49 65	†45 00		6 60
Ennis	Simcoe, S.RO	17 00	35 00		
Ennishore	VietoriaN.B	5 00	35 00		
Enniskillen Station	Sunbury & QueensN.B	69 33	75 00	10 00	6 00
Ennismore	Peterborough, W.RO Wellington, S.R	$\begin{array}{cccccccccccccccccccccccccccccccccccc$	104 00 36 00	14 00	13 00
Enon	South Cape Breton. N.S.	19 75	35 00		
* Entrelac	Terrebonne Que	57 05	†30 00		
Entry Island	GaspéQ	12 00	35 00		
Epping	Grey, E.R.	65 00	35 00	24 00	
Epsom	Ontario, S. R O Wellington, S.R O	$69 65 \\ 137 50$	35 50 59 00		6 00
Erb	Kings & AlbertN.B	6 00	35 00		
Erbsville	Waterloo, N.RO	24 00	35 00		
Eric	FrontenaeO	44 00	35 00		
h Erickson	Marquette M	81 59	†††44 90		
Erie	KootenayB.C HaldimandO	$ \begin{array}{r} 183 & 65 \\ 62 & 10 \end{array} $	35 00 35 00		
Erieau.	Kent, W.R.	204 20	56 00		6 00
Erie View	NorfolkO	210 97	91 00	27 00	6 00
Erinsville	Lennox & AddingtonO	125 65	73 00	5 00	6 00
Erinville	GuysboroN.S	36 00	35 00		
Erle	Macdonald	$\begin{array}{cccccccccccccccccccccccccccccccccccc$	$35 00 \\ 35 00$		
Ernestown Station	Lennox & AddingtonO	_72 78	42 00	24 00	
Ernfold	MoosejawSask	97 10	j 35 76		
Errington.	Comox, AtlinB.C	49 72	35 00		
Erwoodg Eskbank	Prince Albert Sask Moosejaw Sask	153 20 70 75	‡113 00 43 00	16 00	6 00
Escott	Brockville	190 15	90 00	10 00	6 00
Escott Centre	Brockville O	34 06	35 00		
Escuminae	Bonaventure Q	141 15	70 00	5 00	6 00
Escuminac Flats	NorthumberlandN.B	33 27	35 00		
Escuminac Flats. Esdraelon.	Bonaventure	59 97 35 00	35 00 35 00		
Eskasoni	North Cape Breton & Vic-	55 00	55 110		
	toriaN.S	32 00	35 00		
Eskdale	Brnce, R. N	19 00	35 00		
Esmonde	Renfrew, S.R O	31 25 40 cc	35 00		
e Espanola Station	Algoma, E.KOnt	40 66	11 66		

# APPENDIX D-Continued.

Name of Post Office.	Electoral District.	Revenue.	Salary (based on revenue of previous year).	Forward Allow- ance.	Rent Allow- ance.
		\$ cts.	\$ cts.	\$ cts.	S ets.
Esquesing	HaltonO	203 44	112 00	 	13 (0
Essex	Inverness N.S	15 00	35 00		
Essonville	Victoria & Haliburton.O' Humboldt Sask	$\begin{array}{c} 46 & 90 \\ 5 & 00 \end{array}$	†45 00 23 33		
Estinere	North Cape Breton & Vic-	0 00	20 00		
T. 1 G	toriaN.S	81 00	43 00		
Etang de Caps Ethelton	GaspéQ Prince AlbertSask	8 75 301 47	35 00 88 00		6.00
g Etna	KingsN.S	4 00	17 50	,	1, 20
Etobicoke	York, C.R	68 25	35 00		
EttrickEttyville	Middlesex, E.RO RussellO	6 00 29 75	35 00 35 00		
a Etwell	MuskokaO		15 40		
Eustis	Sherbrooke	244 40	128 00		
Evandale Evans	Kings & AlbertN.B Sunbury & QueensN.B	53 00 35 00	35 00 35 00		
e Evangeline	WestmorelandN.B	6 00	2 91		
Evanston	RichmondN.S	21 00	35 00		
Evansville Evelyn	Algoma, E.R O Middlesex, E.R O	$\begin{array}{r} 35 & 00 \\ 106 & 75 \end{array}$	35 00 51 00		6 00
Everett	Victoria, N.B	95 10	42 00		
Eversley	York, N.R	106 00	40 00		
Ewan	Brandon Man	31 25 147 83	35 00 38 00		
Ewelme	Maclead Alta	20 25	35 00		
Ewing	Red DeerAlta	53 55	47 50		3 (10)
$egin{array}{lll} \mathbf{Ewings} & \mathbf{Landing} & \dots & \dots & \dots \\ \mathbf{Excelsior.} & \dots & \dots & \dots & \dots \end{array}$		133 65 26 00	49 00 35 00		
Excelsior	Algoma, E. R O	64 00	35 00		
Exmoor	NorthumberlandN.B		35 00		6 00
Extensionb Eyremore	Nanaimo B.C Medicine Hat Alta	200 75 40 61	$74 00 \\ 10 36$		
•		10 01	2000	-	
F _{ABRE}	Ponting	164 90	58 00		6 00
Factory Dale	PontiaeQ KingsN.Š Victoria & Haliburton.O	7 00	35 00		
Fairbairn Fairbank	Victoria & Haliburton.O	22 00	35 00		
rairdank Fairfax	York, S.R	$ \begin{array}{c ccccccccccccccccccccccccccccccccccc$	$\begin{array}{cccccccccccccccccccccccccccccccccccc$		6 00
Fairfield	KingsP.E.I	23 65	35 00		
Fairfield	St. JohnN.B		35 00		
Fairfield East	BrockvilleO BrantO		35 00 57 00		6 00
Fairford	DauphinM	49 50	35 00		
Fair Ground	NorfolkO		66 00		6 00
Fairhall	Charlotte, X B	35 00 98 45	35 00 56 50	8 00	6 00
Fairholme	Parry Sound O	43 00	35 00	3 00	
Fairland	HumboldSask	138 00 40 00	35 00 35 00		
Fairley	Ou'Appelle Sask	98 50	57 00	12 00	6 00
Fairmont. Fairmont Springs	AntigonisheN.S	14 55	35 00		
Fairmont Springs	Kootenay B.C	26 25 53 90	35 00 35 00		
rairmount	Grey, E.K	55 50	14 58		
e Fairmuir Fair Play	Essex, N.R	26 50	35 00		
Fair Valley	Simcoe, E.R	17.50	35 00		

a Opened 23-10-08. b Opened 15-12-08. c Opened 1-11-08. i Closed 1-12-08. c Opened 1-3-09. f Late Haanel. g Closed 7-9-08. + Lucluding \$10 night allowance.  $24-\mathrm{D4}$ 

## APPENDIX D-Continued.

Name of Post Office.	Electoral District.	Revenue.	Salary (based on revenue of previous year).	Forward Allow- ance.	Rent Allow- ance.
		\$ ets.	\$ cts.	\$ ets.	\$ ets.
<i>d</i> Fair Vale	Kings & AlbertN.B	268 00	26 25		
Fairview	Perth, S. R O	$\begin{array}{c} 41 & 00 \\ 9 & 25 \end{array}$	35 00		
Fairview	$egin{array}{lll} Westmoreland. & N.B \\ Queens. & P.E.I \\ \end{array}$	$\frac{3}{21} \frac{25}{25}$	35 00 35 00		
Fairview Station	HalifaxN.S		±		
Fairville	Regina Sask	53 76	35 00		
Fairy Hill	Regina Sask	44 50	35 00		
Falconbridge	Middlesex, W.RO MuskokaO	617 00	$\begin{array}{c} 35 & 00 \\ 153 & 00 \end{array}$	135 00	19 00
Falkenburg Station	Middlesex, N.R O	$^{617}_{12} ^{98}_{50}$	53 00	155 00	
Falkland	Brantford O	88 20	38 00		
Falkland	Halifax N.S	18 25	35 00		
Falkland Ridge	Yale & Cariboo B.C	60 10	35 00 58 00		6 00
Fallbrook	Annapolis N.S Lanark, S.R O	$^{84}_{157} \stackrel{40}{40}$	78 50		6 00
Fallowfield	Carleton	$1_{49}^{57}_{25}$	88 00		6 00
Fallowmead	[Qu'Appelle Sask]	9 00	35 00		
Falmouth	HantsN.S	$^{1}29 40$	54 00		
Falun	StratheonaAlta KingsP.E.I	77 00	$\begin{array}{cccccccccccccccccccccccccccccccccccc$		
Fanshawe	Middlesex, E.R O	$\frac{12}{43} \frac{00}{75}$	35 00		
Faraday	Hastings, W.RO	32 00	35 00		
Farewell	Wellington, N.RO	77 80	42 00		
Fargo	Kent, W.RO GrenvilleO	62 49	$\frac{35}{35} \frac{00}{00}$		
Farmerston	Carleton N.B	$\frac{43}{35} \frac{00}{00}$	35 00		
Farmington	KingsP.E.I	22 00	35 00		
Farmington	CumberlandN.S	12 00	35 00		
c Farm Point.	Wright Q	15 00	4 95		
Farnam's Corners Farndon	MissisquoiQ MissisquoiQ	69 30	$^{++45}_{35}$ 00		
Farnham Centre	Brome	51 98   94 50	54 50		6 00
Fartown	BattlefordSask	35 83	35 00		
Fassifern	Glengarry O	88 50	35 50		
Fauvel Fauxbourg	BonaventureQ LunenburgN.S	61 45	$\begin{array}{cccccccccccccccccccccccccccccccccccc$		
Fawcett Hill	Westmoreland N.B	$\begin{array}{ccc} 6 & 00 \\ 26 & 07 \end{array}$	35 00		
Fawkham	Ontario, N.R	40 50	35 00		
a Fedorah	Edmonton Alta	35 75	26 25		
Feener's Corner	Lunenburg N.S	21 00	35 00		
Felton	Lennox & AddingtonO Russell	$\begin{array}{c c} 37 & 17 \\ 67 & 50 \end{array}$	35 00 35 00		
Feltz, South	LunenburgN.S	35 00	35 00		
Fenaghvale	PrescottO	30 20	35 00		
Fenella	Northumberland, W.R.O	191 25	†103 00		
FentonFennell's	Prince AlbertSask Simcoe, S.RO	$\begin{array}{c c} 72 & 50 \\ 83 & 00 \end{array}$	38 00 36 00		
Fenwick	Kings & Albert N.B	25 50	35 00		
Fenwick	Cumberland,N.S	37 00	35 00		
b Fenwood	SaltcoatsSask	222 19	23 33		
Fer à Cheval Ferguslea	Champlain Q Renfrew, S.R O	86 00   29 55	19 51 35 00		
Ferguson	Middlesex, E.R O	$\frac{29}{106} \frac{55}{00}$	47 00		
Ferguson's Falls	Lanark, S.R.,	12 00	35 00		
Ferguson's Lake	RichmondN.S	33 50	35 00		
	GloucesterN.B Simcoe, N.RO	49 65	47 00		
L'OIS GOULVAIC	isinicoe, IV.IV	102 50 ]	45 00 (		

a Opened 1–7–08.  $\,b$  Opened 1–8–08. see Appendix C under Halifax sub offices, allowance.

 $[\]begin{array}{ll} e \; \text{Opened 9-2-09.} & d \; \text{Opened 1-7-08.} \\ \dagger \dagger \; \text{Including $10 night allowance.} \end{array}$ 

[‡] For revenue, &c., † Including \$12 night

### APPENDIX D-Continued.

Sects   Sects   Sects   Sects   Sects   Sects   Sects   Sects   Sects   Sects   Sects   Sects   Sects   Sects   Sects   Sects   Sects   Sects   Sects   Sects   Sects   Sects   Sects   Sects   Sects   Sects   Sects   Sects   Sects   Sects   Sects   Sects   Sects   Sects   Sects   Sects   Sects   Sects   Sects   Sects   Sects   Sects   Sects   Sects   Sects   Sects   Sects   Sects   Sects   Sects   Sects   Sects   Sects   Sects   Sects   Sects   Sects   Sects   Sects   Sects   Sects   Sects   Sects   Sects   Sects   Sects   Sects   Sects   Sects   Sects   Sects   Sects   Sects   Sects   Sects   Sects   Sects   Sects   Sects   Sects   Sects   Sects   Sects   Sects   Sects   Sects   Sects   Sects   Sects   Sects   Sects   Sects   Sects   Sects   Sects   Sects   Sects   Sects   Sects   Sects   Sects   Sects   Sects   Sects   Sects   Sects   Sects   Sects   Sects   Sects   Sects   Sects   Sects   Sects   Sects   Sects   Sects   Sects   Sects   Sects   Sects   Sects   Sects   Sects   Sects   Sects   Sects   Sects   Sects   Sects   Sects   Sects   Sects   Sects   Sects   Sects   Sects   Sects   Sects   Sects   Sects   Sects   Sects   Sects   Sects   Sects   Sects   Sects   Sects   Sects   Sects   Sects   Sects   Sects   Sects   Sects   Sects   Sects   Sects   Sects   Sects   Sects   Sects   Sects   Sects   Sects   Sects   Sects   Sects   Sects   Sects   Sects   Sects   Sects   Sects   Sects   Sects   Sects   Sects   Sects   Sects   Sects   Sects   Sects   Sects   Sects   Sects   Sects   Sects   Sects   Sects   Sects   Sects   Sects   Sects   Sects   Sects   Sects   Sects   Sects   Sects   Sects   Sects   Sects   Sects   Sects   Sects   Sects   Sects   Sects   Sects   Sects   Sects   Sects   Sects   Sects   Sects   Sects   Sects   Sects   Sects   Sects   Sects   Sects   Sects   Sects   Sects   Sects   Sects   Sects   Sects   Sects   Sects   Sects   Sects   Sects   Sects   Sects   Sects   Sects   Sects   Sects   Sects   Sects   Sects   Sects   Sects   Sects   Sects   Sects   Sects   Sects   Sects   Sects   Sects   Sect	
Ferme Neuve	Rent llow- nce.
Fermov.         Frontenac         G         68 08         35 00           Ferndale         Kings & Albert         N.B         6 00         35 00           *Ferndale         Muskoka.         0         63 00         23 00           *Ferndele House         Muskoka.         0         63 00         23 00           Fernetville         Berthier         Q         65 75         40 00           Fern Glen.         Parry Sound         0         41 00         35 00           Fern Glen.         Parry Sound         0         153 75         53 00           Fernlee         Algoma, E.R.         0         89 26         45 00           Fernlegh         Frontenac.         0         39 00         35 00           Fern Ridge         New Westminster B.C         45 00         26 25           Fern Ridge         New Westminster B.C         45 00         26 25           Fern Ridge         New Westminster B.C         45 00         26 25           Fern Ridge         New Westminster B.C         45 00         26 25           Fern Ridge         New Westminster B.C         45 00         26 25           Fern Wood         Prince Edward P.E.I         25 75         35 00 <tr< th=""><th>ets.</th></tr<>	ets.
Fermoy.         Frontenac         G         68 08         35 00           Ferndale         Kings & Albert         N.B         6 00         35 00           *Ferndale         Muskoka.         0         63 00         23 00           Fernetville         Berthier         Q         65 75         40 00           Fernetville         Berthier         Q         65 75         40 00           Fernetville         Middlesex, N.R.         0         153 75         53 00           Fernlee         Algoma, E.R.         0         89 26         45 00           Fernlee         Algoma, E.R.         0         89 26         45 00           Fernlegh         Frontenac         0         39 00         35 00           Fernlegh         Frontenac         0         39 00         35 00           Fernlegh         Frontenac         0         39 00         35 00           Fernlegh         Frontenac         0         39 00         35 00           Fernlegh         Frontenac         0         39 00         35 00           Fernlegh         Frontenac         0         30 0         35 00           Fernkldge         New Westminster         B.C         45	6 00
Ferndale House Muskoka 0 63 00 23 00 Fernetville Berthier Q 65 75 40 00 Fernetville Berthier Q 65 75 40 00 Fern Glen Parry Sound 0 41 00 35 00 Fernhill Middlesex, N.R. 0 153 75 53 00 Fernlee Algoma, E.R. 0 89 26 45 00 Fernlegh Frontenac 0 39 00 35 00 Fernlegh Frontenac 0 39 00 35 00 Fernstidge New Westminster B.C 45 00 26 25 Fernsoda Prince Edward P.E.I 25 75 35 00 Fernsoda Prince Redward P.E.I 25 75 35 00 Fernsona Nipissing 0 103 50 42 00 Ferris Sunbury & Queens N.B. 21 00 35 00 Ferry Banding North Cape Breton & Victoria N.S. 92 97 35 00 4 00 Ferry Point Red Deer Alta 156 07 75 00 Ferry Road Northumberland N.B. 20 00 17 50 Ferry Wille Carleton N.B. 1 00 35 00 Ferriville Carleton N.B. 1 00 35 00 Fertile Valley Sask Sask 198 70 64 00 5 00 Fetherston Parry Sound 0 36 00 35 00 Field Nipissing 0 85 75 37 00 Field Nipissing 0 85 75 37 00 Fielding Carleton N.B. 26 00 35 00 Field Nipissing 0 85 75 37 00 Fielding Carleton N.B. 26 00 35 00 Fielding Carleton N.B. 26 00 35 00 Field Nipissing 0 85 75 37 00 Fielding Carleton N.B. 26 00 35 00 Fielding Carleton N.B. 26 00 35 00 Field Nipissing 0 85 75 37 00 Fielding Carleton N.B. 26 00 35 00 Fielding Carleton N.B. 26 00 35 00 Fielding Carleton N.B. 26 00 35 00 Fielding Carleton N.B. 26 00 35 00 Fielding Carleton N.B. 26 00 35 00 Fielding Sask Sask 311 05 109 00 16 00 Fifteen Mile Stream Halifax N.S. Sask 311 05 109 00 16 00 Fifteen Mile Stream Regina Sask 212 27 32 08 Findlater Regina Sask 212 27 32 08 Findlater Regina Sask 212 27 32 08 Findlater Regina N.S. Sask 312 05 00 Finger Board Victoria & Haliburton 0 44 00 35 00 Findayson Victoria & North Cape Breton & Victoria & North Cape Breton & Victoria & North Cape Breton & Victoria & North Cape Breton & Victoria & North Cape Breton & Victoria & North Cape Breton & Victoria & North Cape Breton & Victoria & North Cape Breton & Victoria & North Cape Breton & Victoria & North Cape Breton & Victoria & North Cape Breton & Victoria & North Cape Breton & Victoria & North Cape Breton & Victoria & North Cape Breton & Victoria & North Ca	
Ferndale House	
Fernetville.         Berthier.         Q         65 75         40 00           Fern Glen.         Parry Sound.         0         41 00         35 00           Fernle.         Middlesex, N.R.         0         153 75         53 00           Fernlee.         Algoma, E.R.         0         89 26         45 00           Fernleigh         Frontenac.         0         39 00         35 00           Fern Ridge         New Westminster.         B.C         45 00         26 25           Fernwood.         Prince Edward.         P.E.I         25 75         35 00           Fernwood.         Prince Edward.         P.E.I         25 75         35 00           Fernwood.         Prince Edward.         P.E.I         25 75         35 00           Fernwood.         Prince Edward.         P.E.I         20 75         35 00         42 00           Ferris.         Sunbury & Queens.         N.B.         21 00         35 00         40 00           Ferry Landing         Voictoria.         N.S.         92 97         35 00         4 00           Ferry Landing         Voictoria.         N.S.         92 97         35 00         4 00           Ferry Landing         Voictoria.	
Fern Glen.         Parry Sound         G         41 00         35 00           Fernhill         Middlesex, N.R.         O         153 75         53 00           Fernlee         Algoma, E.R.         O         89 26         45 00           Fernleigh         Frontenac.         O         39 00         35 00           a Fern Ridge         New Westminster.         B.C         45 00         26 25           Fernwood.         Prince Edward.         P.E.J.         25 75         35 00           Fernwood.         Prince Edward.         P.E.J.         25 75         35 00           Fernia.         Nipissing.         O         103 50         42 00           Ferris.         Sunbury & Queens.         N.B.         21 00         35 60           Ferryshark.         Red Deer.         Alta.         113 68         52 00         2 50           Ferry Landing         North Cape Breton.         Victoria.         N.S.         92 97         35 00         4 00           Ferry Landing         North Cape Breton.         Victoria.         N.S.         92 97         35 00         4 00           Ferry Landing         North Cape Breton.         Victoria.         N.S.         92 97         35 00	
$ \begin{array}{c ccccccccccccccccccccccccccccccccccc$	
$ \begin{array}{c ccccccccccccccccccccccccccccccccccc$	6 00
$ \begin{array}{c ccccccccccccccccccccccccccccccccccc$	
a Fern Ridge         New Westminster         B.C         45 00         26 25         Fernwood         Prince Edward         P.E.I         25 75         35 00         Prince Edward         P.E.I         25 75         35 00         Pernica         Nipissing         0         103 50         42 00         42 00         Pernica         Nipissing         0         103 50         42 00         42 00         Perry Contication         N.B         21 00         35 00         42 00         Perry Point         Red Deer         Alta         113 68         52 00         2 50         Perry Point         Red Deer         Alta         156 07         75 00         4 00         Perry Point         Red Deer         Alta         156 07         75 00         50         Perry Point         Red Deer         Alta         156 07         75 00         50         50         50         50         50         50         50         50         50         50         50         50         50         50         50         50         50         50         50         50         50         50         50         50         50         50         50         50         50         50         50         50         50         50         50	
Fernwood.         Prince Edward         P.E.I         25 75         35 00           Feronia.         Nipissing         0 103 50         42 00           Ferris.         Sunbury & Queens         N.B         21 00         35 60           Ferrybank.         Red Deer         Alta         113 68         52 00         2 50           Ferry Lauding         North Cape Breton & Victoria         N.S         92 97         35 00         4 00           Ferry Point         Red Deer         Alta         156 07         75 00         5 00           b Ferry Road         Northumberland         N.B         20 00         17 50         5 0           Ferryville         Carleton         N.B         1 00         35 00         5 00           Fertile Valley         Sask         Sask         18 70         64 00         5 00           Fetherston         Parry Sound         0         36 00         35 00           Field         Nipissing         0         85 75         37 00           Fielding         Carleton         N.B         26 00         35 00           Fieldholme         Medicine Hat         Alta         41 20         35 00           Fieldwille         Wright	
Ferris.         Sunbury & Queens         N.B.         21 00         35 60           Ferry bank.         Red Deer         Alta         113 68         52 00         2 50           Ferry Landing         North Cape         Breton & Victoria         N.S.         92 97         35 00         4 00           Ferry Point         Red Deer         Alta         156 07         75 00         b           Ferry Road         Northumberland         N.B.         20 00         17 50         b           Ferryville         Carleton         N.B.         1 00         35 00         c           Ferrible Valley.         Sask         Sask         198 70         64 00         5 00           Fetherston         Parry Sound         0         36 00         35 00         c           Feldd         Nipissing         0         85 75         37 00         c           Fielding         Carleton         N.B.         26 00         35 00         c           Fieldholme         Medicine Hat         Alta         41 20         35 00         c           Fieldwille         Wright         Q         32 00         35 00         c           Fife         Yale & Cariboo         B.C.	
Ferry bank.         Red Deer         Alta Victoria         113 68         52 00         2 50           Ferry Landing         North Cape Breton & Victoria         N.S         92 97         35 00         4 00           Ferry Point         Red Deer         Alta         156 07         75 00         50           b Ferry Road         Northumberland         N.B         20 00         17 50         50           Ferryville         Carleton         N.B         1 00         35 00         50           Fertile Valley         Sask         Sask         198 70         64 00         5 00           Fertile Valley         Sask         Sask         198 70         64 00         5 00           Fertile Valley         Sask         Sask         198 70         64 00         5 00           Fetherston         Parry Sound         0         36 00         35 00           Field         Nissing         0         85 75         37 00           Field         N.B         26 00         35 00           Fieldholme         Medicine Hat         Alta         41 20         35 00           Fife         Yale & Cariboo         B.C         116 25         35 00           Fife	
$ \begin{array}{c ccccccccccccccccccccccccccccccccccc$	
$ \begin{array}{c ccccccccccccccccccccccccccccccccccc$	3 00
$ \begin{array}{c ccccccccccccccccccccccccccccccccccc$	
b Ferry Road         Northumberland         N.B.         20 00         17 50           Ferryville         Carleton         N.B.         1 00         35 00           Fertile Valley         Sask         Sask         198 70         64 00         5 00           Fetherston         Parry Sound         0         36 00         35 00         5 00           Field         Nipissing         0         85 75         37 00         6 00         35 00         6 00         35 00         6 00         35 00         6 00         35 00         6 00         35 00         6 00         35 00         6 00         35 00         6 00         35 00         6 00         35 00         6 00         35 00         6 00         35 00         6 00         35 00         6 00         35 00         6 00         35 00         6 00         6 00         6 00         6 00         6 00         6 00         6 00         6 00         6 00         6 00         6 00         6 00         6 00         6 00         6 00         6 00         6 00         6 00         6 00         6 00         6 00         6 00         6 00         6 00         6 00         6 00         6 00         6 00         6 00         6 00         6	6 00
Ferryville         Carleton         N.B.         1 00         35 00           Fertile Valley.         Sask         Sask         198 70         64 00         5 00           Fetherston         Parry Sound         0         36 00         35 00         85 75         37 00           Field         Nipissing         0         85 75         37 00         85 70         90         90         95 90         90         95 90         90         95 90         90         95 90         90         95 90         90         95 90         96 90         95 90         96 90         96 90         96 90         96 90         96 90         96 90         96 90         96 90         96 90         96 90         96 90         96 90         96 90         96 90         96 90         96 90         96 90         96 90         96 90         96 90         96 90         96 90         96 90         96 90         96 90         96 90         96 90         96 90         96 90         96 90         96 90         96 90         96 90         96 90         96 90         96 90         96 90         96 90         96 90         96 90         96 90         96 90         96 90         96 90         96 90         96 90         96 90	
$ \begin{array}{c ccccccccccccccccccccccccccccccccccc$	
Field         Nipissing         O         85         75         37         00           Fielding         Carleton         N.B         26         00         35         00           Fieldholme         Medicine Hat         Alta         41         20         35         00           Fieldville         Wright         Q         32         00         35         00           Fife         Yale & Cariboo         B.C         116         25         35         00           Fifteen Mile Stream         Halifax         N.S         35         00         50         50         60         60         60         60         60         60         60         60         60         60         60         60         60         60         60         60         60         60         60         60         60         60         60         60         60         60         60         60         60         60         60         60         60         60         60         60         60         60         60         60         60         60         60         60         60         60         60         60         60         60	-6.00
Fielding         Carleton         N.B.         26 00         35 00           Fieldholme         Medicine Hat         Alta         41 20         35 00           Fieldville         Wright         Q         32 00         35 00           Fife         Yale & Cariboo         B.C.         116 25         35 00           Fifteen Mile Stream         Halifax         N.S.         35 00           File Hills         Saltcoats         Sask         31 05         109 00         16 00           c Findlater         Regina         Sask         212 27         32 08         8           Findlay         Brandon         M         200 73         96 00         96 00           Finger Board         Victoria & Haliburton         0         44 00         35 00           Finlayson         North Cape Breton         Victoria         N.S         12 00         35 00	
Fieldhölme         Medicine Hat.         Alta         41 20         35 00           Fieldville.         Wright         Q         32 00         35 00           Fife         Yale & Cariboo         B.C         116 25         35 00           Fifeen Mile Stream         Halifax         N.S         35 00           File Hills         Saltcoats         Sask         311 05         109 00         16 00           e Findlater         Regina         Sask         212 27         32 08         Findlay           Finger Board         Victoria & Haliburton         0         44 00         35 00           Finlayson         North Cape Breton         Victoria         North         No         12 00         35 00	
Fieldville.         Wright         Q         32 00         35 00           Fife         Yale & Cariboo         B.C         116 25         35 00           Fifteen Mile Strean.         Halifax         N.S         35 00           File Hills.         Salteoats         Sask         311 05         109 00         16 00           c Findlater         Regina         Sask         212 27         32 08           Findlay         Brandon         M         200 73         96 00           Finger Board         Victoria & Haliburton         44 00         35 00           Finlayson         North Cape Breton & Victoria         Victoria         N.S         12 00         35 00	
Fife         Yale & Cariboo         B.C         116 25         35 00           Fifteen Mile Stream         Halifax         N.S         35 00           File Hills         Salteoats         Sask         311 05         109 00         16 00           c Findlater         Regina         Sask         212 27         32 08           Findlay         Brandon         M         200 73         96 00           Finger Board         Victoria & Haliburton         44 00         35 00           Finlayson         North Cape Breton & Victoria         Victoria         N.S         12 00         35 00	
Fifteen Mile Stream.         Halifax         N.S         35 °0           File Hills.         Sakcoats.         Sask         311 05         109 00         16 00           c Findlater.         Regina.         Sask         212 27         32 08           Findlay.         Brandon.         M         200 73         96 00           Finger Board         Victoria & Haliburton.         0         44 00         35 00           Finlayson.         North Cape Breton & Victoria.         N.S         12 00         35 00	
$ \begin{array}{cccccccccccccccccccccccccccccccccccc$	
c Findlater.     Regina.     Sask     212 27     32 08       Findlay.     Brandon.     M     200 73     96 00       Finger Board     Victoria & Haliburton. O     44 00     35 00       Finlayson.     North Cape Breton & Victoria.     N.S     12 00     35 00	13 00
Finger Board         Victoria & Haliburton, O         44 00         35 00           Finlayson         North Cape Breton & Victoria         N.S.         12 00         35 00	
Finlayson North Cape Breton & Victoria	6 00
VictoriaN.S 12 00 35 00	
Victoria	
Fintona Simcee, S.R. O 23 75 35 00	
f Fire Valley.         Kootenay.         B.C.         76 00         44 00            Fir Grove.         Kings & Albert.         N.B.         6 00         35 00	
Fir Grove	
d Firdale. Portage la Prairic. M 29 00 8 75	
First South. Lunenburg. N.S 41 00 35 00	
Fishburn Macleod Alta 193 20 48 00	
Fish Creek. Sask Sask 18 00 35 00	
Fisherman's Harbour         Guysborough         N.S         39 50         35 00            Fisher Home         Strathcona         Alta         31 00         35 00	
Fisher Mill.         Guysborough.         N.S.         37 40         ++47 00            Fisher River.         Selkirk.         M         26 20         35 00	
Fishing Lake	
Fish Lake Prince Edward O 51 10 +45 00	
Fitzmaurice	
Fitznatrick Northumberland N.B. 29 25 35 00	
Five Mile River.         Hants.         N.S         55 50         45 00           Flagstaff         Strathcona.         Alta         107 15         67 00         ‡5 00	
Flagstaff         Strathcona.         Alta         107 15         67 00         ‡5 00           Flamboro', Centre.         Wentworth         O         115 84         46 00	6 00
Flamboro', Centre	
Flanders.         Compton         Q         32 25         35 00           Flat Lake.         Victoria         Alta         8 00         2 91	
Flatlands. Ristigouche. N.B 91 00 50 00	6.00
Flat River	

# APPENDIX D-Continued.

Name of Post Office.	Electoral District.	Revenue.	Salary (based on revenue of previous year).	Forward Allow- ance.	Rent Allow- ance.
		\$ cts.	\$ ets.	\$ cts.	\$ cts
'lee Island	Portage la Prairie M	53 00	36 50		
'lett's Springs	Prince AlbertSask	68 30 68 10	35 00 49 00	14 00	3 00
'letwode	AssaSask BonaventureQ	26 35	35 00		3 00
'lint Hill	Kings & Albert N.B	6 00	35 00		
lodden	Richmond & WolfeQ	59 50	35 00		
Cloral	SaekSask		35 00		
Flowers' Cove	Sunbury & Queens N.B	14 00	35 00		
Flower Station	Lanark, N.RO	152 43 19 50	$\frac{69\ 00}{35\ 00}$		6 00
Flume Ridge	Charlotte N B Oxford, S.R O	91 85	48 50		3 00
Folden's Corners	Ontario, S.RO	28 50	35 00		
Foley.	SelkirkM		35 00		
Foley Brook	Victoria N.B	41 40	35 00		
Folger Station	Lanark, N.R	185 09	80 00		6 00
Colkins	Kings N. B	38 00	35 00		
Colly Lake	ColchesterN.S ColchesterN.S	$104\ 16$ $22\ 00$	44 00 35 00		
Folly MountainFonderie			†45 00		
Fontenelle			49 00	2 13	
Fontenoy			35 00		
Poote	Regina Sask		35 00		
Forbes	ColchesterN.S	8 00	35 00		
Forbes Point	Shelburne & Queens N.S	73 50 27 00	$\frac{38\ 00}{35\ 00}$		
Ford Ford's Mills	MackenzieSask KentN.B		45 00	10 00	
Fordyce		87 37	35 00		
Fordyce Corners		44 00	29 81		
Foreman	Red DeerAlta	147 60	54 00		6 00
Forest Bank	BattlefordSask	35 00	35 00		
Forest City	York N.B		35 00 35 00		
Forest Farm	Prince Albert Sask Qu'Appelle Sask	34 17 18 15	35 00	3 00	
Forest FarmForest Glade			35 00		
Forest Hall			35 00		
Forest Hill	Guysboro'N.S	64 50	35 00		
Forest Hill	Kings & Albert N. B		35 00		
Forest Hill			35 00		
Forest HomeForest Lea	Kings N.S Renfrew, N.R	$\begin{array}{cccccccccccccccccccccccccccccccccccc$	†45 00 35 00		
Forest Mills	Lennox & AddingtonC		42 00		
Forest Nook	Parry Sound	75 00	38 00		
Foreston	CarletonN.E	159 10	49 00		1
forestville	NorfolkO	206 20	82 00		6 00
forfar	LeedsC	156 04	69 00		6 00
Fork River	Dauphin M	321 85	‡178 50 25 00	3 00	
Forget Forks	Russell O Sunbury & QueensN.E	$\begin{array}{cccccccccccccccccccccccccccccccccccc$	35 00 35 00		
Forks, Baddeck	North Cape Breton & Vic		55 00		
,	toria	27 50	35 00		
Forres	MoosejawSask	59 30	59 00		6 00
Forshee	Red DeerAlta	25.75	35 00		
Fort Alexander	Prince AlbertSask		35 00	16 00	
Fort Alexander	Selkirk M	26 25 56 40	35 00 34 50		
Fort Ellice	QueensP E.I MarquetteM	23 75	35 00		
Fort McMurray	Peterboro, W.R	††10 00			
Fortescue		10 75	35 00		

⁽a) Opened 25-5-08.  $\dagger$  Credit for a new office not yet opened.  $\dagger$  Including \$10 night allowance.  $\ddagger$  Including \$40 night allowance.

#### APPENDIX D-Continued.

Name of Post Office.	Electoral District.	Revenue.	Salary (based on revenue of previous year).	Forward Allowance.	Rent Allow- ance.
		\$ cts.	\$ cts.	S ets.	\$ cts.
Fort George	Yale & Cariboo B.C	88 30	41 00		
Forties Settlement	LunenburgN.S	89 26	33 00		
Fort Lawrence	Cumberland N.S	$\begin{array}{cccccccccccccccccccccccccccccccccccc$	35 00 35 00	5 00	
Fort Pelly	South Cape Breton. N.S Mackenzie Sask	234 10	99 00	12 00	6 00
Fort St. James	Yale & CaribooB.C	39 00	35 00		
Fort Smith	Victoria Alta	57 24	35 00		
b Fortune	Battleford Sask	$\frac{17}{76} \frac{00}{65}$	8 75 36 00		
Fortune Bridge	Kings	49 55	35 00		
Fort Vermilion	EdmontonAlta	38 75	35 00		
Fort William	PontiacQ	97 19	46 00		
Forty-Mile	Yukon Territory	92 00 15 00	26 25		
a Fossainbault	Portneuf Q   Kings & AlbertN.B	15 00	8 75		
Fosterville.	York N.B	104 00	52 00		6 00
Found's Mills	Queens	33 10	35 00	1	
Fountain.	MackenzieSask	60 10 23 20	35 00 35 00		
Fourthu	Red Deer Alta Richmond N.S	130 00	62 00	3 00	6.00
Four Falls	VictoriaN.B	156 80	60 00	4 00	6 00
Four Mile Brook	PietouN.S	36 45	35 00		
Four Roads	GloucesterN.B	35 00	35 00 *43 00		
Fourten Mile House	Halifax	10 00 14 00	10 84		
Fowler's Corners	Peterborough, W.RO	86 00	35 00		
Fox Bay	Chicoutimi & Saguenay. Q	5 00	17 50		,
m Fox Coulee	Medicine Hat Alta		35 00		
g Fox Creek.	Regina Sask WestmorelandN.B	28 00 118 00	72 00		6 00
Fox Harbour	CumberlandN.S	55 20	35 00		
Fox Island Main	GuysboroughN.S	15 00	+++47 00		
Foxleigh	Regina Sask	$\begin{array}{c} 33 \ 10 \\ 166 \ 22 \end{array}$	35 00 64 00		6.00
Fox Point.	Sinicoe, E.RO LunenburgN.S	30 00	35 00		6 00
Fox River	CumberlandN.S	254 14	†++147 00		13 00
Foymount	Renfrew, S.R	32 50	35 00	††6 51	
Framboise	Richmond	97 05 37 75	$\frac{44}{35} \frac{00}{00}$	10 00	
Framboise Intervale	RichmondN.S SelkirkM	43 75	35 00		
Franconia	HaldimandO	61 40	41 00		
Frankburg	Macleod Alta	45 00	35 00		
c Francoeurville	Drummond & Artha-	18 00	20 41		
Frank Hill	baskaQ Victoria & Haliburton.O		35 00		
Franklin	DurhamO	196 25	+87 00	26 00	6 00
Frankville	AntigonishN.S	131 00	71 00		
d Fraser Arm	New WestminsterB.C	$60 \ 40$ $72 \ 15$	23 33 37 00		
Fraser's Grant	MuskokaO AntigonisheN.S	6 00	35 00		
Fraser's Mills.	AntigonisheN.S	27 00	35 00	3 00	
Fraser Lake	Yale & Cariboo B.C	67 09	35 00		
e Fraser Ridge	Prescott	$\begin{array}{c} 34 \ 05 \\ 135 \ 35 \end{array}$	32 08 66 00		6.00
Fraserville	Lunenburg. NS	5 50	35 (0)		
f Free Grant	Gloucester N.B		2 91		
(a) Opened 1.7.08 L. Opened			ened 1-8-0	s cOper	ned 1-5-08,

⁽a) Opened 1-7-08. b Opened 1-1-09. c Opened 1-9-08. d Opened 1-8-08. c Opened 1-5-08, f Opened 1-3-09. g Closed 7-8-8. k Closed 1-7-08. m Credit for a new office not yet opened. r Opened 9-12-08. ‡Salary, &c., entered in Auditor General's Report. *Including \$8 night allowance. †† Including \$12 night allowance. † Including \$15 night allowance.

# APPENDIX D-Continued.

Name of Post Office.	Electoral District.	Revenue.	Salary (based on revenue of previous year.)	Forward Allow- ance.	Rent Allow- ance.
		\$ cts.	\$ cts.	\$ cts.	\$ cts.
Fréchette Fredericton Road Fredericton Station Fredericton Station Freeland Freeland Freeland Freeport French Bay French Creek French River French River French River French River French Village French Village French Village French Village French Village French French River French French River French River French River French River French River French River French River French River French River French River French River French River French River French River French Village French Village French Village French Village Fronten's Head Friar's Head Friar's Head Frontence Frontier Frontenac Frontier Frontenac Frontier Frontenac Frontier Frontenac Frontenac Frontier Frontenac Frontenac Frontenac Frontenac Frontenac Frontenac Frontenac Frontenac Frontenac Frontenac Frontenac Frontenac Frontenac Frontenac Frontenac Frontenac Frontenac Frontenac Frontenac Frontenac Frontenac Frontenac Frontenac Frontenac Frontenac Frontenac Frontenac Frontenac Frontenac Frontenac Frontenac Frontenac Frontenac Frontenac Frontenac Frontenac Frontenac Frontenac Frontenac Frontenac Frontenac Frontenac Frontenac Frontenac Frontenac Frontenac Frontenac Frontenac Frontenac Frontenac Frontenac Frontenac Frontenac Frontenac Frontenac Frontenac Frontenac Frontenac Frontenac Frontenac Frontenac Frontenac Frontenac Frontenac Frontenac Frontenac Frontenac Frontenac Frontenac Frontenac Frontenac Frontenac Frontenac Frontenac Frontenac Frontenac Frontenac Frontenac Frontenac Frontenac Frontenac Frontenac Frontenac Frontenac Frontenac Frontenac Frontenac Frontenac Frontenac Frontenac Frontenac Frontenac Frontenac Frontenac Frontenac Frontenac Frontenac Frontenac Frontenac Frontenac Frontenac Frontenac Frontenac Frontenac Frontenac Frontenac Frontenac Frontenac Frontenac Frontenac Frontenac Frontenac Frontenac Frontenac Frontenac Frontenac Frontenac Frontenac Frontenac Frontenac Frontenac Frontenac Frontenac Frontenac Frontenac Frontenac Frontenac Frontenac Frontenac Frontenac Frontenac Frontenac Frontenac Frontenac Frontenac Frontenac Frontenac Fronten	South Cape Breton . N.S. N.C. Breton& VictoriaNS Queens . P. E. I. Kings & Albert . N.B. Halifax . N.S. Calgary . Alta Inverness . N.S. Inverness . N.S. Inverness . N.S. Dundas . O. Norfolk . O. Moose jaw . Sask Elgin, W.R . O. Lotbinière . Q. Huntingdon . Q. Assiniboia . Sask Shefford . Q. Kootenay . B.C. Assa Sask Humboldt . Sask Brome . Q. Hastings, W.R . O. Lincoln . O. Sunbury & Queens . N.B. Wellington, N.R . O.	69 05 35 00 144 55 47 00 181 10 32 01 182 01 26 00 98 50 34 50 27 50 185 40 23 00 9 00 146 68 22 70 37 75 33 00 146 68 22 70 37 75 21 50 77 00 77 50 30 90 26 25 150 53 59 90 311 10 101 75 111 25 137 00 34 50 99 98 9 00 34 50	35 00 35 00 35 00 35 00 35 00 35 00 35 00 35 00 35 00 35 00 35 00 35 00 35 00 35 00 35 00 35 00 35 00 35 00 35 00 35 00 35 00 35 00 35 00 35 00 35 00 35 00 35 00 35 00 35 00 35 00 35 00 35 00 35 00 35 00 35 00 35 00 35 00 35 00 35 00 35 00 35 00 35 00 35 00 35 00 35 00 35 00 35 00 35 00 35 00 35 00 35 00 35 00 35 00 35 00 35 00 35 00 35 00 35 00 35 00 35 00 35 00 35 00 35 00 35 00 35 00 35 00 35 00 35 00 35 00 35 00 35 00 35 00 35 00 35 00 35 00 35 00 35 00 35 00 35 00 35 00 35 00 35 00 35 00 35 00 35 00 35 00 35 00 35 00 35 00 35 00 35 00 35 00 35 00 35 00 35 00 35 00 35 00 35 00 35 00 35 00 35 00 35 00 35 00 35 00 35 00 35 00 35 00 35 00 35 00 35 00 35 00 35 00 35 00 35 00 35 00 35 00 35 00 35 00 35 00 35 00 35 00 35 00 35 00 35 00 35 00 35 00 35 00 35 00 35 00 35 00 35 00 35 00 35 00 35 00 35 00 35 00 35 00 35 00 35 00 35 00 35 00 35 00 35 00 35 00 35 00 35 00 35 00 35 00 35 00 35 00 35 00 35 00 35 00 35 00 35 00 35 00 35 00 35 00 35 00 35 00 35 00 35 00 35 00 35 00 36 00 36 00 36 00 36 00 36 00 36 00 36 00 36 00 36 00 36 00 36 00 36 00 36 00 36 00 36 00 36 00 36 00 36 00 36 00 36 00 36 00 36 00 36 00 36 00 36 00 36 00 36 00 36 00 36 00 36 00 36 00 36 00 36 00 36 00 36 00 36 00 36 00 36 00 36 00 36 00 36 00 36 00 36 00 36 00 36 00 36 00 36 00 36 00 36 00 36 00 36 00 36 00 36 00 36 00 36 00 36 00 36 00 36 00 36 00 36 00 36 00 36 00 36 00 36 00 36 00 36 00 36 00 36 00 36 00 36 00 36 00 36 00 36 00 36 00 36 00 36 00 36 00 36 00 36 00 36 00 36 00 36 00 36 00 36 00 36 00 36 00 36 00 36 00 36 00 36 00 36 00 36 00 36 00 36 00 36 00 36 00 36 00 36 00 36 00 36 00 36 00 36 00 36 00 36 00 36 00 36 00 36 00 36 00 36 00 36 00 36 00 36 00 36 00 36 00 36 00 36 00 36 00 36 00 36 00 36 00 36 00 36 00 36 00 36 00 36 00 36 00 36 00 36 00 36	5 68	6 00
GaBAROUSE LAKE Gabriola Island. Gad's Hill. Gaetz Valley Gagné Gagnon. Gairloch Mountain.  Galahad Galbraith Galena Galesburg Gallagher. Galiano. Gallingertown Galson Galson Galson	South Cape Breton . N.S. Nanaimo . B.C. Perth, N.R. O. Red Deer . Alta Bonaventure . Q. Russell . O. North Cape Breton & Victoria . N.S. Red Deer . Alta Lanark, N.R. O. Kootenay . B.C. Peterborough, E.R. O. Westmoreland . N.B. Nanaimo . B.C. Stormont . Q. Nipissing . O. Kings & Albert . N.B.	35 02 34 40 53 00 146 85 130 25 68 85 66 00 9 00 66 20 32 00 47 91 21 00 25 50 201 60 144 30 69 00 34 50 44 75	35 00 35 00 35 00		13 00

a Opened 15–8–08. b Opened 1–6–08. * Including \$19.38 night allowance, \$7.30 of which is arrears. † Including \$20 night allowance, \$10 of which is arrears.

#### APPENDIX D-Continued.

Name of Post Office.	Electoral District.	Revenue.	Salary (based on revenue of previous year.)	Forward Allow- ance.	Rent Allow- ance.
		\$ ets.	\$ ets.	\$ ets.	\$ cts.
c Gambier	Comox AtlinB.C	101 21	24 91		
Gamble's Corners		24 50	35 00		
Gananoque Junction	Leeds	59 82	35 00 35 00		
Gang Ranch	Assa Sask	51 10 21 50	35 00		
Garden Hill	Durham O	141 65	69 00		6 00
Garden Island	FrontenacO	255 85	128 00	(	
Garden of Eden		37 75	††47 00 25 00		
GardentonGardenville	Prince Edward O	108 58 62 45	35 00 35 00		
Gardiner Mines		8 75	35 00		
Gardiner's Creek		34 50	35 00		
Gardner's Mills		33 50	35 00		
GarfieldGarland	Châteanguay 0	20 93 36 50	35 00   47 00		
Garland	Kings	29 75	35 00		
Garland	Dauphin	145 25	‡70 00		
Garneau Junction		47 95	38 00		6 00
Garnet	Haldimand	157 50 8 75	85 00 35 00		
Garnock	HumboldtSask	126 75	57 00		
Garonne	Prince AlbertSask	10 75	35 00		
Garretton	Grenville	55 00	35 00 32 08		
a Garrington	Grev X R	36 50 41 10	35 00		
Garry	North Cape Breton and	** 10	00 00		, , , , , , , , , , , ,
	VictoriaN.S	13 00	35 00		
b Garson Quarry		268 67 223 25	29 16 46 00		
Garthby West	Richmond & Wolfe O	20 00	35 00		
e Garville	Lambton, W.R	19 00	20 41		
Gasfield	Haldimand	33 45	35 00		
Gas Line	Welland O	127 25 35 00	54 00 35 00		
Gaspé Bay, South	Gaspé O	71 00	35 00	3 00	
Gaspereau	Sunbury & Queens. A.B.	49 50	35 00	7 00	
Gaspereau Station	Suntury & Queens . N. B	208 65	98 00	5 00	6 00
Gaspereaux	KingsP.E.I	84 30 102 35	44 00 58 00		6.00
Gaudette	Pontiae	80 00	73 00		
Gavelton	Varmouth X.S.	14 00	35 00		
Gawas	Algoma, W.R	59 75	35 00		
Gaythorne	Northumberland, N. B	17 00 29 20	35 00 35 00		
Gegoggin		17 60	35 00		
Gelert	Victoria & Haliburton. O	302 65	+159 00		13 00
Gellatly	Yale Cariboo B.C	106 85	35 00		
d Genesee Rapids Geneva	Argentonil O	20 75 41 55	7 02 35 00		
*Geneva Park	Ontario, N. R.,	60 00	30 00		
Genoa	ArgenteuilQ	34 90	35 00		
George's River	North Cape Breton and	(11)	P* 00	4 50	
Goorge Pinen Station	Victoria N.S	60-56	35 00	4 50	
George's River Station	Victoria	21 00	35 00	4 50	
Georgeville	Antigonishe	64 73	35 00	8 00	
Georgina Island	York, N.R	17 00	35 00		

c Opened 16–7–08. †+Including \$12 night allowance. a Opened 1–5–08. b Opened 1–6–08. c Opened 1–9–08. d Opened 19–1–09. *Summer office opened 1–7–08.  $\parallel$  Including \$12 night allowance. † Including \$25 night cllowance.

### APPENDIX D-Continued.

Germania   Muskoka   O   70 75   37 00     Germania   Germanicus   Renfrew N. R. O   11 05   35 00			,		,	
Geraldine	Name of Post Office	Electoral District.	Revenue.	(based on revenue of previous	Allow-	Allow-
Germanian			\$ cts.	\$ cts.	\$ cts.	\$ cts.
German (Mills   Waterloo, S.R.   O   25 50   35 00   Germantown   Kings & Albert   N.B.   30 00   35 00   Germantown   Kings & Albert   N.B.   30 00   35 00   Germantown   Kings & Albert   N.B.   30 00   35 00   Germantown   Kings & Albert   N.B.   30 00   35 00   Germantown   Kings & Albert   N.B.   49 00   H55 00   Germantown   Kings & Albert   N.B.   49 00   H55 00   Germantown   Kings & Kings & Kings & Kings & Kings & Kings & Kings & Kings & Kings & Kings & Kings & Kings & Kings & Kings & Kings & Kings & Kings & Kings & Kings & Kings & Kings & Kings & Kings & Kings & Kings & Kings & Kings & Kings & Kings & Kings & Kings & Kings & Kings & Kings & Kings & Kings & Kings & Kings & Kings & Kings & Kings & Kings & Kings & Kings & Kings & Kings & Kings & Kings & Kings & Kings & Kings & Kings & Kings & Kings & Kings & Kings & Kings & Kings & Kings & Kings & Kings & Kings & Kings & Kings & Kings & Kings & Kings & Kings & Kings & Kings & Kings & Kings & Kings & Kings & Kings & Kings & Kings & Kings & Kings & Kings & Kings & Kings & Kings & Kings & Kings & Kings & Kings & Kings & Kings & Kings & Kings & Kings & Kings & Kings & Kings & Kings & Kings & Kings & Kings & Kings & Kings & Kings & Kings & Kings & Kings & Kings & Kings & Kings & Kings & Kings & Kings & Kings & Kings & Kings & Kings & Kings & Kings & Kings & Kings & Kings & Kings & Kings & Kings & Kings & Kings & Kings & Kings & Kings & Kings & Kings & Kings & Kings & Kings & Kings & Kings & Kings & Kings & Kings & Kings & Kings & Kings & Kings & Kings & Kings & Kings & Kings & Kings & Kings & Kings & Kings & Kings & Kings & Kings & Kings & Kings & Kings & Kings & Kings & Kings & Kings & Kings & Kings & Kings & Kings & Kings & Kings & Kings & Kings & Kings & Kings & Kings & Kings & Kings & Kings & Kings & Kings & Kings & Kings & Kings & Kings & Kings & Kings & Kings & Kings & Kings & Kings & Kings & Kings & Kings & Kings & Kings & Kings & Kings & Kings & Kings & Kings & Kings & Kings & Kings & Kings & Kings & Kings & Kings & Kings & Kings & Kings & Kings & Ki	Geraldine					
German Mills		Renfrew, N.RO	41 05			
Gerrard   Rootenay   B.C   183   50   104   00   13   00     Gerrard Island   Halfrax   N.S   49   00   150   00     Gertrude Mine   Algoma, E.R   O   34   50   35   00     Gesto.   Bessex, S.R   O   178   05   71   00   0   6   00     Gettysburg   Battleford   Sask   103   00   35   00     Gethsemani   Chicoutimi & Saguenay Q   8   75   35   00     Getsen   Red   Deer   Alta   216   20   55   00   0     Getser   Red   Deer   Alta   216   20   55   00   0     Geyser   Selkirk   M   80   47   40   00   10   00     Geyser   Red   Deer   Alta   216   20   55   00   0   6   00     Gilbart Lake   Guysborough   N.S   32   00   35   00     Gilbart Lake   Guysborough   N.S   32   00   35   00     Gibson   Simeoe E.R   O   78   50   38   00     Gibson   Simeoe E.R   O   78   50   38   00     Gibson Landing   Comox Atlin   B.C   132   68   60   00   6   00     Gilbert Gove   Digby   N.S   120   50   89   00   3   00   6   00     Gilbert Mountain   Cumberland   N.S   20   00   35   00     Gillerist   Simooe, N.R   O   40   00   35   00     Gillerist   Simooe, S.R   O   202   70   91   00   20   00   6   00     Gillerist   Simooe, S.R   O   30   30   0   0     Gilles   Mountain   North Cape Breton & Victoria   N.S   66   25   351   00     Gilles   Mountain   North Cape Breton & Victoria   N.S   60   35   00     Gilles   Prince Albert Sask   110   90   50   00     Gillies   Prince Albert Sask   110   90   50   00     Gillies   Point, East   North Cape Breton & Victoria   N.S   35   00   35   00     Gillies   Point, East   North Cape Breton & Victoria   N.S   35   00   35   00     Gillingham   Macleed   Alta   139   80   78   90   60     Gillingham   Hastings, E.R   O   40   00   35   00   60     Gillingham   Hastings, E.R   O   40   00   35   00   60     Gillingham   Hastings, E.R   O   40   00   35   00   60     Gillingham   Macleed   Alta   31   90   35   00   60     Gillingham   Macleed   Selation   Selation   Selation   Selation   Selation   Selation   Selation   Selation   Selation   Selation   Selation   Selation	German Mills	Waterloo, S.RO	25 50	35 00		
Halifax						13.00
Sesto.   Essex, S.R.   O   178 05   71 00   6 00     Settlysburg   Battleford   Sask   103 00   35 00     Sethsemani   Chicoutimi & Saguenay   0   8 75   35 00     Seyser   Selkirk   M   80 47   40 00   10 00     Shost Pine Creek   Red Deer   Alta   216 20   55 00   6 00     Shost Pine Creek   Red Deer   Alta   216 20   35 00     Shost Pine Creek   Red Deer   Alta   216 20   35 00     Shost Pine Creek   Red Deer   Alta   216 20   35 00     Shost Saguenay   N   S   32 00   35 00     Shost Saguenay   Saguenay   Saguenay   Saguenay     Shost Saguenay   Saguenay   Saguenay   Saguenay     Shost Saguenay   Saguenay   Saguenay     Shost Saguenay   Saguenay   Saguenay     Shost Saguenay   Saguenay   Saguenay     Shost Saguenay   Saguenay     Shost Saguenay   Saguenay     Shost Saguenay   Saguenay     Shost Saguenay   Saguenay     Shost Saguenay   Saguenay     Shost Saguenay   Saguenay     Shost Saguenay   Saguenay     Shost Saguenay   Saguenay     Shost Saguenay   Saguenay     Shost Saguenay   Saguenay     Shost Saguenay   Saguenay     Shost Saguenay   Saguenay     Shost Saguenay   Saguenay     Shost Saguenay   Saguenay     Shost Saguenay   Saguenay     Shost Saguenay   Saguenay     Shost Saguenay   Saguenay     Shost Saguenay   Saguenay     Shost Saguenay   Saguenay     Shost Saguenay   Saguenay     Shost Saguenay   Saguenay     Shost Saguenay   Saguenay     Shost Saguenay   Saguenay     Shost Saguenay   Saguenay     Shost Saguenay   Saguenay     Shost Saguenay   Saguenay     Shost Saguenay   Saguenay     Shost Saguenay   Saguenay     Shost Saguenay   Saguenay     Shost Saguenay   Saguenay     Shost Saguenay   Saguenay     Shost Saguenay   Saguenay     Shost Saguenay   Saguenay     Shost Saguenay   Saguenay     Shost Saguenay   Saguenay     Shost Saguenay   Saguenay     Shost Saguenay   Saguenay     Shost Saguenay   Saguenay     Shost Saguenay   Saguenay     Shost Saguenay   Saguenay     Shost Saguenay   Saguenay     Shost Saguenay   Saguenay     Shost Saguenay   Saguenay     Shost Saguenay   Saguenay     Shost Sagu	Gerrard Island	HalifaxN.S	49 00	++55 00		
Settysburg	Gertrude Mine	Algoma, E.R				
Sethsemani		BattlefordSask				6 00
Short Pine Creek   Red Deer   Alta   216 20   35 00   00	Gethsemani	Chicoutimi & SaguenayQ				
Simbon   Kings & Albert   N.B   19 00   35 00					10 00	6.00
Sibson	Giant's Lake	GuysboroughN.S	32 00	35 00		
Gibbert Cove.   Digby   N.S   120 50   89 00   3 00   6 00     Gilbert Gove.   Digby   N.S   120 50   89 00   3 00   6 00     Gilbert Gove.   Digby   N.S   120 50   89 00   3 00   6 00     Gilbert Mountain.   Cumberland.   N.S   20 00   35 00	Gibbon	Kings & AlbertN.B				
Gibbert Cove.   Digby   N.S   120 50   89 00   3 00   6 00     Gilbert Gove.   Digby   N.S   120 50   89 00   3 00   6 00     Gilbert Gove.   Digby   N.S   120 50   89 00   3 00   6 00     Gilbert Mountain.   Cumberland.   N.S   20 00   35 00	Gibson.	Simcoe, E.RO				
Gilbert Mountain	Gibson Landing	Comox Atlin B.C				
Silbert Mountain	Gilbert des Caps			89 00		0 00
Silead.	Gilbert Mountain,	CumberlandN.S	20 00			
Hastings, E. R. O   31 10   35 00	Gilbert's Mills					
Sillord	Gilead	Hastings, E.RO				
Sillander's Mountain	Gilford	Simcoe, S.R				
Sillespie.   Ciria.   N.S   15 00   35 00   Sillespie.   Victoria.   N.B   24 00   35 00   Sillespie.   Strathcona   Alta   219 46   32 08   Sillies   Prince Albert   Sask   110 90   50 00   Sillies   Prince Albert   Sask   110 90   50 00   Sillies   Hill.   Bruce, S.R.   O   049 00   *45 00   Sillies   Alta   North Cape Breton & Victoria.   N.S   7 00   35 00   Sillies   Point   North Cape Breton & Victoria.   N.S   3 60   35 00   Sillies   Point, East   North Cape Breton & Victoria.   N.S   10 00   35 00   Sillies   Point, East   North Cape Breton & Victoria.   N.S   10 00   35 00   Sillies   Cove   Inverness.   N.S   35 00   35 00   Sillies   Cove   Inverness.   N.S   35 00   35 00   Sillies   Cove   Inverness.   N.S   35 00   35 00   Sillies   Cove   Inverness.   N.S   35 00   35 00   Sillies   Cove   Inverness.   N.S   35 00   35 00   Sillies   Cove   Inverness.   N.S   35 00   35 00   Sillies   Cove   Inverness.   N.S   35 00   35 00   Sillies   Cove   Inverness.   N.S   35 00   35 00   Sillies   Cove   Inverness.   N.S   35 00   35 00   Sillies   Cove   Inverness.   N.S   35 00   35 00   Sillies   Cove   Inverness.   N.S   35 00   35 00   Sillies   Cove   Inverness.   N.S   35 00   Sillies   Cove   Inverness.   N.S   35 00   Sillies   Cove   Inverness.   N.S   35 00   Sillies   Cove   Inverness.   N.S   35 00   Sillies   Cove   Inverness.   N.S   35 00   Sillies   Cove   Inverness.   N.S   35 00   Sillies   Cove   Inverness.   N.S   35 00   Sillies   Cove   Inverness.   N.S   35 00   Sillies   Cove   Inverness.   N.S   35 00   Sillies   Cove   Inverness.   N.S   35 00   Sillies   Cove   Inverness.   N.S   35 00   Sillies   Cove   Inverness.   N.S   Inverness.   N.S   Inverness.   N.S   Inverness.   N.S   Inverness.   N.S   Inverness.   N.S   Inverness.   N.S   Inverness.   N.S   Inverness.   N.S   Inverness.   N.S   Inverness.   N.S   Inverness.   N.S   Inverness.   N.S   Inverness.   N.S   Inverness.   N.S   Inverness.   N.S   Inverness.   N.S   Inverness.   N.S   Inverness.   N.S   Inverness.   N.S	Gillander's Mountain		00 20	‡51 00	18 00	
Gilleston         Strathcona.         Alta of Sillies         20 mode         32 08 mode         32 08 mode         32 08 mode         32 08 mode         33 00 mode         35 00 mode         35 00 mode         35 00 mode         35 00 mode         35 00 mode         35 00 mode         35 00 mode         35 00 mode         35 00 mode         35 00 mode         35 00 mode         35 00 mode         35 00 mode         35 00 mode         35 00 mode         35 00 mode         35 00 mode         35 00 mode         35 00 mode         35 00 mode         35 00 mode         35 00 mode         35 00 mode         35 00 mode         35 00 mode         35 00 mode         35 00 mode         35 00 mode         35 00 mode         35 00 mode         35 00 mode         35 00 mode         35 00 mode         35 00 mode         35 00 mode         35 00 mode         35 00 mode         35 00 mode         35 00 mode         35 00 mode         35 00 mode         35 00 mode         35 00 mode         35 00 mode         35 00 mode         35 00 mode         35 00 mode         35 00 mode         35 00 mode         35 00 mode         35 00 mode         35 00 mode         35 00 mode         35 00 mode         35 00 mode         35 00 mode         35 00 mode         35 00 mode         35 00 mode         35 00 mode         35 00 mode         35 00 mode         35 00 mode         35 00		toriaN.S				
Gillies         Prince Albert         Sask Billies         110         90         50         00           Gillies Hill         Bruce, S.R.         0         49         00         *45         00           Gillies Lake         North Cape Breton & Victoria.         N.S         7         700         35         00           Gillie's Point, East         North Cape Breton & Victoria.         N.S         3         60         35         00           Gillingham         Macleod.         Alta         139         80         78         00         6         00           Gillis Cove         Inverness         N.S         35         00         35         00         35         00         6         00           Gillmon         Brome         Q         20         00         35         00         6         00           Gilloo         Selkirk         M         34         00         35         00         6         00           Giloo         Selkirk         M         34         00         35         00         6         00           Giloo         Selxirk         M         34         00         35         00         6         00 <td></td> <td></td> <td></td> <td></td> <td></td> <td></td>						
Gillies Lake         North Cape Breton & Victoria.         N.S.         7 00         35 00           Gillies Point.         North Cape Breton & Victoria.         N.S.         3 60         35 00           Gillie's Point, East.         North Cape Breton & Victoria.         N.S.         10 00         35 00           Gillingham         Macleod.         Alta         139 80         78 00         6 00           Gillingham         Macleod.         Alta         139 80         78 00         6 00           Gillingham         Macleod.         Alta         139 80         78 00         6 00           Gillingham         Macleod.         Alta         139 80         78 00         6 00           Gillingham         Macleod.         Alta         139 80         78 00         6 00           Gillingham         Brome         Q         20 00         35 00         35 00         6 00           Gillmour         Hastings, E.R.         Q         240 70         88 00         6 00         6 00           Gilpen         Victoria.         Alta         129 65         75 00         3 00         6 00           Gilpen         Victoria.         Alta         129 65         75 00         3 00         6 00	Gillies	Prince Albert Sask	110 90	50 00		
Sillies Point	Gillies Hill	North Cana Proton & Via-	49 00	*45 00		
Sillie's Point, East		toria N.S	7 00	35 00		
Sillie's Point, East	Gillies Point	North Cape Breton & Vic-	2 60	25 00	•	
Sillingham	Gillie's Point, East	North Cape Breton & Vic-	3 00	39 00		
Gillis Cove         Inverness         N.S.         35 00         35 00         35 00           Gilman         Brome         Q 20 00         35 00         600           Gilmou*         Hastings, E.R.         O 240 70         88 00         6 00           Gilolo         Selkirk.         M         34 00         35 00         35 00           Gilpen         Victoria         Alta         129 65         75 00         3 00         6 00           Gult Edge         Strathcona         Alta         31 00         29 16         6           Gingras         Lotbinière         Q 13 25         35 00         35 00         35 00           Giroux         Provencher         M         220 55         84 00         6 00           Glacier         Kootonay         B.C         816 92         44 00         3 66           Gladstone         Middlesex         E.R         O 106 50         60 00         60           Gladstone         Victoria         N.B         21 50         35 00         35 00           Gladstone         Kings         P.E.I         25 94         35 00         35 00           Gladwin         Mackenzie         Sask         33 00         35 00 </td <td></td> <td>toriaN.S</td> <td></td> <td></td> <td></td> <td></td>		toriaN.S				
Gilman         Brome         Q         20 00         35 00            Gilmory         Hastings, E.R. O         240 70         88 00         6 00            Gilolo         Selkirk         M         34 00         35 00             Gilpen         Victoria         Alta         129 65         75 00         3 00         6 00           Gilt Edge         Strathcona         Alta         31 00         29 16             Gingras         Lotbinière         Q         13 25         35 00             Girad         St. John's & Iberville         Q         53 00         35 00             Giroux         Provencher         M         220 55         84 00         6 00         6 00            Gladstore         Kootenay         B.C         816 92         44 00         3 66         60	Gillis Cove					
Gilolo       Selkirk       M       34 00       35 00       35 00       300       6 00       6 00       6 00       6 00       6 00       6 00       6 00       6 00       6 00       6 00       6 00       6 00       6 00       6 00       6 00       6 00       6 00       6 00       6 00       6 00       6 00       6 00       6 00       6 00       6 00       6 00       6 00       6 00       6 00       6 00       6 00       6 00       6 00       6 00       6 00       6 00       6 00       6 00       6 00       6 00       6 00       6 00       6 00       6 00       6 00       6 00       6 00       6 00       6 00       6 00       6 00       6 00       6 00       6 00       6 00       6 00       6 00       6 00       6 00       6 00       6 00       6 00       6 00       6 00       6 00       6 00       6 00       6 00       6 00       6 00       6 00       6 00       6 00       6 00       6 00       6 00       6 00       6 00       6 00       6 00       6 00       6 00       6 00       6 00       6 00       6 00       6 00       6 00       6 00       6 00       6 00       6 00       6 00       6 00	Gilman	Brome Q	20 00		[	
Gilpen         Victoria         Alta         129 65         75 00         3 00         6 00           Gollt Edge         Stratheona         Alta         31 00         29 16         29 16         35 00         35 00         35 00         35 00         35 00         35 00         35 00         35 00         35 00         35 00         35 00         35 00         35 00         35 00         35 00         35 00         36 00         36 00         36 00         36 00         36 00         36 00         36 00         36 00         36 00         36 00         36 00         36 00         36 00         36 00         36 00         36 00         36 00         36 00         36 00         36 00         36 00         37 00         37 00         37 00         37 00         37 00         37 00         37 00         37 00         37 00         37 00         37 00         37 00         37 00         37 00         37 00         37 00         37 00         37 00         37 00         37 00         37 00         37 00         37 00         37 00         37 00         37 00         37 00         37 00         37 00         37 00         37 00         37 00         37 00         37 00         37 00         37 00         37 00						6 00
Gingras         Lotbinière         Q         13 25         35 00           Girard         St. John's & Iberville         Q         53 00         35 00           Giroux         Provencher         M         220 55         84 00         6 00           Glacier         Kootenay         B.C         816 92         44 00         3 66           Gladstone         Middlesex         E.R         O         106 50         †60 00         60           Gladstone         Victoria         N.B         21 50         35 00         35 00         60           Gladstone         Kings         P.E.I         25 94         35 00         35 00         35 00         35 00         35 00         35 00         35 00         35 00         35 00         35 00         35 00         35 00         35 00         35 00         35 00         35 00         35 00         35 00         35 00         35 00         35 00         35 00         35 00         35 00         35 00         35 00         35 00         35 00         35 00         35 00         35 00         35 00         35 00         35 00         35 00         35 00         35 00         35 00         35 00         35 00         35 00         35 00	Gilpen	VictoriaAlta	129 65	75 00	3 00	6 00
Girard.         St. John's & Iberville. Q         53 00         35 00            Groux         Provencher.         M         220 55         84 00         6 00            Glacier         Kootenay         B.C         816 92         44 00         3 66	b Gilt Edge					
Giroux         Provencher.         M         220 55         84 00         6 00           Glacier         Kootenay         B.C         816 92         44 00         3 66           Gladstone         Middlesex, E.R.         O         106 50         +60 00            Gladstone         Victoria         N.B         21 50         35 00            Gladstone         Kings         P.E.I         25 94         35 00            Gladwin         Mackenzie         Sask         33 00         35 00            Gladwyn         Victoria         N.B         18 00         35 00            Gladys         Macleod         Alta         207 50         88 00         18 00         6 00	Girard.	St. John's & IbervilleQ				
Gladstone         Middlesex, E.R.         O         106 50         †60 00            Gladstone         Victoria         N.B         21 50         35 00            Gladstone         Kings         P.E.I         25 94         35 00            Gladwin         Mackenzie         Sask         33 00         35 00            Gladwyn         Victoria         N.B         18 00         35 00            Gladys         Macleod         Alta         207 50         88 00         18 00         6 00	Giroux	Provencher M	220 55	84 00		6 00
Gladstone         Victoria         N.B         21 50         35 00            Gladstone         Kings         P.E.I         25 94         35 00            Gladwin         Mackenzie         Sask         33 00         35 00            Gladwyn         Victoria         N.B         18 00         35 00            Gladys         Macleod         Alta         207 50         88 00         18 00         6 00	Gladstone	Middlesex, E.R. O				
Gladwyn         Victoria         N.B         18 00         35 00            Gladys         Macleod         Alta         207 50         88 00         18 00         6 00	Gladstone	Victoria N.B	21 50	35 00		
Gladwyn         Victoria         N.B         18 00         35 00            Gladys         Macleod         Alta         207 50         88 00         18 00         6 00		Kings P.E.I				
Gladys	Gladwyn	VictoriaN.B	18 00	35 00		
	Gladys	Macleod Alta				
Glanford Station Wentworth O 50 05 35 00	Glamorgan	DurhamO WentworthO				
	Glanmire		35 00	35 00		

 $[\]dagger\dagger$  Including \$20 night allowance. b Opened 1-6-08.  $\ddagger$  Including \$10 night allowance. *Including \$10 special from October 10 '08 to January 10 '09. †Including \$12 night allowance.

#### APPENDIX D-Continued.

Non-Accounting Post Offices—Revenue, Salaries and Allowanees—Continued.

Name of Post Office.	Electoral District.	Revenue.	Salary (based on revenue of previous year).	Forward Allow- ance.	Rent Allow- ance.
		\$ cts.	\$ cts.	\$ cts.	\$ cts
Glanworth	Middlesex, E.RO	204 50	104 00 35 00		13 00
Glasgow	Grey, S.R O Ontario, N.R O	15 00 41 00	35 00		
Glasgow	North Cape Breton & Vic-	11 00	00 00		
-	toriaN.S	17 50	35 00		
Glasgow Station	Kenfrew, S.R	192 50	86 00		
Glassburn	AntigomsheN.S	23 50 9 00	35 00 35 00		
Gleason Road		23 00	35 00		
Glebe Road	AntigonisheN.S	12 00	35 00		
Gledhow	SaskatoonSask	23 23	26 73		
d Glenada		65 30	35 00		
Glen Adelaide	rice	45 61	38 59		
Glen Alda	Peterborough, E.R. O	28 00	35 00		
Glen Almond	Labelle()	65 21	35 00		
Glen Alpine	AntigonisheN.S	36 00	35 00		
Glen Andrew	Prescott	79 73 37 00	37 00 35 00		
Glen AnglinGlenannan	Huron E R		35 00		
Glenarm			118 50	3 00	13 00
Glenavon	Qu'Appelle Sask	405 59	216 42	15 00	27 08
a Glenbrea			32 08		
Glenbow	Calgary Alta	57 00 76 75	20 41 47 00		
Glen BeanGlen Becker	Wright Q Dundas O		35 00		
Glenbervie	Colchester N.S		35 00		
Glen Brook	Glengarry O Frontenac O	67 25	40.00		
Glenburnie	Frontenac	48 50	35 00		
Glencairn	Simcoe, S.RO	295 50 41 70	143 50 35 00		
Glencairn	Dauphin Man		20 41		
Glencoe	Inverness N.S	5 00	35 00	1 50	
Glencoe	Restigonche N.B		35 00		
Glencoe Mills	InvernessN.S		35 00 35 00		
Glen Colin	Elgin, E.R O Kings P.E.I	14 20	35 00		
Glencove	Guysborough N.S		35 00		
Glencross	LisgarM	15 00	35 00		
Glen Cross	Dufferin O		35 00		
Glendale	Middlesex, E.R O		35 00 40 00		
GlendaleGlendale	InvernessN.S Portage la PrairieM		35 00		
Glendinning	Souris		35 00		
Glen Donald	Glengarry	23 20	35 00		
Glendower	Frontenac		35 00		
Glendyer	Inverness N.S Grey, S.R	160 85 61 89	73 00 35 00		
Gleneden Glen Elbe	Brockville		35 00		
Glenelg	Guysborough N.S		±55 00	8 00	
	Grey, S.R	10 75	2 91		
p Glenelg Centre		51 00	35 00 35 00		
p Glenelg Centre					
p Glenelg Centre	KingsP.E.I	23 00			
p Glenelg Centre. Glenenma Glenfanning Glen Farrow	KingsP.E.I Huron E.RO	23 00 40 00	35 00 35 00		
p Glenelg Centre Glenenma Glenfanning Glen Farrow Glenfield	Kings P.E.I Huron E.R O Lennox & Addington. O	23 00 40 00 12 96	35 00		
p Glenelg Centre. Glenenma Glenfanning Glen Farrow	Kings         P.E.I           Huron E.R.         O           Lennox & Addington         O           Queens         P.E.I           Edmondton         Alta	23 00 40 00 12 96 9 30 ††8 00	35 00 35 00 35 00		

c Opened 25–6–08. d Late Ste. Flore Station. a Opened 1-5-08. b Opened 1-9-08. p Opened 2-3-09. ‡ Including \$20 night allowance. + Including \$9 night allowance. †† Credit for a new office not yet opened.

### APPENDIX D-Continued.

# Non-Accounting Post Offices—Revenue, Salaries and Allowances—Continued.

Glen Morrison						
Cilengarden	Name of Post Office.	Electoral District.	Revenue.	(based on revenue of previous	Allow-	Allow-
Glengarry			\$ cts.	\$ ets.	\$ cts.	\$ cts.
Glengarry   Prince						
Glengarry Station		Prince P.E.I				
Glen Huron	Glengarry Station	PictouN.S			18 00	6 00
Glenhurst		South Cape BretonN.S				6.00
Gleni Island						
Glen   Ver		Parry Sound O				
Glenlea						
Glenlivet   Wright   Q   48 53   35 00   Glenler   Restigouche   N. B   57 50   35 00   Glen   Lloyd   Megantic   Q   21 10   35 00   Glenlyon   Dauphin   M   8 75   35 00   Glenlyon   Dauphin   M   8 75   35 00   Glenlyon   Dauphin   M   8 75   35 00   Glen   Major   Ontario, N.R.   O   58 90   35 00   Glen   Major   Glen Major   Ontario, N.R.   N.S   82 00   r53 00   46 00   Glen   Martin   Kings   P.E.I   20 50   35 00   46 00   Glen   Martin   Kings   P.E.I   20 50   35 00   46 00   Glen   Martin   Kings   P.E.I   20 50   35 00   46 00   Glen   May   Prince   Albert   Sask   30 50   35 00   5 00   Glen   Milat   Hastings   W.R.   O   182 50   40 00   Glen   Milat   Hastings   W.R.   O   182 50   40 00   Glen   Milat   Hastings   W.R.   O   182 50   40 00   Glen   Morrison   South Cape Breton   N.S 20 00   35 00   Glen   Morrison   South Cape Breton   N.S 20 00   35 00   Glen   Morrison   South Cape Breton   N.S 20 00   35 00   Glen   Morrison   Glengarry   O   93 55   45 00   Glen   Glen   Milat   Glengarry   O   93 55   45 00   Glen   Glen   Grenyille   O   Grenyille   O   Grenyille   O   Grenyille   O   Grenyille   O   Grenyille   O   Grenyille   O   Grenyille   O   Grenyille   O   Grenyille   O   Grenyille   O   Grenyille   O   Grenyille   O   Grenyille   O   Grenyille   O   Grenyille   O   Grenyille   O   Grenyille   O   Grenyille   O   Grenyille   O   Grenyille   O   Grenyille   O   Grenyille   O   Grenyille   O   Grenyille   O   Grenyille   O   Grenyille   O   Grenyille   O   Grenyille   O   Grenyille   O   Grenyille   O   Grenyille   O   Grenyille   O   Grenyille   O   Grenyille   O   Grenyille   O   Grenyille   O   Grenyille   O   Grenyille   O   Grenyille   O   Grenyille   O   Grenyille   O   Grenyille   O   Grenyille   O   Grenyille   O   Grenyille   O   Grenyille   O   Grenyille   O   Grenyille   O   Grenyille   O   Grenyille   O   Grenyille   O   Grenyille   O   Grenyille   O   Grenyille   O   Grenyille   O   Grenyille   O   Grenyille   O   Grenyille   O   Grenyille   O   Grenyille   O   Greny		Provencher M				
Glen Lloyd	Glenlivet	WrightQ				
Glen Morion	Glen Lloyd					
Glen Major		DauphinM				
Glen Martin		Ontario, N.RO				
Glen Mary		HahfaxN.S Kings PEI				
Glen Meyer		Prince AlbertSask				
Glenmore   Grenville   O   15 00   35 00   Glenmore   Halifax   N.S   12 40   35 00   Glen Morrison   South Cape Breton   N.S   22 00   35 00   Megantic   Q   65 75   35 00   4 00   Glen Murray   Megantic   Q   65 75   35 00   4 00   Glenwis   Glengarry   O   93 25   45 00   Megantic   Q   Glen Norman   Glengarry   O   98 50   48 00   Glen Norman   Glengarry   O   98 50   48 00   Glen Norman   Glengarry   O   98 50   48 00   Glenora   Souris   M   160 90   56 00   6 00   6 00   Glenora   Inverness   N.S   12 00   29 16   Glenora   Glenora   Souris   N.S   12 00   29 16   Glenora   Glenora   N.S   19 60   35 00   Glenora   Glenora   Glenora   Glenora   Glenora   Glenora   Glenora   Glenora   Glenora   Glenora   Glenora   Glenora   Glenora   Glenora   Glenora   Glenora   Glenora   Glenora   Glenora   Glenora   Glenora   Glenora   Glenora   Glenora   Glenora   Glenora   Glenora   Glenora   Glenora   Glenora   Glenora   Glenora   Glenora   Glenora   Glenora   Glenora   Glenora   Glenora   Glenora   Glenora   Glenora   Glenora   Glenora   Glenora   Glenora   Glenora   Glenora   Glenora   Glenora   Glenora   Glenora   Glenora   Glenora   Glenora   Glenora   Glenora   Glenora   Glenora   Glenora   Glenora   Glenora   Glenora   Glenora   Glenora   Glenora   Glenora   Glenora   Glenora   Glenora   Glenora   Glenora   Glenora   Glenora   Glenora   Glenora   Glenora   Glenora   Glenora   Glenora   Glenora   Glenora   Glenora   Glenora   Glenora   Glenora   Glenora   Glenora   Glenora   Glenora   Glenora   Glenora   Glenora   Glenora   Glenora   Glenora   Glenora   Glenora   Glenora   Glenora   Glenora   Glenora   Glenora   Glenora   Glenora   Glenora   Glenora   Glenora   Glenora   Glenora   Glenora   Glenora   Glenora   Glenora   Glenora   Glenora   Glenora   Glenora   Glenora   Glenora   Glenora   Glenora   Glenora   Glenora   Glenora   Glenora   Glenora   Glenora   Glenora   Glenora   Glenora   Glenora   Glenora   Glenora   Glenora   Glenora   Glenora   Glenora   Glenora   Glenora   Glenora   Glenora   Glenora   Glen		NorfolkO				
Glenmore		Grenville O				
Glen Murray	Glenmore			35 00		
Glennevis						
Glen Norman   Glengarry   O   98 50   48 00   Clen Oak   Middlesex, W.R.   O   29 00   35 00   Clenora   Souris   M   160 90   56 00   6 00   6 00   a Glenora   Inverness   N.S.   12 00   29 16   Clenora   Glenora   Inverness   N.S.   12 00   29 16   Clenora   Glenora   Gle						
$ \begin{array}{c ccccccccccccccccccccccccccccccccccc$	Glen Norman	Glengarry O		48 00		
a Glenora.         Inverness.         N.S.         12 00         29 16           Glenor Falls.         Inverness.         N.S.         19 60         35 00           Glen Orchard.         Muskoka.         0         57 50         35 00           Glen Orchard.         Halton.         0         57 50         35 00           Glen Porter.         Northumberland.         N.B.         300         35 00           Glen Porter.         Northumberland.         N.B.         300         35 00           Glen Rae.         Lambton, E.R.         0         131 00         58 00         6 00           Glen Road.         Antigonishe.         N.S.         11 00         35 00         6 00           Glen Ross.         Battleford.         Sask.         29 12         35 00         6 00           Glen Ross.         Hastings, W.R.         0         287 30         445 00         6 00           Glen Sandfield.         Glengarry.         0         176 10         70 00         6 00           Glen Sandfield.         Glengarry.         0         151 64         68 00         6 00           Glen Stewart.         Dundas.         0         125 43         60 00         6 00		Middlesex, W.R O				
Glenora Falls		Inverness NS				
Glen Orchard		InvernessN.S				
$\begin{array}{c ccccccccccccccccccccccccccccccccccc$		MuskokaO				
$\begin{array}{c ccccccccccccccccccccccccccccccccccc$		Stormont O				
$ \begin{array}{c ccccccccccccccccccccccccccccccccccc$	Glen Porter	NorthumberlandN.B				
6 Glenrose.         Battleford.         Sask         29 12         35 00           Glen Ross         Hastings, W.R.         O         287 30         †45 00           Glenroy.         Glengarry         O         176 10         70 00         6 00           Glen Sandfield         Glengarry         O         151 64         68 00         6 00           Glen Shee         Norfolk         O         38 75         †55 00         6 00           Glen Smail         Grenville         O         44 05         35 00         6 00           Glen Stewart         Dundas         O         125 43         60 00         6 00           Glen Sutton         Brome         Q         241 23         137 00         13 00           Glen Sutton         Brome         Q         241 23         137 00         13 00           Glen Vitus         Kings & Albert         N.B         43 45         35 00         35 00           Glen Vig (Pleasant Valley)         Antigonishe         N.S         12 70         35 00         36 00           Glen Vig (Pleasant Valley)         Antigonishe         N.S         12 70         35 00         35 00           Glen Valley         Regina         Sask	Glen Rae					
Glen Ross         Hastings, W.R.         O         287 30         +45 00            Glenroy.         Glengarry         O         176 10         70 00         6 00            Glen Sandfield         Glengarry         O         151 64         68 00         6 00            Glen Smail         Grenville         O         38 75         +55 00	b Glenrose					
Glen Sandfield         Glengarry         O         151 64         68 00         6 00           Glenshee         Norfolk         O         38 75         ††55 00            Glen Smail         Grenville         O         44 05         35 00            Glen Stewart         Dundas         O         125 43         60 00         6 00           Glen Sutton         Brome         Q         241 23         137 00         13 00           Glen Titus         Kings & Albert         N.B         43 45         35 00            Glen Uig (Pleasant Valley)         Antigonishe         N.S         12 70         35 00            Glen Uig (Pleasant Valley)         Antigonishe         N.S         12 70         35 00            Glen Valle         Frontenac         O         75 72         37 00            Glen Valley         Regina         Sask         30 09         35 00            Glen Valley         Regina         Sask         30 09         35 00            Glen Valley         New Westminster         B.C         46 00         35 00            Glen Vile         Lanark, S.R.	Glen Ross	Hastings, W.RO	287 30	+45 00		
Glenshee         Norfolk         O         38 75         ++55 00           Glen Smail         Grenville         O         44 05         35 00         Gen Smail           Glen Stewart         Dundas         O         125 43         60 00         6 00           Glen Sutton         Brome         Q         241 23         137 00         13 00           Glen Titus         Kings & Albert         N.B         43 45         35 00         0           b Glening         Moosejaw         Sask         32 75         17 50         0           Glen Uig (Pleasant Valley)         Antigonishe         N.S         12 70         35 00         0           Glenvale         Frontenac         O         75 72         37 00         0           Glenvale         Westmoreland         N.B         8 00         35 00         0           Glen Valley         Regina         Sask         30 09         35 00         0           Glen Valley         New Westminster         B.C         46 00         35 00         0           Glen Viley         Lanark, S.R.         O         29 50         35 00         0           Glenview         Macleod         Alta         47 80         <	Glenroy	GlengarryO	176 10			
$ \begin{array}{c ccccccccccccccccccccccccccccccccccc$						
Glen Sutton     Brome     Q     241 23     137 00     13 00       Glen Titus     Kings & Albert     N.B     43 45     35 00     b       b Glening     Moosejaw     Sask     32 75     17 50     c       Glen Uig (Pleasant Valley)     Antigonishe     N.S     12 70     35 00     c       Glenvale     Frontenac     O     75 72     37 00     c       Glenvale     Westmoreland     N.B     8 00     35 00     c       Glen Valley     Regina     Sask     30 09     35 00     c       Glen Valley     New Westminster     B.C     46 00     35 00     c       Glen Valley     Lanark     S.R     0     29 50     35 00     c       Glen Vile     Lanark     S.R     0     29 50     35 00     c       Glenview     Macleod     Alta     47 80     35 00     c       Glenville     York     N.R     0     35 00     d       Glenville     Inverness     N.S     42 00     ++47 00	Glen Smail	GrenvilleO	44 05	35 00		
$\begin{array}{c ccccccccccccccccccccccccccccccccccc$	Glen Stewart					
$ \begin{array}{c ccccccccccccccccccccccccccccccccccc$		Kings & Albert. N B				
Antigonishe   N.S   12 70   35 00   Glenvale   Frontenac   O   75 72   37 00   Glenvale   Westmoreland   N.B   8 00   35 00   Glen Valley   Regina   Sask   30 09   35 00   Glen Valley   New Westminster   B.C   46 00   35 00   Glen Valley   Lanark, S.R.   O   29 50   35 00   Glen View   Lanark, S.R.   O   29 50   35 00   Glenview   Macleod   Alta   47 80   35 00   Glenville   Stanstead   Q   125 00   d114 00   d9 00   Glenville   York, N.R.   O   34 00   35 00   Glenville   Inverness   N.S   42 00   ††47 00   Glenville   Inverness   N.S   42 00   ††47 00   Glenville   Stanstead   Stanstead   Stanstead   Stanstead   Stanstead   Stanstead   Stanstead   Stanstead   Stanstead   Stanstead   Stanstead   Stanstead   Stanstead   Stanstead   Stanstead   Stanstead   Stanstead   Stanstead   Stanstead   Stanstead   Stanstead   Stanstead   Stanstead   Stanstead   Stanstead   Stanstead   Stanstead   Stanstead   Stanstead   Stanstead   Stanstead   Stanstead   Stanstead   Stanstead   Stanstead   Stanstead   Stanstead   Stanstead   Stanstead   Stanstead   Stanstead   Stanstead   Stanstead   Stanstead   Stanstead   Stanstead   Stanstead   Stanstead   Stanstead   Stanstead   Stanstead   Stanstead   Stanstead   Stanstead   Stanstead   Stanstead   Stanstead   Stanstead   Stanstead   Stanstead   Stanstead   Stanstead   Stanstead   Stanstead   Stanstead   Stanstead   Stanstead   Stanstead   Stanstead   Stanstead   Stanstead   Stanstead   Stanstead   Stanstead   Stanstead   Stanstead   Stanstead   Stanstead   Stanstead   Stanstead   Stanstead   Stanstead   Stanstead   Stanstead   Stanstead   Stanstead   Stanstead   Stanstead   Stanstead   Stanstead   Stanstead   Stanstead   Stanstead   Stanstead   Stanstead   Stanstead   Stanstead   Stanstead   Stanstead   Stanstead   Stanstead   Stanstead   Stanstead   Stanstead   Stanstead   Stanstead   Stanstead   Stanstead   Stanstead   Stanstead   Stanstead   Stanstead   Stanstead   Stanstead   Stanstead   Stanstead   Stanstead   Stanstead   Stanstead   Stanstead   Stanstead   Stanstead   Stanst	<i>b</i> Glening	Moosejaw Sask	32.75			
Glenvale         Westmoreland         N.B.         8 00         35 00           Glen Valley         Regina         Sask         30 09         35 00           Glen Valley         New Westminster         B.C.         46 00         35 00           Glen View         Lanark, S.R.         0         29 50         35 00           Glenview         Macleod         Alta         47 80         35 00           qGlenvilla         Stanstead         Q         125 00         d114 00         d9 00           Glenville         York, N.R.         O         34 00         35 00         Clenville           Glenville         Inverness         N.S.         42 00         ++47 00         Clenville	Glen Uig (Pleasant Valley)					
Glen Valley         Regina         Sask         30 09         35 00           Glen Valley         New Westminster         E.C         46 00         35 00           Glen View         Lanark, S.R.         0         29 50         35 00           Glenview         Macleod         Alta         47 80         35 00           Glenvilla         Stanstead         Q         125 00         d114 00         d9 00           Glenville         York, N.R         O         34 00         35 00         0           Glenville         Inverness         N.S         42 00         ++47 00         0		Westmoreland N B				
Glen View         Lanark, S.R.         O         29 50         35 00           Glenview         Macleod.         Alta         47 80         35 00           QClenvilla.         Stanstead.         Q         125 00         d114 00         .d9 00           Glenville         York, N.R.         O         34 00         35 00            Glenville         Inverness         N.S         42 00         ††47 00	Glen Valley	ReginaSask	30 09	35 00		
$ \begin{array}{c ccccccccccccccccccccccccccccccccccc$	Glen Valley					
$ \begin{array}{c ccccccccccccccccccccccccccccccccccc$		Macleod				
Glenville         York, N.R.         O         34 00         35 00            Glenville         Inverness         N.S         42 00         ++47 00	qGlenvilla	StansteadQ	125 00	d114 00		
	Glenville	York, N.RO				
					a Includ	ing \$1.73

 $\begin{array}{c} c \ {\rm Opened \ 1\text{-}6\text{-}08.} & * \ {\rm Summer \ office.} & a \ {\rm Opened \ 1\text{-}6\text{-}08.} & b \ {\rm Opened \ 1\text{-}10\text{-}08.} & q \ {\rm Including \ \$1.73} \\ {\rm arrears.} & v \ {\rm Including \ \$9 \ night \ allowance.} & + \ {\rm Including \ \$10 \ night \ allowance.} & + \ {\rm Including \ \$20} \\ {\rm night \ allowance.} & * \ {\rm \$10 \ of \ which \ is \ arrears.} & + \ {\rm \$11 \ ncluding \ \$12 \ night \ allowance.} & d \ {\rm Including \ \$51 \ arrears.} \\ {\rm of \ salary \ and \ \$3 \ arrears \ of \ rent.} \\ \end{array}$ 

### APPENDIX D-Continued.

				1	
Name of Post Office.	Electoral District.	Revenue.	Salary (based on revenue of previous year).	Forward Allow- ance.	Rent Allow- ance.
		S ets.	\$ cts.	\$ cts.	\$ cts.
Glen Walter	Glengarry O	54 25	35 00	1	
e Glenwherry	AssiniboiaSask	e 9 00			
Glen William	Kings P.E.I	33 87	35 00		
Glen Willow	Middlesex, W.RO	23 75	35 00 35 00		
Glenwood	New Westminster B.C	50 00 47 55	35 00		
Glenwood, lot 8.	Kings & AlbertN.B PrinceP.E.I	70 30	44 00		
Glenwood Station	Kent, W.RO	140 00	60 00		
Glidehurst	Stratheona Alta	11 00	35 00		
Gobeil	Charlevoix Q	28 25	35 00		
Goble's	Oxford, N.R	226 60 45 22	‡130 00 †45 00		13 00
Godbout Godfrey	Chicoutini & Saguenay. Q FrontenacO	226 20	113 00	4 00	13 00
Godolphin	Northumberland, E.R. O	24 00	35 00		13 00
Goff's	HalifaxN.S	50 50	+++47 00	3 00	
* Go Home	Simcoe, E.R	229 20	76 00		
Golburn Valley	Prince AlbertSask	19 83	35 00		
Gold Brook	North Cape Breton & Vic-	50 20	*36 73		
c Golden Bay	Richmond and Wolfe. Q	5 00	2 91		
Goldenburgh	Algoma, E.R	15 00	35 00		
Golden Grove	St. John N.B	7 50	35 00		
Golden Grove Mills	St. JohnN.B	8 00	35 00		
Golden Plain	AssaSask	108 50 11 00	42 00 17 50		
a Golden Ridge	Carleton N.B. Edmonton Alta	10 00	35 00		
Golden Stream.	Portage la Prairie M	48 00	35 00		
Golden Valley	Parry Sound O	149 38	55 00		6 00
Goldfield	Stormont O Lunenburg N.S	20 00	35 00		
Gold River	LunenburgN.S	190 65	100 00		6 00
Gold Rock	Thunder Bay & Rainy	314 50	158 00		19 00
Goldsmith	River	17 00	35 00		
Goldstone Station	Essex, S.RO Wellington, N.RO	35 70	35 00		9
Goldstream	NanaimeB.C	79 95	50 00		
Goldwin	Pontiae	33 25	35 00		19.00
Golspie	Oxford, N.RO	226 50 49 30	129 00 37 00		13 00
Gondola Point	Kings & AlbertN.B SelkirkM	216 50	88 00		
Good Corner	Carleton		35 00		
Good Hope.	VictoriaAlta		35 00		
Goodwin Mill	GloucesterN.B	30 00	35 00		
Gooseberry Cove	St. John N. B		35 00		
Goose Creek	St. JohnN.B	17 50 122 66	35 00 35 00	3 60	
Goose Lake	Regina	6 00	35 00		
b Gopher Head.	Red DeerAlta		11 66		
Gordon	Qu'Appelle Sask	9 00	35 00		
Gordon	Essex, S.RO	159 70	†90 00 25 00		
Gordon Head.		70 95	35 00 91 00	5 00	
Gordon Lake	Algoma, W.R		40 00	5 00	
Gordonville	CarletonN.B Wellington, N.RO	79 00	35 00		
Gore	HantsX.S	114 75	++76 00	5 00	6.00
Gore	HantsX.S Richmond & WolfeQ	82 50	35 00		
	Grey, E.R	42 00	35 00 35 00		
Gorlitz	MackenzieSask	11 94	99 OO		

### APPENDIX D-Continued.

Name of Post Office.	Electoral District.	Revenue.	Salary (based on revenue of previous year).	Forward Allow- ance.	Rent Allow- ance.
		\$ ets.	\$ cts.	\$ ets.	\$ cts.
Gorman	Renfrew, S.RO York, C.RO	$\begin{array}{c ccccccccccccccccccccccccccccccccccc$	35 00 106 00		13 00
Gosford	PortneufQ	9 99	35 00		
Goshen	Kings & AlbertN.B	7 00	35 00	3 00	
Goshen Road.	GuysboroughN.S Richmond & WolfeQ	$ \begin{array}{c ccccccccccccccccccccccccccccccccccc$	*52 00 35 00		
Goschen.	AssaSask	31 00	35 00		
Gosport	Lennox & Addington O	41 00	35 00		
Gosselin's Mills	ComptonQ	31 25 38 00	35 00		
Goulais Bay	Compton	48 57	$\begin{array}{cccccccccccccccccccccccccccccccccccc$		
Gould	Compton	235 95	++144 00	14 00	13 00
Gould Station	Compton Q	77 50	45 00		
Goupil	Drum'nd & Arthabaska Q	$\begin{array}{c} 3 & 00 \\ 144 & 20 \end{array}$	$\begin{array}{c} 35 \ 00 \\ 72 \ 50 \end{array}$		6 00
Gourock	Wellington, S.RO KingsP.E.I	40 00	35 00		0 00
Gowanstown	Kings	159 75	77 00	40 00	6 00
d Gowganda	NipissingOnt	d200 03			
Gowland Mountain	Mackenzie Sask Kings & Albert N.B	13 75 14 50	35 00 35 00		
c Gowrie	Battleford Sask	18 69	20 44		
Gowrie	Perth, S.RO	33 00	35 00		
Graburn	Medicine HatAlta	53 09	35 00		
Grafton	Carleton N.B Kings N.S	$ \begin{array}{r} 84.75 \\ 266.50 \end{array} $	40 00 116 00		
Graham	VaudreuilQ	104 50	1+74 00		6 00
Graham	BrockvilleO	21 50	35 00		
Graham's Road	QueensP.E.I	$\begin{array}{c} 43.72 \\ 49.00 \end{array}$	35 00 35 00		
Grainfield	PeelO NorthumberlandN.B	33 00	35 00		
Grainland	Strathcona Alta	68 01	38 00		
a Graminia	EdmontonAlta	29 91	29 16		
b Gramont	LabelleQ SheffordQ	$\frac{22}{18} \frac{22}{00}$	$1597 \\ 3500$		
Grande Anse.	RichmondN.S	48 00	34 50		
Grande Bay	Kings & Albert N.B	263 94	77 00		6 00
Grand Bernier	St. Johns & IbervilleQ Two MountainsQ	68 00 11 00	35 00 35 00		
Grande Clairière	Souris	108 00	40 00		
Grand Désert	HalifaxN.S	64 00	35 00		
Grande Frenière	Two MountainsQ	135 60	53 00		
Grand Grève	Richmond N.S Beauce Q	$ \begin{array}{r} 25 & 00 \\ 54 & 25 \end{array} $	§ 45 00 35 00		
Grande Pointe	Provencher	71 50	68 00	3 00	6 00
Grande Prairie	Yale & CaribooB.C	120 80	55 50		
Grande Falls Portage	BeauceQ VictoriaN.B	23 00 13 00	35 00 35 00		
Grands Fonds	CharlevoixQ	6 00	35 00		
Grandigue	KentN.B	63 00	35 00	3 00	
Grandique Ferry	Richmond N.S	24 00	35 00 35 00		
Grand Lake StationGrand Mira, North	HalifaxN.S South Cape BretonN.S	$12 00 \\ 10 00$	35 00		
Grand Mira, South	South Cape BretonN.S	11 00	35 00		
Grand Narrows	North Cape Breton and	100 50	00.00		0.00
Grand Pabos	VietoriaN.S GaspéQ	190 50 151 50	82 00 ++98 00	5 00	6 00
Grand Pabos, West.	Gaspé	33 75	35 00		
1 C - 1:t f			·	. @10 night	- 11 - man oo

d Credit for a new office not yet opened. c Opened 31-8-08. * Including \$12 night allowance. † Including \$20 night allowance. a Opened 1-6-08. b Opened 17-10-08. § Including \$10 night allowance.

#### APPENDIX D-Continued.

# NON-ACCOUNTING Post Offices—Revenue. Salaries and Allowances—Continued.

	1				
Name of Post Office.	Electoral District.	Revenue.	Salary (based on revenue of previous year).	Forward Allow- ance.	Rent Allow- ance.
		\$ cts.	\$ cts.	\$ ets.	\$ cts.
Grand Pré	MaskinongéQ	32 50	35 00		
Grand PréGrand Rang.	Dorchester	50 15 23 25	35 00 35 00	3 00	
Grand Rapids	Richmond. N.S	26 00	35 00		
Grand St. Esprit	NicoletQ	166 90	†64 00		3 00
Grand St. Louis	Nicolet Q	15 00	35 00		
Grande Tracadie	QueensP.E.1	53 00 244 75	35 00 170 00		19 00
Grandview	York N.B	88 00	53 00		0.00
Grandview	Queens	69 75	35 00	3 50	
Grange		8 75	35 00 35 00		
Granger	Kent N B	28 75 43 61	±36 55		
Granite Creek	Yale & CaribooB.C	94 60	60 00		6 00
Granite Hill	Parry Sound	41 50	35 00	5 00	
Granite Hill	York	50 00 173 25	35 00 89 00		6 00
Graniteville	Russell	26 70	35 00		
Grant	WestmorelandN.B	49 00	35 00		
Grantham	Comox AtlinB.C	18 00 41 00	35 00 35 00		
Granthurst	Oxford, N.RO DundasO	161 75	79 00		
Granton	PictouN.S	5 00	35 00		
Grant's Corners	Glengarry	61 41	35 00		
c Grantville	RichmondN.S QueensP.E.I	37 83 79 85	32 08 35 00		
Grasset	Algoma, E.R	5 00	35 00		
a Grasshill	Victoria & Haliburton. O	59 75	24 47		
Grassmere	MuskokaO	14 00 111 00	+37 00 35 00		
Grass River	Dauphin M Medicine Hat Alta	626 05	±164 00		
Grassie	LincolnO	142 00	65 00	8 00	
Grattan	NorthumberlandN. B	15 40	35 00		
Grattan	Renfrew, S.RO PrescottO	121 08 47 50	63 00 35 00		0 00
Gravelbourg	Moosejaw Sask	133 80	35 00		
Gravel Hill	Stormont	45 55	35 00		
Gray	Regina Sask	38 00 61 33	35 00 35 00		
Gray Creek	KootenayB.C Peterboro', E.RO	15 00	35 00		
Graytown	Qu'Appelle Sask	114 80	87 00		6 00
Great Deer	Sask Sask	114 43	34 50		
Great Desert	Nipissing Q Argenteuil Q	51 00 110 71	35 00 58 00		
Greeley	Russell	95 50	44 00		
Greenbank	Ontario, S.R	302 45	124 00		13 00
Green Bay	Aigoma, E.R	60 00 177 35	35 00 80 00		6 00
Greenbush Greenbush		9 00	35 00		
b Green Court	EdmontonAlta	69 21	26 25		
Greendale	AntigonisheN.S	8 00	35 00 35 00		
Greenfield	Shelburne & Oueens N S	61 40 189 13	86 00	3 00	6 00
	ColchesterN.S	30 50	35 00		
Greenneid					
GreenfieldGreenfield	Kings P. E. I	8 97	35 00		
Greenfield & Green Glade Green Harbour	Kings P. E. I Stratheona Alta	8 97 31 41 67 19	35 00 24 91 35 00		

c Opened 1-5-08. † Including \$12 night allowance. ‡ \$1.55 arrears. a Re-opened 22-7-08. b Opened 1-7-08. c Opened 15-7-08. † Including \$2 special salary allowance. ‡ Including \$35 night allowance.

#### APPENDIX D-Continued.

Name of Post Office.	Electoral District.	Revenue.	Salary (based on revenue of previous year).	Forward Allow- ance.	Rent Allow- ance.
		\$ cts.	\$ cts.	\$ ets.	\$ cts
Green Hill	PictouN.S	33 20	35 00		
Green Hill	York	1 94	35 00		
Green Lake	Prince Albert Sask York N.B	$61 50 \\ 22 50$	$\begin{array}{cccccccccccccccccccccccccccccccccccc$		
Greenland	AnnapolisN.S	25 00	35 00		
Greenland	ProvencherM	52 00	35 00		
GreenlawnGreenlay	Victoria Alta   Richmond & WolfeQ	39 75 178 44	35 00 86 00		6 00
Greenmount	Prince P.E.I	39 00	35 00		
Greenock	Bruce, S.R	159 18	57 00		6 00
d Green Park	Wellington, N.RO Prince Edward O	$\begin{array}{c} 16 & 75 \\ 41 & 00 \end{array}$	17 50 ++47 00		
Green Point	GloucesterN.B	143 41	81 00		6 00
Green Ridge	Provencher M	96 60	45 00	1 41	
Green River	TémiscouataQ Ontario, S.RO	33 55 198 47	35 00 87 00		6 00
Green River	VictoriaN B	259 50	96 00		
Green Road	CarletonN.B	26 75	35 00		
Green's Brook	PictouN.S ColchesterN.S	22 50 40 00	35 00 35 00		
Greensworth	Victoria Alta	c8 00	33 00		
Greenvale	PietouN.S	6 00	35 00		
Green Valley	Kings P.E.I	$13 07 \\ 162 22$	35 00 73 00	40 00	6 00
Green Valley	Glengarry O Hastings, E.R O	65 25	35 00	40 00	0.00
Greenville Station	CumberlandN.S	60 25	35 00	7 00	
Greenway	Huron, S.R	$\begin{array}{c} 253 \ 10 \\ 223 \ 50 \end{array}$	96 00 88 00	30 00	6 00 6 00
Greenway	Souris M  Kings P.E.I	13 25	35 00	30 00	
Greenwich Hill	Kings & AlbertN.B	113 00	38 00		
Greenwich Ridge	Kings N.S	22 00	35 00		
Greenwood	SelkirkM KingsN.S	$\frac{34}{24} \frac{50}{40}$	35 00 35 00		
Greer	St. John N. B	32 50	35 00		
Greer Mount	PontiaeQ	40 35	35 00	12 00	6 00
Gregory	MuskokaO BrockvilleO	$165 55 \\ 83 22$	67 50 46 00	12 00	
Grenfel	Simcoe, N.R	26 00	35 00		
Grenier	BeauceQ	34 50	$\begin{array}{cccccccccccccccccccccccccccccccccccc$		
a Grennon	Bruce, N.RO	$\frac{16}{26} \frac{91}{05}$	35 00		
Gretna	Lennox & Addington. O	22 00	35 00		
Grey	Grey, N.R	31 00	35 00		9.50
b Grey Siding	Nipissing O Kings & AlbertN.B	43 87 57 85	42 00 35 00		3 50
c Greystones	Prince Albert Sask	7 00	7 10		
Greywood	Annapolis N.S.	39 00	35 00		
Griersford	Renfrew, N.RO MacleodAlta	17 77 31 00	35 00 35 00		
Griersville	Grey, N.RO	57 25	35 00		
Griffin.	AssaSask	232 53	35 00		
Griffin	StansteadQ GaspéQ	$\begin{array}{ccc} 25 & 00 \\ 204 & 05 \end{array}$	35 00 +112 00		6 00
Griffin's Corners	Elgin, E.RO	39 00	j 40 00		
Griffith	Renfrew, S.R	104 60	57 00	22 00	6 00
Grimsby Centre	LincolnO	$\begin{array}{c} 21 & 00 \\ 445 & 00 \end{array}$	$\begin{vmatrix} 35 & 00 \\ 221 & 50 \end{vmatrix}$		
*Grimsby Park	Lincoln	440 00	221 00		20 00

d Opened 1-10-'08. e Credit for a new office not yet opened.  $+\dagger$  Including \$12 night allowance. a Opened 1-9-08. b Closed 27-6-08 ; re-opened 1-9-08. e Opened 18-1-09. * Summer office. + Including \$20 night allowance. j Including \$5 night allowance.

### APPENDIX D-Continued.

Name of Post Office.	Electoral District.	Revenue.	Salary (based on revenue of previous year.)	Forward Allow-ance.	Rent Allow- ance.
		\$ ets.	S ets.	\$ ets.	\$ ets.
Grimsthorpe	Algoma, E.R	68 75	35 00		
Grimston	Grey, S.R	19 00	35 00		
Grondines Est	PortneufQ	52 00	35 00		
Grondines Station	PortneufQ	36 16 21 55	$\begin{array}{cccccccccccccccccccccccccccccccccccc$		
Gros Morne	GaspéQ Medicine HatAlta	32 75	35 00		
Grosses Coques	Digby N.S	150 75	63 00		6 00
Grosses Roches	RimouskiQ	69 75	36 50		
Grosvenor	GuysboroughN.S	12 00	35 00		
Gros Pin	QuebecQ AlbertaAlta	50 11	‡36 73		
d Grove	Essex, S.RO	41 11	32 08		
Grove Park	Qu'AppelleSask	13 00	35 00		
Grovesend	Elgin, E.R O	69 85	35 00		
Groves Point	North Cape Breton and	00 50	0× 0		
Groveton	VictoriaN.S Grenville	20 50 44 88	$\frac{35}{35} \frac{00}{00}$		
Grund	SourisM	17 00	35 00		
Grünthal	Provencher M	130 05	50 00	3 00	3 00
Gueguen	KentN.B	50 00	35 00		
Guernsey.	HumboldtSask	496 25 15 00	<i>i</i> 150 68 35 00		g 18 40
Guienne	Peterborough, E.R O Rimouski Q	76 34	++50 78		
Guilds	Kent, W.RÖ	129 50	70 00		6 00
Guimond	Kent N.B	27 25	35 00		
Guite	Bonaventure Q	34 30	35 00		
Gulf Shore	CumberlandN.S	25 00 39 25	35 00		
Gull Creek		46 50	+++45 00 35 00		
Gully	Battleford Sask	20 00	35 00		
Gunning Cove	Shelburne & Queens. N.S.	135 50	68 00	3 00	6.00
Gunter	Hastings, E.RO	430 79	128 00	3 00	13 09
Gunton	Selkirk M	253 88 35 25	95 00 35 00		6 00
GuteliusGuthrie	Singoe, N.B. O	58 35	35 00		
Guthrie	MissisquoiQ	47 50	35 00		
Guysborough	Norfolk	184 25	93 00		6 00
	GuysboroughN.S	54 25 5 80	35 00 35 00	3 00	
Gwynne	StratheonaAlta HaldimandO	36 10	35 00		
Gypsum Mines	Dauphin M	48 50	35 00		
**	*	9			
ADEDALEHI	Chan C D	43 00	95 00		
	Grey, S.RO' Kings N.S	13 20	35 00 35 00		
Hackett's Cove.	Halifax	117 00	c62 00		
	MoosejawSask	99.77	35 00		
Haddo	Dundas	59 00	35 00		
Hadlington	Peterborough, E.KO	22 65 104 45	35 00 67 00		6.00
Hadlow Cove	NanaïmoB.C	49 25	35 00		0.00
Hagensborg	Comox Atlin B.C	83 83	35 00	*8 50	
Hagerman's Corners	York, C.R	71 20	39 00		
Haglot	HumboldtSask	73 50	44 00		
Hainsville Hairy Hill		114 32 57 77	61 00 35 00	4.00	6.00
ARGULY IIIII			35 00		

d Opened 1-8-08.  $\epsilon$  Opened 1-5-08. ‡ Including \$1.73 arrears. i Including \$34.18 arrears. † Including \$16 night allowance. ††† Including \$10 night allowance. g Including \$5.40 arrears. † Including \$2.50 arrears.  $\epsilon$  Including \$6 night allowance for summer season 1908.

#### APPENDIX D-Continued.

Name of Post Office.	Electoral District.	Revenue.	Salary (based on revenue of previous year).	Forward Allow- ance.	Rent Allow- ance.
		\$ cts.	\$ cts.	\$ cts.	\$ ets.
Halcomb	NorthumberlandN.B		35 00		[ · · · · · · · · · · ·
Halero	Prince Albert Sask SaskSask	22 00 59 31	$\begin{array}{c c} 35 & 00 \\ 36 & 00 \end{array}$		
Haldane Hill	Parry Sound	71 50	†45 00		
Haldimand	GaspéQ	92 96	±60 00		
Half Island Cove	GuysboroughN.S.	70 50	††51 00		
Halfway	Nipissing	134 50	84 00		6 00
Halfway Brook	ColchesterN.S	$   \begin{array}{c}     31 \ 50 \\     61 \ 75   \end{array} $	35 00 ‡47 00	3 00	
Halfway Cove	GuysboroughN.S EdmontonAlta	34 75	35 00		
Halfway River Station	CumberlandN.S	55 00	35 00	14 00	
Haliburton		64 20	35 00		
Hallerton	HuntingdonQ	85 00	54 00		6 00
Halloway	Hastings, E.R	97 10	50 00	16.00	
Hall's Bridge	Peterborough, W. K U	$\begin{vmatrix} 289 & 40 \\ 75 & 45 \end{vmatrix}$	146 00 35 00	16 00	13 00
Hall's Harbour	Kings N.S	72 50	35 00		
Hall's Harbour	Victoria & Haliburton. O	42 50	+45 00		
Hall's Mills	Lanark, N.R	58 75	35 00		
Hall's Prairie	New Westminster B.C	103 42	50 00		
Hall's Stream		$\begin{array}{c c} 36 & 72 \\ 233 & 18 \end{array}$	35 00 115 00	5 00	13.00
Hallville		11 00	35 00		
Halstead	DauphinM	4 00	35 00		
Halston	Hastings, E.R	31 50	35 00		
Halversen	PontiacQ	50 75	35 00		
Hamar	AssaSask	64 50	35 00		
Hamelin	Portneuf Q	$\begin{array}{c c} 32 & 00 \\ 162 & 40 \end{array}$	35 00 75 00		
*Hamill's Point	MuskokaO PrinceP.E.I	55 73	35 00		
Hamilton Beach	WentworthO	155 40	67 00		
Hamilton Cove	Chicoutimi & Saguenay, O	122 48	v129 00	6 00	6 00
Hamilton Mountain	Sunbury & QueensN.B Hamilton, WO Sincoe, E.RO	25 00	35 00		
Hamilton, sub-office No. 7	Hamilton, WO	175 66	04.00		
Hamlet Hammonds' Plains	Simcoe, E.K	155 77 46 45	84 00 +++ 45 00		
Hammondvale	HalifaxN.S Kings & AlbertN.B	34 00	40 00	8 00	
Hamona	SaltcoatsSask	45 63	35 00		
Hampden	Grey, S.R	57 75	35 00		
Hampshire	QueensP.E.I	27 00	35 00		
Hampshire Mills Hampstead	Simcoe, E.R	54 00 190 00	35 00		
Hampton	QueensP.E.I	185 30	88 00	8 00	13 00
Hampton	Annapolis		100 00	8 00	13 00
Hamrlik	Dauphin M	17 25	35 00		
Hamtown	York N. B	26 25	35 00		
Hanbury	Nipissing	143 00	57 00		
Hanbury Hanceville	Vale & Caribao P.C.	339 50 110 75	105 00 50 00	12 00	
b Hand Hills	Medicine Hat Alta	b10 00	30 00	12 00	
b Hand Hills	Qu'Appelle Sask	15 38	35 00		
Haneyville	Red Deer Alta	233 12	35 00		
Hanford Brook	St. JohnN.B	14 00	35 00		
Hanlan			35 00 41 00	93.75	
HanlanHannon	WentworthO	$\frac{115}{106} \frac{85}{50}$	50 00	23 75	H+7 50
+ Including \$10 might allowers			+ Includir		

 $[\]dagger$  Including \$10 night allowance.  $\ddagger$  Including \$12 night allowance.  $\dagger$  Including \$15 night allowance. *Summer office. b Credit for a new office not yet opened.  $\parallel$  For revenue, etc., See Appendix Hamilton Sub-offices, etc. v Including \$20 winter allowance; and \$25 special winter allowance. t Including \$1.50 arrears. t Including \$1.00 night allowance. t Including \$1.00 night allowance. t

#### APPENDIX D-Continued.

Name of Post Office.	Electoral District.	Revenue.	Salary (based on revenue of previous year.)	Forward Allow-	Rent Allow- ance.
		\$ cts.	\$ cts.	\$ cts.	\$ cts
Iansford	CumberlandN.S	81 00	54 00		6 00
Ianson	AssaSask	$\begin{array}{ccc} 25 & 00 \\ 36 & 00 \end{array}$	35 00 35 00		
Hanwell	York N.B Moosejaw Sask	53 00	23 33		
Happy Valley		40 66	35 00		
larbledown	Comox Atlin B.C	21 53	35 00		
Iarbord		156 75	64 00		6 00
Iarbour-Road	AntigonisheN.S	34 50 150 00	35 00 66 00		
Harbourville		85 56	62 50	4 00	
Hardwicke	Northumberland N. B	110 50	77 00		6 00
Hardwood Flat	Compton Q	22 00	35 00		
Hardwood Hills	Richmond & WolfeQ	20 00	23 33		
Hardwood Lake		10 00 13 00	35 00 35 00		
Harewood		47 25	35 00		
Harkaway	Grey, E.R	172 00	56 00		
Harker		34 29	35 00		
farkness		$13 \ 40 \ 170 \ 00$	35 00 68 00		
Harley		195 00	90 00	72 00	6 00
Harley Road		17 00	35 00		
Harlington	DauphinM	90 20	35 00		
Harlock		46 90	35 00		
Iarlowe     Iarmattan		55 00 73 90	$\begin{array}{cccccccccccccccccccccccccccccccccccc$		
Harmony	Algoma, W.RO	45 44	35 00		
Harmony	KingsN.S	29 00	35 00		
Harmony Lot 13	Prince P.E.I	19 00	35 00		
Harmony Mills		66 25	35 00		
Harold	Lanark S R	102 67 122 44	$\frac{43\ 00}{60\ 00}$		
Harper's Camp	Yale & CaribouB.C	84 98	44 00		
Harper's Corners	Wentworth O	37 00	35 00		
Harperville	MacdonaldM	13 00	35 00		
Harpley Harrigan Cove		$61 00 \\ 129 30$	35 00 69 00		
Iarrington.		16 00	35 00		
Harrington East	ArgenteuilQ	171 90	92 00	16 00	
Harrington Harbour		17 00	35 00	1.00	
Iarrison		189 92 24 00	61 50 35 00	1 60	6 00
Iarrison's Corners		127 86	63 00	1 10	
Harrison Road	CumberlandX.S	22 00	35 00		
Harrison Settlement	CumberlandN.S	19 00	35 00		
Harrisville	WestmorelandN.B	38 00 293 57	35 00		19 00
Harrowby	Parry Sound	13 00	114 00 35 00		15 00
Hartfield		34 98	35 00		
Hartford	Norfolk	185 91	87 00		6.00
Hartford	Cumberland N.S	162 52	69 00		6 00
Hartford		24 00 #10 00	35 00		
Hartington	Frontenac. O	173 41	73 00	8 00	6.00
Hartley	Victoria & Haliburton O	123 31	62 00		
fartington. fartley fartley Bay.	Comox AtlinB.C	65 10	44 00		
Hartsburg	Battleford Sask	34 00	30 66		
				1	
a Opened 1-8-08. † Includin	g \$12 night allowance.	p Opened	1 1 /1 1 0 0 0	# Cre lit	C .

# APPENDIX D-Continued.

Name of 'Post Office.	Electoral District.	Revenue.	Salary (based on revenue of previous year).	Forward Allow- ance.	Rent Allow- ance.
	-	\$ cts.	\$ cts.	\$ cts.	\$ cts.
Hartsville Hartville Harvard Lakes. Harvey Bank Harwood. Harwood. Harwood Plains. Haseville. b Haskett Hassett. Hastings. Hastings. Hastings. Hastings Coulee. Hatchley Station Hatfield Point. Hatherton. Hatzie Prairie Haultain Hauteur Havelock Havendale Havergal. Hawkeye. Hawthorne. Hawthorne. Hawthorne. Hay Bay Hayburn. Hay Cove. Hay Creek Haydon. Hayesville Hayfield v Hayfield Station a Haynes. Hay's River Haywood. Hazel Brook Hazel Bluff Hazel Grove Hazel Land. Hazel Ridge Hazel Grove Hazel Land. Hazel Wood Hazelwood Hazelwood Hazelwood Hazelwood Hazelwood Hazelwood Hazelwood Hazel Grove Hazel Corores. Headford. Head Lake. Head of Cardigan. Head of Chezzetcook.	Queens P.E.I Hants N.S Inverness N.S Inverness N.S Kings & Albert N.B Northumberland, W.R.O Vaudreuil Q Carleton O Missisquoi Q Lisgar M Digby N.S Cumberland N.S Kings & Albert N.B New Westminster B.C Strathcona Alta Brant O Kings & Albert N.B Grey, E.R. O New Westminster B.C Peterborough, E.R. O Rimouski Q Digby N.S Guysboro' N.S Guysboro' N.S Hastings, E.R. O Calgary Alta Lennox & Addington O Russell O Inverness N.S Prince P.E.I Huron, S.R. O Lennox & Addington O Lennox & Addington O Kenhond N.S Edmonton Alta Durham O Wentworth O Work N.B Brandon M Brandon M Brandon M Brandon M Red Deer Alta Inverness N.S Macdonald M Queens P.E.I Carleton M Red Deer Alta Inverness N.S Macdonald M Red Deer Alta Inverness N.S Macdonald M Red Deer Alta Inverness N.S Macdonald M Red Deer Alta Inverness N.S Macdonald M Brandon M Brandon M Brandon M Brandon M Brandon M Brandon M Brandon M Brandon M Brandon M Brandon M Brandon M Brandon M Brandon M Brandon M Brandon M Brandon M Brandon M Brandon M Brandon M Brandon M Brandon M Brandon M Brandon M Brandon M Brandon M Brandon M Brandon M Brandon M Brandon M Brandon M Brandon M Brandon M Brandon M Brandon M Brandon M Brandon M Brandon M Brandon M Brandon M Brandon M Brandon M Brandon M Brandon M Brandon M Brandon M Brandon M Brandon M Brandon M Brandon M Brandon M Brandon M Brandon M Brandon M Brandon M Brandon M Brandon M Brandon M Brandon M Brandon M Brandon M Brandon M Brandon M Brandon M Brandon M Brandon M Brandon M Brandon M Brandon M Brandon M Brandon M Brandon M Brandon M Brandon M Brandon M Brandon M Brandon M Brandon M Brandon M Brandon M Brandon M Brandon M Brandon M Brandon M Brandon M Brandon M Brandon M Brandon M Brandon M Brandon M Brandon M Brandon M Brandon M Brandon M Brandon M Brandon M Brandon M Brandon M Brandon M Brandon M Brandon M Brandon M Brandon M Brandon M Brandon M Brandon M Brandon M Brandon M Brandon M Brandon M Brandon M Brandon M Brandon M Brandon M Brandon M Brandon M Brandon M Brandon M Brandon M Brandon M Brandon M Brandon M Brandon M Brandon M Brand	94 50 60 00 42 52 90 39 71 75 14 00 121 50	35 00 35 00 37 00 37 00 38 00 38 00 38 00 38 00 38 00 38 00 38 00 38 00 38 00 38 00 38 00 38 00 38 00 38 00 38 00 38 00 38 00 38 00 38 00 38 00 38 00 39 00 39 00 39 00 39 00 39 00 39 00 39 00 39 00 39 00 39 00 39 00 39 00 39 00 39 00 39 00 39 00 39 00 39 00 39 00 39 00 39 00 39 00 39 00 39 00 39 00 39 00 39 00 39 00 39 00 39 00 39 00 39 00 39 00 39 00 39 00 39 00 39 00 39 00 39 00 39 00 39 00 39 00 39 00 39 00 39 00 39 00 39 00 39 00 39 00 39 00	20 00 20 00 21 25 21 25 21 3 00 3 00 75 cts.	13 00 3 84 6 00 6 00 6 00 6 00
Head of Cardigan.  Head of Chezzettook.  Head of Hillsborough  Head of Jeddore.	Kings. P.E.I Halifax N.S Kings P.E.I	14 00 121 50 18 00	35 00	24 00	

b Open d 15 °.08. c Re-opened 1-11-08. + Including \$12 night allowance. + Including \$20 night allowance Opened 14-7-08. a Re-opened 1-5-08. + Credit for a new office not yet opened.

## APPENDIX D-Continued.

Name of Post Office.	Electoral District.	Revenue.	Salary (based on revenue of previous year).	Forward Allow- ance.	Rent Allow- ance.
		\$ cts.	\$ cts.	\$ cts.	\$ cts.
Head of Jordan River	Shelburne & QueensN.S	231 50	110 00	 	13 00
c Head of Montague	KingsP.E.I	11 50	29 16		i .
Head of Lochaber	AntigonisheN.S Kings & AlbertN.B	32 50 92 40	35 00 44 00		
Head of River Hebert	CumberlandN.S	91 98	69 00		6 00
Head of Tide	RestigoucheN.B	54 75	35 00	20 00	
Head of Wallace Bay	CumberlandN.S	50 75	50 00		
Heal	NanaimoB.C	28 75	35 00		
Hearnleigh	Macleod Alta PictouN.S	27 10 21 00	††36 53 35 00		
f Heather	Assiniboia Sask	31 00	35 00		
Heather Brae	StrathconaAlta	25 10	47 00		
Heatherdale	Kings P.E.I	41 00	35 00		
Heathton	Stanstead Q	51 25	35 00		
d Heaton Moor	EdmontonAlta	$\frac{33}{13} \frac{41}{00}$	24 91   2 91		
Hebbs Cross	Souris	44 60	35 00	15.00	
Hebert	MéganticQ	16 23	35 00	10 00	
Hebert	Kent	13 00	35 00		
Hebron	King & Albert N.B	25 00	35 00		
Hebren, Lot 8	Prince P.E.I Selkirk M	26 00 55 75	35 00   35 00	1 50	
Hectanooga	DigbyN.S	130 86	64 00	1 50	6 00
Hedgeville	PictouN.S	29 70	35 00		
Hednesford	ReginaSask	31 25	35 00		
Heffley Creek	Yale & Cariboo B.C	28 00	35 00		
Heidelburg	Waterloo, N.RO MuskokaO	$ \begin{array}{c ccccccccccccccccccccccccccccccccccc$	†156 00 35 00		
Helena	Huntingdon Q	126 00	62 00		6 00
Hemford	LunenburgN.S	154 35	73 00	9 00	6 00
Hemison	Dorchester Q	25 41	33 34		
Hemlock	NorfolkO	56 97	35 00		
Henderson Settlement	Sunbury & Queen N.B Cumberland N.S	38 00 47 50	35 00 35 00		
Henderson's Grove	Mégantic Q	19 00	35 00		
Henderson Vale	Mégantic Q	16 00	35 00		
a Hendrick	Mégantic Q Middlesex, W.R O	16 00	17 50		
Henfryn	Huron, E.K	95 00	36 00		
Henrigar	HantsN.S PrescottO	27 00 47 20	35 00 35 00		
Henrysburg.	St. John's & Iberville. Q	35 00			
Henrysburg Centre	St. John's & Iberville . Q	93 00			
Henry's Corners	Lambton, W.R	13 00	35 00		
Herbert Corners	Russell O	51 75	35 00		
HerdmanHereford	HuntingdonQ ComptonQ	121 00 - 28 35	60 00 35 00		6 00
Hereward	Dufferin	86 00	35 00		
Hermanville	Dufferin	18 00	35 00		
Hermitage	Queens	21 90	35 00		
Hermon	Hastings, E.R	161 75	91 00		6 00
Heron. Hepburn	Saskatoon Sask	20 80 17 00	35 00 (		
Heron Island		13 (0)	35 00		
Herring Cove	HalifaxN.S	47 06			
Herouville	Champlain	190 82	92 00		6 00
Herron's Mills	Lanark, N.R	27 95	35 00		6.00
11esson		174 56	92 00		0 00

c Opened 1-6-08. d Opened 15-7-08. C Opened 1-3-09. f Late Fairlight.  $\dagger$  Including \$1.53 arrears.  $\dagger$  Including \$12 night allowance. a Re-opened 1-10-08.  $\ddagger$  Credit for a new office not yet opened.  $24-5\frac{1}{2}$ 

# APPENDIX D-Continued.

Name of Post Office.	Electoral District.	Revenue,	Salary (based on revenue of previous year).	Forward Allow- ance.	Rent Allow- ance.
		\$ cts.	\$ cts.	\$ cts.	\$ cts.
Hetriere	BellechasseQ	22 02	35 00	 	  - • • • • • • • • •
Hewitt	WellandO	76 50	45 00		
Hewitt Landing	Battleford Sask Northumberland N.B	41 75 35 00	35 00 35 00		
Heyworth	Wright	68 05	35 00		
Hiawatha	WrightQ Peterborough, E.RQ		35 00		
Hibernia	Sunbury & QueensN.B	38 10	35 00	,	
Hicksburg	Macleod Alta	52 85	35 00	†1 63	
Hicksvale	ReginaSask	12 00	35 00		
Hicksville Higgin's Road	WestmorelandN.B PrinceP.E.I	11 00 54 50	35 00 35 00		
High Bank	KingsP.E.I	22 50	35 00		
Highbury	Kings N.S	27 50	35 00		
Highelere	HumboldtSask	110 40	71 00		
High Falls	WrightQ	99 14	35 00		
Highfield	York, C.R	64 53	35 00		
Highfield	Hants N.S	21 00	35 00		
Highfield High Forest	Sunbury & Queens N.B Compton Q	$ \begin{array}{c cccc} 100 & 00 \\ 26 & 00 \end{array} $	45 00 35 00		
Highland	Guysboro N.S	16 00	35 00		
Highland Grove	Victoria & Haliburton.O	206 58	100 00	6 00	6 00
Highland Park	StratheonaAlta	189 06	56 00		6 00
Highland Ranch	Red Deer Alta	11 96	20 41		
Highland Village	ColchesterN.S	40 50	35 00		
Highlands	Carleton N.B Moosejaw Sask	$\begin{array}{cccc} 20 & 00 \\ 42 & 00 \end{array}$	35 00 35 00		
High View	AssaSask	162 55	35 00		
Highwater	Bronie Q	349 38	136 00	14 00	13-00
Hilcrest	AssaSask	12 00	35 00		
Hildebrand	AssaSask	15 47	35 00		
Hildegard	WestmorelandN.B	12 00	35 00		
Hilden	ColchesterN.S.	$\begin{array}{c} 40\ 00 \\ 15\ 85 \end{array}$	35 00 35 00		
Hillandale Hillaton	Victoria N.B Kings N.S	95 05	45 00		
Hillburn	Qu'Appelle Sask	44 19	35 00		
Hill Crest	Megantic Q	18 75	35 00		
Hilldrop	Prince AlbertSask	37 00	35 00		
Hill End	Red DeerAlta	46 25	35 00		
Hillesden	Qu'AppelleSask	36 00	35 00		
Hill FarmHill Grove	Saltcoats Sask Digby N.S	$ \begin{array}{r} 28 & 76 \\ 41 & 95 \end{array} $	35 00 35 00		
Hill Grove.	Westmoreland N.B	9 50	35 00		
Hill Hall	AssaSask	42 02	35 00		
Hill Head	ArgenteuilQ	32 00	35 00		
Hillhurst	ComptonQ	186 00	106 00		9 50
Hilliardton	Nipissing O	69 00	46 00		
Hillman	Essex, S.RO	12 00 49 55	35 00 ‡45 00		
Hillsborough Hillsbore, Lot 48	Inversess N.S Queens P.E.I	100 00	52 00	15 00	6 00
Hillsburn	AnnapolisN.S	32 95	35 00	10 00	
Hillsdale	InvernessN.S	12 00	35 00		
Hillsdale	Kings & AlbertN.B	70 75	55 00		6 00
Hillsdown	Red DeerAlta	87 51	42 00		
Hill's Green	Huron, S.RO	114 35 66 65	84 00		
Hillside	Muskoka O Missisquoi Q	22 75	37 50 35 00		
Hillside, Boularderie	North Cape Breton and	22 10	<i>55</i> 00		
	VictoriaN.S	13 05	35 00		
Hillside	South Cape Breton. N.S.	18 50	35 00		

b Opened 1.9-08. night allowance.

c Late Mansonville Station.

[†] Including 13 cts, arrears.

[#] Including \$10

### APPENDIX D-Continued.

Name of Post Office.	Electoral District.	Revenue.	Salary (based on revenue of previous year).	Forward Allow- ance.	Rent Allow- ance.
		\$ cts.	\$ cts.	\$ cts.	\$ cts.
Hillside	Kings & Albert N. B	10 00	35 00		 
Hillsvale	HantsN.S	32 25	35 00		
Hilltop	Marquette M	50 75	35 00		
Hillview Hillview		74 S5 14 00	37 00 35 00		
Hillview	Brandon	66 25	45 00		
Hilly Grove	Algoma, E.RO	24 00	35 00		
Hilton	Yale & CaribooB.C	41 00	35 00		
Himsworth	Parry SoundO	33 00	35 00		
Hinch	Lennox & Addington O	8 00	35 00		
Hindon Hill	Vietoria & HaliburtonO	14 25	35 00		
Hindville		10 00 29 75	2 91		
Hiram	Asso Sock	305 68	35 00 107 00		
e Hirzel	On'Appelle Sask	40 75	21 66		
Hitchcock	Assa Sask	185 10	93 00		
Hnausa		219 56	87 00		
Hoard's Station	Northumberland, E.R., O	176 05	‡104 00		
Hoasic	Dundas	14 25	35 00		
Hoath Head		62 36	35 00		
Hobbenia	StrathconaAlta	43 75 23 12	35 00 35 00		
Hobart Hochstadt	Simcoe, E.RO ProvencherM	27 59	35 00		
Hockley	Dufferin	121 05	55 00		6 00
Hocquart		127 06	70 00		
Hodgeville	Moosejaw Sask	73 75	26 25		
Hodgins	PontiacQ	26 27	35 00		
Hodson	Pictou	29 25	35 00		
Hogan		120 75	55 00		
Holar Holbrook		14 50 108 18	35 00 43 00		
Holden	Stratheona Alta	247 02	82 00	*4 66	6 00
Holderville		23 20	35 00		
Holding		21 24	26 25		
Holiday		30 30	35 00		
Holland's Mills	Labelle Q	75 75	41 00		
Holleford		37 00	35 00		
Holly		59 30	35 00		
Holly Park Hollywood	Dauphin M	7 50 · 55 00 ·	35 00 35 00		
Holmes Crossing	EdmontonAlta	18 00	23 33		
Holmesville	Carleton N. I	43 75	35 00		
Holmesville		177 35	89 00		6 00
Holt	York, N.R	77 70	39 00		
Holton	Chateaugnay	44 25	35 00		
Holtville	NorthumberlandN. B	74 26	35 00		
Holyrood		126 00	67 00 2 91		6 00
h Homeglen	Strathcona Alta	8 00 141 00	2 91 1179 50		
Homer	Lincoln	16 75	35 00		0.00
Homewood	MacdonaldM	188 50	71 50	8 00	6 00
Honfleur	Bellechasse	75 37	36 00		
Honora	Algoma, E.R	61 40	36 00	10 00	
Honoreville		33 00	35 00		
Hoodoo		240 05	†71 00		6 00
Hope Hope Bay		40 <u>35</u> 55 75	35 00 35 00		
Topo Dajanananananananan	DEGOC ALLE	00 (0	00 00		

a Opened 1-7-03. c Closed 1-8-08. ‡ Including \$30 night allowance. * Including 66cts, arrears. h Opened 1-3-09. b Opened 1-8-08. †† Including \$15 night allowance. † Including \$10 night allowance.

# APPENDIX D-Continued.

Name of Post Office.	Electoral District.	Revenue.	Salary (based on revenue of previous year).	Forward Allowance.	Rent Allow- ance.
		\$ ets.	\$ cts.	\$ cts.	\$ cts.
Hopefield	Renfrew, S.R	10 25	35 00		
Hopefield	KingsP.E.I	41 50	35 00		
cHope Point	Comox-AtlinB.C. QueensP.E.I	$\begin{bmatrix} 24 & 45 \\ 26 & 00 \end{bmatrix}$	29 16 35 00		
Hope Station.	New WestminsterB.C	111 00	59 00	18 00	6 00
Hopetown	Bonaventure Q	28 77	35 00		
Hopetown	Lanark, N.RO Kings & AlbertN.B	115 00	58 00	6 00	6 00
Hopewell	Kings & Albert N.B	43 00 16 00	35 00 35 00		
Hopperd Hopkins	Kings & Albert N.B Victoria Alta	25 94	20 41		
Hornby	HaltonO	153 80	71 00		6 00
Hornby Island	Comox-AtlinB.C	117 56	52 00		
Horn's Road	Victoria & Haliburton. O South Cape Breton. N.S	$\begin{array}{c ccccccccccccccccccccccccccccccccccc$	$\begin{array}{cccccccccccccccccccccccccccccccccccc$		
f Horsefly	Yale & Cariboo B.C	20 00	4 32		
Horse Hills	EdmontonAlta		35 00		
Horse Lake	HumboldtSask	84 50	52 00		
Hortonburg	EdmontonAlta   Parry SoundO	96 45 49 37	++35 20 35 00		
Hotspur.	Victoria & HaliburtonO		35 00		
Houghton	NorfolkO		45 00		
Housey's Rapids	MuskokaO		65 00		
eHove	DauphinM Renfrew, S.RO	21 98 48 00	16 73		
Howard Brook.	CarletonN.B	11 00	35 00 35 00		
Howard Valley	ArgenteuilQ	107 25	+59 00		
Howe Island	FrontenacO	35 00	35 00		
Howlett	Frontenac.            Middlesex, W.R.            Kootenay            Middlesex, E.R.	68 50	35 00		
Howser Hubrey.	Middlesey E R O	59 50 56 00	35 00 35 00		
g Hubbard	SaltcoatsSask	29 00			
Hudmore	Assa Sask	31 75	35 00		
Huestis Landing	Sunbury & Queens N. B	3 50	35 00		
Hulbert	NipissingO DundasO	10 00 121 40	35 00 60 00		
Hullcar	Yale & Cariboo B.C	10 00	35 00		
Humber	York, C.R	144 63	71 00		6 00
Hume Hume Rear	Assa Sask North Cape Breton & Vic-	50 50	35 00		
400000	toria N.S	30 00	35 00		
Hunka	VictoriaAlta	14 25	35 00		
Hun's Valley	Daumhin M	8 00	35 00		
Hunter's Home *Hunters Lodge.	Sunbury & Queens. N.B Annapolis. N.S	43 75 10 00	35 00 30 00		
Hunter's Mountain.	North Cape Breton & Vic-	10 00	30 00		
	toriaN.S	10 75	35 00		
Hunter's Point	Pontiac Q	44 00	35 00		
Hunterstown Hunterville	MaskinongéQ Yale & CaribouB.C	103 50 60 00	42 00 35 00		
Hunterville	Red DeerAlta	23 00	35 00		
Hunterville. Huntingdon	New WestminsterB.C	197 55	119 00		13 00
Huntingheld	Huron, E.RO	36 00	35 00 35 00		
Huntington	South Cape Breton, N.S. Sherbrooke	$\begin{array}{c c} 8 & 00 \\ 74 & 25 \end{array}$	35 00		
Huntley	Carleton	103 95	63 00		6 00
Hunt's Foint	Shelburne & Queens. N.S.	101 49	48 00		
Huran Hurdman Lodge	Battleford Sask	21 25	35 00 35 00		
c Opened 1-6-08 d Opened 1		t Clored	`		g \$10 night

ø Opened 1–6–08. d Opened 1–9–08. e Opened 9–10–08. f Closed 21–5–08. + Including \$10 night allowance. †† Including 20c. arrears. * Summer office. g Opened 15-3-09.

# APPENDIX D-Continued.

Name of Post Office.	Electoral District.	Revenue.	Salary (based on revenue of previous year).	Forward Allow- ance.	Rent Allow- ance.
		\$ cts.	\$ cts.	\$ cts.	\$ cts.
Hurdman's Bridge Hurdville. Hurondale Huronville Hurton Husavick Hustlers. Hutchinson Hutton House Huttonsville Huxley Hybla. Hyde Hyde Hyde Park Hyder Hyndford Hyndman	Russell.         O           Parry Sound         O           Huron, S.R.         O           Qu'Appelle         Sask           Humboldt         Sask           Humboldt         Sask           Selkirk         M           Moosejaw         Sask           Middlesex, N.R.         O           Muskoka         O           Peel         O           Red Deer         Alta           Hastings, E.R.         O           Saltcoats         Sask           Macdonald         M           Souris         M           Renfrew, S.R.         O           Grenville         O	37 40 79 50 27 25 139 15 22 97 23 00 18 00 9 00 106 75 202 20 75 60 34 00 30 20 11 00 16 00 148 76 18 00	35 00 35 00 35 00 . 69 00 . 69 00 35 00 35 00 35 00 35 00 35 00 35 00 35 00 35 00 35 00 35 00 35 00 35 00 35 00 35 00	2 75	6 0
Ingonish Centre	Middlesex, W.R. O Sunbury & Queens. N.B Edmonton Alta Comox-Atlin. B.C North Cape Breton & Victoria. N.S Maedonald. M Halifax. N.S Guysborough N.S Charlotte. N.B Westmoreland. N.B Lunenburg. N.S Prince. P.E.I Hants. N.S Maedonald. Man Edmonton Alta Lennox & Addington. O Assiniboia. Sask Maedonald. M Grey, N.R. O Annapolis. N.S Victoria & Haliburton. O Thunder Bay & Rainy River. O Shelburne & Queens. N.S North Cape Breton & Victoria. N.S North Cape Breton & Victoria. N.S	79 00 45 50 331 05 81 50 20 00 39 73 79 49 9 00 17 50 24 50 53 50 105 50 120 75 66 13 16 80 19 75 91 50 67 20 33 20 63 75 91 75 20 25 154 00 34 06 18 00 305 52 131 50 18 00		16 00	13 00 6 00
summer season 1908. †† Includin	15-10-08. c Opened 1-5- g 47 cents arrears. ‡ In Millville.				owance for † Including

### APPENDIX D-Continued.

Name of Post Office.   Electoral District.   Revenue.   Forward Place of Post Office.   Parry Sound   S   Cts   S   Cts   S   Cts   S   Cts   S   Cts   S   Cts   S   Cts   S   Cts   S   Cts   S   Cts   S   Cts   S   Cts   S   Cts   S   Cts   S   Cts						
Inholmes.	Name of Post Office.	Electoral District.	Revenue.	(based on revenue of previous	Allow-	Allow-
Inlet Baddeck			\$ ets.	\$ cts.	\$ cts.	\$ cts.
Inlet Baddeck						
Innisville			40 70	745 00		
Insinger	T ' '11	toriaN.S				
A   Inverpordon	Insinger					
Inverhuron		Prince Albert Sask				
Inverness	Inverhuron	Bruce, N.RO		50 00		
Inverness						
Inveness Asylum						
Inwood	d Inverness Asylum					
	Inwood	Dauphin M		35 00		
Ira   Wentworth   O   35 00   35 00		QueensP.E.I				
Irena	Tra	Wentworth O				
Ireton	b Ireland				1	
Irish Lake   Grey, S.R.   O   52 75   35 00   O     Irish Lake   Grey, S.R.   O   52 75   35 00   O     Irish Vale.   South Cape Breton, N.S   10 00   35 00   O     Irish Vale.   South Cape Breton, N.S   10 00   35 00   O     Irish Vale.   South Cape Breton, N.S   10 00   35 00   O     Irish Vale.   South Cape Breton, N.S   20 00   35 00   O     Irish Vale.   South Cape Breton, N.S   25 00   35 00   O     Irish Vale.   South Cape Breton, N.S   25 00   35 00   O     Irish Vale.   South Cape Breton, N.S   25 00   35 00   O     Irish Vale.   South Cape Breton & V.S   35 00   35 00   O     Irish Vale.   South Cape Breton & V.S   35 00   South Cape Breton & V.S   35 00   South Cape Breton & V.S   35 00   South Cape Breton & V.S   35 00   South Cape Breton & V.S   35 00   South Cape Breton & V.S   South Cape Breton & V.S   South Cape Breton & V.S   South Cape Breton & V.S   South Cape Breton & V.S   South Cape Breton & V.S   South Cape Breton & V.S   South Cape Breton & V.S   South Cape Breton & V.S   South Cape Breton & V.S   South Cape Breton & V.S   South Cape Breton & V.S   South Cape Breton & V.S   South Cape Breton & V.S   South Cape Breton & V.S   South Cape Breton & V.S   South Cape Breton & V.S   South Cape Breton & V.S   South Cape Breton & V.S   South Cape Breton & V.S   South Cape Breton & V.S   South Cape Breton & V.S   South Cape Breton & V.S   South Cape Breton & V.S   South Cape Breton & V.S   South Cape Breton & V.S   South Cape Breton & V.S   South Cape Breton & V.S   South Cape Breton & V.S   South Cape Breton & V.S   South Cape Breton & V.S   South Cape Breton & V.S   South Cape Breton & V.S   South Cape Breton & V.S   South Cape Breton & V.S   South Cape Breton & V.S   South Cape Breton & V.S   South Cape Breton & V.S   South Cape Breton & V.S   South Cape Breton & V.S   South Cape Breton & V.S   South Cape Breton & V.S   South Cape Breton & V.S   South Cape Breton & V.S   South Cape Breton & V.S   South Cape Breton & V.S   South Cape Breton & V.S   South Cape Breton & V.S   South Cape Breton &		DundasO			4 00	6 00
Irish Lake		Yarmouth N.S				
Irishtown	Irish Lake	Grev. S.R0				
Iron Bound Cove	Irishtown	WestmorelandN.B	2 00	35 00	20 00	
Iron Bridge.		South Cape Breton. N.S.				
Iron Hill.		Algorna E.R. O			26.00	13 00
Iron Ore	Iron Hill	Brome Q	117 55			
Fron Rock	Iron Mines					
Ironside	Iron Rock	Pieton N.S.				
Iron   Springs   Medicine   Hat   Alta   North Cape   Breton   Victoria   N.S   20 00   35 00	Ironside					6 00
Troquois	Iron Springs	Medicine HatAlta	68 58	35 00		
Iroquois	Ironville		90.00	25.00		
Irvine   Megantic   Q   19 00   35 00	Iroquois	Vietoria N.B				
Irving Settlement	Irvine	MéganticQ		35 00		
v Irwinville         Victoria         Alta   54 75   26 25           26 25             Isaac's Harbour North         Guysborough         N.S         103 25   ±80 00           1280 00             Isabella         Marquette         M         33 00   35 00           35 00             Isbester         Algoma, W.R.         O         20 47   35 00           0           Isherwood         Thunder Bay and Rainy River         O         12 00   35 00           0           Island Brook         Compton         Q         201 46   †††109 00   3 00           3 00           6 00           Island East River         Pictou         N.S         30 00   35 00           0         0           Island Point         North Cape Breton and Victoria         N.S         9 00   35 00           0         0           Islay         York         N.B         13 00   26 25           0         0         0           Isle aux Coudres         Charlevoix         Q         61 98   †45 00   5 00           0         0         0           Isle des Chenes         Provencher         M         29 00   35 00           0         0         0           Isle Dupas         Berthier         Q         65 75   35 00           0         0         0	Irvine's Landing					
Saac's Harbour North   Guysborough   N.S   103 25   #380 00	v [rwinville					
Isabella   Marquette   M   33 00   35 00       Isbester   Algoma, W.R.   O   20 47   35 00       Isherwood   Thunder Bay and Rainy   River   O   12 00   35 00       Island Brook   Compton   Q   201 46   ++++109 00   3 00   6 00     Island East River   Pictou   N.S   30 00   35 00       Island River   Gloucester   N.B   47 11   35 00       Island Point   North Cape Breton and   Victoria   N.S   9 00   35 00       VIsland View   York   N.B   13 00   26 25       Islay   Victoria & N.B   13 00   26 25       Islay   Victoria & Haliburton   O   54 50   35 00       Isle aux Coudres   Charlevoix   Q   61 98   ++45 00   5 00       Isle des Chenes   Provencher   M   29 00   35 00       Isle Dupas   Berthier   Q   65 75   35 00       Isle of Skye   Huntingdon   Q   44 90   35 00       Isle Perrot   Vaudreuil   Q   71 50   40 00	Isaac's Harbour North.		103 25			
Isherwood		MarquetteM		35 00		
Siland Brook.   Compton   Q   201 46   ++++109 00   3 00   6 00	Isbester	Algoma, W.RO	20 47	35 00		
Island Brook.   Compton   Q   201 46   †††109 00   3 00   6 00   Island East River   Pictou   N.S   30 00   35 00   35 00     Island River   Gloucester   N.B   47 11   35 00	Ishel wood		12 00	35 00		
Island East River.   Pictou   N.S.   30 00   35 00	Island Brook			†††109 00	3 00	6 00
$ \begin{array}{c ccccccccccccccccccccccccccccccccccc$	Island East River					
v Island View.         Victoria         N.S. Vork.         9 00 35 00 26 25 25           Islay.         Victoria & Haliburton. O 154 50 35 00 26 25 25           Isle aux Coudres.         Charlevoix.         0 61 98 +145 00 5 00 26 25 25           Isle Bizard.         Jacques Cartier.         0 82 80 46 00 26 26 25 25           Isle des Chenes.         Provencher.         M 29 00 35 00 26 26 26 26 26 26 26 26 26 26 26 26 26	Island Point		4/ 11	30 00		
v Island View     York     N.B     13 00     26 25       Islay     Victoria & Haliburton O     54 50     35 00       Isle aux Coudres     Charlevoix     Q     61 98     +45 00     5 00       Isle Bizard     Jacques Cartier     Q     82 80     46 00     60       Isle des Chenes     Provencher     M     29 00     35 00     80       Isle Dupas     Berthier     Q     65 75     35 00     15       Isle of Skye     Huntingdon     Q     44 90     35 00     15       Isle Perrot     Vaudreuil     Q     71 50     40 00     40 00		Victoria N.S				
Isle aux Coudres     Charlevoix     Q     61 98     +\d5 00     5 00       Isle Bizard     Jacques Cartier     Q     82 80     46 00       Isle des Chenes     Provencher     M     29 00     35 00       Isle Dupas     Berthier     Q     65 75     35 00       Isle of Skye     Huntingdon     Q     44 90     35 00       Isle Perrot     Vaudreuil     Q     71 50     40 00	v Island View	York				
Isle Bizard.         Jacques Cartier.         Q         82 80         46 00            Isle des Chenes.         Provencher.         M         29 00         35 00            Isle Dupas         Berthier         Q         65 75         35 00            Isle of Skye         Huntingdon.         Q         44 90         35 00            Isle Perrot         Vaudreuil.         Q         71 50         40 00	Isle aux Condres					
Isle des Chenes.       Provencher.       M       29 00       35 00          Isle Dupas       Berthier       Q       65 75       35 00          Isle of Skye       Huntingdon.       Q       44 90       35 00          Isle Perrot       Vaudreuil.       Q       71 50       40 00	Isle Bizard	Jacques Cartier				
Isle Dupas         Berthier         Q         65 75         35 00            Isle of Skye         Huntingdon         Q         44 90         35 00            Isle Perrot         Vaudreuil         Q         71 50         40 00	Isle des Chenes	ProvencherM	29 00	35 00		
Isle Perrot Vaudreuil	Isle Dupas					
Isle Perrot, Nord	Isle Perrot					
	Isle Perrot, Nord					

a Opened 1-1-09. b Opened 15-1-08. d Closed 31-10-08. † Including \$10 night allowance. ‡ Including 13 cents arrears. v Opened 1-7-08. ‡‡ Including \$30 night allowance for Summer 1908. ††† Including \$15 night allowance. †† Including \$10 night allowance.

### APPENDIX D-Continued.

Name of Post Office.	Electoral District.	Revenue.	Salary (based on revenue of previous year).	Forward Allow- ance-	Rent Allow- ance,
		\$ ets.	\$ cts.	8 ets.	\$ cts.
Italy Cross	LunenburgN.S	134 00	46 00	3 00	
Ivan	Lunenburg N.S Middlesex, N.B O Moosejaw Sask	$\begin{array}{cccccccccccccccccccccccccccccccccccc$	54 00 35 00	1 50	3 00
Ivera	North Cape Breton and	6 00	35 00		
Ives	VietoriaN.S Richmond & WolfeQ	48 50	35 00		
Ivry	TemiscouataQ Simcoe, S.RO	93 00 $224 23$	44 00 95 00		6 00
Ivy Lea	Leeds	175 60	76 60		6 00
Jackfish Lake	BattlefordSask	46 75	35 00		
Jack's Lake	Simcoe, N.R	45 50	35 00		
Jackson Jackson	CumberlandN.S	$\frac{47}{169} \frac{00}{72}$	35 00 76 00		
b Jackson Corners	Grey, N.R O Essex, N.R	28 78	16 53		0 00
c Jackson Coulee	StrathconaAlta	79.75	26 25		
Jacksontown Jacksonville	CarletonN.B North Cape Breton and	40 00	35 00		
Jacksonvine	VictoriaN.S	16 50	35 00		
Jackville	CalgaryAlta Elgin, E.RO	50 25	34 50		
Jaffa	Elgin, E.RO	$\begin{array}{c} 26 & 00 \\ 214 & 35 \end{array}$	35 00 206 50		22 00
Jailletville	KootenayB.C KentN.B	34 50	35 00		
James Bay Junction	Pairy Sound	73 30	66 00	· · · · · · · · · · · · · · · · · · ·	6 00
James River Station	AntigonisheX.S AntigonisheX.S	10 00 135 55	35 00 58 00	18 00	6 00
Jamesville	North Cape Breton and	100 00	00 00	10 00	0 00
т. •	VictoriaN.S	14 00	35 00		
Jamieson	Lanark, N.RO MéganticQ	$\begin{array}{c} 6 & 60 \\ 22 & 50 \end{array}$	35 00 35 00		
Janeville	GloucesterN.B	75 80	35 00		
Janow	SelkirkM	103 08	58 00		6 00
c Jansen	Humboldt Sask Kent N.B	210 98 100 75	26 25 40 00		
Jarlsberg	Parry Sound O	168 50	61 00		
Jarnac	LabelleQ	26 50 27 00	35 00 2 91		
d Jasmin	Humboldt Sask Ric mond N.S	16 00	35 00		
Jeanette's Creek	Kent, W.R	159 60	76 50		6 00
Jeanne d'Arc	WrightQ	37 77 90 00	35 00 35 00		
Jedburgh	Mackenzie	$\begin{array}{cccc} 20 & 00 \\ 172 & 71 \end{array}$	81 00	10 00	6.00
Jefferson	York, C.R	109 24	45 00		
Jeffry Jeffrey	Kings & AlbertN.B	55 50 16 67	35 00 35 00		
Jellyby	EdmontonAlta BrockvilleO	46 50	35 00		
Jenkins	Sunbury & QueensN.B	22 50	35 00		
Jericho Jermyn	Lambton, E.R	66 00 46 50	35 00 35 00		
Jersey Cove	North Cape Breton and				
	VictoriaN.S	15 67	35 00		
Jersey Cove.  Jersey Mills	GaspéQ Beance	46 25 99 00	35 00 42 00		3.00
Jessop Falls	Prescott	130 06	35 00		
Jessop Falls	Dufferin	125 75	46 00		
Jettė		35 00	†45 00		
t Opened 12-10-08. c Opened	1-7-08. d Opened 1-3-09	. † Inclu	iding \$10 n	ight allowa	nce.

### APPENDIX D-Continued.

	,				
Name of Post Office.	Electoral District.	Revenue.	Salary (based on revenue of previous year).	Forward Allowance.	Rent Allow- ance.
		\$ cts.	\$ ets.	\$ cts.	\$ cts.
Jewellville	Renfrew, S.RO	45 47	35 00		
aJewett Brook	YorkN.B	42 00	15 31		
Jewett's Mills Jocelyn	YorkN.B Algoma, W.RO	$\begin{pmatrix} 35 & 00 \\ 31 & 70 \end{pmatrix}$	$\begin{array}{cccccccccccccccccccccccccccccccccccc$		
Jock Vale	CarletonO	79 00	+62 00		6 00
Jocko River	Nipissing	95 30	76 00		6 00
Joggin Bridge	DigbyN.S	88 10	40 00		
Jogues	BagotQ	31 50	35 00		
Johnson's Croft	Grey, N.RO	43 00	35 00 35 00		
Johnson's Mills	Kings & AlbertN.B WestmorelandN.B	$\begin{array}{cccc} & 6 & 25 \\ & 33 & 25 \end{array}$	35 00		
Johnston	Sunbury & QueensN.B	9 00	35 00		
Johnston's Corners	Russell O	40 00	35 00		
Johnston's River	QueensP.E.I	25 00	35 00		
Johnstown	RichmondN.S	21 50	35 00		
Johnstown	Grenville 0 CarletonN.B	24 00 57 75	35 00 35 00		
Johnville	Westmoreland N.B	121 00	60 00		
b Joly	LotbinièreQ	25 00	23 33		6 00
Jones Falls	Leeds	146 07	64 00		
Jonquières Sud	Chicoutimi & Saguenay Q	32 75	35 00		
Jordan Bay, E. Side	Shelburne & Queens. N.S.	$ \begin{array}{r} 26 \ 04 \\ 101 \ 25 \end{array} $	35 00 39 00		
Jordan Branch	Shelburne & Queens. N.S Shelburne & Queens. N.S	33 00	35 00		
Jordan Ferry.	Shelburne & Queens. N.S	44 50	35 00		
Jordan Harbour	LincolnO	271 25	108 00		
Joseph Farm	Wright Q	13 51	35 00		
Josephsburg	Waterloo, S. R O	19 00	35 00		
Josephsburg Joyceville	Medicine Hat Alta Frontenac O	$163 56 \\ 60 02$	$\frac{66\ 00}{35\ 00}$		
Joynt	Wright Q	82 50	†51 00		
Jubilee	North Cape Breton and	32 33	,02		
T 1'1	VictoriaN.S	24 50	35 00		
Jubilee	Kings & Albert, N.B	61 60	35 00		9 50
JuddhavenJudge	MuskokaO	$ \begin{array}{c ccccccccccccccccccccccccccccccccccc$	97 00 69 50	5 05	6 00
c Judgeville	NipissingO LeedsO	21 20	23 33	5 05	0.00
Judique	InvernessN.S	90 07	++83 00	10 00	6 60
d Judique Chapel	Inverness N.S.	43 76	29 16		
Jules	Wright	15 75	35 00		
Julien	Calcary	$\begin{array}{c c} 34 & 79 \\ 110 & 28 \end{array}$	35 00 35 00		
Junetown	Brockville.	86 50	42 00		
Jumper Mount	South Cape BretonN.S	34 50	35 00		
Jumper Island	Peterborough, E.R O	264 00	120 00		13 00
Jura	Lambton, E.R.,O	19 25	35 00		
Juneata e Justice	Brandon Sask	$\begin{bmatrix} i 7 & 00 \\ 60 & 00 \end{bmatrix}$	35 00		
Juvenile Settlement	Sunbury & Queens. N.B	33 16	35 00		
17					
KAISER.	On'Appelle Sask	116 60	†††58 00		
Kaladar Station	Lennox & Addington Ol	163 05	64 00		6 00
Kaleida	LisgarM	125 00	66 00		6 00
n Kalmar.	Thunder Boy & Reiny P. Al.	312 94	188 83		20 33 19 00
Kaministikwia. Kanata.	Rod Door	293 50   37 60	$\begin{bmatrix} 170 & 00 \\ aa35 & 48 \end{bmatrix}$		
	ned DeerAlta	97 00	aabb 40 )		

a Opened 24-10-08. b Opened 1-8-08. c Opened 1-8-08. d Opened 1-6-08. + Including \$10 night allowance. + Including \$12 night allowance. * Including \$2.11 arrears. + Late Aikenside. + Closed 31-1-09. + Including \$6 cts. arrears. + Including \$12 night allowance. + a Including 48 cts. arrears.

## APPENDIX D-Continued.

Name of Post Office.	Electoral District.	Revenue.	Salary (based on revenue of previous year.)	Forward Allow- ance.	Rent Allow- ance.
		\$ ets.	\$ cts.	\$ cts.	\$ cts
Kananaskis	Calgary Alta	30 50	‡44 50		
Kanes	GloucesterN.B	20 05	35 00		
Kaposvar	Saltcoats Sask	5 00 101 80	35 00 52 00		
Karsdale	AnnapolisN.S SaltcoatsSask	22 30	35 00		
Katevale	StansteadQ	216 75	103 00		
Katrine	Parry SoundO	47 76	28 00		3 00
Katrine.	Portage la PrairieM	140 92	+75 00		
Katrine Station	Parry Sound O	235 70	101 00		13 00
Katrinthal	ReginaSask	8 75	35 00		
Kay Settlement	WestmorelandN.B	190 00	1 45		
Keating	VancouverB.C	$\begin{array}{c} 138 & 00 \\ 73 & 00 \end{array}$	64 00 35 00		6 00
Keatley Keats	Battleford Sask WestmorelandN.B	29 00	35 00		
Kedron	Kings & AlbertN.B	3 00	35 00		
Keefers	Yale & CaribooB.C	115 96	**61 75		6.00
Keeler	MoosejawSask	236 70	50 00		6 00
Keelerville	Frontenac O	23 00	35 00		
Keenansville	Simcoe, S.R	50 78	35 00		
Keephills	EdmontonAlta	17 00 10 00	5 83 35 00		
Kegaska Keho	Chicoutimi & SaguenayQ Medicine Hat Alta	13 00	35 00		
Zeirsteadville	Kings & Albert N.B	41 88	35 00		
Zeith	ComptonQ	50 50	††45 00		
Ceithley Creek	Yale & Cariboo B.C.	41 75	35 00		
Keithville	MoosejawSask	69 25	i 35 76		
Keldon	Dufferin O	89 00	48 00		
Kelliher	Humboldt Sask	167 33	14 58 35 00		
Kells	Nipissing	75 75 12 75	16 07		
Kellsite	Parry SoundO BonaventureQ	36 98	435 86		
Kelly's Cross	Queens P.E.I	73 90	40 00		
Celly Cove	YarmouthN.S	29 25	34 50		
Celly's Mills	Megantic Q	40 00	*37 11		
Celso	Huntingdon Q	131 00	77 00		6 00
Čelso	HaltonO	131 50	57 00		
Kelsonia	Saltcoats Sask	$105 10 \\ 135 74$	35 00 48 00		
Kelvington	HumboldtSask PrinceP.E.I	17 90	35 00		
Kelvin Grove	HuntingdonQ	45 00	35 00		
Kemah	Moosejaw Sask	32 40	29 16		
emble	Grey, N.R	255 00	130 00	4 00	13 90
emnay	Brandon M	177 00	104 00		13 00
empt	Shelburne & Queens . N.S.	162 37	91 00		
Cempt Road	RichmondN.S	18 75 9 00	35 00 35 00		
Kempt Road Hill	Bonaventure Q	60 50	35 00		
Kempt Station	RimouskiQ  HantsN.S	118 40	68 00		
Kempt Town	ColchesterN.S	50 52	35 00		
Kemptville Junction	Grenville O	50 00	35 00		
Kendal	Durham	304 55	105 00		13 00
Čenlis	'Qu'Appelle Sask	164 50	114 50		5 50
€enlock	Inverness N.S	79 00	44 00 35 00	20 00	
Kennebecasis Island		20 00 20 00	35 00		
Kennell		40 35	35 00		
Kennetcook Corner	Hants	171 80	-82 00		

a Opened 1-2-08. b Opened 1-11-08. c Opened 16-10-08. d Opened 1-6-08. f Closed 15-4-08. g Closed 20-10-08. i Including 86 cts. arrears. j Including 76 cts. arrears. ‡ Including \$5 night allowance. † Including \$15 night allowance. ** Including \$3.75 night allowance. † Including \$2.11 arrears.

# APPENDIX D-Continued.

Name of Post Office.	Electoral District.	Revenue.	Salary (based on revenue of previous year).	Forward Allow-ance.	Rent Allow- ance.
		\$ cts.	\$ ets.	\$ cts.	\$ cts.
Kenneway		35 00	35 00		
Kennicott	Perth, S.R O South Cape Breton . N.S	$93\ 00$ $22\ 00$	35 00 35 00		
Kénogami	Chicoutimi & Saguenay Q	32 00	35 00		
Kensington Prairie.	Huntingdon Q New Westminster B.C	$ \begin{array}{c ccccccccccccccccccccccccccccccccccc$	63 00 35 00		6 00
a Kensmith	Battleford Sask	16 28	15 03		
Kent Centre Kent Junction	Kent, W.RO KentN.B	$\begin{array}{c} 95 & 50 \\ 62 & 91 \end{array}$	45 00 35 00		
Kent Lake.	KentN.B	24 98	35 00		
Keohan	Kings & AlbertN.B	8 25	35 00 35 00		
Kepler	Frontenae	59 00 60 75	35 00		
b Kerriedale	City of VancouverB.C	66 91	11 66		
Kerrowgare	Pictou N.S Kings & Albert, N.B	$\frac{44}{17} \frac{20}{50}$	35 00 35 00		
Kersley	Yale & CaribooB.C	81 75	†45 00		
Kertch Keswick Ridge	YorkN.B	158 10 98 90	55 00 50 00		3 00 6 00
Ketch Harbour	HalifaxN.S	31 00	35 00		
c Kew	MacleodAlta	23 00	17 50		
Keward. Kewstoke.		25 75 14 00	35 00 35 00		
Keyser	Middlesex, N.R	110 30	46 00		3 00
d Key West g Khartum	Regina Sask Renfrew, S.R O	$\begin{array}{c} 43 \ 91 \\ 25 \ 00 \end{array}$	20 41 35 00		• • • • • • • • • • • • • • • • • • • •
Khiva	Huron, S.R	54 75	35 00		
	St. Hyacinthe Q	80 00 22 00	29 16 35 00		
Kilbirnie f Kilbourne Siding	Laval	193 00	16 16		
Kildare	PrinceP.E.I	50 25	35 00		
Kildare Capes. Kilfoil		$\begin{array}{c} 15 & 20 \\ 24 & 30 \end{array}$	35 00 35 00		
Kilgorie. Kilkenny Lake.	Dufferin O	13 05	35 00		
Kilkenny Lake. Killaloe	South Cape BretonN.S Renfrew, S.RO	$\frac{23\ 00}{103\ 71}$	35 00 48 00		
Killam's Mills	Westmoreland N. B	40 00	35 00		
KilleanKillowen	Wellington, S.RO	$35 75 \\ 34 20$	35 00 35 00		
Killowen	Argenteuil Q Carleton N.B	30 00	35 00		
Kilmanagh	Peel. 0	32 50	35 00		
Kilmarnock. Kilmartin	Lanark, S.RO Middlesex, W.RO	28 25 41 00	$35 00 \\ 35 00$		
Kilmaurs	Carleton	52 75	35 00		
	Prince Albert Sask Middlesex, W.R O	$\begin{array}{cccc} 62 & 45 \\ 49 & 00 \end{array}$	$\begin{array}{c} 35 & 00 \\ 35 & 00 \end{array}$		
Kilworthy	Muskoka,Ol	167 75	87 00	32 00	6 00
Kimball	Lambton, W.RO	80 52	$\begin{array}{c} 35 \ 00 \\ 42 \ 00 \end{array}$		
Kimberley	Medicine HatAlta MéganticQ	$\begin{array}{cccc} 151 & 00 \\ 22 & 00 \end{array}$	35 00		
Kimbo	LincolnO	27 40	35 00		
* Kimsquit	Comox Atlin B.C Saltcoats Sask	$\begin{array}{ccc} 22 & 50 \\ 33 & 00 \end{array}$	$\begin{array}{ccc} 15 & 00 \\ 35 & 00 \end{array}$		
Kincardine	VictoriaN.B	46 25	35 00	10 00	
Kincolith Kincorth	Comox Atlin B.C Moosejaw Sask	82 08 43 25	$\begin{array}{cccc} 45 & 00 \\ 35 & 00 \end{array}$		
Kingarf	Bruce, N.R O	58 80	35 00		
Kingarth	Bruce, N.R O York	36 50	35 00		
Kingcome Inlet.	Comox AtlinB.C	11 00	35 00		

[†] Including \$10 night allowance. d Opened 1-9-03. e Opened 1-6-03.

α Opened 27-10-08. f Opened 15-10-08.

# APPENDIX D-Continued.

Name of Post Office.	Electoral District.	Revenue.	Salary (based on revenue of previous year).	Forward Allow- ance.	Rent Allow- ance.
		\$ ets.	\$ cts.	\$ cts.	\$ cts
King Corner	MéganticQ York, N.RO	17 75	35 00		
King Creek	York, N.RO	6 50 82 00	35 00 16 16		
King Edward	MacdonaldM Grey, S.RO	19 00	35 00		
Kinglake	NorfolkO	106 53	57 00		3 00
Kingman	StrathconaAlta	12 20	35, <b>▶</b> 0 35 00		
Cingross	InvernessN.S	40 00			
ingsborough	Kings P.E.I Lunenburg N.S	55 00 55 25	35 00 35 00		
Kingsbury	Grev. E.R	58 55	35 00		
Kingscourt	Grey, E.RO Lambton, E.RO	42 20	35 00		
Cingscroft	Stanstead Q	83 77	43 00		
Singscroft	Sumbury & Queens. N. B	$\begin{array}{c} 31 & 00 \\ 65 & 70 \end{array}$	35 00 37 50		
Kingsey	Drummond Q Hastings, E.R O	87 00	36 00		
Tingsford	Kootenay B.C	178 19	37 00		
King's Head	Pictou	36 25	35 00		
lingsley	LisgarM	58 50	35 00		
Kingsley	YorkN.B	5 00 68 00	35 00 35 00		
Kingsmere	WrightQ Queens P.E.I	71 00	35 00		
Lingston Mills	FrontenacO	35 50	35 00	10 00	
Kingston Station	Kingston	222 10	112 00		13 00
Kingston Village	KingsN.S	179 40	103 00		13 00
Kingview	BattlefordSask	163 67 45 27	53 00 35 00	4 02 4 00	6 00
Kingsville	InvernessN.S Victoria & Haliburton.O	32 20	35 00	4 00	
Xinkora	Perth, N.RO	122 10	54 00		6.00
Cinkora	Prince P. E. I	112 94	+63 00	4 00	6 00
Kinley	SaskatoonSask	141 75	20 25		
Kinlock	Queens P.E.I Bruce, S.R. O	40 00 191 74	35 00 100 00	18 00	6.00
Kinloss. Kinlough	Bruce, S.R	141 95	50 00	5 00	3 00
Kinosota	Dambhin	68 55	35 00		
Cinross	Queen's P.E.I	84 00	43 00	0 75	
insale	Queen's P.E.I Ontario, S.R	153 45	77 00		6 0
Kinsman's Corners	King'sN.S	406 14 5 00	181 00 35 00		19 0
Kinsmore	BrandonM Huron, W.RO		106 00		9 5
Cintore	Victoria N.B	86 31	36 50	8 00	
intyre	Elgin, W.RO	49 25	35 00		
Lipling	Nipissing	43 00	42 00		
Kipiegun Kirby	SelkirkM DurhamO	13 75 69 00	35 00 35 00		
Xiroy Xirkdale	Drum'd & Arthabaska Q	63 10	40 50		
Kirkella	Brandon	169 39	89 00		6.00
Xirkhill	Glengarry	141 75	184 00		15 00
Çirkhill	CumberlandN.S	15 40	35 00 58 00		
Kirkland	CarletonN.B	125 15 6 25	35 00		
Kirkmount Kirk's Ferry Kirkpatrick	Wright	80 58	37 (10)		
Kirkpatrick	Prince Albert Sask	5 00	35 00		
			40 00		
Kirkwood	NorthumberlandN.B	32 50	35 00		
1 Kirwin	l'ontiac	19 00	10 36 51 00		6.6
Kiskisink			35 00		0 0
			6117		

a Opened 15–10–08. -b Opened 2–9–08. * Summer office, 1-8-08. + Including \$10 night allowance, n Opened 15–12–08. -i Late Kitamaat.

### APPENDIX D-Continued.

Name of Post Office.	Electoral District.	Revenue.	Salary (based on revenue of previous year).	Forward Allow- ance.	Rent Allow- ance.
		\$ cts.	\$ cts.	\$ cts.	\$ cts.
Kolapore, Kolbeck Kolin. Komarno b Kootenay Bay Koperville. c Kora. Korah b Koshee Kossuth Kouchibouguac Beach Krakow Krauss Kristnes. d Kronsgart c Kugersdorf Kualt Kuhryville. Kuper Island. Kurtzville Kuskonook	Kootenay B.C Comox Atlin B.C Comox Atlin B.C Comox Atlin B.C Comox Atlin B.C Comox Atlin B.C Comox Atlin B.C Comox Atlin B.C Comox Atlin B.C Comox Atlin B.C Comox Atlin B.C Comox Atlin B.C Comox Atlin B.C Comox Atlin B.C Comox Atlin B.C Comox Atlin B.C Comox Atlin B.C Comox Atlin B.C Comox Atlin B.C Comox Atlin B.C Comox Atlin B.C Comox Atlin B.C Comox Atlin B.C Comox Atlin B.C Comox Atlin B.C Comox Atlin B.C Comox Atlin B.C Comox Atlin B.C Comox Atlin B.C Comox Atlin B.C Comox Atlin B.C Comox Atlin B.C Comox Atlin B.C Comox Atlin B.C Comox Atlin B.C Comox Atlin B.C Comox Atlin B.C Comox Atlin B.C Comox Atlin B.C Comox Atlin B.C Comox Atlin B.C Comox Atlin B.C Comox Atlin B.C Comox Atlin B.C Comox Atlin B.C Comox Atlin B.C Comox Atlin B.C Comox Atlin B.C Comox Atlin B.C Comox Atlin B.C Comox Atlin B.C Comox Atlin B.C Comox Atlin B.C Comox Atlin B.C Comox Atlin B.C Comox Atlin B.C Comox Atlin B.C Comox Atlin B.C Comox Atlin B.C Comox Atlin B.C Comox Atlin B.C Comox Atlin B.C Comox Atlin B.C Comox Atlin B.C Comox Atlin B.C Comox Atlin B.C Comox Atlin B.C Comox Atlin B.C Comox Atlin B.C Comox Atlin B.C Comox Atlin B.C Comox Atlin B.C Comox Atlin B.C Comox Atlin B.C Comox Atlin B.C Comox Atlin B.C Comox Atlin B.C Comox Atlin B.C Comox Atlin B.C Comox Atlin B.C Comox Atlin B.C Comox Atlin B.C Comox Atlin B.C Comox Atlin B.C Comox Atlin B.C Comox Atlin B.C Comox Atlin B.C Comox Atlin B.C Comox Atlin B.C Comox Atlin B.C Comox Atlin B.C Comox Atlin B.C Comox Atlin B.C Comox Atlin B.C Comox Atlin B.C Comox Atlin B.C Comox Atlin B.C Comox Atlin B.C Comox Atlin B.C Comox Atlin B.C Comox Atlin B.C Comox Atlin B.C Comox Atlin B.C Comox Atlin B.C Comox Atlin B.C Comox Atlin B.C Comox Atlin B.C Comox Atlin B.C Comox Atlin B.C Comox Atlin B.C Comox Atlin B.C Comox Atlin B.C Comox Atlin B.C Comox Atlin B.C Comox Atlin B.C Comox Atlin B.C Comox Atlin B.C Comox Atlin B.C Comox Atlin B.C Comox Atlin B.C Comox Atlin B.C Comox Atlin B.C Comox Atlin B.C Comox Atlin B.C Comox Atlin B.C Comox Atlin B.C Comox Atlin B.C Comox Atlin B.C C	181 60 11 00 111 00 113 83 69 25 100 77  7 00 25 50 123 60 36 50 39 21 44 75 146 85 7 00 104 30 117 56 64 32 25 26 25 62 50 23 00 8 75 95 00 47 50 35 00 112 03 85 25 14 10 17 50 66 50 17 99 340 36 51 20 70 00 159 35 70 00	103 00 32 08 36 00 32 08 36 00 35 00 35 00 35 00 35 00 35 00 35 00 35 00 35 00 35 00 35 00 35 00 35 00 35 00 35 00 35 00 35 00 35 00 35 00 35 00 35 00 35 00 35 00 35 00 35 00 35 00 35 00 35 00 35 00 35 00 35 00 35 00 37 00 38 00 37 00 38 00 38 00 37 00 38 00 38 00 37 00 38 00 38 00 38 00 38 00 38 00 38 00 38 00 38 00 38 00 38 00 38 00 38 00 38 00 38 00 38 00 38 00 38 00	1 75	6 00
La Barre. La Barrière. La Bataille Laberge	Provencher M	317 96 26 40 44 04 14 75 18 91 49 30 64 00 24 75 14 72 15 00 292 14 32 80	35 00 35 00 35 00 35 00 35 00 35 00 35 00 35 00 35 00 35 00 35 00	20 00	13 00

b Opened 1–5–08. c Opened 15–6–08. d Opened 15–4–08. c Opened 1–12–08. b Opened 15–2–09. ††Including \$20 night allowance \$10 of which is arrears. †Including \$10 night allowance. a Late Pagéville. ‡Including \$75 night allowance.

## APPENDIX D-Continued.

Non-Accounting Post Offices—Revenue, Salaries and Allowances—Continued.

Name of Post Office.	Electoral District.	Revenue.	Salary (based on revenue of previous year).	Forward Allow- ance.	Rent Allow- ance.
		\$ ets.	\$ cts.	\$ ets.	\$ cts.
L'Acadie L'Acadie Station b La Calmette Lac à la Croix Lac à Laurent La Carrière Lac aux Sables Lac Bellemare * Lac Charlebois Lac Clair Lac des Commissaires. Lac des Ecorces Lac des Iles. c Lac Grosleau La Chapelle Lachenaie La Chevrotière Lac hunqui Lac la Biche. Lac la Nonne * Lac la Pèche b Lac Levert Lac Manitou * Lac Marcis Lac Marcis Lac Marquis Lac Marquis Lac Marquis Lac Marquis Lac Marquis Lac Marquis Lac Marcie Lac None * Lac Marcis Lac Marquis Lac Marcie Lac Marcis Lac Marquis Lac Marcie Lac Station La Conception Station Laconia Lac Pelletier. Lac St. Joseph d Lac St. Pacôme Lac St. Joseph d Lac St. Pacôme Lac St. Joseph d Lac St. Pacôme Lac St. Joseph d Lac Tremblant g Lac Vert. h Lac Tremblant g Lac Vert. h Lac Windigo La Décharge La Descente des Femmes e Lac Pelose e Lac Pescente des Femmes	St. John's & Iberville. Q St. John's & Iberville. Q Edmonton	154 70 24 30 26 91 17 75 7 00 34 00 231 35 127 05 65 00 17 00 25 25 215 65 215 65 215 66 66 00 24 50 220 00 36 00 79 00 42 50 74 66 60 00 26 66 95 40 123 07 123 07 123 07 123 07 123 07 123 07 125 25 14 00 25 25 31 55 32 40 00 50 58 34 50 235 18 155 32 40 00 51 32 20 44 70 27 00 50 00 66 13 21 75 9 00	82 50 35 00 35 00 35 00 35 00 88 00 67 00 46 00 35 00 35 00 35 00 35 00 43 00 43 00 44 00 45 00 35 00 35 00 35 00 46 00 47 00 47 00 48 00 49 00 40 00 40 00 40 00 40 00 40 00 40 00 40 00 40 00 40 00 40 00 40 00 40 00 40 00 40 00 40 00 40 00 40 00 40 00 40 00 40 00 40 00 40 00 40 00 40 00 40 00 40 00 40 00 40 00 40 00 40 00 40 00 40 00 40 00 40 00 40 00 40 00 40 00 40 00 40 00 40 00 40 00 40 00 40 00 40 00 40 00 40 00 40 00 40 00 40 00 40 00 40 00 40 00 40 00 40 00 40 00 40 00 40 00 40 00 40 00 40 00 40 00 40 00 40 00 40 00 40 00 40 00 40 00 40 00 40 00 40 00 40 00 40 00 40 00 40 00 40 00 40 00 40 00 40 00 40 00 40 00 40 00 40 00 40 00 40 00 40 00 40 00 40 00 40 00 40 00 40 00 40 00 40 00 40 00 40 00 40 00 40 00 40 00 40 00 40 00 40 00 40 00 40 00 40 00 40 00 40 00 40 00 40 00 40 00 40 00 40 00 40 00 40 00 40 00 40 00 40 00 40 00 40 00 40 00 40 00 40 00 40 00 40 00 40 00 40 00 40 00 40 00 40 00 40 00 40 00 40 00 40 00 40 00 40 00 40 00 40 00 40 00 40 00 40 00 40 00 40 00 40 00 40 00 40 00 40 00 40 00 40 00 40 00 40 00 40 00 40 00 40 00 40 00 40 00 40 00 40 00 40 00 40 00 40 00 40 00 40 00 40 00 40 00 40 00 40 00 40 00 40 00 40 00 40 00 40 00 40 00 40 00 40 00 40 00 40 00 40 00 40 00 40 00 40 00 40 00 40 00 40 00 40 00 40 00 40 00 40 00 40 00 40 00 40 00 40 00 40 00 40 00 40 00 40 00 40 00 40 00 40 00 40 00 40 00 40 00 40 00 40 00 40 00 40 00 40 00 40 00 40 00 40 00 40 00 40 00 40 00 40 00 40 00 40 00 40 00 40 00 40 00 40 00 40 00 40 00 40 00 40 00 40 00 40 00 40 00 40 00 40 00 40 00 40 00 40 00 40 00 40 00 40 00 40 00 40 00 40 00 40 00 40 00 40 00 40 00 40 00 40 00 40 00 40 00 40 00 40 00 40 00 40 00 40 00 40 00 40 00 40 00 40 00 40 00 40 00 40 00 40 00 40 00 40 00 40 00 40 00 40 00 40 00 40 00 40 00 40 00 40 00 40 00 40 00 40	124 00 124 00 12 00	6 00 6 00 6 00 6 00 6 00 6 00 6 00 6 00
Ladd's Mills Ladstock Lady Bank. * Lady Evelyn Ladysnith	Stanstead Q Humboldt Sask Grey, E.R. O Nippissing O Lambton, W.R. O	24 70 70 25 27 75	35 00 35 00 35 00		
Ladywood. f Laflèche Lafond Lafontaine Lagacé.	SelkirkM MoosejawSask	72 25 9 00 69 38 225 98	35 00 8 75 35 00 99 00		

b Opened 1-5-07. ‡ For summer 1908. † Including §10 night allowance for summer 1908, †† Including §40 night allowance. †† Including §12 night allowance. b Opened 1-9-08. d Opened 15-10-08. i Including 7 cents arrears. ε Opened 1-10-08. au Including 10 cents arrears. * Summer office. ε Opened 22-10-08. (f) Opened 1-1-09. g Opened 2-2-09. h Late Garnier. a Opened 15-1-09.

### APPENDIX D-Continued.

Name of Post Office.	Electoral District.	Revenue.	Salary (based on revenue of previous year).	Forward Allow- ance.	Rent Allow- ance.
		\$ cts.	\$ cts.	\$ cts.	\$ cts.
Laganière	PortneufQ	38 00	35 00		
Laggan Laggan	GlengarryO PictouN.S	170 90 37 00	76 00   35 00		6 00
Laggan	CalgaryAlta	948 47	481 00		94 00
La Guerre La Have Island	Huntingdon Q Lunenburg N.S	39 25 92 25	35 00 51 00		6 00
Laird	LunenburgN.S Algoma, W.RO	26 00	35 00		
d Laird	Prince AlbertSask Qu'AppelleSask	$10070 \\ 40350$	35 00 †161 50		
Lake	Hastings, W.RO	35 50	35 00		
Lake Ainslie Chapel	Inverness N.S Inverness N.S	$\begin{array}{c c} 6 & 00 \\ 12 & 00 \end{array}$	$\begin{array}{c c} 35 & 00 \\ 35 & 00 \\ \end{array}$		
Lake Ainslie (E. Side)	Inverness N.S	79 65	35 00		
Lake Ainslie (S. Side)	InvernessN.S  YarmouthN.S	$\begin{array}{cccccccccccccccccccccccccccccccccccc$	35 00 36 00		
Lake Aylmer	Richmond & WolfeQ	67 10	35 00	1 63	
Lake Baker Lake Beauport	Vietoria N. B Québec Q	295 37 130 50	92 50 55 00		9.50
Lakeburn	WestmorelandN.B	21 75	35 00		
Lake Centre.	PontiacQ HumboldtSask	$\begin{array}{c} 33 \ 00 \\ 32 \ 95 \end{array}$	35 00 35 00		
Lake Charles	Grev, N.R	46 00	35 00		
Lake Clear	Renfrew, S.RO	30 00	$\begin{array}{c c} 35 & 00 \\ 20 & 41 \end{array}$		
b Lake Cotean	MoosejawSask GuysboroughN.S	30 75 14 00	35 00		
Lake de May	StrathconaAlta Renfrew, N.RO	36 75	35 00		
Lake DoréLake Edward	VictoriaN.B	$\begin{array}{c ccccccccccccccccccccccccccccccccccc$	35 00 35 00		
Lake Egmont.	Halifax N.S	20 00	35 00		
Lake Frances	Argenteuil Q Macdonald M	95 85 44 02	44 00 35 00		
Lake Francis Station.	MaedonaldM	141 70	58 00	6 00	6 00
Lake George	York	130 26 47 00	34 50 35 00		
Lake George	Varmonth N.S.	12 00	35 00		
b Lake Johnston	Peterborough, W.RO MoosejawSask	$\begin{array}{cccccccccccccccccccccccccccccccccccc$	$\begin{vmatrix} 93 & 00 \\ 20 & 41 \end{vmatrix}$		
Lake Killarney	CumberlandN.S	17 50	35 00		
Lakeland. Lakelands	Portage la PrairieM CumberlandN.S	19 50 11 00	35 00   35 00		
Lake La Rose	AnnapolisN.S	11 00	35 00		
Lake Munro	Huron, E.RO AnnapolisN.S	$159 35 \\ 15 00$	76 00 35 00		6 00
Lake Opinicon	FrontenacO	30 25	35 00		
Lake ParkLake Paul	Sask Sask Kings N.S	$\begin{array}{c} 21 \ 45 \\ 22 \ 50 \end{array}$	35 00 35 00		
Lake Pleasant	AnnapolisN.S	24 50	35 00		
Lake RamsayLake Road,	LunenburgN.S Kings & AlbertN.B	$\begin{array}{cccccccccccccccccccccccccccccccccccc$	35 00 35 00		
Lake Road	ColchesterN.S	24 00	35 00		
c Lake Road Corner.  Lake St. Charles.	Cumberland N . S Québec Q	$\begin{array}{ccc} 12 & 00 \\ 11 & 00 \end{array}$	23 33 35 00		
* Lake St. Joseph Hotel	Portneuf Q				
Lakeside	Jacques Cartier Q	$61 00 \\ 332 50$	82 00 114 00		9 50 13 00
Lakeside	YarmouthN.S	12 00	35 00		
Lake StreamLake Thomas	KentN.B	$\frac{10\ 00}{39\ 75}$	35 00 35 00		
Laketon	KentN.B	17 00	35 00		
d Late Tiefengrund. h Oper	ned 1-9-08 c Opened	1-8-08	* Summer	office †	Including

d Late Tiefengrund. b Opened 1-9-08. c Opened 1-8-08. * Summer office. † Including \$12 night allowance.

## APPENDIX D—Continued.

Name of Post Office.	Electoral District.	Revenue,	Salary (based on revenue of previous year).	Forward Allow- ance.	Rent Allow- ance.
		\$ cts.	\$ cts.	\$ cts.	\$ cts.
Lake Uist	RichmondN.S	13 00	35 00		
Lakevale	AntigonisheN.S	51 76	35 00		
Lake Valley	MoosejawSask	35 70	35 00		
	Queens	17 75	35 00		
Lakeview.	KingsN.S	25 00	35 00		
Lakeview	Argenteuil Q Sunbury & Queens. N.B	$\frac{40}{23} \frac{50}{00}$	35 00 35 00		
Lakeview	Elmin E R O	124 02	62 00		0 00
Lake View House	Portneuf O	70 40	28 00		
	Carleton N. B	147 05	66 00		6 00
Lakeville	Kings N.S	303 01	141 00	3 00	13 00
Lakeville	KingsP.E.I Sunbury & QueensN.B	35 38	35 00		
Lakeville Corner	Sunbury & Queens N.B	35 00	35 00		
Lake Wayagamae	ChamplainQ Richmond & WolfeQ	070 00	128 00		
		256 98 8 50	35 00		
Lakewood	Mégantic Q St. John N. B	11 35	35 00		
	PontiacQ	23 00	13 02		
Lalonde	Prescott	30 75	35 00		
	Charlevoix Q	29.00	35 00		
	York, S.R	60 44	35 00		
	MontmorencyQ	17 00	†45 00		
Lamlash	Grey, S.R	63 05 34 70	35 00 35 00		
Lamon	Lanark, N.R O Middlesex, N.R O	30 00	35 00		
Lamont	VictoriaAlta	813 32	**492 00	151 00	44 00
l'Amoureux	VictoriaAlta	30.75	35 00		
Lanark	Antigonishe N.S	24 50	35 00		
	LabelleQ	32 00	20 41		
Lancelot	MuskokaO	34 75	35 00		
Lanctot	Laprairie & Napierville.Q	13 00 14 00	35 00 35 00		
Landestrew	Grey, S.RO SaltcoatsSask	10 50	35 00		
Landis	Battleford Sask	254 11	35 00		
Candonville.	VictoriaAlta	36 47	j35 48		
	ColchesterN.S	21 00	35 00		
Landreville	Beauharnois Q	11 00	35 00		
Landrose	BattlefordSask	15 00	17 50		
Landry	GloucesterN.B	13 00	35 00 35 00		
	Kings & AlbertN.B Huron, W.RO	18 50 65 00	35 00		
	ColchesterN.S	16 25	35 00		
	Peterborough, E.RO	237 25	91 00		6 00
	Lambton W.RO	68 56	36 00		
	DorchesterQ	281 50	106 00		
Langford		28 00	35 00		
Langley Prairie	New Westminster B.C	486 00 63 41	246 00 35 00	8 00	
Langman	Sincoe, N.R O	27 66	29 16		
	Bruce, S.R	135 99	52 00		6.00
	York, C.R	62 75	35 00		
Langvale	SoucisM	22 90	35 00		
Lanoieville	Richelieu	18 06	††54 41		
Lanoraie Station	JolietteQ	34 50	35 00		
Lansdowne	Carleton N.B Digby N.S	51 55 38 60	35 00 35 00		

^{*}Summer office. a Opened 15-8-08. b Opened 17-11-08. c Opened 1-10-08. d Opened 1-9-08. e Opened 1-6-08. f Late Daneville. g Closed 15-2-09. †Including \$10 night allowance. **Including \$100 night allowance. †† Including \$10.31 night allowance. j Including 48 cts. arrears. 24-p6

## APPENDIX D-Continued.

L'Anse à Brillant						
L'Anse à Brillant	Name of Post Office.	Electoral District.	Revenue.	(based on revenue of previous	Allow-	Allow-
L'Anse à Gilles   L'Islet   Q   83 00   44 00     L'Anse à Iglies Station   L'Islet   Q   54 00   35 00   6 0     L'Anse à la Barbe   Bonaventure   Q   116 50   773 00   748 85     L'Anse à la Cabane   Gaspe   Q   190 75   77 00   6 6 00     L'Anse à la Louise   Gaspe   Q   190 75   77 00   6 6 00     L'Anse au Foin   Chiccottinii & Saguenq Q   107 50   68 90   3 00   6 00     L'Anse au Foin   Chiccottinii & Saguenq Q   107 50   68 90   3 00   6 00     L'Anse au Foin   Chiccottinii & Saguenq Q   107 50   68 90   3 00   6 00     L'Anse à Valleau   Gaspe   Q   49 51   35 90     L'Anse à Valleau   Gaspe   Q   31 25   35 90     L'Anse à Valleau   Gaspe   Q   31 25   35 90     L'Anse à Valleau   Gaspe   Q   31 25   35 90     L'Anse à Valleau   Gaspe   Q   31 25   35 90     L'Anse à Valleau   Gaspe   Q   31 25   35 90     L'Anse à Valleau   Gaspe   Q   31 25   35 90     L'Anse à Valleau   Gaspe   Q   31 25   35 90     L'Anse à Valleau   Gaspe   Q   31 25   35 90     L'Anse à Valleau   Gaspe   Q   14 95   35 90     L'Anse à Valleau   Gaspe   Q   14 90   35 90     L'Anse à Valleau   Chiccottini & Saguenay   D' 16 90   90     L'Anse à Valleau   Chiccottini & Saguenay   D' 16 90   90     L'Anse à Valleau   Chiccottini & Saguenay   D' 17 90   90   90     L'Anse à Valleau   Chiccottini & Saguenay   D' 18 90   90   90     L'Anse à Valleau   Chiccottini & Saguenay   D' 18 90   90   90   90   90     L'Anse à Valleau   Chiccottini & Saguenay   D' 18 90   90   90   90   90   90   90   90			\$ cts.	\$ cts.	\$ ets.	\$ ets.
L'Anse à Giles Station   L'Islet   Q   54 00   35 00   C     L'Anse à la Barbe   Bonaventure   Q   116 50   773 00   14 85   C     L'Anse à la Cabane   Gaspé   Q   31 25   35 00   14 85     L'Anse à la Louise   Gaspé   Q   190 75   77 00   6 00     L'Anse au Beaufils   Gaspé   Q   190 75   77 00   6 00     L'Anse au Beaufils   Gaspé   Q   190 75   77 00   6 00     L'Anse aux Cousins   Gaspé   Q   49 51   35 00   6 00     L'Anse aux Cousins   Gaspé   Q   49 51   35 00   6 00     L'Anse Saint Jean   Chicoutimi & Saguenay Q   155 40   35 100   6 00     L'Anse Saint Jean   Chicoutimi & Saguenay Q   155 40   35 100   6 00     L'Anse Saint Jean   Chicoutimi & Saguenay Q   155 40   35 100   6 00     L'Anse Saint Jean   Chicoutimi & Saguenay Q   155 40   35 100   6 00     L'Anse Saint Jean   Chicoutimi & Saguenay Q   155 40   35 100   6 00     L'Anse Saint Jean   Chicoutimi & Saguenay Q   155 40   35 100   6 00     L'Anse Saint Jean   Chicoutimi & Saguenay Q   155 40   35 100   6 00     L'Anse Saint Jean   Chicoutimi & Saguenay Q   155 40   35 100   6 00     L'Anse Saint Jean   Chicoutimi & Saguenay Q   155 40   35 100   6 00     L'Anse Saint Jean   Chicoutimi & Saguenay Q   155 40   35 100   6 00     Lanyland   Capayerre   Charlevoix   Charlevoix   Charlevoix   Charlevoix   Charlevoix   Charlevoix   Charlevoix   Charlevoix   Charlevoix   Charlevoix   Charlevoix   Charlevoix   Charlevoix   Charlevoix   Charlevoix   Charlevoix   Charlevoix   Charlevoix   Charlevoix   Charlevoix   Charlevoix   Charlevoix   Charlevoix   Charlevoix   Charlevoix   Charlevoix   Charlevoix   Charlevoix   Charlevoix   Charlevoix   Charlevoix   Charlevoix   Charlevoix   Charlevoix   Charlevoix   Charlevoix   Charlevoix   Charlevoix   Charlevoix   Charlevoix   Charlevoix   Charlevoix   Charlevoix   Charlevoix   Charlevoix   Charlevoix   Charlevoix   Charlevoix   Charlevoix   Charlevoix   Charlevoix   Charlevoix   Charlevoix   Charlevoix   Charlevoix   Charlevoix   Charlevoix   Charlevoix   Charlevoix   Charlevoix   Charlevoix   Charlevoix   Ch	L'Anse à Brillant					
L'Anse à la Barbe	L'Anse à Giles Station					
L'Anse à la Cabane		Bonaventure Q		†73 00		6 00
L'Anse au Beaufils. Gaspé. Q. 156 62 398 00 6 00 L'Anse aux Cousins Gaspé. Q. 49 51 35 00 L'Anse aux Cousins Gaspé. Q. 49 51 35 00 L'Anse Saint Jean Chicoutimi & Saguenay Q. 155 40 381 00 4 00 L'Anse Saint Jean Chicoutimi & Saguenay Q. 155 40 381 00 4 00 L'Anse Saint Jean Chicoutimi & Saguenay Q. 155 40 381 00 4 00 6 00 L'Anse Saint Jean Chicoutimi & Saguenay Q. 155 40 381 00 4 00 6 00 Lantz Lunenburg. N.S. 52 61 35 00 L'Anse Chicoutimi & Saguenay Q. 155 40 381 00 6 00 Lantz Lunenburg. N.S. 52 61 35 00 L'Anse Chicoutimi & Saguenay Q. 150 40 35 00 L'Anse Chicoutimi & Saguenay Q. 14 90 35 00 L'Apperere. Gaspé. Q. 14 90 35 00 6 0 6 00 La Petite Rivière Saint François. Charlevoix Q. 113 75 55 00 La Plaine. Terrebonne. Q. 50 95 35 00 La Plante. Gloucester N. B. 30 00 35 00 6 6 00 La Plante. Gloucester N. B. 30 00 35 00 La Plante. Gloucester N. B. 30 00 35 00 La Plante. Gloucester N. B. 30 00 35 00 La Plante. Gloucester N. B. 30 00 35 00 La Pland. La Richmond. St. Hyacinthe. Q. 229 10 68 00 2 50 6 00 Lapland. Lunenburg. N.S. 20 00 35 00 Lapland. Lunenburg. N.S. 20 00 35 00 Larder Lake. Nipissing. Q. 439 93 222 88 8 22 96 Larder Lake. Nipissing. Q. 439 93 222 88 8 22 96 Larder Lake. Nipissing. Q. 439 93 222 88 8 22 96 Larder Lake. Nipissing. Q. 439 93 35 00 L'Ardoise Highlands. Richmond. N.S. 242 00 160 00 13 00 L'Ardoise Highlands. Richmond. N.S. 242 00 160 00 13 00 L'Ardoise Highlands. Richmond. N.S. 242 00 160 00 13 00 L'Ardoise Highlands. Richmond. N.S. 14 00 35 00 Larrys-River. Guysborough. N.R. 0 22 95 35 00 Larrys-River. Guysborough. N.R. 0 22 95 35 00 Larrys-River. Guysborough. N.R. 0 22 95 35 00 Larrys-River. Guysborough. N.R. 0 22 95 35 00 Larrys-River. Guysborough. N.R. 0 22 25 35 00 Larselle. Megantic. Q. 22 93 35 00 Larselle. Macdonald. M. 228 30 10 0 9 9 50 Lassale. Macdonald. M. 228 30 10 0 0 9 9 50 Lassale. Macdonald. N.R. 147 57 55 00 6 6 00 Lassale. Macdonald. N.R. 147 57 50 0 6 6 00 Lassale. Wright. Q. 141 175 55 00 50 50 50 Lattirie? Brook. Humboldt. Saguenay Q. 128 75 44 00 Latterier. Humboldt	L'Anse à la Cabane	GaspéQ		35 00	††4 85	
L'Anse au Foin Chicoutimi & Saguenay Q	L'Anse à la Louise					
L'Anse aux Cousins						
L'Ane Saint Jean	L'Anse aux Cousins					
Lansing	L'Anse à Valleau	GaspéQ				
Lanuke	Lansing				4	
Lanuke	Lantz					0 00
La Passe   Renfrew, N.R.   O	Lanuke	Victoria Alta		35 00		
La Pelaire Rivière Saint François   Charlevoix   Q   113 75   55 00   6 00     La Plante   Gloucester   N.B   30 00   35 00     La Plante   Nipissing   0   37 75   26 25     La Présentation   St. Hyacinthe   Q   299 10   68 00   2 50   6 00     La Présentation   Lunenburg   N.S   20 00   35 00     La La Présentation   Lunenburg   N.S   20 00   35 00     La La Présentation   Lunenburg   N.S   20 00   35 00     La La Ratiere   Chicoutinn & Saguenay Q   27 94   29 16     L'Archevêque   Richmond   N.S   18 00   35 00     Larder Lake   Nipissing   0   439 93   232 88   22 96     Lardo.   Kootenay   B.C   93 71   77 00   8 00   6 00     L'Ardoise   Richmond   N.S   242 00   *160 00   13 00     L'Ardoise   Richmond   N.S   242 00   *160 00   13 00     L'Ardoise   Highlands   Richmond   N.S   242 00   *160 00   13 00     La Renaudière   Montmagny   Q   27 52   35 00     La Renaudière   Montmagny   Q   27 52   35 00     Larkin   Hastings   E.R   0   28 50   35 00     Larcoche   Brone   Q   13 75   35 00     La Rochelle   Mégantic   Q   22 93   35 00     La Rochelle   Megantic   Q   22 93   35 00     La Larochelle   Provencher   M   34 50   35 00     La Larsalle   Norfolk   O   41 91   65 00   6 00     La Salle   Macdonald   M   228 30   102 00   9 50     La Salle   Macdonald   M   228 30   102 00   9 50     Laskay   York   N.R   O   22 12 5 90 00   6 00     Laskay   York   N.R   O   22 12 5 35 00     Laterière   Chicoutini & Saguenay   Q   4 25   35 00     Laterière   Chicoutini & Saguenay   Q   4 25   35 00     Laterière   Chicoutini & Saguenay   Q   4 25   35 00     Laterière   Chicoutini & Saguenay   D   4 25   35 00     Laterière   Chicoutini & Saguenay   D   4 25   35 00     Laterière   Chicoutini & Saguenay   D   4 25   35 00     Laterière   Chicoutini & Saguenay   D   4 25   35 00     Laterière   Chicoutini & Saguenay   D   4 25   35 00     Laterière   Chicoutini & Saguenay   D   4 25   35 00     Laterière   Chicoutini & Saguenay   D   4 25   35 00     Laterière   Chicoutini & Saguenay   D   4 25   35 00     La	La Passe	Renfrew, N.R				6 00
La Plaine	La Petite Rivière Saint François	Charlevoix				6.00
La Plante   Gloucester   N.   30 0	La Plaine					0 00
La Présentation	La Plante	GloucesterN.B				
Lapland						
c La Ratiere   Chicoutini & Saguenay   27 94   29 16   L'Archevêque   Richmond   N.S   18 00   35 00   Larder Lake   Nipissing   0   439 93   232 88   22 96   Lardo   Kootenay   B.C   93 71   77 00   8 00   6 00   L'Ardoise   Richmond   N.S   242 00   *160 00   13 00   L'Ardoise   Highlands   Richmond   N.S   14 00   35 00   La Renaudière   Montmagny   Q   27 52   35 00   Larkin   Hastings, E.R.   O   28 50   35 00   Larkin   Hastings, E.R.   O   28 50   35 00   Larkoche   Brome   Q   13 75   35 00   Larcoche   Brome   Q   13 75   35 00   Larcoche   Mégantic   Q   29 3   35 00   Larcoche   Mégantic   Q   29 3   35 00   Larcy's-River   Guysborough   N.S   147 57   85 00   6 00   Larsy's-River   Guysborough   N.S   147 57   85 00   6 00   Larsaen   Saskatoon   Sask   83 50   26 25   L'Artifice   Châteauguay   Q   43 00   ‡47 00   Las-Salette   Norfolk   O   141 91   65 00   6 00   6 00   Laskay   York   N.R.   O   221 25   99 00   6 00   Laskay   York   N.R.   O   221 25   99 00   6 00   Last Ountain   Humboldt   Sask   74 11   40 00   Last Tabatière   Chicoutimi & Saguenay   Q   4 25   35 00   Lattriere   Chicoutimi & Saguenay   Q   4 25   35 00   Lattriere   Chicoutimi & Saguenay   Q   4 25   35 00   Lattriere   Chicoutimi & Saguenay   Q   4 25   35 00   Lattriere   Chicoutimi & Saguenay   Q   4 25   35 00   Lattriere   Chicoutimi & Saguenay   Q   4 25   35 00   Lattriere   Chicoutimi & Saguenay   Q   4 25   35 00   Lattriere   Chicoutimi & Saguenay   Q   4 25   35 00   Lattriere   Chicoutimi & Saguenay   Q   4 25   35 00   Lattriere   Chicoutimi & Saguenay   Q   4 25   35 00   Lattriere   Chicoutimi & Saguenay   Q   4 25   35 00   Lattriere   Chicoutimi & Saguenay   Q   4 25   35 00   Lattriere   Chicoutimi & Saguenay   Q   4 25   35 00   Lattriere   Chicoutimi & Saguenay   Q   4 25   35 00   Lattriere   Chicoutimi & Saguenay   Q   4 25   35 00   Lattriere   Chicoutimi & Saguenay   Q   4 25   35 00   Lattriere   Chicoutimi & Saguenay   Q   4 25   35 00   Lattriere   Chicoutimi & Saguenay   Q   4 25   35 00   L						
L'Archeveque		Chicoutimi & SaguenayQ				
Lardo         Kootenay         B. C         93 71         77 00         8 00         6 00           L'Ardoise         Richmond         N.S         242 00         **160 00         13 00           L'Ardoise Highlands         Richmond         N.S         14 00         35 00            La Renaudière         Montmagny         Q         27 52         35 00            Larkin         Hastings, E.R.         O         28 50         35 00            Larkin         Hastings, E.R.         O         28 50         35 00            Larche         Brome         Q         13 75         35 00            Laroche         Brome         Q         13 75         35 00            Larochelle         Provencher         M         34 50         35 00            Larochelle         Provencher         M         34 50         35 00            Lary's-River         Guysborough         N.S         147 57         85 00         60           Larry's-River         Guysborough         N.S         147 57         85 00         60           Larry's-River         Guysborough         N.	L'Archevêque	RichmondN.S	18 00	35 00		
L'Ardoise   Richmond   N.S   242 00   *160 00   13 00     L'Ardoise Highlands   Richmond   N.S   14 00   35 00     La Renaudière   Montmagny   Q   27 52   35 00     Larkin   Hastings, E.R.   O   28 50   35 00     Larkspur   Victoria   Alta   13 00   14 58     Larcoche   Bronne   Q   13 75   35 00     Larcochelle   Mégantic   Q   22 93   35 00     Larcochelle   Provencher   M   34 50   35 00     Larry's-River   Guysborough   N.S   147 57   85 00   6 00     Larsen   Saskatoon   Sask   83 50   26 25     L'Artifice   Châteauguay   Q   43 00   447 00     La-Sallette   Norfolk   O   141 91   65 00   6 00     La-Salle   Macdonald   M   223 30   102 00   9 50     Laskay   York, N.R.   O   221 25   99 00   6 00     Laskay   York, N.R.   O   221 25   99 00   6 00     Last Chance   Yukon   31 50   \$	Larder Lake					
$ \begin{array}{c ccccccccccccccccccccccccccccccccccc$		Richmond N S				
$\begin{array}{c ccccccccccccccccccccccccccccccccccc$	L'Ardoise Highlands					
b Larkspur. Victoria. Alta 13 00 14 58 Laroche Brone Q 13 75 35 00 Larochelle Mégantic Q 22 93 35 00 LaRochelle. Provencher M 34 50 35 00 Larry's-River Guysborough N.S 147 57 85 00 6 0 6 00 a Larry's-River Saskatoon Sask 83 50 26 25 CL'Artifice Châteauguay Q 43 00 447 00 6 00 La-Salette Norfolk O 141 91 65 00 6 00 La-Salette Norfolk O 141 91 65 00 9 50 Lascelles Wright Q 141 75 75 00 6 6 00 Laskay York, N.R. O 221 25 99 00 6 00 Laskay York, N.R. O 221 25 99 00 6 00 Laskay York, N.R. O 221 25 99 00 6 00 Last Mountain Humboldt Sask 74 11 40 00 Lat Tabatière Chicoutimi & Saguenay Q 425 35 00 Latchford Bridge Renfrew S.R. O 17 00 35 00 Latterière Chicoutimi & Saguenay Q 128 75 44 00 Lattie's Brook Hants N.S. 72 25 39 00 Lattier Frontenac O 74 25 35 00 Lattie's Brook Hants N.S. 72 25 39 00 Lattier Prontenac O 74 25 35 00 Lattie's Brook Hants N.S. 72 25 39 00 Lattier Prontenac O 74 25 35 00 Lattie's Brook Hants N.S. 72 25 39 00 Lattier Prontenac O 74 25 35 00 Lattie's Brook Hants N.S. 72 25 39 00 Lattie's Brook Hants N.S. 72 25 39 00 Lattie's Brook Hants N.S. 72 25 39 00 Lature Place Kings P.E.I 23 50 35 00 Lature Place Kings P.E.I 23 50 35 00 Lature Place Kings P.E.I 23 50 35 00 Lature Place Montcalm Q 68 26 35 00 Laurence Montcalm Q 68 26 35 00 Laurence Montcalm Q 68 26 35 00 Laurence Montcalm Q 68 26 35 00 Laurence P.E.I 15 00 35 00 Laurence P.E.I 15 00 35 00 Laurence P.E.I 15 00 35 00 Laurence P.E.I 15 00 35 00 Laurence P.E.I 15 00 35 00 Laurence P.E.I 15 00 35 00 Laurence P.E.I Huron, W.R. 0 50 34 35 00 Laurence P.E.I Huron, W.R. 0 50 34 35 00 Laurence P.E.I Huron, W.R. 0 50 34 35 00 Laurence P.E.I Huron, W.R. 0 50 34 35 00 Laurence P.E.I Huron, W.R. 0 50 34 35 00 Laurence P.E.I Huron, W.R. 0 50 34 35 00 Laurence P.E.I Huron, W.R. 0 50 34 35 00 Laurence P.E.I Huron, W.R. 0 50 34 35 00 Laurence P.E.I Huron, W.R. 0 50 34 35 00 Laurence P.E.I Huron, W.R. 0 50 34 35 00 Laurence P.E.I Huron, W.R. 0 50 34 35 00 Laurence P.E.I Huron, W.R. 0 50 34 35 00 Laurence P.E.I Huron, W.R. 0 50 34 35 00 Laurence P.E.I Huron, W.R	La Renaudière	Montmagny Q				
Laroche         Bronne         Q         13 75         35 00           Larochelle         Mégantic         Q         22 93         35 00           La Rochelle         Provencher         M         34 50         35 00           Larry's-River         Guysborough         N.S         147 57         85 00         6 00           a Larsen         Saskatoon         Sask         83 50         26 25         L           L'Artifice         Châteauguay         Q         43 00         ‡47 00         47           La-Salette         Norfolk         O         141 91         65 00         6 00           La-Salette         Macdonald         M         223 30         102 00         9 50           Lascelles         Wright         Q         141 75         75 00         6 00           Laskay         York         N.R.         O         221 25         99 00         6 00           Last Chance         Yukon         31 50         §           Last Chance         Yukon         31 50         §           Last Mountain         Humboldt         Sask         74 11         40 00           La Tabatière         Chicoutimi & Saguenay Q         4 25 35 00	h Lorkenur	Hastings, E.R O				
$ \begin{array}{c ccccccccccccccccccccccccccccccccccc$						
	Larochelle	Mégantic Q	22 93	35 00		
$\begin{array}{c ccccccccccccccccccccccccccccccccccc$	LaRochelle	ProvencherM				
$ \begin{array}{c ccccccccccccccccccccccccccccccccccc$		GuysboroughN.S				
$ \begin{array}{c ccccccccccccccccccccccccccccccccccc$	L'Artifice	ChâteauguayO				
$ \begin{array}{c ccccccccccccccccccccccccccccccccccc$	La-Salette	Norfolk	141 91	65 00		
$ \begin{array}{c ccccccccccccccccccccccccccccccccccc$	La-Salle	Macdonald				
Lasswade         Peterborough, E.R. O         72 25         35 00           Last Chance         Yukon         31 50         \$           Last Mountain         Humboldt         Sask         74 11         40 00           La Tabatière         Chicoutimi & Saguenay Q         4 25         35 00           Latchford Bridge         Renfrew, S.R.         0         17 00         35 00           Laterrière         Chicoutimi & Saguenay Q         128 75         44 00           Latimer         Frontenac         0         74 25         35 00           Lattie's Brook         Hants         N.S         72 25         39 00           Laudia         Westmoréland         N.B         6 00         2 91           Launcing Place         Kings         P.E.I         23 50         35 00           Laurell         Argenteuil         Q         35 00         35 00           Laurence         Montcalm         Q         68 26         35 00           Laurence         Macleod         Alta         126 10         63 00           Lauretta         Prince         P.E.I         15 00         35 00           Lauretta         Prince         P.E.I         15 00         35 00						
Last Chance.       Yukon.       31 50       §         Last Mountain       Humboldt.       Sask       74 11       40 00         La Tabatière.       Chicoutimi & Saguenay Q       4 25       35 00         Latchford Bridge       Renfrew. S.R.       0       17 00       35 00         Laterrière.       Chicoutimi & Saguenay Q       128 75       44 00         Latimer.       Frontenac       0       74 25       35 00         Latitie's Brook       Hants       N.S       72 25       39 00         Laudia       Westmoreland       N.B       6 00       2 91         Launcting Place       Kings       P.E.I       23 50       35 00         Laurel       Argenteuil       Q       35 00       35 00         Laurence       Montcalm       Q       68 26       35 00         Laurence       Macleod       Alta       126 10       63 00       60         Lauretta       Prince       P.E.I       15 00       35 00       15 00         Lauretta       Prince       P.E.I       15 00       35 00       15 00         Lauretta       Prince       P.E.I       15 00       35 00       15 00	Lasswade					
$ \begin{array}{c ccccccccccccccccccccccccccccccccccc$	Last Chance	Yukon		§		
$ \begin{array}{c ccccccccccccccccccccccccccccccccccc$		HumboldtSask				
$ \begin{array}{c ccccccccccccccccccccccccccccccccccc$	Laterrière					
$ \begin{array}{c ccccccccccccccccccccccccccccccccccc$	Latimer	Frontenac				
Laureine     Kings     P.E.I     23 50     35 00       Laurel     Argenteuil     Q 35 00     35 00       Laurenee     Montcalm     Q 68 26     35 00       Laurenee     Macleod     Alta     126 10     63 00     6 00       Lauretta     Prince     P.E.I     15 00     35 00     15 00       Laurier     Huron, W.R     O     50 34     35 00     00	d Laudia	Westwordand N.B.				
Laurel.     Argenteuil     Q     35 00     35 00       Laurence     Montcalm     Q     68 26     35 00       Laurence.     Macleod     Alta     126 10     63 00     6 00       Lauretta     Prince     P.E.I     15 00     35 00     15 00       Laurier.     Huron, W.R     O     50 34     35 00     00	Launcting Place					
Laurence     Montcalm     Q     68 26     35 00        Laurence     Macleod     Alta     126 10     63 00     6 00       Lauretta     Prince     P.E.I     15 00     35 00        Laurier     Huron, W.R     O     50 34     35 00	Laurel	Argenteuil Q	35 00	35 00		
Lauretta       Prince       P.E.I       15 00       35 00         Laurier       Huron, W.R.       O       50 34       35 00	Laurence	MontealmQ				
	Lauretta	Macleod.,Alta				6 00
Laurier Q 107 50 52 00 6 00	Laurier	Huron, W.R				
	Laurier.	LotbinièreQ				6 00

 $^{+\}dagger$  Including \$1.85 arrears forward allowance. night allowance. \$Salary, &c., entered in Auditor General's report. a Opened 1-7-08. b Including \$6 night allowance for winter 07-08. d Opened 1-3-09.  $+\dagger$  Including \$16 night allowance. c Opened 1-6-08.

## APPENDIX D-Continued.

Non-Accounting Post Offices—Revenue, Salaries and Allowances—Continued.

Name of Post Office.	Electoral District.	Revenue.	Salary (based on revenue of previous year.)	Forward Allow-ance.	Rent Allow- ance.
		\$ cts.	\$ cts.	8 cts.	\$∙ ets
auvina	Simbury & QueensN.B	28 75	35 00		
aval	Montmorency Q	47 75	35 00		
avaltrie Station	JolietteQ	40 50 35 00	35 00 35 00		
Lavant Station	Lanark, N.RÖ Lanark, N.RO	180 14	107 50	14 00	13 00
avant Station	Dufferin O	86 00	35 00		
Lavergne	Drum'nd & ArthabaskaQ	56 00	35 00		
averlochère	Pontiae Q	65 00	35 00		
avinia	Marquette M	15 00	35 00		
a Vernière	GaspéQ	8 00	35 00		
a Visitation	YamaskaQ	$\frac{71\ 00}{37\ 75}$	38 00 35 00		
awfield	Sunbury & QueensN.B HumboldtSask	62 75	59 00		6 00
awrence Station	CharlotteN.B	113 95	61 00	3 00	6 00
awrence Station	Elgin, W.R	232 29	120 00		13 00
awrencetown	Halifax N.S	27 50	35 00		
awrie	MackenzieSask	16 00	35 00		
awson	Moosejaw Sask	102 53	35 00		
	Sunbury & Queen.sN.B	33 25 47 00	35 00 35 00		
awsonawton	Simcoe, E.RO EdmontonAlta	48 00	35 00		
Laxdal	HumboldtSask	114 20	35 00		
ayton	Ontario, N.RO	89 00	40 00		
eadbury	Huron, S.RO	109 00	51 50		
eadville	Bronie Q	17 50	35 00		
eamington		41 75	35 00 13 12		
Lea Park	VictoriaAlta	19 37 62 50	35 00		
Leaside Junction		78 75	35 00		
Leaskdale	Ontario, N.R	109 00	53 00		6 00
Leavitt	Medicine Hat Alta	5 00	35 00		
ebanon	Medicine Hat Alta Wellington, N.R O	66 75	35 00		
eblanc	Westmoreland N.B	41 20	35 00		
e Blancville	WestmorelandN.B	7 00 70 55	35 00 35 00		
Le Bouthillier	GloucesterN.B BeauceQ	89 25	43 00	}	
eclair.	PontiacQ	28 90	++45 00	1	
eclercville	LotbinièreQ	167 62	+++93 00		
edge	CharlotteN.B		35 00		
eeburn	Algoma, W.R		35 00		
eeds	LeedsO		35 00		
Leeshore	Victoria Alta	13 83	32 08 35 00		
eesboro'	Middlesex, E.RO		±35 24	9 13	
Lee Valley	Algoma, E.R		35 00		
Lefaive's Corners	Simcoe, E.R O		35 00		
Legacé Settlement.	Northumberland N.B	· 12 (iii)	7 38		
leger Brook	WestmorelandN.B	27 00	35 (0)	,	
légére	NorthumberlandN.B		35 00		
legere Corner	Westmoreland N.B		50 <u>00</u> 35 00		
Légerville	KentN.B	38 00 55 85	35 00		
Leggatt Leggatt's Point	DufferinO RimouskiQ		14 58		
Leinster.	Lennox & Addington. O		35 00		
æitche's-Creek	North Cape Breton and				
	Victoria N.S	28 00	+ 47 00	3 (0)	

††Including \$10 night allowance. †††Including \$15 night allowance. † Including \$12 night allowance. ‡ Including 24c, arrears. a Opened 16-11-08. b Opened 1-11-08. c Opened 15-10-08. d Opened 1-15-08. c Opened 15-10-08. d Opened 24—D6 $\frac{1}{2}$ 

## APPENDIX D-Continued.

CLCO		100-			•	
Leitchville	Name of Post Office.	Electoral District.	Revenue.	(based on revenue of previous	Allow-	Allow-
Leith			\$ cts.	\$ cts.	\$ cts.	\$ cts.
Leitrim						
Lehand.		Russell O				
Lemesurier.   Mégantic   Q   52 50   35 00   Clemieux.   Prescott   O   161 50   83 00   3 00   6 00   Lemieux.   Nicolet   Q   136 44   38 00   Lemontribus   Nicolet   Q   136 44   38 00   Lemontribus   Nicolet   Q   136 44   38 00   Lemontribus   Nicolet   Q   136 44   38 00   Lemontribus   Nicolet   Q   136 44   38 00   Lemontribus   Nicolet   Q   136 44   38 00   Lemontribus   Nicolet   Q   136 44   38 00   Lemontribus   Nicolet   Q   136 44   38 00   Lemontribus   Nicolet   Q   139 13   Miles   Miles   Miles   Miles   Miles   Miles   Miles   Miles   Miles   Miles   Miles   Miles   Miles   Miles   Miles   Miles   Miles   Miles   Miles   Miles   Miles   Miles   Miles   Miles   Miles   Miles   Miles   Miles   Miles   Miles   Miles   Miles   Miles   Miles   Miles   Miles   Miles   Miles   Miles   Miles   Miles   Miles   Miles   Miles   Miles   Miles   Miles   Miles   Miles   Miles   Miles   Miles   Miles   Miles   Miles   Miles   Miles   Miles   Miles   Miles   Miles   Miles   Miles   Miles   Miles   Miles   Miles   Miles   Miles   Miles   Miles   Miles   Miles   Miles   Miles   Miles   Miles   Miles   Miles   Miles   Miles   Miles   Miles   Miles   Miles   Miles   Miles   Miles   Miles   Miles   Miles   Miles   Miles   Miles   Miles   Miles   Miles   Miles   Miles   Miles   Miles   Miles   Miles   Miles   Miles   Miles   Miles   Miles   Miles   Miles   Miles   Miles   Miles   Miles   Miles   Miles   Miles   Miles   Miles   Miles   Miles   Miles   Miles   Miles   Miles   Miles   Miles   Miles   Miles   Miles   Miles   Miles   Miles   Miles   Miles   Miles   Miles   Miles   Miles   Miles   Miles   Miles   Miles   Miles   Miles   Miles   Miles   Miles   Miles   Miles   Miles   Miles   Miles   Miles   Miles   Miles   Miles   Miles   Miles   Miles   Miles   Miles   Miles   Miles   Miles   Miles   Miles   Miles   Miles   Miles   Miles   Miles   Miles   Miles   Miles   Miles   Miles   Miles   Miles   Miles   Miles   Miles   Miles   Miles   Miles   Miles   Miles   Miles   Miles   Miles   Miles   Miles   Miles   Mil	Leland	FrontenacO	13 50			
Lemieux	Lemay	WrightQ				,
Leminster					3 00	6.00
Leminster						
Lemonville.   York, N.R.   O   112 95   465 50   Lenoa Lenoa Lake   Humboldt.   Sask   45 70   35 00   *26 00       Lenonx Ferry.   Richmond.   N.S   65 09   35 00   *26 00       Leno Red Deer.   Alta   61 65   35 00   *26 00       Leo C.   Red Deer.   Alta   61 65   35 00   *26 00       Leo Geld.   Humboldt.   Sask   241 80   127 00   12 00   13 00     Leonard.   Russell   O   159 63   64 00   12 00   13 00     Leonard.   Russell   O   159 63   64 00   12 00   13 00     Leonard.   Russell   O   159 63   64 00   35 00       Leopold   Argenteuil   Q   35 00   35 00       Leopold   Argenteuil   Q   35 00   35 00       Leopold   Red Deer.   Alta   66 90   35 00       Leopold   Red Deer.   Alta   66 90   35 00       Leoville.   Prince.   P.E.   13 1 60   35 00       Leeville.   Prince.   P.E.   13 1 60   35 00       Leeville.   Annapolis   N.S   167 01   79 00       Leeville.   Annapolis   N.S   167 01   79 00       Leeville.   Annapolis   N.S   167 01   79 00       Leeville.   Annapolis   N.S   167 01   79 00       Leeville.   Annapolis   N.S   167 01   79 00       Leeville.   Annapolis   N.S   15 00   35 00       Lerwick.   Victoria.   N.B   39 00   35 00       Lerwick.   Victoria.   N.B   39 00   35 00       Lerwick.   Victoria.   N.B   39 00   35 00       Les Bluets   Chicoutimi & Saguenay   Q   8 91   13 2F       Les Chenaux   Monttonerecy   Q   25 50   H51 00       Les Fonds.   Lotbinière   Q   82 77   40 00       Les Grands Déserts.   Quebec   Q   42 75   35 00       Les Grands Déserts.   Quebec   Q   42 75   35 00       Les Grands Déserts.   Quebec   Q   42 75   35 00       Les Petites Bergeronnes   Chicoutimi & Saguenay   14 5 6   64 00   6 00     Les Petites Bergeronnes   Chicoutimi & Saguenay   14 5 6   64 00   6 00     Les Petites Bergeronnes   Chicoutimi & Saguenay   14 5 0   5 35 00       Les Saules   Lee   Charlotte   N.B   35 75   35 00       Les Saules   Lee   Charlotte   N.B   35 75	Leminster	HantsN.Š	58 35	35 00		
Lenora Lake		York, N.R				
Lennox Ferry.   Richmond.   N.S   65 00   35 00   **26 00   c Leo Leo Co   Red Deer.   Alta   61 65   35 00       Leo Leo Co   Red Deer.   Alta   61 65   35 00       Leo Leo Co   Red Deer.   Alta   61 65   35 00       Leo College   Leo College   Leo College   Leo College   Leo College   Leo College   Leo College   Leo College   Leo College   Leo College   Leo College   Leo College   Leo College   Leo College   Leo College   Leo College   Leo College   Leo College   Leo College   Leo College   Leo College   Leo College   Leo College   Leo College   Leo College   Leo College   Leo College   Leo College   Leo College   Leo College   Leo College   Leo College   Leo College   Leo College   Leo College   Leo College   Leo College   Leo College   Leo College   Leo College   Leo College   Leo College   Leo College   Leo College   Leo College   Leo College   Leo College   Leo College   Leo College   Leo College   Leo College   Leo College   Leo College   Leo College   Leo College   Leo College   Leo College   Leo College   Leo College   Leo College   Leo College   Leo College   Leo College   Leo College   Leo College   Leo College   Leo College   Leo College   Leo College   Leo College   Leo College   Leo College   Leo College   Leo College   Leo College   Leo College   Leo College   Leo College   Leo College   Leo College   Leo College   Leo College   Leo College   Leo College   Leo College   Leo College   Leo College   Leo College   Leo College   Leo College   Leo College   Leo College   Leo College   Leo College   Leo College   Leo College   Leo College   Leo College   Leo College   Leo College   Leo College   Leo College   Leo College   Leo College   Leo College   Leo College   Leo College   Leo College   Leo College   Leo College   Leo College   Leo College   Leo College   Leo College   Leo College   Leo College   Leo College   Leo College   Leo College   Leo College   Leo College   Leo College   Leo College   Leo College   Leo College   Leo College   Leo College   Leo College   Leo College   Leo Coll				#98 13 35 00		
Leopard   Humboldt   Sask   261 80   127 00   12 00   13 00     Leonard   Russell   O   15 63   64 00   6 00     Leonardville   Charlotte   N.B   87 00   48 00     Leopold   Argenteuil   Q   35 00   35 00     Leopoldville   Red Deer   Alta   66 90   35 00     Leopoldville   Prince   P.E.1   31 00   35 00     Leopoldville   Red Deer   Alta   66 90   35 00     Leoville   Prince   P.E.1   31 00   35 00     Leoville   Annapolis   N.S   167 01   79 90   6 6 00     Leoville   Annapolis   N.S   167 01   79 90   6 00     Leuros   Humboldt   Sask   26 00   2 91     Leross   Humboldt   Sask   26 00   2 91     Lerwick   Victoria   N.B   15 00   35 00     Lerwick   Victoria   N.B   15 00   35 00     Lerwick   Victoria   N.B   15 00   35 00     Les Bluets   Chicoutimi & Saguenay   Q   8 91   13 2f     Les Chenaux   Montmorency   Q   25 50   †5f 00     Les Grands Bergeronnes   Chicoutimi & Saguenay   Q   10   35 00     Les Grands Bergeronnes   Chicoutimi & Saguenay   Did 16   60   0   6 00     Les Grands Déserts   Q   Quebec   Q   47 5   50   0     Les Hurons   Rouville   Q   17 50   5 83     Les luets   Gaspés   Q   35 00   30   0   0     Les luets   Gaspés   Q   35 00   30   0   0     Les Petites Bergeronnes   Chicoutimi & Saguenay   134 10   66 00   4 00   6 00     Les Petites Bergeronnes   Chicoutimi & Saguenay   14 10   66 00   4 00   6 00     Les Petites Bergeronnes   Chicoutimi & Saguenay   11 56   35 00     Les Petites Bergeronnes   Chicoutimi & Saguenay   11 56   35 00     Les Petites Bergeronnes   Chicoutimi & Saguenay   11 56   35 00     Les Petites Bergeronnes   Chicoutimi & Saguenay   11 56   35 00     Les Petites Bergeronnes   Chicoutimi & Saguenay   11 56   35 00     Les Petites Bergeronnes   Chicoutimi & Saguenay   11 56   35 00     Les Petites Bergeronnes   Chicoutimi & Saguenay   11 56   35 00     Les Petites Bergeronnes   Chicoutimi & Saguenay   11 56   35 00     Les Petites Bergeronnes   Chicoutimi & Saguenay   11 56   35 00     Les Petites Bergeronnes   Chicoutimi & Saguenay   11 56   35 00     Les Pet	Lennox Ferry.				*26 00	
Leonard						
Leonard ville						
Leopold	Leonardville	CharlotteN.B				0 00
Leoville	Leopold	Argenteuil Q	35 00	35 00		
Le Petit Bois Franc	Leopoldville					
Lequille	Le Petit Bois Franc					
Le-Rapide	Lequille					
Lerwick	Le-Rapide	PortneufQ				
Chicoutimi & Saguenay, Q   S   P   13 2 F		HumboldtSask				
Chicoutimi & Saguenay, Q   S   P   13 2 F	Lerwick	VictoriaN.B				
Les Dalles	a Les Bluets	Chicoutimi & Saguenay. Q	8 91	13 2₽		
$ \begin{array}{c ccccccccccccccccccccccccccccccccccc$	Les Chenaux	Montmorency,Q		++51 00		
$ \begin{array}{c ccccccccccccccccccccccccccccccccccc$	Les Fonds	Lothinière Ö				
Les Grands Déserts	Les Grandes Bergeronnes	Chicoutimi & Saguenay Q				6 00
Leskard         Durham         O         143 10         66 00         4 00         6 00           Leslie         Gaspé         Q         59 02         35 00         3 00            Les Petites Bergeronnes         Chicoutin i & Saguenay Q         41 59         35 00             Les Petites Bergeronnes Ouest         Chicoutini & Saguenay Q         11 56         35 00             Les Saules         Quebec         Q 67 00         35 00              Les Saules         Quebec         Q 67 00         35 00               Les Saules         Edmonton         Alta         167 10         69 00          6 00           Les Saules         Edmonton         Alta         167 10         69 00          6 00           Les Saules         Edmonton         Alta         167 10         69 00          6 00           Les Saules         Edmonton         Alta         167 10         69 00          6 00           Les Saules         Charlotte         N.B         26 00         35 00	Les Grands Déserts					
Leslie         Gaspé         Q         59 02         35 00         3 00           Leslieville         Red Deer         Alta         177 55         53 50         6 00           Les Petites Bergeronnes         Chicoutini & Saguenay Q         41 59         35 00            Les Petites Bergeronnes Ouest         Chicoutini & Saguenay Q         11 56         35 00            Lessard         Beauce         Q 22 00         35 00            Les Saules         Quebec         Q 67 00         35 00            Lessar Slave Lake         Edmonton         Alta         167 10         69 00          6 00           Lessar Slave Lake         Edmonton         Alta         167 10         69 00           6 00           Lessar Slave Lake         Edmonton         Alta         167 10         69 00 </td <td>Leskard</td> <td></td> <td></td> <td></td> <td>4 00</td> <td>6.00</td>	Leskard				4 00	6.00
Les Petites Bergeronnes.       Chicoutin i & Saguenay Q       41 59       35 00       6 00         Les Petites Bergeronnes Ouest       Chicoutin i & Saguenay Q       41 59       35 00          Les Sard       Beauce.       Q       22 00       35 00          Les Saules       Quebec       Q       67 00       35 00          Lesser Slave Lake       Edmonton       Alta       167 10       69 00       6 00         L'Étete       Charlotte       N.B       26 00       35 00          L'Étete       Charlotte       N.B       167 75       99 00       6 00         Letterkenny       Renfrew, S.R.       O       2 00       35 00          Lever       Charlotte       N.B       35 75       35 00          Lever Que       Victoria       N.B       60 0       2 91          c Lewes       Lot 60       P.E.I       22 44       29 16          Lewis Bay West       South Cape Breton N.S       8 93       35 00       30 0          Lewis Head       Shelburne & Queens. N.S       59 75       35 00          Lewis Mountain       Westmoreland <td>Leslie</td> <td>GaspéQ</td> <td></td> <td></td> <td></td> <td></td>	Leslie	GaspéQ				
Les Petites Bergeronnes Ouest         Chicontimi & Saguenay Q         11 56         35 00         Lessard         Beauce.         Q         22 00         35 00         Lessard         Quebec         Q         67 00         35 00           Lessar Slave Lake.         Edmonton         Alta         167 10         69 00         6 00          6 00         Lessar Slave Lake.         Edmonton         Alta         167 10         69 00          6 00         Levar <td>Leslieville</td> <td>Red DeerAlta</td> <td></td> <td></td> <td></td> <td>6 00</td>	Leslieville	Red DeerAlta				6 00
Lessard         Beauce         Q 22 00         35 00           Les Saules         Quebec         Q 67 00         35 00           Lesser Slave Lake         Edmonton         Alta         167 10         69 00         6 00           L'Etang         Charlotte         N.B         26 00         35 00         6 00           L'Étete         Charlotte         N.B         161 75         99 00         6 00           Letterkenny         Renfrew, S.R.         O         2 00         35 00         0           Lever         Charlotte         N.B         35 75         35 00         0           Lever Que         Victoria         N.B         6 00         2 91         c           Lewis         Lot 60         P.E.I         29 44         29 16         0         2 91         c           Lewis Bay West         South Cape Breton N.S         8 93         35 00         3 00         0         0           Lewis Bay West         South Cape Breton N.S         8 93         35 00         0         0         0         0         0         0         0         0         0         0         0         0         0         0         0         0         0	Les l'étites Bergeronnes	Chicoutin i & Saguenay Q				
Les Saules       Quebec       Q       67 00       35 00         Lesser Slave Lake       Edmonton       Alta       167 10       69 00       6 00         L'Etang       Charlotte       N.B       26 00       35 00          L'Etete       Charlotte       N.B       161 75       99 00       6 00         Letterkenny       Renfrew, S.R.       O       2 00       35 00          Lever       Charlotte       N.B       35 75       35 00          d Levesque       Victoria       N.B       6 00       2 91          c Lewes       Lot 60       P.E.I       22 44       29 16          Lewis       Humboldt       Sask       101 72       35 00       3 00         Lewis Bay West       South Cape Breton       N.S       8 93       35 00          Lewis Cove Road       Richmond       N.S       20 00       35 00          Lewis Head       Shelburne & Queens       N.S       59 75       35 00          Lewis Mountain       Westmoreland       N.B       24 90       35 00          Lewis Mountain       Inverness       N.S	Lessard					
L Etang. Charlotte. N.B   26 00   35 00     L'Etete. Charlotte. N.B   161 75   99 00   6 00   Letterkenny Renfrew, S.R. O   2 00   35 00     Levis Charlotte. N.B   35 75   35 00     d Levisque. Victoria N.B   6 00   2 91     c Lewis Lot 60   P.E.I   22 44   29 16     Lewis Bay West. South Cape Breton N.S   8 93   35 00     Lewis Bay West. South Cape Breton N.S   8 93   35 00     Lewis Cove Road Richmond N.S   20 00   35 00     Lewis Head Shelburne & Queens N.S   59 75   35 00     Lewis Head Shelburne & Queens N.S   59 75   35 00     Lewis Mountain Westmoreland. N.B   24 90   35 00     Lewis Mountain Inverness N.S   8 00   35 00     Lewiston Halifax N.S   305 91   84 00   6 00     Lewiston Halifax N.S   305 91   84 00   6 00     Lewiston Alta   95 92   58 00   2 00   6 60	Les Saules	Quebec $\tilde{Q}$	67 00	35 00		
$ \begin{array}{c ccccccccccccccccccccccccccccccccccc$	Lesser Slave Lake					6 00
Letterkenny       Renfrew, S. R. O       2 00       35 00         Lever       Charlotte       N. B       35 75       35 00         d Leresque       Victoria       N. B       6 00       2 91         c Lewes       Lot 60       P.E.I       22 44       29 16         Lewis       Humboldt       Sask       101 72       35 00       3 00         Lewis Bay West       South Cape Breton       N.S       8 93       35 00       35 00         Lewis Cove Road       Richmond       N.S       20 00       35 00       35 00         Lewis Head       Shelburne & Queens       N.S       59 75       35 00       35 00         Lewis Mills       Hants       N.S       10 75       35 00       35 00         Lewis Mountain       Westmoreland       N.B       24 90       35 00         Lewis Mountain       Inverness       N.S       8 00       35 00         Lewis Mountain       Halifax       N.S       305 91       84 00       6 00         Lewiston       Halifax       N.S       305 92       58 00       2 00       6 00	L'Etete.					6.00
$ \begin{array}{c ccccccccccccccccccccccccccccccccccc$	Letterkenny	Renfrew, SR	2 00	35 00		
c Lewes         Lot 60.         P.F.I.         22 44         29 16           Lewis         Humboldt.         Sask         101 72         35 00         3 00           Lewis Bay West.         South Cape Breton N.S         8 93         35 00            Lewis Cove Road         Richmond.         N.S         20 00         35 00            Lewisham         Muskoka         0         77 50         +56 00            Lewis Head         Shelburne & Queens. N.S         59 75         35 00            Lewis Mills         Hants         N.S         10 75         35 00            Lewis Mountain         Westmoreland.         N.B         24 90         35 00            Lewis Mountaiu         Inverness         N.S         8 00         35 00            Lewiston         Halifax         N.S         305 91         84 00          6 00           Lewisville         Strathcona         Alta         95 92         58 00         2 00         6 00	Lever	CharlotteN.B				
Lewis Bay West.   South Cape Breton. N.S   8 93   35 00   South Cape Breton. N.S   8 93   35 00   South Cape Breton. N.S   20 00   35 00   South Cape Breton. N.S   20 00   35 00   South Cape Breton. N.S   20 00   South Cape Breton. N.S   20 00   South Cape Breton. N.S   50 75   35 00   South Cape Breton. N.S   10 75   35 00   South Cape Breton. N.S   10 75   35 00   South Cape Breton. N.S   10 75   35 00   South Cape Breton. N.S   10 75   35 00   South Cape Breton. N.S   10 75   35 00   South Cape Breton. N.S   10 75   35 00   South Cape Breton. N.S   10 75   35 00   South Cape Breton. N.S   10 75   35 00   South Cape Breton. N.S   10 75   35 00   South Cape Breton. N.S   10 75   35 00   South Cape Breton. N.S   10 75   35 00   South Cape Breton. N.S   10 75   35 00   South Cape Breton. N.S   10 75   35 00   South Cape Breton. N.S   10 75   35 00   South Cape Breton. N.S   10 75   35 00   South Cape Breton. N.S   10 75   35 00   South Cape Breton. N.S   10 75   35 00   South Cape Breton. N.S   10 75   35 00   South Cape Breton. N.S   10 75   35 00   South Cape Breton. N.S   10 75   35 00   South Cape Breton. N.S   10 75   35 00   South Cape Breton. N.S   10 75   35 00   South Cape Breton. N.S   10 75   35 00   South Cape Breton. N.S   10 75   35 00   South Cape Breton. N.S   10 75   35 00   South Cape Breton. N.S   10 75   35 00   South Cape Breton. N.S   10 75   35 00   South Cape Breton. N.S   10 75   35 00   South Cape Breton. N.S   10 75   35 00   South Cape Breton. N.S   10 75   35 00   South Cape Breton. N.S   10 75   35 00   South Cape Breton. N.S   10 75   35 00   South Cape Breton. N.S   10 75   35 00   South Cape Breton. N.S   10 75   35 00   South Cape Breton. N.S   10 75   35 00   South Cape Breton. N.S   10 75   35 00   South Cape Breton. N.S   10 75   35 00   South Cape Breton. N.S   10 75   35 00   South Cape Breton. N.S   10 75   35 00   South Cape Breton. N.S   10 75   35 00   South Cape Breton. N.S   10 75   35 00   South Cape Breton. N.S   10 75   35 00   South Cape Breton. N.S   10 75   35	c Lewes					
Lewis Bay West.       South Cape Breton N.S       8 93       35 00         Lewis Cove Road       Richmond.       N.S       20 00       35 00         Lewisham       Muskoka       0       77 50       +56 00         Lewis Head       Shelburnc & Queens. N.S       59 75       35 00         Lewis Mills       Hants.       N.S       10 75       35 00         Levis Mountain       Westmoreland.       N.B       24 90       35 00         Lewis Mountain       Inverness       N.S       8 00       35 00         Lewis wountain       Halifax       N.S       305 91       84 00       6 00         Lewisville       Strathcona       Alta       95 92       58 00       2 00       6 60	Lewis					
Lewis Gove Road       Richmond       N.S       20 00       35 00         Lewisham       Muskoka       0       77 50       †56 00         Lewis Head       Shelburnc & Queens. N.S       59 75       35 00         Lewis Mills       Hants       N.S       10 75       35 00         Lewis Mountain       Westmoreland       N.B       24 90       35 00         Lewis Mountain       Inverness       N.S       8 00       35 00         Lewiston       Halifax       N.S       305 91       84 00       6 00         Lewisv.lle       Strathcona       Alta       95 92       58 00       2 00       6 00	Lewis Bay West	South Cape BretonN.S	8 93	35 00		
Lewis Head     Shelburnc & Queens. N.S     59 75     35 00       Lewis Mills     Hants.     N.S     10 75     35 00       Lewis Mountain     Westmoreland.     N.B     24 90     35 00       Lewis Mountain     Inverness     N.S     8 00     35 00       Lewis word     Halifax     N.S     305 91     84 00     6 00       Lewisville     Strathcona     Alta     95 92     58 00     2 00     6 00	Lewis Cove Road.	Muskoka N.S				
Lewis Mills       Hants       N.S       10 75       35 00         Lewis Mountain       Westmoreland       N.B       24 90       35 00         Lewis Mountain       Inverness       N.S       8 00       35 00         Lewiston       Halifax       N.S       305 91       84 00       6 00         Lewisville       Strathcona       Alta       95 92       58 00       2 00       6 00	Lewis Head	Shelburne & Queens. N.S.				
Lewis Mountain         Inverness         N.S         8 00         35 00          6 00           Lewiston         Halifax         N.S         305 91         84 00          6 00           Lewisville         Strathcona         Alta         95 92         58 00         2 00         6 θ0	Lewis Mills	Hants N.S	10 75	35 00		
Lewiston Halifax N.S 305 91 84 00 6 00 Lewisv.lle Strathcona Alta 95 92 58 00 2 00 6 00	Lewis Mountain					
Lewisy'lle Strathcona. Alta 95 92 58 00 2 00 6 00 Lewisy'lle Westmoreland N.R. 433 06 125 00 3 00 13 00	Lewiston	Halifax N.S				6.00
Lewisyille	Lewisv.lle	Stratheona Alta	95 92	58 00	2 00	6 00
The state of the state of the state of the state of the state of the state of the state of the state of the state of the state of the state of the state of the state of the state of the state of the state of the state of the state of the state of the state of the state of the state of the state of the state of the state of the state of the state of the state of the state of the state of the state of the state of the state of the state of the state of the state of the state of the state of the state of the state of the state of the state of the state of the state of the state of the state of the state of the state of the state of the state of the state of the state of the state of the state of the state of the state of the state of the state of the state of the state of the state of the state of the state of the state of the state of the state of the state of the state of the state of the state of the state of the state of the state of the state of the state of the state of the state of the state of the state of the state of the state of the state of the state of the state of the state of the state of the state of the state of the state of the state of the state of the state of the state of the state of the state of the state of the state of the state of the state of the state of the state of the state of the state of the state of the state of the state of the state of the state of the state of the state of the state of the state of the state of the state of the state of the state of the state of the state of the state of the state of the state of the state of the state of the state of the state of the state of the state of the state of the state of the state of the state of the state of the state of the state of the state of the state of the state of the state of the state of the state of the state of the state of the state of the state of the state of the state of the state of the state of the state of the state of the state of the state of the state of the state of the state of the state of the state of the s	Lewisville	Westmoreland N. B	433 06 J	125 00	3 00	13 00

 $[\]dagger$  Including \$12 night allowance. †† Including \$16 night allowance. *Including \$12 special Closed 1-3-09. *Including \$12 special Closed 1-3-09. *Opened 1-10-08. *Including \$12 special Closed 1-3-09. *Including \$12 special Closed 1-3-09.

# APPENDIX D-Continued.

Non-Accounting Post Offices—Revenue, Salaries and Allowances—Continued.

Name of Post Office.	Electoral District.	Revenue.	Salary (bused on revenue of previous year).	Forward Allow- ance.	Rent Allow- ance.
-		\$ cts.	\$ ets.	\$ cts.	\$ cts
eweswyn		68 25	35 00		
exington	InvernessN.S	12 75	35 00		
ibbytownibau		50 75 16 92	35 00 35 00		
idford	MarquetteM	10 00	35 00		
idstone	DauphinM	35 50	35 00		
ifford		74 - 60	35 50		
illyfield	Selkirk M	64 50	35 00		
illies	Brockville	36 85	35 00		
aly	Cumberland N.S Dauphin M	56 00 34 00	35 00 35 00	9.75	
ily Lake	Algoma E R O	6 00	35 00	2 10	
ily Oak.	Algoma, E.RO Grey, E.RO	18 75	35 00		
Lily Plain	Prince AlbertSask	31 75	35 00		
ally Vale	ColchesterN.S	15 30	35 00		
ime Bank	RussellO Kings & AlbertN.B	38 50 13 43	35 00		
ime Hill	Kings & AlbertN.B InvernessN.S	30 65	35 00 ††47 00		
imehouse	Halton	179 50	84 00		
imekiln	YorkN.B	5 00	35 00		
lime Lake	Hastings, E.RO	43 25	35 00		
Limerick	MoosejawSask	45 00	24 91		
ime Rock	PictouN.S	$\begin{array}{cccccccccccccccccccccccccccccccccccc$	35 00 35 00		
imestoneimoges	Carleton O Nipissing O	32 08	35 00		
'Immaculée Conception	Bonaventure Q	12 25	35 00		
incoln	Sunbury & Queens. N.B	37 15	35 00		
incoln	QueensP.E.I	28 00	35 00		
inda	ComptonQ	51 00	35 00		
indellinden	New WestministerB.C CumberlandN.S	10 00 80 75	35 00 63 00	4 00	6 00
Linden Bank	Brockville	44 20	16 83		
Linden Bankinden Valley	Victoria & Haliburton.O	160 75	†69 00		
indenwood	Grey, N.R	17 00	35 00		
	CarletonN.B	27 25	35 00		
indsvilleineboro'	Stanstead	38 50 35 00	35 00 35 00		
ineham	Macleod Alta	48 55	35 00		
	South Cape BretonN.S	237 00	86 00		
	South Cape Breton N.S	41 34	35 00		
ink	Nipissing	161 75	199 50		25 00
inkletter	Prince	30 15	35 00		
inton	York, N.R O	35 15 121 00	35 00 35 00		
intrathen	Sunbury & QueensN.B Macdonald	48 75	35 00		
	CarletonN.B	31 50	35 00		
inwood	AntigonisheN.S	95 83	38 00		
ippentott	AssaSask	10 00	35 00		
isbon	Perth, N.RO Bruce, S.RO	18 00 16 00	35 00 35 00	5.00	
isburniscombe Mills	Guysborough N.S.	170 25	85 00	4 60	6 00
isgar	Peel O	56 40	35 00		
Alsgar Station	Drum'nd & Arthabaska Q	168 28	94 00		6 00
isle	Simcoe, S.R	366 57	142 00		
Islet Station	L'IsletQ	131 25 49 25	73 00 35 00		6 00
Asmoreisson	PictouN.S Kings & AlbertN.B	16 25	35 00		
itchfield	Annapolis N.S	44 76	35 00		
isterville		21 00	35 00		

†Including \$10 night allowance.  $\alpha$  Opened 15-7-08. b Opened 8-10-08. ††Including \$12, night allowance.

### APPENDIX D-Continued.

NON-ACCOUNTING Post Offices—Revenue, Salaries and Allowances—Continued.

Little Bartibog				1	1	
Little Bartibog	Name of Post Office.	Electoral District.	Revenue.	(based on revenue of previous	Allow-	Allow-
Little Bartibog. Northumberland N. B			\$ ets.	\$ cts.	\$ cts.	\$ cts.
Little Base River   Colchester   N.S.   109   00   1462   00   0   00   1462   00   0   0   1462   00   0   0   1462   00   0   0   1462   00   0   0   1462   00   0   0   1462   00   0   0   1462   00   0   1462   00   0   1462   00   0   1462   00   0   1462   00   0   1462   00   0   1462   00   0   1462   00   0   1462   00   0   1462   00   0   1462   00   0   1462   00   0   1462   00   0   1462   00   0   1462   00   0   1462   00   0   1462   00   0   1462   00   0   1462   00   0   1462   00   0   1462   00   0   1462   00   0   1462   00   0   1462   00   0   1462   00   0   1462   00   0   1462   00   0   1462   00   0   1462   00   0   1462   00   0   1462   00   0   1462   00   0   1462   00   0   1462   00   0   1462   00   0   1462   00   0   1462   00   0   1462   00   0   1462   00   0   1462   00   0   1462   00   0   1462   00   0   1462   00   0   1462   00   0   1462   00   0   1462   00   0   1462   00   0   1462   00   0   1462   00   0   1462   00   0   1462   00   0   1462   00   0   1462   00   0   1462   00   0   1462   00   0   1462   00   0   1462   00   0   1462   00   0   1462   00   0   1462   00   0   1462   00   0   1462   00   0   1462   00   0   1462   00   0   1462   00   0   1462   00   0   1462   00   0   1462   00   0   1462   00   0   1462   00   0   1462   00   0   1462   00   0   1462   00   0   1462   00   0   1462   00   0   1462   00   0   1462   00   0   1462   00   0   1462   00   0   1462   00   0   1462   00   0   1462   00   0   1462   00   00   00   1462   00   00   00   1462   00   00   00   1462   00   00   00   00   00   00   00	Little Aldouane					 
Little Beach				35 00	3 00	6.00
Little Bow Macleod Alta 43 88 35 00 Little Branch Northumberland N.B 56 00 35 00 Little Bras d'Or S. side) N. Cap. Bret. & Vic.N.S 15 35 35 00 N. Cap. Bret. & Vic.N.S 126 75 +147 00 Little Brook Digby N.S 101 86 50 00 Little Brook Station Digby N.S 101 86 50 00 S0 00 S0 00 Little Cape. Westmoreland N.B 63 00 35 00 S0 00 Little Cape. Westmoreland N.B 63 00 35 00 S0 00 Little Pork S. Cap. Bret. & Vic.N.S 17 00 S0 00 S0 00 Little Forks Cap. Westmoreland N.B 63 00 35 00 S0 00 Little Forks Cap. Westmoreland N.B 63 00 35 00 S0 00 Little Forks Cap. Westmoreland N.B 63 00 35 00 S0 00 Little Forks Cap. Westmoreland N.B 63 00 35 00 S0 00 Little Forks Cap. Westmoreland N.B 63 00 35 00 S0 00 Little Forks Cap. Westmoreland N.B 63 00 35 00 S0 00 Little Forks Cap. Westmoreland N.B 63 00 35 00 S0 00 Little Forks Cap. Westmoreland N.B 64 00 35 00 S0 00 Little Fork Cap. Westmoreland N.B 64 00 35 00 S0 00 Little Fork Cap. Westmoreland N.B 64 00 35 00 S0 00 S0 00 Little Harbour. Kings P.E. I 13 60 35 00 S0 00 Little Judique Ponds N.B 47 50 35 00 S0 00 Little Judique Ponds Inverness N.B 18 40 35 00 S0 0 Little Lapracu Cap. Little Lapracu Cap. N.B 18 40 S0 00 S0 00 Little Lapracu Cap. Little Lapracu Cap. N.B 18 40 S0 00 Little Lapracu Cap. Little Lapracu Cap. N.B 18 40 S0 00 S0 00 Little Lapracu Cap. Little Mahou. Harbourlas N.B 18 40 S0 00 Little Mahou. Harbourlas N.B 18 40 S0 00 Little Mahou. Harbourlas N.B 18 40 S0 00 Little Mahou. Harbourlas N.B 18 50 S0 00 Little Mahou. Harbourlas N.B 18 50 S0 00 Little Mahou. Harbourlas N.B 18 50 S0 00 Little Mahou. Harbourlas N.B 18 50 S0 00 Little Mahou. Harbourlas N.B 18 50 S0 00 Little Mahou. Harbourlas N.B 18 50 S0 00 Little Pahos N. Cap. Bret. & Vic.N.S 14 00 S0 00 S0 00 Little Pahos N. Cap. Bret. & Vic.N.S 14 00 S0 00 S0 00 Little Pahos N. Cap. Bret. & Vic.N.S 14 00 S0 00 S0 00 Little Pahos N. Cap. Bret. & Vic.N.S 14 00 S0 00 S0 00 Little Pahos N. Cap. Bret. & Vic.N.S 14 00 S0 00 S0 00 Little River Cap. Little River Cap. Little River Cap. Little River Cap. Little River Cap. Little River				35 00		
Little Branch (1) (S. side) (N. Cap. Bret. & Vic.N.S.   15 35 35 00   Little Bras d'Or Bridge (1) (N. Cap. Bret. & Vic.N.S.   126 75   † † † 7 00   Little Brook (1) (Digby (1) (N. S. 10)   10   10   10   10   10   10   10	Little Bow	Macleod Alta				
Little Bras d'Or Bridge N. Cap. Bret. & Vic.N.S.   2186   55   7447   90   Little Brook N. Dijgby N. N. S.   101   86   50   90   90   1   1   1   1   1   1   1   1   1		NorthumberlandN.B				
Little Brook Station   Digby   N.S   60   50   60   00   Little Cape   Westmoreland   N.B   63   60   35   60   Little Cape   Westmoreland   N.B   63   60   35   60   Little Forks   Cumberland   N.S   79   60   35   60   Little Forks   Cumberland   N.S   79   60   35   60   Little Forks   Kent   N.B   6   60   35   60   Little Forks   Kent   N.B   6   60   35   60   Little Forks   Kent   N.B   6   60   35   60   Little Harbour   Yale & Cariboo   B.C   Little Harbour   Kings   F.E.I   13   60   35   60   Little Harbour   Ficton   N.S   26   75   35   60   Little Judique   Inverness   N.S   26   75   35   60   Little Judique   Inverness   N.S   26   75   35   60   Little Lake   Sumbury & Queens   N.B   35   60   Little Lake   Sumbury & Queens   N.B   35   60   Little Liscombe   Guysborough   N.S   17   60   35   60   Little Liscombe   Guysborough   N.S   17   60   35   60   Little Mabou   Inverness   N.S   9   93   35   60   Little Mation   Humboldt   Sask   83   83   50   Little Mation   Rimouski   Q   131   98   H62   50   Little Pabos   Gaspé   Q   141   60   48   60   Little Plume   Medicine Hat   Alta   77   50   35   60   Little Plume   Medicine Hat   Alta   77   50   35   60   Little Pond   N. Cap Bret. & Vic.N   S   60   35   60   Little Ridge   Kings & Albert   N.B   20   60   35   60   Little Ridge   Kings & Albert   N.B   20   60   35   60   Little Ridge   Kings & Albert   N.B   20   60   35   60   Little River   Challen   Rimouski   Rimouski   Rimouski   Rimouski   Rimouski   Rimouski   Rimouski   Rimouski   Rimouski   Rimouski   Rimouski   Rimouski   Rimouski   Rimouski   Rimouski   Rimouski   Rimouski   Rimouski   Rimouski   Rimouski   Rimouski   Rimouski   Rimouski   Rimouski   Rimouski   Rimouski   Rimouski   Rimouski   Rimouski   Rimouski   Rimouski   Rimouski   Rimouski   Rimouski   Rimouski   Rimouski   Rimouski   Rimouski   Rimouski   Rimouski   Rimouski   Rimouski   Rimouski   Rimouski   Rimouski   Rimouski   Rimouski   Rimouski   Rimouski   Rimouski   Rimouski   Rimouski   Rimouski   Rimousk	Little Bras d'Or (5, side)					
Little Brook Station   Digby   N.S   60 56   35 00   30 00   Little Dape   Westmoreland   N.B   63 00   35 00   Little Dover   Guysborough   N.S   37 50   35 00   Little Forks   Cumberland   N.S   37 50   35 00   Little Forks   Cumberland   N.S   79 00   35 00   Little Forks   Kent   N.B   6 00   35 00   Little Fork   Yale & Cariboo   B.C   10 00   35 00   Little Harbour   Kings   P.E.I   13 60   35 00   Little Harbour   Ficton   N.S   47 50   35 00   Little Harbour   Ficton   N.S   47 50   35 00   Little Judique   Inverness   N.S   18 40   35 00   Little Judique   Ponds   Inverness   N.S   18 40   35 00   Little Lepreaux   Charlotte   N.B   47 00   35 00   Little Lepreaux   Charlotte   N.B   47 00   35 00   Little Lorraine   South Cape Breton   N.S   29 60   35 00   Little Maniton   Humboldt   Sask   83 38   35 00   Little Maniton   Humboldt   Sask   83 38   35 00   Little Narrows   N. Cap. Bret. & Vic.N.S   26 50   35 00   Little Plume   Medicine Hat   Alta   77 50   35 00   Little Plume   Medicine Hat   Alta   77 50   35 00   Little Plume   Medicine Hat   Alta   77 50   35 00   Little Pond   N. Cap. Bret. & Vic.N.S   20 00   35 00   Little Pond   N. Cap. Bret. & Vic.N.S   20 00   35 00   Little Rapids   Algoma, E.R   0   106 00   35 00   Little Rapids   Algoma, E.R   0   106 00   35 00   Little River Cheticiamp   Little River   N. Cap. Bret. & N. S   20 00   Little River Cheticiamp   Little River   N. Cap. Bret. & N. S   20 00   Little River   St. John   N. S   20 00   35 00   Little River   St. John   N. S   20 00   35 00   Little River Harbour   N. Cap. Bret. & N. S   30 00   Little River   St. John   N. S   20 00   35 00   Little River   St. John   N. S   20 00   35 00   Little River   St. John   N. S   20 00   35 00   Little River   St. John   N. S   20 00   35 00   Little River   St. John   N. S   20 00   35 00   Little River   St. John   N. S   20 00   35 00   Little River   St. John   N. S   20 00   35 00   Little River   St. John   N. S   20 00   35 00   Little River   St. John   N. S   20 00   35 00	Little Brook	DigbyN.S				
Little Dover	Little Brook Station	DigbyN.S				
Little Forks.   Cumberland   N.S   79 00   35 00   Little Forks.   Keut   N.B   6 00   35 00   Little Fort   Yale & Cariboo   B.C   10 00   35 00   Little Harbour   Kings   P.E.I   13 60   35 00   S.						
Little Forks. Kent. N.B. 6 00 35 00 Little Fort Yale & Cariboo. B.C 10 00 35 00 Little Harbour. Kings P.E.I 13 60 35 00 35 00 Little Harbour. Pictou N.S 47 50 35 00 30 0 Little Harbour. Pictou N.S 47 50 35 00 30 0 Little Judique Inverness N.S 26 75 35 00 Little Judique Ponds Inverness N.S 18 40 35 00 Little Layer Ponds Inverness N.S 18 40 35 00 Little Lepreaux Charlotte. N.B 47 00 35 00 Little Lepreaux Charlotte. N.B 47 00 35 00 Little Lepreaux Charlotte. N.B 47 00 35 00 Little Lepreaux Charlotte. N.B 47 00 35 00 Little Lorraine Guysborough. N.S 17 00 35 00 Little Mabou. Inverness N.S 9 93 35 00 Little Mabou. Inverness N.S 9 93 35 00 Little Mabou. Inverness N.S 9 93 35 00 Little Maticou Humboldt. Sask 83 38 35 00 Little Maticou Humboldt. Sask 83 38 35 00 Little Pabos Gaspé. Q 141 00 480 00 6 6 0C Little Pabos Gaspé. Q 141 00 480 00 6 6 0C Little Pabos Gaspé. Q 141 00 480 00 6 6 0C Little Plume Mcdicine Hat. Alta 77 50 35 00 30 0 Little Plume Mcdicine Hat. Alta 77 50 35 00 S0 0 Little Pond N. Cap. Bret. & Vic.N.S 14 00 35 00 Little Pond N. Cap. Bret. & Vic.N.S 14 00 35 00 Little Pond Kings P.E.I 25 00 35 00 Little Ridge N. Algoma, E.R 0 106 00 53 00 S0 0 Little Ridge Kings & Algoma, E.R 0 106 00 53 00 S0 0 Little Ridge Kings & Algoma, E.R 0 106 00 53 00 S0 0 Little Ridge Kings & Algoma, E.R 0 106 00 53 00 S0 0 Little Ridge Kings & Albert N.B 80 0 35 00 Little Ridge Kings & Albert N.B 80 0 35 00 Little Ridge Kings & Albert N.B 80 0 35 00 Little River Chéticamp Inverness N.S 22 00 35 00 Little River Chéticamp Inverness N.S 163 53 50 S0 Little River Chéticamp Inverness N.S 163 53 50 S0 Little River Bast. Gaspé. Q 105 75 779 00 6 0 C Little River Bast. Gaspé. Q 105 75 779 00 6 0 C Little River Bast. Gaspé. Q 105 75 779 00 6 0 C Little River Gaspé. Q 105 75 779 00 6 0 C Little River Bast. Gaspé. Q 105 75 779 00 6 0 C Little River Bast. Gaspé. Q 105 75 75 790 0 6 0 C Little River Bast. Gaspé. Q 105 75 75 790 0 6 0 C Little River Bast. Gaspé. Q 105 75 75 790 0 6 0 C Little River Bast. Gaspé. Q 105 75 75 790 0 6 0 C Lit						
Little Harbour	Little Forks	KentN.B	6 00	35 00		
Little Harbour. Pictou N.S. 47 50 \$3 00 \$3 00 Little Judique   Inverness N.S. 26 75 \$35 00   Little Judique Ponds   Inverness N.S. 36 75 \$35 00   Little Lixe   Sunbury & Queens. N.B. 35 00 \$3 00   Little Lixe   Sunbury & Queens. N.B. 35 00 \$35 00   Little Liscombe   Charlotte   N.B. 47 00 \$35 00   Little Liscombe   Guysborough   N.S. 17 00 \$35 00   Little Liscombe   South Cape Breton N.S. 29 60 \$35 00   Little Maniton   Inverness   N.S. 9 93 \$35 00   Little Maniton   Humboldt   Sask 83 \$3 \$35 00   Little Maniton   Humboldt   Sask 83 \$3 \$35 00   Little Marrows   N. Cap. Bret. & Vic.N.S. 26 50 \$35 00   Little Parbos   Gaspé Q 141 00 \$48 00   6 6 00   Little Pierre Jacques   Prince   P.E.I   34 00 \$35 00   Little Pond   N. Cap. Bret. & Vic.N.S. 14 00 \$35 00   Little Pond   N. Cap. Bret. & Vic.N.S. 14 00 \$35 00   Little Pond   N. Cap. Bret. & Vic.N.S. 14 00 \$35 00   Little Pond   N. Cap. Bret. & Vic.N.S. 14 00 \$35 00   Little Pond   N. Cap. Bret. & Vic.N.S. 14 00 \$35 00   Little Pond   N. Cap. Bret. & Vic.N.S. 14 00 \$35 00   Little Pond   N. Cap. Bret. & Vic.N.S. 15 00 \$35 00   Little Ridge   Kings & Algoma, E.R. 0   106 00 \$35 00   Little Ridge   Kings & Albert   N.B. 8 00 \$35 00   Little Ridge   Kings & Albert   N.B. 8 00 \$35 00   Little Ridge   Kings & Albert   N.B. 8 00 \$35 00   Little Ridge   Charlotte   N.B. 20 00 \$35 00   Little River Cheticamp   Inverness   N.S. 22 00 \$35 00   Little River   Camberland   N.S. 67 34 \$37 00   Little River   Camberland   N.S. 67 34 \$37 00   Little River   Cumberland   N.S. 67 34 \$37 00   Little River   Cumberland   N.S. 67 34 \$37 00   Little River   St. John   N.B. 27 75 \$35 00   Little River   Cumberland   N.S. 67 34 \$37 00   Little River   St. John   N.B. 27 75 \$35 00   Little River   St. John   N.B. 27 75 \$35 00   Little River   St. John   N.B. 27 75 \$35 00   Little River   St. John   N.B. 27 75 \$35 00   Little River   St. John   N.B. 27 75 \$35 00   Little Shippigan   Gloucester   N.B. 34 50 \$35 00   Little Shippigan   Wellington, N.R. 0   40 20 \$35 00   Little Shippigan						
Little Judique         Inverness         N.S.         26 75         35 00           Little Judique Ponds         Inverness         N.S.         18 40         35 00         35 00           Little Lake         Sunbury & Queens         N.B.         35 00         35 00         35 00           Little Liscombe         Guysborough         N.S.         17 00         35 00         35 00           Little Lorraine         South Cape Breton         N.S.         29 60         35 00         35 00           Little Mabou         Inverness         N.S.         9 93         35 00         35 00           Little Metis Station         Rimuski         Q 131 98         1462 50         3 00           Little Patos         Gaspé         Q 141 00         480 00         6 00           Little Pabos         Gaspé         Q 141 00         480 00         6 00           Little Pierre Jacques         Prince         P.E.I         34 00         35 00         3 00           Little Pierre Jacques         Prince         P.E.I         34 00         35 00         3 00           Little Pierre Jacques         Prince         P.E.I         34 00         35 00         3 00           Little Pierre Jacques         P.E.I					3 00	
Little Judique Ponds         Inverness         N.S.         18 40         35 00         Little Little Lake         Sunbury-& Queens         N.B         35 00         35 00         Little Lepreaux         Charlotte         N.B         47 00         35 00         Little Liscombe         Charlotte         N.B         47 00         35 00         Little Liscombe         Charlotte         N.B         47 00         35 00         Little Liscombe         Charlotte         N.B         47 00         35 00         Little Listombe         Charlotte         N.B         47 00         35 00         Location Listombe         Charlotte         N.B         47 00         35 00         Location Listombe         Charlotte         N.Cap         Breton         N.S         29 60         35 00         Location Listombe         Location	Little Judique			35 00		
Little Lepreaux	Little Judique Ponds	Inverness N S				
Little Liscombe.         Guysborough.         N.S.         17 00         35 00           Little Lorraine         South Cape Breton N.S.         29 60         35 00           Little Mabou.         Inverness         N.S.         9 93         35 00           Little Manitou.         Humboldt.         Sask         83 38         35 00           Little Métis Station         Rimouski.         Q         131 98         +f62 50         3 00           Little Narrows         N. Cap. Bret. & Vic.N.S.         26 50         35 00         3 00           Little Pabos         Gaspé.         Q         141 00         480 00         6 6 0           Little Plume.         Medicine Hat.         Alta         77 50         35 00         3 00           Little Pond         N. Cap. Bret. & Vic.N.S.         14 00         35 00         3 00           Little Pond         Kings.         P.E.I.         25 00         35 00         0           Little Pond         Kings.         P.E.I.         25 00         35 00         0         0           Little Rapids.         Algoma, E.R.         0         106 00         35 00         3 00         0           Little Ridgaton         Charlotte.         N.B.         20 0		Sunbury & Queens. N.B.				
Little Lorraine         South Cape Breton         N.S         9 60         35 00           Little Mabou         Inverness         N.S         9 93         35 00           Little Manitou         Humboldt         Sask         83 38         35 00           Little Métis Station         Rimouski         Q         131 98         ††62 50         3 00           Little Pabos         N. Cap. Bret. & Vic.N.S         26 50         35 00         500           Little Pabos         Gaspé         Q         141 00         †80 00         6 06           Little Plume         Medicine Hat         Alta         77 50         35 00         300           Little Pond         N. Cap. Bret. & Vic.N.S         14 00         35 00         300           Little Pond         Kings         P.E.I         25 00         35 00           Little Pond         Kings         P.E.I         25 00         35 00           Little Port L'Hébert         Shelburne & Queens.N.S         13 50         35 00         0           Little Ridau         Prescott         0         42 5         35 00         0           Little Rideau         Prescott         0         42 5         35 00         0           Little Ri		GuysboroughN.S				
Little Mariton	Little Lorraine	South Cape Breton N.S	29 60	35 00		
Little Métis Station.         Rimouski.         Q         131 98         +†62 50         3 00           Little Narrows.         N. Cap. Bret. & Vic.N.S.         26 50         35 00         300           Little Pabos.         Gaspé.         Q         141 00         +80 00         6 00           Little Pierre Jacques.         Prince.         P.E.I.         34 00         35 00         3 00           Little Pond.         M. Cap. Bret. & Vic.N.S.         14 00         35 00         3 00           Little Pond.         Kings.         P.E.I.         25 00         35 00         3 00           Little Port L'Hébert.         Shelburne & Queens.N.S.         13 50         35 00         3 00         3 00           Little Ridge.         Algoma, E.R.         0 106 00         53 00         3 00         3 00         3 00           Little Ridge.         Kings & Albert.         N.B.         8 00         35 00         3 00         4 00         3 00         4 00         3 00         4 00         4 00         3 00         4 00         3 00         4 00         3 00         4 00         3 00         4 00         3 00         4 00         3 00         4 00         3 00         4 00         3 00         4 00         3 0	Little Mabou	InvernessN.S				
Little Narrows	Little Manton					3 00
Little Pabos       Gaspé       Q       141 00       +80 00       6 06         Little Pierre Jacques       Prince       P.E.I       34 00       35 00       3 00         Little Plume       Medicine Hat       Alta       77 50       35 00       30         Little Pond       N. Cap. Bret. & Vic.N.S       14 00       35 00       35 00         Little Pond       Kings       P.E.I       25 00       35 00       30 0         Little Pond       Kings       P.E.I       25 00       35 00       30 0         Little Pond       Kings & P.E.I       25 00       35 00       30 0       60 0         Little River       Algoma, E.R.       0       106 00       53 00       30 0       60 0         Little River       Charlotte       N.B.       80 0       35 00       50 0       60 0         Little Ridgeton       Charlotte       N.B.       80 0       35 00       50 0       10 0         Little River, East.       Gaspé.       Q. 71 30       +91 00       3 00       6 00         Little River, West.       Gaspé.       Q. 105 75       77 00       6 00         Little River, West.       Gaspé.       Q. 105 75       77 00       6 00		N. Cap. Bret. & Vic. N.S		35 00		
Little Pierre Jacques   Prince   P.E.   34 00   35 00   35 00   Little Pome   Medicine Hat   Alta   77 50   35 00     Little Pond   N. Cap. Bret. & Vic.N.S   14 00   35 00     Little Pond   Kings   P.E.   25 00   35 00     Little Port L'Hébert.   Shelburne & Queens.N.S   13 50   35 00     Little Rapids.   Algoma, E.R.   0 106 00   53 00     Little Rideau   Prescott   0   44 25   35 00     Little Ridge   Kings & Albert   N.B.   8 00   35 00     Little Ridgeton   Charlotte   N.B.   20 00   35 00     Little River Chéticamp   Inverness   N.S.   22 00   35 00     Little River, East   Gaspé   Q 71 30   †91 00   3 00   6 00   Little River, West   Gaspé   Q 105 75   †79 00   3 00   6 00   Little River   Cumberland   N.S.   67 34   37 00     Little River   Digby   N.S.   163 53   ‡86 00   6 00   Little River   St. John   N.B.   9 00   35 00     Little River Harbour   Yarmouth   N.S.   12 00   35 00     Little Rocher   Kings & Albert   N.B.   60 38   *39 00   Little Sands   Kings   P.E.   63 10   39 00   1 88   Little Shemogue   Westmoreland   N.B.   59 75   35 00     Little Shemogue   Westmoreland   N.B.   59 75   35 00     Little Tignish   Prince   P.E.   8 00   35 00   Little Tignish   Prince   P.E.   8 00   35 00   Little Tignish   Prince   P.E.   8 00   35 00   Little Tignish   Prince   P.E.   8 00   35 00   Living Spring   Wellington, N.R.   0   40 20   35 00   Livingstone   Macleod   Alta   142 30   70 00   6 00   Livingstone   Macleod   Alta   142 30   70 00   6 00   Livingstone   Cove   Antigonishe   N.S.   15 00   35 00     Livingstone Cove   Antigonishe   N.S.   15 00   35 00     Livingstone Cove   Antigonishe   N.S.   15 00   35 00     Livingstone Cove   Antigonishe   N.S.   15 00   35 00	Little Pabos	GaspéQ				6 00
Little Pond         N. Cap. Bret. & Vic. N. S.         14 00         35 00           Little Pond         Kings         P.E.I         25 00         35 00         30 0           Little Port L'Hébert         Shelburne & Queens. N.S.         13 50         35 00         30 0         30 0           Little Rapids         Algoma, E.R.         0         106 00         53 00         6 00           Little Rideau         Prescott         0         44 25         35 00         50 0           Little Ridgeton         Charlotte         N.B         8 00         35 00         50 0           Little River Chéticamp         Inverness         N.S         22 00         35 00         50 0           Little River, East         Gaspé         Q 71 30         +91 00         3 00         6 00           Little River, West         Gaspé         Q 105 75         77 9 00         6 00           Little River         Digby         N.S 163 53         386 00         6 00           Little River         Digby         N.S 163 53         380 00         6 00           Little River Harbour         Yarmouth         N.S 12 00         35 00         10           Little Rocher         Kings & Albert         N.B 60 38         39 0		Prince			3 00	
Little Pond       Kings       P.E. I       25 00       35 00          Little Port L'Hébert.       Shelburne & Queens. N.S.       13 50       35 00       3 00          Little Rapids.       Algoma, E. R.       O       106 00       53 00        6 06         Little Ridgeu       Kings & Albert       N.B.       8 00       35 00                                                                               <		N. Cap. Bret. & Vic. N.S				
Little Rapids.       Algoma, E.R.       O       106 00       53 00       6 00         Little Rideau       Prescott       O       44 25       35 00          Little Ridge       Kings & Albert       N.B       8 00       35 00          Little Ridgeton       Charlotte       N.B       20 00       35 00          Little River Chéticamp       Inverness       N.S       22 00       35 00          Little River, East       Gaspé       Q 71 30       +91 00       3 00       6 00         Little River, West       Gaspé       Q 105 75       779 00       6 00         Little River       Cumberland       N.S       67 34       37 00         Little River       Digby       N.S       163 53       ‡86 00       6 00         Little River       St. John       N.B       9 00       35 00          Little River Harbour       Yarmouth       N.S       12 00       35 00          Little Rocher       Kings & Albert       N.B       60 38       *39 00          Little Sands       Kings       P.E.I       63 10       39 00       1 88         Little Sands       King	Little Pond	KingsP.E.I	25 00	35 00		
Little Rideau         Prescott         O         44 25 35 00         35 00           Little Ridge         Kings & Albert         N.B         8 00         35 00            Little Ridgeton         Charlotte         N.B         20 00         35 00            Little River Chéticamp         Inverness         N.S         22 00         35 00            Little River, East         Gaspé         Q 71 30         +91 00         3 00         6 00           Little River         Cumberland         N.S         67 34         37 00            Little River         Digby         N.S         163 33         386 00         6 00           Little River         St. John         N.B         9 00         35 00            Little River Harbour         Yarmouth         N.S         12 00         35 00            Little Rocher         Kings & Albert         N.B         60 38         *39 00            Little Salmon River         St. John         N.B         27 75         35 00            Little Sands         Kings         P.E.I         63 10         39 00         1 88           Little Shemogue <t< td=""><td></td><td></td><td></td><td></td><td></td><td></td></t<>						
Little Ridge       Kings & Albert       N.B       30 0       35 00         Little Ridgeton       Charlotte       N.B       20 00       35 00         Little River Chéticamp       Inverness       N.S       22 00       35 00         Little River, East       Gaspé       Q 71 30       +91 00       3 00       6 06         Little River, West       Gaspé       Q 105 75       +79 00       6 06       6 06         Little River       Cumberland       N.S       67 34       37 00       6 06         Little River       Digby       N.S       163 53       ‡86 00       6 06         Little River       St. John       N.B       9 00       35 00       6 06         Little River Harbour       Yarmouth       N.S       12 00       35 00       6 06         Little Rocher       Kings & Albert       N.B       60 38       *39 00       6 06         Little Salmon River       St. John       N.B       27 75       35 00       6 06         Little Shemogue       Westmoreland       N.B       39 00       1 88       8         Little Shemogue       Westmoreland       N.B       35 75       35 00       0       1 88         Little Tignish		Prescott.				
Little River Chéticamp         Inverness         N.S.         22 00         35 00            Little River, East.         Gaspé.         Q 71 30         †91 00         3 00         6 00           Little River, West.         Gaspé.         Q 105 75         †79 00         6 00           Little River.         Cumberland         N.S. 67 34         37 00            Little River.         Digby         N.S. 163 53         ‡86 00         6 00           Little River.         St. John         N.B. 90         35 00            Little River Harbour.         Yarmouth         N.S. 12 00         35 00            Little Rocher.         Kings & Albert         N.B. 60 38         *39 00            Little Salmon River.         St. John         N.B. 27 75         35 00            Little Sands.         Kings.         P.E.I 63 10         39 00         1 88           Little Shemogue         Westmoreland         N.B. 59 75         35 00            Little Shippigan         Gloucester         N.B. 34 50         35 00            Little Tancook         Lunenburg         N.S. 34 00         35 00            Little Y	Little Ridge	Kings & AlbertN.B		35 00		
Little River, East.         Gaspé.         Q 71 30         +91 00         3 00         6 00           Little River, West         Gaspé.         Q 105 75         †79 00         6 00           Little River         Cumberland         N.S         67 34         37 00           Little River         Digby         N.S         163 53         ‡86 00         6 00           Little River         St. John         N.B         9 00         35 00            Little Rocher         Kings & Albert         N.B         60 38         *39 00            Little Sands         Kings         Albert         N.B         27 5         35 00            Little Shemogue         Westmoreland         N.B         39 00         1 88            Little Shippigan         Gloucester         N.B         34 50         35 00            Little Tignish         Prince         P.E.I         8 00         35 00            Littlewood         Middlesex, W.R.         0         48 20         35 00            Living Spring         Wellington, N.R.         0         40 20         35 00            Livingstone         Macleod </td <td>Little Ridgeton</td> <td>Charlotte N.B</td> <td></td> <td></td> <td></td> <td></td>	Little Ridgeton	Charlotte N.B				
					3.00	
Little River         Cumberland         N.S         67 34         37 00           Little River         Digby         N.S         163 53         ‡86 00         6 00           Little River         St. John         N.B         9 00         35 00         35 00           Little River Harbour         Yarmouth         N.S         12 00         35 00         35 00           Little River Harbour         Yarmouth         N.S         12 00         35 00         35 00           Little Rocher         Kings & Albert         N.B         60 38         *39 00         35 00           Little Sands         Kings         P.E.I         63 10         39 00         1 88           Little Sands         Kings         P.E.I         63 10         39 00         1 88           Little Sands         Kings         P.E.I         63 10         39 00         1 88           Little Sands         Kings         P.E.I         63 10         39 00         1 88           Little Sands         Kings         P.E.I         63 10         39 00         1 88           Little Sands         Kings         P.E.I         80         35 00         0           Little Sands         Kings         P.E.I <td>Little River, West</td> <td>Gaspé</td> <td></td> <td></td> <td></td> <td></td>	Little River, West	Gaspé				
$ \begin{array}{c ccccccccccccccccccccccccccccccccccc$	Little River	CumberlandN.S	67 34	37 00		
Little River Harbour       Yarmouth       N.S       12 00       35 00         Little Rocher       Kings & Albert       N.B       60 38       *39 00         Little Salmon River       St. John       N.B       27 75       35 00         Little Sands       Kings       P.E.I       63 10       39 00       1 88         Little Shemogue       Westmoreland       N.B       59 75       35 00         Little Shippigan       Gloucester       N.B       34 50       35 00         Little Tancook       Lunenburg       N.S       34 00       35 00         Little Tignish       Prince       P.E.I       8 00       35 00         Little Vork       Queens       P.E.I       104 50       49 00       20 00         Living Spring       Wellington, N.R       0       40 20       35 00         Livingstone       Macleod       Alta       142 30       70 00       6 00         Livingstone Cove       Antigonishe       N.S       15 00       35 00       3 00         Livingstone Creek       Algona, E.R.       0       115 35       68 00       6 00	Little River	DigbyN.S				6 00
	Little River Harbour	Varmouth NS				
	Little Rocher			*39 00		
	Little Salmon River	St. JohnN.B			1 00	
		Westmoreland N.B.				
	Little Shippigan			35 00		
	Little Tancook	Lunenburg NS	34 00			
	Little Tignish	Middlesov W.B.				
	Little York	Queens			20 00	1
Livingstone         Macleod         Alta         142 30         70 00         6 00           Livingstone Cove         Antigonishe         N.S         15 00         35 00         3 00            Livingstone Creek         Algoma, E.R.         O         115 35         68 00          6 00	Living Spring	Wellington, N.RO	40 20	35 00		
Livingstone Creek Algoma, E.R O 115 35 68 00 6 00	Livingstone	MacleodAlta			9.00	6 00
Entropy of the property of the property of the property of the property of the property of the property of the property of the property of the property of the property of the property of the property of the property of the property of the property of the property of the property of the property of the property of the property of the property of the property of the property of the property of the property of the property of the property of the property of the property of the property of the property of the property of the property of the property of the property of the property of the property of the property of the property of the property of the property of the property of the property of the property of the property of the property of the property of the property of the property of the property of the property of the property of the property of the property of the property of the property of the property of the property of the property of the property of the property of the property of the property of the property of the property of the property of the property of the property of the property of the property of the property of the property of the property of the property of the property of the property of the property of the property of the property of the property of the property of the property of the property of the property of the property of the property of the property of the property of the property of the property of the property of the property of the property of the property of the property of the property of the property of the property of the property of the property of the property of the property of the property of the property of the property of the property of the property of the property of the property of the property of the property of the property of the property of the property of the property of the property of the property of the property of the property of the property of the property of the property of the property of the property of the property of the property of the property of the	Livingstone Creek.	Allgoma, E.R O				6 00
0 (	Livingstone Crcek	Yukon		§		l

c Late Red Head. ††Including \$12 night allowance. †Including \$15 night allowance. ‡Including \$6 night allowance for summer season. * Including \$4 night allowance from 29th June to 12th Oct. 1908. § Salary, &c. entered in Auditor General's Report.

# APPENDIX D—Continued.

Name of Post Office.	Electoral District.	Revenue.	Salary (based on revenue of previous year).	Forward Allow- ance.	Rent Allow- ance.
	·	\$ cts.	\$ cts.	\$ cts.	\$ cts
a Lizard Lake	BattlefordSask	25 06	29 16	l	
Llewelyn	SalteoatsSask	94 05	40 00		
Lloyd	Lanark, N.R U	27 00	35 00		
o Lloyds	Kings N.S.	7 89	16 18		
Lobethal	MoosejawSask Middlesex, N.RO	25 00	35 00	75 cts.	
Lobo Lochaber Bay	Labella ()	167 60 113 37	87 00 57 00		6 00
Lochaber Mines	Halifay X S	35 00	35 00		
Lochaber Mines	Huron, W.RO	191 62	104 00		
Loch Ban	InvernessN.S	17 50	35 00		
Loch Broom	Pietou N.S	40 75	35 00		
vLochend	CalgaryAlta	15 72	34 81		
Lochiel Lochinyar	Glengarry	205 20	110 00		13 00
Loch Votains	Antigonishs Y S	30 45 46 05	35 00 ++47 00		
Loch Katrine	Richmond VS	43 00	++57 00	3 00	*** *****
Loch Lomond West.		22 00	++47 00		
Loch Monar		30 65	35 00		
Lochside		30 20	35 00		
pLoch SloyLoch Winnoch	Macleod Alta	25 70	23 33		
Loch Winnoch	Rentrew, S.R	43 15	35 00		
Locke Road		31 50 43 25	35 00 35 00		
Lockhartville.		128 52	65 00		6 00
Lockport.	Selkirk M.	280 70	134 00	16 00	13 00
Locksley	Renfrew, N.RO	29 09	35 00		
Locksley . Locksley Station	Renfrew, N.R	30 75	35 00		
Lockton	Peel	34 55	35 00		
Locust Hill	York, C.RO Lanark, N.RO	$167 05 \\ 11 00$	90 00 35 00		9 00
Lodore	StrathconaAlta	23 06	35 00 35 00		
Loganton	Sask Sask	122 75	92 00	3 00	6.00
Loganville	PictouN.S	55 50	++47 00		
Logberg	SaltcoatsSask	44 55	35 00		
Log Cabin	Comox AtlinB.C	62 50	56 00		6 00
Logierait	Lambton, W.RO	28 00	35 00		
Log Valley	MarquetteM	$\begin{array}{c} 17 & 50 \\ 112 & 75 \end{array}$	35 00	2 00	
Lombardy.	Salteoats Sask	259 50	$\frac{47\ 00}{136\ 00}$	3 00	13.00
Londonderry		5 00	35 00		
Londonderry Station	ColchesterN.S	156 98	71 00	3 00	6 00
Lone Tree . Long Bay . *Long Branch. Longburn	Marquette M	27 25	35 00		
Long Bay	Algoma, E.R	49 05	35 00	3 00	
*Long Branch	York, C.RO	144 00	35 00		
Long Creek.	Oucon DE I	34 50 53 25	35 00 35 00		
Long Creek	Sunbury & Oueeus N R	38 00	35 00 35 00		
Long Creek Long Island	KingsX.S	23 00	35 00		
Long Island Main.	North Cape Breton and				
	Victoria N.S	13 00	35 00		
Long Lake	Frontenac	106 25	48 00		
Longlaketon		31 25 66 70	35 00 35 00	4 00	
Long Point		34 80	35 00	4 00	
Long Point	Leeds	38 00	35 00		
Long Point	Chicoutimi & Saguenay, Q	41 50	+45 00		
Long Ridge.	Kings & Albert N.B	75 60	39 00		. *
		33 00	35 00		

⁽a) Opened 1-6-08. (b) Opened 15-10-08. v Closed 22-9-08; re-opened 25-9-08. v Opened 1-8-08. v Including \$12 mght allowance. v Including \$10 mght allowance.

## APPENDIX D-Continued.

Name of Post Office.	Electoral District.	Revenue.	Salary (based on revenue of previous year).	Forward Allow- ance.	Rent Allow- ance.
		\$ cts.	\$ cts.	\$ cts.	\$ cts.
Long River	Queens P.E.I	96 00	42 00		
Long's Cove	Kings & Albert N. B	34 50	35 00		
Long Settlement	Carleton N.B	17 00	35 00		
aLongview. Longwood	Macleod Alta Middlesex, W.R O	$\begin{array}{cccccccccccccccccccccccccccccccccccc$	26 25 44 00	18 00	
Lonsdale	Hastings, E.RO	201 10	107 50	10 00	13 00
Lonsdale	Kings & Albert N.B	12 60	35 00		
bLooma Vista	Strathcona Alta	25 80	31 44		
Loon Creek	ReginaSask	10 00	35 00		
Loon Lake	Peterborough, E.R O	11 00	35 00		
Lord Mills	GrenvilleO	24 41	35 00 86 00		2 16
cLoreburn. Loree.	Saskatoon Sask Grey, E.RO	$172 35 \\ 33 36$	35 00		2 10
Lorenz	Peterborough, W.RO	19 00	35 00		
Loretto	Simcoe, S.R	138 00	64 00	5 00	6 00
Loretto	Provencher M	205 97	78 00		6 00
Lorimer Lake	Parry Sound	29 38	35 00		
Lorimerville	MoosejawSask	43 20	††36 53		
Lorne	Saltcoats Sask RestigoucheN.B	40 63 16 00	35 00 35 00		
Lorne	Bruce, N.RO	28 25	35 00		
Lorne	PictouN.S	47 50	35 00		
*Lorne House	Charlevoix Q	129 70	91 00		6 00
Lorne Park	PeelO	198 80	75 00		6 00
Lornevale	ColchesterN.S	10 75	35 00		
Lorne Valley	KingsP.E.1 CumberlandN.S	$\begin{array}{c} 17 & 00 \\ 68 & 26 \end{array}$	$\begin{array}{c c} 35 & 00 \\ 35 & 00 \end{array}$		
Lorneville.	St. JohnN.B	113 25	47 00		
Lornhill	HumboldtSask	44 50	35 00		
Lorraine	Red DeerAlta	101 58	35 00		
Lorrainville	PontiacQ	270 25	82 00	8 58	6 00
Lost River.	Argentenil Q	152 20	$\begin{array}{cccccccccccccccccccccccccccccccccccc$	4 00	6 00
Lot 1	Prince Albert Sask Prince P.E.I	27 85 11 15	35 00 35 00		
" 4	Prince P.E.I	150 00	†86 00	15 00	6 00
44 6	PrinceP.E.I	54 00	35 00		
" 10	Prince P.E.I	$22 \ 45$	35 00		
" 11	Prince P.E.I	23 55	35 00		10.00
" 12 " 14	Prince P.E.I Prince P.E.I	$\begin{array}{c} 197 & 02 \\ 33 & 00 \end{array}$	$\begin{array}{c ccccccccccccccccccccccccccccccccccc$		13 00
" 16	Prince. P.E.I	$\frac{35}{26} \frac{60}{50}$	35 00		
" 30	QueensP.E.I	24 75	35 00		
Lothair	BrandonM	47 00	35 00		
Lothian	Huron, W.RO	37 50	35 00		
Lotus	DurhamO	120 55	60 00		6 00
Louis Creek.	Argenteuil Q Yale & Caribou B.C	23 00 45 35	$\begin{array}{c c} 35 & 00 \\ 35 & 00 \end{array}$	6 00	
Louisdale	RichmondN.S	57 00	35 00		
Louise	Grey, S.R O	148 90	44 00		
Louisville	Kent, E.RO	116 65	45 00		
Louisville	PictouN.S	29 01	35 00		
Lourdes	LabelleQ	11 98 134 15	35 00 66 00		6 00
Lourdes	MeganticQ PictouN.S	259 60	123 00		
Lourdes du Blanc Sablon	Chicoutimi & Saguenay. Q	16 75	35 00		
Lovat	[Bruce, S.RO]	35 99	35 00		
Lovat	[Pietou N.S]	14 75	35 00		
Loveland	Red DeerAlta	42 76	35 00		
Lovering	Simcoe, E.R O Northumberland, E.RO	$\frac{108}{98} \frac{10}{70}$	45 00 50 00		6 00
2307000	Northumberrand, E.RO	20 10	50 00		0.00

^{*} Summer office, + Including \$10 night allowance. ++ Including \$1.53 arrears.  $\alpha$  Opened 1-7-08. b Opened 21-11-08.

## APPENDIX D-Continued.

	1		1	1	
Name of Post Office.	Electoral District.	Revenue.	Salary (based on revenue of previous year).	Forward Allowance.	Rent Allow- ance.
		\$ ets.	\$ cts.	\$ cts.	\$ cts.
Lowbanks	HaldimardO Red DeerAlta	221 30 58 25	103 00 35 00	**6 08	13 00
Lowell	Kings & Albert N.B	7 00	35 00		
Lower Abougoggin	WestmorelandN.B	26 00	35 00		
Lower Barney's River	Pictou N.S	64 45 25 ±0	35 00 35 00		
Lower Blomidon	Prince	29 25	35 00		
Lower Branch	Lunenburg N.S	24 25	35 00		
Lower Brighton	CarletonN.B	45 75	35 00	**3 25	
Lower Burlington	Hants	68 00 40 50	35 00 +50 00		
Lower Caledonia Lower Cambridge	Sunbury & Oneens. N.B	36 75	35 00		
Lower Canard	Kings	105 50	48 00		
Lower Cape	Kings & Albert N. B	17 55	35 00		
a Lower Cape Bald	WestmorelandN.B YorkN.B	8 00 19 47	8 75 35 00		
Lower Church Street	KingsN.S	66 60	35 00		
Lower Cove	CumberlandN.S	5 00	38 00		
Lower Coverdale	Kings & Albert N.B	30 00	35 00		
Lower Deninion	Northumberland X.B Yukon	85 00 45 00	* 35 00		
Lower Dumfries	York N.B	41 50	35 00		
Lower East Chezzetcook	HalifaxN.S	22 25	35 00		
Lower Economy	ColchesterN.S	109 75	+162 00		
Lower Eel Brook	YarmouthN.S NorthumberlandN.B	$\frac{16}{28} \frac{00}{56}$	35 00 15 31		
b Lower Escuminac	ColchesterN.S	115 75	++60 00	4 00	
Lower Fort Garry	SelkirkM	155 35	73 00	7 00	6 00
Lower Freetown	Prince,P.E.I	40 18 18 00	35 00		
Lower French Village Lower Gagetown	Suphury & Oueens X B	29 00	35 00 35 00		
Lower Granville	AnnapolisN.S	208 00	95 00		
Lower Greenfield	CarletonN.B	16 00	35 00		
Lower Hamilton	PrinceP.E.I	46 44 29 25	$\begin{array}{cccccccccccccccccccccccccccccccccccc$		
Lower Hainesville	Inverness N.S	12 69	35 00		
Lower Ireland	Mégantic Q	89 00	41 00		
Lower Jordan Bay	MéganticQ Shelburne & QueensN.S	46 00	35 00		
Lower La Have	LunenburgN.S	55 50 28 75	35 00 35 00		
Lower Line, Queensbury Lower Maccan	York	41 30	35 00		
Lower Meagher's Grant	HalifaxN.S	49 25	35 00		
Lower Middle River	North Cape Breton & Vic-	10.00	95 00		
Lower Willetreen	Kings & AlbertN.B	$\frac{10}{153} \frac{00}{00}$	35 00 61 00	8 00	6 00
Lower MillstreamLower Montague	Kings & AlbertP.E.I	29 50	35 00		
Lower Mount Thom	Pictou N.S	34 50	35 00		
Lower Nappan	Northumberland X B	69 65	‡37 00 76 00		
Lower Newcastle	Northumberland N.B Northumberland N.B	164 40 77 30	35 00		
Lower Newcastle	LunenburgN.S	6.00	35 00		
Lower Ohio	Shelburne & QueensN.S	11 86	35 00		
Lower Ouslow	Colchester N.S.	107 41	51 00		
Lower Poquiock	YorkN.B YorkN.B	17 50 72 30	35 00 40 00		
Lower Prince William Lower Prospect	Halifax N.S	19 25	++47 00		
	YorkN.B				

^{*} Salary, etc., entered in Auditor General's Report.  $\dagger$  Including \$15 night allowance.  $\dagger$  Including \$12 night allowance. ** Including 25 cents arrears forward allowance.  $\ddagger$  Including \$2 special salary allowance.  $\alpha$  Opened 1-1-09. b Opened 24-10-08.

# APPENDIX D-Continued.

	(			[	1
Name of Post Office.	Electoral District.	Revenue.	Salary (based on revenue of previous year.)	Forward Allow- ance.	Rent Allow- ance.
	٥	\$ ets.	\$ ets.	\$ ets.	\$ ets.
Lower Ridge	Kings & Albert N.B	35 00	35 00		
Lower River Hebert	CumberlandN.S	20 75	35 00		
Lower River Inhabitants Lower Rose Bay	RichmondN.S LunenburgN.S	$7650 \\ 27225$	35 00 104 00	5 00	9 50
Lower Sackville	HalifaxN.S	114 25	47 00		
Lower Salmon Creek	Sunbury & Queens N.B	33 85	35 00		
Lower Sandy Point		38 75	35 00		
Lower Saulnierville	KentN.B DigbyN.S	16 00 83 87	$\begin{array}{cccccccccccccccccccccccccccccccccccc$		
Lower Selmah	HantsN.S	91 12	44 00		
Lower Shag Harboui	Shelburne & Queens .N.S	18 07	35 00		
Lower Ship Harbour	CumberlandN.S HalifaxN.S	33 75 95 50	35 00 35 00		
Lower Ship Harbour, East	HalifaxN.S	59 75	35 00		
Lower Southampton	York	103 30	49 00	10 00	
Lower South River	AntigonisheN.S	57 00	35 00	3 00	
Lower St. MaryLower Turtle Creek	York N.B Kings & Albert N.B	$\begin{array}{cccc} 14 & 00 \\ 21 & 00 \end{array}$	$\begin{array}{cccccccccccccccccccccccccccccccccccc$		
Lower Wakefield	CarletonN.B	17 00	35 00		
Lower Washabuck	North Cape Breton & Vic-				
Town Wades	toria	20 00	35 00		
Lower Wedge Lower Wentworth	Yarmouth N.S Cumberland N.S	$129 00 \\ 15 00$	++85 00 35 00		6 00
Lower West Jeddore	Halifax	67 90	35 00		
Lower West Pubnico	Yarmouth N.S	44 00	35 00		
Lower West River	AntigonisheN.S	6 00	35 00		
Lower WhitehavenLower Windsor	GuysboroughN.S CarletonN.B	$134 75 \\ 30 01$	58 00 35 00		
Lower Woodstock	Carleton N.B	58 25	35 00		
Loweton	Assiniboia Sask	31 80	35 00		
Low Point		63 78	35 00		6 00
Loval	Halton O Huron, W.R O	$\frac{149\ 00}{108\ 33}$	†103 00 47 00		6 00 6 00
Loyal Lozier Settlement	Gloucester N.B	63 40	35 00		*****
Lucas	MarquetteM Lambton, W.RO	35 00	35 00		
Lucasville	Halifax N.S	54 50 40 99	$\frac{35}{35} \frac{00}{00}$		
Lucerne	WrightQ	45 04	35 00		
Lucille	DufferinO	19 00	35 00		
Lucky Lake	MoosejawSask	109 25	‡35 38 50 00		
Ludlow. Lulu Island.	NorthumberlandN.B New WestminsterB.C	$\begin{array}{c ccccccccccccccccccccccccccccccccccc$	58 00 35 00		6 00
Lumby	Yale & CaribouB.C	377 43	160 00	14 00	19 00
Lumley	Huron, S.RO	46 10	35 00		
Lumsden's Mills	PontiaeQ	333 90	$\begin{array}{cccc} 204 & 00 \\ 97 & 00 \end{array}$		25 00
	Comox AtlinB.C DauphinM	$ \begin{array}{c ccccccccccccccccccccccccccccccccccc$	70 00	6 09	6 00
a Lundemo	Stratheona Alta	35 41	29 16		
Lundy	GuysboroN.S	14 00	35 00		
Lurgan b Lusignan	Bruce, S.R	42 30 8 00	35 00 5 83		
Luskville	EdmontonAlta WrightQ	104 00			6 00
Lute Mountain	Westmoreland N.B	130 50	58 00		6 00
Luton	Elgin, E.R	77 00	50 00		
Luxemburg	SaskSask	88 70	42 00 23 33		
c Lydiatt	Victoria N.B	47 85 35 00	25 55 J 35 00 J		
	Kings & Albert N. B	6 50			
4 Tarahadian 605 - 1-1-1	3-1-2-3-0-1-1-1-1-1-1-1-1-1-1-1-1-1-1-1-1-1-1	, , ,		1' 00	

⁺ Including \$25 night allowance, α Opened 1-6-08. b Opened 1-2-09.

^{††} Including 820 night allowance. ‡ Including 38 cents arrears. c Opened 1-8-08.

## APPENDIX D-Continued.

Name of Post Office.	Electoral District.	Revenue.	Salary (based on revenue of previous year).	Forward Allowance.	Rent Allow- ance.
		3 cts.	\$ cts.	\$ cts.	\$ ets.
Lynch River Lyndale Lyndon Lyndon Lynn Lynn Lynn Creek Lynnfield Lynn Valley Lynnville Lyons Lysander Lystleton	Charlotte         N.B           Norfolk         O           Norfolk         O           Elgin, E.R.         O           Megantic         Q	6 00 9 00 73 95 38 00 390 00 50 70 148 85 72 67 151 56 114 00 11 00	35 00 35 00 45 00 35 00 122 00 67 00 36 00 72 00 45 00 35 00	1 00	
McADAM'S LAKE	North CapeBreton & Vic- toria. N.S Prescott. O.O Antigonishe. N.S Hastings, E.R. O. NorthCape Breton & Vic- toria N.S	4 00 160 50 22 75 87 46	35 00 73 00 35 00 45 00 35 00		6 00
McBean McCallum's Settlement.  a McCarthy McClure b McCluskey McCool McCool	Wright Q Colchester N.S St. Johns & Iberville Q Colchester N.S Victoria N.B Nipissing O Inverness N.S	16 00 7 00 16 00 80 11 10 75 36 35	35 00 35 00 13 12 39 00 20 41 35 00 35 00	3 00	
McCormick McCrae McCready McCreary McCreary McCreary McCrimmon	Glengarry O Hastings, E. R. O Lambton, E. R. O Lanark, N. R. O Dauphin M Glengarry O	44 80 17 85 27 00 48 00 410 91 149 79	$\begin{array}{c} 35 & 00 \\ 35 & 00 \\ 35 & 00 \\ 35 & 00 \\ 206 & 00 \\ 72 & 50 \\ \end{array}$		19 00 6 00
McDonald's Corner McDonald Hills McDonald's Point c McDonaldville McDougall McEachen Mills. McElwain	Qu'Appelle. Sask Sunbury & Queens. N.B Strathcona. Alta Renfrew, S.RO Inverness N.S	59 25 95 45 25 91 61 90 7 00	35 00 48 00 35 00 11 66 39 00 †45 00 35 00		
McFarlane Lake McGarry d McGivney Junction. McGrath Cove McGrath Mountain McGuigan.	Nipissing         O           Lanark, S.R.         O           York         N.B           Halifax         N.S           Pictou         N.S           Kootenay         B.C	40 00 31 00 177 00 40 00 6 00 65 37	35 00 35 00 8 75 35 00 35 00 35 00		
h McGuire McInnes. McIntyre's Lake. McIntyre's Mountain. McIver. McKee.	Humboldt. Sask Middlesex, N.R. O Richmond N.S Inverness. N.S Bruce, N.R. O Pontiac Q	25 75 57 00 31 50 18 00 38 50 83 00	35 00 35 00 35 00 35 00 35 00 59 00	5 75	3 00
McKee's Mills. McKendrick McKenzie McKenzie Lake. McKenzie's Corner	Restigouche N.F. Lisgar M Nipissing C	15 25 24 00 22 50	35 00 35 00 35 00 35 00 35 00	4 00	

a Opened 16-11-08. b Opened 1-9-08. c Opened 1-12-08. d Opened 1-1-09. h Late Sinnett. ‡ Including \$20 night allowance. + Including \$10 night allowance.

# APPENDIX D-Continued.

Name of Post Office.	Electoral District.	Revenue.	Salary (based on revenue of previous year).	Forward Allow- ance.	Rent Allow- ance.
		\$ cts.	\$ cts.	\$ cts.	\$ cts.
McKinlay	CarletonO	11 00	35 00		
e McKinleyville	Northumberland N. B	$\begin{array}{ccc} 37 & 10 \\ 7 & 00 \end{array}$	17 50 35 00		
McKinnon's Brook		107 50	55 00		
2. Addition of Living	toriaN.S		42 00	12 00	
McKinnon Hill	RestigoucheN.B	9 00	16 07		
McLaggan	YorkN.B Algoma, W.RO	$\frac{12}{38} \frac{00}{50}$	35 00 35 00		• • • • • • • • •
McLartyg McLaughlin	Strathcona. Alta	18 00	27 70		
McLaughlin Road	KentN.B	27 50	35 00		
McLean	Frontenac	37 80	35 00		
McLean		32 00	35 00		
McLeanville	toriaN.S	35 00	35 00		
McLellan's Brook	PictouN.S.	55 00	35 00		
McLellan's Mountain	PictonN.S.	17 00	35 00		
McLeod	Richmond N.S. Kent N.B	$\frac{6}{75} \frac{75}{50}$	35 00 43 00		
McLeod's Crossing.	Compton	66 00	35 00		
a McMartinville	ComptonQ Peterboro, E.RO	38 68	29 16		
McMillan	RestigoucheN.B	15 10	35 00		
McMillan's Corners	Stormont O	$\frac{39}{17} \frac{45}{00}$	$\begin{array}{cccccccccccccccccccccccccccccccccccc$	4 00	
McMurdo	KootenayB.C Parry SoundO	41 17	35 00		
McNab	LincolnO	165 50	74 00		6 00
McNab's Cove	Richmond N.S	43 75	35 00		
McNairn	KentN.B	18 00 55 00	$\begin{array}{c c} 35 & 00 \\ 35 & 00 \end{array}$		
McNameeb McNeils Crossing	Northumberland N.B	16 00	15 50		
McNeill's Mills	PrinceP.E.I	17 95	35 00		
McNeil's Vale	NorthCape Breton & Vic-	14.00	05.00		
Man Nother	toriaN.S AnnapolisN.S	$\begin{array}{cccc} 14 & 00 \\ 22 & 00 \end{array}$	35 00 35 00		
McNeily's	Shelburne & Queens. N.S	32 75	35 00		
McPhail	Lanark, R.S	15 00	35 00		
c McPhee	Sunbury & Queens N. B	6 00	11 66		
McPhee Corner	HantsN.S AntigonisheN.S	22 10 30 00	35 00 35 00		
McPherson's Ferry	RichmondN.S	36 25	35 00		
McPherson's Mills	PictouN.S	24 80	35 00		
McQuade	WestmorelandN.B	4 00	35 00		
McReynold's Corners	GrenvilleO ProvencherM	30 85 111 00	35 00 40 00	14 00	
McVicar	Bruce, N.RO	56 50	35 00		
McWilliams	Middlesex, E.RO	48 00	35 00		
Mabee	NorfolkO	94 00	35 00		
Mabel	ArgenteuilQ Yale & CaribooB.C	$\begin{array}{c} 43 \ 75 \\ 55 \ 26 \end{array}$	$\begin{array}{c c} 35 & 00 \\ 35 & 00 \end{array}$		
Mabou Coal Mines	InvernessN.S	82 25	42 00		
Mabou Harbour	InvernessN.S	35 00	35 00		
Mabou Harbour Mouth	InvernessN.S Lanark, S.RO	16 50	35 00 35 00		
MacCue	Lanark, S.R O Lennox & Addington . O	50 00 22 00	35 00		
MacDougall's	Westmoreland N. B	117 35	. 61 00		6 00
MacDougall	WestmorelandN.B PrinceP.E.I	42 50	35 00		
Mace's Bay	CharlotteN.B	$\begin{array}{c} 126 \ 35 \ 61 \ 60 \end{array}$	$\begin{array}{c c} 42 & 50 \\ 35 & 00 \end{array}$		
Macewan	Humboldt Sock	31 50			6 00
Macrariane	Trumboldt,	51 00	02 00 (		1 10 10 00

a Opened 1-6-08. b Opened 22-10-08. c Opened 1-12-08. c Opened 1-10-08. f Opened 16-10-08.

# APPENDIX D-Continued.

Non-Accounting Post Offices—Revenue, Salaries and Allowances—Continued.

Name of Post Office.	Electoral District.	Revenue.	Salary (based on revenue of previous year).	Forward Allow- ance.	Rent Allow- ance.
		\$ cts.	\$ cts.	S ets.	\$ cts.
d Macgillivray Bridge	GlengarryO	63 76	29 16		
Macinguae	York N. B	22 00	35 00		
MacIntosh Mills	Brockville	43 25	35 00 65 00		6 00
Mackey's Station	NipissingO BattlefordSask	131 46 41 00	35 00	12.75	6 00
e Macklin		92 41	29 16		
Mackville	Kings & AlbertN.B	6 00	35 00		
Macton.	Wellington, N.RO	53 75	35 00		
Macville	Peel0	63 00	36 00		6 00
Maddington Falls	Drnm'nd & ArthabaskaQ PrinceP.E.I	216 96 84 50	80 00 42 00	8 00	
Mader's Cove.	Lunenburg N.S	58 30	35 00		
Madford	BrandonM	53 15	35 00		
f Madran	Houcester N. B	18 00	26 25		
Mafeking	Huron, W.R O	15 00 12 00	35 00 35 00		
Magenta	Rouville	14 00	35 00		
Magna	lu'AppelleSask	44 89	e 35 38		
a Magnolia	Edmonton Alta	38.76	29 16		
Magoon Point	Stanstead	33 25	35 00		
Magpie	"hicontimi & Saguen'y . Q	57 50	†45 00		e 00
Maguire	Middlesex, N.R 0 York N.B	178 25 35 00	85 00 35 00		
Magundy	Perth, S.R O	76 00	35 00		
Maidstone	Essex, N RO	218 34	96 00		6 00
Mailhiot	MéganticQ	35 87	35 00		
Main River.	Kent N.B	68 40	35 00		
Main Stream	CarletonN.B	24 75 16 00	35 00 35 00		
Mair's Mills Maitland	Simcoe, N.RO AnnapolisN.S	107 00	65 00		6 00
Maitland Forks.	Lunenburg N.S	18 50	35 00		
Majuba Hill	New Westminster B.C	9.00	35 00		
Makaroff	Marquette M Shelburne & Queens N.S	130 70	* 92 (0)		3 00
Malaga Gold Mines	Shelburne & Queens N.S	101 35 20 50	43 00 35 00		
Malagash Centre	Cumberland N.S Cumberland N.S	13 00	35 00		
Malagash Point	CumberlandN.S	70 50	35 00		
Malagawatch	InvernessN.S	27 00	#47 00	8 00	
Malahide	Elgin, E.R O	29 20	g 35 86	19 00	
Malakwa	Yale & Cariboo B.C	152 20 13 00	73 00 35 00	13 00	
MalakoffMalby	WestmorelandN.B HumboldtSask	71 90	35 00		
Mal Bay	Gaspé,Q	145 35	73 00		6 00
Malcolin	Bruce, S.R	141 27	35 00		
Malignant Cove	Antigonishe N.S. Westmoreland N.B.	8 52	35 00	7 00	
Malden	Westmoreland N.B	26 75	35 00	7.50	
Malmaison	Missisquoi Q Hastings, W.R O	57 00 156 30	++50 00 58 00		6.00
Malta	Muskoka	25 75	35 00		
b Maltais	Restigouche N.B	9 00	26 25		
Malton	Peel	269 95	117 00		13 00 6 00
Malvern	York, C.R	123 31	60 00		(5 ()()
Malvina	Compton Q	99 00 74 50	44 00 35 00		
Malwood Mamette Lake	Carleton	36 00	35 00		
Manche d'Epée	Gaspé,	28 15	35 00		
Manchester	ntario, S.R	185 81	88 00		6 00
d Opened 1 6 08 a Opened 1		a Ope	med 1-6-08.	b Oper	ned 1-7-08.

d Opened 1-6-08. c Opened 1-6-08. f Opened 1-7-08. a Opened 1-6-08. b Opened 1-7-08. c Including 38 cts. arrears. + Including \$10 night allowance. + Including \$40 night allowance. + \$12 night allowance.

9-10 EDWARD VII., A. 1910

# APPENDIX D-Continued.

	1				
Name of Post Office.	Electoral District.	Revenue.	Salary (based on revenue of previous year.)	Forward Allow- ance.	Rent Allow- ance.
		\$ ets.	\$ cts.	\$ cts.	\$ cts.
b Mancroft	Humboldt Sask	7 00	26 25	, 	
Manda	Brandon M Maskinongé Q	13 00 86 81	35 00 37 00		
Mandeville	Parry SoundO	17 50 10 00	35 00 4 28		
d Manes	NipissingO Red Deer Alta	71 50	35 00		
Manganese Mines	ColchesterN.S Brockville O	$\begin{array}{cccc} 20 & 00 \\ 26 & 00 \end{array}$	35 00 35 00		
Manion	Lanark, S.R	119 00	51 50	10.00	3 00
c Manigotagan	Selkirk	$\begin{array}{c} 16 & 00 \\ 45 & 67 \end{array}$	17 50 **36 92		
§ Manoir Richelieu	CharlevoixQ	721 50	361 00		44 00
Manola	EdmontonAlta YorkN.B	50 45 98 50	35 00 45 00		
Mannheim	Waterloo, S.R O	81 90	36 00		
Mannhurst	Kings & AlbertN.B Russell O	17 50 58 00	35 00 35 00	4 00	
Mansewood	HaltonO	73 55 22 70	38 00 35 00		
Manson	Marquette M	176 75	64 50		6 00
* Manson Creek	Comox & AtlinB.C NorthumberlandN.B	28 65 20 00	35 00		
Manvers Station	DurhamO	105 61	60 00		6 00
Maple Bush	NanaimoB.C MoosejawSask	50 00 34 85	35 00 35 00		
Maple Green	RestigoucheN.B	25 00	35 00		
Maple Grove	Middlesex, E.R O HantsN.S	$\begin{array}{cccccccccccccccccccccccccccccccccccc$	35 00 35 00		
Maple Hill	Bruce, S.RO	30 00	35 00 35 00		
Maple Hill	Megantic	35 00	35 00		
Maple Island	Parry Sound O Victoria & Haliburton . O		64 00	3 00 5 00	6 00
Maple Lake Station	Parry Sound	251 80	135 00		13 00
Maple Lawn	Grey, S.RO FrontenacO	$\begin{array}{c} 25 & 00 \\ 49 & 96 \end{array}$	34 17 35 00		
Maple Leaf	ComptonQ	25 00	35 00		
Maple Leaf	KingsP.E.J Middlesex, N.RO	15 00 68 00	35 00 37 00		
Maplemore			35 00 35 00		
Maple Plains	Muskoka O	8 40	35 00		
Maple Ridge	PontiacQ	$\begin{array}{c} 39.75 \\ 25.00 \end{array}$	35 00 35 00		
Maple Ridge	AntigonisheN.S	8 00	35 00		
Mapleton			53 00 35 00		
Mapleton	CumberlandN S	40 61	35 00		
Maple View	VictoriaN.B	35 00	35 00 35 00		
Maplewood	Oxford, N.R	75.00	37 00 35 00		
Maplewood	York	31 00	35 00		
Maquapit Lake	Sunbury & Queens N. B	37 00 87 30	35 00 37 00	5.00	
Mara	Yale & CaribooB.C	180 50	98 00		9 50
Marathon. Maravilla.			35 00 35 00		
		,			

## APPENDIX D-Continued.

NON-ACCOUNTING Post Offices—Revenue, Salaries and Allowances—Continued.

Name of Post Office.	Electoral District.	Revenue.	Salary (based on revenue of previous year).	Forward Allow- ance.	Rent Allow- ance.
		\$ cts.	\$ ets.	\$ cts.	\$ cts.
Marbleton Station			35 00		
Marburg	Norfolk	63 85	35 00		
Marceauvilie		81 35	35 00	10 00	13 00
Marcelin	Prince AlbertSask NorthumberlandN.B	279 30 9 91	$102 00 \\ 11 66$		15 00
March.	CarletonO	38 00	35 00		
Marchand	ProvencherM	49 93	35 00		
Mareil	Bonaventure Q	43 50	35 00		
Marchbank		10 00	35 00		
Marchhurst		22 50 30 00	35 00 35 00		1
Marchildon		201 45	27 75		
Marchwell	SalteoatsSask		48 00		
Marconi		16 00	35 00		
Marden	Wellington, S.RO	92 75	48 00		
Margaree Forks	Inverness	167 89	++99 00	10 00	6 00
Margaree Island	InvernessN.S SourisM	$\frac{4}{490} \frac{00}{22}$	35 00 214 00		
Margaret		125 00	55 00		
Margate Maria Capes.	BonaventureQ	110 13	67 00		
Maria de Kent	Kent N. B	14 00	35 60		
Maria East	BonaventureQ	67 60	48 00		
Mariahilf	SaltcoatsSask	15 16	35 00 35 00	2 00	
Marie Bridge Marie Joseph		$\begin{array}{c} 23 & 00 \\ 275 & 90 \end{array}$	127 00	5 00	13 00
Marieton.		43 75	35 00		
Marigot	LotbinièreQ	16 50	35 00		
c Marion	Queens P.E.I	5 00	2 91		
b Marion	Moosejaw Sask	17 83	14 58	00.00	
Marion Bridge	South Cape Breton . N.S.	117 25	49 00 35 00		
Marion Bridge Road	South Cape BretonN.S	91 43	35 00		
Maritana.		70 20	35 00		
Mark Crossing		34 00	35 00		
Markhaniville	King'sN.B	38 00	35 00		
Markland	DauphinM	28 75	35 00		
Marlington		41 50 63 51	35 00 35 00		
Marmion		97 40	42 00		
Marney		21 00	35 00		
Marnoch	Huron, E.R	35 00	35 00		13 00
Marquette		267 23	128 00		
Marquis		170 20 30 00	35 00 35 00		
Marringhurst Marriott's Cove		70 90	38 00		
Marriott		66 75	35 00		
Marrtown	KingsN.B	14 25	35 00		
Marsboro'		60 00	c 54 00		
Marsden	BattlefordSask	36 92	35 00 35 00		
Marsh	St John N.S.	21 50	÷ 00		
Marsh Bridge	Inverness XS	10 00	35 00		
Marshall's Town	Digby N.S	76 75	42 00		
Marshdale	PictouN.S	11 00	35 00		
Marshes (West Bay)	Inverness N.S	34 00	+++47 00		
Marshfield	Queens P. E. I	45 75 25 50	35 00 35 00		
Marshfield	Land On the Land			dadaa	

a Opened 1-12-08. b Opened 1-11-08. c Opened 1-3-09. d Late Ste. Therese. c Including \$16 night allowance.  $\dagger$ † Including \$20 night allowance.  $\dagger$  For revenue, etc., see Appendix B under St. John, N.B., sub-offices, etc.  $\dagger$ † Including \$12 night allowance.

9-10 EDWARD VII., A. 1910

# APPENDIX D-Continued.

Name of Post Office.	Electoral District.	Revenue.	Salary (based on revenue of previous year).	Forward Allow- ance.	Rent Allow- ance.
		\$ cts.	\$ cts.	\$ cts.	\$ cts.
Marshland	Dauphin M	22 75	35 00		
Marshville	PictouN.S	23 00	35 00		
Marshy Hope	Pictou N.S   Gaspé	85 00 34 50	35 00 35 00	3 00	
Marston.	NorfolkÖ	23 00	35 00		
Martel Corners	RussellO	27 42	35 00		
Martin. Martindale	QueensP.E.I	23 25	35 00		
b Martin Garm	Sin coe, N.R. O	$-\frac{69}{36} \frac{00}{95}$	37 50 29 16		
Martin's	VictoriaN.B	38 69	46 00		
Martins	StrathconaAlta	33 50	35 00		
Martin's Lake.  u Martin Siding.	31 1 1	39 75	35 00		
Martin's Point.	Lunenburg. N.S.	$\frac{42}{83} \frac{83}{46}$	32 08 37 00		• • • • • • • • • • • • • • • • • • • •
Martin's River	LunenburgN.S	126 00	59 00		
Martinvale	KingsP.E.I	25 00	35 00		
Martock	Russell O	$\begin{array}{cccccccccccccccccccccccccccccccccccc$	$\begin{array}{c} 35 & 00 \\ 41 & 00 \end{array}$		
Marvin	Kings & AlbertN.B	13 75	35 00		
Marwayne	VictoriaAlta	62 70	35 00	3 88	
Marydale	AntigonisheN.S	9 00	35 00	20.00	
Mary Hill	Dauphin M Pontiac Q	$\begin{array}{c c} 72 & 78 \\ 147 & 30 \end{array}$	37 00 60 00	$\begin{array}{cccc} 20 & 00 \\ 24 & 00 \end{array}$	$\begin{array}{cccccccccccccccccccccccccccccccccccc$
Maryvale	Antigonishe N.S	25 50	35 00	3 00	
Mascarene	CharlotteN.B	32 25	35 00		
Mascouche Rapids	L'AssomptionQ BrandonM	$\begin{bmatrix} 40 & 00 \\ 14 & 00 \end{bmatrix}$	35 00 35 00		
Maskawata Maskinongé	MaskinongéQ	33 00	35 00		
Masonville	Middlesex, E.RO	50 30	36 50		
Massie	Grey, E.R	161 77	76 00		$\begin{array}{ccc} 6 & 00 \\ 6 & 00 \end{array}$
Mastai.	ColchesterN.S QuebecQ	$ \begin{array}{c ccccccccccccccccccccccccccccccccccc$	$\begin{array}{cccc} 53 & 00 \\ 102 & 00 \end{array}$		13 00
Matcham	Battleford Sask	63 73	35 00		
Matawatchan	Renfrew, S.R	98 28	48 00		
Matheson	North Cape Breton and Victoria	16 00	35 00		
Mathieu	Beauce Q	11 00	35 00		
Mattatall Lake	ColchesterN.S	20 00	35 00		
Mattie	GuysboroughN.S VictoriaAlta	$\begin{array}{c c} 32 & 00 \\ 18 & 25 \end{array}$	$\begin{array}{cccccccccccccccccccccccccccccccccccc$		
Mavillette	Dighy X S	161 40	75 00		6 00
Mawcook	Shefford	52 75	35 00		
Maxiamville	Prince P. E, I	19 00	35 00		
Maxwell Maxwellton Station	Digby N.S.	38 45 30 75	$\begin{array}{cccccccccccccccccccccccccccccccccccc$		
May Bank	HuntingdonQ	45 00	35 00		
Mayerville	RussellO	19 00	35 00		
Mayfair	Middlesex, W.RO	$\begin{bmatrix} 87 & 00 \\ 24 & 00 \end{bmatrix}$	53 00		6 00
	AntigonisheN.S Peel	67 30	$\begin{array}{c c} 35 & 00 \\ 35 & 00 \end{array}$		
Mayfield	QueensP.E.I	101 10	44 00		
	DigbyN.S	41 80	35 00		
Mayne	GrenvilleO Brandon M	$\begin{array}{c c} 49 & 00 \\ 10 & 00 \end{array}$	$\begin{array}{c c} 35 & 00 \\ 35 & 00 \end{array}$		
c Maynooth Station	Brandon	190 90	29 16		
Mayo	LabelleQ	56 80	†45 00		
Mayook	KootenayB.C	$\begin{array}{c ccccccccccccccccccccccccccccccccccc$	88 00 146 00		$\begin{array}{ccc} 6 & 00 \\ 13 & 00 \end{array}$
	Theoria Orly	9(4 99 [	140 00		15 00

a Opened 1-5-08. b Opened 1-6-08. e Opened 1-6-08.  $\dagger$  Including \$10 night allowance.

## APPENDIX D-Continued.

Name of Post Office.	Electoral District.	Revenue.	Salary (based on revenue of previous year).	Forward Allow- ance.	Rent Allow- ance.
		\$ ets.	\$ ets.	\$ ets.	\$ ets.
*Meach Lake	WrightQ	57 00	31 35		13 00
Meadow	Kings & AlbertN. B	17 00	35 00		
Meadow Bank	MackenzieSask	25 60	††35 47		
Meadow Creek	MacleodAlta MacdonaldM	88 50 42 91	40 00 35 00		
	CharlotteN.B	123 15	54 00	4 00	6 00
	Macdonald M	82 35	40 00		
	South Cape Breton. N.S.	21 75	35 00		
	SelkirkM	19 65	35 00		
Meadowvale	AnnapolisN.S	10 00	35 00		
Meadowville Station		145 99	90 00	12 00	6 00
Meagher's Grant	HalifaxN.S	143 39	76 00		6 00
Meat Cove		18 00	35 00		
Mechanic's Settlement	VietoriaN.S Kings & AlbertN.B	71 75	35 00		
	Carleton	16 00	5 83		
Mecumona	Parry Sound	45 45	41 50	8 00	
Medford	KingsN.S	47 90	35 00		
Medford	VictoriaN.B Oxford, N.RO	32 00	35 00		
Medina	Oxford, N.RO	105 00	50 50	10.0	6 00
Meeting Creek	Red Deer Alta	88 00	35 00	†3 25	
Meig's Corners	Missisquoi Q	57 00 14 50	35 00 35 00		
Meiklefield	Pictou N.S Lunenburg N.S	18 00	35 00		
Mekiwin	Portage la PrairieM	26 50	35 00		
Melancthon	Dufferin O	184 05	122 00		13 00
Melanson	KingsN.S	46 00	35 00		
Melboro'	Richmond & WolfeQ	48 00	35 00		
	Portage la PrairieM	55 99	35 00		
	Richmond & Wolfe Q	52 90 71 25	35 00 35 00		
Melcombe	Algoma, E.R	216 28	107 00		13.00
b Meldrum Creek	Yale & Cariboo: .B.C	23 75	26 25		
Melford	Inverness N.S	46 50	+++45 00	13 50	
Melgund	Wellington, N.R	28 00	35 00		
Melocheville	BeauharnoisQ	69 00	40 00		
Melrose	Hastings, E.R	160 50	78 00		6 00
Melrose	Guysborough N.S Westmoreland N.B	74 15 143 40	$\begin{array}{c} +56 & 00 \\ 72 & 00 \end{array}$	10 00	6 00
Melrose	SelkirkM	31 68	37 92		
Melton	DauphinM	30 00	35 00		
Melville	Inverness N.S	15 00	35 00		
Melville	Prince EdwardO	68 85	34 00		
Melville Cross	PeelO	122 30	48 00		
Melvin	Dundas O	37 46	35 00		
Memel	Kings & Albert N.B	8 00 32 00	35 00 35 00		
Memramcook East	WestmorelandN.B	178 70	94 00		6 00
Menard Corner	WestmorelandN.B St. John's & IbervilleQ	20 00	35 00		
Menardville	St. John's & Iberville. Q	39 50	35 00		
Menie	Northumberland E.R.O	148 10	70 00		6.00
c Meno	BattlefordSask	42 68	26 43		
g Menofield	Mackenzie Sask	6 00	26 25		
Menteith	Brandon	56 78	35 00		
Mercier	Kings & AlbertN.B	3 00 290 95	35 00 94 00		6 00
WEIGHT	MontmagnyQ	muU 110	0/1 IF 10		0 00

## APPENDIX D-Continued.

Name of Post Office.	Electo: al District.	Revenue.	Salary (based on revenue of previous year).	Forward Allow- ance.	Rent Allow- ance.
		\$ cts.	\$ ets.	\$ cts.	\$ cts.
Meridian	Assa Sask	86 00	42 00		
Merivale	CarletonO	82 25	35 00		
Mermaid Farm	QueensP.E.I Strathcona Alta	$\begin{array}{cccccccccccccccccccccccccccccccccccc$	35 00 35 00		
d Merrington	BattlefordSask	26 04	32 08		
Merton	HaltonO	122 40	64 00		
e Mervin	Battleford Sask	120 26	29 16		
Meskanaw	Prince Albert Sask Nanaimo B.C	19 78 33 00	35 00 8 75		
Methven	BrandonM	209 10	117 00		13 00
Meteghan Station	DigbyN.S	188 12	91 00		6 00
Metgermette	Dorchester	70 04	35 00		
Metlakatla	Comox AtlinB.C Perth, S.RO	$ \begin{array}{c ccccccccccccccccccccccccccccccccccc$	157 50 35 00		16 00
Metz	Wellington, N.RO	62 00	35 00		
Mewassin	Edmonton Alta	149 50	81 00		6 00
Meyersburg	Northumberland, E.R.O	90 50	†50 00		
Michael's Bay	Lanark, S.RO Algoma, E.RO	29 45 29 80	35 00 35 00	3 00	
Michael's Bay	VictoriaN.B	95 71	40 00		
Michipicoten Harbour	Algoma, W.RO	63 45	35 00		
Michipicoten River	Algoma, W.R	250 50	95 50		6 00
a Mickle	Bruce, S.RO Renfrew, N.RO	$\begin{array}{cccccccccccccccccccccccccccccccccccc$	32 08 85 00		6 00
Micmac Gold Mines	LunenburgN.S	25 00	35 00		
Middle Barney's River	PictouN.S	13 00	35 00		
Middleboro'	CumberlandN.S	71 00	35 00		
Middle Beaver Bank	HalifaxN.S South Cape Breton. N.S		7 1 1 1 1 1 1 1 1 1 1 1 1 1 1 1 1 1 1 1		
Middle Caraquet	GloucesterN.B		35 00		
Middle Church	SelkirkM		70 00		6 00
Middle Country Harbour	GuysboroughN.S	25 00	†47 00		
Middle Coverdale	Kings & AlbertN.B YarmouthN.S	38 16 93 00	35 00 *63 25		6.00
Middlefield	Shelburne & Queens. N.S	36 50	35 00	24 00	
b Middle Greenfield	Carleton N.B	11 00	16 07		
Middle Hainesville	YorkN.B		35 00 35 00		
Middle La Have Ferry	LunenburgN.S GuysboroughN.S		35 00		1
Middle march	Elgin W P	81.50	51 00		
Middlemiss	Middlesex, W.RO	230 25	120 00		
Middle Ohio			35 00 16 18		
Middle River		11 00	10 18		
	VictoriaN.S	78 70	44 00	**4 50	
Middle Sackville		19 00	35 00	5 00	
Middlesex		22 25 98 00	35 00 46 00		
Middle Southampton			38 00		
Middleton	PrinceP.E.I	24 15	35 00		
Middleton	WestmorelandN.B	20 00	35 00		
Middleton		$ \begin{array}{c ccccccccccccccccccccccccccccccccccc$	35 00 35 00		
Midgell	KingsP.E.I	36 70	35 00		
Midgie Station	IWestmoreland N. B	8 95 50	42 00	11 00	
Midhurst	Simcoe, N.R	169 91	75 00		6 00
Midland	Kings & AlbertN.E	33 50	35 00	J	1

a Opened 1–5–08. b Opened 16–10–08. c Opened 15–10–09. d Opened 1–8–08. c Opened 1–6–08. f Opened 1–1–09. + Including \$12 night allowance. + Including \$10 night allowance. * Including \$25 night allowance. ** Including \$1.50 arrears forward allowance.

## APPENDIX D-Continued.

Name of Post Office.	Electoral District.	Revenue.	Salary (based on revenue of previous year).	Forward Allow- ance.	Rent Allow ance.
		S cts.	S ets.	\$ cts.	S ets.
•		- Coc.	Q 003.	ψ 005.	Q 000
Mid Lothian		50 50	35 00		
Midville Branch		40 75 10 00	35 00 16 07		
Miguasha		32 75	35 00		
Miguasha West		6 50	35 00		
# Mikado	MackenzieSask	36 58	23 33		
Milburn		26 45	35 00		
Milby Milden		78 90 101 55	37 00 58 00	6 00	2 50
Miletta	Stanstead	45 00	35 00	0 00	2 50
Milford		156 50	90 50		6 00
Milford	Annapolis N.S	28 00	50 00	3 00	3 00
Milford		138 25	‡98 00	7 00	6 00
Milford Bay	MuskokaO	$ \begin{array}{c ccccccccccccccccccccccccccccccccccc$	108 00		
Milford Haven Bridge Militia Point		14 00	35 00 ++47 00		
Milkish	Kings & Albert N.B	35 75	35 00		
Milk River	Medicine HatAlta	165 25	23 33		
Millanville	Mégantic Q	26 90	35 00		
Millar	Thunder Bay & Rainy	100 00	00.00		0.00
Millanda Comanna	River O Grenville O	123 80 116 50	90 00 53 00		6 00 6 00
Millar's Corners	Bruce, N.R	30 00	35 00		
Millbank	NorthumberlandN.B	32 45	35 00		
Mill Bridge		155 40	86 00		6 00
Mill Brook	PictouN.S	26 00	35 00		
Mill Brook	Sunbury & Queens N.B	17 50	35 00		19 00
Millbrook Station		272 20 24 94	†163 00 35 00		
Mill Cove		28 45	35 00		
Mill Cove	Sunbury & QueensN.B	48 50	35 00		
Mill Cove.	Queens P.E.I	8 50	35 00		
fill Creek	North Cape Breton and	10.00	05 00		
fill C	Victoria N.S	10 00	35 00		
Mill Creek		27 50	35 00		
Miller.		18 00	35 00		
Hiller Lake	Bruce, N.R O	39 25	35 00		
Hiller's Creek	Hants	86 50	40 00	6 00	
Iille Vaches	Chicontimi & Saguenay Q	138 20	44 00	6 00	
Iillfield		$\begin{array}{c c} 36 & 70 \\ 222 & 75 \end{array}$	35 00 105 00	3 00	13 00
Iill GroveIill Haven		103 00	40 00		
dilliken		209 70	86 00		
Hillington	Brome Q	131 00	++73 00		
Hillington	Ontario, N.R	74 09	35 00		
lillion	Dauphin M	44 00	35 00	00.00	
Mill River	Prince	129 40 44 89	*103 00 35 00	26 00	6 00
Mill River East	Prince	18 00	35 00		
Mill Settlement	Sunbury & Queens. N.B	23 00	35 00		
Mill Settlement West	Sunbury & Queens. N.B	21 00	35 00		
Millstream	BonaventureQ	66 05	42 50		
Millstream	Kings & Albert N. B	182 00	96 00	9 00	6 00
Millstream	Nanaimo B.C. Pictou N.S	51 00 95 10	36 73 60 00		6 00
Millsville		36 00	34 50		0.00
Timtown Cross	* Tueluding \$16			+t Includin	~ \$10 min1

d Opened 1-8-08. c Late Stevens  $\ddagger$  Including \$16 night allowance.  $\ddagger$  Including \$12 night allowance.  $\ddagger$  Including \$20 night allowance.  $\ddagger$  For revenue, etc., see Appendix C under St. John (N.B.) sub-office, &c.  $\ddagger$  Including \$40 night allowance.  $\ddagger$  92) of which is arrears.  $42-17\frac{1}{2}$ 

## APPENDIX D-Continued.

NON-ACCOUNTING Post Offices—Revenue, Salaries and Allowances—Continued.

Name of Post Office.	Electoral District.	Revenue.	Salary (based on revenue of previous year).	Forward Allow- ance,	Rent Allow- ance.
		\$ cts.	\$ cts.	\$ cts.	\$ cts.
2531	D. 11.1	11.05	97 00		
Mill View	Queens P.E.I Queens P.E.I	1495 $12025$	$\begin{vmatrix} 35 & 00 \\ 48 & 00 \end{vmatrix}$		
Millville	Kings	117 00	63 00		6 00
Millville Boularderie	North Cape Breton and				
360	VictoriaN.S	90 00	‡56 00 118 00	2 00	19.00
Millwood	MarquetteM Red DeerAlta	233 04 92 00	$\frac{118}{43} \frac{00}{00}$	3 00 7 50	13 00
Milnikek	Bonaventure Q	77 63	43 00		
Milner	New Westminster, B. C	83 50	35 00		
Milne's Landing	NanaimoB.C	117 40	54 00		
a Milo	Medicine HatAlta   PrinceP.E.I	25 73 33 58	$d36 53 \\ 23 33$		
c Milo,	Lennox & Addington. O		35 00		
Milton East.	SheffordQ	164 00	++84 00	3 00	
Milton Station	QueensP.E I	63 15	35 00		
Milton Brae	GloucesterN.B  PrinceP.E.I	$\begin{array}{cccccccccccccccccccccccccccccccccccc$	35 00 35 00		
Miminegash	HumboldtSask	52 20	35 00		
Mimosa	Wellington, S.RO	96 02	42 00		
Mina	Northumberland, W.R.O	16 00	35 00		
Minasville	HantsN.S	62 00	37 00		
Mindemoya.  Mine Centre Station.	Algoma, E.RO Thunder Bay and Rainy	310 28	121 00		13 00
Marie Centre Station	RiverO	231 25	+156 93		13 00
Mineral	CarletonN.B	26 16	35 00		
Mineral Rock	South Cape Breton N.S	10 00 52 20	35 00 35 00		
Mineral Springs	Wentworth O Labelle Q		44 00		
q Miners Bay	Victoria & Haliburton. O		23 33		
Mmett	MuskokaO	284 97	143 00		
Mineville	HalifaxN.S		35 00 **45 00		
Ministik Lake	StrathconaAlta	49 25 28 00	35 00		
Mink Cove	Digby N.S	42 21	++47 00		
Minnewakan	Dauphin M	141 16	54 00	34 00	6 00
*Minnicoganashine		152 25 52 00	94 00 35 00		
Minniehill	Thunder Bay and Rainy	52 00	39 00		
	RiverO	114 75	63 00		6 00
e Minott	Medicine HatAlta	59 20	32 68		
Minto	PictouN.S	$\begin{array}{cccccccccccccccccccccccccccccccccccc$	35 00 35 00		
Minto. Minton		38 00	35 00		
Minudie			64 00		
Miquelon			35 00		
Mira Gut			36 00 46 00	12 00	
Mirabel	Two MountainsQ MissisquoiQ		35 00		
Miranda b Miron.	Pontiae	10 00	9 70		
Mirror	BattlefordSask	39 70	p35 67	2 53	
Miscon Centre	GloueesterN.B		35 00	15 00	13 00
Miscouche	Prince P.E.I Gloucester N.B		139 00	3 00	13 00
Miscou Lighthouse	GloucesterN.B	69 25	39 00		
Miscou Plains	GloucesterN.B	34 86	+++37 11		
Misère	CharlevoixQ	27 00	**45 00		

a Opened 16-3-08. c Opened 1-8-08. ‡ Including \$16 night allowance. d Including \$1.53 arrears. † Including \$12 night allowance. q Opened 1-8-08. c Closed 1-3-09. b Opened 22-12-08. *Summer office. † Including \$15.93 night allowance. ** Including \$10 night allowance. p Including 67 cts. arrears. †† Including \$2.11 arrears.

## APPENDIX D-Continued.

Name of Post Office.	Electoral District.	Revenue.	Salary (based on revenue of previous year).	Forward Allow- ance.	Rent Allow- ance.
		\$ cts.	\$ cts.	\$ cts.	\$ ets
ispec	St. John N.B	149 25	91 00		6 00
ississippi Station	Frontenac O	179 04	85 00		6 00
ission St. Louis		32 87	35 00		
issoula	Prince Albert Seek	e 10 00 143 25	77 00	14 00	6 00
istawasisitchell River	Prince AlbertSask	18 00	35 00	,,	
itchell Bay	Halifax N.S	21 00	35 00		
itchell's Bay	HalifaxN.S Kent, W.RQ	85 59	36 00		
itchell Settlement	RestigoucheN.B	4 00	35 00		
itchell Square	Simcoe, N.RO	156 70	74 00		6 00 9 50
itchell Stationitchellville		226 00 66 25	‡126 00 35 00		
itchellview		20 00	35 00		
izonette		53 48	35 00		
ochelle	Annapolis N.S	70 60	35 00		
oe's River		110 00	58 00		6 00
offat		102 00	95 00	3 00	6 00
offat		84 00 214 96	105 00	4 00	13 00
oira		100 50	++103 00	1	10 00
oline		63 40	35 00		
olson	SelkirkM	117 44	96 00	187 94	6 00
oltke	Bruce, S.RO	46 50	35 00		
onaghan	Queens P.E.I	13 20	35 00		
onalea	Argenteuil Q	00.00	35 00		
Monarch		99 00 74 35	16 16 35 00		
lonck	Huron, E.RO	82 25	50 00		
Ioneton Road	Westmoreland N.B		35 00		
[ond	Algoma, E.RO	211 00	100 00		13 0
onetville	Nipissing	115 79	†69 00		0 0
oneymore	Hastings, E.R	3 00	35 00		
ongenais	Vaudreuil	91 10 105 86	42 00 39 00		
longolia	York, U.KU	23 75	35 00		
Ionk Road Ionk's Head	Hastings, W.RO	11 00	35 00		
Iono Centre	Dufferin0		59 00		6 0
Ionominto		47 00	35 00		
lonsell	Muskoka		35 00		
Iontague Gold Mines	HalifaxN.S	26 50	35 00		
Iontagne Ronde	Beauce	6 00	35 00		
Iontcalm	Montcalm		‡120 00 35 00		
Iont Dufresne			35 00		
Ionteagle Valley	Hastings, E.R	98 75	46 00		
Ionte Creek	Yale & Cariboo B.C		*265 00	32 00	25 0
Iontefiore	SourisM	13 75	35 00		
Iontgomery		37 00	35 00		
Ionticello	Kings P. E. I	27 28	35 00 101 00		
Iont Louis	Gaspé	201 07 $411 60$	81 00		
Iontmartre	Qu'Appelle Sask Montmorency G	51 00	35 00		
Iontmorency East	Onebec.		147 00		
Iont Nebo	Quebec	22 05	35 00		
Iontpelier		158 65	63 00		

c Credit for a new office not yet opened. f Closed 1-16-08. a Opened 15-10-08. ‡ Including \$20 night allowance. †† Including \$50 special salary and \$10 night allowance. † Including \$15 night allowance. ** Including \$60 night allowance. *** For Revenue, etc., \$60 Appendix C, under Montreal sub-offices. c Opened 22-10-08.

### APPENDIX D-Continued.

Name of Post Office.	Electoral District.	Revenue.	Salary (based on revenue of previous year).	Forward Allow-ance.	Rent Allow- ance.
		\$ ets.	\$ cts.	\$ cts.	\$ cts.
			o cus.	φ cis.	o cts.
Montreal sub-office No. 29	St. MarysQ	**			}
* d Montreal sub-office No. 31	St Inmos	**			
** e Montreal sub-office No. 33	Maisonneuvo ()	**			
**Montreal Sub-office No. 34 **Montreal Sub-office No. 36	St. Anne Q	**			
**Montreal Sub-office No. 37	St. James Q Maisonneuve Q	**			
Monvel	Red DeerAlta	22 40	35 00		
Monvel Montreal South	Chambly & Verchères. Q	72 25	35 00		
Montrose	Colchester N.S	74 75	35 00		• • • • • • • • • • • • • • • • • • •
Montrose	WellandO	47 75	35 00		
Montrose	Prince P.E.I	71 70	41 00		
Montrose	Portage la PrairieM	45 75	35 00		
Int St. Hilaire	RouvilleQ		67 00		
Mont St. Pierre.	Gaspé	24 00	35 00		
Moon Falls *Moon River	Parry Sound	63 00	35 00		
Joonstone		124 95	31 00		
Mooresburg	Simcoe, E.RO	181 53 117 15	$122 00 \\ 45 00$	3 00	13 00
Moore's Mills	Charlotte N. P.	160 22	72 00	26 00	6.00
Mooresville	CharlotteN.B Middlesex, N.RO	108 00	39 00	20 00	6 00
Moose Brook	Hants N.S	36 19	35 00		
Moosehead	Halifax N.S	50 50	31 48		
Aoose Horn Bay	Dauphin M	15 53	35 00		
Iooseland	HalifaxN.S	100 80	47 00		
a Moosejaw sub-office No. 1	MoosejawSask	§			
Ioose Lake	MacKenzieSask		35 00		
Ioose River	CarletonN.B PictouN.S	31 00	32 08		
Ioose River	CumberlandN.S	$\frac{28\ 00}{17\ 00}$	$\begin{array}{cccccccccccccccccccccccccccccccccccc$		
Ioose River	Bagot	75 00	36 00		
100se River Gold Mines	Halifax N.S	148 40	54 00		
loran	Northumberland N. B	37 05	35 00		0 00
lorar	Antigonishe N.S.	19 00	35 00		
Ioraviantown	Kent, E.RO Middlesex, N.RO	21 50	35 00		
loray	Middlesex, N.RO	38 00	35 00		
Iorehead	Pontiac()	50 25	35 00		
Iorehouse	Northumberland N.B	125 63	45 00		
Iorell Rear	King's P.E.I King's P.E.I	$\begin{array}{ccc} 12 & 00 \\ 29 & 50 \end{array}$	35 00		
Iorganston	Northumberland, E.R. O	$\frac{29}{226} \frac{50}{75}$	35 00 †126 00		19.00
forganville	DigbyN.S	29 09	35 00		
Iorigeau	Montmagny Q	79 53	43 50		
Iorin	Bellechasse ()	17 50	35 00		
Iorinus	Muskoka	122 50	56 00		6 00
forley	Grey, N.R 0	13 00	35 00		
forley	Calgary Alta	272 45	‡168 00 l		19 00
formis Island	Kings	35 20	35 00		
Iorris Island. Iorrison	YarmouthN.S	10 00	35 00		
forrison Lake	Inverness N.S Muskoka O	9 00	35 00		
forrison Station	Terrebonne Q	$\begin{array}{cccc} 12 & 50 \\ 71 & 50 \end{array}$	35 00		
Iorrissey	KootenayB.C	164 50	$\begin{array}{c c} 35 & 00 \\ 59 & 00 \end{array}$		6 00
Iorse				2 25	
	Mooelaw Sask	0254 / D			
lorristown	MooejawSask AntigonisheN.S	584 76 28 95	$\begin{array}{c c} 132 & 00 \\ 35 & 00 \end{array}$		13 00
Iorristown Iorristown Morrisville	Antigonishe. N.S Kings N.S Algoma, E.R. O	28 95 33 35	35 00 35 00 35 00	2 25	

b Opened 1-6-08. d Opened 18-11-08. e Opened 15-2-09. ** For Revenue etc., see Appendix C, under Montreal sub-offices. e Closed 24-8-08. § For Revenue, etc., see Appendix C, under Moose-jaw sub-offices. a Opened 15-10-08. b Opened 1-5-08. p Closed 27-7-08. † Including \$12 night allowance. ‡ Including \$10 night allowance.

## APPENDIX D-Continued.

Name of Post Office.	Electoral District.	Revenue.	Salary (based on revenue of previous year).	Forward Allow- ance.	Rent Allow- ance.
		\$ cts.	\$ ets.	\$ cts.	\$ ets
Iortimer's Point	MuskokaO	121 98	71 00		6 00
*Morton-Park	York, N.R	57 00	30 00		
Forton's Corner	LunenburgN.S	14 00	35 00 35 00		
Jorvan	AntigonisheN.S	$\begin{array}{c} 15 & 00 \\ 63 & 50 \end{array}$	35 00		
Morwick	Lennox & AddingtonO Prince AlbertSask	13 60	9 32		
Iosborough	Wellington, S.RO	103 15	50 00		
Iosher's Corner	AnnapolisN.S	33 40	35 00		
Iosherville	Hants N.S	170 71	57 00		
Joss Glen	Kings & Albert N.B	19 00	35 00	1 75	
Joseph	Lambton F B	$\begin{array}{c} 49 \ 25 \\ 102 \ 85 \end{array}$	g35 20 37 50	1 (0	
losside	Mackenzie Sask	17 00	35 00		
loss LakeVlossleigh	Macleod Alta	55 75	35 00		
Iossley	Middlesex, E.RO	139 95	68 00		6 00
Jossman's Grant	LunenburgN.S	106 75	48 00		
fosten	Moosejaw Sask	$   \begin{array}{r}     88 & 28 \\     147 & 15   \end{array} $	++35 76   73 00	1 50	6 00
Motherwell		89 00	52 00		6 00
Ioulin Basinet		5 00	35 00		
Moulin Cantin		22 91	20 41		
Ioulin Chaurette	Three Riv. & St. MauriceQ	250 70	133 00		
Moulin Desbiens	Chicoutimi & SaguenayQ	30 75	35 00		
Moulin Dubois	Drum'nd & Arthabaska()	$\begin{array}{c} 8.75 \\ 46.75 \end{array}$	35 00 35 00		
Moulin Fontaine	Richmond & Wolfe Q Montcalm Q	35 00	35 00		
Moulin Lacroix	RimouskiQ	4 76	35 00		
Moulin Tardif	Richmond & Wolfe Q	40 30	35 00		
Moulin Tardif	Lotbinière Q	14 38	35 00		
	MontmorencyQ	24 00	15 79		
Moulton	Haldimand	108 83 88 62	50 00 39 00	0.88	() (//)
Mound	Restiguiche X B	25 50	35 00		
Mountain Dale	Kings & AlbertN.B	23 00	35 00		
Mountain Gap	Dauphin M	12 00	35 00		
Mountain House		14 64	35 00		
Mountain Mill		65 00	35 00 35 00		
Mountain Road		$\begin{array}{cccccccccccccccccccccccccccccccccccc$	35 00		
Mountain View		128 50	58 00		
Mountain View	Medicine Hat Alta	247 96	121 50		13 00
Mount Albion	Wentworth O	44 50	35 00		
Mount Albion	Queens	94 00	42 00		
Mount Buchanan	QueensP.E.1	26 00 56 25	35 00 41 00		
Mount Carmel	Huron E R	131 25	89 00		6 00
Mount Charles	Peel O	53 10	35 00		
Mount Chesney	FrontenacO	25 75	35 00		
Mount Denison	HantsN.S	78 10	38 00		
Mount Dennis	York, S.R	135 50	46 00 35 00		
Mount Green	Assa Sask	53 47	*		
Mount Hamilton	WentworthO AnnapolisN.S	140 00	70.00		6 00
Mount Healy.			35 00		
Mount Hebron	Kings & AlbertN.B	9.71	35 00		
Mount Herbert. Mount Hope. Mount Hope.	QueensP.E.I	14 05	35 00		
Mount How	Rwino VR	-/() ()()	5.0 (10)		

^{**} Summer office. c Opened 26-12-08. g Including 20c. arrears. ++ Including 76c. arrears. a Opened 1-9-08. Opened 19-10-08. * For Revenue, &c., sec Appendix C, under Hamilton sub-office.

# APPENDIX D-Continued.

	1		1		
Name of Post Office.	Electoral District.	Revenue.	Salary (based on revenue of previous year).	Forward Allow- ance.	Rent Allow- ance.
		\$ cts.	\$ cts.	\$ cts.	\$ cts.
Mount Horeb	Victoria & Haliburton.O	46 00	35 00		
Mount Irwin	Peterborough, W.RO	55 27	35 00		
Mount Julien	St. John & Iberville Q	108 00	100.00		13 00
Mount Lehman,	Peterborough, E.RO New WestminsterB.C	157 75 184 60	100 00 75 00		6 00 6 00
Mount Loyal.	Montcalm Q	25 75	35 00		
Mount Maple	ArgenteuilQ	15 00	35 00		
Mount Middleton	Kings & AlbertN.B	19 45	35 00		
Mount Murray	CharlevoixQ	81 00	‡53 00		
Mount Nemo	Halton	$\frac{47}{36} \frac{45}{50}$	150 00		
Mount Pisgah.	Vaudreuil Q   Kings & Albert N. B	14 00	35 00 35 00		
Mount Pleasant	PrinceP.E.I	35 00	35 00		
Mount Pleasant	Cumberland N.S	22 50	35 00		
Mount Pleasant	CarletonN.B	237 83	60 00		6 00
e Mount Prospect	Kings & AlbertN.B	11 00	15 31		
Mount Rose	Dorehester	$10 00 \\ 34 50$	35 00 35 00		
Mount Royal	PrinceP.E.I	22 00	35 00		
Mount Royal	MacdonaldM	24 00	35 00		
Mount Royal Vale	Jacques Cartier Q	49 00	35 00		
Mount Ryan	Queens	17 75	35 00		
Mount St. Louis	Simcoe, E.RO	175 85	v82 00		7 00
Mount Salem	Renfrew, S.RO Elgin, E.RO	$152 50 \\ 108 00$	73 00 56 00	3 00	6 00
Mountsberg	Wentworth	97 96	43 00		0 00
6 Mount Stephen	Simcoe, E. R O	17 75	5 83		
Mount Thom.	PictouN.S	30 84	34 50		
Mount Tolmie	NanaimoB.C	249 00	96 00		
Mount Vernon	BrantfordO	$\begin{array}{cccccccccccccccccccccccccccccccccccc$	130 00 35 00		
Mount View	QueensP.E.I Wellington, N.RO	37 50	35 00		
Mount View	WestmorelandN.B	35 00	35 00		
Mountville	Kings & Albert N.B	24 50	35 00		
Mount Whatley.	WestmorelandN.B	62 76	35 00		
Mount William	Pictou N.S	10 00	35 00		
Mount Young	Peel O Inverness N.S	30 25 18 00	35 00 35 00		
Month of Jemseg	Sunbury & Queens. N.B	76 21	39 00		
Mouth of Keswick	YorkN.B	151 50	62 00		6 00
Mouth of St. Francis.	VietoriaN.B	6 00	35 00		
* Mowat Island	Parry Sound O	ε5 00			
Muddy Creek Muir	Prince P.E.I Oxford, S. R O	59 30	35 00		
Muir Kirk	Kent, E.RO	$\begin{array}{cccccccccccccccccccccccccccccccccccc$	35 00 117 00		
Muldoon	Pontiae Q	133 00	64 00	5 00	6 00
Mulgrave	Welland	27 50	35 00		
Mull	Kent, W.RO	171 25	92 50	4 00	6 00
Mull River	InvernessN.S	25 80	35 00		
	Middlesex, N.RO BattlefordSask	20 50 102 60	35 00		
Mulmur,	Dufferin O	73 75	35 00 ++50 00		
Mulock.	MackenzieSask	34 50	35 00		
Mulock	Grev. S.R O	39 50	35 00		
Mundare	Victoria Alta	485 10	212 00	22 00	25 00
Mundleville	Victoria N.B	39 00	35 00		
rummac	victoria	89 50	52 00	1	6 00

c Opened 24-10-08.  $\,$   $\,$   $\,$  Including \$10 special summer allowance.  $\,$   $\,$   $\,$  Including \$15 night allowance. b Opened 1-2-09.  $\,$  * Summer office ; opened 16-6-08.  $\,$   $\,$  Credit for a new office not yet opened.  $\,$   $\,$  Uncluding \$17 arrears of salary and \$1 arrears of rent.  $\,$   $\,$   $\,$   $\,$  †† Including \$15 night allowance.

# APPENDIX D-Continued.

Name of Post Office.	Electoral District.	Revenue.	Salary (based on revenue of previous year).	Forward Allow-	Rent Allow- ance.
		\$ ets.	\$ ets.	\$ cts.	\$ cts
Junro. Junroe Junroe Junroe Junroe's Bridge Junroe's Mills Junro Siding Junster Murches Jurchison Jurchison Jurchyville Jurphy Jurray Jurray Jurray Jurray Jurray Jurray Jurray Jurray Jurray Jurray Jurray Jurray Jurray Jurray Jurray Jurray Jurray Jurray Jurray Jurray Jurray Jurray Jurray Jurray Jurray Jurray Jurray Jurray Jurray Jurray Jurray Jurray Jurray Jurray Jurray Jurray Jurray Jurray Jurray Jurray Jurray Jurray Jurray Jurray Jurray Jurray Jurray Jurray Jurray Jurray Jurray Jurray Jurray Jurray Jurray Jurray Jurray Jurray Jurray Jurray Jurray Jurray Jurray Jurray Jurray Jurray Jurray Jurray Jurray Jurray Jurray Jurray Jurray Jurray Jurray Jurray Jurray Jurray Jurray Jurray Jurray Jurray Jurray Jurray Jurray Jurray Jurray Jurray Jurray Jurray Jurray Jurray Jurray Jurray Jurray Jurray Jurray Jurray Jurray Jurray Jurray Jurray Jurray Jurray Jurray Jurray Jurray Jurray Jurray Jurray Jurray Jurray Jurray Jurray Jurray Jurray Jurray Jurray Jurray Jurray Jurray Jurray Jurray Jurray Jurray Jurray Jurray Jurray Jurray Jurray Jurray Jurray Jurray Jurray Jurray Jurray Jurray Jurray Jurray Jurray Jurray Jurray Jurray Jurray Jurray Jurray Jurray Jurray Jurray Jurray Jurray Jurray Jurray Jurray Jurray Jurray Jurray Jurray Jurray Jurray Jurray Jurray Jurray Jurray Jurray Jurray Jurray Jurray Jurray Jurray Jurray Jurray Jurray Jurray Jurray Jurray Jurray Jurray Jurray Jurray Jurray Jurray Jurray Jurray Jurray Jurray Jurray Jurray Jurray Jurray Jurray Jurray Jurray Jurray Jurray Jurray Jurray Jurray Jurray Jurray Jurray Jurray Jurray Jurray Jurray Jurray Jurray Jurray Jurray Jurray Jurray Jurray Jurray Jurray Jurray Jurray Jurray Jurray Jurray Jurray Jurray Jurray Jurray Jurray Jurray Jurray Jurray Jurray Jurray Jurray Jurray Jurray Jurray Jurray Jurray Jurray Jurray Jurray Jurray Jurray Jurray Jurray Jurray Jurray Jurray Jurray Jurray Jurray Jurray Jurray Jurray Jurray Jurray Jurray Jurray Jurray Jurray Jurray Jurray Jurray Jurray Jurray Jurray Jurray Jurray Jurray Jurray Jurray Jurray Jurray Jurray Jurray Jurray Jurray J	New Westminster B.C Inverness N.S Glengarry O Nipissing O Carleton O York N.B Marquette M. Nipissing O Halifax N.S Grey, N.R. O Inverness N.S Grey, N.R. O Inverness N.S Grey, N.R. O Mestmoreland N.B Pictou N.S Kings P.E.I Macdonald N.B Pictou N.S Kings P.E.I Macdonald N.B Red Deer Alta Pontiac O Ground N.S Kings P.E.I Macdonald N.B Red Deer Alta Macdonald N.B Red Deer Alta Pontiac O Ground N.S Kings N.S Mings P.E.I Macdonald N.B Red Deer Alta Pontiac O Ground N.S Kings N.S Wictoria N.S Kings N.S Wictoria Alta Muskoka C.S. John N.F Bonaventure G. Gu'Appelle Sass Chicoutini & Saguenay G. Frontenac C. Halifax N.S Yale & Cariboo B.C Wictoria Alta Hastings, E.R. O Ontario, S.R. O Wictoria Alta Ontario, S.R. O Wistoria Alta Ontario, S.R. O Missisquoi C. Missisquoi C. Missisquoi C. Missisquoi C. Missisquoi C. Missisquoi C. Missisquoi C. Missisquoi C. Missisquoi C. Missisquoi C. Missisquoi C. Missisquoi C. Missisquoi C. Missisquoi C. Missisquoi C. Missisquoi C. Missisquoi C. Missisquoi C. Missisquoi C. Missisquoi C. Missisquoi C. Missisquoi C. Missisquoi C. Missisquoi C. Missisquoi C. Missisquoi C. Missisquoi C. Missisquoi C. Missisquoi C. Missisquoi C. Missisquoi C. Missisquoi C. Missisquoi C. Missisquoi C. Missisquoi C. Missisquoi C. Missisquoi C. Missisquoi C. Missisquoi C. Missisquoi C. Missisquoi C. Missisquoi C. Missisquoi C. Missisquoi C. Missisquoi C. Missisquoi C. Missisquoi C. Missisquoi C. Missisquoi C. Missisquoi C. Missisquoi C. Missisquoi C. Missisquoi C. Missisquoi C. Missisquoi C. Missisquoi C. Missisquoi C. Missisquoi C. Missisquoi C. Missisquoi C. Missisquoi C. Missisquoi C. Missisquoi C. Missisquoi C. Missisquoi C. Missisquoi C. Missisquoi C. Missisquoi C. Missisquoi C. Missisquoi C. Missisquoi C. Missisquoi C. Missisquoi C. Missisquoi C. Missisquoi C. Missisquoi C. Missisquoi C. Missisquoi C. Missisquoi C. Missisquoi C. Missisquoi C. Missisquoi C. Missisquoi C. Missisquoi C. Missisquoi C. Missisquoi C. Missisquoi C. Missisquoi C. Missisquoi C. Missisquoi C. Missisquoi C. Missisquoi C. Missisquoi C.	136 50 122 50 122 50 21 00 52 35 114 00 157 35 25 80 8 00 10 000 17 500 13 00 194 000 52 75 21 00 89 40 17 500 39 75 33 75 33 75 38 05 48 25 27 00 68 00 95 50 22 60 6 67 13 5 05 22 60 6 6 00 95 50 22 8 83 6 6 00 167 80 48 80 217 45	54 50 48 00 35 00 35 00 37 00 80 00 137 00 80 00 15 00 35 00 35 00 35 00 35 00 35 00 35 00 35 00 35 00 35 00 35 00 35 00 35 00 35 00 35 00 35 00 35 00 35 00 35 00 35 00 35 00 35 00 35 00 35 00 35 00 35 00 35 00 35 00 35 00 35 00 35 00 35 00 35 00 35 00 35 00 35 00 35 00 35 00 35 00 35 00 35 00 35 00 35 00 35 00 35 00 35 00 35 00 35 00 35 00 35 00 35 00 35 00 35 00 35 00 35 00 35 00 35 00 35 00 35 00 35 00 35 00 35 00 35 00 35 00 35 00 35 00 35 00 35 00 35 00 35 00 35 00 35 00 35 00 35 00 35 00 35 00 35 00 35 00 35 00 35 00 35 00 35 00 35 00 35 00 35 00 35 00 35 00 35 00 35 00 35 00 35 00 35 00 35 00 35 00 35 00 35 00 35 00 35 00 35 00 35 00 35 00 35 00 35 00 35 00 35 00 35 00 35 00 35 00 35 00 35 00 35 00 35 00 35 00 35 00 35 00 35 00 35 00 35 00 35 00 35 00 35 00 35 00 35 00 35 00 35 00 35 00 35 00 35 00 35 00 35 00 35 00 35 00 35 00 35 00 35 00 35 00 35 00 35 00 35 00 35 00 35 00 35 00 35 00 35 00 35 00 35 00 35 00 35 00 35 00 35 00 35 00 35 00 35 00 35 00 35 00 35 00 35 00 35 00 35 00 35 00 35 00 35 00 35 00 35 00 35 00 35 00 35 00 35 00 35 00 35 00 35 00 35 00 35 00 35 00 35 00 35 00 35 00 35 00 35 00 35 00 35 00 35 00 35 00 35 00 35 00 35 00 35 00 35 00 35 00 35 00 35 00 35 00 35 00 35 00 35 00 35 00 35 00 35 00 35 00 35 00 35 00 35 00 35 00 35 00 35 00 35 00 35 00 35 00 35 00 35 00 35 00 35 00 35 00 35 00 35 00 35 00 35 00 35 00 35 00 35 00 35 00 35 00 35 00 35 00 35 00 35 00 35 00 35 00 35 00 35 00 35 00 35 00 35 00 35 00 35 00 35 00 35 00 35 00 35 00 35 00 35 00 35 00 35 00 35 00 35 00 35 00 35 00 35 00 35 00 35 00 35 00 35 00 35 00 35 00 35 00 35 00 35 00 35 00 35 00 35 00 35 00 35 00 35 00 35 00 35 00 35 00 35 00 35 00 35 00 35 00 35 00 35 00 35 00 35 00 35 00 35 00 35 00 35 00 35 00 35 00 35 00 35 00 35 00 35 00 3	26 00	13 00 6 00 6 00 6 00 6 00 6 00
NAAS-HARBOUR Nackawick Nahun Nail Pond Nairu b Naisberry s Nanaka Namur Namur Nanoy Nanoose Bay Nantyr Naphan Nappan Napperton Naramata Naramata Naramata	York         N.1           Yale & Cariboo         B.6           Prince         P.E.           Middlesex, N.R.         C           Prince Albert         Sasl           Medicine Hat         Alt           Labelle         C           Maskinongé         C           Comox-Atlin         B.6           Simcoe, S.R.         C           Hastings, E.R.         C           Cumberland         N.3           Middlesex, N.R.         C           Vale & Cariboo         B.6	3 57 25 110 52 110 52 11 17 00 87 00 81 34 88 4 40 204 33 14 30 5 34 50 15 77 0 155 77 0 21 25 8 37 00 20 35 5 23 10	35 00 35 00 35 00 49 00 9 13 27 79 93 00 35 00 82 00 35 00 35 00 35 00 45 00 45 00	1 36	6 00

# APPENDIX D-Continued.

Non-Accounting Post Offices—Revenue, Salaries and Allowances—Continued.

Name of Post Office.	Electoral District.	Revenue.	Salary (based on revenue of previous year).	Forward Allow- ance.	Rent Allow- ance.
		\$ ets.	\$ cts.	\$ cts.	\$ cts.
Narva Nashville Nashwaak Bridge Nashwaaksis Nashwaak Village Nasonworth d Nassau Natashquan Natika Naughton Naughton Glen Neapolis Necum Teuch Negusville e Nebo f Nechacco f Needles Neelin Neelin Neewin Neil's Harbour  Neil's Harbour  Nelson Reserve Nenagh Neressa Nes a Nesscliffe Nesto Nesto Nesto Nesto Nesto Nesto Nesto Nesto Nesto Nesto Nesto Nesto Nesto Nesto Nesto Nesto Nesto Nesto Nesto Nesto Nesto Nesto Nesto Nesto Nesto Nesto Nesto Nesto Nesto Nesto Nesto Nesto Nesto Nesto Nesto Nesto Nesto Nesto Nesto Nesto Nesto Nesto Nesto Nesto Nesto Nesto Nesto Nesto Nesto Nesto Nesto Nesto Nesto Nesto Nesto Nesto Nesto Nesto Nesto Nesto Nesto Nesto Nesto Nesto Nesto Nesto Nesto Nesto	Bruce, S.R	49 20 141 20 203 37 156 50 74 00 33 00 6 850 68 50 23 16 67 00 15 03 72 50 10 00 24 25 55 75 76 00 210 15 92 00 129 35 15 00 153 05 8 00 25 60 93 50 6 00 53 55 5 10 5 00 141 90 168 80	35 00 77 00 101 00 68 00 44 00 35 00 20 41 ++62 00 35 00 45 00 35 00 13 69 26 25 26 25 26 25 20 05 50 00 51 00 71 00 68 00 35 00 71 00 68 00 35 00 47 00 35 00 47 00 32 08 35 00 47 00 32 08 35 50 47 55 00	3 00 3 00 3 00 1 50	6 00 13 00 6 00 
	Welland O Moosejaw Sask Mackenzie Sask Humboldt Sask Selkirk M Red Deer Alta Moosejaw Sask Dauphin M Kings P.E.I Annapolis N.S Prince P.E.I Queens P.E.I Queens P.E.I Oxford, S.R C Lotbinière G Gloucester N.E Leeds C South Cape Breton N.S Leeds C Graleton N.I Medicine Hat. Alta	110 48 41 00 13 66 65 80 25 75 23 50 23 50 21 91 34 05 6 93 46 29 25 11 2 00 55 75 8 8 50 8 71 00 81 75 6 9 00 42 00 120 06 6 110 00 6 29 70		5 00	6 00

d Opened 1-6-08; closed 1-1-09. e Opened 10-11-08. f Opened 1-7-08.  $\dagger$  Credit for a new office not yet opened.  $\dagger\dagger$  Including \$20 night allowance. e Opened 1-5-08. e Opened 22-12-08. e Opened 8-4-08. e Opened 1-8-08. e Opened 1-11-08.  $\dagger$  Including 67cts. arrears.  $\dagger\dagger$  Including 20cts. arrears.

## APPENDIX D—Continued.

Non-Accounting Post Offices—Revenue, Salaries and Allowances—Continued. .

Name of Post Office.	Electoral District,	Revenue.	Salary (based on revenue of previous year).	Forward Allow- ance.	Rent Allow- ance.
		\$ cts.	\$ ets.	\$ cts.	\$ ets
Newburn	LunenburgN.S	37 50	35 00		
Yew Canaan	Essex, S.RO	247 93	96 00		6 00
New Canaan	Sunbury & Queens N.B	15 40	35 00		
New Canada	Lunenburg N.S	73 70 45 40	37 00 35 00		
New Carlow Newcastle Bridge	Hastings, E.RO Sunbury & QueensN.B	205 78	73 00		
Newcastle Centre	Sunbury & QueensN.B	14 25	35 00		
Newcomb.	Lunenburg N.S	25 00	35 00		
Yewcomb Corner	HalifaxN.S	81 30	42 00		
New Cornwall	LunenburgN.S	51 75	35 00		
Yew Credit	Brant, S.RO	15 00	35 00		
New Cumberland	LunenburgN.S	8 00	35 00		
New Dayton	Medicine HatAlta	110 51	22 01	2.00	
New Denmark	Victoria	49 50 37 50	35 00 35 00	3 00	
New Dominion	Brockville	112 95	35 00		
New Edinburgh	DigbyN.S	45 00	35 00		
Newellton	Shelburne & QueensN.S	139 03	59 00		
New Elm		8 00	35 00		
New Erin	HuntingdonQ	42 00	+47 00		
New Finland	Qu'AppelleSask	36 95	35 00		
Yew Flos	Simcoe, N.R	118 96	52 50		
New France	AntigonisheN.S	12 00 14 75	35 00 35 00		
New Gairloch	Pictou N.S Queens P.E.I	34 00	32 08		
New Grafton	Shelburne & Queens. N.S	52 75	35 00		
New Harbour .:	Guysborough N.S	22 20	35 00		
Yew Harbour, West	Guysborough N.S	72 75	41 00		
New Harmony	Kings P.E.I	2 50	35 00		
New Harris	North Cape Breton and	10 00	0= 00		
T 1T 12 1	VictoriaN.S	13 00	35 00		
New Harris Forks	North Cape Breton and	12 00	35 00	3 00	
New Haven	VictoriaN.S QueensP.E.I	79 50	35 00	12 00	
New Haven	North Cape Breton and	10 00	1	12 00	
	VictoriaN.S	58 40	35 00		
New Hill	Red Deer Alta	23 00	23 33	4 50	
New Hillsdale	BattefordSask	41 98	26 25		
Newholm	Muskoka	36 75	35 00		
New Home	Assa Sask	35 75	35 00		
New Holstein		8 75 19 70	35 00 35 00		
New Horton	Kings & AlbertN.B MeganticQ	32 15	35 00	6.00	
New Jersey	No thumberland N.B	28 00	35 00		
New Jerusalem	Sunbury & Queens. N.B	60 02	35 00		
New London	Queens P.E.I	178 85	++90 00	1 50	6.00
New Lunnon		16 75	35 00		
Newmanville		19 00	35 00		
New Market		11 00	35 00	1	
New Maryland	YorkN.B	6 00	35 00 35 00	,	
New Mexico	Compton, Q		48 00		
New Minas	Kings	57 15	35 00		
New Osgoode	Battleford Sask	158 35	46 00	14 00	
New Oxley	Macleod Alta		*57 00		
New Park	Durham	39 00	35 00		
New Perth	Kings PEL	71 00	35 00		

# APPENDIX D-Continued.

Name of Post Office.	Electoral District.	Revenue.	Salary (based on revenue of previous year).	Forward Allow- ance.	Rent Allow- ance.
		\$ cts.	\$ ets.	\$ cts.	\$ cts.
New Perth West	KingsP.E.I	70 00	35 00		 
Newport	BrantfordO	41 50	35 00		
Newport	GaspéQ	204 00	†88 00		6 00
Newport		$\begin{array}{ccc} 43 & 50 \\ 52 & 25 \end{array}$	$\begin{array}{cccccccccccccccccccccccccccccccccccc$		
Newport Corner		$\frac{52}{174} \frac{25}{02}$	90 00	64 91	6 00
New Richmond Centre		56 25	35 00	1	
New River Mills	CharlotteN.B	52 00	35 00		
New Rockland	Richmond & WolfeQ	69 88	<b>‡61 5</b> 0		
New Ross	Dundas	15 50	35 00		
New Ross Road	KingsN.S	20 00	++45 00		
Newry	Perth, N.R O CumberlandN.S	$109 85 \\ 123 50$	57 00		6 00
New Salem	StratheonaAlta	41 16	#78 00 35 00	0 95	0 00
New Sarum	Elgin, E.RO	131 75	63 00		
New Scotland	Kent, E.RO	71 95	42 00		
New Scotland	Westmoreland N.B	15 00	35 00		
New Sydenham	MacdonaldM	25 50	35 00		
Newton	PrinceP.E.I	8 50	35 00		
Newton Cross	Queens	33 00	$\frac{35}{48} \frac{00}{00}$		
Newton Mills	ColchesterN.S Simcoe, S.RO	$\begin{array}{c} 110 & 00 \\ 276 & 75 \end{array}$	150 00		16 00
Newtonville	Kings	30 00	35 00		
New Town	GuysboroughN.S	52 50	++48 00		
New Town	Kings & AlbertN.B	181 90	84 00	3 00	6 00
New Tusket	Digby N.S	100 50	41 00		
New Victoria	South Cape Breton. N.S	78 14	35 00		
Newville New Warren	Cumberland N.S Regina Sask	147 20	$73 00 \\ 83 00$	5 75	6 00
New Wiltshire	QueensP.E.I	170 50 147 77	++85 50	$25 \begin{array}{ c c c c c c c c c c c c c c c c c c c$	6 00
New Yarmouth.	CumberlandN.S	13 75	35 00	20 00	
New Zealand	Kings P.E.I	25 50	35 00		
New Zion	Sunbury & Queens N. B	33 00	35 00		
Nichabau	Pontiac Q	35 00	35 00		
Nichollsville	KingsN.S	10 00	$\begin{array}{c} 35 & 00 \\ 42 & 50 \end{array}$		
Nicolston.	Richmond & WolfeQ	66 50 46 75	35 00		
Nicomekl	Simcoe, S.R	55 53	35 00		
Nicomin	New WestminsterB.C	124 40	57 00		6 00
Nictau	Victoria	46 75	35 00		
Nietaux South	AnnapolisN.S	10 00	35 00		
Nictaux West	Annapolis	47 50	35 00		
Nigado	Gloucester N.B Huron, W.R O	$ \begin{array}{r} 82 & 65 \\ 124 & 00 \end{array} $	$\frac{48\ 00}{71\ 00}$		6 00
Nilestown	Middlesex, E.RO	132 80	63 00	3 00	6 00
Nine Mile Creek.	Queens. P.E.1	21 00	35 00		
Nine Mile River	Hants N.S	87 00	47 00		
Nipissing Junction	NipissingO	83 60	38 50		
Nithburg	Perth N.RO	52 89	35 00		
Niverville	Provencher	250 81	‡108 00 54 00		
Nixon	NorfolkO Kings & AlbertN.B	$107 42 \\ 31 75$	54 00 35 00		
Nober	NorfolkO	126 21	79 00		6 00
Noel Road	HantsN.S	29 25	35 00		
Noel Shore	HantsN.S	76 37	35 00		
Noelton	Calgary Alta Peterboro O	85 00 66 50	$\begin{array}{cccccccccccccccccccccccccccccccccccc$		6 00

[†] Including \$20 night allowance. night allowance.

^{††} Including \$10 night allowance.

[‡] Including \$15

# APPENDIX D-Continued.

			) I		
Name of Post Office.	Electoral District.	Revenue.	Salary (based on revenue of previous year).	Forward Allow- ance.	Rent Allow- ance.
		\$ cts.	\$ ets.	\$ cts.	\$ ets
NT 1 T	771 1 D 1 D				
Nolalu	Thunder Bay and Rainy RiverO	161 30	120 00		13 00
Norborough	Prince P.E.I	26 25	35 00		
Norbo		75 87	35 00		
Nordin		69 00 18 00	66 00 35 00		
Norgate	Northumberland E.R. O.	185 50	+111 00		
Norham	Norfolk	93 75	35 00		
Normandin Nord	Chicoutimi & Saguenay. Q	25 50	35 00		
Normanton	BattlefordSask	80 48	35 00		
Norquay		37 10	35 00 8 75		
Norris Lake	Inverses NS	17 50	35 00		
North Alton	Kings N.S	17 00	35 00		
Northam	Prince P. E. I	128 15	47 00	4 00	
Northampton	CarletonN. B	28 50	35 00		
Northbank	Victoria Alta	23 00	35 00 ++45 00		
North Beaver Bank	Halifax N.S Prince P.E.I	28 00 50 75	35 00		
North Benaparte	Yale & Cariboo B.C	50 00	8 75		
North Branch	Russell	1 00	11 66	6 00	
North Brook	Lennox & Addington. O	179-31	88 00		6 00
North Bruce	Bruce, N.R0	144 15	+85 00	0 00	0.00
North Buxton	Kent, W.R	94 95	58 00		6 00
North Carleton	Prince P. E.I Ontario, S.R 0	55 80 178 38	$\begin{array}{c ccccccccccccccccccccccccccccccccccc$		
North Clarendon	Pontiac	51 95	35 00		
North Cobalt	Nipissing O	355 99	33 65		
North Corner	KingsN.S	32 75	35 00		
Northcote	Renfrew, S.R	134 72	70 50		6 00
North Earltown	Colchester N.S.	42 00 162 50	35 00 68 00	t	6.0
North East Harbour	Shelburne & Queens .N.S Inverness	6 00	35 00	4 00	
North East Margaree	Inverness N.S	126 40	+++90 00	38 00	6 0
North Ekfrid	Middlesex, W.R O	70 50	35 00		
North Esk Boom	NorthumberlandN.B	19 50	35 00		
Northfield	Stormont O	53 96 12 00	35 00 35 00		
Northfield	Sunbury & QueevsN.B LunenburgN.S	65 00	39 00		
Northfield, Queens	Shelburne & Queens. N.S.	25 50	35 00		
Northfield	Nanaïmo B.C	208 44	57 00		6 0
Northfield Centre	Brant	57 33	35 00		
Northfield Farm	WrightQ	50 93	35 00 35 00		
North Forks of Salmon Creek		14 00 26 25	35 00		
North Framboise			23 33		
North Georgetown			35 00		
North Glanford	Wentworth	92 00	42 00		
North Gore	Argentenil	26 25	35 00		
North Grant	AntigonisheN.S	36 00	35 00 35 00		
North Greenville	North Cana Proton & Vic	32 00	33 00		
North Gut, St. Ann's	toriaN.S	23 00	35 00		
North Harbour, Cape North	North Cape Breton & Vie-	20 00			
The state of the state of the state of the state of the state of the state of the state of the state of the state of the state of the state of the state of the state of the state of the state of the state of the state of the state of the state of the state of the state of the state of the state of the state of the state of the state of the state of the state of the state of the state of the state of the state of the state of the state of the state of the state of the state of the state of the state of the state of the state of the state of the state of the state of the state of the state of the state of the state of the state of the state of the state of the state of the state of the state of the state of the state of the state of the state of the state of the state of the state of the state of the state of the state of the state of the state of the state of the state of the state of the state of the state of the state of the state of the state of the state of the state of the state of the state of the state of the state of the state of the state of the state of the state of the state of the state of the state of the state of the state of the state of the state of the state of the state of the state of the state of the state of the state of the state of the state of the state of the state of the state of the state of the state of the state of the state of the state of the state of the state of the state of the state of the state of the state of the state of the state of the state of the state of the state of the state of the state of the state of the state of the state of the state of the state of the state of the state of the state of the state of the state of the state of the state of the state of the state of the state of the state of the state of the state of the state of the state of the state of the state of the state of the state of the state of the state of the state of the state of the state of the state of the state of the state of the state of the state of the state of the state of the state of the s	toriaN.S	18 00	++45 00		
North Highlands	Inverness	8 00	35 00		
North Hill	ComptonQ	35 00	35 00		

a Opened 1-1-09. b Opened 15-4-08. c Closed 1-8-08. + Including \$10 night allowance. n Opened 1-8-08. + + Including \$20 night allowance. + Including \$10 night allowance. + Including \$10 night allowance.

# APPENDIX D-Continued.

Name of Post Office.	Electoral District.	Revenue.	Salary (based on revenue of previous year).	Ferward Allow- ance.	Rent Allow- ance.
•		\$ cts.	\$ cts.	\$ cts.	\$ cts.
North Intervale		38 00	35 00	[	(
North Kemptville	YarmouthN.S Grey, N.RO	58 75 95 00	35 00		
North Kingston.	Kings N.S	70 00	40 00 35 00	3 00	
North Lake	Kings P.E.I	27 00	35 00	3 00	
North Lake	York	75 11	36 00		
North Lakeville	Kings P.E.I	16 20	35 00		
North Low	Moosejaw Sask	14 00	5 83		
North Lunenburg	WrightQ	$\begin{bmatrix} 36 & 25 \\ 231 & 60 \end{bmatrix}$	35 00 90 00		6 00
North Malden	Stormont	62 00	35 00		0.00
North Mara	Ontario, N.RO	25 00	35 00		
b North Meiklefield	PictouN.S	11 91	11 66		
North Middleboro North Milton.	CumberlandN.S	53 55	35 00		
Northminster	Queens P.E.I Battleford Sask	18 00 11 80	35 00 35 00		
North Montague	Lanark, S.RO	35 00	35 00		
North Mountain	Dundas O	48 75	35 00		
North Mountain	KingsN.S	12 00	35 00		
North Opelow	GuysboroughN.S	14 40	35 00		
North Onslow	Pontiac Q Russell O	89 65 30 00	36 00 35 00		
North Pelham	Welland	122 20	†90 00		6 00
c North Pelton	Essex, N.R O	28 00	20 41		
North Pinnacle	Missisquoi Q	58 75	35 00		
North Range Corner	DigbyN.S NorthumberlandN.B	92 01	48 00		
North Rideau	CarletonO	$\begin{array}{c} 42 \ 21 \\ 26 \ 00 \end{array}$	35 00 35 00		
North Ridge	Essex, S.R	81 35	45 00		
North River	QueensP.E.I	76 70	35 00	8 00	
North River	ColchesterN.S	76 00	35 00		
North River Bridge	North Cape Breton & VictoriaN.S	110 95	61 00	PE	0.00
North River Centre	North Cape Breton & Vic-	116 25	61 00	75	6 00
	toria	35 00	35 00		
Northrup	Kings & AlbertN.B	28 00	35 00		
North Rustico North St. Eleanors	Queens	149 35	72 00		
North Saanich	NanaimoB.C	$\frac{42}{56} \frac{50}{05}$	35 00 35 00		
North Salen	Hants N.S	00 00	35 00		
North Seneca	WentworthO	41 00	35 00		
North Seguin.	Parry SoundO	47 75	35 00		
North Shore	CumberlandN.S North Cape Breton & Vic-	32 25	35 00		
Troitin Choice	toria	12 00	35 00		
*North Shore of St Margaret Bay	Halifax N.S	103 50	*60 00		6 00
North Springfield	AnnapolisN.S	199 25	58 00		6 00
	Missisquoi Q	137 08	‡80 00		
q North Star North Stoke	Richmond & Wolfe	35 75	14 93		
North Stukely	SheffordQ	$\begin{bmatrix} 28 & 00 \\ 240 & 75 \end{bmatrix}$	35 00 ++126 00		13 00
North Sutton	Brome	17 00	35 00		10 00
North Tay.	YorkN.B	39 00	35 00		
	Prince	179 75	87 00		6 00
North Valley	Stormont O Victoria N.B	13 00 34 50	35 00 35 00		
Northville	Kings N.S	5 00	35 00		
10111000	1 1 0 0 0 1 1 0	0 00 1	- 00 00 j		

b Opened 1-12-08. c Opened 1-9-08. d Opened 1-2-09.  $\dagger$  Including \$20 night allowance. b Opened 28-10-08.  $\ddagger$  Including \$15 night allowance.  $\dagger$  Including \$12 night allowance. *Summer office.

# APPENDIX D-Continued.

Name of Post Office,	Electoral District.	Revenue.	Salary (based on revenue of previous year).	Forward Allow- ance.	Rent Allow- ance.
		\$ cts.	\$ cts.	\$ ets.	\$ ets.
North Wallace	CumberlandN.S	18 50	35 00		
North West	Lunenburg N.S.	16 00	35 00		
North West Arm North West Bridge		46 75 97 00	35 00 50 00	18 00	
North West Cove		24 75	+++45 00		
North West Harbour	Shelburne & Queens. N.S.	48 36	35 00		
North Winchester North Wolfestown	Dundas O	71 75	35 00		
North Woolwich		18 00 36 95	35 00 11 66		
Northwood		207 25	104 00		
Norton	. Medicine Hat Alta	40 50	35 00		
Norton Creek		67 00 26 25	34 50		
Norton Dale		31 50	35 00		
Norval Station	HaltonO		g35 86	1	
*Norway Bay	. Pontiac Q	58 29	35 00		
Norway House	. Keewatin O Yarmouth N.S	243 75 31 00	92 00 35 00		
Norwoodd Nosbonsing		40 00	22 01		
Notre Dame	. Kent N.B		96 60	6 00	6 00
Notre Dame d'Auvergne	. Moosejaw Sask	46 65	17 50		
Notre Dame de l'Esperance Notre Dame de l'Ile Verte	. Chambly & Verchères . Q Témiscouata Q		35 00 35 00		
Notre Dame de la Merci	Montealm Q		35 00		
Notre Dame de Rimouski	. RimouskiQ		69 00	1	6 00
Notre Dame de Savoie			35 00		
Notre Dame du Lac		32 00 45 25	35 00 35 00		- * * 1 * * * *
Notre Dame du Portage		198 50	‡112 00		
Notre Dame du Rosaire	. Montmagny Q	237 60	119 00		13 00
Nouvelle	Bonaventure Q	92 10	49 00		0.00
Noyan Noyes Crossing			76 00 35 00		0 00
Nudell Bush			35 00		
f Nunebar	. BattlefordSask	7 00			
a Nut Mountain		32 95 26 00	f35 20		
Nuttby Nutt's Corners			35 00 35 00		
Nyanza			00 00		
•	toriaN.S	75 23	++88 50		6 00
Oak bank	. Selkirk	254 91	127 00	14 00	13 00
Oak Bay			80 00	4 00	6 00
Oak Bay	. Nanaïmo B.C	144 60	36 73		
Oak Bay Mills	. BonaventureQ		62 00		
Oak Bluff	. Macdonald M	67 70 27 06	35 00 35 00		
Oakdale		147 00	70 00		
Oakfield	. HalifaxN.S	93.89	60 00		6 00
Oakham		56 88 1 00	35 00 35 00		
Oak Hammock Oak Heights	Northumberland W E O	50.75	35 00		
Oakhill	. Victoria & Haliburton.O	11 00	35 00		
Oakhill	. Charlotte N. B	47 50	35 00	3 00	
Oak Lake	Peterborough, E.RC	27 00	†45 00		

a Opened 39-3-08. c Opened 1-12-08. d Opened 15-8-08. c Opened 1-10-08. f Opened 26-3-09.
* Including \$8 night allowance. ††† Including \$10 night allowance. g Including \$6 cents arrears.
‡ Including \$20 summer season allowance. f Including 20 cents arrears. †† Including \$18 night allowance.
† Including \$10 night allowance.

# APPENDIX D-Continued.

Non-Accounting Post Offices—Revenue, Salaries and Allowances—Continued.

Name of Post Office.	Electoral District.	Revenue.	Salary (based on revenue of previous year).	Forward Allow- ance.	Rent Allow- ance.
		\$ cts.	\$ ets.	\$ ets.	\$ cts.
Oakland	LunenburgN.S	15 00	35 00		
Oakland	CarletonN.B	12 00	35 00		
Oakland	Portage la PrairieM	151 00 55 00	67 00 35 00		6 00
Oak Leaf Oakley	Leeds O Assa Sask	20 00	35 00		
Oaknook	Dauphin M	12 00	35 00		
Oak Park	Shelburne & Queens. N.S.	29 00	35 00		
Oak Ridges	York, N.RO		36 00		
Oakville	Carleton N.B	39 00	35 00		
Oates	Frontenac	39 00	35 00		
Oban	RichmondN.S	20 00	35 00		
Oceanic	Comox AtlinB.C	39 00 34 20	35 00 35 00		
Ocean View	Queens P.E.I Ontario, N.RO	95 85	45 00		
O'Connell O'Connor	Thunder Bay & Rainy	,,5 00	45 00		
O Connor	RiverO	25 50	35 00		1
Oconto	Frontenac O		35 00		
Odell	Frontenac. O Middlesex, E.R. O	20 00	35 00		
Odelltown	St. Johns & Iberville Q	41 00	35 00		
Odin	StrathconaAlta		35 00		
Odin		17 25 49 00	$\begin{array}{c c} 35 & 00 \\ 20 & 41 \end{array}$		
a O'Dellville	Red DeerAlta DorchesterQ	34 15	35 00		
O'Farrell			35 00	3 00	
Ogdensburg.	ArgenteuilQ	44 00	35 00		
Ogilvie	Kings N.S	4 00	35 00		
Ogilvie's		21 00	35 00		
Ogilvic Station	Portage la Prairie M	105 70	51 50		
Ohio	AntigonisheN.S	34 25	35 00		
Ohlen	SaltcoatsSask		35 00 35 00		}
Ohrnville	StrathconaAlta	31 70 156 00	66 00		
Ojibwa	Essex, N.R C Yale & CaribooB.C		35 00		
Okanagon Centre	Yale & Cariboo B.C		78 00		
Okanagon Falls	Yale & CaribooB.C		71 00		6 00
Okanagon Mission	Yale & CaribooB C	188 45	35 00		
Olalla.	Yale & CaribooB.C	97 00	60 00		
Oldcastle	Essex, N.RO		g35 86		
Old Chelsea	Wright Q	$\begin{array}{c ccccccccccccccccccccccccccccccccccc$	$ \begin{array}{c ccccccccccccccccccccccccccccccccccc$		
Old Fort Bay	Kent, E.R O Chicoutimi & Saguenay Q		35 00		
Oldham	HalifaxN.S	149 10	++80 00		
Old Harry	Gaspé	39 50	35 00		
Old Lake Road	TémiscouataQ	101 15	60 00		
O'Leary Road	Prince		35 06		
Oleskiw			35 00		
n Olha	MarquetteM	15 00 34 30	11 66 35 00		
Olinville	Sunbury & Queens. N.B. Bruce, N.R	80 50	35 00		
Olive	Macdonald M	1.2 22	35 00		
Oliver	Middlesex, E.RC		35 00		
Oliver	Stanstead	150 54	†84 00		6 00
Oliver	ColchesterN.S		35 00	10.00	6 00
Oliver	BattlefordSask	229 90	‡107 00 74 00	10 00	0.00
Olivet		173 80	74 00 35 00		
Olsean Crook	Madeod Alte	$\begin{vmatrix} 25 & 00 \\ 48 & 60 \end{vmatrix}$	35 00		
Olsen Creek	MacleodAlta SaskatoonSask		$\frac{1}{26} \frac{35}{73}$		
F1 - A-A-CORROTTOR			Including \$		

a Opened 1-9-08. b Opened 25-6-08. g Including 86 cts. arrears. n Including \$2.21 night allowance.  $\dagger$  Including \$12 night allowance.  $\dagger$  Including \$20 night allowance.  $\dagger$  Including \$10 special salary allowance. a Opened 1-12-08.

# APPENDIX D-Continued.

Non-Accounting Post Offices—Revenue, Salaries and Allowances—Continued.

Name of Post Office.	Electoral District.	Revenue.	Salary (based on revenue of previous year).	Forward Allow- ance.	Rent Allow- ance.
		\$ cts.	\$ cts.	\$ cts.	\$ ets.
)'Mara	StrathconaAlta	22 80	35 00		
Omega	Prince AlbertSask	138 50	35 00		
Ompah	FrontenacO	116 57	62 00		6 00
Oneida	Haldimand O Westmoreland N.B	$\begin{array}{c} 25 & 50 \\ 6 & 05 \end{array}$	35 00 35 00		
O'Neil's Corners	Huntingdon Q	18 50	35 00		
Onion Lake	Battleford Alta	103 90	48 00	3 00	3 00
naway	EdmontonSask	101 32	35 00		
Onslow Mountain	ColchesterN.S	14 00	35 00		
Onslow Station	Colchester N.S	109 32	60 00		
Opawaka	Lisgar M	6 25 77 17	35 00 36 17		
Opeongo Ophir	Renfrew, S.R O Algoma, W.R O	80 50	38 00	3 00	
Optic	Medicine HatAlta	35 00	20 41		
Orangedale, East	InvernessN.S	22 00	26 25		
Orange Valley	Parry Sound O	3 40	26 25		
Oranmore	Parry Sound	21 30	35 00		
Orbindale Orcadia	Strathcona Alta Mackenzie Sask	56 75 104 50	35 00 48 00		
Oregon Glen.	North Cape Breton & Vic-	104 50	40 00		
oregon oren.	toria N.S		5 83		
Orchard Beach	toriaN.S York, N.RO	124 00	62 00		6 00
Orford Centre	Sherbrooke Q	57 00	35 00		
Oriel	Oxford, S R	40 00	35 00		
Orient	Russell O York, S.R O	36 90 91 25	$\begin{array}{c} 35 & 00 \\ 26 & 25 \end{array}$		
Oriole Orkney	Wentworth O	120 30	53 00		
Orland	Northumberland, E.RO	148 10	46 00		
Orleans		197 90	101 00	7 00	9 50
Ormond		208 10	115 00	2 25	13 00
Ormsby	Hastings, E.R	$ \begin{array}{c ccccccccccccccccccccccccccccccccccc$	96 00 1119 00	2 25	
Ormstown Station	ChâteauguayQ Simcoe, N.RQ		85 00		
Orr Lake	Sincoe, E.R		47 00		
Orrwold	Marquette M	40 75	35 00		
Orton	MacleodAlta		35 00		
Ortonyille	VictoriaN.B	43 00	35 00	16 00	
Orwell	Queens. P.E.1 Queens. P.E.1	127 82 75 13	59 50 37 00	10 00	6 00
Osaca	Durham0		35 00		
* Oscar	Russell				
Osborne	Lambton, W.RO	81 00	42 00		
Osman	Russell	16 00	35 00		
Osorgoos			62 00		6.00
Oso Station	Frontenac	116 85 164 05	58 00		6 00
Ospringe	AssaSask	8 50	35 00		
Ossian	Lambton, W.K	26 25	35-00		
Ostrander	Oxford, S.R	81 01	52 00		6.00
Ostrea Lake	Halifax	56 00	35 00		
O'Sullivan's Corners	York S.R	59 50	35 00		6.00
Oswald		46 80 17 00	57 00 35 00		0 00
Otis Ottawa Brook		11 (10)	4347 (70)		
700m 17100m	toria N.S	14 00	35 00		
Ottawa, sub-office No. 3	Ottawa ()				
		* Summ			for a new

pendix C., under Ottawa sub-offices. 24—DS

# APPENDIX D-Continued.

Name of Post Office.	Electoral District.	Revenue.	Salary (based on revenue of previous year).	Forward Allow- ance.	Rent Allow- ance.
Ottawa sub-office No. 17 b Ottawa sub-office No. 33 Ottawa West Otter Otter Brook	Ottawa O Carleton O New WestminsterB.C Colchester N.S	\$ cts. \$ \$ 60 50 86 56 77 75	\$ cts. \$ \$ 35 00 40 00 40 00	\$ cts.	\$ cts.
Otter Creek Otterburne. Otter Lake Station Otter Point Otthon Otto. Ouiatchouan	Hastings, E.R. O Provencher M Parry Sound O Nanaïmo. B.C Sallcoats Sask Dauphin. M Chicoutimi & Saguenay Q	17 00 216 07 206 31 49 90 20 00 82 00 125 12	35 00 †124 00 35 00 35 00 35 00 46 00 55 00	30 00 5 00 1 35	13 00
Ouimet  Oungah *Outer Island of Port Hood Oustic. Outlook Outlet	Thunder         Bay & Rainy           River         O           Kent, W.R         O           Inverness         N.S           Wellington, S.R         O           Algoma, W.R         O           Leeds         O	158 25 72 00 90 65 27 50 31 05	64 00 37 00  44 00 35 00 35 00	8 00	6 00
Outram. Ouvry. Ovenstown Overton Overton Owenbrook. Owensville Owl's Head Harbour.	Annapolis. N.S Kent, W.R. O Battleford. Sask Lennox & Addington. O Yarmouth. N.S Peterborough, E.R. O Moosejaw. Sask Halifax N.S	$   \begin{array}{c}     15 00 \\     122 00 \\     157 75 \\     35 00 \\     26 00 \\     41 80 \\     \div 9 00 \\     59 50 \\   \end{array} $	35 00 90 00 51 00 35 00 35 00 35 00 35 00		6 00
Oxbow Oxenden Oxford Centre Oxford Junction Oxford Station Oxley Oxmead	Victoria. N.B Grey, N.R. 0 Oxford, S.R. 0 Cumberland N.S Grenville. 0 Essex, S.R. 0 Grey, N.R. 0	58 25 108 35 107 00 169 30 122 23 229 55 24 00	35 00 35 00 62 00 64 00 81 00 45 00 100 00 35 00	5 00	6 00 6 00 6 co
Oxville Oyama Oyster Bed Bridge Oyster Ponds	Strathcona. Alta Yale & Cariboo B.C Queens. P.E.I Guysborough. N.S	64 25 107 30 99 88 56 25	35 00 35 00 58 00 35 00		6 00
Paddle River. Painsec Painswick a Palgrave Station. Palmer Rapids. Palmer Road Pana. Panet Panmure. Papineau d'Abbotsford	Edinonton	58 00 21 00 214 96 13 75 188 15 23 29 104 50 39 10 118 50 24 50	35 00 35 00 88 00 24 15 102 00 35 00 47 00 35 09 69 00 35 00	6 00	6 00
Pannure Island.  q Papineau Paquette Station Paquettille Paradis.  g Paragon.	Kings.         P.E.1           Labelle         O           Essex, E.N.         O           Gloucester         N.B           Lotbinière         Q	6 44 10 00 55 41 112 52 54 55 9 00	35 00 35 00 12 26 35 00 57 00 35 00 2 91		

b Opened 15–2–09. * Summer Office. † Including \$29 night allowance. † Credit for a new office not yet opened. § For Revenue &c., see Appendix C. under Ottawa sub-office. a Opened 23–7-08. a Opened 23–7-08.

#### APPENDIX D-Continued.

Name of Post Office.	Electoral District.	Revenue.	Salary (based on revenue of previous year.)	Forward Allow- ance.	Rent Allow- ance.
		\$ ets.	\$ cts.	S ets.	\$ cts.
Parc Laval	LavalQ	75 05	50 00	1	3 00
Paré	PertneufQ	78 00	44 00		
Parham	Victoria N.B Frontenac O	101 88 328 90	$\begin{array}{cccccccccccccccccccccccccccccccccccc$	9 00	13 00
Paris	Yukon	114 40	§		
Parisville	LotbinièreQ SaskSask	124 95 22 17	55 00 35 00		6 00
Parkbeg	MoosejawSask	205 40	78 50	52 00	6 00
i Parkenton	HumboldtSask	7 00			
Park Corner	Queens P. E. I	44 71 96 70	35 00 43 00		
Parkdale	Lunenburg N.S Selkirk M	32 50	35 00		
Parker	Wellington, N.R	119 25	62 00		6 60
Parker Road	KingsN.S AnnapolisN.S	8 00 55 00	35 00 35 00		
Parkers Ridge	York N. B	27 25	35 00		
Park Head	Bruce, N.R	152 90	+90 00		6 00
Parkhouse	Hastings, E.RO LotbinièreQ	35 25 79 00	35 00 49 00	94 00	
Parkin	Qu'AppelleSask	18 75	35 00		
Parkindale	Kings & Albert N.B	84 29	36 00		
Parkinson	Algoma, E.R O Alberta Alta	25 75 164 90	$\begin{array}{c} 35 & 00 \\ 45 & 00 \end{array}$		
Parks Creek	LunenburgN.S	160 98	73 00		6 00
Parkside	Prince AlbertSask	153 25	39 00		10.00
Parksville	Comox AtlinB.C Kings & AlbertN.B	242 75 19 00	$\begin{array}{cccccccccccccccccccccccccccccccccccc$	5 00	13 00
Parma	Lennox & AddingtonO	56 00	35 00	5 25	
Parrsboro' Shore	Cumberland N.S	51 40	35 00		
Partridge Hill	Victoria Alta Battleford Sask	26 00 203 61	35 00 81 00	6 00	6 00
c Passburg	MacleodAlta	145 96	29 16		
sPassekeag	Kings & AlbertN.B	61 05	35 00	1.00	12 00
Pasqua	MoosejawSask Oxford, N.RO	302 28 43 00	137 50 33 08	4 00	13 00
h Passadena Paswegin	Humboldt Sask	184 05	92 00		6 00
Paterson	Kootenay B.C	360 45 9 91	63 00		6 00
d Pathlow	Prince AlbertSask Strathcona Alta	18 55	11 66 35 00		
Patterson Settlement	Strathcona Alta Sunbury & Queens. N.B Algoma, E.R O	17 50	35 00		
Patton	Algoma, E.R	39 51 8 00	$\frac{41}{35} \frac{00}{00}$		
Pauline	Victoria & HaliburtonQ	26 25	35 00		
Pavilion	Yale & Cariboo B.C	53 00	26 25		
e Paxten Valley	Yale & CaribooB.C	77 35 16 00	41 00 26 25		
f Payne	Lambton, W.R O Elgin, W.R O	24 01	23 33		
Peace River Crossing	EdmontonAlta	64 40	35 00	3 00	9 (9)
Peacock. a Peakes Road.	HumboldtSask	84 00 7 00	69 50 26 25	3 00	6 00
Pearceley.	Kings P.E.I Parry Sound O	32 00	35 00		
Pearceton	Missisquoi Q	99 95	++58 00		
Peardonville 8 Pearl Park	New Westminster B.C Qu'Appelle Sask	36 50	35 00 9 50		
Pearl Lake	Bruce, S.R	34 63	35 00		
Pearsonville	Kings & AlbertN.B	22 00	35 00		
Peas Brook		36 25	††47_00 ed_1.7.08	1 T 3	IaeMillan.

#### APPENDIX D-Continued.

Non-Accounting Post Offices—Revenue, Salaries and Allowances—Continued.

Name of Post Office.	Electoral District.	Revenue.	Salary (bused on revenue of previous year).	Forward Allow- ance.	Rent Allow- ance.
		\$ cts.	\$ cts.	\$ cts.	\$ ets.
b Peavine	Edmonton Alta	40 20	27 70	1 85	
Pechet	Qu'AppelleSask	90 00 20 00	35 00 35 00		
Peebles	Oxford, S.RO CarletonN.B		85 00	33 00	6 00
Peel	DufferinO		35 00		
Peepabun	Alta		1		
Peggv's Cove	HalifaxN.S	26 25	*41 00		
Pekisko	AltaAlta	113 50	45 00		
Pelee Island, South	Essex, S.R		35 00 74 00		
Pelham Centre	WellandO		35 00		
Pelham Union	Welland C		35 00		
Pelletier Mills	Victoria N. E	63 79	35 00		
Pelly	Yale & Cariboo B. C	50 25	+		
c Pemberton Portage		25 23 120 15	29 16 35 00	2 25	
Pembina			53 00	2 20	
Pembroke			35 00		1
Pembroke Pembroke Shore	YarmouthN.S	5 24 27	35 00		
Pemberton Meadows	Yale & CaribooB.C		35 00		
Pendennis	Brandon		90 00		
Pender Island	NanaimoB.C	$ \begin{array}{c ccccccccccccccccccccccccccccccccccc$	79 00 35 00		
Pengarth	ReginaSasl		35 00		
Peniac Peninsula Gaspé	Gaspe		52 00	16 00	6 00
a Penkill	. Moosejaw Sasl	38 10	26 25	5 00	
Pennant	HalifaxN.	22 00	35 00		
Pennfield	Charlotte N. I	3 114 50 36 05	52 00 35 00		
Pennfield Centre	. CharlotteN.I CharlotteN.I	80 00			
Pennfield Ridge		k 10 00	1	1	
Penrith	3	1 17 00			
Penryn	Northumberland, E.R.	30 00			
Pentland	. Wellington, S.R	39 00 73 40			
Penville	Simcoe, S.R	a 59 37			
d Perbeck		26 25			
Percival	. Qu'AppelleSas.	K 88 29			
Percy		k 26 25	35 00		
Perdue	. BattlefordSas	k 595 21 0 183 01			
Peribonca	Chicoutimi & Saguenay (Algoma, E.R				
Perley				1	
Perm					
Perrault	Dufferin	$\frac{1}{2}$ $\frac{1}{2}$ $\frac{1}{2}$ $\frac{1}{2}$ $\frac{1}{2}$ $\frac{1}{2}$ $\frac{1}{2}$ $\frac{1}{2}$ $\frac{1}{2}$ $\frac{1}{2}$ $\frac{1}{2}$ $\frac{1}{2}$ $\frac{1}{2}$ $\frac{1}{2}$ $\frac{1}{2}$ $\frac{1}{2}$ $\frac{1}{2}$ $\frac{1}{2}$ $\frac{1}{2}$ $\frac{1}{2}$ $\frac{1}{2}$ $\frac{1}{2}$ $\frac{1}{2}$ $\frac{1}{2}$ $\frac{1}{2}$ $\frac{1}{2}$ $\frac{1}{2}$ $\frac{1}{2}$ $\frac{1}{2}$ $\frac{1}{2}$ $\frac{1}{2}$ $\frac{1}{2}$ $\frac{1}{2}$ $\frac{1}{2}$ $\frac{1}{2}$ $\frac{1}{2}$ $\frac{1}{2}$ $\frac{1}{2}$ $\frac{1}{2}$ $\frac{1}{2}$ $\frac{1}{2}$ $\frac{1}{2}$ $\frac{1}{2}$ $\frac{1}{2}$ $\frac{1}{2}$ $\frac{1}{2}$ $\frac{1}{2}$ $\frac{1}{2}$ $\frac{1}{2}$ $\frac{1}{2}$ $\frac{1}{2}$ $\frac{1}{2}$ $\frac{1}{2}$ $\frac{1}{2}$ $\frac{1}{2}$ $\frac{1}{2}$ $\frac{1}{2}$ $\frac{1}{2}$ $\frac{1}{2}$ $\frac{1}{2}$ $\frac{1}{2}$ $\frac{1}{2}$ $\frac{1}{2}$ $\frac{1}{2}$ $\frac{1}{2}$ $\frac{1}{2}$ $\frac{1}{2}$ $\frac{1}{2}$ $\frac{1}{2}$ $\frac{1}{2}$ $\frac{1}{2}$ $\frac{1}{2}$ $\frac{1}{2}$ $\frac{1}{2}$ $\frac{1}{2}$ $\frac{1}{2}$ $\frac{1}{2}$ $\frac{1}{2}$ $\frac{1}{2}$ $\frac{1}{2}$ $\frac{1}{2}$ $\frac{1}{2}$ $\frac{1}{2}$ $\frac{1}{2}$ $\frac{1}{2}$ $\frac{1}{2}$ $\frac{1}{2}$ $\frac{1}{2}$ $\frac{1}{2}$ $\frac{1}{2}$ $\frac{1}{2}$ $\frac{1}{2}$ $\frac{1}{2}$ $\frac{1}{2}$ $\frac{1}{2}$ $\frac{1}{2}$ $\frac{1}{2}$ $\frac{1}{2}$ $\frac{1}{2}$ $\frac{1}{2}$ $\frac{1}{2}$ $\frac{1}{2}$ $\frac{1}{2}$ $\frac{1}{2}$ $\frac{1}{2}$ $\frac{1}{2}$ $\frac{1}{2}$ $\frac{1}{2}$ $\frac{1}{2}$ $\frac{1}{2}$ $\frac{1}{2}$ $\frac{1}{2}$ $\frac{1}{2}$ $\frac{1}{2}$ $\frac{1}{2}$ $\frac{1}{2}$ $\frac{1}{2}$ $\frac{1}{2}$ $\frac{1}{2}$ $\frac{1}{2}$ $\frac{1}{2}$ $\frac{1}{2}$ $\frac{1}{2}$ $\frac{1}{2}$ $\frac{1}{2}$ $\frac{1}{2}$ $\frac{1}{2}$ $\frac{1}{2}$ $\frac{1}{2}$ $\frac{1}{2}$ $\frac{1}{2}$ $\frac{1}{2}$ $\frac{1}{2}$ $\frac{1}{2}$ $\frac{1}{2}$ $\frac{1}{2}$ $\frac{1}{2}$ $\frac{1}{2}$ $\frac{1}{2}$ $\frac{1}{2}$ $\frac{1}{2}$ $\frac{1}{2}$ $\frac{1}{2}$ $\frac{1}{2}$ $\frac{1}{2}$ $\frac{1}{2}$ $\frac{1}{2}$ $\frac{1}{2}$ $\frac{1}{2}$ $\frac{1}{2}$ $\frac{1}{2}$ $\frac{1}{2}$ $\frac{1}{2}$ $\frac{1}{2}$ $\frac{1}{2}$ $\frac{1}{2}$ $\frac{1}{2}$ $\frac{1}{2}$ $\frac{1}{2}$ $\frac{1}{2}$ $\frac{1}{2}$ $\frac{1}{2}$ $\frac{1}{2}$ $\frac{1}{2}$ $\frac{1}{2}$ $\frac{1}{2}$ $\frac{1}{2}$ $\frac{1}{2}$ $\frac{1}{2}$ $\frac{1}{2}$ $\frac{1}{2}$ $\frac{1}{2}$ $\frac{1}{2}$ $\frac{1}{2}$ $\frac{1}{2}$ $\frac{1}{2}$ $\frac{1}{2}$ $\frac{1}{2}$ $\frac{1}{2}$ $\frac{1}{2}$ $\frac{1}{2}$ $\frac{1}{2}$ $\frac{1}{2}$ $\frac{1}{2}$ $\frac{1}{2}$ $\frac{1}{2}$ $\frac{1}{2}$ $\frac{1}{2}$ $\frac{1}{2}$ $\frac{1}{2}$ $\frac{1}{2}$ $\frac{1}{2}$ $\frac{1}{2}$ $\frac{1}{2}$ $\frac{1}{2}$ $\frac{1}{2}$ $\frac{1}{2}$ $\frac{1}{2}$ $\frac{1}{2}$ $\frac{1}{2}$ $\frac{1}{2}$ $\frac{1}{2}$ $\frac{1}{2}$ $\frac{1}{2}$ $\frac{1}$			
Perretton		O 50 67 S 15 00			
Perott Settlement					
Perry Settlement					
Perry Siding	. KootenayB.	C 83 50	44 00		
Perry Station	. Welland	0 -142.50			
Perry's Point	. Kings & Albert N	$egin{array}{cccccccccccccccccccccccccccccccccccc$			
Perrytown Perryville					
Perth Road				10 00	13 00
Perthuis					

a Opened 1-7-08. b Opened 15-6-08. c Opened 1-6-08. d Opened 1-5-08. f Credit for a new office not yet opened. *Including \$6 night allowance for summer season 1908. ‡ Including 76c. arrears. † Including \$10 night allowance. ‡ Including \$18 night allowance, \$8 of which is arrears. † Salary, &c., entered in Auditor General's Report.

# APPENDIX D-Continued.

Non-Accounting Post Offices—Revenue, Salaries and Allowances—Continued.

					1
Name of Post Office.	Electoral District.	Revenue.	Salary (based on revenue of previous year).	Forward Allow- anee.	Rent Allow- ance.
		\$ cts.	\$ cts.	\$ cts.	\$ cts.
Petawawa	Renfrew, N.RO North Cape Breton & Vic-	398 40	354 00		44 00
Teter S Intook	toriaN.S	17 00	35 00		
Petersburg	Waterloo, S.RO	185 55	97 00	84 00	6.00
Peter's Mills	KentN.B	24 00	35 00		
Petersen	Victoria N. B	91 50	35 00		
Peterson's Corners	Victoria & Haliburton.O	11 00	35 00	3 00	6 00
Peter's Road	KingsP.E.1	127 45	58 00		6 00
Petersville Church	Sunbury & Queens. N.B	55 00 40 15	35 00 35 00	1 50	
Petersville Church	Sunbury & QueenN.B PrinceP.E.I	14 00	35 00		
Petherton	Wellington, N.RO	73 70	37 00		
Petit Bonaventure		56 70	35 00		
Petit		6 88	35 00		
Petit Bois	Chambly & VercheresQ	31 25	35 00		
Petit Brûlé		74 50	35 00		
Petit Cap		46 50	††47 00		
f Petits Capucins	Rimouski	111 82	H63 00		
Potito Cato Sto Poss	Bonaventure ()	10 60 5 00	5 83 35 00		
Petite Côte Ste Rose Petite de Grat Bridge	LavalQ RichmondN.S	113 75	63 00		
b Petit Lac		33 26	22 01		
Petite Lamèque		48 00	35 00		
Petite Magdeleine		61 16	<del>+++5</del> 0 00		
Petite Mascouche	TerrebonneQ	34 50	35 00		
Petite Matane	RimouskiQ	110 75	· g63 00		
Petite Rivière	Two MountainsQ	30 00	35 00		
Petite Rivière au Renard	GaspéQ	18 50	35 00		
Petite Rivière aux Sables Petit Saguenay		$10 00 \\ 19 25$	35 00 35 00		
	GaspéQ	30 50	35 00		
Petit Village.		30 00	35 00		
Petits Méchins		68 45	35 00		
Petpeswick Harbour	HalifaxN.S	43 25	35 00		
Petrel	Portage la PrairieM	142 50	64 00		6 00
Petrofka	SaskSask	97 79	35 00		
Pettapiece		242 32	125 00	1 10	13 00
Pettigrew Settlement	Cumberland	20 00 38 00	35 (ii) 35 (ii)		
Petworth	Frontenae O Parry Sound O	23 75	35 00		
Peveril	VandreuilQ	59 00	37 00		
Pheasant Forks.	Qu'AppelleSask	38 50	68 00	18 00	6 00
Phillipston	Hastings, E.RO	28 75	35 00		
Phinney Cove	AnnapolisN.S	31 50	35 (0)		
h Phippen	BattlefordSask	7 00			
Piastre Bay	Chicoutimi & Saguenay Q	26 25	35 00		
Piecadilly	Kings & AlbertN.B	6 00 39 98	35 00 18 73		
c Piche	BattlefordSask EdmontonAlta	39 98 47 00	35 00		
d Pickerel Lake	Patry Sound Ont	20 75	16 26		
Pienic	SaltcoatsSask	26 00	17 50		
Pietou Island	PietonN.S	36 00	35 00		
Pietou Landing	PictouN.S	140 10	78 00	3 00	6.00/
Pietou Road	GuysboroughN.S	7 00	35 00		
	CATILITY OF CHIEF COLORS				
Pidgeon.	Mégantie Q	34 50	35 00		
	Mégantic Q Terrebonne Q Pictou N.S		42 00		

a Opened 1-2-08. b Opened 15-8-08. c Opened 18-9-08. d Opened 14-10-08. c Opened 1-10-08. f Late Capacins. g Including \$20 night allowance. h Opened 20-3-09. ++ Including \$12 night allowance. +++ Including \$15 night allowance.

#### APPENDIX D-Continued.

Name of Post Office.	Electoral District.	Revenue.	Salary (based on revenue of previous year).	Forward Allow- ance.	Rent Allow- ance.
		\$ cts.	\$ ets.	\$ cts.	\$ cts.
D!	Contain N. P.	05 75	25 00	l	
Piercemont	CarletonN.B  YamaskaQ	25.75 $171.54$	35 00 ++110 00		6 00
Pigeon Bluff	SelkirkM	24 00	35 00		
Pigeon Hill	GloucesterN.B	30 50	35 00		
Pigeon Hill	MissisquoiQ	82 00	39 00		
Pigeon Lake	Macdonald M	83 25	35 00		
Pike Bay. Pike Creek.	Bruce, N.RO Essex, N.RO	65 95 34 00	35 00 35 00		
Pike River	MissisquoiQ	153 00	†††108 00		6 00
Pilette Corners	Essex, N.R O	79 50	62 00		6 00
<i>a</i> Pilger	Humboldt Sask	19 82	31 32		
h Pilot Bay	Kootenay B.C	4 00	3 58		
Pilot Butte	ReginaSask TerrebonneQ	$\begin{vmatrix} 154 & 00 \\ 26 & 00 \end{vmatrix}$	92 00 35 00		6 00
Pine	Algoma, E.RO	186 34	94 00		6 00
Pine Creek	VietoriaAlta	55 16	35 00		
Pine Dale	Ontario, N.RO	28 75	35 00		
Pine Grove	York, C.R	112 00	59 00		6 00
Pine Hill	ArgenteuilQ	9 00 16 00	35 00 35 00	3 00	
Pinehurst. *Pinelands	Kent, W.R O Muskoka O	75 15	41 00		
Pine Orchard	York, N.RO	36 50	35 00		
Pine Ridge	Kent	53 25	35 00	5 00	
Pine Ridge	SelkirkM	26 50	35 00		
Pine River	Bruce, S.RO	114 49	†69 00 e 84 00		6 00
Pinette	Dauphin M Queens P.E I	133 65 52 03	35 00		
Pine Tree.	PictouN.S	19 00	35 00		
Pinevale	Antigonishe N.S	12 00	35 00		
Pine Valley	Renfrew, N.RO	35 00	35 00		
Pine Valley	ProvencherM	182 55	88 00		6 00
b Pine View. c Pineville.	Dauphin	$\begin{array}{cccccccccccccccccccccccccccccccccccc$	32 08 16 07		
Pinkney's Point	Yarmouth N.S	40 25	35 00		
Pinnaele	Richmond & WolfeQ	42 30	35 00		
Pintendre	LévisQ	83 25	39 00		
Pinto	AssaSask	100 55	40 00		
d Pinwherry	BattlefordSask CarletonN.B	$\begin{array}{c ccccccccccccccccccccccccccccccccccc$	9 42 35 00		
Piopolis.	ComptonQ	130 50	‡81 00		6 00
Piper Glen	Inverness N.S	17 00	35 00		
Piper's Cove	North Cape Breton and				
Dinamilla	VictoriaN.S	10 00	35 00		
Piperville	RussellO New WestminsterB.C	45 50 30 50	35 00 35 00		
Pisquid.	QueensP.E.I	14 00	35 00		
Pitcher's Farm	AntigonisheN.S	10 00	35 00		
J Pitcox	Red Deer Alta	10 00			
Pitt's Ferry	FrontenacO	53 70	35 00		
Pittston	New WestminsterB.C GrenvilleO	$167 11 \\ 214 50$	35 00 110 00		13 00
Piusville Station	PrinceP.E.I	65 67	9 48 00	3 00	
f Plain Creek	Alta	8 00			
Plainfield	Hastings, E.RO	104 75	60 00		6 00
Plainfield. Plain View	Pictou N.S Qu'Appelle Sask	$\begin{array}{cccccccccccccccccccccccccccccccccccc$	35 00 35 00		
	va appenesask	11 20	00 00		

a Opened 9-5-08. b Opened 1-5-08. c Opened 16-10-08. d Opened 25-12-08. f Credit for a new office not yet opened. *Summer offices. † Including \$20 night allowance, \$10 of which is arrears. †† Including \$12 night allowance. ††† Including \$16 night allowance. ‡ Including \$20 night allowance. g Including \$10 night allowance. h Closed 1-5-08.

# APPENDIX D-Continued.

Name of Post Office.	Electoral District.	Revenue.	Salary (based on revenue of previous year).	Forward Allow-ance.	Rent Allow- ance.
		\$ ets.	\$ cts.	\$ ets.	\$ ets.
Plainville	Northumberland, W.R.O Labelle Q	117 35 192 42	48 00 99 00		6 00
Plaister Mines	North Cape Breton and	16 00	35 00		
Plamondon's Mills	Victoria	108 48	44 00		
Plantagenet Springs	Prescott O	164 20	+112 00		13 00
Plateau		55 00	35 00		
Plateau	Mackenzie Sask	19 00	35 00		
Playfair	Lanark, S.R	39 00	35 00		
Pleasant Bay	InvernessN.S	68 80	35 00	3 00	
Pleasant Grove	Queens P.E.1 Halifax N.S	17 00 175 40	35 00 67 00		6 00
Pleasant Hills	Colchester N.S	26 00	35 00		0 00
Pleasant Home.	SelkirkM	60 25	38 50		
Pleasant Lake	YarmouthN.S	64 50	*47 25		
Pleasant Mount	Kings & Albert N.B	12 00	35 00		
Pleasant Park	Essex, N.R	63 91	35 00		
Pleasant Point	HalifaxN.S	72 75	35 00		
Pleasant Point	St. JohnN.B. Victoria & HaliburtonO	$\begin{array}{c} 46.75 \\ 34.15 \end{array}$	$\frac{35}{35} \frac{00}{00}$		
Pleasant Ridge	CharlotteN.B	14 10	35 00		
Pleasant River	Shelburne & Queens N.S	164 92	93 00	3 00	6 00
Pleasant Vale.	Kings & AlbertN.B	69 25	35 00		
Pleasant Valley	Picton	16 50	35 00		
Pleasant Valley.	YarmouthN.S	51 00	35 00		
Pleasant Valley	Prince AlbertSask	42 00	35 00		
Pleasant Valley Corner	Yarmouth N.S	$\begin{array}{c} 30.75 \\ 25.00 \end{array}$	35 00 35 00		
Pleasant View	PrinceP.E.I York, N.RO	45 94	g35 86		
Pleasantville	LunenburgN.S	225 70	125 00		13 00
Pleasington	StrathconaAlta	88 00	38 00		
Plourd	Victoria N.B	38 64	35 00		
Plum Hollow	LeedsO	244 70	105 00		13 00
Plumweseep	Kings & Albert N.B	25 00	35 00		
Plymouth	YarmouthN.S	7791 $2600$	†51 00 35 00		
Plymouth Road	CarletonN.B Pictou N.S	42 75	35 00		
Plympton	Selkirk	63 49	35 00	3 00	
Plympton Station	DigbyN.S	33 00	35 00		
Pockshaw	GlovesterN.B	28 50	35 00		
Pockwock	HalifaxN.S	17 35	††45 00		
Pohenagamooke	KamouraskaQ	163 94	52 50		3 (10)
Pointe Aconi	North Cape Breton and	14 75	35 00		
Point Alexander	VictoriaN.S Renfrew, N.RO	177 90	81 00		6.09
	Gaspé Q	28 00	35 00		
Pointe au Car	Northumberland N. B	19 00	35 00		
Pointe Cavagnal	Vaudreuil Q	33 00	35 00		
Point Clear	North Cape Breton and	0.00	25 00		
Point Comfort	VictoriaN.S	6 20	35 00 35 00		
Point Comfort	LabelleQ	$\frac{45}{32} \frac{00}{00}$	35 00 35 00		
Point Cross	Oueens PEI	9 00	35 00		
Point du Jour	St. Hyacinthe	15 00	35 00		
Point Edward	St. HyacintheQ South Cape BretonN.S	6 00	35 00		
Pointe Escuranac	Northumberland N. B	37 50	††45 00		
Point Kaye		39 00	††55 00		
Pointe la Nim		30 00			
+ Including \$19 night allowance	* Including \$19.95	night allo	wance /	Including	Shots nr

 $[\]dagger$  Including \$12 night allowance. *Including \$12.25 night allowance. g Including \$6cts. arrears.  $+\dagger$  Including \$10 night allowance.

# APPENDIX D-Continued.

Name of Post Office.	Electoral District.	Revenue.	Salary (based on revenue of previous year).	Forward Allow-ance.	Rent Allow- ance.
		\$ cts.	\$ cts.	\$ cts.	\$ ets.
Pointe Michaud. Pointe of Cape Point Petre. Point Platon Point Poplar Point Poplar Point Sapin Point Traverse. Point Wolfe Pointe à Calumet Pointe à la Garde. Pointe à la Garde. Pointe à la Savanne * Pointe au Baril. Pointe au Boisvert Pointe au Boisvert Pointe au Goémon Pointe au Chêne Pointe aux Anglais. Pointe aux Orignaux Pointe aux Orignaux Pointe aux Trembles Ouest. Pointe Besse Pointe des Monts Pointe des Monts Pointe du Chêne. Pointe des Monts Pointe du Chêne. Pointe Bleue. Pointe Bleue. Pointe du Chêne. Pointe des Monts Pointe du Lac. Pointe du Lac Pointe Ste Anne des Monts Poirier Poirierville Poitras. a Pokehasset Poland Pollet's Cove Pollett River Polsen Polsen's Brook Poltimore Pomeroy Pomeroy Ridge Pomona Pomquet Pomdy Ville. Ponds. Pondville. Ponds Ville. Ponds Ville. Ponds Ville. Ponds Ville. Ponds Ville. Ponsonby	Richmond N. S Antigonishe N. S Prince Edward O Lotbinière Q Kings. P. E. I Queens P. E. I Queens P. E. I Queens P. E. I Queens P. E. I Queens P. E. I Queens P. E. I Kent N. B Prince Edward O Kings & Albert N. B Two Mountains Q Gaspé Q Bonaventure Q Chicoutimi & SaguenayQ Parry Sound O Chicoutimi & SaguenayQ Chicoutimi & SaguenayQ Chicoutimi & SaguenayQ Chicoutimi & SaguenayQ Chicoutimi & SaguenayQ Chamouraska Q Chicoutimi & SaguenayQ Charlevoix Q Westmoreland N. B Three R. & St. Maurice, Q Gaspé Q Chicoutimi & SaguenayQ Charlevoix Q Westmoreland N. B Three R. & St. Maurice, Q Gaspé Q Chicoutimi & SaguenayQ Charlevoix N. B Three R. & St. Maurice, Q Gaspé Q Kent N. B Strathcona Alta Lanark, N. R. O Inverness N. S Westmoreland N. B Strathcona N. B Strathcona N. B Strathcona N. B Strathcona N. B Sunbury & Queens N. B Northumberland, E. R. O Moosejaw Sask Antigonishe N. S Labelle Q Macdonald M Charlotte N. B Grey, S. R. O Antigonishe N. S Middlesex, E. R. O Pictou N. S Richmond N. S Wellington S. R	23 00 7 00 31 59 45 00 53 65 29 50 34 25 35 00 108 98 26 00 17 50 72 60 18 65 197 50 37 50 279 18 35 25 34 75 43 75 43 75 43 75 11 75 11 75 11 75 11 75 11 75 12 00 47 20 18 32 5 14 6 00 18 32 5 11 75 13 00 22 00 86 10 19 50 35 00 159 13 35 00 35 00 159 13 35 00 37 50 38 10 39 50 31 00 32 00 33 75 78 59 78 79 78 79 78 79 78 78 78 78 78 78 78 78 78 78 78 78 78 78 78 78 78 78 78 78 78 78 78 78 78 78 78 78 78 78 78 78 78 78 78 78 78 78 78 78 78 78 78 78 78 78 78 78 78 78 78 78 78 78 78 78 78 78 78 78 78 78 78 78 78 78 78 78 78 78 78 78 78 78 78 78 78 78 78 78 78 78 78 78 78 78 78 78 78 78 78 78 78 78 78 78 78 78 78 78 78 78 78 78 78 78 78 78 78 78 78 78 78 78 78 78 78 78 78 78 78 78 78 78 78 78 78 78 78 78 78 78 78 78 78 78 78 78 78 78 78 78 78 78 78 78 78 78 78 78 78 78 78 78 78 78 78 78 78 78 78 78 78 78 78 78 78 78 78 78 78 78 78 78 78 78 78 78 78 78 78 78 78 78 78 78 78 78 78 78 78 78 78 78 78 78 78 78 78 78 78 78 78 78 78 78 78 78 78 78 78 78 78 78 78 78 78 78 78 78 78 78 78 78 78 78 78 78 78 78 78 78 78 78 78 78 78 78 78 78 78 78 78 78 78 78 78 78 78 78 78 78 78 78 78 78 78 78 78 78 78 78 78 78 78 78 78 78 78 78 78 78 78 78 78 78 78 78 78 78 78 78 78 78 78 78 78 78 78 78 78 78 78 78 78 78 78 78 78 78 78 78 78 78 78 78 78 78 78 78 78 78 78 78 78 78 78 78 78 78 78 78 78 78 78 78 78 78 78 78 78 78 78 78 78 78 78 78 78 78 78 78 78 78 78 78 78 78 78 78 78 78 78 78 78 78 78 78 78 78 78 78 78 78 78 78 78 78 78 78 78 78 78 78 78 78 78 78 78 78 78 78 78 78 78 78 78 78 78 78 78 78 78 78 78 78 78 78 78 78 78 78 78 78 78 78 78 78 78 78 78 78 78 78 78 78 78 78 78 78 78 78 78 78 78 78 78 78 78 78 78 78 78 78 78 78 78 78 78 78 78 78 78 78 78 78 78 78 78 78 78 78 78 78 78 78 78 78 78 78 78 78 78 78 78 78 78 78 78 78 78 78 78 78 78 78 78 78 78 78 78 78 78 78 78 78 78 78 78 78 78 78 78 78 78 78 78 78 78 78 78 78 78 78 78 78 78 78 78 78 78 78 78 78 78 78 78 78 78 78 78 78 78 78 78 78 78 78 78 78 78 78 78 78 78 78 78 78 78 78 78 78 78 78 78 78 78 78 78 78 78 78 78 78 78 78 78 78 78 78 78 78 78 78 78 78 78 78 78 78 78 78 78 78 78	35 00 35 00 35 00 35 00 35 00 35 00 35 00 35 00 35 00 35 00 35 00 35 00 35 00 35 00 35 00 35 00 35 00 35 00 35 00 35 00 35 00 35 00 35 00 35 00 35 00 35 00 35 00 35 00 35 00 35 00 35 00 35 00 35 00 35 00 35 00 35 00 35 00 35 00 35 00 35 00 35 00 35 00 35 00 35 00 35 00 35 00 35 00 35 00 35 00 35 00 35 00 35 00 35 00 35 00 35 00 35 00 35 00 35 00 35 00 35 00 35 00 35 00	18 00 3 00 24 00	6 00 13 00 13 00 6 00 6 00
Pondville. Ponsonby. Pont Chateau. c Pontgravé. d Pont St. Maurice. c Pont Mousseau. Pont de la Noreau.	Richmond N.S Wellington, S.R. O Soulanges Q Montmorency Q Chamulain Q L'Assomption Q Portneuf Q Laval Q	28 00 55 00 137 25 18 75 48 60 10 00 30 50 60 00		8 00	6 00

^{††} Including \$16 night allowance, special salary and \$12 night allowance, b Opened 15-10-08.
†† including \$20 night allowance.

 $[\]begin{array}{ll} \mbox{$\stackrel{+}{1}$ Including $12$ night allowance,} \\ g \mbox{ Including $15$ night allowance,} \\ d \mbox{ Opened $1$-8-08,} \end{array}$ 

[†] Including \$25 a Opened 1-9-08. * Summer office.

# APPENDIX D-Continued.

Name of Post Office.	Electoral District.	Revenue.	Salary (based on revenue of previous year).	Forward Allow- ance.	Rent Allow- ance.
		\$ ets.	\$ cts.	\$ cts.	\$ cts.
Poodiae	Kings & AlbertN.B	19 00	35 00		
Poole	Perth, N.R	162 50 113 50	65 00 56 00		6 00 3 00
Pope	BrockvilleO MarquetteM	b10 00	50 00		3 00
Pope's Harbour	HalifaxN.S	91 00	<b>‡54</b> 00	8 00	
Poplar	Algoma, E.R	80 75	35 00		
Poplar Creek	KootenayB.C Algoma, W.RO	207 85 18 75	85 00 35 00	5 00	6 00
Poplar Grove	Prince P. E. I	53 37	35 00		
Poplar Grove	Qu'Appelle Sask	55 50	35 00		19.00
Poplar Hill Poplar Park	Selkirk W. Selkirk	212 05 25 50	123 00 35 00		13 00
Poquoek	1 ork	124 20	65 00	3 00	6 00
Portage	MuskokaO PrinceP.E.I	105 50	35 00		
Portage	LabelleQ	91 90 144 95	44 00 62 50	2 50	6 00
	Nipissing	20 00	36 73		
§ Portage Bay	Nipissing	76 41	29 16		
Portage East Bay Portage River	South Cape BretonN.S NorthumberlandN.B	15 00 15 00	35 00 35 00		
Portal	Bruce, S.R O	28 60	35 00		
Port Albert.	Huron, W.R	168 50	67 00		
Port Alma	Kent, W.RO Parry SoundO	85 00 73 93	35 00 36 00		
Portapique	Colchester N.S	130 51	74 00	3 00	6 00
Portapique Mountain	ColchesterN.S	30 50	9 60		3 00
Port au Persil Port Ban	CharlevoixQ	97 95 4 00	1168 00   35 00		6 00
Port Bickerton	GuysboroughN.S	114 80	58 00	5 00	6 00
Port Bevis	North Cape Breton and	00.05	0* 00		
Port Bruce	VictoriaN.S Elgin, E.RO	30 25 72 25	35 00 35 00		
Port Caledonia	South Cape BretonN.S	55 00	35 00		
Port Carmen	Parry Sound	27 61	35 00		10.00
Port Clyde	Shelburne & Queens. N.S Parry Sound0	283 21 121 25	104 00 +80 00	55 00	13 00 6 00
Port Daniel, West.	BonaventureQ	154 20	74 00		6 00
Port Dufferin	HalifaxN.S	216 55	107 00		13 00
Portelauce	PortneutQ	48 50 209 74	35 00 56 00		6 00
Porter		13 25	35 00		
Porter's Hill	Huron, W.R	112 00	52 00		
Porter's Lake	Halifax	34 75 73 50	35 00 37 00		
Port Félix, East		62 50	35 00		
Port Franks	Lambton, E.RO	62 00	35 00		
Port George	Annapolis	259 00 104 05	101 00 40 00		
Port Guichon.	New Westminster B.C	130 50	64 (0)		
Port Guichon. Port Hardy	Comox-AtlinB.C	49 35	35 00		
Port Hill. Port Hillford	Trince 1'. Fall	141 84 172 19	**93 00 91 00		6 00
Port Hood Island	Inverness	43 00	35 00		
Port Joli	Shelburne & Queens . N.S.	130 00	78 00	10 00	6.00
*Port Keewaydin	Muskoka O New Westminster C.B	100 00 211 51	60 09 43 00		6 00

[†]Including \$15 night allowance for summer 1908. ††Including \$12 night allowance. †*Including \$19 night allowance. **Including \$25 night allowance. b Credit for a new office not yet opened. a Opened 1–6–08. *Summer office. § Closed 19-3–09.

# APPENDIX D-Continued.

Name of Post Office.	Electoral District.	Revenue.	Salary (based on revenue of previous year).	Forward Allow-ance.	Rent Allow- ance.
		\$ cts.	\$ ets.	\$ cts.	\$ cts.
Port Law		74 13	35 00		
Port Lewis	HuntingdonQ Algoma, W.RO	64 25 $111 00$	35 00 44 00		
Port Maitland	Haldimand	188 85	190 00		6 00
Port Malcolm	RichmondN.S	51 25	35 00		
Port Milford	Prince EdwardO Shelburne & Queens.N.S	31 00 408 00	38 00 205 00	4 00	25 00
Port Nelson	HaltonO	398 00	††212 00	4 00	19 00
Port Neville	Comox AtlinB.C	38 95	35 00		
Porton	Carleton N.B Cumberland N.S	15 60 $111 00$	35 00 68 00		6 00
Port Renfrew	Nanaimo B.C	82 00	50 00		3 (0
Port Richmond	RichmondN.S	27 80	35 00		
Port Royal	Norfolk O Richmond N.S	67 25 35 50	35 00 35 00		
Port Royal Port Saxon	Shelburne & Queens, N.S.	56 00	35 00		
Port Severn	MuskokaO	130 50	60 00		6 06
Port Shoreham* Port Stanton	GuysboroughN.S	60 00 137 55	35 00 69 00	3 00	6 00
Port Talbot.	Simcoe, E.RO Elgin, W.RO	24 25	35 00		
Portuguese Cove	HalifaxN.S	39 00	35 00		
Port Union. Port Whitby	Ontario, S.RO Ontario, S.RO	$\begin{array}{r} 35 \ 96 \\ 290 \ 20 \end{array}$	$\begin{array}{c c} 35 & 09 \\ 132 & 00 \end{array}$		
b Port Wood.	Queens	18 50	22 01		
Pottageville	Queens P.E.1 York, N.R O	26 00	35 00		
Potvin. Poucher's Mills	LotbinièreQ Hastings, E.RÖ	29 98 140 05	35 00 68 00	14 00	6 00
Poulamond	Richmond N.S	123 20	54 00		6 00
Poupore	Labelle	40 00	35 00		
Power Glen	Lincoln O Carleton O	78 70 16 30	39 00 35 00		
Powerscourt	Huntingdon Q	59 25	35 00		
Power's Creek	VictoriaN.B	34 00	35 00	3 00	6 00
Powle's Corners	Victoria & Haliburton.O QueensP.E.1	$130 20 \\ 153 52$	64 00 70 00	4 00	6 00
Pozerville	VictoriaAlta	59 00	35 00	17 75	
Prague	StrathconaAlta	$\begin{bmatrix} 22 & 05 \\ 41 & 00 \end{bmatrix}$	35 00 35 00		
Prairie Grove.	SelkirkM HumboldtSask	111 27	99 00		6 00
c Prairie View	Medicine HatAlta	19 00	5 83		
Pratt Corners	Lanark, S.RO Richmond & WolfeQ	14 00 54 62	35 00 ‡55 00		
a Pratte	Nicolet Q	80 20	38 00		
Precious Corners	Northumberland, W.R.O	50 00	35 00		
Pré d'en haut	Westmoreland N.B	25 00 80 25	35 00 35 00	15 00	
PreneveauPresqu'Isle	Peterborough, E.RO Grey, N.ROnt		35 00	3 00	
* Presqu'Ile Point	Northumberland, E.R.O	41 00	10 00		
e Prestfoss	Prince Albert Sask Halifax N.S	5 00 9 00	35 00 35 00		
Preston Road.	Halifax N.S	37 00	35 00		
Preston Vale	Lanark, S.R O	56 00	35 00		
Pretty Hill	Dauphin	33 25 17 50	65 00 35 00	1.50	3 00
Pretty Hill Pretty River Valley	Grey, E.RO	23 00	35 00	1 50	
Prével	[GaspéQ	55 20	38 00		
Priceburgh.	VictoriaN.B	5 00	35 00		1

a Late St. Claude. b Opened 15-8-08. c Opened 1-2-09. * Summer office; opened 1-7-08. c Late Norden. † Including \$10 night allowance. † Including \$20 night allowance. ‡ Including \$12 night allowance.

# APPENDIX D-Continued.

Name of Post Office.	Electoral District.	Revenue.	Salary (based on revenue of previous year.)	Forward Allow- ance.	Rent Allow- ance.
		\$ ets.	\$ cts.	\$ cts.	\$ et
rice's Corner	Simcoe, E.RO NorthumberlandN.B	71 50	35 00		
Price Settlement	NorthumberlandN.B	6 00	7 38		
riddisrimeauville	Macleod Alta	172 56 162 25	62 00 92 00	1 50 3 00	6 (
rimeauvine	Chateauguay Q Dufferin	104 25	56 00	9 00	6 (
rimrose	KingsP.E.I		35 00		
rince Albert	Ontario, S.R	295 70	119 00		13 (
rince Albert	AnnapolisN.S	35 00	35 00		
rince Dale	Annapolis N.S St. John N.B	28 00	35 00		
rince of Wales	St. John N. B	46 25	35 (0)		
inceportPrincess	Colchester N.S Souris		35 00 29 16		
ince Lodge	Halifax N.S		35 60		
rince house	Prince P.E.I		141 00		13 (
inceville	InvernessN.S	23 75	35 00		
ince William			68 00		6 (
rince William Station	YorkN.B		42 00	25 00	
rinyerrogress	Prince Edard O Humboldt Sask		38 00 41 00		
rongua	BattlefordSask		35 00		
ospect	Lanark, S.R		94 00		
rospect-Hill	Lanark, S.RO Perth, S.RO	66 35	35 00		
osperity	Huron, W.R	21 00	35 00		
rosperity	Qu'AppelleSask	24 00	35 00 35 00		
rosser Brookrotectionville	NorthumberlandN.B	46 50 25 89	35 00		
roulx	Prescott		35 00		
rovidence			35 00		
rovince Hill	BromeQ		35 00		
rovost			+216 00		25 (
ruden			35 00 35 00		
ublic Landing	Kings & AlbertN.B Shelburne & Queens.N.S		35 00		
ace		103 94	46 00		6 (
uckahn	Prince Albert Sask	32 50	35 00		
aellering	KentN.B	I1 90	35 00		
ıffer	Red Deer Alta		+35 20		
agwash River	Cumberland N.S Algoma, E.R O	26 27 53 75	35 00 10 46		
annichy	BattlefordSask	±7 00	10 40		
arbrook	Muskoka O	$\begin{array}{cccc} \pm 7 & 00 \\ 25 & 50 \end{array}$	35 00		
ardy	Hastings, W.R	18 50	35 00	3 00	
ırlbrook	Antigonishe N.S	30 25	35 00		
irple Grove	Bruce, S.R		35 00 35 00		
arple Hill	Durham	10 50	35 00		
πple Valley	Bruce, N.R		37 00		
urpleville	York, C.R 0	52 05	35 00		
utnam	Middlesex, E.RO	143 97	73 00	44 00	6 (
II. GO DO LD	C. T. I. ST. T.				
UACO ROAD			35 00 95 00		
uadville			25 00		6 (
uai de Rimouskiuarrel	RimouskiQ	196 50 65 00	90 00 45 00	3 00	
uarreis			35 00	3 00	
uathiaski Cove	Comov Atlin BC	118 95	51 00		6 (

d Opened 15-1-09. a Opened 14-12-08. b Closed 31-1-09. † Including \$98.70 arrears. † Credit for a new office not yet opened.

# APPENDIX D-Continued.

Name of Post Office.	Electoral District.	Revenue.	Salary (based on revenue of previous year).	Forward Allow- ance.	Rent Allow- ance.
		\$ cts.	\$ ets.	\$ cts.	\$ cts.
Quatre Chemins Quatsino Quays. Queen Hill Queen Line d Queensborough c Queens Bay. Queensport Queenstown Queenstown Queenstile Queensville Queenstile Queens Walley Queens Walley Queens Walley Queens Walley Queens Walley Queens Walley Queens Walley Queens Walley Queens Walley Queens Walley Queens Walley Queens Walley Queens Walley Queens Walley Queens Walley Queens Walley Queens Walley Queens Walley Quinon Quinn Quinn Quinn Quinn Quinn Quinnyille Quispamsis	Dorchester Q Comox Atlin B.C Durham O Bruce, N.R. O Renfrew, N.R. O New Westminster B.C Kootenay B.C Guysborough N.S Medicine Hat Alta Sunbury & Queens N.B Selkirk M Inverness N.S Bonaventure Q Yale & Cariboo B.C Yale & Cariboo B.C Humboldt Sask Yarnouth NS Kent, W.R. O Sask. Sask Yarnouth Q Kings & Albert N.B	61 25 114 82 24 25 22 00 35 00 32 50 15 00 96 50 127 20 76 45 24 50 20 75 206 00 101 30 28 00 10 00 50 00 60 00 28 25 59 50	45 00 60 00 35 00 35 00 11 66 2 91 1106 00 35 00 67 00 35 00 35 00 35 00 35 00 35 00 35 00 35 00 35 00 35 00 35 00	3 25 2 00 8 00 3 00	6 00 6 00 6 00 6 00 3 00
Racine  a Racine Lake Radford Radford Radnor Forges Radstock Radway. Ragged Rapids Raglan Rainham Rainham Centre e Rainton Ralph Station e Rama Rama Road Ramona Ramsayville Ranchvale Randall Randboro' Randolph Randolph Randolph Randolph Randolph Randolph Randolph Randolph Randolph Randolph Randolph Randolph Randolph Randolph Randolph Randolph Randolph Randolph Randolph Randolph Randolph Randolph Randolph Randolph Randolph Randolph Randolph Randolph Randolph Randolph Randolph Randolph Randolph Randolph Rang des Dusseau Rang Mathias. Rang Portage Rang St. Achille Rankin Rannoch	Compton	21 13 187 65 33 07 58 90 70 00 173 00 42 00 26 66 40 00 179 17 119 10 125 00 34 55 60 21 91 00 76 50 45 00 114 25 100 00 38 90 130 50 91 05 47 36 55 30 89 20 29 80 38 50 10 00 48 25 89 35 78 50	35 00 106 00 23 38 35 00 7 104 50 37 00 35 00 35 00 34 00 54 00 35 00 35 00 35 00 35 00 35 00 35 00 35 00 35 00 35 00 35 00 35 00 35 00 35 00 35 00 35 00 35 00 35 00 35 00 35 00 35 00 35 00 40 00 40 00 40 00 40 00 40 00 40 00 40 00 40 00 40 00 40 00 40 00 40 00 40 00 40 00 40 00		6 00 6 00 6 00 6 00

d Opened 1-12-98. e Opened 1-3-09. a Opened 1-8-08.  $\epsilon$  Opened 9-4-08. † Including \$20 night allowance. † Including \$12 night allowance. p Salary, &c., entered in Auditor General's Report.

# APPENDIX D-Continued.

Non-Accounting Post Offices—Revenue, Salaries and Allowances—Continued.

Name of Post Office. Electoral District. Revenue. Salary (based on revenue of Alle previous year.)	ow- Allow-
\$ cts. \$ cts. \$	cts. \$ cts.
Rathburn	6 00
b Rathmullen	
Ratter's Corner.       Kings & Albert.       N.B       4 75       35 00          Raven       Red Deer       Alta       103 30       42 00       3	3 00
	9 50
Rayenscliffe	
Ravenshoe	3 TO 6 OO 6 OO
Ravenswood         Lambton, E.R.         O         160 50         80 00           Ravensworth         Parry Sound         O         185 80         85 00	2
Ravignan   Dorchester   Q   13 00   35 00	
Rawcliffe	
Rawdon         Hants         N.S.         104 95         78 00           Rawdonville         Medicine Hat         Alta         149 71         68 00	
Rawdon Gold Mines. Hants. N.S 83 10 39 00	
Ray	
Rayside. Oxford, N.R. O 46 00 35 00	
Reaboro'	7 00 6 00
Read	13 00
Read	15 00
Read Island	
Rear Boisdale North Cape Breton and	
Rear of Baddeck Bay North Cape Breton and	
Victoria N.S 26 00 35 00	
Rear of Ball's Creek South Cape BretonN.S 12 09 35 00	
Rear of Beaver Cove North Cape Breton and Victoria N.S 2 00 35 00	
Rear of Black River. Richmond. N.S 7 00 35 00	
Rear of East Bay South Cape BretonN.S 5 00 35 00	
Red Bay	
Red House Kings P.E.1 13 75 35 00	
Redgrave Huron, E.R. () 55 75 35 00	
Redickville Dufferin 130 65 168 00	6 00
Red Jacket         Qu'Appelle         Sask         122 40         62 00            Red Islands         Richnond         N.S         13 00         35 00	6 00
Red Lodge	
RedmondvilleNorthumberlandN.B 18 10 35 00	
Red Point Kings P.E I 137 20 54 00	(5 (1)
Red Rapids	00
	6 00
Red Wing Grev. E.R O 165 10 72 00	
Red Wood	6 00
Reedsdale	

a Opened 16-10-08. b Opened 1-10-08. c Has been constituted a regular post office. d Closed 1-1-09. q Opened 1-3-09. + Including \$20 night allowance.

# APPENDIX D-Continued.

Name of Post Office.	Electoral District.	Revenue.	Salary (based on revenue of previous year).	Forward Allow- ance.	Rent Allow- ance.
		\$ ets.	\$ ets.	\$ cts.	\$ cts.
Reed's Crossing	StansteadQ	290 00	109 00	) [	13 00
Reed's Point	Kings & Albert N.B	20 00	35 00		
Reedsville	Compton Q	50 39	‡65 00		
Rees	Sunbury & QueensN.B CarletonO	$19 00 \\ 40 51$	35 00 35 00		
Reid Hill	MacleodAlta	198 20	62 00		6 00
Reid's Mills	Dundas O	136 00	61 00		6 00
Reidway	PictouN.S	15 00	35 00		
Reihn	MackenzieSask	5 00	35 00		
Reinland	LisgarM Yale & CaribooB.C	89 95 44 00	42 00 35 00		
Relessey.	Dufferin O	51 17	35 00		
«Renata	Kootenay B.C	111 05	++41 50	1 50	
bRenaud	Two Mountains Q	5 00	16 16		
Renaud's Mills	KentN.B	17 50	35 00		
Renforth	WentworthO	37 07	35 00		t
Renfrew	HantsN.S   SelkirkM	70 21 389 90	35 00 305 00		
Renton	NorfolkO	152 65	72 00		6 00
cRenversy	Maskinongé Q	40 00	29 16		
Repentigny	L'Assomption Q	59 25	35 00		
Restigouche	Bonaventure Q	200 05	102 00		
Restoule	Parry Sound D. C.	117 00 47 92	66 00 35 00		
cRexboro.	Nanaimo B.C Edmonton Alta	72 31	29 16		
Reynards Bridge	YarmouthN.S	26 00	35 00		
Reynolds	Halifax N.S	46 78	35 00		
Reynolds	NorthumberlandN.B	43 75	35 00		
Reynoldscroft	Shelburne & Queens. N.S	37 00	*38 00		
Reynoldston	Frontenac	34 45 31 00	35 00 35 00		
Rhode's Corner	NorfolkO LunenburgN.S	24 00	35 00		
Ribstone	StrathcenaAlta	257 31	122 00	2 86	13 00
Riceburg	MissisquoiQ	32 00	35 00		
Richard	BattefordSask	91 50	35 00		
Riceville	Carleton N.B	49 40	35 00	3 00	
Richardson	Charlotte	$ \begin{array}{cccc} 100 & 70 \\ 28 & 50 \end{array} $	53 00 35 00		6 00
Richardson Mines.	GuysboroN.S	109 50	53 00		6 00
Richardville (late St. Paul)	KentN.B	10 75	35 00		
Richer	Proveneher M	26 00	35 00		
Richfarms	HumboldtSask	21 75	35 00		
Richfield	DigbyN.S	14 63	35 00 59 00	49.05	6 00
Richland	Kent. N.B Selkirk M	$117 70 \\ 40 41$	35 00	†3 25	0.00
Richmond	Prince P. E.I	109 15	71 00	24 00	6 00
Rich Valley	EdmontonAlta	57 65	35 00		
Richview.	York, C.R	42 00	35 00		
Rideau Ferry	Lanark, S.R	274 35	93 00		
Rideau View	Russell	$\frac{40\ 00}{29\ 08}$	35 00 23 33		
Ridgemount	SelkirkM WellandO	29 08 44 00	25 55 35 00		
Ridgedale.	Prince AlbertSask	22 00	35 00		
Ridge Road	Sunbury & Queens. N.B	8 00	35 00		
Ridgeville	Provencher M	275 77	123 50		13 00
Ridgeway	MacdonaldM	20 00	35 00	4.00	6 00
Riding Mountain	Dauphin	201 00	84 00	4 00	0.00

 $[\]ddagger$  Including \$15 night allowance.  $\alpha$  Opened 1-7-08. b Opened 15-10-08. c Opened 1-8-08.  $+\dagger$  Including \$9 night allowance. * Including \$3 night allowance from 1-3-08 to 21-6-08.  $\dagger$  Including 25c. arrears forward allowance.

# APPENDIX D-Continued.

	(			1	
Name of Post Office.	Electoral District.	Revenue.	Salary (based on revenue of previous year).	Forward Allow- ance.	Rent Allow- ance.
		\$ ets.	\$ cts.	\$ ets.	\$ et
Ridley	Kent, W.R 0	55 75	35 00		
Riel	Provencher	32 50	35 00		
Riga		$\frac{39}{66} \frac{00}{45}$	35 00 35 00		
Rimington	Hastings, E.RO StratheonaAlta		23 33		
Ringwood	York, N.RO	202 15	92 00		6 00
Riondel	KootenayB.C	237 00	44 00		
Riordan		46 00 50 46	35 00 35 00		
Ripples Ritehance		61 40	35 00		
Rising Sun		19 30	35 00		
Ritchot	ProvencherM	12 25	35 00		
Rivard Corners	ComptonQ	4 00	35 00 35 00		
Riverbank	Wellington, N.RO WellandO	37 71 33 10	35 00		
Riverdale	DigbyN.S	48 75	35 00		
Riverdale	Queens	14 00	35 00		
River Course	StrathconaAlta	60 50 32 16	$\begin{array}{c} 35 & 00 \\ 29 & 16 \end{array}$		
River Dennis			35 00	3 00	
River Dennis Road	Inverness N.S	14 25	35 00		
River Dennis Station	Inverness	165 06	90 00	54 00	6 0
Riverfield	ChâteauguayQ	$167 50 \\ 14 00$	†98 00 8 75		6 0
River St Francis	Drum'nd & Arthabaska, Q Beauce	30 00	35 00	5 00	
River Gilbert Gold Mines	BeauceQ	27 10	35 00		
River Glade	Westmoreland N. B		65 00	g3 37	6 0
River Hebert	CumberlandN.S. CumberlandN.S	162 04 106 20	$\begin{array}{c ccccccccccccccccccccccccccccccccccc$	10 00	6 0 6 0
River John Road			35 00		
iver Joseph	WrightQ	80 50	39 00		
iver Philip	Cumberland N.S	203 00	91 00	72 00	6 0
iver Phillip Centreiversdale	CumberlandN.S ColchesterN.S	54 50 86 40	35 00 51 00	10 60	6 (
iverside	Inverness. N.S	11 00	35 00	10 00	1
iverside	.   MoosejawSask	123 00	58 00		6 0
iverside Corner	HantsN.S	71 00	35 00		
ivers Inlet	. Comox-AtlinB.C	197 00 46 45	80 00 35 00		0 0
iverton			35 00		
iver Valley	Nipissing	61 50	35 00		
iverview			98 00 35 00		
iverviewiverview	CumberlandN.S Kings & AlbertN.B		35 00		
ivière à Claude	Gaspé		++47 00	1	
livière à la Martre	. Gaspé	55 00	35 00		
Rivière à l'Ours	Chicoutimi & Saguenay. Q	87 50	35 00 47 00		
Rivière au DoréRivière au Rat	Chicoutimi & Saguenay. Champlain	115 65 92 49	42 00		
livière aux Chiens	Montmorency Q	45 60	35 00		
Rivière aux Graines	Chicoutimi & Saguenay Q	26 00	‡45 00		
Rivière aux Pins Rivière Blanche, Portneuf	QuebecQ		35 00 35 00		
tivière Banche, Portneut	Portueuf. Q	41 50 45 45	‡45 00	0.05	
Rivière des Caches	. NorthumberlandN. I	78 00	39 00	2 20	
Rivière des Fèves	. Chateauguay Q	34 50	35 00		
Rivière des Hurons	. Rouville ()	7 00	11 66		

a Re-opened 1-6-08. b Opened 1-1-09. cOpened 1-12-08. d Opened 1-8-08.  $\epsilon$  Late St. Vital East. g Including 37c, arrears forward allowance. p Late Little River Chaloupe. + Including \$20 night allowance. + Including \$12 night allowance. + Including \$10 night allowance.

# APPENDIX D-Continued.

Name of Post Office.   Electoral District.   Revenue.   Salary previous of previous year).
Rivière des Plantes.   Beauce.   Q   22 00   35 00   Rivière des Prairies.   Laval   Q   63 00   35 00   Rivière des Roches   Montmorency   Q   44 88   35 00   87 800   60   Rivière du Loup, wharf   Témiscouata   Q   135 00   78 00   6 0   Rivière du Moulin   Chicoutimi & Saguenay Q   188 25   c148 00   18 00   13 00   Rivière Gagnon.   Terrebonne   Q   10 00   35 00   Rivière Gagnon.   Terrebonne   Q   10 00   35 00   Rivière Gentilly   Nicolet   Q   101 75   482 00   6 0   Rivière Jaune.   Quebec.   Q   50 03   35 00   Rivière Ia Fleur   Montmorency.   Q   37 50   35 00   Rivière Ia Madeleine.   Gaspé.   Q   43 35   35 00   Rivière Mailloux.   Charlevoix.   Q   240 00   7112 00   13 0   Rivière Mékinac.   Champlain.   Q   14 00   35 00   Rivière Mékinac.   Champlain.   Q   14 00   35 00   Rivière Noire   Drummond & Artha'ka Q   120 46 69 00   6 0   6 0   Rivière Ouelle, Wharf   Kamouraska.   Q   143 35   35 00   6 0   Rivière St. Jean.   Chicoutimi & Saguenay Q   47 75   45 00   3 00   Rivière St. Jean.   Chicoutimi & Saguenay Q   47 75   45 00   3 00   Rivière St. Jean.   Chicoutimi & Saguenay Q   47 75   45 00   3 00   Rivière St. Jean.   Chicoutimi & Saguenay Q   47 75   45 00   3 00   Rivière St. Jean.   Chicoutimi & Saguenay Q   47 75   45 00   3 00   Rivière St. Jean.   Chicoutimi & Saguenay Q   47 75   45 00   3 00   Rivière St. Jean.   Chicoutimi & Saguenay Q   47 75   45 00   3 00   Rivière St. Jean.   Chicoutimi & Saguenay Q   47 75   45 00   3 00   Rivière St. Jean.   Chicoutimi & Saguenay Q   47 75   45 00   3 00   Rivière St. Jean.   Chicoutimi & Saguenay Q   47 75   45 00   3 00   Rivière St. Jean.   Chicoutimi & Saguenay Q   47 75   45 00   3 00   Rivière St. Jean.   Chicoutimi & Saguenay Q   47 75   45 00   3 00   Rivière St. Jean.   Chicoutimi & Saguenay Q   47 75   45 00   3 00   Rivière St. Jean.   Chicoutimi & Saguenay Q   47 75   47 50   35 00   Rivière St. Jean.   Richmond.   N. S.   22 45   345 00   35 00   Rivière St. Jean.   Richmond.   N. S.   22 45   345 00   35 00   Rivière St.
Rivière des Prairies.   Laval   Q   63 00   35 00   Rivière des Roches   Montmorency   Q   44 88   35 00   6 0   Rivière du Loup, wharf   Témiscouata   Q   135 00   78 00   6 0   Rivière du Moulin   Chicoutimi & Saguenay   188 25   \$\epsilon 148 00   18 00   13 0   Rivière Famine   Beauce   Q   39 25   35 00   Rivière Gagnon   Terrebonne   Q   10 00   35 00   Rivière Gatilly   Nicolet   Q   101 75   \$\frac{1}{2}\$ \$\frac{1}{2}\$ \$\empty 0   \$\frac{1}{2}\$ \$\empty 0   \$\frac{1}{2}\$ \$\empty 0   \$\frac{1}{2}\$ \$\empty 0   \$\frac{1}{2}\$ \$\empty 0   \$\frac{1}{2}\$ \$\empty 0   \$\frac{1}{2}\$ \$\empty 0   \$\frac{1}{2}\$ \$\empty 0   \$\frac{1}{2}\$ \$\empty 0   \$\frac{1}{2}\$ \$\empty 0   \$\frac{1}{2}\$ \$\empty 0   \$\frac{1}{2}\$ \$\empty 0   \$\frac{1}{2}\$ \$\empty 0   \$\frac{1}{2}\$ \$\empty 0   \$\frac{1}{2}\$ \$\empty 0   \$\frac{1}{2}\$ \$\empty 0   \$\frac{1}{2}\$ \$\empty 0   \$\frac{1}{2}\$ \$\empty 0   \$\frac{1}{2}\$ \$\empty 0   \$\frac{1}{2}\$ \$\empty 0   \$\frac{1}{2}\$ \$\empty 0   \$\frac{1}{2}\$ \$\empty 0   \$\frac{1}{2}\$ \$\empty 0   \$\frac{1}{2}\$ \$\empty 0   \$\empty 0   \$\frac{1}{2}\$ \$\empty 0   \$\empty 0   \$\empty 0   \$\empty 0   \$\empty 0   \$\empty 0   \$\empty 0   \$\empty 0   \$\empty 0   \$\empty 0   \$\empty 0   \$\empty 0   \$\empty 0   \$\empty 0   \$\empty 0   \$\empty 0   \$\empty 0   \$\empty 0   \$\empty 0   \$\empty 0   \$\empty 0   \$\empty 0   \$\empty 0   \$\empty 0   \$\empty 0   \$\empty 0   \$\empty 0   \$\empty 0   \$\empty 0   \$\empty 0   \$\empty 0   \$\empty 0   \$\empty 0   \$\empty 0   \$\empty 0   \$\empty 0   \$\empty 0   \$\empty 0   \$\empty 0   \$\empty 0   \$\empty 0   \$\empty 0   \$\empty 0   \$\empty 0   \$\empty 0   \$\empty 0   \$\empty 0   \$\empty 0   \$\empty 0   \$\empty 0   \$\empty 0   \$\empty 0   \$\empty 0   \$\empty 0   \$\empty 0   \$\empty 0   \$\empty 0   \$\empty 0   \$\empty 0   \$\empty 0   \$\empty 0   \$\empty 0   \$\empty 0   \$\empty 0   \$\empty 0   \$\empty 0   \$\empty 0   \$\empty 0   \$\empty 0   \$\empty 0   \$\empty 0   \$\empty 0   \$\empty 0   \$\empty 0   \$\empty 0   \$\empty 0   \$\empty 0   \$\empty 0   \$\empty 0   \$\empty 0   \$\empty 0   \$\emp
Rivière du Soches
*Rivière du Loup, wharf   Témiscouata   Q   135 00   78 00     6 0   Rivière du Moulin   Chicoutimi & Saguenay Q   188 25   35 00   13 00   Rivière Famine   Beauce   Q   39 25   35 00   Rivière Gagnon   Terrebonne   Q   10 00   35 00   Rivière Gentilly   Nicolet   Q   101 75   482 00   6 0   Rivière Jaume   Quebec   Q   50 03   35 00   Rivière Jaume   Quebec   Q   37 50   35 00   Rivière la Fleur   Montmorency   Q   37 50   35 00   Rivière Mailloux   Charlevoix   Q   240 00   ††112 00   13 0   Rivière Mailloux   Charlevoix   Q   240 00   ††112 00   13 0   Rivière Mattawin   Champlain   Q   14 00   35 00   Rivière Moire Michinac   Champlain   Q   14 00   35 00   Rivière Ouelle Junction   Kamouraska   Q   143 35   52 00   6 0   Rivière Ouelle, Wharf   Kamouraska   Q   143 35   52 00   6 0   Rivière St. Jean   Chicoutimi & Saguenay Q   47 75   445 00   3 00   Rivière Ste. Marguerite   Chicoutimi & Saguenay Q   47 75   445 00   3 00   Rivière Ste. Marguerite   Chicoutimi & Saguenay Q   47 75   445 00   3 00   Rivière Ste. Marguerite   Chicoutimi & Saguenay Q   47 75   445 00   3 00   Robert   Qu'Appelle   Sask   27 20   35 00   Robert   Qu'Appelle   Sask   27 20   35 00   Robert   Richmond   N.S   22 45   45 00   Roberts Greek   Comox Atlin   B. C   60 00   35 00   Roberts Greek   Comox Atlin   B. C   60 00   35 00   Robertson   Kings & Albert   N.B   37 25   35 00   Robertson   Sunbury & Queens   N.B   75 0   35 00   Robertson   Robertson   Sunbury & Queens   N.B   75 0   35 00   Robertson   Robertson   Sunbury & Queens   N.B   75 0   35 00   Robertson   Robertson   Richmond   N.B   67 50   35 00   Robertson   Richmond   N.B   67 50   35 00   Robertson   Richmond   Richmond   N.B   67 50   35 00   Robertson   Richmond   Richmond   N.B   67 50   35 00   Robertson   Richmond   Richmond   N.B   67 50   35 00   Robertson   Richmond   Richmond   N.B   67 50   35 00   Robertson   Richmond   Richmond   N.B   67 50   35 00   Robertson   Richmond   Richmond   N.B   67 50   35 00   Robinson's Corners   Lunenburg   N.S
Rivière du Moulin
Rivière Famine
Rivière Gagnon
Rivière Jaune   Quebec   Q   50 03   35 00   Rivière la Fleur   Montmornecy   Q   37 50   35 00   Rivière la Madeleine   Gaspé   Q   43 35   35 00   Rivière Mailloux   Charlevoix   Q   240 00   ††112 00   13 0   Rivière Mailloux   Champlain   Q   14 00   35 00   Rivière Mékinac   Champlain   Q   14 00   35 00   Rivière Mékinac   Champlain   Q   81 90   35 00   8 57   Rivière Mékinac   Champlain   Q   14 00   35 00   8 57   Rivière Ouelle Junction   Kamouraska   Q   120 46   69 00   6 0   6 0   Rivière Ouelle, Wharf   Kamouraska   Q   143 35   52 00   6 6 0   Rivière Ouelle, Wharf   Kamouraska   Q   143 35   52 00   6 6 0   Rivière Ouelle, Wharf   Kamouraska   Q   80 05   36 00   8   60   Rivière St. Jean   Chicoutimi & Saguenay   Q   47 75   445 00   3 00   Rivière Ste. Marguerite   Chicoutimi & Saguenay   Q   47 75   445 00   3 00   Rivington   Argenteuil   Q   130 00   64 00   60   Riviuère Ste. Marguerite   Gluysborough   N.S   16 00   35 00   35 00   Robb   Grey, S.R   Q   30 00   35 00   Robb   Grey, S.R   Q   30 00   35 00   Roberta   Richmond   N.S   22 45   445 00   Roberts   Richmond   N.S   22 45   445 00   Roberts   Greek   Comox Atlim   B.C   60 00   35 00   Robertson   Kings & Albert   N.B   37 25   35 00   Robertson   Kings & Albert   N.B   37 25   35 00   Robertson   Sunbury & Queens   N.B   7 50   35 00   Robertson   Robertson   Richmond   N.B   87 90   44 00   Robertson   Robertson   Richmond   N.B   87 90   44 00   Robertal   Gloucester   N.B   97 90   44 00   Robertal   Hotel   Chicoutimi & Saguenay   Richmond   N.B   67 50   35 00   Roberson   Richmond   N.B   67 50   35 00   Roberson   Richmond   N.B   67 50   35 00   Robinson's Corners   Lunenburg   N.S   41 00   M.S   41 00
Rivière la Fleur
Rivière la Madeleine   Gaspé   Q   43 35   35 00
Rivière Mékinac
Rivière Nóire
Rivière Noire
Rivière Ouelle Junction
Rivière Onelle, Wharf
Rivière Ste. Marguerite
Rivington
Rivulet
Roach Vale
Robb         Grey, S. R.         O         30 00         35 00           Robert         Qu'Appelle.         Sask         27 20         35 00           Roberta         Richmond.         N.S.         22 45         ‡45 00           Robert's Creek         Comox Atlin.         B.C.         60 00         35 00           Roberts Island         Yarmouth.         N.S.         15 00         35 00           Robertson         Kings & Albert.         N.B.         37 25         35 00           Robertson's Point         Sunbury & Queens.         N.B.         7 50         35 00           Robertville.         Gloucester.         N.B.         97 90         44 60           **Roberval Hotel         Chicoutimi & Saguenay Q         79 00         6 0           Roberval Ouest         Chicoutimi & Saguenay Q         44 00         35 00           Robinson         Richmond         N.B.         67 50         35 00           Robinson's Corners         Lunenburg         N.S.         20 00         35 00           Robinson's Corners         Lunenburg         N.S.         41 00
Roberts
Robert's Creek
Roberts Island
Robertson
Robertson's Point         Sunbury & Queens. N. B         7 50         35 00            Robertville.         Gloucester.         N. B         97 90         44 00            **Roberval Hotel         Chicoutimi & Saguenay Q          79 00          6 0           Roberval Ouest         Chicoutimi & Saguenay Q         44 00         35 00             Robins.         Westmoreland         N. B         67 50         35 00         16 00            Robins.         Richmond         N. S         20 00         35 00             Robinson's Corners         Lunenburg         N. S         79 25         41 00
***Roberval Hotel         Chicoutimi & Saguenay Q         79 00         6 0           Roberval Ouest         Chicoutimi & Saguenay Q         44 00         35 00            Robichaud         Westmoreland         N.B         67 50         35 00         16 00           Robins         Richnond         N.S         20 00         35 00            Robinson's Corners         Lunenburg         N.S         79 25         41 00
Roberval Ouest         Chicoutimi & Saguenay Q         44 00         35 00            Robinshaud.         Westmereland.         N.B.         67 50         35 00         16 00           Robins.         Richmond.         N.S.         20 00         35 00            Robinson's Corners         Lunenburg.         N.S.         79 25         41 00
Robichaud.         Westmoreland.         N.B.         67 50         35 00         16 00           Robins.         Richnond.         N.S.         20 00         35 00            Robinson's Corners         Lunenburg.         N.S.         79 25         41 00
Robins.         Richmond         N.S         20 00         35 00            Robinson's Corners         Lunenburg         N.S         79 25         41 00
Robinson's Corners Lunenburg N.S 79 25 41 00 a Rebinson Station. Yukon Territory 12 50
a regiment Station I uson Territory 12 50
Robinsonville Restigouche N.B 43 05 35 00
Robitaille
Roblin
Rob Roy.         Grey, E.R.         0         80 70         35 00            Robson.         Drummond & Artha'ka O         19 64         35 00
Robson         Drummond & Artha'ka Q         19 64         35 00            Robson         Kootenay         B.C         \$ 20 00
Rochefort.   Renfrew, S.R.   O   55 50   35 00   3 00
Rochelle
Roche Percée
$ \begin{array}{c ccccccccccccccccccccccccccccccccccc$
Roekcroft   Peterborough, W.R   39 50   35 00
Richmond
Rockdale
$ \begin{array}{c ccccccccccccccccccccccccccccccccccc$
Rockford
Rock Dell. Mackenzie. Sask 41 25 35 00
Rock Forest

^{*} Summer office. c Including \$24 night allowance. † Including \$20 night allowance. a Opened 1-2-09. b Opened 15-8-08. c Re-opened 1-8-08. | Salary, &c., entered in Auditor General's Report. s Credit for office re-opened. | † Including \$12 night allowance. ‡ Including \$10 night allowance. † Including \$12 night allowance from October 1 '07 to June 28 '08.

# APPENDIX D-Continued.

Name of Post Office.	Electoral District.	Revenue.	Salary (based on revenue of previous year).	Forward Allow- ance.	Rent Allow- ance.
		\$ cts.	\$ cts.	\$ cts.	\$ cts.
d Rock Hill	Parry Sound0		2 91		0.00
Rockingham Station	HalifaxN.S Shelburne & Queens.N.S	$125 07 \\ 50 05$	80 00 35 00		6 00
Rockland	PictouN.S	18 10	35 00		
Rockly	CumberlandN.S	32 50	35 00		
Rocklyn	Grey, E.R O	270 82	119 00	5 00	13 00
Rock Mill.s	Grey E.RO	82 00	35 00		
Rockport	WestmorelandN.B	70 00 30 75	35 00 35 00		
Rockside	Peel O Brockville O	137 03	60 00		6 00
Rockville		23 00	35 00		
Rockville	YarmouthN.S	75 75	35 00		
Rockville	Algoma, E.R	60 00	43 00		
Rockway Valley	LabelleQ	81 27	41 00		
Rockwell Settlement	CumberlandN.S RichmondN.S	162 60 10 00	††104 00 35 00	5 00	6 00
Rocky Bay	Victoria N.B	15 84	15 59		
Rocky Coulee	Macleod Alta	24 00	35 00	7 85	
Rocky Mountain	PictouN.S	32 50	+45 00		
Rocky Point	QueensP.E.I	12 25	35 00		
Rocky Point		185 50	75 00		
c Rocky Rapids		8 00 6 00	35 00		
Rocky Saugeen		39 00	35 00		
Rocky View	Calgary Alta	94 53	35 00		
Rocque Brune	Vaudreuil Q	10 00	35 00		
Roden	BrandonM	56 75	35 00		
Rodney	CumberlandN.S GrenvilleO	30 50 157 79	35 00 70 00		6 00
Roecliff.		15 50	35 00		
Roger's Hill Centre	PictouN.S	51 75	35 00		
Rohallion	Victoria & Haliburton. O	15 00	35 00		
Rokeby	Lambton, E.RO	22 00	35 00	3 00	12.00
Rokeby Station	Mackenzie Sask Charlotte N.B	300 88 129 15	133 00 71 00	3 00	13 00 6 00
Rolling Dam		151 25	79 00	24 00	6 00
Rolling River	Marquette M	25 00	35 00		
Rollo Bay, West	Kings P.E.I	27 55	35 00		
Rolle Bay, Centre	KingsP.E.I	29 25	35 00		
Rollo Bay, East	Kings P.E.I	26 00 13 29	35 00 10 93		
b Rollway		17 15	35 00		
Romford.		44 50	35 00		
Romily	Cimana C D	10 00	35 00		
Romney	Kent, W.R. O	95 00	49 00		
Rondeau	Kent, W.R	107 00	58 00 6 79		
Ronson Roome	Noriolk	$\frac{1}{35} \frac{19}{00}$	35 00		
c Roosville.		116 16	29 16		
Rosa.		24 00	35 00		
Rosaireville	Northumberland N. B	38 50	34 50		
Rosanna		35 00	35 00		
Rose	CumberlandN.S	44 75	35 00 35 00		
Rosebank.		23 00 44 00	35 00		
Roseberry	O DE I	17 00	35 00		

a Opened 21·10·08. b Opened 8·12·08. c Opened 1·6·08. d Closed 1·5·08. e Opened 15·3·09. † Including \$10 night allowance. †† Including \$12 night allowance. 24-09

# APPENDIX D-Continued.

Name of Post Office.	Electoral District.	Revenue.	Salary (based on revenue of previous year).	Forward Allow-ance.	Rent Allow- ance-
		\$ ets.	\$ ets.	\$ cts.	\$ cts.
dRoseberry	KootenayB.C	63 60	61 32		5 20
Rose Bridge	Gaspé Q	28 00	35 00		
Roseburn Creek.	Medicine HatAlta InvernessN.S	$152 02 \\ 15 00$	59 00 35 00		6 00
Rose Corner	PrescottO	85 50	44 00		
Rosedale	InvernessN.S	6 00	35 00		
Rosedale	Victoria & Haliburton. O	156 75	35 00		6 00
Rosedale Rosedale	New WestminsterB.C CarletonN.B	$ \begin{array}{cccccccccccccccccccccccccccccccccccc$	$73 00 \\ 35 00$		6 00
Rosedene	LincolnO	$\frac{12}{27} \frac{00}{00}$	35 00		
Rosehall	Prince Edward O	102 00	35 00		
Rosehaven	DundasO	40 96	35 00		
Rossduff Rosehill	MoosejawSask Portage la PrairieM	‡9 00 14 75	35 00		
Rose Hill	Prince P. E. L.	11 00	35 00		
Rose Island	Hastings, W.RO	20 00	35 00		
Roseisle	MacdonaldM	300 25	130 00	3 00	13 00
Roseland	Brandon	15 00 60 75	35 00 35 00		
Rosemere.	TerrebonneQ	96 00	46 00	3 00	
Rosemount	Qu'Appelle Sask	63 00	35 00		
Rosenburg	Missisquoi Q	63 50	35 00		
Rosenort. Rosenthal	Provencher M Renfrew, S.RO	$139 05 \\ 30 02$	55 00 35 00		
aRosenthal.	EdmontonAlta	00 02	5 83		
Rose Plain	AssiniboiaSask	20 29	35 00		
*Rose Point	Parry SoundO	40 00	18 00	2.00	
Rosetta. Rosetown	Lanark, N.RO BattlefordSask	$\begin{array}{ccc} 30 & 00 \\ 57 & 25 \end{array}$	35 00 35 00	3 00	
Rose Vale	Kings & AlbertN.B	35 00	35 00		
Rose Valley	QueensP.E.I	41 00	35 00		
Roseview	AssaSask	91 56	53 00		$\begin{array}{c} 3 & 00 \\ 6 & 00 \end{array}$
Roseville	Waterloo, S.RO PrinceP.E.I	$\begin{array}{c ccccccccccccccccccccccccccccccccccc$	$\frac{72\ 00}{35\ 00}$		
Roseway	Shelburne & Queens. N.S	95 00	35 00		
Rosewood	Provencher M	109 50	52 00	3 00	6 00
Roskeen	Dauphin	5 00	35 00 92 00	3 00	6 00
Roslin Roslin	CumberlandN.S	$\begin{array}{c c} 210 & 70 \\ 26 & 25 \end{array}$	35 00	1	
Ross	Renfrew, N.R	9 00	35 00		
Ross Corner	Prince P.E.I	23 00	+45 00		
Ross Creek. Rosseau Falls	VictoriaAlta	60 00 39 50	35 00 35 00		
Rossendale.	MuskokaO CumberlandN.S	16 00	35 00		
Rossendale	Portage la PrairieM	321 25	121 00		13 00
bRossenheim	Red Deer Alta	8 00			
Rossetti Ross Ferry	Assa Sask	25 00	36 50		
1000 Felly	North Cape Breton and Victoria N.S.	67 25	35 00	**12 00	
Rossfield	Pictou	13 00	35 00		
Rows Mills	LévisQ	35 00	35 00		
Ross Mount.	Prince EdwardO	$\begin{bmatrix} 179 & 55 \\ 126 & 55 \end{bmatrix}$	75 00 46 00		6 00
Rossville	Northumberland, W.R.O YorkN.B	17 50	35 00		
Rossway	DigbyN.S	96 65	43 00		
Rostock	DigbyN.E Perth, N.RO	193 00	84 00		
Roth	StratheonaAlta	24 72	†† <b>3</b> 5 48		1.15 0.00

# APPENDIX D-Continued.

Name of Post Office.	Electoral District.	Revenue.	Salary (based on revenue of previous year).	Forward Allow- ance.	Rent Allow- ance.
		\$ cts.	\$ cts.	\$ cts.	\$ cts.
Rothbury	SaltcoatsSask	45 00	35 00	) [	1
Rouge Hill	Ontario, S.RO	31 50	35 00		
Rouge Valley	Argenteuil Q	64 15	35 00		
Rough Waters	GloucesterN.B	38 00	35 00		
Round Bay. Round Hill	Shelburne & Queens. N.S. Kings & AlbertN.B	57 64 162 90	35 00 89 00	32 00	6 00
Round Hill	StrathconaAlta	133 40	70 00	02 00	6 00
Round Island	South Cape Breton N.S.	8 01	35 00		
Round Lake	Peterborough, E.RO	22 06	35 00		
Round Up	NorfolkO MacleodAlta	$\begin{array}{ccc} 76 & 00 \\ 23 & 00 \end{array}$	35 00 35 00		
Round Valley		182 90	35 00		
Roundwood	Algonia, W.R	21 75	35 00		
Rousillon	ArgenteuilQ	52 00 70 00	35 00		
Rousseau's Mills	PrescottO	82 09	$\frac{35}{44} \frac{00}{00}$	11 50	
Routledge		196 90	87 00		6 00
b Rows Corner.		35 00	16 26		
Rowan Mills		95 75	41 00 94 50	16 00	9 50
Rowanton		140 75 93 80	45 00	10 00	
Rowena		30 10	35 00		
Rowland	Hastings, E.R	53 40	††45 00		
Rowley's	St. John N. B	3 00 13 95	35 00 35 00		
Roxburgh	Annapolis N.S.	10 00	35 00		
Roxbury	Prince P. E. I.	34 00	35 00		
Roxham	St. John's & Iberville. Q	20 00	35 00		
Roxton East	SheffordQ	75 50 12 74	38 00 35 00		
Roxville	Comox AtlinB.C	68 40	35 00		
Roy		21 00	35 00		
a Roydale		30 00	aa36 53		
c Royden		$\begin{array}{c c} 26 & 00 \\ 34 & 87 \end{array}$	17 50 32 08		
Royal		26 00	35 00		
Royal Centre	PictouN.S	23 00	35 00		
* Royal Muskoka	Muskoka	472 30	163 00		19 00
Royal Oak		10 00 139 25	35 00 1 39 00		
Royal Road.	York N.B	9 00	35 00		
Royal Road, West	York N.B	7 00	35 00		
Royalton.	Carleton N. B	63 00	35 00		
Royholm	ReginaSask	134 51 47 20	35 00 ++45 00	10 00	
e Rozille	Prince Albert Sask	19 00	16 84		
Ruby	Renfrew, N.R	53 50	35 00		
Ruby Creek	New Westminster B.C	90 00	58 00	8 00	6 00
Rudy Rugby	Simcoe E R	136 77 201 00	‡111 25 88 00	26 75	6 00
Ruisseau des Olives	Gaspé	24 15	35 00		
Ruisseau à l'Eau Chaude	DorchesterQ	42 25	35 00		
Ruisseau à Sein	RimouskiQ	64 50			
Ruisseau Castor		9 00	35 00 90 00		6 00
		9 00	26 25		
f Ruisseau Plat	Maskinongé Q	3 (//)			

a Opened 16-3-08. b Opened 14-10-08. c Opened 1-10-08. d Opened 1-5-08. c Opened 1-10-08. f Opened 1-7-08. Summer office. †† Including \$10 night allowance. † Including \$3 night allowance. 24—p9½

9-10 EDWARD VII., A. 1910

# APPENDIX D-Continued.

Name of Post Office.	Electoral District.	Revenue.	Salary (based on revenue of previous year).	Forward Allow- ance.	Rent Allow- ance.
		\$ cts.	\$ cts.	\$ ets.	\$ cts.
Rusagornis Station Rush Lake. Rush Point. Ruskin Ruskview Russeldale	Calgary. Alta Mackenzie. Sask Bonaventure Q Wright QQ Sunbury & Queens. N. B Sunbury & Queens. N. B Sunbury & Queens. N. B Sunbury & Queens. N. B Sunbury & Queens. N. B Sunbury & Queens. N. B Chateauguay. Q Regina. Sask Queens. P. E. I Queens. P. E. I Queens. P. E. I Queens. P. E. I Queens. P. E. I Queens. P. E. I Queens. P. E. I Souris. M Portage la Prairie. M Yale & Cariboo B. C Pontiac. Q Kootenay B. C Wright. Q Wentworth. Q Wentworth. Q Alta Northumberland, E. R. Q Strathcona. Alta Northumberland, E. R. Q	34 50 33 10 33 00 204 76 51 10 119 80 14 00 73 90 159 97 9 00 104 80 102 00 86 85 24 50 15 00 86 25 31 45 234 50 12 35 111 50 20 00 285 88 88 88	27 79 17 50 94 00 35 00 46 00 35 00 35 00 35 00 2 91 60 00 2 91 60 00 35 00 51 00 14 58 42 00 51 00 35 00 44 00 35 00 44 00 35 00 35 00 35 00 35 00 35 00 35 00 35 00 35 00 35 00 35 00 35 00 35 00 35 00 35 00 35 00 35 00 35 00 35 00 35 00 35 00 35 00 35 00 35 00 35 00 35 00 35 00 35 00 35 00 35 00 35 00 35 00 35 00 35 00 35 00 35 00 35 00 35 00 35 00 35 00 35 00 35 00 35 00 35 00 35 00 35 00 35 00 35 00 35 00 35 00 35 00 35 00 35 00 35 00 35 00 35 00 35 00 35 00 35 00 35 00 35 00 35 00 35 00 35 00 35 00 35 00 35 00 35 00 35 00 35 00 35 00 35 00 35 00 35 00 35 00 35 00 35 00 35 00 35 00 35 00 35 00 35 00 35 00 35 00 35 00 35 00 35 00 35 00 35 00 35 00 35 00 35 00 35 00 35 00 35 00 35 00 35 00 35 00 35 00 35 00 35 00 35 00 35 00 35 00 35 00 35 00 35 00 35 00 35 00 35 00 35 00 35 00 35 00 35 00 35 00 35 00 35 00 35 00 35 00 35 00 35 00 35 00 35 00 35 00 35 00 35 00 35 00 35 00 35 00 35 00 35 00 35 00 35 00 35 00 35 00 35 00 35 00 35 00 35 00 35 00 35 00 35 00 35 00 35 00 35 00 35 00 35 00 35 00 35 00 35 00 35 00 35 00 35 00 35 00 35 00 35 00 35 00 35 00 35 00 35 00 35 00 35 00 35 00 35 00 35 00 35 00 35 00 35 00 35 00 35 00 35 00 35 00 35 00 35 00 35 00 35 00 35 00 35 00 35 00 35 00 35 00 35 00 35 00 35 00 35 00 35 00 35 00 35 00 35 00 35 00 35 00 35 00 35 00 35 00 35 00 35 00 35 00 35 00 35 00 35 00 35 00 35 00 35 00 35 00 35 00 35 00 35 00 35 00 35 00 35 00 35 00 35 00 35 00 35 00 35 00 35 00 35 00 35 00 35 00 35 00 35 00 35 00 35 00 35 00 35 00 35 00 35 00 35 00 35 00 35 00 35 00 35 00 35 00 35 00 35 00 35 00 35 00 35 00 35 00 35 00 35 00 35 00 35 00 35 00 35 00 35 00 35 00 35 00 35 00 35 00 35 00 35 00 35 00 35 00 35 00 35 00 35 00 35 00 35 00 35 00 35 00 35 00 35 00 35 00 35 00 35 00 35 00 35 00 35 00 35 00 35 00 35 00 35 00 35 00 35 00 35 00 35 00 35 00 35 00 35 00 35 00 35 00 35 00 35 00 35 00 35 00 35 00 35 00 35 00 35 00 35 00 35 00 35 00 35 00 35 00 35 00 35 00 35 00 35 00 35 00 35 00 35 00 35 00 35 00 35 00 35 00 35 00 35 00 35 00 35 00 35 00 35 00 35 00 35 00 35 00 35 00 35 00 35 00 35 00 35 00 35 00 35	10 00	6 00 6 00 6 00 6 00 6 00 13 00 6 00
Ste Agathe, East.  Ste Agnès de Charlevoix.  Ste Agnès de Dundee.  St. Agricole.  St. Albert.  St. Albert.  St. Alexis.  St. Alexis de Montcalm.  b St. Alexis de Montcalm.  b St. Alexis de Montcalm.  c St. Alphonse.  St. Alphonse de Caplan.  St. Alphonse de Granby.  St. Ambroise.  St. Ambroise.  St. Ambroise.  St. Ambroise.  St. Ambroise.  St. Amour.	Dorchester Q L'Islet Q Dauphin M Provencher M Argenteuil Q Richmond & Wolfe Q Lotbinière Q Waterloo, S.R. O Provencher. M Lotbinière Q Charlevoix Q Huntingdon Q Montcalm Q Montcalm Q Bonaventure Q Bonaventure Q Bonaventure Q Victoria N B Joliette Q Bonaventure Q Shefford Q Victoria N B Joliette Q Bonaventure Q Shefford Q Victoria N B Macdonald M Dauphin M Labelle Q Prescott O Bonaventure Q Prescott O Bonaventure Q	8 37 12 00 58 75 47 25 162 65 202 70 212 80 152 00 335 40 122 02 52 45 19 00 152 12 122 25 69 50 25 20 224 50 159 74 136 00 73 35 18 00 58 55 186 21 60 75 40 15 84 35	144 00 50 00 35 00 160 00 145 00 51 00 51 00 52 00 53 00 53 00 53 00 53 00 53 00 53 00 54 00 55 00 56 00 57 00 57 00 58 00 58 00 58 00 58 00 58 00 58 00 58 00 58 00 58 00 58 00 58 00 58 00 58 00 58 00 58 00 58 00 58 00 58 00 58 00 58 00 58 00 58 00 58 00 58 00 58 00 58 00 58 00 58 00 58 00 58 00 58 00 58 00 58 00 58 00 58 00 58 00 58 00 58 00 58 00 58 00 58 00 58 00 58 00 58 00 58 00 58 00 58 00 58 00 58 00 58 00 58 00 58 00 58 00 58 00 58 00 58 00 58 00 58 00 58 00 58 00 58 00 58 00 58 00 58 00 58 00 58 00 58 00 58 00 58 00 58 00 58 00 58 00 58 00 58 00 58 00 58 00 58 00 58 00 58 00 58 00 58 00 58 00 58 00 58 00 58 00 58 00 58 00 58 00 58 00 58 00 58 00 58 00 58 00 58 00 58 00 58 00 58 00 58 00 58 00 58 00 58 00 58 00 58 00 58 00 58 00 58 00 58 00 58 00 58 00 58 00 58 00 58 00 58 00 58 00 58 00 58 00 58 00 58 00 58 00 58 00 58 00 58 00 58 00 58 00 58 00 58 00 58 00 58 00 58 00 58 00 58 00 58 00 58 00 58 00 58 00 58 00 58 00 58 00 58 00 58 00 58 00 58 00 58 00 58 00 58 00 58 00 58 00 58 00 58 00 58 00 58 00 58 00 58 00 58 00 58 00 58 00 58 00 58 00 58 00 58 00 58 00 58 00 58 00 58 00 58 00 58 00 58 00 58 00 58 00 58 00 58 00 58 00 58 00 58 00 58 00 58 00 58 00 58 00 58 00 58 00 58 00 58 00 58 00 58 00 58 00 58 00 58 00 58 00 58 00 58 00 58 00 58 00 58 00 58 00 58 00 58 00 58 00 58 00 58 00 58 00 58 00 58 00 58 00 58 00 58 00 58 00 58 00 58 00 58 00 58 00 58 00 58 00 58 00 58 00 58 00 58 00 58 00 58 00 58 00 58 00 58 00 58 00 58 00 58 00 58 00 58 00 58 00 58 00 58 00 58 00 58 00 58 00 58 00 58 00 58 00 58 00 58 00 58 00 58 00 58 00 58 00 58 00 58 00 58 00 58 00 58 00 58 00 58 00 58 00 58 00 58 00 58 00 58 00 58 00 58 00 58 00 58 00 58 00 58 00 58 00 58 00 58 00 58 00 58 00 58 00 58 00 58 00 58 00 58 00 58 00 58 00 58 00 50 00	8 00 19 75 2 50 3 00	6 00 6 00 6 00 6 00 3 00 3 00 6 00 6 00

g Opened 15-6-08. c Opened 1-10-08. h Opened 1-11-08. i Opened 1-3-09. j Late Shilson. a Opened 1-12-08. b Opened 1-8-08. + Including \$10 night allowance. + Including \$15 night allowance. + Including \$15 night allowance. + Including \$15 night allowance.

# APPENDIX D-Continued.

Name of Post Office.   Electoral District.   Revenue.   Salary (Land of Port Office)   Electoral District.   Revenue.   Forward Allow previous (and the provious provious provious provious provious provious provious provious provious provious provious provided in the provious provious provided in the provious provious provided in the provious provided in the provided in the provided in the provided in the provided in the provided in the provided in the provided in the provided in the provided in the provided in the provided in the provided in the provided in the provided in the provided in the provided in the provided in the provided in the provided in the provided in the provided in the provided in the provided in the provided in the provided in the provided in the provided in the provided in the provided in the provided in the provided in the provided in the provided in the provided in the provided in the provided in the provided in the provided in the provided in the provided in the provided in the provided in the provided in the provided in the provided in the provided in the provided in the provided in the provided in the provided in the provided in the provided in the provided in the provided in the provided in the provided in the provided in the provided in the provided in the provided in the provided in the provided in the provided in the provided in the provided in the provided in the provided in the provided in the provided in the provided in the provided in the provided in the provided in the provided in the provided in the provided in the provided in the provided in the provided in the provided in the provided in the provided in the provided in the provided in the provided in the provided in the provided in the provided in the provided in the provided in the provided in the provided in the provided in the provided in the provided in the provided in the provided in the provided in the provided in the provided in the provided in the provided in the provided in the provided in the provided in the prov						
St. André de Shédiac   Westmoreland   N.B.   21 00   35 00   St. André Station   Kamouraska   Q   100 00   46 00   St. Andrews   Seklirk   M   81 79   37 00   St. Andrews   Seklirk   M   81 79   37 00   St. Andrews   Seklirk   M   81 79   37 00   St. Andrews   Seklirk   M   81 79   37 00   St. Andrews   Channel   South Cape Breton   N.S.   26 00   22 25   St. Andrews   Channel   South Cape Breton   N.S.   26 00   22 25   St. Andrews   Channel   South Cape Breton   N.S.   27 39   134 00   9 50   St. Anicet   N.S.   111 10   55 00   6 00   6 00   St. Anicet   N.S.   111 10   55 00   6 00   6 00   St. Anne de la Pocatière, Station   Kamouraska   Q   188 00   73 00   6 00   6 00   Ste. Anne de Kort.   Kent.   N.B.   111 00   55 00   6 00   Ste. Anne de Kort.   Kent.   N.B.   111 00   55 00   6 00   Ste. Anne de Kort.   Kent.   N.B.   N.S.	Name of Post Office.	Electoral District.	Revenue.	(based on revenue of previous	Allow-	Allow-
St. Andrews			\$ cts.	\$ cts.	S cts.	\$ cts.
St. Andrews	St. André de Shédiac	WestmorelandN.B Kamouraska				
St. Andrews         Kings         P. E. I         11         85         35         00           St. Andrews West         Stormont         0         259         00         125         00         13         00           St. Andrews, West         Stormont         0         237         30         134         00         9         50           St. Anne de la Pocatiére, Station         Kamouraska         Q         188         00         73         00         6         60           Ste. Anne de Sorel         Richelien         N. B         111         00         55         00         6         60           Ste. Anne de Sorel         Richelien         Q         62         35         00         6         60           St. Anselne         Westmoreland         N. B         196         19         94         66         80         6         60           St. Antoine         Assa         Assa         48         42         25         35         50         50         50         50         50         50         6         60         60         60         60         60         60         60         60         60         60         60						
St. Andrews, West	St. Andrews	Kings P.E.1	11 85	35 00	1	
St. Anne de la Pocatière, Station   Kamouraska   Q   188 00   73 00   6 6 00	c St. Andrews Channel	South Cape Breton. N.S				12.00
Ste. Anne de Kent.   Kamouraska   Q   188 00   73 00   6 00	St. Anicet.	Huntingdon				9 50
Ste. Anne de Sore    Richelien.   Q    60 26   35 00	Ste. Anne de la Pocatière, Station	KamouraskaQ	188 00	73 00		6 00
Ste. Ann's   Cape North Breton& Victoria   N S   196   19   94   60   8   60   6   60						
Ste. Anns		Cane North Breton& Vic.	60 26	30 00		
St. Anselme		toria N. S			8 00	6 00
St. Antoine         Assa         Sask         49 00         35 00           St. Antoiny         Prince         P.E.I         47 75         35 00           St. Antoine de Charlevoix         Charlevoix         Q         47 99         35 00           St. Antoine         Temisconata         Q         17 99         35 00           St. Andoline         Missisquoi         Q         41 70         35 00           St. Angustine         Morthumberland         N.B         11 00         35 00           St. Augustine         Huron, W.R.         C         107 45         35 00           St. Augustine         Huron, W.R.         C         107 45         35 00           St. Barbe         Huringdon         Q         45 75         35 00           St. Barbe         Huntingdon         Q         45 75         35 00           St. Barbe         Huntingdon         Q         45 75         35 00           St. Barbe         Huntingdon         Q         45 75         35 00           St. Barleledini, Station         Berthier         Q         66 25         35 00         60           St. Barleledini, Station         Berthier         Vercheres         Q         15 15 00 <th< td=""><td>Ste. Anns'</td><td>Queens P. E. I</td><td></td><td></td><td></td><td></td></th<>	Ste. Anns'	Queens P. E. I				
St. Antonoy         Prince         P.E.I         43 759         35 00           St. Antonin         Charlevoix         Q         140 10         49 00           St. Antonin         Témiscouata         Q         110 10         49 00           St. Armand, Centre         Missisquoi         Q         41 70         35 00           St. Armand, Centre         Missisquoi         Q         41 70         35 00           Ste. Augustine         Northumberland         NB         11 00         35 00           Ste. Augustine         Huron, W.R.         Cloudinia         Cloudinia         Saguenay         So           St. Barbe         Huntingdon         Q         45 75         35 00         St.           St. Barbe         Huntingdon         Q         45 75         35 00         St.           St. Barbe         Huntingdon         Q         45 75         35 00         St.           St. Barladeleni, Station         Berthier         Q         150 10         83 00         6 00           St. Basile le Grand         Chambly & Verchères         Q         145 15         81 00         6 00           St. Basile, Station         Portneuf         Q         222 74         115 00         6 00<						
St. Antonin         Témiscouata         Q         100         10         49         00           Ste. Apolline de Patton         Montmagny         Q         57         90         35         00           St. Armand, Centre.         Missisquoi         Q         41         70         35         00           Ste. Augustine         Northumberland         NB         11         00         35         00           St. Augustine         Huron, W.R.         Cloud, 10         45         75         35         00           St. Barbele         Humbingdon         Q         45         75         35         00         60           St. Barbélemi, Station         Berthier         Q         150         10         83         00         60         60           St. Basile le Grand         Chambly & Verchères         Q         145         15         81         00         60         00           St. Basile le Grand         Chambly & Verchères         Q         145         15         81         00         60         00           St. Basile le Grand         Chambly & Verchères         Q         145         15         81         00         60         00	St. Anthony	PrinceP.E.I	43 75	35 00		
Ste. Apolline de Patton						
St. Armand, Centre.   Missisquoi   Q   41 70   35 00   Ste. Augustine   Northumberland   N.B   11 00   35 00   Ste. Augustine   Huron, W.R.   C   107 45   35 00   St. Augustin, Saguenay   Chicoutimi & Saguenay   8 17   35 00   St. Barbe.   Huntingdon   Q   45 75   35 00   St. Barbe.   St. Hyacinthe   Q   150 10   83 00   6 00   St. Barthélemi, Station   Berther   Q   66 25   35 00   St. Barthélemi, Station   Berther   Q   66 25   35 00   St. Bashele, Station   Portneuf   Q   222 74   115 00   62 00   13 00   St. Bashele, Station   Portneuf   Q   222 74   115 00   62 00   13 00   St. Bashele, Station   Portneuf   Q   222 74   115 00   62 00   13 00   St. Bashele, Station   Portneuf   Q   227 74   115 00   62 00   13 00   St. Bashele, Station   Portneuf   Q   296 35   461 00   62 00   13 00   St. Benedict   Humboldt   Sask   52 60   35 00   St. Bennard   Bonaventure   Q   31 00   35 00   St. Bernard, Sud   St. Johns & Iberville   Q   26 00   35 00   St. Bernard, Sud   St. Johns & Iberville   Q   26 00   35 00   St. Bernard   Digby   N.S   34 00   35 00   St. Bishelmine   Rimouski.   Q   101 32   36 00   St. Brieux   Humboldt   Sask   60 0   30 0   30 0   St. Brieux   Humboldt   Sask   60 0   30 0   30 0   St. Brieux   Humboldt   Sask   60 0   30 0 0   30 0   St. Brieux   Humboldt   Sask   60 0   30 0 0   St. Brieux   Humboldt   Sask   60 0   30 0 0   St. Brimo de Kamouraska   Kamouraska   Q   183 07   99 50   \$\frac{1}{3}\$\$ 13 00   St. Bruno de Kamouraska   Kamouraska   Q   183 07   99 50   \$\frac{1}{3}\$\$ 10 0   St. Bruno de Kamouraska   St. Johns & Iberville   Q   26 00   35 00   St. Bruno de Kamouraska   Q   183 07   99 50   \$\frac{1}{3}\$\$ 13 00   St. Bruno de Kamouraska   G   185 00   St. Bruno de Kamouraska   G   185 00   St. Bruno de Kamouraska   G   185 00   St. Bruno de Kamouraska   G   185 00   St. Bruno de Kamouraska   G   185 00   St. Bruno de Kamouraska   G   185 00   St. Bruno de Kamouraska   G   185 00   St. Bruno de Kamouraska   St. Humboldt   Sask   60 0   30 0   St. Bruno de Kamouraska   St. Hum						
Ste. Augustine	St. Armand, Centre	MissisquoiQ	41 70	35 00		
St. Angustin, Saguenay.         Chicoutinii & Saguenay Q         8 17         35 00         St. Bernarbe.         Huntingdon         Q         45 75         35 00         St. Barnabé, Rivière Yamaska         St. Hyacinthe         Q         150 10         83 00         600         600           St. Barle, Station         Berthier         Q         66 25         35 00         600         600         600         600         600         600         600         600         600         600         600         600         600         600         600         600         600         600         600         600         600         600         600         600         600         600         600         600         600         600         600         600         600         600         600         600         600         600         600         600         600         600         600         600         600         600         600         600         600         600         600         600         600         600         600         600         600         600         600         600         600         600         600         600         600         600         600         600         600		NorthumberlandN.B				
Ste, Barbe         Huntingdon         Q         45 75         35 00         6 00           St. Barnabé, Rivière Yamaska         St. Hyacinthe         Q         160 10         83 00         6 00           St. Barthélemi, Station         Berthier         Q         66 25         35 00         6 00           St. Basile le Grand         Chambly & Verchères. Q         145 15         8 100         6 6 00           St. Basile, Station         Portneuf         Q         222 74         115 00         62 00         13 00           St. Basile, Station         Portneuf         Q         22 74         115 00         62 00         13 00           St. Bendedict         Humboldt         Sask         52 60         35 00         50         50           St. Benoit de Matapédia         Bonaventure         Q         31 00         35 00         50         50         50         50         50         50         51         50 00         50         50         50         50         50         50         50         50         50         50         50         50         50         50         50         50         50         50         50         50         50         50         50         50 <td>St. Augustin. Saguenay</td> <td>Chicontimi &amp; Saguenay O</td> <td></td> <td></td> <td></td> <td></td>	St. Augustin. Saguenay	Chicontimi & Saguenay O				
St. Barthélemi, Station         Berthier.         Q         66 25         35 00         6 00           St. Basile le Grand         Chambly & Verchères. Q         145 15         81 00         6 60         80           St. Basile, Station         Portneuf         Q         222 74         115 00         6 00         13 00           St. Bendict         Humboldt         Sask         5 60         35 00         St. Bendict         Multiple         Macdonald         <	Ste. Barbe	Huntingdon Q	45 75	35 00		
St. Basile le Grand         Chambly & Verchéres. Q         145 15         81 00         6 00           St. Basile, Station         Portneuf         Q         222 74         115 00         62 00         13 00           St. Beátrix         Joliette         Q         96 35         †61 00         50         13 00           St. Bendict         Humboldt         Sask         52 60         35 00         50         50           St. Bendict         Humboldt         Sask         52 60         35 00         50         50           St. Bendict         Humboldt         Sask         52 60         35 00         50         50         50           St. Benard         Digby         N.S. 34 00         35 00         50         50         50         50         60         50         60         60         60         60         60         60         60         60         60         60         60         60         60         60         60         60         60         60         60         60         60         60         60         60         60         60         60         60         60         60         60         60         60         60         60		St. HyacintheQ				6 00
St. Basile, Station         Portneuf         Q         222 74         115 00         62 00         13 00           Ste. Béatrix         Joliette         Q         96 35         †61 00         5           St. Benedict         Humboldt         Sask         52 60         35 00         5           St. Beniard         Dorchester         Q         97 41         42 00         6           St. Beniard         Bonaventure         Q         31 00         35 00         5           St. Bernard, Sud         St. Johns & Iberville         Q         26 00         35 00         5           St. Bernard         Digby         NS         34 00         35 00         6         6           St. Blaise         St. Johns & Iberville         Q         126 20         63 00         60         6           St. Blaise         St. Johns & Iberville         Q         36 00         30 00         60         60           St. Blaise         St. Johns & Iberville         Q         37 81         35 00         30 00         30 00         30 00         30 00         30 00         30 00         30 00         30 00         30 00         30 00         30 00         30 00         30 00         30 00 <t< td=""><td></td><td>Chambly &amp; Verchères. Q</td><td></td><td></td><td></td><td></td></t<>		Chambly & Verchères. Q				
St. Benedict         Humboldt         Sask         52 60         35 00           St. Benjanin         Dorchester         Q         97 41         42 00           St. Benoit de Matapédia         Benaventure         Q         31 00         35 00           St. Bernard         Digby         XS         34 00         35 00           St. Bernard         Digby         NS         34 00         35 00           St. Blase         St. Johns & Iberville         Q         101 32         36 00         60 0           St. Brieux         Humboldt         Sask         66 00         39 00         3 00           St. Brieux         Humboldt         Sask         66 00         39 00         3 00           St. Brigitte, Station         St. Johns & Iberville         Q         101 32         36 00         0           St. Bruno de Kamouraska         Kamouraska         Q         183 07         99 50         \$\$\frac{113 00}\$           St. Bruno, Station         Chambly & Verchères         Q         50 70         35 00         \$\$           St. Calixte de Kilkenny         Montcalm         Q         158 38         68 00         5 00         \$\$           St. Calixte de Bellechasse         Bellechasse         <	St. Basile, Station	PortneufQ			62 00	13 00
St. Benjamin.         Dorchester         Q         97 41         42 00           St. Benoit de Matapédia.         Bonaventure         Q         31 00         35 00           St. Bernard.         St. Johns & Iberville.         Q         60 0         35 00           St. Bernard.         Digby.         N.S.         34 00         35 00           St. Briseles.         St. Johns & Iberville.         Q         103 22         60 00         60 00           St. Blaise.         St. Johns & Iberville.         Q         101 32         36 00         60 00           St. Brieux.         Humboldt.         Sask.         66 00         39 00         3 00           St. Brigitte, Station.         St. Johns & Iberville.         Q         37 81         35 00           St. Bruno de Kamouraska.         Kamouraska.         Q         183 07         99 50         ‡13 00           St. Bruno, Station.         Chanbly & Verchères.         Q         35 00         \$50         \$50         \$50         \$50         \$50         \$50         \$50         \$50         \$50         \$50         \$50         \$50         \$50         \$50         \$50         \$50         \$50         \$50         \$50         \$50         \$50         \$50 <td></td> <td></td> <td></td> <td></td> <td></td> <td></td>						
St. Benoit de Matapédia.         Bonaventure         Q         31 00         35 00           St. Bernard, Sud.         St. Johns & Iberville. Q         26 00         35 00         St. Bernard.           St. Bernard.         Digby.         N.S.         34 00         35 00         St. Brist.           St. Blaise.         St. Johns & Iberville. Q         126 20         63 60         600         600           St. Brisex.         Humboldt.         Sask. 66 00         39 00         3 00         St. Brist.         St. Johns & Iberville. Q         37 81         35 00         3 00         St. Brist.         St. Johns & Iberville. Q         37 81         35 00         3 00         St. Brist.         St. Johns & Iberville. Q         37 81         35 00         3 00         St. Brist.         St. Good         St. St. St. St. St. St. St. St. St. St.						
St. Bernard.         Digby.         N.S.         34 00         35 00           St. Blaise.         St. Johns & Iberville.         Q 126 20         63 60         6 00           Ste. Blaise.         St. Johns & Iberville.         Q 101 32         36 00         6 00           Ste. Brieux.         Humboldt.         Sask.         66 00         39 00         3 00           St. Brienx.         Humboldt.         Sask.         66 00         39 00         3 00           St. Brienx.         Kamouraska.         Q 183 07         99 50         \$\$\frac{1}{2}\$ 13 00           St. Bruno.         Nipissing.         O 33 20         35 00         \$\$\frac{1}{2}\$ 13 00           St. Bruno, Station.         Chambly & Verchères Q 50 70         35 00         \$\$\frac{1}{2}\$ 20           St. Calixte de Kilkenny.         Montcalm.         Q 158 38         68 00         5 00         6 00           St. Calixte de Bellechasse.         Bellechasse.         Q 147 06         42 00         \$\$\frac{1}{2}\$ 00         \$\$\frac{1}{2}\$ 00         \$\$\frac{1}{2}\$ 00         \$\$\frac{1}{2}\$ 00         \$\$\frac{1}{2}\$ 00         \$\$\frac{1}{2}\$ 00         \$\$\frac{1}{2}\$ 00         \$\$\frac{1}{2}\$ 00         \$\$\frac{1}{2}\$ 00         \$\$\frac{1}{2}\$ 00         \$\$\frac{1}{2}\$ 00         \$\$\frac{1}{2}\$ 00         \$\$\frac{1}{2}\$ 00 <td>St. Benoit de Matapédia</td> <td></td> <td></td> <td></td> <td></td> <td></td>	St. Benoit de Matapédia					
St. Blaise         St. Johns & Iberville         Q         126         20         63         60         60           Ste. Blandine         Rimouski         Q         101         32         36         00         300           St. Brieux         Humboldt         Sask         66         00         39         00         3         00           Ste. Brigitte, Station         St. Johns & Iberville         Q         37         81         35         00           St. Bruno de Kamouraska         Kamouraska         Q         183         07         99         50         \$\$\pm\$13         00           St. Bruno         Nipissing         O         33         20         35         00         \$\$\pm\$13         00           St. Bruno         Chanibly & Verchères         Q         50         0         \$\$\pm\$13         00           St. Calixte de Kilkenny         Montcalm         Q         158         86         60         500         \$\$\pm\$13         00           St. Calixte de Kilkenny         Montcalm         Q         158         86         60         500         \$\$\pm\$2           St. Calixte de Bellechasse         Bellechasse         Q         147         06	St. Bernard					
St. Brieux.         Humboldt.         Sask of 60 00         39 00         3 00           Ste. Brigitte, Station         St. Johns & Iberville.         Q         37 81         35 00         35 00           St. Bruno de Kamouraska.         Kamouraska.         Q         183 07         99 50         ‡13 00           St. Bruno.         Nipissing.         O         33 20         35 00         35 00           St. Bruno, Station         Chambly & Vercheres.         Q         50 70         35 00         500           St. Calixte de Kilkenny.         Montcalm.         Q         158 38         68 60         5 00         6 00           St. Catheride de Bellechasse.         Bellechasse.         Q         147 06         42 00         42 00           St. Catherines         Charlevoix         Q         18 72         ††55 00         5 00         5 00           St. Catherine's Rivel.         Shelburne & Queens. N.S.         27 00         35 00         5 00         5 00           Ste. Catherine's Rivel.         Shelburne & Queens. N.S.         27 00         35 00         6 00         6 00           Ste. Catherine, Station.         Portneuf.         Q         142 00         82 00         3 00         6 00           Ste. Céci		St. Johns & Iberville O	126 20	63 00		
Ste. Brigitte, Station         St. Johns & Iberville         Q         37 81         35 00            St. Bruno de Kamouraska         Kamouraska         Q         183 07         99 50         \$\pm\$13 00           St. Bruno         Nipissing         O         33 20         35 00            St. Bruno, Station         Chambly & Verchères         Q         50 70         35 00            St. Calixte de Kilkenny         Montcalm         Q         158 38         68 60         5 00         6 00           St. Casisen des Caps         Charlevoix         Q         147 06         42 00          6 00           St. Casien des Caps         Charlevoix         Q         18 72         ++55 00             St. Catherines         Queens         P.E.I         12 50         35 00             St. Catherines' Riven         Shelburne & Queens         P.E.I         12 50         35 00             Ste. Catherines' Station         Portneuf         Q         142 00         82 00         3 00         6 00           Ste. Cécile de Levrard         Nicolet         Q         88 00         43 00		Rimouski Q			2 00	
St. Bruno         Kamouraska         Q         183 07         99 50         ‡13 00           St. Bruno         Nipissing         O         33 20         35 00         \$35 00           St. Bruno, Station         Chambly & Verchères Q         50 70         35 00         \$50 0           St. Calixte de Kilkenny         Montcalm         Q         158 38         68 00         5 00         6 00           St. Calixte de Kilkenny         Montcalm         Q         158 38         68 00         5 00         6 00           St. Cassien des Caps         Charlevoix         Q         147 06         42 00         \$50 0         \$50 0         \$50 0         \$50 0         \$50 0         \$50 0         \$50 0         \$50 0         \$50 0         \$50 0         \$50 0         \$50 0         \$50 0         \$50 0         \$50 0         \$50 0         \$50 0         \$50 0         \$50 0         \$50 0         \$50 0         \$50 0         \$50 0         \$50 0         \$50 0         \$50 0         \$50 0         \$50 0         \$50 0         \$50 0         \$50 0         \$50 0         \$50 0         \$50 0         \$50 0         \$50 0         \$50 0         \$50 0         \$50 0         \$50 0         \$50 0         \$50 0         \$50 0         \$50 0 <t< td=""><td>Ste. Brigitte, Station</td><td>St. Johns &amp; IbervilleQ</td><td></td><td></td><td>3 00</td><td></td></t<>	Ste. Brigitte, Station	St. Johns & IbervilleQ			3 00	
St. Bruno, Station         Chambly & Verchères Q         50 70         35 00            St. Calixte de Kilkenny         Montcalm         Q         158 38         68 60         5 00         6 00           Ste. Canille de Bellechasse         Bellechasse         Q         147 06         42 00            St. Cassien des Caps         Charlevoix         Q         18 72         ++55 00            St. Catherines         Queens         P.E.I         12 50         35 00            Ste. Catherine's Rivet         Shelburne & Queens         P.E.I         12 50         35 00            Ste. Catherine's Rivet         Shelburne & Queens         P.E.I         12 50         35 00            Ste. Catherine's Rivet         Shelburne & Queens         P.E.I         12 50         35 00            Ste. Catherine's Rivet         Shelburne & Queens         P.E.I         12 50         35 00            Ste. Catherine's Rivet         Shelburne & Queens         P.E.I         15 00         35 00            Ste. Cécile de Levrard         Nicolet         Q         88 00         43 00	St. Bruno de Kamouraska	Kamouraska Q				#13 00
St. Calikte de Kilkenny       Montcalm       Q       138       88       08       00       0       0       0       0       0       0       0       0       0       0       0       0       0       0       0       0       0       0       0       0       0       0       0       0       0       0       0       0       0       0       0       0       0       0       0       0       0       0       0       0       0       0       0       0       0       0       0       0       0       0       0       0       0       0       0       0       0       0       0       0       0       0       0       0       0       0       0       0       0       0       0       0       0       0       0       0       0       0       0       0       0       0       0       0       0       0       0       0       0       0       0        0       0       0       0       0       0       0       0       0       0       0       0       0       0       0        0       0       0       0	St. Bruno Station	Chambly & Verghères O				
Ste. Camille de Bellechasse.         Bellechasse.         Q 147 06         42 00           St. Cassien des Caps.         Charlevoix         Q 18 72         +†55 00           St. Catherines.         Queens.         P.E.1 12 50         35 00           Ste. Catherine's Rive.         Shelburne & Queens.         N.S 27 00         35 00           Ste. Catherine, Station.         Portneuf         Q 142 00         82 00         3 00           Ste. Cécile de Levrard.         Nicolet.         Q 88 00         43 00         30           Ste. Cécile de Masham.         Wright.         Q 261 95         101 50         13 00           Ste. Cécile de Wilton         Shefford         Q 113 45         54 00         6 00           Ste. Cécile de Wilton         Compton         Q 231 27         +137 00         13 00           Ste. Cécile, Station         Compton         Q 92 70         +58 00         13 00           St. Célestin Station.         Nicolet         Q 41 00         35 00         50           St. Charles.         Macdonald         M 289 34         116 00         13 00           St. Charles.         King.         P.E.1         15 00         35 00           St. Charles de Levrard.         Nicolet         Q 82 38         4	St. Calixte de Kilkenny			68 OO		
St. Catherines.         Queens         P.E.I         12 50         35 00           Ste. Catherine's Rivet         Shelburne & Queens. X.S.         27 00         35 00         35 00           Ste. Catherine, Station.         Portmeuf         Q 142 00         82 00         3 00         6 00           Ste. Cécile de Levrard.         Nicolet.         Q 88 00         43 00         30         6 00           Ste. Cécile de Masham.         Wright.         Q 261 95         101 50         13 00         35 00         35 00         36 00         36 00         36 00         36 00         36 00         36 00         36 00         36 00         36 00         36 00         36 00         36 00         36 00         36 00         36 00         36 00         36 00         37 00         37 00         37 00         37 00         37 00         37 00         37 00         37 00         37 00         37 00         37 00         37 00         38 00         38 00         38 00         38 00         38 00         38 00         38 00         38 00         38 00         38 00         38 00         38 00         38 00         38 00         38 00         38 00         38 00         38 00         38 00         38 00         38 00         38 00	Ste. Camille de Bellechasse	BellechasseQ				
Ste. Cécile de Levrard. Nicolet. Q 88 00 43 00 Ste. Cécile de Masham. Wright. Q 261 95 101 50 13 00 Ste. Cécile de Milton Shefford Q 113 45 54 00 6 00 Ste. Cécile de Milton Compton Q 231 27 +1137 00 13 00 Ste. Cécile de Whitton. Compton Q 231 27 +1137 00 13 00 Ste. Cécile, Station Compton Q 92 70 +58 00 Ste. Cécile, Station Nicolet Q 41 00 35 00 St. Charles. Macdonald M 289 34 116 00 13 00 St. Charles. King. P.E.1 15 00 35 00 St. Charles & Nicolet Q 82 38 40 00 St. Charles & Moutcalm. Montcalm Q 10 00 26 25 St. Charles Village Macdonald M 12 62 5 St. Charles Village Macdonald M 14 00 5 83	St. Catherines	Oneens				
Ste. Cécile de Levrard. Nicolet. Q 88 00 43 00 Ste. Cécile de Masham. Wright. Q 261 95 101 50 13 00 Ste. Cécile de Milton Shefford Q 113 45 54 00 6 00 Ste. Cécile de Milton Compton Q 231 27 +1137 00 13 00 Ste. Cécile de Whitton. Compton Q 231 27 +1137 00 13 00 Ste. Cécile, Station Compton Q 92 70 +58 00 Ste. Cécile, Station Nicolet Q 41 00 35 00 St. Charles. Macdonald M 289 34 116 00 13 00 St. Charles. King. P.E.1 15 00 35 00 St. Charles & Nicolet Q 82 38 40 00 St. Charles & Moutcalm. Montcalm Q 10 00 26 25 St. Charles Village Macdonald M 12 62 5 St. Charles Village Macdonald M 14 00 5 83	Ste. Catherine's River	Shelburne & Queens N.S	27 00	35 00		
Ste. Cécile de Masham.       Wright.       Q       261       95       101       50       13       00         Ste. Cécile de Milton       Shefford       Q       113       45       54       00       6       00         Ste. Cécile de Whitton.       Compton       Q       231       27       +137       00       13       00         Ste. Cécile, Station       Compton       Q       92       70       +58       00         St. Cécile, Station       Nicolet       Q       41       00       35       00         St. Charles       Macdonald       M       289       34       116       00       13       00         St. Charles       King       P.E.1       15       90       35       00       35       00         St. Charles de Levrard       Nicolet       Q       82       38       40       00       38       00       38       00       30       00       30       00       30       00       30       00       30       00       30       00       30       00       30       00       30       00       30       00       30       00       30       00       30	Ste. Catherine, Station	FormeniQ				
Ste. Cécile de Milton         Shefford         Q         113         45         54         00         6         00           Ste. Cécile de Whitton         Compton         Q         231         27         †137         00         13         00           Ste. Cécile, Station         Compton         Q         92         70         †58         00            St. Célestin Station         Nicolet         Q         41         00         35         00            St. Charles         Macdonald         M         289         34         116         00         13         00           St. Charles         King         P. E. l         15         00         35         00           St. Charles de Levrard         Nicolet         Q         82         38         40         00           a St. Charles de Moutcalm         Montcalm         Q         10         00         26         25           b St. Charles Village         Macdonald         M         114         00         5         83	Ste. Cécile de Masham	WrightQ				
$ \begin{array}{c ccccccccccccccccccccccccccccccccccc$	Ste. Cécile de Milton	SheffordQ	113 45	54 00		6 00
St. Célestin Station         Nicolet         Q         41 00         35 00           St. Charles         Macdonald         M         289 34         116 00         13 00           St. Charles.         King.         P.E.1         15 00         35 00         St. Charles de Levrard.         St. Charles de Levrard.         Q         82 38         40 00         40 00         40 00         26 25         5 St. Charles Village.         Macdonald.         M         114 00         5 83         38         38         38         38         38         38         38         38         38         38         38         38         38         38         38         38         38         38         38         38         38         38         38         38         38         38         38         38         38         38         38         38         38         38         38         38         38         38         38         38         38         38         38         38         38         38         38         38         38         38         38         38         38         38         38         38         39         38         38         39         38         38						
St. Charles.       Macdonald       M       289 34       116 00       13 00         St. Charles.       King.       P.E.1       15 00       35 00       St. Charles de Levrard.       St. Charles de Moutcalm.       Q       82 38       40 00       40 00       40 00       26 25       25       45 St. Charles Village.       Macdonald.       M       114 00       5 83       38       38       38       38       38       38       38       38       38       38       38       38       38       38       38       38       38       38       38       38       38       38       38       38       38       38       38       38       38       38       38       38       38       38       38       38       38       38       38       38       38       38       38       38       38       38       38       38       38       38       38       38       38       38       38       38       38       38       38       38       38       38       38       38       38       38       38       38       38       38       38       38       38       38       38       38       38       38       38	St. Célestin Station.	Nicolet				
St. Charles de Levrard.       Nicolet       Q       82 38       40 00         a St. Charles de Moutcalm.       Montcalm.       Q       10 00       26 25       25         b St. Charles Village.       Macdonald.       M       114 00       5 83	St. Charles	Macdonald M				13 00
a St. Charles de Moutcalm.       Montcalm.       Q 10 00 26 25         b St. Charles Village.       Macdonald.       M 114 00 5 83	St. Charles St. Charles de Leurand	Nicolet C				
6 St. Charles Village Macdonald, Mi 114 00   5 85	a St. Charles de Moutcalm	MontealmQ	10 00	26 25		
	b St. Charles Village	Macdonald Mi	114 00	5 83		

c Opened 1.7-08. * Including \$30 night allowance. a Re-opened 1-7-08. + Including \$15 night allowance. † Including \$20 night allowance. b Opened 3-2-09. ‡ Including \$7 arrears of rent.

# APPENDIX D-Continued.

Name of Post Office.	Electoral District.	Revenue.	Salary (based on revenue of previous year).	Forward Allow- ance-	Rent Allow- ance.
		\$ cts.	\$ cts.	\$ cts.	\$ cts.
te. Christine's	BagotQ	107 36	57 00	! [	6 00 1
St. Chrysostôme	Prince	17 00	35 00		
St. Claude	Richmond & WolfeQ JolietteQ	58 76 71 00	#*47 00		
St. Cléophas de Brandon Ste. Clothilde de Châteauguay	Châteauguay Q		35 00		
St. Columba	NorthCape Breton & Vic-		05.00		
St Colomban	toriaN.S Two MountainsQ	$   \begin{array}{c c}     10 & 00 \\     53 & 75   \end{array} $	35 00 f45 00		
St. Colomban St. Côme	Joliette		180 00		
Ste. Croix	York	119 20	39 00		
Ste. Croix Cove	AnnapolisN.S		35 00		
S. Cuthbert, Station	BerthierQ	75 00 39 50	35 00 35 00		
St. Cyprien St. Cyr.	TémiscouataQ Richmond et WolfeQ	116 50	58 00		
St. Cyriac	Chicoutimi & SaguenayQ	42 02	35 00		
St. Cyrille	KentN.B	20 25	35 00		13 00
St. Damase des Aulnaies	St. HyacintheQ L'IsletQ	$ \begin{array}{c ccccccccccccccccccccccccccccccccccc$	112 00 51 00		6 00
St. Damien	KentN.B	15 00	35 00		
St. Daniel	MacdonaldM	31 25	35 00		
St. David de Lévis	LévisQ		89 00 33 66	3 00	6 00
a St. Désiré du Lac Noir St. Dominique de Bagot	MéganticQ BagotQ		‡128 00		13 00
St. Dominique des Cedrès	SoulangesQ	9 75	35 00		
St. Dominique Station	SoulangesQ	65 59	35 00 *105 00	3 00	
St. Donat de Montcalm Ste. Dorothée	Montcalm Q Laval Q		35 00		6 00
Ste. Dorothée, East	Laval	1	35 00		
b St. Edouard	VictoriaAlta	10 00			
St, Edmond de Berthier	BerthierQ	48 00 33 06	35 00 35 00		
St. Edouard de Frampton St. Edouard de Kent	DorchesterQ KentN. B		35 00		
St. Edouard de Napierville	Laprairie & Napierville. Q	147 00	74 00		6 00
St. Edwidge	ComptonQ	252 07	120 00		
St. Eléanor	PrinceP.E.I Three Riv.& St.MauriceQ	266 45 232 29	$\begin{vmatrix} 122 & 00 \\ 140 & 00 \end{vmatrix}$		
Ste. Elizabeth	ProvencherM		41 50		
Ste. Elizabeth de Warwick	Drummond & Artha'ka.Q	121 00	†††56 00		
St. Elmo	GlengarryO TémiscouataQ		42 00 ++87 00		
St. Elphège.	Yamaska(2		‡93 00		
St. Elzéar de Ham	Richmond & Wolfe Q	38 00	35 00		
Ste. Emilie Junction	JolietteQ		35 00	1	
St. Emile de Montcalm	Montcalm	75 25 237 20	35 00 100 00	10 70	13 00
St. Ephrem Station	BeauceQ	155 00	85 00		6 00
St. Esprit	RichmondN S	34 00	35 00		
St. Etienne de Beauharnois	BeauharnoisQ		51 00 67 00		
St. Etienne de Bolton St. Etienne des Grès	BromeQ Three Riv.&St. MauriceQ		79 50		
St. Eugène de Grantham	Drummond & Artha'ka.Q	301 50	‡159 00	6 00	13 00
St. Eugène Mission	KootenayB.C		35 00		6 00
St. Eustache	MacdonaldM KentN.B	$143 01 \\ 43 00$	$\begin{array}{c c} 61 & 00 \\ 35 & 00 \end{array}$		
Ste. Famille de Demeules	Chicoutimi & Saguenay Q	19 50	35 00		
St. Faustin Station	TerrebonneQ	584 30	152 00	1	19 00
f Including \$10 night allowance	a Including Shots as	MOONG	** Includin	o \$12 night	allowance

 $f\ Including\ \$10\ night\ allowance. \qquad g\ Including\ \$6cts.\ arrears. \qquad **Including\ \$12\ night\ allowance. \\ †\ Including\ \$15\ night\ allowance. \qquad a\ Reopened\ 15\cdot10\cdot08. \qquad Closed\ 1\cdot10\cdot08. \qquad b\ Opened\ 15\cdot3\cdot09. \qquad \ddagger\ Including\ \$15\ night\ allowance. \qquad ††\ Including\ \$12\ night\ allowance. \qquad ††\ Including\ \$10\ night\ allowance. \qquad ††\ Including\ \$10\ night\ allowance. \qquad ††\ Including\ \$10\ night\ allowance. \qquad ††\ Including\ \$10\ night\ allowance. \qquad ††\ Including\ \$10\ night\ allowance. \qquad ††\ Including\ \$10\ night\ allowance. \qquad ††\ Including\ \$10\ night\ allowance. \qquad ††\ Including\ \$10\ night\ allowance. \qquad ††\ Including\ \$10\ night\ allowance. \qquad ††\ Including\ \$10\ night\ allowance. \qquad ††\ Including\ \$10\ night\ allowance. \qquad ††\ Including\ \$10\ night\ allowance. \qquad ††\ Including\ \$10\ night\ allowance. \qquad ††\ Including\ \$10\ night\ allowance. \qquad ††\ Including\ \$10\ night\ allowance. \qquad ††\ Including\ \$10\ night\ allowance. \qquad ††\ Including\ \$10\ night\ allowance. \qquad ††\ Including\ \$10\ night\ allowance. \qquad ††\ Including\ \$10\ night\ allowance. \qquad ††\ Including\ \$10\ night\ allowance. \qquad ††\ Including\ \$10\ night\ allowance. \qquad ††\ Including\ \$10\ night\ allowance. \qquad ††\ Including\ \$10\ night\ allowance. \qquad ††\ Including\ \$10\ night\ allowance. \qquad ††\ Including\ \$10\ night\ allowance. \qquad ††\ Including\ \$10\ night\ allowance. \qquad ††\ Including\ \$10\ night\ allowance. \qquad ††\ Including\ \$10\ night\ allowance. \qquad ††\ Including\ \$10\ night\ allowance. \qquad ††\ Including\ night\ allowance. \qquad ††\ Including\ night\ allowance. \qquad ††\ Including\ night\ allowance. \qquad ††\ Including\ night\ allowance. \qquad ††\ Including\ night\ allowance. \qquad ††\ Including\ night\ allowance. \qquad ††\ Including\ night\ allowance. \qquad ††\ Including\ night\ allowance. \qquad ††\ Including\ night\ allowance. \qquad ††\ Including\ night\ allowance. \qquad ††\ Including\ night\ allowance. \qquad ††\ Including\ night\ allowance. \qquad ††\ Including\ night\ allowance. \qquad ††\ Including\ night\ allowance. \qquad ††\ Including\ night\ allowance. \qquad ††\ Including\ night\ allowance. \qquad ††\ Including\ night\ allowanc$ 

# APPENDIX D-Continued.

Name of Post Office.	Electoral District.	Revenue.	Salary (based on revenue of previous year).	Forward Allowance.	Rent Allow- ance.
		\$ cts.	\$ cts.	\$ cts.	\$ cts.
Saint Féréol	Montmorency Q	44 50	35 00	4 00	
St. Fidèle	Charlevoix Q Rimouski Q	113 15 158 75	59 00 58 00		6 00
Ste. Flavie	RimouskiQ	144 85	78 00		6 00
St. Fortunat	Richmond & WolfeQ	157 25	82 00	4 00	6 00
St. Francis Harbour	GuysboroughN.S	52 01	35 00		
St. François de Kent	Kent N.B	59 00 24 00	35 00 35 00		
St. François d'Assise	VictoriaN.B	285 48	121 00		13 00
St. François de Sales, Station	LavalQ	254 05	107 00	3 00	13 00
St. François d'Orléans	Montmorency Q	43 60	35 00	4 00	
Ste. Françoise	Macdonald V	70 45 203 78	36 00 73 00		6 00
St. François Xavier St. François Xavier de Viger	Témiscouata Q	16 80	35 00		
St. François Aavier de Brompton	Kichmond & Wolfe Q	182 10	86 00		
Saint George	SelkirkM	42 90 68 96	35 00 35 00	2 00	
St. George de Malbaie	Kings	50 36	35 00		
St. George's Channel	Richmond	53 00	†45 00		
St. Gérard d'Yamaska	YamaskaQ	66 00	35 00		
St. Gilbert	Prince PEI	68 75 18 00	$\frac{38}{35} \frac{00}{00}$		
St. Godfroy	Bonaventure	132 42	74 00	10 05	6 00
St. Gregor	HumboldtSask	65 63	35 00		
St. Grégoire	Kent. N.B	35 00	35 00 ±132 00		12 00
St. Guillaume Station	Drummond & Artha'ka.O	114 00 120 17	45 00		13 00
St. Helen's		204 60	95 00		6 00
St. Helier	GaspéQ	21 03	35 00		
St. Hermas Station		100 50 54 05	$\frac{41}{35} \frac{00}{00}$		
St. Hilaire de Dorset		21 47	35 00		
St. Hilaire du Lac Saint Jean	Chicoutimi & Saguenay Q	63 25	36 00		
St. Hippolyte	BattlefordSask	53 55	35 00		
St. Hippolyte de Kilkenny St. Ignace.		222 07 54 87	98 00 35 00		0 00
St. Ignace du Lac	Maskinongé Q	15 71	35 00		
St. Ignace de Loyola	BerthierQ	75 70	40 00		
St. Ignace de Québec**St. Irénée les Bains	Charlevoiv ()	8 00 105 00	35 00 70 00		
St. Isidore	Gloncester	S5 00	60 00	c5 75	6 00
St. Isidore de Bellevue	Prince AlbertSask	74 00	35 00		
St. Isidore de Gaspe	Gaspe	15 00	35 00		
St. Isidore Jonction	Middlesey E R	86 91 37 00	49 50 35 00		
St. Jacques	VictoriaN.B	159 61	73 00		
St. Jacques Nord	MontcalmQ	56 02	+47 00		
St. James	MacdonaldM	147 00	76 00 76 00		6 00
St. Jean Baptiste	Rouville O	$\begin{array}{c} 141 & 00 \\ 241 & 35 \end{array}$	±138 00	1 00	13 00
St. Jean Chrysostôme, Lévis	Lévis Q	236 50	75 00		6 00
St. Jean Port Joli, Station	L'Islet Q	39 00	35 00		
a St. Jerôme Junction St. Joachim de Berthier		45 00 49 81	20 41 35 00		
St. Joachim de Courval	Yamaska	126 80	39 00		
St. Joachim de Courval	Shefford Q	106 91	71.00		6.00
St. John's West	Welland O	58 25	1152 00		
St. Joseph		47 50	42 (8)		1 1' 200

a Opened 1-9-08. c Including \$2.75 arrears. + Including \$10 night allowance. + Including \$20 night allowance. + Including \$12 night allowance. ** Summer Office.

# APPENDIX D-Continued.

Name of Post Office.	Electoral District.	Revenue.	Salary (based on revenue of previous year).	Forward Allow- ance.	Rent Allow- ance.
		\$ ets.	\$ cts.	\$ ets.	\$ cts.
St. Joseph	ProvencherM	48 75	35 00 35 00		
St. Joseph de Kent	KentN.B   RimouskiQ	$\begin{array}{c c} 17 & 00 \\ 60 & 25 \end{array}$	35 00		
St. Joseph de Lévis	Lévis	180 55	**110 00		6 00
St. Joseph de Mékinac	ChamplainQ	64 00	35 00		
St. Joseph de Nicolet	Nicolet Q Richelieu Q	$ \begin{array}{c ccccccccccccccccccccccccccccccccccc$	35 00 119 00		13 00
St. Joseph de Sorel	Deux-MontagnesQ	160 50	70 00	3 00	6 00
St. Jovite Station	TerrebonneQ	239 74	**101 00		6 00
St. Julien	Humboldt Sask	11 00	35 00		
Ste. Julienne Station	MontcalmQ	$15 00 \\ 204 95$	$\begin{array}{c} 35 & 00 \\ d124 & 00 \end{array}$	5 00	6 00
Ste. Julie Station	MéganticQ   FrontenacO	35 00	35 00	3 00	0.00
St. Lazare	MarquetteM	204 35	102 00		9 50
St. Lazare	KentN.B	13 00	35 00		
St. Lazare-de-Vaudreuil	Vaudreuil Q   Vaudreuil Q	150 13 54 00	67 00 35 00	3 00	6 00
St. Lazare-Station St. Léandre	Rimouski Q	77 47	35 00		
St. Léon	Macdonald	88 00	37 00		
St. Leolin	GloucesterN.B	61 20	35 00		
St. Léon Hot Springs St. Léonard de Chicoutini	KootenayB.C Chicoutimi & Saguenay Q	$\begin{array}{c ccccccccccccccccccccccccccccccccccc$	40 00 35 00		
St. Léonard de Port Maurice	LavalQ	62 75	42 00		
St. Léon le Grand	Rimouski Q	206 25	64 00	8 00	6 00
St. Liguori	MontealmQ	154 65	**87 00	14.00	6 00
St. Louis St. Louis	PrinceP.E.I Prince AlbertSask	157 55 79 65	**95 00 35 00	14 00	6 00
St. Louis de Bonsecours	Richelieu Q	100 20	**66 00		3 00
St. Louis de Champlain	Champlain Q	94 35	43 00		
a St. Louis de Moose Lake	Victoria Alta	28 75 25 27	48 75 16 16		
b St. Louis Nazaire	Chicoutimi & Saguenay Q Selkirk M		30 75		
St. Louis Station			70 00		
St. Luc	KentN.B	19 00	35 00		
St. Luc. St. Luc de Matane	St. John's & IbervilleQ RimouskiQ	69 03 103 00	44 00 44 00		
St. Luce.	RimouskiQ	94 94	44 00		
St. Lucie de Doncaster	Terrebonne	254 25	115 00	26 00	13 00
St. Lucien	Drummond& Art'baska Q		41 00		
St. Majorique St. Malo	Drummond & Art'baskaQ Compton Q	98 30 294 47	41 00 138 00		13 00
St. Malo			62 00		6 00
St. Malo Station	Compton Q	87 80	63 00		
St. Marcel de L'Islet		169 04	69 00		6 00
St. Marcel de Richelieu Ste. Margaret's		119 20 36 00	†74 00 35 00		
Ste. Marguerite Station	Terrebonne Q	47 75	35 00		
Ste. Marie de Blandford	NicoletQ	93 47	g53 00		
Ste. Marie de Charlevoix  pSte. Marie de Sainte Marthe			35 00 30 00		
Ste. Marie Salomée	MontealmQ		70 00		
St. Marks	Macdonald M	45 45	35 00		
St. Marys	ReginaSask	38 00	35 00		
St. Marys of Ely		42 50 31 75	35 00 *45 00		
St. Marys Road	Kings. P.E.I	23 00	35 00		
St. Marys Road, East	Kings P.E.I	12 47	35 00		
** T 1 1' 040 ' 1 : 11	1T 1 1: 00F 1.1			3 4 0 00	10 .1

^{**} Including \$12 night allowance. d Including \$25 night allowance. a Opened 1–8–08. b Opened 15–10–08. c Opened 15–5–08. p Closed 1–2-09. † Including \$15 night allowance. g Including \$5 night allowance for winter 1908-09. * Including \$10 night allowance.

#### APPENDIX D-Continued.

Name of Post Office.   Electoral District.   Revenue.   Salary (based on revenue of previous year).   Forward Allow-previous year).     St. Mathias.   Rouville.   Q   162 52   70 00       St. Mathieu.   Rimouski.   Q   187 48   87 00	Rent Allowance.
St. Mathias         Rouville         Q         162 52         70 00            St. Mathieu         Rimouski         Q         187 48         87 00	6 00
St. Mathieu         Rimouski         Q         187 48         87 00	
	6 00
St. Maure.       Ristigouche.       N.B.       8 00       35 00          St. Maurice.       Kent.       N.B.       10 00       35 00	
St. Maxime. Beauce Q 115 75 49 00	
Ste. Mélanie Joliette Q 124 50 63 50	6 00
St. Michel	
St. Michel de Napierville Laprairie & Napierville.Q 227 51 +149 00 18 00	13 00
St. Michel de Rougemont Rouville	13 00
St. Michel des Saints         Berthier         Q         417 47         ‡186 00            St. Michel de Wentworth         Argenteuil         Q         30 00         35 00	13 00
St. Michel de Wentworth         ArgenteuilQ         30 00         35 00            St. Michel Station         Laprairie & Napierville Q         68 00         35 00	
Ste. Modeste	6 00
St. Moïse. Rimouski Q 160 00 94 00	6 00
St. Nazaire Bagot Q 263 50 ++155 00	13 00
St. Nazaire de Buckland Dorchester Q 87 28   45 00	6 00
St. Nérée.         Bellechasse         Q         153 25         **98 00            St. Nicholas         Lévis         Q         211 19         95 00         12 00	6 00
St. Nicholas         Lévis         Q         211 19         95 00         12 00           St. Nicholas Est         Lévis         Q         22 75         35 00	0 00
St. Norbert	
St. Norbert Station	
St. Ola	13 00
St. Omer. Bonaventure. Q 214 50 114 00 3 00 St. Onésime. Kamouraska Q 105 52 60 00	$\begin{array}{c} 13 & 00 \\ 6 & 00 \end{array}$
St. Onésime.       Kamouraska       Q       105 52       60 00          St. Onge.       Russell       O       241 45       111 00       10 86	9 50
St. Ouens	6 00
St. Ours Lock	
St. Patrick Simcoe, E.R	
St. Patrick	6 00
Victoria	
St. Patrick's Road	
St. Paul de la Croix	6 00
St. Paul d'Industrie       Joliette       Q       95 40       38 50          St. Paul Est       Montmagny       Q       39 53       35 00	
St. Paul Est       Montmagny       Q       39 53       35 00          St. Paul's       Pictou       N.S       40 00       35 00	
*St. Paul's Island	
Victoria N.S 10 00 35 00	0.00
St. Paul's Station	6 00
St. Philippe de Chester.         Drummond & Artha'ka Q         58 90         35 00           St. Philips.         Mackenzie.         Sask         33 75         35 00	
St. Philomène Station Chateauguay Q 23 00 35 00	
St. Pie	
St. Pie de Guire	6 00
St. Pierre de Charlesbourg Onébec O 67 50 35 00	
$\begin{array}{cccccccccccccccccccccccccccccccccccc$	
St. Pierre d'Orléans	
St. Polycarpe Junction Soulanges Q 105 00 55 00	6 00
St. Raphaël	6 00
St. Raphaël West       Glengarry.       O       224 15       99 00          St. Raymond.       Provencher.       M       26 25       35 00	6 00
St. Raymond         Provencher         M         26 25         35 00           St. Rédempteur         Vaudreuil         Q         77 15         **52 00	
St. Regis Q 25 45 55 00	
St. Robert Richelieu Q 155 00 c96 00	6 00
St. Romain. Compton Q 193 30 1 † 108 00	6 00 Including

^{††} Including \$20 night allowance. † Including \$25 night allowance. * Summer office. ** Including \$12 night allowance. a Including \$20 summer season allowance. Including \$10 night allowance. † Including \$1.25 arrears forward allowance.

# APPENDIX D-Continued.

	7				
Name of Post Office.	Electoral District.	Revenue.	Salary (based on revenue of previous year).	Forward Allowance.	Rent Allow-ance.
		\$ cts.	\$ cts.	\$ cts.	\$ cts.
St. Rosalie	Bagot	172 60	85 00		6 00
St. Rose St. Rose de Watford	InvernessN.S DorchesterQ	$\begin{array}{c} 30 \ 75 \\ 152 \ 73 \end{array}$	35 00 55 00	3 00	6 00
St. Rosette	GloucesterN.B	13 00	35 00		
St. Sabine	St. John's & IbervilleQ	76 75	35 00		
St. Sabine de Bellechasse St. Samuel de Horton	BellechasseQ	$\begin{array}{ccc} 37 & 00 \\ 104 & 50 \end{array}$	35 00 63 00		6 00
St. Samuel Station	ComptonQ	58 25	43 00		0 00
St. Sébastien	St. John's & IbervilleQ	351 70	d225 00	3 00	19 00
St. Sébastien Station	BeauceQ Three Riv. & St. MauriceQ	$   \begin{array}{ccc}     50 & 00 \\     163 & 50   \end{array} $	$\frac{35}{79} \frac{00}{00}$		6 00
St. Sévérin de Beaurivage	Beauce	79 24	56 00		6 00
St. Siméon	Charlevoix Q	374 25	*155 00		13 00
St. Simon St. Sixte	$egin{array}{lll}  ext{Gloucester} &  ext{N.B} \\  ext{Labelle} &  ext{} &  ext{Q} \end{array}$	$16 00 \\ 109 00$	35 00 +66 00		6 00
Ste. Sophie de Lacorne	Terrebonne Q	127 75	*84 00		6 00
Ste. Sophie de Mégantic	MéganticQ	177 25	71 00		6 00
St. Sulpice	L'Assomption Q	67 25 106 75	36 00	6 00	6 00
Ste. Teresa	LotbinièreQ KingsP.E.I	76 40	$\begin{array}{cccc} 60 & 00 \\ 49 & 00 \end{array}$	3 00	
Ste. Teresa. Ste. Teresa, West.	Kings P.E.I	8 00	35 00		
St. Theodore	Montcalm Q	210 00	121 00	2 25	13 00
St. Théodore d'Acton. St. Théodosie	Bagot Q Chambly & Verchères . Q	$ \begin{array}{c ccccccccccccccccccccccccccccccccccc$	$\begin{array}{ccc} 133 & 50 \\ 63 & 00 \end{array}$		$\begin{array}{c} 13 \ 00 \\ 6 \ 00 \end{array}$
2) St. Theodule	KentN.B	17 00	‡37 11		
St. Theophile	BeauceQ	136 00	57 00		6 00
St. Thomas St. Thomas d'Alfred	Carleton N.B Prescott	$\begin{array}{c c} 10 & 00 \\ 65 & 89 \end{array}$	35 00 $35 00$		
St. Thomas d'Aquin	St. Hyacinthe	367 00	103 00	3 00	13 00
St. Thomas de Joliette	JolietteQ	215 00	103 00		13 00
St. Thomas de Kent	KentN.B	37 00	$\frac{35}{32} \frac{00}{08}$		
St. Thuribe	BeauharnoisQ PortneufQ	$\begin{array}{c c} 52 & 08 \\ \hline 113 & 30 \end{array}$	70 00		6 00
St. Timothy	PrinceP.E.I	11 00	35 00		
St. Valentin	St. John & IbervilleQ	208 09	††125 00	22 00	13 00
St. Valérien de Rimouski.	Drummond & Artha'ka Q RimouskiQ	$ \begin{array}{c c} 99 & 10 \\ 139 & 10 \end{array} $	66 00 59 00		6 00
Ste. Véronique	LabelleQ	134 00	53 00		6 00
Ste. Victoire St. Victor Station	RichelieuQ	124 00	63 00		6 00
St. Victor Station	Provencher	117 31 103 75	$\frac{60\ 00}{39\ 00}$		6 00
St. Yvon	GaspéQ	41 25	35 00		
St. Zenon	BerthierQ	109 99	185 00	3 00	6 00
St. Zotique. Sable.	SoulangesQ	157 65   33 50	$\begin{array}{c c} 71 & 00 \\ 35 & 00 \end{array}$		6 00
Sable River	Middlesex, N.RO Shelburne & Queens.N.S	248 93	112 00	16 75	13 00
Sable River, West	Shelburne & Queens. N.S	180 80	70 00	0 75	6 06
Sacré Cœur de Marie. Sacred Heart.	MéganticQ VictoriaAlta	$\begin{array}{c ccccccccccccccccccccccccccccccccccc$	62 00 35 00		6 00
Saddle Lake	VictoriaAlta	117 50	73 00	17 00	6 00
Sadowa	Victoria & Haliburton.O	36 00	35 00		
	MuskokaO	16 00			
Saintfield	Kings P.E.I Ontario, S.R	$\begin{bmatrix} 23 & 00 \\ 182 & 53 \end{bmatrix}$			6 00
Daints Anges	BeauceQ	112 19	47 00		
Saintsbury.  b Salaberry	Middlesex, N.ROl	26 00 17 00			
a Opened 1-5-08 h Opened 1-11				Village	

a Opened 1-5-08. b Opened 1-11-08. d Including \$30 night allowance. p Late Village Le Blane. Including \$15 night allowance. + Including \$20 night allowance. + Including \$2.11 arrears

#### APPENDIX D-Continued.

Name of Post Office.	Electoral District.	Revenue.	Salary (based on revenue of previous year).	Forward Allow- ance.	Rent Allow- ance.
		\$ cts.	\$ cts.	\$ cts.	\$ cts
salem	Wellington, S.RO	273 81	136 00		13 00
alem	Kings & AlbertN.B	12 00	35 00		
alem	CumberlandN.S.	19 30	35 00	3 00	19 (1)
Salem	YarmouthN.S Victoria & Haliburton.O	$\begin{array}{c} 228 & 30 \\ 66 & 65 \end{array}$	118 00 35 00		13 00
salem Road	South Cape Breton, N.S.	35 00	35 00		
alford	Oxford, S.R	127 25	82 00		
alina	Kings & Albert N.B	8 00	35 00		
Saline Creek	HumboldtSask	14 50	27 40		
alisbury	Bruce, S.RO CharlotteN.B	$ \begin{array}{c c} 18 & 95 \\ 41 & 75 \end{array} $	$\frac{35}{35} \frac{00}{00}$		
alkeldalmon Bay	Chicoutimi & SaguenayQ	23 75	p 45 00		
	GloucesterN.B	32 00	35 00		
almon Creek	Sunbury & Queens. N.B	71 75	35 00		
almondale	Sunbury & Queens. N.B	36 25	35 00		
almonhurst	VictoriaN.B Prince EdwardO	132 10 43 25	55 00 35 00	8 00	
almon Pointalmon River	St. JohnN.B	122 78	37 00		
almon River	South Cape Breton. N.S.	28 00	35 00		
almon River Lake	GuysboroughN.S	18 00	35 00		
almonville	Middlesex, E.R O Huron, W.R O	12 00	35 00		10.00
altford	Huron, W.R	186 27	$\frac{104}{35} \frac{00}{00}$		13 00
altaux	Strathcona Alta Provencher M	17 10 15 76	15 51		
alt Springs	Kings & AlbertN.B	35 00	35 00		
Salt Springs	PictouN.S	95 05	49 00	10 00	
Salt Springs	AntigonisheX.S	15 00	35 00		
Salt Springs Station	CumberlandN.S	100 59	45 00		
Salvail	St. HyacintheQ HalifaxN.S	37 91 178 04	29 16 90 00		6 00
ambro	Calgary Alta	53 40	35 00		
amsonville	RichmondN.S	26 00	35 00		
anborn	Richmond & WolfeQ	19 95	35 00		
ancte Andrea	Qu'AppelleSask	15 00	35 00		
and Bay	LeedsO YarmouthN.S	20 00 10 15	35 00 35 00		
and beach	Algoma, E.RO	72 00	48 00		
andford	Ontario, N. R O	129 95	+82 50		6.00
andford	YarmouthN.S	75 25	43 00		
and Hill	ComptonQ	40 00	35 00		
andhurst	Lennox & Addington O	76 05	38 00 39 00		
Sandilands	ProvencherM Kent, W.RO	91 50 40 42	24 82		
and Lake	Parry Sound	56 80	35 00		
andown	Prescott	61 25	35 00		
and Point	GuysboroughN.S	44 35	35 00		
and Point Road	St. John N.B		9= 00		
Sandridge	Selkirk	59 50 160 53	35 00 68 00		6.00
Sandringham	Stormont	82 52	52 00		3 00
and River	CumberlandN.S	50 34	++85 00		6 00
Sandusk	Haldimand	100 79	38 00		
Sandwick	Comox-AtlinB.C	251 68	117 00		13 00
Sandy Beach Centre	GaspéQ	249 13	150 50		16 00
andy Bay	Dauphin	29 50 144 85	35 00 ±44 00		

α Opened 23-10-08. b Opened 1-6-08. c Opened 19-6-08. d Opened 15-7-08. p Including \$10 night allowance for summer 1908. † Including \$10 night allowance. * For revenue, &e., see Appendix † Including \$12 night allowance. ‡ Including \$9 night allowance.

# APPENDIX D-Continued.

Non-Accounting Post Offices—Revenue, Salaries and Allowances—Continued.

Name of Post Office.	Electoral District.	Revenue.	Salary (based on revenue of previous year).	Forward Allow- ance.	Rent Allow- ance.
		\$ cts.	\$ cts.	\$ ets.	\$ cts.
Sangster	FrontenacO	34 00	35 00		
d San Josef Bay	Comox-AtlinB.C SelkirkM	20 00 56 00	$\begin{array}{cccccccccccccccccccccccccccccccccccc$	3 00	* * * * * * * * * * * * * * * * * * * *
Saraguayville	Jacques CartierQ	8 75	35 00		
Sarepta	Huron, S.R	79 25	48 00		
Sargent	NorthumberlandN.B	14 50	35 00		
Sarginson Saron	Northumberland, W.R.O StrathconaAlta	$\begin{array}{cccccccccccccccccccccccccccccccccccc$	35 00 35 00		
Sartell	Kings & AlbertN.B	16 00	35 00		
Sarto.	Provencher M	49.75	35 00		
Sarty'sSaskatchewan Landing	LunenburgN.S	$\begin{array}{ccc} 27 & 25 \\ 150 & 82 \end{array}$	$\frac{35}{70} \frac{00}{00}$	e10 57	6 00
Saturna.	MoosejawSask NanaïmoB.C	$\frac{150}{92} \frac{82}{00}$	44 00		6 00
Sauble Falls	Bruce, N.R O	62 07	35 00		
Saulnierville Station	DigbyN.S	62 00	40 00		
Sault à la Puce. Sault au Mouton	MontmorencyQ Chic. & SagQ	$81 00 \\ 114 75$	35 00 81 00		6 00
Saut St. Lin	L'Assomption Q	51 50	35 00		0 00
Saurin.	Simcoe, N.R	51 00	35 00		
Savage Harbour. Savage's Mills.	KingsP.E.1	20 00 1	35 00		
Savanne	Shefford	$\begin{array}{cccc} 46 & 50 \\ 373 & 66 \end{array}$	$\begin{array}{ccc} 35 & 00 \\ 242 & 00 \end{array}$	‡70 00	25 00
Savoie	MeganticQ	10 50	35 00	410 00	
Savona	Yale & CaribooB.C	355 80	p247 00		25 00
Savoy Landing	NorthumberlandN.B Gloucester N.B	17 50 15 00	35 00 35 00		
c Saxby	HumboldtSask	66 77	35 00		
Sawridge	EdmontonAlta	8 00	32 08		
a Sawridge	EdmontonAlta	8 00	32 08		
Scadouc.	SaltcoatsSask WestmorelandN.B	18 00 40 00	$\begin{array}{cccccccccccccccccccccccccccccccccccc$		
Scandinavia	MarquetteM	52 00	35 00		
Scanterbury	SelkirkM	9 12	35 00		
Scarborough Junction. Scarsdale	York, C.RO LunenburgN.S	$\begin{array}{c c} 236 & 94 \\ 34 & 00 \end{array}$	$\begin{array}{cccccccccccccccccccccccccccccccccccc$		
b Scarth	BrandonM	62 20	19 50		
Scatarie Island	South Cape Breton. N.S.	31 00	35 00		
**Schooner Passage Schutt	Comov AtlinB.C Renfrew, S.RO	37 00 51 30	35 00 35 00		
Schwartz	PontiacQ	29 75	35 00		• • • • • • • • • •
Schvan	Pontiac Q	190 25	††142 50	7 50	13 00
Science Hill	Perth, S.RO	35 10	35 00		
c Scobie	Carleton Ont Strathcona Alta	$\begin{array}{c c} 65 & 91 \\ 29 & 44 \end{array}$	$\begin{array}{c ccccccccccccccccccccccccccccccccccc$		
Scotch Bay	Dauphin M	57 50	35 00		
Scotch Block	HaltonO	47 20	35 00		
Scotchfort. Scotch Hill.	QueensP.E.I	12 50	35 00		
	InvernessN.S PictouN.S	9 00 18 66	*45 00 35 00		
Scotch Lake	YorkN.B	31 25	35 00		
Scotch Lake	North Cape Breton and	18.05	00.00		
Scotch Line.	VictoriaN.S Lanark, S.RO	47 25 68 25	35 00 36 00		
Scotch Ridge.	Charlotta N. R.	30 00	35 00		
Scotch Road	Argentenil . O	20 00	35 00		
Scotch Settlement	Westmoreland. N.B. Compton Q	34 00 38 00	$\begin{bmatrix} 35 & 00 \\ 35 & 00 \end{bmatrix}$		
a Opened 1-5-08. b Opened 10			ed 1-10-08.		ling 7 cts.

a Opened 1-5-08. b Opened 10-9-03. c Opened 17-8-08. arrears forward allowance. * Including \$10 night allowance. p Including \$30 night allowance. † Including \$15 night allowance. c Re-opened 1-7-08. ‡ Special forward allowance from 1-9-08. **Summer Office.

#### APPENDIX D-Continued.

Nanie of Post Office.	Electoral District.	Revenue.	Salary (based on revenue of previous year).	Forward Allow- ance.	Rent Allow- ance.
		\$ ets.	S cts.	\$ cts.	\$ cts.
Scotia	Parry Sound	193 76	106 00		13 00
Scotsburn.	PictonN.S	15 00	35 00		
Scotsville	Inverness,N.S	19 80	35 00	3 00	
Scott Brook Scott Mills	Charlotte N.B	28 00 95 45	35 00 44 00		
Scott Road	YorkN.B WestmorelandN.B	22 10	35 00		
Scott's Bay.	KingsN.S	101 48	62 00		
Scott's Bay Road	KingsN.S	30 00	35 00		
Scott Siding	YorkN.B	19 00	35 00		
Scottsmore	Missisquoi Q	28 00	35 00		
Scottsville Scribner	Middlesex, E.RO Kings & AlbertN.B	37 25 28 00	35 00 35 00		
	Essex, S.R	207 52	†115 00		†7 50
Seugog		65 50	35 00		11 00
Seabright	Halifax N.S	104 25	0 68 32		
Sea Cow Pond	Prince P.E.I	20 00	35 00		
Sea Dog Cove		9 00	35 00		
Seafoam. Seaforth.		39 47 91 00	‡45 00 44 00		
Seagrave.	Ontario, S.R. O	265 27	152 00		
Sea Gull	Algoma, W.RO	18 25	35 00		
Seal Cove		261 50	134 00	3 00	13 00
Seal Cove.	GaspéQ	76 85	45 00		
Seal Harbour		40 95 55 79	35 00		
*Seal Island	Shelburne & Queens. N.S.	72 29	*45 36 36 00	15 79	
Searletown	Prince P.E.I	75 05	+++50 00		
Sea Side		43 75	35 00		
Seaview		12 00	35 00		
Seaview	St. JohnN.B	31 75	35 00		
Sea View	QueensP.E.I	$9350 \\ 18886$	50 00 35 00	3 50	6 00
Seba	Ontario N R O	194 07	106 00	8 00	13 00
Seckerton.		25 45	35 00		
Second Falls	Charlotte N.B	33 75	35 00		
Second Peninsula	LunenburgN.S	9 50	35 00		
Second Westcock	WestmorelandN.B	2 00	35 00		
Seeburn. Seely.	MarquetteM	25 75 33 75	35 00 19 00		
Seeley's Cove	Charlotte N.B	32 00	35 00		
Sefferensville	LunenburgN.S	16 50	‡45 00		
Selby	Lennox & AddingtonO	204 00	107 00	1 25	13 00
Selfridge Corner		15 00	35 00		
Selkirk Road		10 00 59 05	35 00 35 00		
e Sellwood.		52 05	4 37		
Selmah	Hants	144 55	68 00		6 00
Selton	Kent, E.R	62 70	44 00		
Selwood		29 00	35 00	2 00	
Selwyn	Peterborough, W.RO	188 60 333 89	84 00 16 45	3 00	6 00
b Semians		6 00	35 00		
f Senecal	Prescott O	10 00	2 91		
Seven Mile Ridge	RistigoucheN.B	7 75	35 00		
Seven Persons	Medicine HatAlta	249 15	70 00		6 00
<i>s</i> 70 Mile House	Yale & CaribooB.C	46 00	20 41	0.75	

c Opened 17-8-08. † Including \$21 arrears of salary and \$1.50 arrears of rent. b Opened 12-10-08. d Opened 16-08. c Opened 15-2-69. f Opened 1-3-09. s Opened 1-9-08. *Winter office ; regular of of Including \$22.32 night allowance. \$8.65 of which is arrears. ‡ Including \$12 night allowance. *Including \$10.36 arrears.

# APPENDIX D-Continued.

Name of Post Office,	Electoral District.	Revenue.	Salary (based on revenue of previous year).	Forward Allow-ance.	Rent Allow- ance.
		\$ cts.	\$ cts.	\$ cts.	\$ cts.
Sevogle	Northumberland N.B	30 00	35 00		
d Seward	Moosejaw Sask Portage la PrairieM	92 61 - 19 35	29 16 35 00		
Seymour	EdmontonAlta	42 85	g35 10	10 00	
Shad BayShadeland	Halifax N.S.	19 75 33 75	35 00 35 00		
Shady Nook	Lisgar	44 50	35 00		
Shag Harbour	Shelburne & Queens. N.S Renfrew, S.RO	$175 57 \\ 76 00$	84 00 42 00	12 00	
Shamroek.	PrincP.E.I	17 50	35 00		
Shanawan	Macdonald M	106 00	50 00		
Shandro. Shanick.	VictoriaAlta Hastings, W.RO	$\frac{38}{22} \frac{25}{00}$	35 00 35 00		
Shanklin	Hastings, W.R. O St. John N.B	37 50	35 00		
Shannon	GrenvilleQ	$209 35 \\ 11 00$	$\begin{array}{c ccccccccccccccccccccccccccccccccccc$		9 50
Shannon	Sunbury & Queens N. B	104 79	40 00		
Shannon Hall	MuskokaO RistigoucheN.B	$\frac{8}{27} \frac{00}{00}$	35 00 35 00		
Shanty Bay	Simcoe, N.RO	295 26	124 00	5 00	13 00
Sharp	Kings & AlbertN.B	$\frac{18}{27} \frac{00}{30}$	35 00 35 00		
Sharp Corners Sharpton	Lennox & Addington O Frontenac O	16 00	35 00		
*Shawanaga	Parry Sound	10 00	9= 00		
Shaw Brook	WestmorelandN.B Three Riv.&St.MauriceQ	$\frac{8\ 00}{198\ 45}$	$\begin{array}{cccccccccccccccccccccccccccccccccccc$		
Sheba	Sunbury & QueensN.B	30 75	35 00		
Shebeshekong Shediac Bridge	Parry Sound O   Westmoreland N.B	36 00 11 <b>7</b> 25	35 00 51 00	3 00 5 50	6 00
a Shediac Island	Wesmoreland N. B	42 41	29 16		
Shediac River	Westmoreland N.B Westmoreland N.B	$\frac{3}{36} \frac{00}{00}$	35 00 35 00		
Sheet Harbour Road	Halifax N.S	27 19	36 00		
Sheffield Academy	Wentworth O Sunbury & Queens. N.B	$\begin{array}{c ccccccccccccccccccccccccccccccccccc$	$\begin{array}{cccccccccccccccccccccccccccccccccccc$		13 00 6 00
Sheffield Academy	KingsN.S	175 80	60 00		6 00
Sheffield Mills	KingsN.S SheffordQ	183 50 41 13	99 00 35 00		6 00
Shefford Mountain	SheffordQ	18 00	35 00		
Shefford Vale	SheffordQ GloucesterN.B	$ \begin{array}{c c} 16 & 00 \\ 287 & 30 \end{array} $	35 00 83 00		6 00
Sheldon	Simcoe, S.ROl	110 50	46 00		
Shell Brook	Chicoutimi & Saguenay Q	57 35 301 00	136 00	5 00	13 00
Shellmouth	Prince Albert Sask Marquette M	385 85	144 00		13 00
Shenley East	BeauceQ	48 25	35 00		
Shenston	Thunder Bay and Rainy RiverO	62 75	35 00		
Shenstone	Kings & AlbertN.B	28 75	35 00		c 00
ShepardShepody Road	Calgary Alta Kings & AlbertN.B	208 43 4 25	92 00 35 00		6 00
Sheppardton	Huron, W.R.,	93 25	36 00		
Sheppardville	Souris M Halton O	17 50 158 19	35 00 †112 00		6 00
Sherlock	Kings & AlbertN.B	8 50	35 00		
Sherman Road Sherwood	Kings & Albert N. B Vork C. R.	7 00 45 50	35 00 35 00		
Sherwood Spring	Brockville	38 00			
a Opened 1 6 08 d Opened 1	6.08 a Including 10e	O marches and	* Winter	office +	Including

a Opened 1-6-08. d Opened 1-6-08. g Including 10c. arrears. * Winter office. +Including \$20 night allowance.

# APPENDIX D-Continued.

Name of Post Office.	Electoral District.	Revenue.	Salary (based on revenue of previous year).	Forward Allow- ance,	Rent Allow- ance.
		\$ cts.	\$ cts.	\$ cts.	\$ ets
Shetland	Lambton, E.RO	178 39	84 00		6 00
Shevlin	MarquetteM	58 00	31 30		
Shields	Renfrew, N.RO	24 16	35 00		
c Shield's Station	Kootenay B.C	38 00	2 91		
Shigawake	Bonaventure Q	253 99	149 50		
Shillingthorpe	Mackenzie Sask	32 60	35 00		
Shiloh	Wellington, S.RO	8 00	35 00		
Shinimecas Bridge	Souris	118 85	36 00	2 00	
b Shinnickburn	NorthumberlandN.B	6 00	7 38	0 00	
Shiperlay	Macdonald M	29 00	35 00		
Ship Harbour	Halifax N.S	204 00	126 00		13 00
Ship Harbour Lake	Halifax N.S	170 59	60 00	36 00	6 00
Shipka	HalifaxX.S Huron, S.RO	62 75	35 00		
Shipley	Perth, N.R	42 75	35 00		
Shippigan Gully	Gloucester N. B	19 00	35 00		
Shippigan Island	GloucesterN.B	68 00	35 00		
Shipshaw	Chicoutimi & Saguenay Q	34 50	35 00		
Shipyards	Welland	66 08	35 00		
Shirley	Ontario, S.R	5 00	35 00		
Shirley Settlement	Nanaimo B.C	40 50 2 00	35 00 35 00		
	Sunbury & QueensN.B RistigoucheN.B	213 75	66 00		6.00
Shives Athol	York	17 50	35 00		
Shoreacres	Kootenay B.C	‡15 00	00 00		
Short Beach	YarmouthN.S	29 00	35 00		
Shortholme	Sunbury & Queens. N.B	12 00	35 00		
Shortreed	New Westminster B.O	89 00	35 00		
Shouldice	Grey, N.R	14 00	35 00		
Shrewsbury	ArgenteuilQ	40 50	*50 00		
Shrigley	Dufferin O	65 00	35 00		
	CumberlandN.S	140 50	96 50		9 50
Shunacadie	North Cape Breton and		07 00	0.00	
01	VictoriaN.S	36 00	35 00	3 00	19 00
Shuswap	Yale & Cariboo B.C	$457  ext{ } 15 \\ 639  ext{ } 05$	††201 50 347 50		13 00 38 00
Sicamous Sidney Crossing	Yale & CaribooB.C Hastings, W.RO	157 50	74 00		
	CalgaryAlta	51 00	27 79		
Siegas	VictoriaN.B	242 32	97 00		6 00
Siglunes	DauphinM	18 25	35 00		
Sight Point	InvernessN.S	5 00	35 00		
Signai	Chicoutimi & Saguenay Q	37 91	35 00		
Silcote	Grey, N.R	37 00	35 00		
	NorthumberlandN. B	53 75	35 00		
Sillsville	Lennox & AddingtonO	64 74	35 00	2 63	
Siloam	Ontario, N.R	74 00	35 00		
Silton	Regina Sask	35 00 10 00	35 00 35 00		
Silver Beachd Silver Centre	VictoriaN.B Nipissing	40 00	16 08 3		
Silver Creek	Marquette M	5 00	35 00		
	Yale & Cariboo B.C	80 15	35 00		
	Lineoln	42 40	35 00		
		97 85	41 00		
Silverdale	New Westminster B.C.	67 (1)			
Silverdale	New Westminster B.C Lincoln	128 70	40 00	9 (4)	
Silverdale	Lincoln O Prince Albert Sask	128 70 36 11	40 00 35 00	9 (10)	
Silverdale	Lincoln O Prince Albert Sask	128 70	40 00	9 (4)	

a Opened 15-6-98. b Re-opened 15-1-99. c Opened 1-3-99. d Opened 17-10-98. ‡Credit for a new office not yet opened. *Including \$15 night allowance. †Including \$24 night allowance \$12 of which is arrears.

# APPENDIX D-Continued.

Non-Accounting Post Offices—Revenue, Salaries and Allowances—Continued.

Name of Post Office.	Electoral District.	Revenue	Salary (based on revenue of previous year).	Forward Allowance.	Rent Allow- ance.
•		\$ cts.	\$ cts.	\$ cts.	\$ cts.
Silver Mountain. Silver Plains. Silver Park. Silver Stream Silver Water. Simend. Simoe Island. Similkameen. Simons Valley Simmons Simpson Corner. Sinclair. Sinclairille Sine Sine Sine Sine Sisnett's Road. Sisnett's Road. Sirdar. Sissiboo Falls Sisson Ridge Six Mile Brook Six Mile Brook Six Mile Road Six Nations. Six Portages Six Roads Sixty nine Corners Skafse. Skalholt Skaro Skibo Skibbereen Skibbereen Skibbereen Skibbereen Skibereen Skibereen Skipess. Skipness. Skipness. Skipness. Skiplen Sky Mountain Slager Slate River Valley Slatington Sleteman	Victorea Alta Algoma, E.R	99 25 69 50 25 00 58 00 80 25 80 25 17 00 23 75 644 35 56 25 55 25 34 50 65 00 94 50 20 00 149 07 283 70 14 00 26 00 301 58 62 30 15 00 26 00 46 50 10 00 27 283 70 10 00 28 80 28 80 24 00 10 00 25 90 26 80 26 10 10 00 27 28 80 28 80 28 80 28 80 28 80 28 80 28 80 28 80 28 80 28 85 28 85 28 85 28 85 28 85 28 85 28 85 28 85 28 85 28 85 28 85 28 85 28 85 28 85 28 85 28 85 28 85 28 85	49 00 35 00 35 00 35 00 49 00 35 00 35 00 35 00 35 00 35 00 35 00 35 00 35 00 35 00 35 00 35 00 35 00 35 00 35 00 35 00 35 00 35 00 35 00 35 00 35 00 35 00 35 00 35 00 35 00 35 00 35 00 35 00 35 00 35 00 35 00 35 00 35 00 35 00 35 00 35 00 35 00 35 00 35 00 35 00 35 00 35 00 35 00 35 00 35 00 35 00 35 00 35 00 35 00 35 00 35 00 35 00 35 00 35 00 35 00 35 00 35 00 35 00 35 00 35 00 35 00 35 00 35 00 35 00 35 00 35 00	\$ 00 \$ 00 1 50 \$ 10 00 2 75	13 00 13 00 13 00 6 00
Sleswick. Sloan Sluggett Slugget. Sluice Point.	. Comox Atlin B.C. Mackenzie Sasl	15 52 77 33 31 50	35 00 35 00 35 00 48 00	3 02	
a Smith Bank Smithdale Smithfield Smithfield	Simcoe, N.R	12 00	35 00 133 00 ‡53 00		13 00

 $\alpha$  Opened 1-10-08. c Opened 1-9-08. * Including \$10 night allowance. † Including \$23.91 night allowance. †† Including \$12 night allowance. †† Including 40 night allowance. † Including \$18 night allowance. d Special forward allowance.

# APPENDIX D-Continued.

Non-Accounting Post Offices—Revenue, Salaries and Allowances—Continued.

Smith   Score						
Smith   Score	Name of Post Office.	Electoral District.	Revenue.	(based on revenue of previous	Allow-	Allow-
Smith Scorner			\$ cts.	\$ cts.	\$ cts.	\$ cts
Smith   Corners   Pontiac   Q   26 25   35 00   Smith   Cove   Digby   N.S. 327 50   35 00   19 00		Westmoreland N.B		100 00		13 00
Smith S Cove	Smith's Corner	KentN.B				
Smith Screek						10.00
Smith Hill						
Smith Settlement						
Smith Town		Halifax N.S				
Smithsville	Smith Town					
Snake Creek	Smithsville			940 00		
Sake River   Renfrew, N.R.   O   107 755   45 500     I   I   I   Snell     Snubury & Queens, N.B.   16 00   17 550	Smoky Falls	Nipissing				
See   Sue    Snake Creek						
Snelgrove						
Saider Mountain					10.00	c 00
Snider's Corners		Kings & Albert N B				
Showden Corners   Grenville   O   30   83   14   58   Show Road Station   Frontenac.   O   106   05   72   00     6   00   Show Road Station   Frontenac.   O   106   05   72   00     6   00   Show Road Station   Frontenac.   O   106   05   72   00       6   00   Show Road Station   Frontenac.   O   106   05   72   00						
Snow Road Station		Grenville O				
Snowville	Snow Road Station					6 00
Soapstone Mine	Snowville	Algoma, E.R O				
Sober Island	Snyder	Welland				
Soda Lake		InvernessN.S				
Sointula						
Soldier's Cove.   Richmond   N.S   46 50   35 00   Soldier's Cove.   Richmond   N.S   46 50   35 00   Soldina   Durham   0   282 05   151 00   19 00   Sollman   Victoria   Alta   35 00   35 00   Sollman   Victoria   Alta   35 00   35 00   Sollman   Victoria   Alta   35 00   35 00   Sollman   Victoria   Alta   35 00   35 00   Sollman   Victoria   Alta   35 00   35 00   Sollman   Victoria   Alta   35 00   35 00   Sollman   Victoria   Alta   35 00   Sollman   Victoria   Alta   35 00   Sollman   Victoria   Alta   Alta   35 00   Sollman   Victoria   Alta   Al						
Soldina						
Durham						
Prince Edward   O	Solina					
Solid	Sollmann	Victoria Alta				
Carleton   N.B   148 00   34 50   27 80   28 1   29 20   20   20   20   20   20   20						
Consider   Glonecster   N.B   13 00   27 8   Sonya   Ontario, N.R   O   362 95   171 00   7 00   19 00   Sooke   Nanaimo   B.C   58 00   35 00   Sonningdale   Battleford   Sask   34 55   35 00   Sopretion   Leeds   O   27 00   35 00   Sorrel Ridge   Charlotte   N.B   24 85   35 00   Sourisford   Souris   M   12 00   35 00   Souris   West   Kings   P. E.I   109 00   65 00   6 00   Souris   Valley   Qu'Appelle   Sask   43 00   35 00   Souris   Valley   Qu'Appelle   Sask   43 00   35 00   South Alton   Kings   N.S   34 00   35 00   South Alton   Kings   N.S   34 00   35 00   South Alton   Kings   N.S   34 00   35 00   South Alton   Kings   N.S   34 00   35 00   South Alton   Kings   N.S   34 00   35 00   South Alton   Kings   N.S   34 00   35 00   South Alton   Kings   N.S   34 00   35 00   South Alton   Kings   N.S   34 00   35 00   South Alton   Kings   N.S   34 00   35 00   South Alton   Kings   P.E.I   35 00   South Alton   Kings   P.E.I   35 00   South Alton   Kings   P.E.I   35 00   South Alton   South Bapt   South Cape Breton   N.S   55 50   35 00   South Bapt   South Cape Breton   N.S   55 50   35 00   South Barnston   Stanstead   Q   35 25   35 00   South Bapt   Prince Edward   O   90 00   39 00   6 00   South Bay   Saint Jean   N.B   28 95   35 00   South Bay   Saint Jean   N.B   28 95   35 00   South Bay   N.Cape Breton   Vic.N.S   135 63   65 00   Gouth Bay   N.Cape Breton   Vic.N.S   135 63   65 00   Gouth Bay   N.Cape Breton   Vic.N.S   135 63   65 00   Gouth Baph   Mouth   Algonia, E.R.   O   71 25   40 00   South Baph   Mouth   Algonia, E.R.   O   71 25   40 00   South Baph   Gaspé   Q   12 00   35 00   South Branch   Grenville   O   15 00   14 58   South Branch   Golchester   N.S   74 05   35 00   South Branch   Golchester   N.S   74 05   35 00   South Branch   Golchester   N.S   74 05   35 00   South Branch   Golchester   N.S   74 05   35 00   South Branch   Golchester   N.S   74 05   35 00   South Branch   Golchester   N.S   74 05   35 00   South Branch   Golchester   N.S   74 05   35 00   Sou		Bruce, S.R				
Ontario, N.R.						
Nanamo		Ontario N R O			7 (10)	19.00
Somingdale					1 179	15 00
Soperton   Lecds.   O   27 00   35 00						
Souris West   Rings   F.E.1   100   00   00   0   0   0   0   0	Soperton	Leeds O	27 00	35 00		
Souris West   Rings   F.E.1   100   00   00   0   0   0   0   0						
Souris Valley		SourisM				
South Alton   Kings   N.S   45 50   35 00   South Alton   York   N.B   29 25   35 00   South Alton   York   N.B   29 25   35 00   South Alton   Kings   P.E.I   35 00   South Alton   Kings   P.E.I   35 00   South Alton   Cumberland   N.S   52 12   32 08   South Augusta   Grenville   O   140 75   88 50   6 00   South Barof Sidney River   South Cape Breton   N.S   55 50   35 00   South Barnston   Stanstead   Q   35 25   35 00   South Bay   Prince Edward   O   90 00   39 00   6 00   South Bay   Saint Jean   N.B   28 95   35 00   South Bay   N.Cape Breton& Vic.N.S   135 63   65 00   6 00   South Bay   N.Cape Breton& Vic.N.S   135 63   65 00   6 00   South Bay   Mouth   Algoma, E.R   O   71 25   40 00   South Bach   Gaspé   Q   12 00   35 00   South Branch   Grenville   O   15 00   14 58   South Branch   Golchester   N.S   74 05   35 00   South Branch   Golchester   N.S   74 05   35 00   South Branch   Kings & Albert   N.B   17 00   35 00   South Branch   Kings & Albert   N.B   17 00   35 00   South Branch   Kings & Albert   N.B   17 00   35 00   South Branch   Kings & Albert   N.B   17 00   35 00   South Branch   Kings & Albert   N.B   17 00   35 00   South Branch   Kings & Albert   N.B   17 00   35 00   South Branch   Kings & Albert   N.B   17 00   35 00   South Branch   Kings & Albert   N.B   17 00   South Branch   Kings & Albert   N.B   17 00   South Branch   Kings & Albert   N.B   17 00   South Branch   South Branch   Kings & Albert   N.B   17 00   South Branch   South Branch   Kings & Albert   N.B   17 00   South Branch   South Branch   Kings & Albert   N.B   17 00   South Branch   South Branch   Kings & Albert   N.B   17 00   South Branch   South Branch   Kings & Albert   N.B   17 00   South Branch   South Branch   South Branch   South Branch   South Branch   South Branch   South Branch   South Branch   South Branch   South Branch   South Branch   South Branch   South Branch   South Branch   South Branch   South Branch   South Branch   South Branch   South Branch   South Branch   South Branch   South Branch	Souris West	Kings				
South Alton		Lunonburg XS				
Southampton.         York         N.B.         29 25         35 00           Southampton         Kings         P.E.I.         35 00           Youth Athol         Cumberland         N.S.         52 12         32 08           South Augusta         Grenville         0 140 75         88 50         6 00           South Barof Sidney River         South Cape Breton         N.S.         55 50         35 00           South Barnston         Stanstead         Q 35 25         35 00           South Bay         Prince Edward         O 90 00         39 00         6 00           South Bay         Saint Jean         N.B         28 95         35 00           South Bay         N. Cape Breton & Vic. N.S         135 63         65 00         6 00           South Bay         N. Cape Breton & Vic. N.S         135 63         65 00         6 00           South Bay Mouth         Algonia, E.R.         O 71 25         40 00           South Beach         Gaspé         Q 12 00         35 00           South Branch         Grenville         O 15 00         14 58           South Branch         Colchester         N.S         74 05         35 00		Kings XS				
South Augusta   Cumberland   N.S   52   12   32   08		York				
South Athol   Cumberland   N.S   52 12   32 08     South Augusta   Grenville   O   140 75   88 50   6 00     South Barof Sidney River   South Cape Breton   N.S   55 50   35 00     South Barnston   Stanstead   Q   35 25   35 00     South Bay   Prince Edward   O   90 00   39 00   6 00     South Bay   Saint Jean   N.B   28 95   35 00     South Bay   N.Cape Breton& Vic.N.S   135 63   65 00   6 00     South Bay Mouth   Algoma, E.R   O   71 25   40 00     South Baech   Gaspé   Q   12 00   35 00     South Branch   Grenville   O   15 00   14 58     South Branch   Colchester   N.S   74 05   35 00     South Branch   Kings & Albert   N.S   74 05   35 00     South Branch   Kings & Albert   N.B   17 00   35 00	Southampton	Kings P.E.I		35 00		
South Barof Sidney River.         South Cape Breton, N.S         55 50         35 00           South Barnston.         Stanstead         Q 35 25         35 00           South Bay         Prince Edward         O 90 00         39 00         6 00           South Bay         Saint Jean         N.B 28 95         35 00           South Bay         N. Cape Breton& Vic.N.S         135 63         65 00         6 00           South Bay         N. Cape Breton& Vic.N.S         135 63         65 00         6 00           South Bay Mouth         Algona, E.R.         O 71 25         40 00           South Beach         Gaspé         Q 12 00         35 00           South Branch         Grenville         O 15 00         14 58           South Branch         Colchester         N.S         74 05         35 00           South Branch (Ken)         Kings & Albert         N.B         17 00         35 00	q South Athol	CumberlandN.S				
South Barnston   Stanstead   Q   35 25   35 00						
South Bay         Prince Edward         O         90         00         39         00         6         00           South Bay         Saint Jean         N.B         28         95         35         60         6         00           South Bay         N. Cape Breton& Vic.N.S         135         63         65         00         6         00           South Bay Mouth         Algoma, E. R         O         71         25         40         00           South Beach         Gaspé         Q         12         00         35         00           South Branch         Goethester         N.S         74         05         35         00           South Branch (Ken)         Kings & Albert         N.B         17         00         35         00						
South Bay   Samt Jean   N.B   28 95   35 00		Prince Edward			6.00	
South Bay         N. Cape Breton& Vic. N.S         135-63         65-00         6-00           South Bay Mouth         Algoma, E. R.         0-71-25         40-00         8-00           South Beach         Gaspé         Q-12-00         35-00         8-00           South Branch         Grenville         0-15-00         14-58         8-00           South Branch         Colchester         N.S-74-05         35-00         8-00           South Branch (Ken)         Kings & Albert         N.B-70-00         35-00		Saint Jean N R			0.00	
South Bay Mouth.         Algonia, E.R.         O         71 25         40 00           South Beach.         Gaspé.         Q         12 00         35 00           South Branch.         Grenville         O         15 00         14 58           South Branch.         Colchester         N.S         74 05         35 00           South Branch (Ken)         Kings & Albert.         N.B         17 00         35 00		N. Cape Breton & Vic. N.S.				
South Beach         Gaspé         Q         12 00         35 00           South Branch         Grenville         O         15 00         14 58           South Branch         Colchester         N.S         74 05         35 00           South Branch (Ken)         Kings & Albert         N.B         17 00         35 00	South Bay Mouth	Algonia, E.R				., .,
South Branch   Grenville   O   15 00   14 58						
South Branch (Ken) Kings & Albert	€ South Branch	Grenville O				
South Branch (Ken) Kings & Albert, N.B 17 00 35 00	South Branch	ColchesterN.S				
JOHNI DIRICHOLDI, MICHORS KIVET, KCHI,, N.D. 11(40 3) 00 0 00	South Branch (Ken)	Kings & Albert, N. B				6.00
10, 11, 10, 10, 10, 11, 10, 11, 11, 10, 11, 11			11/ 40			

b Opened 1-2-09. c Opened 1-7-08. d Opened 1-10-08. c Opened 1-11-08. g Including \$5. night allowance from March I to June 21, '08. a Opened 15-6-08. q Opened 1-5-08. c Opened 1-11-8. t Including \$16 night allowance. *Including \$10 night allowance.

# APPENDIX D-Continued.

Name of Post Office.	Electoral District.	Revenue.	Salary (based on revenue of previous year.)	Forward Allow- ance.	Rent Allow- ance.
		\$ ets.	\$ ets.	\$ ets.	\$ cts.
South BrookSouth Canaan	CumberlandN.S YarmouthN.S	$27 75 \\ 14 00$	35 00 35 00		
South Cayuga	Haldimand O	182 34	89 00		6 00
South Clones		$\frac{40\ 00}{62\ 50}$	35 00 35 00		
Southcote	Regina Sask	37 18	35 00		
South Cove. South Dudswell.	N. Cape Bret. & Vic N.S	40 31 98 65	35 00		6 00
South Dummer	Peterborough, E.RO	119 00	++63 00 47 00		0 00
South East Passage	HalifaxN.S	26 50	35 00		
South ElySouth End	Shefford	47 50 198 15	35 00 82 00		
South Esk	Northumberland $N.B$	24 90	35 00		
Southfield	Kings & Albert N.B Moosejaw Sask	31 25 51 14	35 00 35 00		
South Gate	Middlesex, E.RO	37 00	35 00		
South Gillies	Thunder B. & Rainy RO RussellO	49 25 92 80	35 00 35 00		
South Gordonsville	CarletonN.B	31 25	35 00		
d South Gowganda	Nipissing O Grenville O	$100 00 \\ 59 50$	4 18 39 00		
South Granby	SheffordQ	15 00	35 00		
South Granville	KingsP.E.I QueensP.E.I	$10 \ 10 \ 13 \ 00$	35 00 35 00		*
South Greenwood	Kings N.S N. Cape Bret. & Vic. N.S	21 25	35 00		
South Gut of St. Ann's	N. Cape Bret. & VicN.S Richmond & WolfeQ	$79  ext{ } 45 \\ 260  ext{ } 38$	‡6S 00 130 00	40 50	13 00
South Harbour	N. Cape Bret. & Vic., N.S.	9 00	35 00	3 00	
South Harmony	KingsN.S ProvencherM	8 55 59 74	35 00 35 00	19 19	
South Highlands	InvernessN.S	11 15	35 00	[	
bSouth Hill. South Knowlesville	City of Vancouver B.C	$90 09 \\ 24 00$	17 50		
South Lake	$\begin{array}{cccc} \text{Carleton.} & & & & & & & & & & & & & & & & & & & & & & & & & & & & & & & & & & & & & & & & & & & & & & & & & & & & & & & & & & & & & & & & & & & & & & & & & & & & & & & & & & & & & & & & & & & & & & & & & & & & & & & & & & & & & & & & & & & & & & & & & & & & & & & & & & & & & & & & & & & & & & & & & & & & & & & & & & & & & & & & & & & & & & & & & & & & & & & & & & & & & & & & & & & & & & & & & & & & & & & & & & & & & & & & & & & & & & & & & & & & & & & & & & & & & & & & & & & & & & & & & & & & & & & & & & & & & & & & & & & & & & & & & & & & & & & & & & & & & & & & & & & & & & & & & & & & & & & & & & & & & & & & & & & & & & & & & & & & & & & & & & & & & & & & & & & & & & & & & &$	31 00	35 00 35 00		
South Lake.	Kings P.E.1	15 75	35 00		
South Lancaster	GlengarryO GuysboroughN.S	$\begin{array}{ccc} 220 & 00 \\ 55 & 00 \end{array}$	99 00	3 00	6 00
cSouth Magnetawan	Parry SoundO	19 75	10 46		
South Manchester	GuysboroughN.S PictouN.S	$\frac{13}{12} \frac{00}{00}$	35 00 35 00		
South Melfort	Prince AlbertSask	52 00	35 00	3 00	
South Melville South Middleton	Queens P.E.I Norfolk O	34 50 134 55	35 00 +83 00		6 00
South Milford	AnnapolisN.S	$129 \ 05$	46 00		
South Monaghan	Peterborough, W.RO GuysboroughN.S	$151 \ 41 \ 13 \ 00$	79 00 35 00	19 66	6 00
South Nelson Road	Northumberland N. B	30 00	35 00	3 00	
South Newbridge	Carleton N. B Welland O	$\frac{12}{36} \frac{00}{25}$	35 00 35 00		
South Pender	NanaïmoB.C	91 00	35 00		
Southport	QueensP.E.I	46 05	45 50		
South Port Morien South Pugwash	South Cape BretonN.S CumberlandN.S	37 25 $11 75$	35 00 35 00		
South Range	DigbyN.S	34 50	35 00		
South Rawdon	HantsN.S GloucesterN.B	134 50 33 50	62 00 35 00	3 00	6 00
South River Lake	GuysboroughN.S	58 00	++47 00		
South Salt Springs	AntigonisheN.S	6 50	35 00	J	

## APPENDIX D-Continued.

Name of Post Office.	Electoral District.	Revenue.	Salary (based on revenue of previous year).	Forward Allow- ance.	Rent Allow- ance.
		\$ ets.	\$ cts.	\$ ets.	\$ cts.
South Scott Bay South Side Basin of River Dennis South Side of Baddeck River	Kings. N.S. Inverness N.S.	19 00 145 25	35 00 *118 00		13 00
South Side of Boulardarie	VictoriaN.S North Cape Breton and	21 50	35 00		
South Side of Whycocomagh Bay South Tilley	Victoria N.S Inverness N.S Victoria N.B	$\begin{array}{c ccccccccccccccccccccccccccccccccccc$	35 00 35 00 35 00		
South Tremont	Kings	21 00 30 72 67 25	35 00 35 00 35 00		
South Vale	Colchester N.S City of Vancouver B.C	60 55 170 00	35 00 94 00		6 00
South Victoria	Cumberland N.S. Digby. N.S. Cumberland N.S.	$\begin{array}{c} 41 \ 00 \\ 11 \ 00 \\ 25 \ 75 \end{array}$	35 00 35 00 35 00		
South Wellington. South West  «South West Mabou.	Nanaïmo B.C Prince P.E.I	170 50 30 50 29 00	75 00 35 00 14 58		6 00
dSouth Westminster South West Margaree	New Westminster .B.C Inverness	51 83 125 00	23 33 ††66 00	3 00	6 00
South West Point. South West Port Hood South West Port Mouton.	InvernessN.S	17 00 36 00 41 00	35 00 35 00 35 00		
South West Ridge	Inverness	$\begin{array}{c} 10 \ 00 \\ 191 \ 10 \\ 72 \ 00 \end{array}$	35 00 75 00 35 00		6 00
Southwood South Zorra. Sowerby i Spallumcheen	Oxford, N.RO Algoma, E.RO	32 10 121 46 11 45	35 00 66 00 14 58	4 00	6 00
Spanish Ship Bay	Guysboro' N.S  Carleton N.B	110 50 152 00	62 00 17 50		6 00
Sparrow Lake Sparwood. Spa Springs	Kootenay B.C	228 35 122 50 61 69	123 00 106 00 35 00		13 00 13 00
Speedside Speerville Speight's Corner	Wellington, S.RO CarletonN.B Sunbury & QueensN.B	47 50 14 00 4 00	35 00 35 00 35 00		
Spence Spence Spence's Island	Parry Sound O WestmorelandN.B	55 65 29 00 202 65	35 00 35 00 90 00	8 00	
Speyside	Cumberland. N.S. Halton. O Strathcona Alta	29 00 26 00	35 00 35 00		
bSpion Kop Spires cSplitlog	MacdonaldM Wellington, N.RO Essex, S.RO	$\begin{array}{c} 7 & 00 \\ 7 & 00 \\ 23 & 00 \end{array}$	7 27 35 00 15 31		
Spirit River	Edmonton Alta Proveneher M	50 79 191 46 43 25	35 00 †††102 93 35 00		6 00
Spring Bank Springbank Spring Bay	CalgaryAlta Middlesex, N.RO Algoma, E.R.	59 39 95 15 56 25	35 00 52 00 35 00		
Springbrook	Prince Albert Sask Dorchester Q	5 00 26 25 309 38	8 75 35 00 91 00		
Spring Coulce, sSpring Creek.		38 50	26 25	g \$16 night	

a Opened 1-4-08. d Opened 1-8-08. e Opened 1-11-98. * Including \$16 night allowance. †† Including \$12 night allowance. i Closed 1-9-08. n Opened 1-10-08. b Opened 15-1-09. c Opened 24-10-08, d Opened 1-1-09. s Opened 1-7-08. ††† Including \$15.93 night allowance.  $24 - \text{D}10\frac{1}{2}$ 

## APPENDIX D-Continued.

Non-Accounting Post Offices—Revenue, Salaries and Allowances—Continued.

Name of Post Office.	Electoral District.	Revenue.	Salary (based on revenue of previous year.)	Forward Allow- ance.	Rent Allow- ance,
		\$ ets.	\$ cts.	\$ cts.	\$ cts.
jSpring Creek	Parry Sound O	11 75	14 75	ĺ <u>.</u>	
Springdale	DigbyN.S	29 25	35 00		
Springdale Springfield	StrathconaAlta	54 25	35 00		
Springfield	SelkirkM YorkN.B	97 25 37 00	35 00 35 00		
Springfield	Queens P.E.I	57 70	35 00		
Spring Grove	Prince Albert Sask	42 20	38 00		
Springhaven	Yarmouth	40 57	35 00		
Spring Hill	Russell	50 00	35 00		
Spring Hill.	ComptonQ	148 55	66 00		6 00
Springmount	Grey, N.R	$67\ 75$ $40\ 45$	35 00 35 00		
Springhurst	Portage la PrairieM	21 00	35 00		
Spring-Point	Macleod Alta	49 00	35 00		
Spring Road	Sherbrooke Q	19 00	35 00		
hSprington	QueensP.E.I	23 25	35 00		
Springtown. Springvale	Renfrew, S.R	$63\ 10$ $157\ 65$	35 00 84 50		
Spring Valley	Haldimand O Prince P.E.I	30 00	35 00		
Springville	Peterborough, W.RO	98 40	48 00		
Springville	PictouN.S	135 87	62 00		6 00
dSproule Settlement	Kings & AlbertN.B	6 00	8 75		
Spruce Creek.	Dauphin M	15 00	35 00		
*Spruce Green	Wellington, N.R	*7 00 211 45	95 00		6 00
Spruce Grove Centre	EdmontonAlta EdmontonAlta	$211 \ 45 \ 144 \ 95$	‡35 20		0 00
fSpruce Home	Prince Albert Sask	28 55	34 90		
Spruce Lake	St. John	16 00	35 00		
Spry	Bruce, N.R	140 81	61 00		6 00
Spry Harbour	HalifaxN.S	93 50	†62 00		
gSpurgrave Spuzzum	Vale & Caribon P.C.	30 77 68 00	23 33 35 00		
Squamish	City of Vancouver P. C.	106 20	55 00		6 00
Squaw Valley	Sack Saal-	43 75	35 00		
Squire	Grey, N.R	94 10	48 00	**	
Stadacona	Quebec East Q	**	**		
Stafford Stagsburn	Renfrew, N.R	35 00	35 00		
Stainsleigh	WrightQ Red DeerAlta	33 25 119 38	‡‡45 00 66 00	*3 09	6 00
Stake Road	CumberlandN.S	44 40	35 00	3 03	. 0 00
Stanburn	Lunenburg N.S	15 95	35 00		
Stanbury	Missisquoi Q	31 25	35 00		
Stand Off	Queens P.E.I	26 25	35 00		
Stand Off Stanhope	Macleod Alta	98 50	38 50 63 50	3 00	6 00
Stanhope	Stanstead	114 90 42 00	35 00		0 00
Stanley	Thunder Bay & Rainy R.O	231 00	++55 00		
Stamey	CumberlandN.S	26 50	35 00		
Stanleydale	MuskokaO	25 00	35 00		
Stanley House	Parry Sound	81 00	50 00		3 00
	LunenburgN.S	28 00 79 66	35 00 38 00		
	Carleton O Peel	48 50	35 00		
Stanton	Dufferin	176 48	95 50		9 50
Stanwood	Northumberland E.B. O	68 80	35 00		
***Stanwoods Beach.	Yarmouth	50 00 1	25 00		

f Opened 2-4-08. y Opened 1-8-08. h Late Lot 67. j Opened 30-10-08. * Credit for a new office not yet opened. ‡ Including 20c. arrears. † Including \$15 night allowance. ** For revenue, &c. See appendix C under Quebec sub-offices. *** Summer office. †† Including \$20 special salary allowance. ‡ Including \$10 night allowance. * Including 9 cts. arrears.

## APPENDIX D-Continued.

Name of Post Office.	Electoral District.	Revenue.	Salary (based on revenue of previous year).	Forward Allow- ance.	Rent Allow- ance.
		\$ cts.	S cts.	\$ cts.	\$ ets
apledon	CarletonO	70 50	35 00		
taples Brook	Colchester N.S	11 00	35 00		
tar	Peel O	22 25	35 00		
	VictoriaAlta	50 05	35 00 35 00		
ardale		84 45 47 00	35 00		
	Sunbury & Queens N.B	89 77	44 00		
tarks Corners		39 25	35 00		
arleigh	Mackenzie Sask	24 25	35 00		
arnesborough	Huntingdon Q	82 00	50 00		
arrat.	Parry Sound	38 50	35 00		
arrat. arview. auffer	Battleford' Sask	34 75	35 00		
auffer	Red DeerAlta	120 60	45 00		
avnerville	Argenteuil Q	109 43	60 00	10 00	6 00
eam Mill Village	Kings N.S	63 00	43 00		
ceeles Lake		2.00	07.00		
	VictoriaN.S	6 00	35 00		
ceels	l'ontiae	15 00	35 00		6 00
ceenburg		138 40	67 00 35 00		
ceep Creek	Prince Albert Sask	41 25 32 00	35 00		
teep Creekteevescote	GuysboroughN.S Kings & AlbertN.B	15 00	35 00		
eeves Mills		15 97	35 00		
teeves Mountain	WestmorelandN.B	26 25	35 00		
eeves Settlement		38 50	35 00		
enson	Richmond & WolfeQ	31 00	35 00		
tepney	Prescott	108 54	58 00		
tephenfield	Macdonald M	93 75	36 00		
ern	Calgary Alta	27 15	35 00		
Sterlingville	CalgaryAlta	100 00	17 50		
sevens	Sask Sask Kent, W.R O Kent, W.R O	128 28	35 00		
zevenson	Kent, W.K	$\begin{array}{cccccccccccccccccccccccccccccccccccc$	35 00 56 50		3 0
ewartStewart	Comox AtlinB.C	31 40	50 50		
tewart Bay	Parry Sound0	35 00	35 00		
Stewart Valley	MoosejawSask	16 75	17 50		
ewartdale	InvernessN.S	31 25	35 00		
ewarton	Kings & Albert N.B	40 80	35 00		
sewart River	Yukon Territory	94 00	1		
ewartville	Renfrew, S.R	64 00	35 00		
ewartwyn	Red Deer Alta	20 68	35 00		
ewiacke Cross Roads		124 69	52 00	10 00	6 0
ickney	Carleton N.B	165 60	35 00	3 00	
tiles Village	WestmorelandN.B	12 00	35 00		
tinson	Assa	39 10 40 25	35 00 35 00		
tillman	Carrelowards V S	37 70	*61 00		
till Water	Richword VS	15 00	35 00		
tirling Brook	Hante	62 00	35 00		
tirling Falls	Parry Sound	51 75	35 00		
tobie Mine.	Nipissing O	25 00	35 00		
tockdale	Northumberland, E.R.O.	96 00	49 00		
tockwell	Chateauguay	37 01	35 00	3 00	
toddarts	Annapolis	29 25	35 00		
toke Centre	Richmond & WolfeQ	177 00	89 00		6 0
tonefield Heightstoneham	Argenteuil Q	47 50	4 03 35 00	3 (10)	

a Opened 1-10 08. ** Summer office. Salary, &c., entered in Auditor General's Report. *Including \$20 night allowance. h closed 20-5-08.

## APPENDIX D-Continued.

Name of Post Office.	Electoral District.	Revenue.	Salary (based on revenue of previous year).	Forward Allow- ance.	Rent Allow- ance.
	•	\$ cts.	\$ cts.	\$ cts.	\$ cts
a Stonehenge	MoosejawSask	14 00	8 75		 
g Stocks	VictoriaAlta	8 00	2 91		
Stone House	CumberlandN.S	26 00	35 00		
b Stones Corners	MuskokaO StrathconaAlta	16 00 3 10	35 00 11 66		
Stone Quarry	WellandO	46 45	35 00		
Stone Ridge	YorkN.B	34 50	35 00		
Stony Beach	ReginaSask	70 00	42 00		
Stony Creek	Kings & AlbertN.B	19 00	35 00		
Stonybrook	Qu'AppelleSask	34 10	35 00		
Stony Island	Shelburne & Queens. N.S BattlefordSask	115 52 9 91	57 00 11 66		
Stoneywood	Wellington, N.RO	30 75	35 00		
cStony Hill	DauphinM	18 94	15 69		
d Stony Lake	BattlefordSask	18 94	20 63		
Storie	Parry SoundO	26 00	35 00		
Stormont	Guysborough N.S	43 00	†47 00 *191 00	3 00	13 00
Stornoway Stornoway	Compton	$\begin{array}{cccc} 240 & 89 \\ 27 & 00 \end{array}$	*121 00 34 50	8 00	15 00
Stovely	NanaimoB.C	53 75	35 00	3 00	
Straiton	New-WestminsterB.C	43 75	35 00		
Strand	MackenzieSask	81 70	34 13		
Strange	York, N.R	113 25	47 00		
Strangfield	Essex, S.R O Waterloo, S.R O	42 00	34 17		3 00
Strasburg Strathadam	NorthumberlandN.B	92 99 48 00	52 00 35 00		
Strathburn	Middlesex, W.RO	117 20	58 00		6 00
Strathcarrol	Qu'Appelle Sask	50 00	35 00		
Strathewen	SelkirkM	25 00	35 00		
Strathmore	Stormont	39 25	35 00		
Strathnairn	Grey, N.RO	34 85	35 00 35 00		
StrathconaStrathmore	Kings	$\begin{array}{c} 12 \ 00 \\ 42 \ 75 \end{array}$	35 00		
Strawberry Hill	New WestminsterB.C	45 50	35 00		
Strawberry Vale	NanaimoB.C	80 52	29 16		
Streets Ridge	CumberlandN.S	31 25	35 00		
Streamstown	VictoriaAlta	32 05	35 00		
StromnessStronach Mountain	HaldimandO AnnapolisN.S	$125 80 \\ 12 21$	60 00 35 00		0.00
Strong	Parry-Sound	34 50	35 00		
Strongfield	SaskSask	341 30	100 00		6 00
Strongville	SaskSask Simcoe, N.RO	38 00	35 00		
Stubb's Bay	PontiacQ	146 00	55 00		
Stump Lake	Yale & CaribouB.C	25 00	35 00		
Sturgeonville	EdmontonAlta KingsP.E.I	$17 00 \\ 153 20$	35 00 74 00	5 75	6 00
Sturgeon Bay	Simcoe, E.R	103 25	117 00		13 00
Sturgeon Point	Victoria & Haliburton. O	506 00	170 00		19 00
1 Sturgis	MackenzieSask	18 00	22 46		
Sucker Lake	MuskokaOnt	52 20	26 25		
Suffield	SherbrookeQ	62 55	35 00		
Suffolk Station	QueensP.E I	$\begin{array}{ccc} 12 & 25 \\ 28 & 50 \end{array}$	35 00 35 00		
Sugar Camp Sugar-Loaf	InvernessN.S North Cape Breton & Vic-	28 30	35 00		
0	toriaN.S	22 50	++45 00		
	Red Deer Alta				

Ma Opened 1-1-09. e Opened 10-4-08. n Opened 20-8-08. night allowance.

f Opened 1-3-09. f Opened 1-6-08. q Opened 1-7-08. b Opened 16-10-08.

#### APPENDIX D-Continued.

Name of Post Office.	Electoral District.	Revenue.	Salary (based on revenue of previous year,)	Forward Allow- ance.	Rent Allow- ance.
		\$ ets.	\$ cts.	8 cts.	\$ ets.
Sumas	New WestminsterB.C	75 50	39 00		
Summerfield	Carleton N.B. Huron, W.R O	72 06 31 05	35 00 35 00		
Summer-Hill	Sunbury & Queens N. B	46 30	35 00		
Summerlea	Jacques Cartier Q	80 00	57 00		6 00
Summerview	Macleod Alta	$\begin{array}{cccccccccccccccccccccccccccccccccccc$	35 00		
Summerville	PeelO KingsP.E.I	36 50	†67 00 35 00	3 00	3 00
Summerville Centre	Shelburne & QueensN.S	40 31	35 00		
Summit	ColchesterN.S	47 00	35 00		
Sumner	SalteoatsSask	27 50 232 50	$\begin{array}{c c} 35 & 00 \\ 128 & 00 \end{array}$	5 00	13 00
Summerstown Station	GlengarryO FrontenaeO	153 10	67 00	3 00	6 00
Sunbury	New Westminster B.C	57 00	40 00		
c Sundre	Red DeerAlta	34 18	10 36		
Sundial	Medecine HatAlta PictouN.S	102 45 35 00	36 53 35 00		
d Suniebend	EdmontonAlta	30 00	26 25		
h Sunset	Regina Sask	9 00	2 91		
Sunnidale Corners		154 70 29 25	70 00 35 00		6 00
Sunny Bank		29 20 20 208 00	69 00		6 00
Sunny Isle	MackenzieSask	53 50	35 00		
Sunnymead	Qu'AppelleSask	47 50	35 00		
Sunnyside	Kings N.S	12 00 18 50	35 00 35 00		
Sunnyside	RistigoucheN.B C.BretonNorth&Vict N.S		35 00		
Sunshine	Huron, E.RO	4 00	35 00		
Surette Island	YarmouthN.S	79 48	36 00		
Surrey Centre	New WestminsterB.C Kings & AlbertN.B	95 00 $210 40$	$\begin{array}{c ccccccccccccccccccccccccccccccccccc$		13 00
Sussex-Portage	Kings & Albert N.B	10 00	35 00		
Sutherland	Essex, N.R O	67 79	35 00		
Sutherland's River	Pictou N.S	$\begin{array}{c ccccccccccccccccccccccccccccccccccc$	35 00 35 00		
Suthwyn	SelkirkM Algoma, W. RO		16 45		
f Sutherland	SaskatoonSask	69 00	11 12		
Sutorville	Lambton, E.R	124 25	45 00		
Sutton	St. John N.B Nipissing O	$\begin{array}{cccccccccccccccccccccccccccccccccccc$	35 00 35 00		
Swallowhurst	Edmonton Alta		35 00	1 63	
Swan Creek	Sunbury & Queens. N. B	48 15	35 00		
Swanson		105 85 50 52	35 00 35 00	4 53 ‡4 50	
Swansburg g Swannell		47 00	23 33	+1 00	
Swanson Bay		286 17	192 91		22 40
Swarthmore	BattlefordSask	279 00	107 00	24 66	13 00
Sweenyville	Oxford, S.R	172 15 16 00	73 00 35 00		
Sweet's Corners	Hants N.S	67 67	35 00		
Sweet's Corners	Leeds	65 00	35 00		
a Sweetland	LunenburgN.S	$\begin{array}{c} 9 & 00 \\ 22 & 20 \end{array}$	15 21 35 00		
Swindon	Grev. E.R.	436 70	127 00		
Switzerville	Lennox & Addington O	17 00	35 00		
*Sybil Cove	Chicoutimi & SaguenayQ	20 00	35 00 36 00		
Sydenham Place	7.08 A Ovened 12.10-0		ned 7 12.0		ned 1-8-08.

c Opened 1-1-09. d Opened 1-7-08. c Opened 12-10-08. f Opened 7-12-08. g Opened 1-8-08. h Opened 1-3-09. † Including \$15 night allowance. ‡ Including \$1.59 arrears forward allowance.

## APPENDIX D-Continued.

Name of Post Office.	Electoral District.	Revenue.	Salary (based on revenue of previous year).	Forward Allow- ance.	Rent Allow- ance.
		\$ cts.	\$ cts.	\$ cts.	\$ cts.
Sydney River Sykeston Sylvan bSylvan Lake Sylvan Valley Sylvan Valley b Sylvania Sylvester Synton	South Cape Breton N.S. S. C. Breton & Vict. N.S. Lambton, W.R. O. Middlesex, N.R. O. Red Deer. Alta Algoma, W.R. O. Antigonishe N.S. Prince Albert. Sask Pictou N.S. Kings & Albert N.B. Sunbury & Queens. N.B.	35 05 47 00 45 23 129 15 59 16 54 80 24 00 7 00 42 00 4 00 14 75	35 00 ‡47 00 35 00 60 00 35 00 35 00 35 00 3 20 35 00 35 00 35 00 30 00 30 00 30 00 30 00 30 00 30 00 30 00 30 00 30 00 30 00 30 00 30 00 30 00 30 00 30 00 30 00 30 00 30 00 30 00 30 00 30 00 30 00 30 00 30 00 30 00 30 00 30 00 30 00 30 00 30 00 30 00 30 00 30 00 30 00 30 00 30 00 30 00 30 00 30 00 30 00 30 00 30 00 30 00 30 00 30 00 30 00 30 00 30 00 30 00 30 00 30 00 30 00 30 00 30 00 30 00 30 00 30 00 30 00 30 00 30 00 30 00 30 00 30 00 30 00 30 00 30 00 30 00 30 00 30 00 30 00 30 00 30 00 30 00 30 00 30 00 30 00 30 00 30 00 30 00 30 00 30 00 30 00 30 00 30 00 30 00 30 00 30 00 30 00 30 00 30 00 30 00 30 00 30 00 30 00 30 00 30 00 30 00 30 00 30 00 30 00 30 00 30 00 30 00 30 00 30 00 30 00 30 00 30 00 30 00 30 00 30 00 30 00 30 00 30 00 30 00 30 00 30 00 30 00 30 00 30 00 30 00 30 00 30 00 30 00 30 00 30 00 30 00 30 00 30 00 30 00 30 00 30 00 30 00 30 00 30 00 30 00 30 00 30 00 30 00 30 00 30 00 30 00 30 00 30 00 30 00 30 00 30 00 30 00 30 00 30 00 30 00 30 00 30 00 30 00 30 00 30 00 30 00 30 00 30 00 30 00 30 00 30 00 30 00 30 00 30 00 30 00 30 00 30 00 30 00 30 00 30 00 30 00 30 00 30 00 30 00 30 00 30 00 30 00 30 00 30 00 30 00 30 00 30 00 30 00 30 00 30 00 30 00 30 00 30 00 30 00 30 00 30 00 30 00 30 00 30 00 30 00 30 00 30 00 30 00 30 00 30 00 30 00 30 00 30 00 30 00 30 00 30 00 30 00 30 00 30 00 30 00 30 00 30 00 30 00 30 00 30 00 30 00 30 00 30 00 30 00 30 00 30 00 30 00 30 00 30 00 30 00 30 00 30 00 30 00 30 00 30 00 30 00 30 00 30 00 30 00 30 00 30 00 30 00 30 00 30 00 30 00 30 00 30 00 30 00 30 00 30 00 30 00 30 00 30 00 30 00 30 00 30 00 30 00 30 00 30 00 30 00 30 00 30 00 30 00 30 00 30 00 30 00 30 00 30 00 30 00 30 00 30 00 30 00 30 00 30 00 30 00 30 00 30 00 30 00 30 00 30 00 30 00 30 00 30 00 30 00 30 00 30		
Tain Talbot. Talbot. Talbotville Roya! Tanarisk Tambling's Corners Tancook Island Tancred. Tancredea Tankville. Tansley Tantallon. Tapley's Mills Tapleytown Tapscot. Tarentorus. Tarantum Tarbert	Thunde B. & Rainy R. O Chicoutimi & Saguenay Q Yale & Cariboo B. C St. John's & tberville. Q Norfolk. O Red Deer Alta Elgin, W. R. O Dauphin M Middlesex, E. R. O Lunenburg. N. S Lambton, E. R. O Pontiac Q Westmorel.and N. B Halton O Halifax. N. S Carleton N. B Wentworth, S. R. O Calgary. Alta Algoma, W. R. O Queens. P. E. I Outliferin O	59 75 27 38 98 25 30 00 31 25 273 75 191 04 155 65 103 21 14 25 116 00 12 00 83 00 190 00 12 00 104 92 128 11 27 05 3 00 23 50	37 00 35 00 35 00 35 00 †46 66 92 00 82 00 82 00 48 00 52 00 35 00 42 00 478 00 37 00 47 00 57 00 35 00 35 00		6 00 6 00 6 00 6 00
Tarbot Tarrys. Taschereau. Tatamagouche Mountain. Tatehurst. Tatlock Taunton Tay Falls. Taylor. Taylorboro Taylorboro Tayloride Taylorville Taylorville Tay Mills Tay Settlement Tayside Teeterville Tehkumumah Telfer	North Cape Breton & Victoria.	34 50 45 00 203 00 30 00 99 00 65 50 82 00 26 25 40 75 39 18 42 50 23 91 28 85 44 00 59 95 68 50 23 43 132 90 20 90 63 00	35 00 ++45 00 83 00 59 00 35 00 42 50 35 00 *84 50 ++45 00 35 00 35 00 35 00 35 00 35 00 35 00 35 00 75 00 35 00 35 00 35 00 76 00 37 00 38 00 39 00 30 00 30 00 30 00 30 00 30 00 30 00 30 00 30 00 30 00 30 00 30 00 30 00 30 00 30 00 30 00 30 00 30 00 30 00 30 00 30 00 30 00 30 00 30 00 30 00 30 00 30 00 30 00 30 00 30 00 30 00 30 00 30 00 30 00 30 00 30 00 30 00 30 00 30 00 30 00 30 00 30 00 30 00 30 00 30 00 30 00 30 00 30 00 30 00 30 00 30 00 30 00 30 00 30 00 30 00 30 00 30 00 30 00 30 00 30 00 30 00 30 00 30 00 30 00 30 00 30 00 30 00 30 00 30 00 30 00 30 00 30 00 30 00 30 00 30 00 30 00 30 00 30 00 30 00 30 00 30 00 30 00 30 00 30 00 30 00 30 00 30 00 30 00 30 00 30 00 30 00 30 00 30 00 30 00 30 00 30 00 30 00 30 00 30 00 30 00 30 00 30 00 30 00 30 00 30 00 30 00 30 00 30 00 30 00 30 00 30 00 30 00 30 00 30 00 30 00 30 00 30 00 30 00 30 00 30 00 30 00 30 00 30 00 30 00 30 00 30 00 30 00 30 00 30 00 30 00 30 00 30 00 30 00 30 00 30 00 30 00 30 00 30 00 30 00 30 00 30 00 30 00 30 00 30 00 30 00 30 00 30 00 30 00 30 00 30 00 30 00 30 00 30 00 30 00 30 00 30 00 30 00 30 00 30 00 30 00 30 00 30 00 30 00 30 00 30 00 30 00 30 00 30 00 30 00 30 00 30 00 30 00 30 00 30 00 30 00 30 00 30 00 30 00 30 00 30 00 30 00 30 00 30 00 30 00 30 00 30 00 30 00 30 00 30 00 30 00 30 00 30 00 30 00 30 00 30 00 30 00 30 00 30 00 30 00 30 00 30 00 30 00 30 00 30 00 30 00 30 00 30 00 30 00 30 00 30 00 30 00 30 00 30 00 30 00 30 00 30 00 30 00 30 00 30 00 30 00 30 00 30 00 30 00 30 00 30 00 30 00 30 00 30 00 30 00 30 00 30 00 30 00 30 00 30 00 30 00 30 00 30 00 30 00 30 00 30 00 30 00 30 00 30 00 30 00 30 00 30 00 30 00 30 00 30 00 30 00 30 00 30 00 30 00 30 00 30 00 30 00 30 00 30 00 30 00 30 00 30 00 30 00 30 00 30 00 30 00 30 00 30 00 30 00 30 0	6 00 3 00 68 75	9 50 6 00

b Opened 27-2-09. † Including \$11.66 night allowance, \$1.66 of which is arrears. d Including \$5 night allowance. † Including \$10 night allowance. ‡ Including \$12 night allowance. c Late Bleakmore. a Opened 1-9-08. * Including \$22.50 night allowance.

## APPENDIX D-Continued.

Petford						
Petford	Name of Post Office.	Electoral District.	Revenue.	(based on revenue of previous	Allow-	Allow-
Felfordville			\$ ets.	S cts.	\$ cts.	\$ cts.
Femple   York   N.B   56 00   35 00	Telford					
Cempleton	*Temagami Park	Nipissing	# C OD	95 00		
Femplo						
Fenily   Dauphin   M   303 81   3103 33   13 00     Penley Bay   Algoma, W.R.   O   54 50   33 00     Penecape   Hants   X.S.   71 11   44 100     Pen Mile Greek   St. John   N.B.   50 75   37 50     Pen Mile House   Queens   N.B.   50 75   37 50     Pen Mile House   Queens   P.E.   25 00   35 00     Pennant's Cove   Kings & Albert   N.B.   34 50   35 00     Pennant's Cove   Kings & Albert   N.B.   34 50   35 00     Pennant's Cove   Kings & Albert   N.B.   34 50   35 00     Pennant's Cove   Lanark, S.R.   O   0 0 0   35 00     Pernant's Cove   Lanark, S.R.   O   0 0 0   35 00     Pernant's Cove   Davis   O   0   0     Pernant's Cove   Davis   O   0   0     Pernant's Cove   Davis   O   0   0   0     Pernant's Cove   Davis   O   0   0   0     Pernant's Cove   Davis   O   0   0   0     Pernant's Cove   Davis   O   0   0   0     Pernant's Cove   Davis   O   0   0   0   0     Pernant's Cove   Davis   O   0   0   0   0     Pernant's Cove   Davis   O   0   0   0   0   0     Pernant's Cove   Davis   O   0   0   0   0   0     Pernant's Cove   Davis   O   0   0   0   0   0   0     Pernant's Cove   Davis   O   0   0   0   0   0   0   0     Pernant's Cove   Davis   O   0   0   0   0   0   0   0   0     Pernant's Cove   Davis   O   0   0   0   0   0   0   0   0   0						
Fenily Bay	Tenby					
Fene Cape	Tenby Bay					
Fen Mile Creek	Tenecape		71 11	41 00		
Fennat's Cove.	Ten Mile Creek	St. JohnN.B				
Centry   Centry   Centry   Centry   Centry   Centry   Centry   Centry   Centry   Centry   Centry   Centry   Centry   Centry   Centry   Centry   Centry   Centry   Centry   Centry   Centry   Centry   Centry   Centry   Centry   Centry   Centry   Centry   Centry   Centry   Centry   Centry   Centry   Centry   Centry   Centry   Centry   Centry   Centry   Centry   Centry   Centry   Centry   Centry   Centry   Centry   Centry   Centry   Centry   Centry   Centry   Centry   Centry   Centry   Centry   Centry   Centry   Centry   Centry   Centry   Centry   Centry   Centry   Centry   Centry   Centry   Centry   Centry   Centry   Centry   Centry   Centry   Centry   Centry   Centry   Centry   Centry   Centry   Centry   Centry   Centry   Centry   Centry   Centry   Centry   Centry   Centry   Centry   Centry   Centry   Centry   Centry   Centry   Centry   Centry   Centry   Centry   Centry   Centry   Centry   Centry   Centry   Centry   Centry   Centry   Centry   Centry   Centry   Centry   Centry   Centry   Centry   Centry   Centry   Centry   Centry   Centry   Centry   Centry   Centry   Centry   Centry   Centry   Centry   Centry   Centry   Centry   Centry   Centry   Centry   Centry   Centry   Centry   Centry   Centry   Centry   Centry   Centry   Centry   Centry   Centry   Centry   Centry   Centry   Centry   Centry   Centry   Centry   Centry   Centry   Centry   Centry   Centry   Centry   Centry   Centry   Centry   Centry   Centry   Centry   Centry   Centry   Centry   Centry   Centry   Centry   Centry   Centry   Centry   Centry   Centry   Centry   Centry   Centry   Centry   Centry   Centry   Centry   Centry   Centry   Centry   Centry   Centry   Centry   Centry   Centry   Centry   Centry   Centry   Centry   Centry   Centry   Centry   Centry   Centry   Centry   Centry   Centry   Centry   Centry   Centry   Centry   Centry   Centry   Centry   Centry   Centry   Centry   Centry   Centry   Centry   Centry   Centry   Centry   Centry   Centry   Centry   Centry   Centry   Centry   Centry   Centry   Centry   Centry   Centry   Centry   Centry   C	Ten Mile House	Queens				
Fereine Bay	Tennant's Cove					
Ferminus		Lanark, S.R				
Ferra Cotta.		Lambton W R				
Ferra Nova		Peel O			4 00	6 90
Ferra Nova		Dufferin				
Ferra Nova		South Cape Breton. N.S.				
Essier	Terra Nova	New WestminsterB.C				
Peston	<i>b</i> Terrow					
Tête à Gauche River (North Side)						
Tete à Gauche River (South Side)						
Chicoutimi & Saguenay Q						
Tetreanville			21 00			
Teviotdale			113 95	65 00		6 00
Fewkesbury         Québec         Q         3 00         35 00           Fexas River         York         N.B         36 25         35 00           Forezarton         Moosejaw         Sask         15 00         17 50           Fhacker         Assa         Sask         60 70         35 00           Fhames         Selkirk         M         22 68         35 00           Fhames Road         Huron, S.R.         O         53 00         35 00           Fhames Road         Huron, S.R.         O         13 75         26 25           Fhe Barony.         York         N.B         31 25         35 00           I'The Buffs         Kings & Albert         N.B         23 00         16 07           The Buffs         Kings & Albert         N.B         30 00         6 00           The Gap.         Calgary         Alta         113 50         70 00         6 00           The Gap.         Calgary         Alta         113 50         70 00         6 00           The Gap.         Calgary         Alta         113 50         70 00         6 00           The Gap.         Calgary         Alta         113 50         70 00         6 00	eTeviotdale			3 33		
Tezarton   Moosejaw   Sask   15 00   17 50     Phacker   Assa   Sask   60 70   35 00     Phalberg   Selkirk   M   22 68   35 00     Phames Road   Huron, S.R.   O   53 00   35 00     Thanet   Hastings, E.R.   O   13 75   26 25     The Barony   York   N.B   31 25   35 00     The Bluffs   Kings & Albert   N.B   23 00   16 07     The Falls   Colchester   N.S   75 00   35 00     The Gap   Calgary   Alta   113 50   70 00   6 00     Phe Gades   Westmoreland   N.B   38 91   35 00     Phe Grange   Peel   O   28 77   35 00     The Grant   Kings & Albert   N.B   31 03 35 00     The Grove   Middlesex, E.R.   O   17 80   35 00     The Gully   Northumberland W.R.O   70 25   35 00     The Hawk   Shelburne & Queens   N.S   97 75   35 00     The Lake   Russell   O   91 55   58 00   6 00     The Landing   Portage la Prairie   M   164 50   91 00   6 00     The Lodge   Lunenburg   N.S   21 00   35 00     The Marles   Dufferin   O   30 52   35 00     The Marles   Dufferin   O   30 52   35 00     The Narrows   Dauphin   M   50 49   35 00     The Pas   Lennox & Addington   O   18 0   35 00     The Points, West Bay   Richmond   N.S   38 50   445 00     The Range   Sunbury & Queens   N.B   168   43 00     The Ridge   Hastings, W.R.   O   83 05   37 00     The Ridge   Hastings, W.R.   O   83 05   37 00     The Ridge   Hastings, W.R.   O   83 05   37 00     The Ridge   Hastings, W.R.   O   83 05   37 00     The Ridge   Hastings, W.R.   O   83 05   37 00     The Ridge   Hastings, W.R.   O   83 05   37 00     The Ridge   Hastings, W.R.   O   83 05   37 00     The Ridge   Hastings, W.R.   O   83 05   37 00     The Ridge   Hastings, W.R.   O   83 05   37 00     The Ridge   Hastings, W.R.   O   83 05   37 00     The Ridge   Hastings, W.R.   O   83 05   37 00     The Ridge   Hastings, W.R.   O   83 05   37 00     The Ridge   Hastings, W.R.   O   83 05   37 00     The Ridge   Hastings, W.R.   O   83 05   37 00     The Ridge   Hastings, W.R.   O   83 05   37 00     The Ridge   Hastings, W.R.   O   83 05   37 00     The Ridge   Hastings, W.R.	Tewkesbury	QuébecQ				
Thacker		YorkN.B				
Finalberg		Moosejaw,Sask				
Figure   Figure   Figure   Figure   Figure   Figure   Figure   Figure   Figure   Figure   Figure   Figure   Figure   Figure   Figure   Figure   Figure   Figure   Figure   Figure   Figure   Figure   Figure   Figure   Figure   Figure   Figure   Figure   Figure   Figure   Figure   Figure   Figure   Figure   Figure   Figure   Figure   Figure   Figure   Figure   Figure   Figure   Figure   Figure   Figure   Figure   Figure   Figure   Figure   Figure   Figure   Figure   Figure   Figure   Figure   Figure   Figure   Figure   Figure   Figure   Figure   Figure   Figure   Figure   Figure   Figure   Figure   Figure   Figure   Figure   Figure   Figure   Figure   Figure   Figure   Figure   Figure   Figure   Figure   Figure   Figure   Figure   Figure   Figure   Figure   Figure   Figure   Figure   Figure   Figure   Figure   Figure   Figure   Figure   Figure   Figure   Figure   Figure   Figure   Figure   Figure   Figure   Figure   Figure   Figure   Figure   Figure   Figure   Figure   Figure   Figure   Figure   Figure   Figure   Figure   Figure   Figure   Figure   Figure   Figure   Figure   Figure   Figure   Figure   Figure   Figure   Figure   Figure   Figure   Figure   Figure   Figure   Figure   Figure   Figure   Figure   Figure   Figure   Figure   Figure   Figure   Figure   Figure   Figure   Figure   Figure   Figure   Figure   Figure   Figure   Figure   Figure   Figure   Figure   Figure   Figure   Figure   Figure   Figure   Figure   Figure   Figure   Figure   Figure   Figure   Figure   Figure   Figure   Figure   Figure   Figure   Figure   Figure   Figure   Figure   Figure   Figure   Figure   Figure   Figure   Figure   Figure   Figure   Figure   Figure   Figure   Figure   Figure   Figure   Figure   Figure   Figure   Figure   Figure   Figure   Figure   Figure   Figure   Figure   Figure   Figure   Figure   Figure   Figure   Figure   Figure   Figure   Figure   Figure   Figure   Figure   Figure   Figure   Figure   Figure   Figure   Figure   Figure   Figure   Figure   Figure   Figure   Figure   Figure   Figure   Figure   Figure   F	Thatker		99 68			
Thanet.	Thames Road	Huron S R				
Fine Barony.         York         N B Barony.         31 25         35 00         7           IThe Bluffs         Kings & Albert         N B         23 00         16 07         7           The Falls         Colchester         N S         75 00         35 00         600           The Gap.         Calgary         Alta         113 50         70 00         6 00           Phe Gap.         Calgary         Alta         113 50         70 00         6 00           Phe Gore         Middlesex         E.R.         0         35 05         35 00         6 00           Phe Grange.         Peel.         0         28 77         35 00         6 0         70         70         70         70         70         70         70         70         70         70         70         70         70         70         70         70         70         70         70         70         70         70         70         70         70         70         70         70         70         70         70         70         70         70         70         70         70         70         70         70         70         70         70         70         70	f Thanet.	Hastings, E.RO				
The Bluffs	The Barony	YorkN.B				
The Gap.         Calgary.         Alta         113 50         70 00         6 00           The Glades         Westmoreland.         N.B.         38 91         35 00            The Gore.         Middlesex, E.R.         0         35 05         35 00            The Grange.         Peel.         0         28 77         35 00            The Grant.         Kings & Albert.         N.B.         31 00         35 00            The Grove.         Middlesex, E.R.         0         17 80         35 00            The Gully.         Northumberland W.R.O.         70 25         35 00            The Hawk         Shelburne & Queens. N.S.         97 75         35 00            The Lake         Russell.         0         91 55         58 00         6 00           The Lading.         Portage la Prairie.         M.         161 50         91 00         6 00           The Lodge.         Lunenburg.         N.S.         21 00         35 00            The Lodge.         Lunenburg.         N.S.         13 00         35 00            The Maples.         Dufferin.         0	d The Bluffs	Kings & AlbertN.B				
Fine Glades         Westmoreland.         N.B.         38 91         35 00           The Gore         Middlesex, E.R.         0         35 05         35 00           Fine Grange.         Peel.         0         28 77         35 00           Fine Grant.         Kings & Albert.         N.B.         31 00         35 00           Fine Grant.         Kings & Albert.         N.B.         31 00         35 00           Fine Grant.         Middlesex, E.R.         0         17 80         35 00           Fine Grant.         Middlesex, E.R.         0         17 80         35 00           Fine Grant.         Middlesex, E.R.         0         17 80         35 00           Fine Grant.         Northumberland W.R.         0         25 35 00           Fine Hawk         Shelburne & Queens. N.S.         97 75         35 00           Fine Lake         Russell.         0         91 55         58 00         6 00           Fine Lake         Russell.         0         91 55         58 00         6 00           Fine Lake         Russell.         0         91 55         58 00         6 00           Fine Lodge         Lunenburg.         N.S.         13 00         35 00	The Falls					
The Grange.         Peel.         O         28 77         35 00           Fre Grant.         Kings & Albert.         N.B         51 00         35 00           The Grave.         Middlesex, E.R.         0         17 80         35 00           The Gully.         Northumberland W.R.O         70 25         35 00           The Hawk.         Shelburne & Queens. N.S.         97 75         35 00           The Lake.         Russell.         0         91 55         58 00         6 00           The Landing.         Portage la Prairie.         M         164 50         91 00         6 00           The Lodge.         Lunenburg.         N.S.         21 00         35 00         0           The Long Stretch.         Inverness.         N.S.         13 00         35 00         0           The Maples.         Dufferin.         0         30 52         35 00         0           The Narrows.         Dauphin.         M         50 49         35 00         0           The Pas.         Mackenzie.         Sask.         91 12         41 00         5 00           The Pines.         Lennox & Addington. 0         26 80         35 00         0           The Points, West Bay.	The Gap	CalgaryAlta				6 00
The Grange.         Peel.         O         28 77         35 00           Fre Grant.         Kings & Albert.         N.B         51 00         35 00           The Grave.         Middlesex, E.R.         0         17 80         35 00           The Gully.         Northumberland W.R.O         70 25         35 00           The Hawk.         Shelburne & Queens. N.S.         97 75         35 00           The Lake.         Russell.         0         91 55         58 00         6 00           The Landing.         Portage la Prairie.         M         164 50         91 00         6 00           The Lodge.         Lunenburg.         N.S.         21 00         35 00         0           The Long Stretch.         Inverness.         N.S.         13 00         35 00         0           The Maples.         Dufferin.         0         30 52         35 00         0           The Narrows.         Dauphin.         M         50 49         35 00         0           The Pas.         Mackenzie.         Sask.         91 12         41 00         5 00           The Pines.         Lennox & Addington. 0         26 80         35 00         0           The Points, West Bay.	The Glades	WestmorelandN.B				
The Grant         Kings & Albert         N.B         31 00         35 00           The Grove         Middlesex, E.R.         0         17 80         35 00           The Gully         Northumberland W.R.O         70 25         35 00           The Hawk         Shelburne & Queens, N.S         97 75         35 00           The Lake         Russell         0         91 55         58 00         6 00           The Lading         Portage la Prairie         M         164 50         91 00         6 00           The Lodge         Lunenburg         N.S         21 00         35 00         6 00           The Long Stretch         Inverness         N.S         13 00         35 00         6 00           The Marrows         Dufferin         0         30 52         35 00         6 00           The Narrows         Dauphin         M         50 49         35 00         6 00           The Pas         Mackenzie         Sask         91 12         41 00         5 00           The Pines         Lennox & Addington         0         26 80         35 00         60           The Points, West Bay         Richmond         N.S         38 50         445 00         60		Pool				
The Grove         Middlesex, E.R.         0         17 80         35 00           The Gully         Northunberland W.R.O         70 25         35 00         The Hawk           The Hawk         Shelburne & Queens, N.S         97 75         35 00         The Landing           The Landing         Portage la Prairie         M         164 50         91 00         6 00           The Lodge         Lunenburg         N.S         21 00         35 00         The Long Stretch         Inverness         N S         13 00         35 00         The Maples         Dufferin         O         30 52         35 00         O         The Narrows         Dauphin         M         50 49         35 00         The Pas         Mackenzie         Sask         91 12         41 00         5 00         The Pines         Lennox & Addington         O         26 80         35 00         The Pines         In the Pines         In the Pines         In the Pines         In the Pines         In the Pines         In the Pines         In the Pines         In the Pines         In the Pines         In the Pines         In the Pines         In the Pines         In the Pines         In the Pines         In the Pines         In the Pines         In the Pines         In the Pines         In the Pines         In the Pines						
The Gully         Northumberland W.R. O         70 25         35 00           The Hawk         Shelburne & Queens N.S         97 75         35 00           The Lake         Russell         0         91 55         58 00         6 00           The Landing         Portage la Prairie         M         164 50         91 00         6 00           The Lodge         Lunenburg         N.S         21 00         35 00         10           The Long Stretch         Inverness         N.S         13 00         35 00         10           The Maples         Dufferin         0         30 52         35 00         10           The Narrows         Dauphin         M         50 49         35 00         10           The Pas         Mackenzie         Sask         91 12         41 00         5 00           The Pines         Lennox & Addington         0         26 80         35 00           The Points, West Bay         Richmond         N.S         38 50         †45 00           The Range         Sunbury & Queens         N.B         16 8         43 00           The Ridge         Hastings, W.R         0         83 05         37 00						
The Hawk       Shelburne & Queens. N.S       97 75       35 00         The Lake       Russell       0       91 55       58 00       6 00         The Landing       Portage la Prairie       M       161 50       91 00       6 00         The Lodge       Lunenburg       N.S       21 00       35 00       00         The Long Stretch       Inverness       N.S       13 00       35 00       00         The Maples       Dufferin       0       30 52       35 00       00         The Narrows       Dauphin       M       50 49       35 00       00         The Pas       Mackenzie       Sask       91 12       41 00       5 00         The Pines       Lennox & Addington       0       26 80       35 00         The Points, West Bay       Richmond       N.S       38 50       †45 00         The Range       Sunbury & Queens       N.B       81 68       43 00         The riault       Gloncester       N.B       22 00       35 00         The Ridge       Hastings, W.R       0       83 05       37 00		Northumberland W.R., O		35 00		
The Lake       Russell       0       91 55       58 00       6 00         The Landing       Portage la Prairie       M       164 50       91 00       6 00         The Lodge       Lunenburg       N.S       21 00       35 00          The Long Stretch       Inverness       N.S       13 00       35 00          The Maples       Dufferin       0       30 52       35 00          The Narrows       Dauphin       M       50 49       35 00          The Pas       Mackenzie       Sask       91 12       41 00       5 00          The Pines       Lænnox & Addington       0       26 80       35 00          The Points, West Bay       Richmond       N.S       38 50       +45 00          The Range       Sunbury & Queens       N.B       12 00       35 00          The Ridge       Hastings, W.R       0       83 05       37 00	The Hawk	Shelburne & QueensN.S				
The Lodge         Lunenburg         N.S         21 00         35 00           The Long Stretch         Inverness         N S         13 00         35 00           The Maples         Dufferin         0         30 52         35 00           The Narrows         Dauphin         M         50 49         35 00           The Pas         Mackenzie         Sask         91 12         41 00         5 00           The Pines         Lænnox & Addington         0         26 80         35 00           The Points, West Bay         Richmond         N.S         38 50         +45 00           The Range         Sunbury & Queens         N.B         16 8         43 00           Thériault         Gloucester         N.B         22 00         35 00           The Ridge         Hastings, W.R         0         83 05         37 00	The Lake	Russell				
The Long Stretch.       Inverness       X S       13 00       35 00         The Maples       Dufferin       .0       30 52       35 00         The Narrows       Dauphin       .M       50 49       35 00         Fhe Pas       Mackenzie       Sask       91 12       41 00       5 00         The Pines       Lennox & Addington       0       26 80       35 00          The Points, West Bay       Richmond       N.S       38 50       †45 00          The Range       Sunbury & Queens       N.B       18 68       43 00          Theriault       Gloncester       N.B       22 00       35 00          The Ridge       Hastings, W.R       0       83 05       37 00	The Landing	l'ortage la l'rairieM				
File Maples         Dufferin         O         30 52         35 00           The Narrows         Dauphin         M         50 49         35 00           Fhe Pas         Mackenzie         Sask         91 12         41 00         5 00           The Pines         Lennox & Addington         0         26 80         35 00           The Points, West Bay         Richmond         N.8         38 50         †45 00           The Range         Sunbury & Queens         N.B         81 68         43 00           Thériault         Gloncester         N.B         22 00         35 00           The Ridge         Hastings, W.R         0         83 05         37 00	The Long Strutch	Inverses				
The Narrows         Dauphin         M         50 49         35 00           Fhe Pas         Mackenzie         Sask         91 12         41 00         5 00           Fhe Pines         Lennox & Addington         0         26 80         35 00         35 00           The Points, West Bay         Richmond         N.S         38 50         +45 00         15 00           Fhe Range         Sunbury & Queens         N.B         81 68         43 00         43 00           Theriault         Gloncester         N.B         22 00         35 00         35 00           The Ridge         Hastings, W.R         0         83 05         37 00	The Maples	Dufferin				
The Pines         Lennox & Addington . O         26 80         35 00           The Points, West Bay         Richmond . N.8         38 50         +45 00           The Range         Sunbury & Queens . N.B         81 68         43 00           Thériault         Gloucester . N.B         22 00         35 00           The Ridge         Hastings, W.R O         83 05         37 00						
The Pines         Lennox & Addington . O         26 80         35 00           The Points, West Bay         Richmond . N.8         38 50         +45 00           The Range         Sunbury & Queens . N.B         81 68         43 00           Thériault         Gloucester . N.B         22 00         35 00           The Ridge         Hastings, W.R O         83 05         37 00	The Pas.	Mackenzie Sask			5 00	
The Points, West Bay       Richmond       N.8       38 50       †45 00          The Range       Sunbury & Queens       N.B       81 68       43 00          Thériault       Gloucester       N.B       22 00       35 00          The Ridge       Hastings, W.R       0       83 05       37 00						
Fhe Range         Sunbury & Queens         N.B         81 68         43 00           Thériault         Gloncester         N.B         22 00         35 90           The Ridge         Hastings, W.R         O         83 05         37 00	The Points, West Bay	RichmondN.S				
The Ridge Hastings, W.R 83 05 3, 00	The Range	Sunbury & Queens N. B				
	The Diles	Heatings W.P.				
* C						

^{*} Summer office. b Opened 15-6-08; closed 31-12-08. c Opened 1-10-08. d Opened 16-10-08. e Closed 1-5-08. f Closed 1-1-09. g Including \$3.33 night allowance. ++ Including \$10 night allowance. ++ Including \$10 night allowance.

# APPENDIX D-Continued.

Non-Accounting Post Offices—Revenue, Salaries and Allowances—Continued.

Non-Accounting 1 ost on					
Name of Post Office.	Electoral District.	Revenue.	Salary (based on revenue of previous year).	Forward Allowance.	Rent Allow- ance.
		\$ cts.	\$ ets.	\$ cts.	\$ cts.
he Slash	Algoma, E.R	26 25	35 00		
he Willows	NorthumberlandN.B	26 80	35 00		
'hibodeau ···········	Lotbinière Q	112 27 31 00	44 00 35 00		
hibeauville	Richmond N.S Macleod Alta	85 51	35 00	1 50	
high Hillhingvalla	SallcoatsSask	16 00	35 00		
Thistle	Grey, S.R0	15 00	35 00 60 00		6 00
histletown	York, C.RO	$\begin{array}{cccccccccccccccccccccccccccccccccccc$	46 00		
Thivierge	Bonaventure Q York N.B		35 00		
Thomaston	Kings & Albert N.B	11 00	35 00		
Chompsonville	Simcoe, S.R	71 00	35 00 35 00		
${ m Chornbrook} \ldots \ldots \ldots \ldots \ldots \ldots \ldots$	Kings & Albert N.B Pontiac Q		35 00		
Thornby Thorn Centre	PontiacQ	15 24	35 00		
Chorncliffe	Kent. E.R	04 20	36 00		
$\Gamma$ horndyke	QueensP.E.I	14 00 93 75	35 00 40 00		
Thorne's Cove	Annapolis N.S Sunbury & Queens N.B		35 00		
Thornetown Thornloe	Nipissing0	256 35	76 00	3 00	6 00
Thornyhurst	Lambton, W.R	21 50	35 00		
Thorpe	Lennox & Addington	41 00	35 00 ‡35 67		
Thorsby	Strathcona Alta Victoria N. E		35 00		
Three Brooks	Pictou	5 21 90	35 00		
Three Fathom Harbour	. Halifax	37 00	35 00	51 50	13 00
Three Hills	.   Red Deer Alta	204 00	118 00 35 00	51 50	
Three Lakes	Beauce	173 50	74 00		
Three Mile Plains Throoptown	. Grenville C	2 00	35 00		
Thrums	Kootenay B.C.	74 00	145 00		
Thunder Creek	. Moosejaw Sask	ζ] - 52 40	35 00 35 00		
Thunder Hill	Dauphin M. Kootenay	17 00			
Thunder Hill Thunder River	Chicoutimi & Saguenay	80 79	††47 <b>0</b> 0		
Thurlow	. Comox-AtlinB.C	) 109 Z0			. 9 50
a Thwaites	. Nipissing	$\begin{array}{c c} 30 & 00 \\ 208 & 50 \end{array}$			
Tichborne	Frontenac		35 00		
Tiddville Tidnish Bridge	Westmoreland N. I	3 121 50	61 00		
Tilley	. Victoria N. J	B 48 50			
Tilley	Leeds	38 00 k 36 85			
Tilly	The state of the state of the state of the state of the state of the state of the state of the state of the state of the state of the state of the state of the state of the state of the state of the state of the state of the state of the state of the state of the state of the state of the state of the state of the state of the state of the state of the state of the state of the state of the state of the state of the state of the state of the state of the state of the state of the state of the state of the state of the state of the state of the state of the state of the state of the state of the state of the state of the state of the state of the state of the state of the state of the state of the state of the state of the state of the state of the state of the state of the state of the state of the state of the state of the state of the state of the state of the state of the state of the state of the state of the state of the state of the state of the state of the state of the state of the state of the state of the state of the state of the state of the state of the state of the state of the state of the state of the state of the state of the state of the state of the state of the state of the state of the state of the state of the state of the state of the state of the state of the state of the state of the state of the state of the state of the state of the state of the state of the state of the state of the state of the state of the state of the state of the state of the state of the state of the state of the state of the state of the state of the state of the state of the state of the state of the state of the state of the state of the state of the state of the state of the state of the state of the state of the state of the state of the state of the state of the state of the state of the state of the state of the state of the state of the state of the state of the state of the state of the state of the state of the state of the state of the state of the state of the state of the state of the state of the s		35 00		
Timberland	. New Westminster B.C	C 57 52			
Timber River	. Westmoreland		35 00		
*Timiskaming	. Pontiac		35 00		
Tinchebray Tindastoll		a 28 75	35 00	) [	
e Tingley	Kings & AlbertN.	B 11 50	35 00		
Tintern	Lincoln	U 134 53		)	
Tiny Tioga	. Mackenzie Sas Simcoe, S.R	0 168 00			0.00
	SaltcoatsSas	k 24 15	35 00	)	
Tiree	. Dancoata			a (	1
Tiree	Richmond & Wolfe	Q = 45 23			
Tiree. Titus Station. Titusville	Richmond & Wolfe Kings & AlbertN.	$egin{array}{cccc} Q & 45 & 25 \ B & 108 & 70 \ \end{array}$	)   +++44 00	)	. 13 00
Tiree	Richmond & Wolfe Kings & AlbertN. Bruce, N.R	$egin{array}{cccc} Q & 45 & 25 \ B & 108 & 70 \ \end{array}$	107 00	)	13 00

a Opened 1-7-08. † Including \$10 night allowance. †† Including \$12 night allowance. ‡ Including 67 cts. arrears. *Summer Office. e Late Midway. p Including \$24 night allowance. ††† Including \$4 special salary allowance.

# APPENDIX D-Continued.

NON-ACCOUNTING Post Offices—Revenue, Salaries and Allowances—Continued.

Name of Post Office.	Electoral District.	Revenue.	Salary (based on revenue of previous year.)	Forward Allow- ance,	Rent Allow- ance.
		S ets.	\$ ets.	\$ cts.	\$ cts.
Todd Inlet	NanaimoB.C	263 62	133 00		13 00
a Tofino	Comox-Atlin,B.C	48 50 63 83	5 83 23 33		
b Tolman	Red DeerAlta ComptonQ	20 00	35 00		
Tomahawk	Edmonton Alta	117 50	45 00		
Tompkins	MoosejawSask	331 85 4 00	99 50 35 00		6 00
Tompkinsville	GuysboroughN.S PictouN.S	40 00	35 00		
Toney River	Pictou	25 00	35 00		
Tongue Creek	Macleod	20 00 17 50	35 00 35 00		
Tooleton	Kings & Albert N.B Grey, S.R O	20 01	35 00		
Topping	Perth, N.RO	26 25	35 00		
Torbay	GuysboroughN.S	60 40 142 10	35 00 97 00		6 00
Torbrook	AnnapolisN.S AnnapolisN.S	50 20	36 00		
Torbrook Mines	Annapolis N.S	264 51	130 50		
Tormore	York, C.R O	30 45	35 00		
Toronto sub-office No. 36	Toronto WestO	++++	+		
Totonka	MarquetteM	2 00	35 00		10.00
Touchwood Hills	HumboldtSask	142 39 29 00	193 00 14 58		19 00
c Touffe des Pins		55 00	35 00		
Tourigny	Drummond & Artha'ka. Q	19 16	35 00		
Tower Hill		26 86 135 00	35 00 47 00		3 00
Townsend Centre	Norfolk	123 10	58 00		6 00
Toy's Hill	Dundas	35 60	35 00		
Tracadie Cross	Queens	47 16 4 00	35 00 35 00	6 00	
Tracey's Mills	Carleton, N.B		42 50		
Traceyville	Sunbury & Queens N. B	9 00	35 00	************	19.00
Trafalgar			$\begin{array}{cccccccccccccccccccccccccccccccccccc$		13 00
Trafalgar. Trafford		5 00	35 00		
Tralee	Wellington, N.R O		35 00		
Tramore	Renfrew, S.R	62 14 48 40	35 00 35 00		
Traveller's Rest	Grev. S. R	38.00	35 00		
Traynor	Battleford Sask	54 28	35 00		
Trecastle		25 00 86 70	35 00 35 00		
Tregarva. Tremont	Kings	20 00	35 00		
Trenholm	Drummond & Artha'ka.Q	82 55	44 00		
Trent Bridge	Northumberland, E.R., O	136 09 149 64	60 00 69 00		
Trenville Trevelyan	Red DeerAlta	24 50	35 00		
Trilby	QueensP.E.I	22 50	35 00		
Tring	VictoriaAlta	25 01	29 16 35 00	1 13	
Tristram	Rod Door Alta	28 20	35 00		
*Triton Fishing Club	QuébecQ	27 00	26 00		
*Triton Fishing Club  7 Triwood  7 Trois Pistoles Est	Kootenay B.C	90 65	27 79		
e Trois Pistoles Est Trois Saumons	Temiscouata Q	15 70 109 75	2 91 46 00		
Trois Saumons Station			35 00		
Trottier	Drummond & Artha'ka. (	52 30	35 00		

a Opened 1-2-09. b Opened 1-8-08. c Opened 1-11-08. d Opened 23-2-09. ‡ For Revenue, &c., see Appendix C, under Toronto sub-offices. * Summer office. q Opened 15-6-08. c Opened 1-3-09. a Opened 1-6-08.

# APPENDIX D-Continued.

•					
Name of Post Office.	Electoral District.	Revenue.	Salary (based on revenue of previous year).	Forward Allow- ance.	Rent Allow- ance.
		\$ cts.	\$ cts.	\$ cts.	\$ cts
Frout Brook	  NorthumberlandN.B	32 00	35 00		
rout Brook	Drummond & Artha'ka.Q	83 75 34 50	43 50 35 00		3 00
rout Brook	South Cape BretonN.S Parry Sound	50 70	35 00		
rout Lake	Huntingdon Q	110 75	62 00		6 00
rout River	Huntingdon Q Inverness N.S	45 00	35 00		
rout Stream	GloucesterN.B	38 75 243 50	35 00 88 00		6 00
roy	WentworthO InvernessN.S	22 00	35 00		
ruemanville	CumberlandN.S	44 70	35 00		
'ruax	Qu'AppelleSask	$\begin{array}{c ccccccccccccccccccccccccccccccccccc$	35 00 35 00	10 00	
luam	Simcoe, S.RO Hastings, W.RO	50 25	35 00	10 00	
'uftsville	Yale & CaribooB.C	107 10	66 00		6 0
'ullesville	MoosejawSask	223 42	68 00 35 00	3 00	6 0
ullochgorum	Châteauguay Q Saltcoats Sask	61 00 58 36	35 00		
'ullymet'umbell	MarquetteM	20 46	35 00		
Tunstall Bay	Comox-AtlinB.C	42 50	5 83		
Supper	DauphinM	4 00 141 00	35 00 82 00		
Supperville	Annapolis N.S Algoma, E.R O	177 86	76 00		6 0
Turbine	Lotbiniere V	40.10	22 01		
Curgeon	BellechasseQ	20 00	35 00 77 00		
furgoose	NanaimoB.C AssaSask	178 50 37 00	35 00		
Furner Furnhill	Mooseiaw Sask	25 40	35 00		
Curnerville	Kent, E.R	88 05	48 00 44 00		
Curriff	Hastings, E.R	87 55 70 25	37 00	10 00	
Furtle Creek	Parry Sound O	33 00	35 00		
Turtle Mountain	SourisM	27 00	35 00		
Curtle River	Dauphin	$\begin{array}{c ccccccccccccccccccccccccccccccccccc$	35 00 85 00		6 (
Cuscarora			35 00		
Tutela	Brant	432 87	35 00	į	
'weedside	. Wentworth		35 00 35 00		
Tweedside	YorkN.B MacleedAlta		55 00		
Twin Elm	CarletonO	73 00	35 00		
wo Creeks	. Marquette M	35 00	35 00 35 00		
Cwo Islands	$\begin{array}{cccccccccccccccccccccccccccccccccccc$	58 75	37 50		
Two Rivers		26 91	11 66		
$\ \ \ \ \ \ \ \ \ \ \ \ \ \ \ \ \ \ \ $	New WestminsterC.1	3 77 25	35 00 26 25		
Tyner	MoosejawSask Wentworth	46 75 114 75	35 00		
Cyneside	Glengarry		35 00		
Tyotown	Elgin, W.R	119 25	46 50		
Evrone	. Durnam	210 01	127 00 35 00		
Tyrone	. Queens P.E	122 13	62 00		. 6
Tzouhalem			188 00	1	. 19 (
C .					
UCLUELET	. Comox Atlin C.I	106 00			6 6
Udney Udora	Ontario, N.R	) [ 251 DU			
Udora	Lennox & Addington				

 $[\]alpha$  Opened 1-12-08. b Opened 1-7-08. c Opened 1-2-09. d Opened 15-8-08.  $\epsilon$  Opened 1-10-08.

# APPENDIX D-Continued.

Non-Accounting Post Offices—Revenue, Salaries and Allowances—Continued.

Name of Post Office.	Electoral District.	Revenue.	Salary (based on revenue of previous year).	Forward Allow- ance.	Rent Allow- ance.
		\$ ets.	\$ ets.	\$ cts.	\$ cts.
Ufford	MuskokaO	56 27	35 00	6 00	6 00
Uhthoff	Simcoe, E.RO MuskokaO	$128 89 \\ 66 50$	69 00 35 00	0.00	
Ulric	MackenzieSask	36 95	37 00		
Ulster	StratheonaAlta	41 98	35 00		
Umatilla	Dauphin M Hastings, E.R O	28 25 15 00	35 00 35 00		
Una.	MooseiawSask	155 28	35 00		
Underhill	NorthumberlandN.B	61 51	35 00		
Underhill	Souris M	195 50 18 00	$91 00 \\ 35 00$	4 00	6 00
Uneda	Lanark, N.RO	39 90	35 00		
Union Centre	Pietou N.S	7 50	35 00		
Union Corner	Carleton,N.B	35 00	35 00		
Union Corner. c Union Creek.	Poterboro W R O	28 28 24 50	35 00 17 50		
Union Hall.	Lanark, N.R	25 80	35 00		
Union North	Queens P.E.I	18 00	35 00		
Union Point	Provencher M	87 36 21 00	43 50 35 00		
Union Road		32 00	35 00		
Unity.	BattlefordSask	‡7 00			
Uno Park	Nipissing 0	230 29 19 33	110 00 35 00		13 00
UplandsUpper	Parry Sound O Haldimand O	21 00	†55 00		
Upper Abougoggin		59 00	35 00		
Upper Baddeck River	North Cape Breton and	9= 00	95.00		
Upper Balmoral	Victoria N.S.	35 00 61 00	35 00 35 00		
Upper Bass River	Colchester N.S	39 14	35 00		
Upper Bay du Vind Upper Bear Island	Northumberland N.B	59 00	35 00		
d Upper Bear Island	York N.B	25 65 305 00	15 40 ††164 00		13 00
Upper Bedford	MissisquoiQ GuysboroughN.S	32 75	35 00		
Upper Blackville	Northumberland N.B	79.70	39 00		
Upper Branch	LunenburgN.S.	45 00 52 00	35 00 35 00		
Upper Brighton		10 00	35 00		
Upper Buctouche	KentN.B	46 00	35 00		
Upper Burlington	HantsN.S	36 00	35 00		
Upper Burton	KingN.S	26 00 156 50	35 00 73 00		6 00
Upper Canard	Westmoreland N. B	81 75	35 00		
Upper Caraquet	GloueesterN.B	170 40	89 00		6 00
Upper Caverhill	York N. B	48 20	35 00 35 00	3.00	
Upper Charlo	Luneuburg N S	11 00	35 00		
Upper Clements. Upper Clyde River.	AnnapolisN.S	59 75	35 00		
Upper Clyde River	Shelburne & Queens. N.S.	14 00 17 50	35 00 35 00		
Upper Coal Creek	Kings & AlbertNB		35 00		
Upper Derby	NorthumberlandN. B	49 00	35 00		6 00
Upper Dorchester	Westmoreland N. B	110 00	63 00 35 00		
Upper Dover	Kings N S	18 75 90 64	35 00		
Upper Dyke Village. Upper Economy.	Colchester N.S	59 75	+++47 00		
Upper Fort Lawrence Upper Gaspereaux	CumberlandN.S.	37 00	35 00		
	Sunbury & Queens. N.B	33 00	35 00	210 of pubic	iv arrunra
Opened 1-10-08. d Opened	23-10-08. + Including	ezo nignt a	Howance, a	I Tooluding	219 might

Opened 1-10-08. d Opened 23-10-08. † Including \$20 night allowance, \$10 of which is arrears. †† Including \$20 night allowance. † Credit for a new office not yet opened. ††† Including \$12 night allowance.

# APPENDIX D-Continued.

Name of Post Office.	Electoral District.	Revenue.	Salary (based on revenue of previous year.)	Forward Allow- ance.	Rent Allow- ance.
		\$ ets.	\$ ets.	\$ cts.	\$ ets
Jpper Glencoe	InvernessN.S	34 50	35 00		
Ipper Glen Road	AntigonisheN.S	9 25	35 00		
Jpper Golden Grove	Kings & AlbertN.B	16 98	35 00 35 00		
Ipper Goshen	Kings & AlbertN.B	$\begin{array}{cccc} 21 & 50 \\ 35 & 00 \end{array}$	35 00		
Upper Grand MiraUpper Granville	South Cape Breton .N.S AnnapolisN.S	72 75	41 00		
Jpper Granvine	Kings & AlbertN.B	20 25	35 00		
Upper Hainesville	York N.B	78 75	42 50		
Jpper Hampstead	Sunbury & QueensN.B	37 50	35 00		
Upper Kempt Head	North Cape Breton and VictoriaN.S	10 00	35 00		
Upper Kemptown	Colchester N.S.	15 00	35 00	1	
Jpper Kennetcook	HantsN.S	174 46	73 00		6 00
Jpper Kensington	Lacones Cartier Q	44 00	35 00 40 00	3 00	
Jpper Kent	CarletonN.B YorkN.B	119 45 42 00	35 00	5 00	
Upper Keswick	York. N.B	36 44	35 00		
Jpper Keswick Huge Jpper Kingsbury	LunenburgN.S	27 75	35 00		
Jpper Kintore	Victoria N.B	27 50	35 00		
Upper Knoxford	CarletonN.B	57 60 65 00	35 00 36 00		
Upper La-Have	LunenburgN.S.		35 00		
Upper Lakeville Upper Lawrencetown	Halifax	8 00	35 00		
Upper Leitch's Creek	North Cape Breton and				
	VictoriaN.S	12 00	35 00 35 00		
Upper Loch Lomond	St. John		35 00		
Upper Magaguadavic Upper Malagash	CumberlandN.S		35 00		
Unner Margaree	InvernessN.S	36 25	35 00	3 00	3 00
Upper Maugerville	Sunbury & Queens N.E	100 00	54 00		6 00
Upper Melbourne	Richmond & WolfeC CumberlandN.S	173 50 88 20	78 00 47 00		
Upper Middleboro' Upper Middle River	North Cape Breton and	00 20			
Opper Middle Miver	Victoria N.S. Cumberland N.S.	42 38	35 00	*6 13	
Upper Nappan	CumberlandN.S	24 00	35 00		
Upper Nelson	Northumberland N. F	54 25 67 00	35 00 35 00		
Upper New Cornwall Upper New Harbour	Lunenburg. N.S. Guysborough. N.S.	47 15	35 00	12 00	
Upper New Horton	Kings & Albert N. E	3/ 2/ 90	35 00		
Upper New Port	HantsN.S	10 11	35 00		6 0
Upper Nine Mile River	HantsN.S	122 75 17 00	55 00 35 00		
Upper North River	Colchester				
Upper Ohio Upper Otnabog	Sunbury & QueensN.I		35 00		
Upper Peel	Carleton N.I	5  00			
Upper Pereaux	Kings	$\begin{bmatrix} 52 & 00 \\ 44 & 00 \end{bmatrix}$			
Upper Pointe de Bute	. Westmoreland N. I Shelburne & Queens. N. S				6 0
Upper Port Latour Upper Pugwash		28 00	35 00		
Upper Queensbury	York N.1	$\frac{71}{100}$			
Upper Rawdon	. Hants	8 93 70			6 0
Upper Rexton	. Kent	30 00 S 20 00			
Upper River Dennis	. Inverness N.3 Westmoreland N.1	3 24 00			
Upper Rockport Upper Sackville	HalifaxN.	S 33 25	26 25		
Upper Sackville	. Westmoreland N. l	B  = 295/00		3 00	13 0

^{*} Including 13c. arrears forward allowance. † Including \$3 night allowance from March 1 to June 21, '08.

## APPENDIX D-Continued.

				1	
Name of Post Office.	Electoral District.	Revenue.	Salary (based on revenue of previous year).	Forward Allow- ance.	Rent Allow- ance.
		\$ cts.	\$ cts.	\$ ets.	S ets
Upper Smithfield	GuysboroughN.S	27 00	+47 00		
Upper Southampton	York	18 00	35 00		
Upper South River	AntigonisheN.S	139 40	62 00	3 00	6 00
Upper South West Mabou	InvernessN.S	13 15	35 00		
Upper Springfield	YorkN.B	$\begin{array}{c} 37 & 00 \\ 12 & 00 \end{array}$	35 00 35 00		
Upper Springfield	Antigonishe N.S Comox-Atlin B.C	8 75	35 00		
Upper Sumas	New Westminster B.C	53 25	37 00		
Upperton	Kings & AlbertN.B	35 00	35 00		
Upper Washabuck	North Cape Breton and	99 97	0= 00	1	
a Hunor Wolsford	Victoria N.S	33 25 29 00	35 00 16 07		
a Upper Welsford	Sunbury & QueensN.B QueensP.E.I	24 50	35 00		
Upper Whitehead	GuysboroughN.S	18 00	35 00		
Upper Wicklow	CarletonN.B	29 00	35 00		
b Upper Williamsburg	York N.B	29 91	11 66		
Upper Wood Harbour	Shelburne & Queens . N.S.	88 50 6 00	‡53 00 14 58		
Upton Lot 55 Uptergrove	KingsP.E.I Ontario, N.RO	171 76	86 00		6 00
Urbania	HantsN.S	72 60	41 00		
Urbinville	PrinceP.E.I	15 00	35 00		
Urney	Kings & AlbertN. B	9 70	35 00		
Urquharts	Kings & AlbertN.B	17 00 50 24	35 00 35 00		
Ursa Usher	Victoria & HaliburtonO AntigonisheN.S	16 00	35 00		
Usona	StrathconaAlta	23 50	35 00		
Utica	Ontario, S.R O	68 00	44 00		
Utopia	Simcoe, S.R	114 50	59 00		
Utopia	Charlotte N.B	25 00 103 95	35 00 46 00		
Uttoxeter	Lambton, W.RO	105 95	40 00	1	
V _{ACHELL}	York, N.RO	66 65	35 00		
Val Barrette	Labelle	10 00	2 91		
Valcartier	Quebec Q	89 20	35 00		
Valcartier Station	QuebecQ	37 00	35 00		
Valcarticr Village	QuebecQ	127 65	55 00		6 00 6 00
Val des Bois  l Val des Eboulis	VaudrieulQ	161 00 23 84	84 00 32 08		
Valencay	Labelle Q	48 50	†47 00	,	
Valenciennes	MeganticQ	24 75	35 00		
Valens	WentworthO	75 00	40 50		
Valentia	Victoria & Haliburton .O		86 00		
Vale Perkins	Brome Q Kent, W.R O	138 00 157 82	68 00 88 00		
Vallentyne	Ontario, N.R O	134 15	66 00		
Valley	Qu'Appelle Sask	15 00	35 00		
Valleyfield	Queens P. E. I	39 25	35 00		
Valleyfield. Valleyfield, East	Kings P.E.I	21 00	35 00		
Valley Mills	Inverness N.S	15 00 104 85	35 (H) ++89 95		6.00
Valley River	Dauphin		##82 25 8 75		0 00
Valley Station	Colchester. N.S	70 00	45 00	12 00	
Valmont	Champlain Q	145 75	74 00		6 00
Valmorin	TerrebonneQ	176 90	70 00		6 00
Valois.	Jacques Cartier Q	48 50	35 00		

a Opened 16-10-08. b Opened 1-12-08. c Opened 1-11-08. d Opened 1-5-08. c Opened 1-3-09.  $\ddagger$  Including \$5 night allowance. + Including \$12 night allowance. n Opened 1-1-09.  $\ddagger$  Including \$11.25 night allowance.

# APPENDIX D-Continued.

Non-Accounting Post Offices—Revenue, Salaries and Allowances—Continued.

Van Bruysset.   Dundas   Q   S3   S6   S6   S6   O   Vandearn   Oxford, S.R.   O   74   O6   35   O6   Vandedear.   Grey, E.R.   O   81   O0   45   O0   O   Vandedear.   Grey, E.R.   O   81   O0   45   O0   O   Vandedear.   Vyork, N.R.   O   122   S6   58   O0   O   S6   O0   Vandedorf.   Vyork, N.R.   O   22   O0   35   O0   O   Vandesa.   Kent, W.R.   O   22   O0   35   O0   O   Vandesa.   Kent, W.R.   O   22   O0   35   O0   O   Vandesa.   Kent, W.R.   O   22   O0   O   O   O   O   O   O   O   O	Non-Accounting Post Offi	ices—Revenue, Salar	les and Al			
Valparaiso.	Name of Post Office.	Electoral District.	Revenue. re	based on cvenue of previous	Allow-	Allow-
Valparaiso.			\$ ets.	\$ cts.	\$ ets.	\$ cts.
Valparaiso		Sock Sock	110 64			
Valracine	Valparaiso	Compton	126 50		1.50	
Van Bruysset.   Dundas   Q   S3   S5   S5   S5   S5   S5   S5   S5	Valracine	Renfrew, S.R	00 00	55 00		
Vancear Grey, E.R. 0 81 00 45 00 6 00 Vandeear Grey, E.R. 0 81 00 45 00 6 00 13 00 Vandeear Grey, E.R. 0 91 22 86 58 00 6 0 13 00 Vandeof Norfolk 0 271 53 109 00 13 00 Vanessa Kent, W.R. 0 22 00 35 00 Vanessa Went Mischae, W.R. 0 25 00 35 00 Vanessa Went Mischae, W.R. 0 95 70 45 00 0 Vaneska Wanneek Mischae, W.R. 0 95 70 45 00 0 Vaneska Wanneek Mischae, W.R. 0 95 70 45 00 0 Vaneska Wanneek Mischae, W.R. 0 95 70 45 00 0 Vaneska Wanneek Mischae, W.R. 0 95 70 45 00 0 Vaneska Wanneek Mischae, W.R. 0 95 80 0 35 00 Vaneska Wanneek Mischae, W.R. 0 95 80 0 35 00 Vaneska Wanneek Mischae, W.R. 0 95 80 0 35 00 Vaneska Wanneek Mischae, W.R. 0 95 80 0 35 00 0 Vaneska Wanneek Mischae, W.R. 0 95 80 0 35 00 0 95 50 Vasey Provencher M 166 66 196 95 9 00 6 00 Vasey Provencher M 174 80 0 112 00 13 00 0 Vasey Provencher M 174 80 0 112 00 13 00 0 Vandreuil Station Hants N.S. 53 50 35 00 Vandreuil Work, C.R. 0 111 20 45 00 Vandreuil Work, C.R. 0 111 20 45 00 Vandreuil Work, C.R. 0 111 20 45 00 Vandreuil Work, C.R. 0 111 20 45 00 Vandreuil Work, C.R. 0 111 20 45 00 Vandreuil Work, C.R. 0 111 20 45 00 Vandreuil Work, C.R. 0 111 20 45 00 Vandreuil Work, C.R. 0 111 20 45 00 Vandreuil Work, C.R. 0 111 20 45 00 Vandreuil Work, C.R. 0 111 20 45 00 Vandreuil Work, C.R. 0 111 20 45 00 Vandreuil Work Work, C.R. 0 111 20 45 00 Vandreuil Work Work C.R. 0 111 20 45 00 Vandreuil Work Work C.R. 0 111 20 45 00 Vandreuil Work Work C.R. 0 111 20 45 00 Vandreuil Work Work C.R. 0 111 20 45 00 Vandreuil Work Work C.R. 0 111 20 45 00 Vandreuil Work Work C.R. 0 111 20 45 00 Vandreuil Work Work C.R. 0 111 20 45 00 Vandreuil Work Work C.R. 0 111 20 45 00 Vandreuil Work Work C.R. 0 111 20 45 00 Vandreuil Work Work C.R. 0 111 20 45 00 Vandreuil Work Work C.R. 0 111 20 45 00 Vandreuil Work Work C.R. 0 111 20 45 00 Vandreuil Work Work C.R. 0 111 20 45 00 Vandreuil Work Work C.R. 0 111 20 45 00 Vandreuil Work Work C.R. 0 111 20 45 00 Vandreuil Work Work C.R. 0 111 20 45 00 Vandreuil Work Work C.R. 0 111 20 45 00 Vandreuil Work Work C.R. 0 111 20 45 00 Vandreuil		(Auchoo	410 11	+65 00		
Vandorf   Vork N.R.   O   271 53   109 00   15 00     Van Horne   Morfolk   O   22 00   35 00     Van Horne   Muskoka,   O   53 00   55 00     Vankoughnet   Middlesex   ER   O   95 70   45 00     Vanneck   Dauphin   M   24 35   35 00     Vanneck   Dauphin   M   24 35   35 00     Vanneck   Simcoe, N.R.   O   34 09   35 00     Vanvicke   Simcoe, N.R.   O   34 09   35 00     Vanvicke   Vale & Cariboo   B.C   126 75   911 00   9 50     Van Winkle   Haddimand   O   77 00   36 00   13 00     Vareney   Simcoe, E.R.   O   203 60   112 00   13 00     Vasey   Provencher   M   16 60   1496 95   9 00   6 00     Vassar   Provencher   M   16 60   1496 95   9 00   6 00     Vaudenil Station   Vandreuil   O   41 46 65   206 50   3 00   22 00     Vauquelin   Gaspé   O   111 120   45 00     Vellore   Lisgar   M   45 00   26 25     Vellore   Lisgar   M   45 00   26 25     Vendone   Missisquoi   G   16 00   13 00   30 0     Venlaw   Humboldt   Sask   291 67   51 00   3 00   3 00     Venlaw   Humboldt   Sask   291 67   51 00   3 00   3 00     Vennachar   Wright   O   219 90   70 0   3 00   6 0     Verna   Regina   Sask   O   22 00   35 00     Verna   Regina   Sask   O   22 00   35 00     Verna   Regina   Sask   O   23 00   35 00     Verna   Regina   Sask   O   23 00   35 00     Verna   Regina   Sask   O   23 00   35 00     Verna   Regina   Sask   O   23 00   35 00     Verna   Regina   Sask   O   23 00   35 00     Verna   Regina   Sask   O   23 00   35 00     Vernor Mires   O   Verduin   C   0   0   0   0     Vernor Mires   O   Vandreuil   O   0   0   0   0     Vernor Mires   O   Vandreuil   O   0   0   0   0     Vernor Mires   O   Vandreuil   O   0   0   0   0     Vernor Mires   O   Vandreuil   O   0   0   0   0     Vernor Mires   O   Vandreuil   O   0   0   0   0     Verte Vallee   Bruce   S.R.   O   23 00   35 00     Verte Vallee   Bruce   S.R.   O   20 00   35 00     Verte Vallee   Bruce   S.R.   O   20 00   35 00     Verte Vallee   Bruce   S.R.   O   20 00   35 00     Verte Vallee   Bruce   S.R.   O   20 00   35 00     Verte V		Oxford S.R	74 05	35 00		
Vandorf   Vork N.R.   O   271 53   109 00   15 00     Van Horne   Morfolk   O   22 00   35 00     Van Horne   Muskoka,   O   53 00   55 00     Vankoughnet   Middlesex   ER   O   95 70   45 00     Vanneck   Dauphin   M   24 35   35 00     Vanneck   Dauphin   M   24 35   35 00     Vanneck   Simcoe, N.R.   O   34 09   35 00     Vanvicke   Simcoe, N.R.   O   34 09   35 00     Vanvicke   Vale & Cariboo   B.C   126 75   911 00   9 50     Van Winkle   Haddimand   O   77 00   36 00   13 00     Vareney   Simcoe, E.R.   O   203 60   112 00   13 00     Vasey   Provencher   M   16 60   1496 95   9 00   6 00     Vassar   Provencher   M   16 60   1496 95   9 00   6 00     Vaudenil Station   Vandreuil   O   41 46 65   206 50   3 00   22 00     Vauquelin   Gaspé   O   111 120   45 00     Vellore   Lisgar   M   45 00   26 25     Vellore   Lisgar   M   45 00   26 25     Vendone   Missisquoi   G   16 00   13 00   30 0     Venlaw   Humboldt   Sask   291 67   51 00   3 00   3 00     Venlaw   Humboldt   Sask   291 67   51 00   3 00   3 00     Vennachar   Wright   O   219 90   70 0   3 00   6 0     Verna   Regina   Sask   O   22 00   35 00     Verna   Regina   Sask   O   22 00   35 00     Verna   Regina   Sask   O   23 00   35 00     Verna   Regina   Sask   O   23 00   35 00     Verna   Regina   Sask   O   23 00   35 00     Verna   Regina   Sask   O   23 00   35 00     Verna   Regina   Sask   O   23 00   35 00     Verna   Regina   Sask   O   23 00   35 00     Vernor Mires   O   Verduin   C   0   0   0   0     Vernor Mires   O   Vandreuil   O   0   0   0   0     Vernor Mires   O   Vandreuil   O   0   0   0   0     Vernor Mires   O   Vandreuil   O   0   0   0   0     Vernor Mires   O   Vandreuil   O   0   0   0   0     Vernor Mires   O   Vandreuil   O   0   0   0   0     Verte Vallee   Bruce   S.R.   O   23 00   35 00     Verte Vallee   Bruce   S.R.   O   20 00   35 00     Verte Vallee   Bruce   S.R.   O   20 00   35 00     Verte Vallee   Bruce   S.R.   O   20 00   35 00     Verte Vallee   Bruce   S.R.   O   20 00   35 00     Verte V	Vandecar	Grey, E.R.	81 00	58 00		6 00
Van Horne		York, N.D				. 13 00
Van Horne		17 W P	22 00			
Vanneek         Dauphin         N         24 35 35 00         35 00           Vannees         Hastings, W.R.         O         23 00         35 00            Vansickle.         Sinnoce, N.R.         O         34 09         35 00            Van Winkle         Haldimand         O         77 00         36 00          13 00           Vareney         Sinnoce, E.R.         O         203 60         112 00           13 00           Vasey         Sinnoce, E.R.         M         166 06         64 90         9 90         6 06           Vasey         Provencher         Q         59 50         35 00          13 00           Vasey         Provencher         Q         59 50         35 00            20 60 50         3 00         22 00	Van Horne	Muskoka,	, ,,,,,,			
Vannes         Dauphin         0         23 00         35 00         9 0           Vanvlack         Simooe, N.R.         0         34 09         35 00         9 0         9 50           Van Winkle         Haldimand         0         77 00         36 00         112 00         13 00           Vareney         Simcoe, E.R.         0         203 60         112 00         112 00         13 00           Vassey         Provencher.         0         59 50         35 00         60 00         60 00           Vassar         I. Assomption.         0         443 65         206 50         3 00         22 00           Vaudreuil Station.         Hants.         N.S.         53 50         35 00         Vandreuil         53 50         35 00         Vandreuil         44 50         22 50         35 00         Vandreuil         44 50         22 55         25         20 50         30 00         22 00         35 00         Vandreuil         45 00         22 00         35 00         Vandreuil         45 00         22 50         35 00         Vandreuil         46 00         44 3 65         206 55         25 5         25 5         25 5         25 5         25 5         25 5         25 5         25 5						
Van Winkle         Haldimand         0         77 00         36 00         12 00         13 00           Varency         Simcoe, E.R.         0         203 60         112 00         0         13 00           Vasey         Provencher         M         166 06         ++96 95         9 00         6 00           Vasey         Provencher         M         166 06         ++96 95         9 00         6 00           Vasey         Provencher         M         166 06         ++96 95         9 00         6 00           Vasey         Provencher         M         58 50         35 00         35 00         30 0         22 25 0           Vaudeuil         Vs dafferd         Q         48 50         20 5         35 00         30 0         22 20 0           Vaughan         Gaspé         Q         Q         111 20         45 00         22 50         35 00         30 0         22 00         35 00         32 00         40 00         40 00         40 00         40 00         40 00         40 00         40 00         40 00         40 00         40 00         40 00         40 00         40 00         40 00         40 00         40 00         40 00         40 00         40 00		Dauphin	23 00			
Van Winkle         Haldimand         0         77 00         36 00         12 00         13 00           Varency         Simcoe, E.R.         0         203 60         112 00         0         13 00           Vasey         Provencher         M         166 06         ++96 95         9 00         6 00           Vasey         Provencher         M         166 06         ++96 95         9 00         6 00           Vasey         Provencher         M         166 06         ++96 95         9 00         6 00           Vasey         Provencher         M         58 50         35 00         35 00         30 0         22 25 0           Vaudeuil         Vs dafferd         Q         48 50         20 5         35 00         30 0         22 20 0           Vaughan         Gaspé         Q         Q         111 20         45 00         22 50         35 00         30 0         22 00         35 00         32 00         40 00         40 00         40 00         40 00         40 00         40 00         40 00         40 00         40 00         40 00         40 00         40 00         40 00         40 00         40 00         40 00         40 00         40 00         40 00		Simcoe, N.R	0 34 09	35 00		
Varency   Simcoe, E.R.   O   203 00   H196 95   9 00   6 00     Vasey   Provencher   M   166 06   35 00   30 0   22 00     Vandreuil   C   Vaudreuil   C   V		. Yale & Carrioto	C 126 75 77 00	36 00		
Vassar				112 00		13 00
Vassar         L'Assomption         Q         443 65         206 50         3 00         22 00           Vaudreuil Station         Vaudreuil         Q         443 65         206 50         3 00         22 00           Vaughan         Gaspé         Q         25 50         35 00         35 00         35 00           Vauquelin         York, C.R.         O         111 20         45 00         22 55           Vellore         Lisgar         M         45 00         26 25 5           Evelma         Beanharnois         Q         16 00         +++45 00           Vendone         Missisquoi         Q         32 00         35 00           Vendaw         Humboldt         Sask         291 67 80 00         3 02         6 0           Vennachar         Wright         Q         219 90         70 0         3 00         3 0         6 0           Ventry         Bruce, S.R.         O         22 00         35 00         30 0         6 0           Verry         Bruce, S.R.         O         23 00         35 00         30 0         6 0           Verry         Bruce, S.R.         O         23 00         35 00         30 0         6 0		Provencher	100 00	††96 95 25 00		
Vaudreuil Station         Wandreuil         Valudreuil         35 3 50         35 00         35 00           Vaughan         Gaspé         Q         22 50         35 00            Vellore         York, C.R.         0         111 20         45 00            e Vellore         Lisgar         M         45 00         26 25            e Vellore         Lisgar         M         18 00         32 08            b Vendome         Missisquoi         Q         16 00         ##45 00            Veniee         Dauphin         M         32 00         35 00         **3 02         6 0           Venlaw         Humboldt         Sask         291 67         80 00         *3 02         6 0           Vennachar         Wright         Q         249 90         35 00         35 00            Vennachar         Grey, E.R.         O         22 00         35 00          6 0           Vennochar         Grey, E.R.         O         22 00         35 00          6 0           Ventry         Bruce, S.R.         O         02 00         40 00 <td>Vassar</td> <td>T ! A gromption</td> <td></td> <td></td> <td>1 3 0</td> <td>0 22 00</td>	Vassar	T ! A gromption			1 3 0	0 22 00
Vanquelin         York, C.R.         O         111 20 45 00 26 25 5 26 26 25 26 26 26 25 26 26 26 25 26 26 26 25 26 26 26 25 26 26 25 26 26 26 25 26 26 26 25 26 26 26 25 26 26 26 26 26 26 26 26 26 26 26 26 26	Wandward Station	Vaudreuil	S 53 50	35 00		
Vallore         Vellore         Itisgar         M         45 00         26 25            e Velna         Beauharnois         Q         18 00         32 08	37					
Color   Color   Color   Color   Color   Color   Color   Color   Color   Color   Color   Color   Color   Color   Color   Color   Color   Color   Color   Color   Color   Color   Color   Color   Color   Color   Color   Color   Color   Color   Color   Color   Color   Color   Color   Color   Color   Color   Color   Color   Color   Color   Color   Color   Color   Color   Color   Color   Color   Color   Color   Color   Color   Color   Color   Color   Color   Color   Color   Color   Color   Color   Color   Color   Color   Color   Color   Color   Color   Color   Color   Color   Color   Color   Color   Color   Color   Color   Color   Color   Color   Color   Color   Color   Color   Color   Color   Color   Color   Color   Color   Color   Color   Color   Color   Color   Color   Color   Color   Color   Color   Color   Color   Color   Color   Color   Color   Color   Color   Color   Color   Color   Color   Color   Color   Color   Color   Color   Color   Color   Color   Color   Color   Color   Color   Color   Color   Color   Color   Color   Color   Color   Color   Color   Color   Color   Color   Color   Color   Color   Color   Color   Color   Color   Color   Color   Color   Color   Color   Color   Color   Color   Color   Color   Color   Color   Color   Color   Color   Color   Color   Color   Color   Color   Color   Color   Color   Color   Color   Color   Color   Color   Color   Color   Color   Color   Color   Color   Color   Color   Color   Color   Color   Color   Color   Color   Color   Color   Color   Color   Color   Color   Color   Color   Color   Color   Color   Color   Color   Color   Color   Color   Color   Color   Color   Color   Color   Color   Color   Color   Color   Color   Color   Color   Color   Color   Color   Color   Color   Color   Color   Color   Color   Color   Color   Color   Color   Color   Color   Color   Color   Color   Color   Color   Color   Color   Color   Color   Color   Color   Color   Color   Color   Color   Color   Color   Color   Color   Color   Color   Color   Color   Color   Color   Color   Colo			0 111			
Venlee         Dauphin         M Jay 100         So 00         *3 02         6 0           Vennachar         Lennox & Addington         O 249 90         51 00         3 00         6 0           Venosta         Grey, E.R.         O 220 00         35 00         300         6 0           Ventry         Bruce, S.R.         O 22 00         35 00         500         6 0           Verdun         Essex, S.R.         O 62 00         40 00         500         6 0           Verdun         Essex, S.R.         O 62 00         **126 50         5 00         6 0           Verdun         Essex, S.R.         O 62 00         **126 50         5 00         6 0           Verdun         Essex, S.R.         O 62 00         **126 50         5 00         6 0           Vergin         Thunder Bay and Rainy         Regina.         Sask.         40 00         **126 50         5 00         6 0           Vernal         Regina.         Sask.         16 00         35 00         **125 0         **125 0           Vernal         Labelle         N.S.         12 00         35 00         **125 0           Vernon Mines         Queens         P.E.I         141 60         67 00         6	Vellore	Lisgar	TAT	32 08	3	
Venlee         Dauphin         M Jay 100         So 00         *3 02         6 0           Vennachar         Lennox & Addington         O 249 90         51 00         3 00         6 0           Venosta         Grey, E.R.         O 220 00         35 00         300         6 0           Ventry         Bruce, S.R.         O 22 00         35 00         500         6 0           Verdun         Essex, S.R.         O 62 00         40 00         500         6 0           Verdun         Essex, S.R.         O 62 00         **126 50         5 00         6 0           Verdun         Essex, S.R.         O 62 00         **126 50         5 00         6 0           Verdun         Essex, S.R.         O 62 00         **126 50         5 00         6 0           Vergin         Thunder Bay and Rainy         Regina.         Sask.         40 00         **126 50         5 00         6 0           Vernal         Regina.         Sask.         16 00         35 00         **125 0         **125 0           Vernal         Labelle         N.S.         12 00         35 00         **125 0           Vernon Mines         Queens         P.E.I         141 60         67 00         6	b Vendome	Beauharnois	16 00	+++45 00	$0 \mid \dots$	
Humboldt.		Doublin	111			6 00
Vennachar.         Wright         Q         249 90         97 00           Venosta         Grey, E.R.         O         22 00         35 00           Ventry         Bruce, S.R.         O         62 00         40 00           Verdun         Essex, S.R.         O         62 00         40 00           Verdun         Essex, S.R.         O         62 00         40 00           Verdun         Thunder Bay and Rainy         1,721 63         818 00         125 0           Vermillion Bay         Thunder Bay and Rainy         1,721 63         818 00         125 0           Verna         Antigonishe.         N.S.         16 00         35 00         125 0           Verna         Antigonishe.         N.S.         16 00         35 00         125 0           Vernet         Kings.         N.S.         12 00         35 00         125 0           Vernon Mines         Queens.         P.E.I.         141 60         67 00         6           Vernon River.         Northumberland, W.R.O.         146 60         64 00         6           Vernonville         Victoria.         N.B.         150 00         35 00         135 00           Verschoyle         Vaudreuil.		Humboldt	SK - LOT	51 0	0 3 (	00 3 00
Venotry         Grey, E. R.         O 22 00 35 00 35 00           Verdun         Essex, S. R.         O 62 00 40 00           Vereker         Mackenzie         Sask.         405 92 **126 50         5 00         6 0           Verigin.         Thunder Bay and Rainy Vermillion Bay         River         O 1721 63         818 00         125 0           Verna         Regina.         Sask.         16 00 35 00         35 00         125 0           Vernal         Antigonishe.         N.S.         16 00 35 00         35 00         125 0           Vernal         Antigonishe.         N.S.         16 00 35 00         35 00         125 0           Vernal         Labelle         Q. 34 50 35 00         35 00         125 0           Vernor         M. B.         N.S.         12 00 35 00         12 00           Vernor River.         Victoria         N.B.         141 60 67 00         6           Vernor Wille         Victoria         N.B.         159 00 35 00         6           Vernor Wille         Victoria         N.B.         159 00 35 00         35 00           Verret.         Victoria         N.B.         159 00 35 00         35 00           Versailles         Oxford, S. R.         Oxfor			[Q] 249-90	97 0	0   3 (	, ,
Verdun         Bruce, S.R.         O Essex, S.R.         O Essex, S.R.         O Essex, S.R.         O Essex, S.R.         O Essex, S.R.         O Essex, S.R.         O Essex, S.R.         O Essex, S.R.         O Essex, S.R.         O Essex, S.R.         O Essex, S.R.         O Essex, S.R.         O Essex, S.R.         O Essex, S.R.         O Essex, S.R.         O Essex, S.R.         O Essex, S.R.         O Essex, S.R.         O Essex, S.R.         O Essex, S.R.         O Essex, S.R.         O Essex, S.R.         O Essex, S.R.         O Essex, S.R.         O Essex, S.R.         O Essex, S.R.         O Essex, S.R.         O Essex, S.R.         O Essex, S.R.         O Essex, S.R.         O Essex, S.R.         O Essex, S.R.         O Essex, S.R.         O Essex, S.R.         O Essex, S.R.         O Essex, S.R.         O Essex, S.R.         O Essex, S.R.         O Essex, S.R.         O Essex, S.R.         O Essex, S.R.         O Essex, S.R.         O Essex, S.R.         O Essex, S.R.         O Essex, S.R.         O Essex, S.R.         O Essex, S.R.         O Essex, S.R.         O Essex, S.R.         O Essex, S.R.         O Essex, S.R.         O Essex, S.R.         O Essex, S.R.         O Essex, S.R.         O Essex, S.R.         O Essex, S.R.         O Essex, S.R.         O Essex, S.R.         O Essex, S.R.         O Essex, S.R.         O Essex, S.R.         O Essex, S.R.         O Essex, S.R.         O Essex, S.R. <td>77-monto</td> <td>Cray E B</td> <td>.O 22 00</td> <td>35 0</td> <td></td> <td></td>	77-monto	Cray E B	.O 22 00	35 0		
Verigin   Thunder Bay and Rainy   1,721 63   818 00   125 0	TT 3	Bruce, S. R	.O 23 00			
Verigin.         Thunder Bay and Rainy River         1,721 63         818 00         125 0           Verna.         Regina.         Sask.         16 00         35 00           Verna.         Antigonishe.         N.S.         16 00         35 00           Vernal         Labelle         Q         34 50         35 00           Vernet         Kings.         N.S.         12 00         35 00           Vernon Mines.         Queens.         P.E.I.         141 60         67 00         6           Vernon River.         Northumberland, W.R. 0.         159 00         35 00         6           Vernonville         Northumberland, W.R. 0.         159 00         35 00         6           Versailles         St. Johns & Iberville.         0         55 00         35 00         0           Verschoyle         Oxford, S.R.         0         210 10         115 00         13           Vesta         Bruce, S.R.         0         88 25         41 00         10           Vesta         Dauphin         N.B.         35 00         35 00         0           Vestold.         Kings         N.S.         15 00         35 00         0           Vesta         Dauphin		Essex, S.R	sk. 405 92	V 4 4 3 0 F	0 5	00 6 00
Vermillion Bay   River   Sask   44 50   35 00		Thunder Bay and Ra	HIY	019 0	10	125 00
Verna.         Regina.         16 00         35 00           Vernal         Labelle         Q         31 50         35 00           Vernet         Labelle         Q         31 50         35 00           Vernon Mines         Queens         N.S.         12 00         35 00           Vernon River         Queens         P.E.I.         141 60         67 00         6           Vernonville         Northumberland, W.R. 0         159 00         35 00         6           Vernonville         Victoria         N.B.         159 00         35 00         55 00           Versailles         Oxford, S.R.         0         210 10         115 00         35 00           Verschoyle         Vaudreuil         Q         32 30         35 00         13           Vesta         Bruce, S.R.         0         88 25         41 00         41 00           Vesta         Dauphin         M         45 50         35 00         35 00           Vestvitas         Kings         N.S.         15 00         35 00         35 00           Vesuversiver         Richmond & Wolfe         Q         39 50         35 00         35 00           Veixers         Grey, S.R.	Vermillion Day	River	.() 1,121 00	000	00	
Vernal         Labelle         Q         31 50         35 00         35 00         40 00         60 00         60 00         60 00         66 00         67 00         66 00         60 00         60 00         60 00         60 00         60 00         60 00         60 00         60 00         60 00         60 00         60 00         60 00         60 00         60 00         60 00         60 00         60 00         60 00         60 00         60 00         60 00         60 00         60 00         60 00         60 00         60 00         60 00         60 00         60 00         60 00         60 00         60 00         60 00         60 00         60 00         60 00         60 00         60 00         60 00         60 00         60 00         60 00         60 00         60 00         60 00         60 00         60 00         60 00         60 00         60 00         60 00         60 00         60 00         60 00         60 00         60 00         60 00         60 00         60 00         60 00         60 00         60 00         60 00         60 00         60 00         60 00         60 00         60 00         60 00         60 00         60 00         60 00         60 00         60 00         60 00	Verna			$0 \mid 35 \mid$	10.1	
Vernon Mines   Congress   P.E.		T - ballo		~	20	
Vernonville         Victoria.         N.B.         159 00         35 00         35 00           Verret.         St. Johns & Iberville. Q         55 00         35 00         35 00         35 00           Versailles         Oxford, S.R.         0         210 10         115 00         13           Verschoyle         Vaudreuil.         Q         32 30         35 00           Verte Vallée         Bruce, S.R.         0         88 25         41 00           Vesta         Dauphin.         M. 45 50         35 00           Vestfold.         Kings.         N.S. 15 00         35 00           Vesuvius         Nipissing.         O. 28 00         35 00           Vevere-River.         Richmond & Wolfe.         Q. 39 50         35 00           Vezina's-Corner         Qu'Appelle.         Sask h. Vibank.         M. Vibank.         Q. 53 25         35 00         10 00           Vicars.         Grey, S. R.         O. 35 00         35 00         10 00         13           Vickers.         Gradeton.         N.B. 241 00         106 00         35 00		Kings		67 (	00	6 00
Vernonville         Victoria         N.B.         159 00         35 00         35 00         35 00         35 00         35 00         35 00         35 00         35 00         35 00         35 00         35 00         35 00         35 00         35 00         35 00         35 00         35 00         35 00         35 00         35 00         35 00         35 00         35 00         35 00         35 00         35 00         35 00         35 00         35 00         35 00         35 00         35 00         35 00         35 00         35 00         35 00         35 00         35 00         35 00         35 00         35 00         35 00         35 00         35 00         35 00         35 00         35 00         35 00         35 00         35 00         35 00         35 00         35 00         35 00         35 00         35 00         35 00         35 00         35 00         35 00         35 00         35 00         35 00         35 00         35 00         35 00         35 00         35 00         35 00         35 00         35 00         35 00         35 00         35 00         35 00         35 00         35 00         35 00         35 00         35 00         35 00         35 00         35 00         35 00				0 64 (	00	6 00
Verschoyle         Oxford, S.R.         Q         32 30         35 00           Verte Vallée.         Vaudreuil.         Q         88 25         41 00           Vesta         Bruce, S.R.         Q         88 25         41 00           Vestfold         Dauphin         M         45 50         35 60           Vesuvius         NS         15 00         35 00           Vesuvius         Nipissing         O         28 00         35 00           Veuve-River         Richmond & Wolfe         Q         39 50         35 00           Vezina's-Corner         Richmond & Sask         35 00         17 50           h Vibank         Huntingdon         Q         53 25         35 00         10 00           Vicars         Greys, S. R.         O         35 00         35 00         10 00           Vickers         Garleton         N.B         241 00         106 00         13           Victoria         Carleton         N.B         37 00         35 00	37 om villo	Victoria	N.B 159 0			
Verschoyle         Oxford, S. R.         Q         32 30         35 00           Verte Vallée         Vaudreuil.         Q         32 30         35 00           Veste         Bruce, S. R.         Q         88 25         41 00           Vesta         Dauphin         M         45 50         35 60           Vestfold         Kings         N S 15 00         35 00           Vesuvius         Nipissing         O 28 00         35 00           Veuve-River         Richmond & Wolfe         Q         39 50         35 00           Vezina's-Corner         Qu'Appelle         Sask h Vibank         35 00         17 50           Vicars         Grey, S. R.         O 35 00         35 00           Vickers         Grey, S. R.         O 35 00         10 00           Vickers         Carleton         N. B         241 00         106 00           37 00         35 00         30 00	Verret	St. Johns & Iberville.	Q 55 0		00	13 0
Verte Value         Bruce, S.R.         O         58 23         41 60           Vesta         Dauphin         M         45 50         35 60           Vestfold.         Kings         N.S.         15 00         35 00           Vesuvius         Nipissing         O         28 00         35 00           Veuve-River.         Richmond & Wolfe         Q         39 50         35 00           Vezina's-Corner         Qu'Appelle         Sask         35 00         17 50           h Vibank         Huntingdon         Q         53 25         35 00         10 00           Victers         Grey, S. R.         O         35 00         35 00         10 00           Victers         Carleton         N. B         241 00         106 00         35 00           Victoria         Carleton         N. B         37 00         35 00         35 00	Verschoyle	Oxford, S. K	32 3	35	00	
$ \begin{array}{c ccccccccccccccccccccccccccccccccccc$		T C D		0.5	60	
$ \begin{array}{c ccccccccccccccccccccccccccccccccccc$	Vesta	Dauphin	.M 45 5		00	
$ \begin{array}{c ccccccccccccccccccccccccccccccccccc$	77	Kings	0 28 0	00 35	00	
$ \begin{array}{c ccccccccccccccccccccccccccccccccccc$		Richmond & Wolfe.	Q. 39 8	50 35	50	
Vicars         Grey, S.R.         O         35 00         35 00           Vickers         N.B         241 00         106 00         13           Victoria         Carleton         N.S         37 00         35 00	Vezina's-Corner	Qu Appene			00   10	) 00
Vickers	Vicars	Huntingdon		00 35	00	
	Vickers		N B 241	00   106		
Victoria	Victoria	Cumberland	.N.S 37	00   35		

b Re-opened 1-5-08. c Opened 1-7-08. d Late Ridegford. y Including \$15 night allowance. † Including \$10 night allowance. ** Including \$30 night allowance. ** Including \$30 night allowance. h Late Ubank.

#### APPENDIX D-Continued.

Electoral District.	Revenue.	Salary (based on revenue of previous year).	Forward Allow- ance.	Rent Allow- ance.
	8 ets.	S ets.	\$ ets.	\$ ets.
Annapolis. N.S South Cape Breton N.S Kings. P.E.I Ontario, S.R. O Kings. N.S Inverness. N.S South Cape Breton N.S York, C.R. O Annapolis. N.S Prince. P.E.I Annapolis. N.S Prince. P.E.I Annapolis. N.S Sunbury & Queens. N.B Selkirk. M Lotbinière Q Northumberland. N.B Battleford. Sask Assa. Sask Temiscouata Q Sinucce, N.R. O Strathcona Alta Laval. Q Shelburne & Queens. N.S Queens East. P.E.I Kent. N.B Three Rivers and St. Maurice. Q Northumberland. N.B Humboldt. Sask Lévis. Q Lévis. Q Maisonneuve Q Edmonton Alta Lotbinière Q Lévis. Q Maisonneuve Q Edmonton Alta Lotbinière Q Compton Q Compton Q Peterborough, E.R. O Champlain. Q	\$\\\\\\\\\\\\\\\\\\\\\\\\\\\\\\\\\\\\\	***  48 00 35 00 35 00 35 00 35 00 35 00 35 00 35 00 35 00 35 00 35 00 35 00 35 00 35 00 35 00 35 00 35 00 35 00 35 00 47 00 35 00 35 00 35 00 35 00 **  50 00 23 33  **  **  **  **  **  **  **  **	25 00 1 50 20 00	6 00 19 00 6 00 6 00
Suncoe, S.R.         O           Wentworth         O           Russell         O           Pontiac.         Q           Marquette.         M           Lennox & Addington.         O           Dufferin         O           Lincoln         O           Marquette         Man           Brandon         M           York, N.R.         O           Vale & Cariboo         B.C           Lunenburg.         N.S           Ontario, N.R.         O	30 75 27 60 168 55 64 00 169 35 48 00 42 50 57 00 188 25 106 00 107 10 37 50 47 50 47 50 124 33 86 50	35 00 77 00 35 00 93 00 35 00 35 00 35 00 84 00 35 00 35 00 35 00 35 00 35 00 42 00	7 (0)	6 00
	Victoria B.C Victoria B.C Hochelaga Q Annapolis N.S South Cape Breton N.S Kings P.E.I Ontario, S.R. O Kings N.S Inverness N.S Inverness N.S Inverness N.S Inverness N.S Inverness N.S Inverness N.S Inverness N.S Inverness N.S Inverness N.S Inverness N.S Inverness N.S Inverness N.S Inverness N.S Inverness N.S Inverness N.S Inverness N.S Inverness N.S Inverness N.S Inverness N.S Inverness N.S Inverness N.S Inverness N.S Inverness N.S Inverness N.S Inverness N.S Inverness N.S Inverness N.S Inverness N.S Inverness N.S Inverness N.S Inverness N.S Inverness N.S Inverness N.S Inverness N.S Inverness N.S Inverness N.S Inverness N.S Inverness N.S Inverness N.S Inverness N.S Inverness N.S Inverness N.S Inverness N.S Inverness N.S Inverness N.S Inverness N.S Inverness N.S Inverness N.S Inverness N.S Inverness N.S Inverness N.S Inverness N.S Inverness N.S Inverness N.S Inverness N.S Inverness N.S Inverness N.S Inverness N.S Inverness N.S Inverness N.S Inverness N.S Inverness N.S Inverness N.S Inverness N.S Inverness N.S Inverness N.S Inverness N.S Inverness N.S Inverness N.S Inverness N.S Inverness N.S Inverness N.S Inverness N.S Inverness N.S Inverness N.S Inverness N.S Inverness N.S Inverness N.S Inverness N.S Inverness N.S Inverness N.S Inverness N.S Inverness N.S Inverness N.S Inverness N.S Inverness N.S Inverness N.S Inverness N.S Inverness N.S Inverness N.S Inverness N.S Inverness N.S Inverness N.S Inverness N.S Inverness N.S Inverness N.S Inverness N.S Inverness N.S Inverness N.S Inverness N.S Inverness N.S Inverness N.S Inverness N.S Inverness N.S Inverness N.S Inverness N.S Inverness N.S Inverness N.S Inverness N.S Inverness N.S Inverness N.S Inverness N.S Inverness N.S Inverness N.S Inverness N.S Inverness N.S Inverness N.S Inverness N.S Inverness N.S Inverness N.S Inverness N.S Inverness N.S Inverness N.S Inverness N.S Inverness N.S Inverness N.S Inverness N.S Inverness N.S Inverness N.S Inverness N.S Inverness N.S Inverness N.S Inverness N.S Inverness N.S Inverness N.S Inverness N.S Inverness N.S Inverness N.S In	S cts.   Victoria   B.C   S   Victoria   B.C   S   Hochelaga   Q   Annapolis   N.S   96 00   South Cape Breton   N.S   21 50   Ontario, S.R.   Q   35 00   Kings.   P.E.I   18 00   N.S   South Cape Breton   N.S   38 00   Invernes   N.S   7 40   South Cape Breton   N.S   84 50   York, C.R.   Q   125 58   Annapolis   N.S   66 550   Prince   P.E.I   27 75   Annapolis   N.S   25 00   Sunbury & Queens   N.B   32 250   Sunbury & Queens   N.B   32 250   Northumberland   N.B   32 20   Northumberland   N.B   32 20   Sincoe, N.R   Q   30 95   Sincoe, N.R   Q   37 75   Shelburne & Q   23 75   Shelburne & Q   23 75   Shelburne & Q   23 75   Shelburne & Q   23 75   Shelburne & Q   150 00   Northumberland   N.B   Humboldt   Sask   47 00   Lévis   Q   41 00   Lévis   Q   41 00   Lévis   Q   41 00   Lévis   Q   41 00   Lévis   Q   41 00   Lévis   Q   41 00   Lévis   Q   41 00   Lévis   Q   41 00   Lévis   Q   41 00   Lotbinière   Q   27 60   Champlain   Q   78 32   Peterborough, E.R   Q   95 00   Champlain   Q   141 53   Suncoe, S.R   Q   00   00   00   00   00   00   00	Electoral District.   Revenue,   (based on revenue of previous year).	Electoral District.   Revenue.   Chased on revenue of priceious year).   Forward Allow-previous year).   S cts.   S ct

[§] For revenue, see Appendix C under Victoria, B.C., sub-offices. c Opened 1-7-08. d Opened 1-11-08. b Opened 1-6-08. c Opened 28-5-08. f Opened 1-8-08. **For revenue, &c., see Appendix C under Montreal, Que., sub-offices. 'Including \$3 night allowance from March 1 to June 21,1908. †Credit for a new office not yet opened.

## APPENDIX D-Continued.

Name of Post Office.	Electoral District.	Revenue.	Salary (based on revenue of previous year).	Forward Allow- ance.	Rent Allow- ance.
		\$ cts.	\$ ets.	\$ cts.	\$ cts.
Waasis station	Sunbury & Queens .N.B	73 00	55 00		6 00
Vaba	Renfrew, S.RO EdmontonAlta	$120 25 \\ 15 00$	$\begin{bmatrix} 77 & 00 \\ 23 & 33 \end{bmatrix}$		6 00
Wabash	Kent, E.R	181 15	90 00		
Vabassee	Labelle	117 50	43 00		
Vadden Cove	South Cape Breton. N.S.	$10 00 \\ 127 96$	35 00 48 00		
Wadhams Wagarville	Comox-AtlinB.C FrontenacO	60 02	35 00		
Wagram	Wellington, N.RO	18 82	35 00		
Wah Tay Beg	Nipissing	20 00			
Wakaw	HumboldtSask	80 25 112 25	35 00 35 00		
Wakefield Centre	Qu'Appelle Sask Carleton N.B	10 00	35 00		
Wahstao	Victoria Alta	43 50	35 00		
Wakeham	Lisgar	5 00 44 25	22 45 35 00		
Waldegrave	Colchester N.S	85 00	46 00		
Waldemar	Dufferin O	213 99	88 00		6 00
Walden	LunenburgN.S	20 55 16 00	35 00 11 66		
Waldheim	Dauphin M Sask Sask	116 50	38 00		
Waldo	Kootenay B.C.	495 81	165 00		19 00
Waldorf	ReginaSask	27 00	35 00		
waldhol	Thunder Bay & Rainy RiverO	‡8 00			
f Waldron	Saltcoats Sask	135 76	29 16		
Walford Station	Algonia, E.K	338 21	155 00		16 00
Walkers Cutting.	Middlesex, W.RO Drumm'd & Arthab'ka.Q		45 00 +47 00		
Walkers Point	Muskoka	31 00	35 00		
Walkers Settlement	Kings & Albert N.B	9 39	35 00		
Walkerville	Richmond N.S. Perth, N.R	44 75 150 90	35 00 64 50		6 00
Wallace	MackenzieSask	25 00	35 00		
Wallace Bay	CumberlandN.S	61 71	35 00		
Wallace Bay South	CumberlandN.S CumberlandN.S	50 48 204 25	35 00 114 00		13 00
Wallace Bridge Station	CumberlandN.S	54 84	35 00		10 00
Wallace Grant	CumberlandN.S	39 50	35 00		
Wallace Highlands			35 00 35 00		
Wallace Point		28 50	29 16		
Wallace Ridge	CumberlandN.S	139 90	85 00	28 00	6 00
Wallace Station	CumberlandN.S	104 70	58 00	14 00	
Wallbridge Wallbrook	Hastings, W.R	126 35 29 00	52 00 35 00		0 00
c Wallendale	Qu'Appelle Sask	9 00	5 83		
Wallenstein	Wellington, N.R	91 30	36 00		
Waller Walmer	Russell		35 00 39 00		
Walnut	Lambton, E.R	88 00	47 00		
Walpole	. Qu'AppelleSasl	252 10	99 00	2 50	6 00
Walpole Island	Lambton, W.R	$\begin{vmatrix} 105 & 30 \\ 216 & 89 \end{vmatrix}$	40 00 97 00		
Walton's Lake	Kings & AlbertN.I	11 00	35 00		
Wanda	StrathconaAlta	19 50			

[†] Including \$12 night allowance. b Opened 1-12-08. g Opened 22-3-09.

## APPENDIX D-Continued.

Name of Post Office.	Electoral District.	Revenue.	Salary (based on revenue of previous year).	Forward Allow- ance.	Rent Allow- ance.
		\$ ets.	\$ cts.	\$ ets.	\$ cts.
Wanderland	Middlesex, E.RO	23 20	29 16		
Wanstead	Lambton, W.RO	196 13	94 00	24 00	6 00
Wapaha Wapske	Souris	17 24 130 57	35 00 16 07		
Wapta	Kootenay B.C	13 50	35 00		
Warburton	Leeds	218 95	93 00		6.00
Warden	Shefford Q	268 50	156 00	18 00	19 00
Wardenville	BattlefordSask	35 43	35 (ii) 46 (ii)		
Ward's Brook	CumberlandN.S Kings & AlbertN.B	10790 $1970$	35 00		
	Grey, E.R O	65 00	35 00		
Warina	StormontO	27 25	35 00		
Warleigh	Marquette	15 00	35 00		
Varmley	AssaSask	53 61	35 00		0 00
VarminsterWarner	Sincoe, E.RO LincolnO	226 30 43 00	92 00 35 00	5 00	
Warner	Medicine Hat Alta	622 65	134 00		13 00
Varren	York	31 25	35 00		
Vartburg	York	67 50	35 00		
Varwick	Victoria Alta	128 90	72 00	10 00	6 00
Wasa	Kootenay B.C Thunder B. & Rainy RO	87 60 18 00	35 00 8 75		
Wascana	ReginaSask	17 75	35 00		
Washabuck Bridge	VictoriaN.S	12 (8)	35 00		
Washabuck Centre	VictoriaN.S	23 00	16 18		
Washadamoak	Sunbury & Queens. N.B	$ \begin{array}{cccccccccccccccccccccccccccccccccccc$	16 07	5 00	6 (8)
	FrontenacO Oxford, N.RO	$\begin{array}{c} 117 \ 50 \\ 199 \ 50 \end{array}$	77 00 †123 00	5 00	13 00
Wassewa	SourisM	30 00	35 00		
Waterborough	Sunbury & Queens N. B	56 00	35 00		
Vaterford	Digby N.S	53 25	35 00	*0 55	
VaterfordVaterford	Kings & AlbertN.B PrinceP.E.I	89 75 23 18	58 00 35 00	*8 75	6 0
Vater Glen	Red DeerAlta	42 32	35 00		
Vaterloo.	LunenburgN.S	27 75	35 00		
Vaternish	GuysboroughN.S	35 00	35 00		
Vaterside	Kings & AlbertN.B	133 50	+t91 00	3 00	6.04
Vaterside	PictouN.S BrockvilleO	54 50 36 00	35 00 35 00	3 00	
Vatertown	HumboldtSask	105 80	52 00		6.0
Waterton Mills	Medicine Hat Alta	55 00	29 16		
Vatervale	PictouN.S	77 40	35 00		
Vaterville	Carleton N. B	91 85	53 00		6.0
Watford	LunenburgN.S HumboldtSask	20 50 1358 53	35 00 134 00	3 00	13 0
Watrous Vatson's Corners	Lanark, N.RO	282 25	112 00	3 00	13 0
Watson Settlement	CarletonN.B	15 00	35 00		
Wattenwyl	Parry Sound O	27 00	35 00		
Watterson Corners	Carleton	22 00	35 00	5 00	
Watt Section, Sheet Harbour	Kootenay B C	114 79 159 97	47 00 141 00	5 00	13 00
Wattsview		15 00	35 00		
Vaubamick	Parry Sound O	24 33	35 00		
	Lambton W.R O	111 60	43 00		
Waubuno	Commodelly Triate Trial Trial				
Waubuno Waudhy Waugh Waugh	Grey, S.R0	38 00 24 00	35 00 ‡41 00		

[†] Including \$12 night allowance. * Including 75 cents arrears forward. †† Including \$25 night allowance. ‡ Including \$6 night allowance for summer 1908. a Opened 16-10-08. b Opened 1-1-09. c Opened 15-10-08. d Opened 1-6-08. c Late Mandal.  $24-\text{D}11\frac{1}{2}$ 

# APPENDIX D-Continued.

Wauph's River   Colchester   N.S.   154 80   90 00   6 00   60 00   Wauphoos   Prince Edward   O   112 60   64 00   6 60   60 00   6 60   60 00   6 00   60 00   60 00   60 00   60 00   60 00   60 00   60 00   60 00   60 00   Wavy Bank   Selkirk   M   17 00   35 00   Navy Bank   Selkirk   M   Navy Bank   Selkirk   M   17 00   35 00   Navy Bank   Selkirk   M   Navy Bank   Selkirk   M   Navy Bank   Selkirk   M   Navy Bank   Selkirk   M   Navy Bank   Selkirk   M   Navy Bank   Selkirk   M   Navy Bank   Selkirk   M   Navy Bank   Selkirk   M   Navy Bank   Selkirk   M   Navy Bank   Selkirk   M   Navy Bank   Selkirk   M   Navy Bank   Selkirk   M   Navy Bank   Selkirk   M   Navy Bank   Selkirk   M   Navy Bank   Selkirk   M   Navy Bank   Selkirk   M   Navy Bank   Selkirk   M   Navy Bank   Selkirk   M   Navy Bank   Selkirk   M   Navy Bank   Selkirk   M   Navy Bank						
Wauphoos	Name of Post Office.	Electoral District.	Revenue.	(based on revenue of previous	Allow-	Allow-
Waupoos			\$ ets.	\$ cts.	\$ ets.	\$ cts.
West Advocate         Cumberland         N.S.         36 00         35 00           West Alba         Inverness         N.S.         46 00         35 00           West Amberst         Cumberland         N.S.         47 00         35 00           West Apple River         Cumberland         N.S.         46 75         35 00           West Aylwin         Wright         Q         75 95         36 00           Westlank         Vale & Caribou         B.C.         117 30         35 00	Waupoos East Wavy Bank Wavy Lake Waweig Wayerton a Wayford. Wayland Wayside Way's Mills Wealthy. Weatherly. Weaver. Weaver Settlement Webb Webster's Corner Webster's Corners Weedon Weedon Centre Weidmann Weir Weirhill Weirstead. Weirstead. Weissenburg Welch Welch Welch Welch Weldon Wellington Wellington Wellington Wellington Wellington Wells Welsford Welsford Welsford Welsford Welsford Welsford Welsford Welsford Welsford Welsford Welsford Welsford Welsford Welsford Welsford Welsford Welsford Welsford Welsford Welsford Welsford Welsford Welsford Welsford Welsford Welsford Welsford Welsford Welsford Welsford Welsford Welsford Welsford Welsford Welsford Welsford Welsford Welsford Welsford Welsford Wessey Wendover Wensley. Wentworth Wentworth Station Wesley Wesleyville	Prince Edward. O Prince Edward. O Selkirk. M Strathcona Alta Charlotte. N. B Northumberland. N. B Cumberland. N. S Algona. West. O Lanark, S.R. O Stanstead. Q Lanark, S.R. N. B Digby. N. S Victoris N. B Digby. N. S Wictoris N. B Digby. N. S Woosejaw. Sask Queens. P. E. I New Westminster. B. C Richmond & Wolfe. Q Rambton, E. R. O Wentworth. O Assa. Sask Pontiac. Q Waterloo, N.R. O Westmoreland. N. B Comox Atlin. Alta Prince Albert. N. B Middlesex, E. R. O Medicine Hat Alta Prince P. E. I Yarmouth. N. S Halifax. N. S Kings & Albert. N. B Wictoria Alta Prince P. E. I Yarmouth. N. S Kings & Albert. N. B Wictoria Alta Prince N. S Kings & Albert. N. B Wictoria Alta Prince N. S Kings & Albert. N. B Wictoria Alta Prictou. N. S Kings. N. S Shelburne & Queeus. N. S Kings. N. S Shelburne & Queeus. N. S Kings. N. S Kings. N. S Lanark, S. R. C Prescott. C Crontenac. C Cumberland. N. S Cumberland. N. S Cumberland. N. S Lunenburg. N. S Dufferin. C Durhaun. C	154 80 112 60 17 00 119 55 50 17 00 119 55 94 50 15 75 11 00 31 50 110 75 232 75 48 00 35 00 25 191 44 95 82 75 36 50 67 75 83 60 85 00 28 00 28 191 10 00 85 50 10 10 00 85 55 85 80 86 88 80 87 50 88 80 80 137 70 88 80 80 137 70 88 80 89 80 80 137 70 80 137 70 80 137 70 80 137 70 80 137 70 80 137 70 80 137 70 80 137 70 80 137 70 80 137 70 80 137 70 80 137 70 80 137 70 80 137 70 80 137 70 80 137 70 80 137 70 80 137 70 80 137 70 80 137 70 80 137 70 80 137 70 80 137 70 80 137 70 80 137 70 80 137 70 80 137 70 80 137 70 80 137 70 80 137 70 80 137 70 80 137 70 80 137 70 80 137 70 80 137 70 80 137 70 80 137 70 80 137 70 80 137 70 80 137 70 80 137 70 80 137 70 80 137 70 80 137 70 80 137 70 80 137 70 80 137 70 80 137 70 80 137 70 80 137 70 80 137 70 80 137 70 80 137 70 80 137 70 80 137 70 80 137 70 80 137 70 80 137 70 80 137 70 80 137 70 80 137 70 80 137 70 80 137 70 80 137 70 80 137 70 80 137 70 80 137 70 80 137 70 80 137 70 80 137 70 80 137 70 80 137 70 80 137 70 80 137 70 80 137 70 80 137 70 80 137 70 80 137 70 80 137 70 80 137 70 80 137 70 80 137 70 80 137 70 80 137 70 80 137 70 80 137 70 80 137 70 80 137 70 80 137 70 80 137 70 80 137 70 80 137 70 80 137 70 80 137 70 80 137 70 80 137 70 80 137 70 80 137 70 80 137 70 80 137 70 80 137 70 80 137 70 80 137 70 80 137 70 80 137 70 80 137 70 80 137 70 80 137 70 80 137 70 80 137 70 80 137 70 80 137 70 80 137 70 80 137 70 80 137 70 80 137 70 80 137 70 80 137 70 80 137 70 80 137 70 80 137 70 80 137 70 80 137 70 80 137 70 80 137 70 80 137 70 80 137 70 80 137 70 80 137 70 80 137 70 80 137 70 80 137 70 80 137 70 80 137 70 80 137 70 80 137 70 80 137 70 80 137 70 80 137 70 80 137 70 80 137 70 80 137 70 80 137 70 80 137 70 80 137 70 80 137 70 80 137 70 80 137 70 80 137 70 80 137 70 80 137 70 80 137 70 80 137 70 80 137 70 80 137 70 80 137 70 80 137 70 80 137 70 80 137 70 80 137 70 80 137 70 80 137 70 80 137 70 80 137 70 80 137 70 80 137 70 80 137 70 80 137 70 80 137 70 80 137 70 80 137 70 80 137 70 80 137 70 80 137 70 80 137 70 80 137 70 80 137 70 80 137 70 80 137 70 80 137 70 80 13	90 00 64 00 35 00 35 00 41 00 44 00 35 00 44 00 35 00 44 00 35 00 35 00 35 00 35 00 35 00 35 00 35 00 35 00 35 00 35 00 35 00 35 00 35 00 35 00 35 00 35 00 35 00 35 00 35 00 35 00 35 00 35 00 35 00 35 00 35 00 35 00 35 00 35 00 35 00 35 00 35 00 35 00 35 00 35 00 35 00 35 00 35 00 35 00 35 00 35 00 35 00 35 00 35 00 35 00 35 00 35 00 35 00 35 00 35 00 35 00 35 00 35 00 35 00 35 00 35 00 35 00 35 00 35 00 35 00 35 00 35 00 35 00 35 00 35 00	3 00	6 00 6 00 13 00 6 00 6 00 6 00 16 00 3 00
	West Alba. West Amherst. West Apple River. West Aylwin Westlank	Inverness N.S. Cumberland N.S. Cumberland N.S. Wright Caribon B.C.	5 46 00 5 47 00 5 46 75 75 95 117 30	35 00 35 00 35 00 36 00		

⁼ a Opened 1-9-08, c Opened 1-3-09. ‡ Credit for a new office not yet opened. †† Including \$15 night allowance.

# APPENDIX D-Continued.

Name of Post Office.	Electoral District.	Revenue.	Salary (based on revenue of previous year).	Forward Allow- ance.	Rent Allow- ance.
		\$ ets.	\$ cts.	\$ cts.	\$ ets
Vest Bolton	Brome	38 23	35 00		
Vest Branch, River John Vest Branch, St. Nicholas River	PictonN.S	205 10 43 00	†104 00 35 00		6 00
Vestbridge		34 50	35 00		
Vest Bridgeford	Moosejaw Sask	26 00	38 00		
Vest Brook		153 50	86 00		. 6 00
Vest Brook		$\begin{array}{c ccccccccccccccccccccccccccccccccccc$	35 00 35 00		
Vest Brooklyn		61 75	35 00		
Vestbury	ComptonQ	34 50	35 00		
Vestbury Basin	Compton,Q	5 00	35 00		
Vest CaledoniaVest Cape	Shelburne & Queens. N.S.	25 00	35 00		
Vest CapeVestchester	Prince	46 00 38 00	35 00 35 00		
Vestchester Lake	Cumberland N.S	19 00	35 00		
Vest Chezzetcook	HalifaxN.S	84 38	38 00		
Vest Clifford	Lunenburg N.S	31 48	35 00		
Vestcock		73 00	35 00		6.0
Westcott Vest Devon		112 25 104 95	60 00 51 00		6 0
Vest Ditton		6 00	35 00		
Vest Dublin	Lunenburg	198 89	99 00	14 00	6.0
Vest Earltown		7 00	35 00		
Vest Ely.	Shefford Q	90 50 29 00	35 00 35 00		
VesterlyVestern Covehead	PictouN.S Queens P.E.1	74 00	39 00		
Vestern Head	Shelburne & Queen N.S	26 80	35 00		
Vestern Road	Prince	3 00	35 00		
Vest Essa	Simcoe, S.RO	43 25	35 00		
VestfieldVestfield	Shelburne & QueensN.S	99 00 17 70	40 00 35 00		
Vestfield Centre	Kings & AlbertN.B	193 95	84 00		
Vest Flambörough	WentworthO	237 04	99 00		9 5
Vestford	Bruce, S.R O	10 00	35 00		
Vest Franklin	York, N.RO	28 75 31 80	35 00		
Vesterose		57 68	35 00	+3 25	
Vest Grove	MuskokaO	14 10	35 00		
Vest Guilford	Victoria & Haliburton.O	27 50	35 00		
Vest Hall		45 50	35 00		
Vestham Island Vest Hansford		77 75 23 25	35 00 35 00		
Vest Head	Shelburne & Queens, N.S.	67 25	35 00		
Vest Hill	York C.RO	59 05	44 00		
Vestholme	NanaimoB.C	262 15	153 00		19 0
Vesthope Vest Huntingdon.	Moose Jaw Sask	87 00	35 00 69 00		6 0
West Huntingdon	Carleton O	145 83 37 00	35 00	1	0.0
Vest Inglesville	AnnapolisN.S	24 50	35 00		
Vest Jeddore	Halifax N.S	86 60	35 00		
Vest Keith	ComptonQ	37 25	35 00		
Vest La Have Ferry	LunenburgN.S	142 00	90 00		6 0
Vest Lake	Auticonishe	168 20 13 00	66 00 35 00		0 0
Vest Lakevale	Halifax N.S	33 25	35 00		
Vest Leicester	CumberlandN.S	32 25	35 00		
Vestley	Kootenay B.C	412 01	116 00		
Vest Linden	Cumberland N.S.	22 45	35 00	1	

## APPENDIX D-Continued.

Name of Post Office.	Electoral District.	Revenue.	Salary (based on revinue of previous year).	Forward Allow- ance.	Rent Allow- ance.
		\$ ets.	\$ ets.	\$ ets.	\$ cts.
West Lochaber West Mabou Harbour West MedGillivray West Medford West Medford West Merigomish West Middle Sable. Westminster West Montrose Westmoreland Point Westmoor West New Annan West Newdy Quoddy West Newton West Newton West Northfield Weston Weston Weston Weston West Oromocto West Orgoode. Westover West Petpeswick West Pelain West Point West Point West Port Clyde aWest Quaeo. West Quaeo. West Quaeo. West Quaeo. West River	Cumberland N.S St. John N.B Kings & Albert N.B	5 00 44 12 21 00 123 50 26 00 41 75 88 03 112 50 119 56 193 10 150 80 65 15 215 70 13 00 81 06 177 68 15 20 127 75 15 00 127 75 15 00 18 106 127 75 15 00 18 106 19 108 00 10 108 00 10 108 00 10 108 00 11 108 00 11 108 00 11 108 00 11 108 00 11 108 00 11 108 00 11 108 00 11 108 00 11 108 00 11 108 00 11 108 00 11 108 00 11 108 00 11 108 00 11 108 00 11 108 00 11 108 00 11 108 00 11 108 00 11 108 00 11 108 00 11 108 00 11 108 00 11 108 00 11 108 00 11 108 00 11 108 00 11 108 00 11 108 00 11 108 00 11 108 00 11 108 00 11 108 00 11 108 00 11 108 00 11 108 00 11 108 00 11 108 00 11 108 00 11 108 00 11 108 00 11 108 00 11 108 00 11 108 00 11 108 00 11 108 00 11 108 00 11 108 00 11 108 00 11 108 00 11 108 00 11 108 00 11 108 00 11 108 00 11 108 00 11 108 00 11 108 00 11 108 00 11 108 00 11 108 00 11 108 00 11 108 00 11 108 00 11 108 00 11 108 00 11 108 00 11 108 00 11 108 00 11 108 00 11 108 00 11 108 00 11 108 00 11 108 00 11 108 00 11 108 00 11 108 00 11 108 00 11 108 00 11 108 00 11 108 00 11 108 00 11 108 00 11 108 00 11 108 00 11 108 00 11 108 00 11 108 00 11 108 00 11 108 00 11 108 00 11 108 00 11 108 00 11 108 00 11 108 00 11 108 00 11 108 00 11 108 00 11 108 00 11 108 00 11 108 00 11 108 00 11 108 00 11 108 00 11 108 00 11 108 00 11 108 00 11 108 00 11 108 00 11 108 00 11 108 00 11 108 00 11 108 00 11 108 00 11 108 00 11 108 00 11 108 00 11 108 00 11 108 00 11 108 00 11 108 00 11 108 00 11 108 00 11 108 00 11 108 00 11 108 00 11 108 00 11 108 00 11 108 00 11 108 00 11 108 00 11 108 00 11 108 00 11 108 00 11 108 00 11 108 00 11 108 00 11 108 00 11 108 00 11 108 00 11 108 00 11 108 00 11 108 00 11 108 00 11 108 00 11 108 00 11 108 00 11 108 00 11 108 00 11 108 00 11 108 00 11 108 00 11 108 00 11 108 00 11 108 00 11 108 00 11 108 00 11 108 00 11 108 00 11 108 00 11 108 00 11 108 00 11 108 00 11 108 00 11 108 00 11 108 00 11 108 00 11 108 00 11 108 00 11 108 00 11 108 00 11 108 00 11 108 00 11 108 00 11 108 00 11 108 00 11 108 00 11 108 00 11 108 00 11 108 00 11 108 00 11 108 00 11 108 00 11 108 00 11 108 00 11 10	35 00 35 00 35 00 35 00 35 00 35 00 35 00 35 00 61 00 37 00 70 00 35 00 35 00 35 00 35 00 64 00 35 00 65 00 15 00 8 75 80 00 35 00	64 00	6 00 13 00 6 00 6 00 6 00 6 00 6 00
bWest Royalty. West Scotch Settlement. West Shefford Station. West Side of Middle River	Queens P.E.I	24 50 18 50 30 00	32 08 35 00 35 00		
West St. Andrews West St. Peter's. West Sutton West Tatamagouche. Westview Westward Ho West Waterville Wexford. c Weymouth Falls. e Weymouth Falls. e Weymouth Mills. Whalen Whaletown Wharncliffe. Wharfon dWheatfields Wheatland Wheatley River Wheaton Mills. Wheaton Settlement Wheatwyn Wheeler	Kings P.E.I Brome C. Colchester N.S. Moosejaw Sask Red Deer Alta York N.E York, C.R Digby N.S. Digby N.S. Middlesex, N.R. C. Comox-Atlin B.C Algoma, E.R. C. Cumberland N.S. Sask Sask Drumm'd & Arthab'ka. G. Queens P.E.I. Westmoreland N.F. Westmoreland N.F. Regina. Sask	5 10 00 21 25 6 42 00 5 26 25 5 52 75 6 32 75 6 16 00 91 50 91 50	35 00 35 00 35 00 35 00 35 00 35 00 35 00 35 00 35 00 35 00 35 00 38 75 35 00 37 00 38 75 35 00 37 00 35 00 37 00 37 00 37 00 37 00 38 75 39 00 39 00 39 00 39 00 39 00 39 00 39 00 39 00 39 00	2 50	

[†] Including \$12 night allowance. a Opened 1-1-09. b Opened 1-5-08. c Opened 1-7-08. d Closed 30-6-08. †† Including \$10 night allowance. * Including \$20 night allowance \$10 of which is arrears.

# APPENDIX D-Continued.

Name of Post Office.	Electoral District.	Revenue.	Salary (based on revenue of previous year).	Forward Allow- ance.	Rent Allow- ance.
		\$ ets.	\$ ets.	\$ ets.	\$ et
White	Lanark, N.R O	25 75	35 00		
Whitecourt		‡8 00			
Whitebread Station	Kent, E.R	102 00 $169 35$	47 00 43 50		3 00
Vhitebrush	Red DeerAlta		35 00		9 00
Vhiteburn MinesVhite Fish Lake	Wright	7 00	35 00		
Vhite Fish Lake	Victoria Alta	23 75	35 00		
Vhite (flen	Carleton N. B	15 35	35 00		
Vhitehall	Parry Sound	40 50	35 00		
Vhite Hawk Vhite Head Percé	MaekenzieSask GaspéQ	79 25 80 40	$\begin{array}{cccccccccccccccccccccccccccccccccccc$		
Vhitehead	Kings & AlbertN.B		35 00	1	
Vhite Head	CharlotteN.B	110 50	35 00		
Vhite Hill	Picton	11 00	35 00		
Vhitehurst	Brockville	58 00	35 00		
White Lake	Renfrew, S. R		83 00 35 00	4 (8)	6.0
White Lake	MoosejawSask		17 50		
Whiteman Creek	Yale & Cariboo B.C		26 25		
Thite Oak	Middlesex, E.RO		35 00		
Vhite Point	North Cape Breton & Vic-		07 00		
3771.14 . D = . 1.1 .	toria	24 50 10 50	35 00 13 12	/	
White Rapids	NorthumberlandN.B KingsN.S	60.00	44 50		
Vhite Rose	York, N.R	26 00	35 00		
Vhite Sand	MackenzieSask	21 94	35 00		
Vhite Sands	Kings P.E.I		35 00		
Vhite's Corner	Kings N.S	$\begin{array}{cccccccccccccccccccccccccccccccccccc$	35 00 77 00	4.00	6.1
Vhite's Cove Vhiteside		131 80	++75 00	4 00	6 6
Vhiteside	Richmond N.S		35 00	1	
VhitesideVhite's Lake	Halifax N.S	15 00	35 00		
Vhite's Mills	King & Albert	11 00	35 00		
Vhite's Mountain	Kings & Albert N. E	8 00	35 00 35 00		
Vhite's PointVhite's Settlement			35 00		
Vhite's Station		7	40 00		
Vhitestone		102 50	89 00		6 (
Vhitfield	Dufferin	29 00	35 00	2 50	
Vhitford			54 00 32 08	5 00	6
Whitmount	Northanhorland N. F.	30 08 3 87 10			1
Vhittier's Ridge	CharlotteN.I	16 75	35 00		
Whittington	Dufferin	48 00			
Vhitwick	Compton	28 75			
Vhitworth	Temiscouata	$\begin{array}{cccc} 2 & 126 & 89 \\ 5 & 20 & 00 \end{array}$		3 00	
Vhycocomagh Bay (N. side) Vhycocomagh Mount	Inverness		35 00	3 00	
Vhycocomagh Portage	Inverness			14 00	
Vhycocomagh Portage Vick	Ontario, N.R	57 00			
Vickham	. Sumbury & Queens. N.1	5 20 20			
Vickham Falls	Drumm'd & Arthaba'ka	) 13 25			
Wicklow	. Northumberland, W.R.C	) 141 05 3 45 25			
Wicklow	Victoria & Haliburton (				
Widder	Lambton, E.R				
Wiesville	D . J 1) 11e			d	

[‡] Credit for a new office not yet opened. a Opened 1-10-08. b Opened 1-7-08. c Opened 16-11-08. d Opened 1-5-08. † Including \$15 night allowance, \$5 of which is arrears. † Including \$12 night allowance.

## APPENDIX D-Continued.

Name of Post Office.	Electoral District.	Revenue.	Salary (based on revenue of previous year).	Forward Allow- ance.	Rent Allow- ance.
		\$ cts.	\$ ets.	\$ ets.	\$ cts.
Wiggins	Sunbury & QueensN.B Battleford Sask	$\frac{6}{268} \frac{00}{31}$	35 0) 51 00	8 83	6 00
Wigwam	Nipissing O	50 00			
Wikwemikong	Algoma, E. R O	143 00	69 00		6 00
Wilbur.	FrontenacO	139 00	52 00 54 00		$\begin{array}{cccccccccccccccccccccccccccccccccccc$
Wilbert Wilcox	BattlefordSask LincolnO	$\begin{array}{rrr} 169 & 52 \\ 35 & 50 \end{array}$	35 00		
Wildhelm	Regina Sask	24 00	7 27		
Wild Horse	EdmontonAlta	12 91	20 41		
Wildfield	PeelO	62 00	35 00		
Wild Oak	DauphinM	50 80	35 00		
Wild RoseWildwood	Prince Albert Sask Oxford, N.R O	$\frac{51}{32} \frac{0}{75}$	16 84 35 00		
Wilford.	Dauphin M	11 25	35 00		
Wilfrid	Dauphin M Ontario, N.R O	129 39	79 00		
Wilhin Siding	Shelburne & Queens. N.S	48 20	15 21		
Wilkie Bay	ReginaSask	23 80	35 00		
Wilkinson	Frontenae	29 25 61 00	35 00 35 00		
Williams	Frontenac O Kent, W.R O	106 50	46 00		
Williamsburg	YorkN.B	86 00	41 00		
Williamsdale	Cumberland N.S	34 00	35 00		
Williamsdale East	CumberlandN.S	151 75	61 00		
Williams Lake	Yale & Cariboo B.C.	58 84	35 00		
William's-Siding	Kootenay B.C Carleton N.B	$70 00 \\ 18 00$	‡45 00 35 00		
Williscroft	Bruce, S.R	71 00	43 50		
Williston	Red Deer Alta	296 70	35 00		
Willmont	HumboldtSask	28 00	35 00		
Willowharls	Assa. East Sask	13 25	35 00	7 00	
Willowbank Willowbrook	InvernessN.S MackenzieSask	28 00 124 75	++47 00 53 00	7 00 6 00	6 00
Willow Bunch	MoosejawSask	424 25	108 00	**4 63	13 00
Willow Creek	Bruce, N.RO	48 00	35 00		
Willowdale	York, S.R	280 95	169 00		19 00
Willowdale Willow Grove.	PictouN.S	63 50	++47 00 35 00		
Willowfield.	St. John. N.B Battleford Sask	14 75 17 50	29 16		
Willowgrove	HaldimandO	98 00	40 00		
Willow Hill	Prince AlbertSask	29 00	35 00		
Willow Point	KootenayB.C	71 50	35 00		
Willow Range	Macdonald M	233 02	107 00	6 00	9 50
Willows	MacleodAlta CarletonN.B	$\begin{array}{cccccccccccccccccccccccccccccccccccc$	$\begin{array}{c c} 35 & 00 \\ 35 & 00 \end{array}$		
Wilmot Valley	Prince P.E.I	32 50	35 00		
Wilsonburgh	PrinceP.E.I Sunbury & QueensN.B	8 00	35 00		
Wilson Croft	Lambton, E.RO	31 00	35 00		
Wilson Landing	Yale & CaribooB.C	62 91	23 33		
Wilson's Bay	GrenvilleO CharlotteN.B	$\begin{array}{cccccccccccccccccccccccccccccccccccc$	$\begin{array}{c c} 35 & 00 \\ 132 & 00 \end{array}$		
Wilson's Corners	WrightQ	48 25	35 00		
Wilson's Mills	Mégantic	112 25	59 00		6 00
Wilson's Point	GloucesterN.B	11 00	35 00		
Wilsonville	Norfolk O	143 50	62 00		
THE LIST COLUMN		53 10	35 00		

#### APPENDIX D-Continued.

Name of Post Office.	Electoral District.	Revenue.	Salary (based on revenue of previous year).	Forward Allow- ance.	Rent Allow- ance.
	,	\$ ets.	\$ ets.	\$ cts.	\$ cts
Wilton Park	Stratheona Alta	13 25	35 00		
Wimborne	Red DeerAlta	97 00			
Vinchelsea		126 05	56 00 15 40		
Wine River Vindon.	Northumberland, N.B. Kings	15 00 10 00	35 00		
Vindfall		44 50	35 00		
Windego	Nipissing	6.00	35 00		
Vindham Hill	CumberlandN.S	17 00	35 00		
Vindsor	Carleton N. B	64 00	35 00		6 00
Vindsor ForksVindsor Junction	Hants	77 75 172 50	44 00 75 00		6 00
Vindsor North	Richmond & Wolfe Q	11 00	35 00		
Vindygates		30 50	35 00		
Vinfield	Wellington, N.RO		36 00		
Vingard	Prince Albert Sask		35 00	22 00	0.00
Vinger	WellandO Renfrew. S.RO	187 71 35 75	96 00 35 00	8 00	6 00
Vingle Vingello	SaskSask		35 00		
Vinlaw	Assa Sask		35 00		
Vinlaw	KootenayBC.	180 66	85 00		6 0
Winnefred	Medicine HatAlta			,	
Winside	Moosejaw Sask	g9 00	35 00		
Vinsloe Road Vinsloe Station		$\begin{array}{c ccccccccccccccccccccccccccccccccccc$	35 00	18 00	
Winslow.			19 11	10.00	
Vinslow South	Lincoln	79 31	41 00		
Vinterburn	Edmouton Alta	25 25	35 00		
Vinterbourne		220 90	+113 00		
Vinthrop	Huron, S.R O		60 00 15 97		
Winton HillVisawasa			44 00	10 00	
Visbeach	Lambton, E.RO		45 00		
Visely	YorkN.B	12 00	35 00		
Vishart	Humboldt Sask	219 21	85 00		
Witmer		25 00	32 08 35 00		
Vittenburg		$\frac{43\ 00}{109\ 75}$	37 00		
Voburn	York, C.R.	64 25	35 00		
Vode House		121 30	++38 00		
Woermke	Renfrew, S.R O	35 60	17 50		
Wolfe	Battleford Sask	40 88	20 63		
Volte	Renfrew, S.R		35 00 35 00		
Volfe RidgeVolf Lake	. Missisquoi		35 00		
Volf River	Thunder Bay & R. Riv. O	60 25	39 00		
Volford Centre	. GrenvilleO	18 15	35 (0)		
Volfsheim	. HumboldtSask	55 25	35 00		
Volffton	. Humboldt Sask	90 10	40 00 35 00		
Volverton	Orford N.R.	$\begin{array}{cccccccccccccccccccccccccccccccccccc$	96 00		
Volseley Volverton Vood	Hastings, W.R.	12 00	35 00		
Woodbank	Middlesex, E.R	13 75	35 00		
Wood Bay	Lisgar	61 00	35 00		
Woodbine	South Cape Breton N.S	34 50	35 00		
Woodbend	Edmonton Alta	22 08	29 16		
Woodbourne	Prince P. F. I.	19 50 15 00	35 00 14 58		
W 0000000K,	I Timee	10.00	14 667	1	cluding 8

c Opened 23-10-08. c Opened 1-9-08. g Credit for new office not yet opened. night allowance a Opened 17-10-08. b Opened 1-6-08. s Opened 1-11-08. d Opened 1-10-08. b Opened 1-5-08. p Late Crocus. ++ Including 3 arrears salary. c Re-opened 1-3-08. Summe office.

# APPENDIX D-Continued.

Non-Accounting Post Offices—Revenue, Salaries and Allowances—Continued.

		ies and	Anowand		inued.
Name of Post Office.	Electoral District.	Revenue.	Salary (based on revenue of previous year).	Forward Allowance.	Rent Allow- ance.
		\$ ets.	\$ cts.	\$ cts.	\$ ets
Woodburn	Wentworth	104 50	63 00		0.00
Woodfield	PictonN.S	18 00	35 00		6 00
Woodfield Woodglen	SelkirkM	14 50	35 00		
Wood Green	StratheonaAlta	15 00	‡35 20		
W OOGNIII.	Pool	126 28	56 00		6.00
woodington	Muskoka O	51 85 111 00	$\frac{35}{48} \frac{00}{00}$		
vood Island	Queens P E 1	71 35	38 00		
Wood Island	Charlotte	32 45	35 00		
Vood Islands, North Vood Islands, West	Queens. P E I	40 50	35 00		
Vood Lake	Queens P.F.T.	22 00	35 00		
Voodland	ot. John N R	5 00	35 00		
Voodlands	Chateauguay Q	156 75	108 00		13 00
Yoodlands	StormontO MacdonaldM	$\frac{48}{230} \frac{20}{35}$	35 00		
Voodlands	1 ork N R	13 00	$\frac{91}{35} \frac{00}{00}$	17 00	6 00
V oodlawn	Carleton	63 84	35 00		
v oodiawn	CarletonN.B	5 00	35 00		• • • • • • • • •
Woodlight	Mackenzie Sask	19 90	20 63		
Voodmore	Portage la PrairieM	10 00	35 00		
Vood Mountain	Provencher M	34 80	35 00		
y OOGHOPLA	Moasejaw Sask Brandon M	80 00	35 00		
vood Point	Westmoreland N. B	35 00 47 50	35 00		
voou Miver	Red Deer Alta	26 20	35 00 35 00	10.00	
roouriage .	Provencher M	274 05	††156 55	10 00	19.00
Voodrooffe Woodrous	Carleton	6 00	35 00		13 00
Y OOGFOVEL	Prince EdwardO	8 00	2 91		· · · · · · · · · · · · · · · · · · ·
voodside.	SelkirkM	17 00	35 00		· · · · · · · · · · · ·
v 000tside, , , , , , , , , , , , , , , , , , ,	Mégantic	42 50	35 00	5 00	
/ oodside	Sunbury & Queens . N. B	13 50 17 00	35 00		
	KingsN.S	15 00	35 00   35 00		
Voodvale.	Carleton N. R.	32 00			• • • • • • • • • • • • • • • • • • • •
	Digby N.S	20 00			·····
00dVille	Hants N.S	49 00			
oodville	PrinceP.E.1 VictoriaN.B	6 00	35 00		
Oddvine Milis	Kings P.E.I	$ \begin{array}{c cccc} 19 & 50 \\ 26 & 25 \end{array} $	35 00		
	New Westminster B.C	33 00	$\begin{array}{c c} 35 & 00 \\ 35 & 00 \end{array}$		
7-1-1	Unariotte	125 39			6 00
Toonona	Medicine Hat. Alta	17 50			0 00
orkman	MacdonaldM	13 40	07 00	1	
OSLOR	Assa Sask Victoria Alta	55 75			
WOLHEV LIBING	Humboldt Sask	$\begin{array}{c ccccccccccccccccccccccccccccccccccc$	82 00 .		6 00
reck Cove	North Cape Breton and	44 13	27 40		
Vreford	VictoriaN.S	41 75	35 00		
Wreford yandot. Wycollar yecombe.	HumboldtSask	25 05			· · · · · · · · · · · ·
Wycollar	Wellington, N.R	11 00	31 11		
yecombe	Vorfolk	41 05	19 10 .		
yeonar Yyers Brook Ylie yman yse's Corner	Restigouche N. D	143 50	109 00 [.		6 00
ylie.	Renfrew, N.R.	32 00	32 08		
yman.	Pontiae,	$\begin{array}{c c} 32 & 65 \\ 218 & 39 \end{array}$	$\begin{array}{c c} 35 & 00 \\ 115 & 00 \\ \end{array}$ .		
VSP S LOPHOR	Halifor		115 00	10 00	13 00
vton Station	Tamax	19 00	35 00 1		
yse's Corner yton Station yvern.	UF: 1.11	19 00   54 00	35 00   . 35 00   .		

 $f \mbox{Opened 29-8-08.} \ i \mbox{Opened 1-3-09.} \ \ ++ \mbox{Including $9.55 night allowance.} \ \ \pm \mbox{Including 20 cts. arrears.} \ a \mbox{Opened 19-6-08.} \ \ b \mbox{Opened 13-11-08.} \ \ c \mbox{Opened 1-5-08.} \ \ f \mbox{Closed 19-2-09.} \ \ + \mbox{Including $12 night allowance.}$ 

## APPENDIX D-Continued.

Non-Accounting Post Offices—Revenue, Salaries and Allowances—Continued.

Name of Post Office.	Electoral District.	Revenue.	Salary (based on revenue of previous year).	Forward Allow- ance.	Rent Allow- ance.	
Yannska. Yannska. Yarmouth Centre. Yarrow. Yatron. Yearley's. Yelverton Yeovil. Yoho Island. Yone. Yong Mills. York Centre. York Mills. York Mills. York Point. Youghall. Young Young's Cove. Young's Cove. Young's Cove. Young's Cove Road. d Youngsville. Yule Meadow Youville eYthanbank.	Brockville	259 50 33 75	\$ cts.  105 00  \$188 00 35 00 64 00 35 00 35 00 35 00 42 00 35 00 42 00 35 00 35 00 35 00 35 00 35 00 35 00 35 00 35 00 35 00 35 00 35 00 35 00 35 00 35 00 35 00 35 00 35 00 35 00 35 00 35 00 35 00 35 00 35 00 35 00 35 00 35 00 35 00 35 00 35 00 35 00 35 00 35 00 35 00 35 00 35 00 35 00		6 00 6 00 6 00 6 00 9 50	
ZADOW Zealand Zealandia Zealand Station. Zenda Zelma a Zenith Zimmerman Zion Ziska. Zorra.	Frontenac         O           Battleford         Sask           York         N           Dosford         SR           O         Humboldt           Sask         Red Deer           Alta         Halton           Ourham         O           Muskoka         O	97 75 +7 00 17 94 116 30 85 00 28 25	35 00 35 00 106 00 53 00 55 00 17 50 52 00 35 00 35 00 35 00	13 50	9 50 6 00 6 00	


a Opened 1-10-08. d Re-opened 1-6-08. e Closed 9-10-08. g Credit for a new office not yet opened. *Summer office.  $\ddagger$  Including \$25 night allowance.  $\ddagger$  Including \$15 night allowance.  $\ddagger$  Credit for new office not yet opened.

W. J. GLOVER,

R. M. COULTER,

Accountant

Deputy Postmaster General.



# APPENDIX E

# TRANSACTIONS

OF THE

# POST OFFICE SAVINGS BANK



#### APPENDIX E

#### POST OFFICE SAVINGS BANK.

The aggregate balance to the credit of depositors on March 31, 1909, was \$45,190,484.21, or a decrease during the year of \$2,373,800.07. The average to the credit of each depositor was \$289.88 as compared with \$287.07 on March 31, 1908.

The accounts opened during the year were 31,611 in number and 41,407 accounts were closed, leaving the number of accounts open at the close of the year 155,895; a decrease of 9,796.

The deposits were 199,884 in number with a total amount of \$9,415,569.29. The average amount of each deposit was \$47.10 as compared with \$50.71 the previous year.

Repayments numbered 115,048 and amounted to \$13,132,239; the average with-drawal being \$114.14 as compared with \$116.89 in preceding fiscal year.

The interest paid to depositors during the year was \$91,854,50 and the interest accrued and made principal on March 31, 1909, was \$1,251,015.14 making a total of \$1,342,869.64.

The transfers from the Post Office Savings Bank of the United Kingdom were 349 and amounted to \$72,753.25. Deposits transferred to the United Kingdom numbered 58 and amounted to \$15,212.15.

The claims to moneys of deceased depositors examined and paid during the year were 1,199 in number.

The number of offices authorized to transact business was increased during the year from 1,084 to 1,102.

Annexed is a tabular statement of the annual operations of the Post Office Savings Bank since its organization in April, 1868.

STATEMENT (in accordance with the Revised Statutes of Canada, 1906, chapter 30, sec-16) of the Post Office Savings Bank transactions for the year ended March 31, 1909, and of the total amount due to depositors on that date.

	\$ cts.		\$ ets.
Balance due to depositors on March 31, 1908	47,564,284.28	Repayments to depositors during the year	13,132,239.00
Interest allowed to depositors during the year in accordance with the		31, 1909	45,190,484.21
Statute	1,342,869.64 58,322, <b>7</b> 23.21		58,322,723.21

9-10 EDWARD VII., A. 1910 APPENDIX

# STATEMENT of the Business of the Post Office Savings Bank,

	22	7 70	( b	1 d b0	6 2 2 200	2
	Number of Post Office Savings Banks at close of periods.	Number of deposits received during period.	re-	amount of each de- received during	mount of depositors' ac- counts transferred from Dominion Government Savings Bank during period.	dur.
	unber of Post Office Savin Banks at close of periods.	99	Total amount of deposits ceived during period.	ch	depositors' nsferred f on Governn Bank du	00
	e S.	1 2	Š Š	63	i e d fo	Number of withdrawals ing period.
	l b	is is	Ē.Ĕ	of	n k	20
	87	isi	) o	mount o	g e e	dr
DEDIOD	st.	) S. 5	ر ق م	e-y-	Buss	th
PERIOD.	<u></u>	ri-g	i.i.t	66	s o s	`≨ .
	f F	be of	1 E E	r a	of tr ni gs	od od
	0.1	÷ 2€	ŭ G	9 79	d. i. i.	eri
	pe nk	umber of dep during period	otal amount of depo	Average posit period.	Amount counts Dom Savir period.	umber of ing period
	Ba	du	eta Sei	je je	be 2 2 a	er er.
•	Ž	Ž	Ĕ	Ą	A.	Ž
			\$	\$	\$	
hree months ended June 30, 1868	- 81	3,247	212,507 00	65:44		16
ear ended June 30, 1869	213	16,653	927,885 00	55.71		4,78
ear ended June 30, 1870	226	24,994	1,347,901 00	53.93		9,47
ear ended June 30, 1871	230	33,256	1,917,576 00	57.66		15,1
ear ended June 30, 1872 ear ended June 30, 1873	235 239	39,489 44,413	2,261,631 00 2,306,918 00	57 · 27 51 · 94		20,18 $23,80$
ear ended June 30, 1874	266	45,329	2,340,284 00	51.63		25,8
ear ended June 30, 1875	268	42,508	1,942,346 00	45.69		25,9
ear ended June 30, 1876	279	38,647	1,726,204 00	44.66		24,1
ear ended June 30, 1877	287	36,126	1,521,000 00	42.10		22,4
ear ended June 30, 1378	295	40,097	1,724,371 00	43.00		21,9
ear ended June 30, 1879	297	43,349	1,973,243 00	45.52		23,2
ear ended June 30, 1880	297	56,031	2,720,216 00	48.55		26,7
ear ended June 30, 1881ear ended June 30, 1882	304 308	71,747 97,380	4,175,042 00 6,435,989 00	58:19		28,5 35,8
ear ended June 30, 1883	330	109,489	6,826,266 00	62.35		45,2
ear ended June 30, 1884,	343	109,388	6,441,439 00	58.88		56,0
ear ended June 30, 1885	355	116,576	7,098,459 00	60.89		59,7
ear ended June 30, 1886	392	126,322	7,645,227 00	60.52		62, 2
ear ended June 30, 1887	415	143,076	8,272,041 00	57.81		65,8
ear ended June 30, 1888	433	155,978	7,722,330 00	49.51	217,385.10	78,2
ear ended June 30, 1889	463 494	166,235 154,678	7,926,634 00	$47.67 \\ 42.67$	1,085,979.72	84,5
ear ended June 30, 1890 ear ended June 30, 1891	634	147,672	6,599,896 00 6,500,372 00	44.02	167,501.53 389,169.28	90,1 84,9
ear ended June 30, 1892	642	145,423	7,056,002 00	48.52	303,103.20	77,3
ear ended June 30, 1893	673	148,868	7,708,888 00	51.78		73,3
ear ended June 30, 1894	699	145,960	7,524,286 00	51.55	218,173.60	84,9
ear ended June 30, 1895	731	143,685	7,488,028 00	52 11	493,889.23	85,5
ear ended June 30, 1896	755	155,398	8,138,947 00	52:37	449,981.61	87,2 91,3
ear ended June 30, 1897	779	161,151	8,223,000 00	51.02	1,856,474.31	91,3
ear ended June 30, 1898 ear ended June 30, 1899	814 838	179,814 174,658	9,183,693 90 8,310,630 00	51·07 47·58	786,868.48	94,53 $95,03$
ear ended June 30, 1899	847	201,262	10,448,485 00	51.91	141,171.82	92,7
ear ended June 30, 1901	895	212,217	11,091,099 00	52.26	111,111.02	102,0
ear ended June 30, 1902	915	219,678	11,382,035 00	51.81	415,507.96	105,9
ear ended June 30, 1903	934	231,619	12,060,825 00	52.07		104,3
ear ended June 30, 1904	961	235,043	11,737,940 00	49.94		108,2
ear ended $J$ une 30, 1905	989	223,281	10,503,870 00	47.04	252,773.93	110,1
ear ended June 30, 1906	1,011	233,803	10,805,458 00	46:21	559,593.31	106,9
ine months ended March 31, 1907	1,043	186,916	8,803,233 00	47:09	1,216,168.80	79,3
ear ended March 31, 1908	1,084 $1,102$	242,386 $199,884$	12,293,544 17 9,415,569.29	50.71 47.10	59,243.71	116,43 $115,0$
ear ended March 31, 1909	1,102	100,001	3,410,000.29	47.10		
					3,309,882 39	

W. H. HARRINGTON,

Superintendent.

SESSIONAL PAPER No. 24

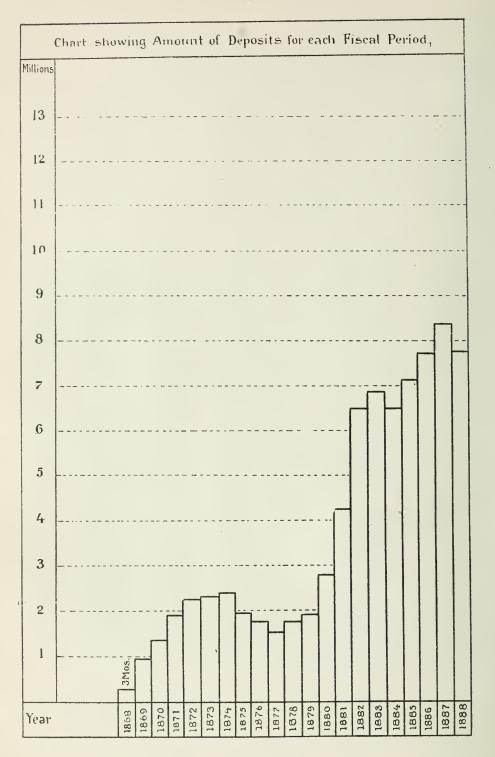
E-Continued.

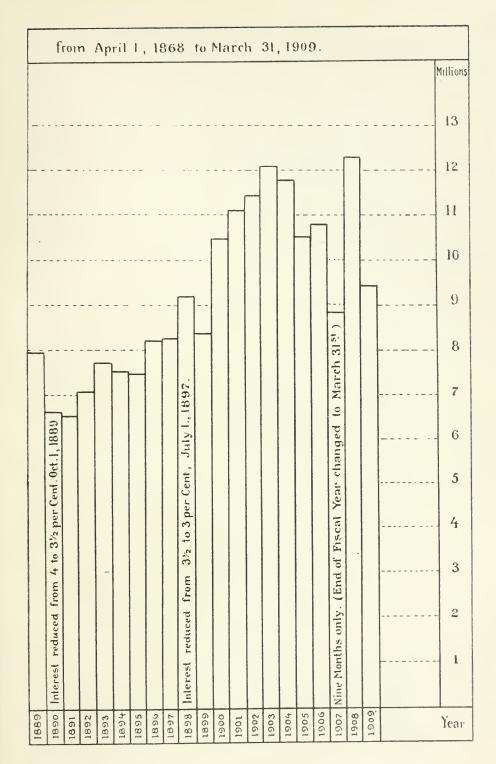
Canada, year by year, from April 1, 1868, to March 31, 1909.

\$ 8,857.48 296,754.35 664,555.51 1,093,438.86 1,778,565.19	\$ 53:35 61:99 70:11 72:10	Number of account of 46,429 of 46,429 of 46	counts transferred from Dominion Government Savings Bank during period.	Number of accounts during period.	Number of accounts ing open at close of	Interest tors.	Total amount standing to the credit of Open Ac- counts, inclusive of inter- est allowed, at close of period.	Average amount standing credit of each Open count at close of period
8,857.48 296,754.35 664,555.51 1,093,438.86 1,778,565.19	53·35 61·99 70·11 72·10	6,429	ļ					
296,754.35 664,555.51 1,093,438.86 1,778,565.19	61 99 70 11 72 10	6,429				\$	\$	* \$
2,468,643,42 2,341,979,07 1,726,082,98 1,713,658,79 1,733,448,79 2,015,813,16 2,097,389,15 3,461,619,31 4,730,995,39 1,5649,611,13 5,793,031,84 6,183,470,60 6,626,067,51 7,514,071,78 7,352,145,56 8,575,041,98 7,875,977,57 7,473,585,64 8,853,178,42 9,021,862,56 8,903,505,64 8,903,505,64 9,074,694,62 10,617,070,50 11,389,127,70 11,883,127,70 11,883,127,70 11,883,127,70 11,883,127,70 11,883,127,70 11,883,127,70 11,883,127,70 11,883,127,70 11,883,127,70 11,883,127,70 11,883,127,70 11,883,127,70 11,883,127,70 11,883,127,70 11,883,127,70 11,883,127,70 11,883,127,70 11,883,127,70 11,883,127,70 11,883,127,70 11,883,127,70 11,883,127,70 11,883,127,70 11,883,127,70 11,883,127,70 11,883,127,70 11,883,127,70 11,883,127,70 11,883,127,70 11,883,127,70 11,883,127,70 11,883,127,70 11,883,127,70 11,883,127,70 11,883,127,70 11,883,127,70 11,883,127,70 11,883,127,70 11,883,127,70 11,883,127,70 11,883,127,70 11,883,127,70 11,883,127,70 11,883,127,70 11,883,127,70 11,883,127,70 11,883,127,70 11,883,127,70 11,883,127,70 11,883,127,70 11,883,127,70 11,883,127,70 11,883,127,70 11,883,127,70 11,883,127,70 11,883,127,70 11,883,127,70 11,883,127,70	86-91 1 1 86-94 1 1 86-94 1 1 87-11 1 1 70-49 1 70-49 1 73-56 1 1 66-07 1 1 66-07 1 1 66-07 1 1 66-07 1 1 1 1 1 1 1 1 1 1 1 1 1 1 1 1 1 1 1	$\begin{array}{c} 7,823 \\ 9,424 \\ 0,846 \\ 1,995 \\ 0,846 \\ 1,995 \\ 0,0516 \\ 0,218 \\ 0,755 \\ 4,407 \\ 1,874 \\ 1,877 \\ 1,877 \\ 1,874 \\ 1,874 \\ 1,874 \\ 1,874 \\ 1,874 \\ 1,874 \\ 1,874 \\ 1,874 \\ 1,874 \\ 1,874 \\ 1,874 \\ 1,874 \\ 1,874 \\ 1,874 \\ 1,874 \\ 1,874 \\ 1,874 \\ 1,874 \\ 1,874 \\ 1,874 \\ 1,874 \\ 1,874 \\ 1,874 \\ 1,874 \\ 1,874 \\ 1,874 \\ 1,874 \\ 1,874 \\ 1,874 \\ 1,874 \\ 1,874 \\ 1,874 \\ 1,874 \\ 1,874 \\ 1,874 \\ 1,874 \\ 1,874 \\ 1,874 \\ 1,874 \\ 1,874 \\ 1,874 \\ 1,874 \\ 1,874 \\ 1,874 \\ 1,874 \\ 1,874 \\ 1,874 \\ 1,874 \\ 1,874 \\ 1,874 \\ 1,874 \\ 1,874 \\ 1,874 \\ 1,874 \\ 1,874 \\ 1,874 \\ 1,874 \\ 1,874 \\ 1,874 \\ 1,874 \\ 1,874 \\ 1,874 \\ 1,874 \\ 1,874 \\ 1,874 \\ 1,874 \\ 1,874 \\ 1,874 \\ 1,874 \\ 1,874 \\ 1,874 \\ 1,874 \\ 1,874 \\ 1,874 \\ 1,874 \\ 1,874 \\ 1,874 \\ 1,874 \\ 1,874 \\ 1,874 \\ 1,874 \\ 1,874 \\ 1,874 \\ 1,874 \\ 1,874 \\ 1,874 \\ 1,874 \\ 1,874 \\ 1,874 \\ 1,874 \\ 1,874 \\ 1,874 \\ 1,874 \\ 1,874 \\ 1,874 \\ 1,874 \\ 1,874 \\ 1,874 \\ 1,874 \\ 1,874 \\ 1,874 \\ 1,874 \\ 1,874 \\ 1,874 \\ 1,874 \\ 1,874 \\ 1,874 \\ 1,874 \\ 1,874 \\ 1,874 \\ 1,874 \\ 1,874 \\ 1,874 \\ 1,874 \\ 1,874 \\ 1,874 \\ 1,874 \\ 1,874 \\ 1,874 \\ 1,874 \\ 1,874 \\ 1,874 \\ 1,874 \\ 1,874 \\ 1,874 \\ 1,874 \\ 1,874 \\ 1,874 \\ 1,874 \\ 1,874 \\ 1,874 \\ 1,874 \\ 1,874 \\ 1,874 \\ 1,874 \\ 1,874 \\ 1,874 \\ 1,874 \\ 1,874 \\ 1,874 \\ 1,874 \\ 1,874 \\ 1,874 \\ 1,874 \\ 1,874 \\ 1,874 \\ 1,874 \\ 1,874 \\ 1,874 \\ 1,874 \\ 1,874 \\ 1,874 \\ 1,874 \\ 1,874 \\ 1,874 \\ 1,874 \\ 1,874 \\ 1,874 \\ 1,874 \\ 1,874 \\ 1,874 \\ 1,874 \\ 1,874 \\ 1,874 \\ 1,874 \\ 1,874 \\ 1,874 \\ 1,874 \\ 1,874 \\ 1,874 \\ 1,874 \\ 1,874 \\ 1,874 \\ 1,874 \\ 1,874 \\ 1,874 \\ 1,874 \\ 1,874 \\ 1,874 \\ 1,874 \\ 1,874 \\ 1,874 \\ 1,874 \\ 1,874 \\ 1,874 \\ 1,874 \\ 1,874 \\ 1,874 \\ 1,874 \\ 1,874 \\ 1,874 \\ 1,874 \\ 1,874 \\ 1,874 \\ 1,874 \\ 1,874 \\ 1,874 \\ 1,874 \\ 1,874 \\ 1,874 \\ 1,874 \\ 1,874 \\ 1,874 \\ 1,874 \\ 1,874 \\ 1,874 \\ 1,874 \\ 1,874 \\ 1,874 \\ 1,874 \\ 1,874 \\ 1,874 \\ 1,874 \\ 1,874 \\ 1,874 \\ 1,874 \\ 1,874 \\ 1,874 \\ 1,874 \\ 1,874 \\ 1,874 \\ 1,874 \\ 1,874 \\ 1,874 \\ 1,874 \\ 1,874 \\ 1,874 \\ 1,874 \\ 1,874 \\ 1,874 \\ 1,874 \\ 1,874 \\ 1,874 \\ 1,874 \\ 1,874 \\ 1,874 \\ 1,874 \\ 1,874 \\ 1,874 \\ 1,874 \\ 1,874 \\ 1,874 $	723 2,962 570 1,124 662 1,647 1,959 5,722 2,279 587 712  572 879 3,310 279	44 1,319 2,857 4,449 6,940 9,528 10,606 11,190 9,312 8,597 8,845 10,491 13,920 10,939 20,951 20,939 20,951 22,585 22,585 22,585 22,585 22,585 22,585 22,585 22,585 22,585 22,585 22,585 22,585 22,585 22,585 22,585 22,585 22,585 22,585 22,585 22,585 22,585 22,585 22,585 22,585 22,585 22,585 22,585 22,585 23,006 33,499 32,006 32,006 33,499 32,006 33,499 32,006 33,499 32,006 33,558 30,320 29,337 32,304 33,556 30,849 44,407 44,407	2,102 7,212 12,178 17,153 21,059 23,526 24,968 24,294 24,415 31,365 39,606 51,463 61,059 66,682 73,322 80,159 101,693 113,123 111,230 110,805 114,275 117,020 120,624 135,737 142,289 142,289 142,289 142,141 150,987 157,368 162,761 167,023 168,572 165,518 165,518 165,518	933.37 21,094.72 48,689.08 84,273.68 116,174.55 126,982.88 126,273.31 120,788.06 110,116.08 104,067.86 103,831.29 110,912.56 136,075.47 184,904.81 291,065.07 407,305.17 477,487.46 539,560.51 607,075.38 692,404.57 765,639.15 841,921.79 786,875.37 734,430.89 734,590.70 777,482.98 835,800.34 876,049.07 944,524.73 1,024,511.74 982,725.62 1,012,899.96 1,049,699.27 1,126,952.44 1,188.924.83 1,254,048.96 1,309,567.05 1,320,511.70 1,328,205.78 1,027,833.83 1,369,404.60 1,342,569.64	204,588,89 856,814,26 1,588,848,83 2,497,259,65 3,096,590,01 3,207,051,57 3,204,965,46 2,926,090,48 2,740,952,59 2,639,937,47 2,754,484,03 3,105,190,80 3,945,669,11 6,208,226,77 9,473,661,53 11,976,237,31 13,245,552,64 15,090,540,31 17,159,372,09 19,497,750,15 20,689,032,62 23,011,422,57 21,990,653,49 21,738,648,09 22,298,401,65 23,217,38,648,09 22,298,401,65 24,153,193,66 25,257,868,14 26,805,542,47 28,932,929,68 32,380,829,09 34,480,937,77 34,771,605,17 37,507,455,80 39,950,812,62 42,320,209,91 44,255,326,93 45,419,706,28 45,367,760,68 45,736,488,51 47,452,957,75 47,564,284,284 284 5,190,484,21	97 · 3 · 118 · 8 · 130 · 4 · 145 · 5 · 147 · 0 · 136 · 3 · 128 · 3 · 120 · 4 · 112 · 2 · 100 · 6 · 107 · 8 · 125 · 8 · 125 · 8 · 125 · 8 · 126 · 1 · 198 · 6 · 205 · 8 · 212 · 1 · 198 · 6 · 203 · 4 · 203 · 4 · 203 · 4 · 201 · 2 · 211 · 3 · 211 · 3 · 215 · 8 · 222 · 2 · 228 · 8 · 224 · 4 · 248 · 4 · 248 · 4 · 253 · 8 · 260 · 0 · 264 · 9 · 266 · 7 · 0 · 264 · 9 · 266 · 7 · 0 · 286 · 8 · 287 · 0 · 288 · 8 · 287 · 0 · 288 · 288 · 0 · 288 · 0 · 288 · 0 · 288 · 0 · 288 · 0 · 288 · 0 · 288 · 0 · 288 · 0 · 288 · 0 · 288 · 0 · 288 · 0 · 288 · 0 · 288 · 0 · 288 · 0 · 288 · 0 · 288 · 0 · 288 · 0 · 288 · 0 · 288 · 0 · 288 · 0 · 288 · 0 · 288 · 0 · 288 · 0 · 288 · 0 · 288 · 0 · 288 · 0 · 288 · 0 · 288 · 0 · 288 · 0 · 288 · 0 · 288 · 0 · 288 · 0 · 288 · 0 · 288 · 0 · 288 · 0 · 288 · 0 · 288 · 0 · 288 · 0 · 288 · 0 · 288 · 0 · 288 · 0 · 288 · 0 · 288 · 0 · 288 · 0 · 288 · 0 · 288 · 0 · 288 · 0 · 288 · 0 · 288 · 0 · 288 · 0 · 288 · 0 · 288 · 0 · 288 · 0 · 288 · 0 · 288 · 0 · 288 · 0 · 288 · 0 · 288 · 0 · 288 · 0 · 288 · 0 · 288 · 0 · 288 · 0 · 288 · 0 · 288 · 0 · 288 · 0 · 288 · 0 · 288 · 0 · 288 · 0 · 288 · 0 · 288 · 0 · 288 · 0 · 288 · 0 · 288 · 0 · 288 · 0 · 288 · 0 · 288 · 0 · 288 · 0 · 288 · 0 · 288 · 0 · 288 · 0 · 288 · 0 · 288 · 0 · 288 · 0 · 288 · 0 · 288 · 0 · 288 · 0 · 288 · 0 · 288 · 0 · 288 · 0 · 288 · 0 · 288 · 0 · 288 · 0 · 288 · 0 · 288 · 0 · 288 · 0 · 288 · 0 · 288 · 0 · 288 · 0 · 288 · 0 · 288 · 0 · 288 · 0 · 288 · 0 · 288 · 0 · 288 · 0 · 288 · 0 · 288 · 0 · 288 · 0 · 288 · 0 · 288 · 0 · 288 · 0 · 288 · 0 · 288 · 0 · 288 · 0 · 288 · 0 · 288 · 0 · 288 · 0 · 288 · 0 · 288 · 0 · 288 · 0 · 288 · 0 · 288 · 0 · 288 · 0 · 288 · 0 · 288 · 0 · 288 · 0 · 288 · 0 · 288 · 0 · 288 · 0 · 288 · 0 · 288 · 0 · 288 · 0 · 288 · 0 · 288 · 0 · 288 · 0 · 288 · 0 · 288 · 0 · 288 · 0 · 288 · 0 · 288 · 0 · 288 · 0 · 288 · 0 · 288 · 0 · 288 · 0 · 288 · 0 · 288 · 0 · 288 · 0 · 288 · 0 · 288 · 0 · 288 · 0 · 288 · 0 · 0 · 0 · 0 · 0 · 0 · 0 · 0 · 0 ·

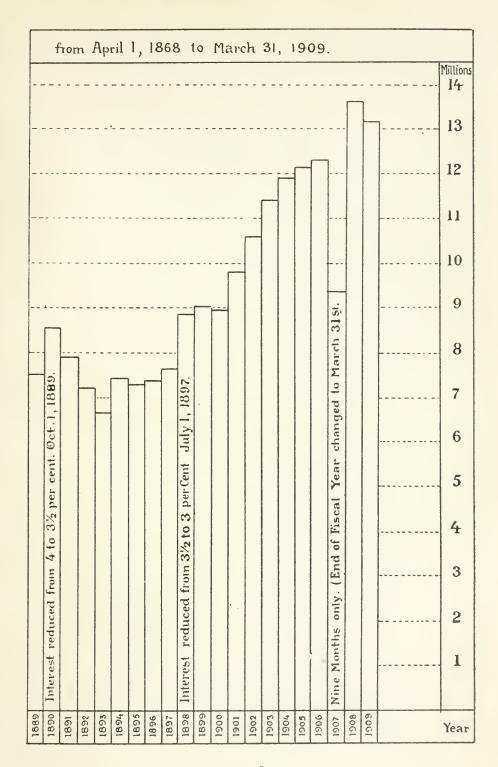
R. M. COULTER,

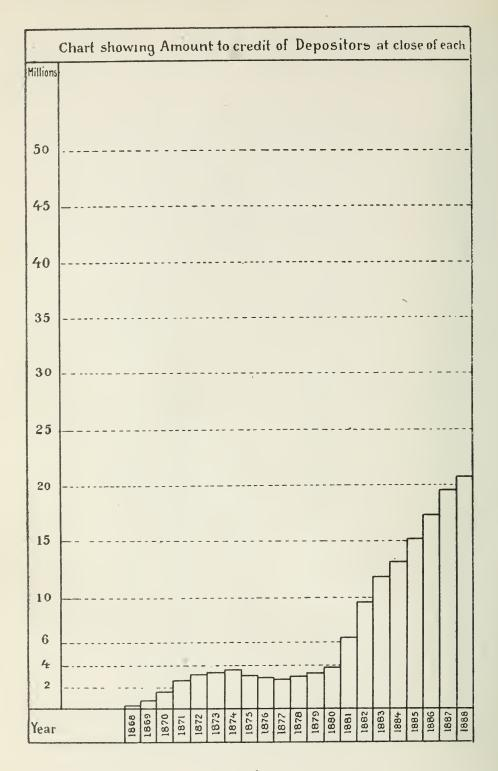
Deputy Postmaster General.

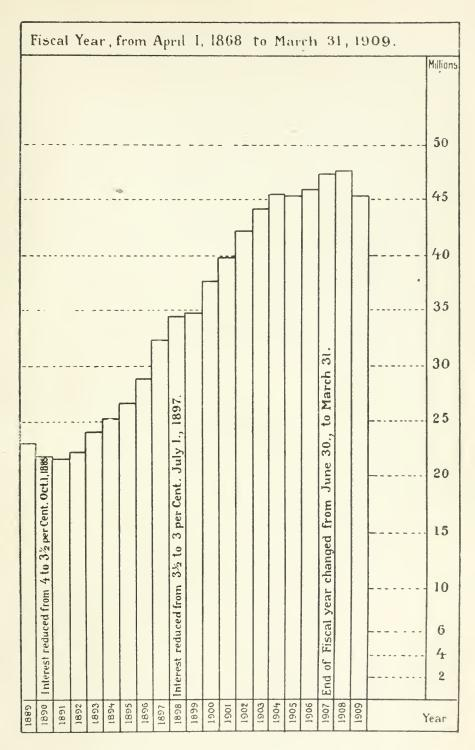















# APPENDIX F

# TRANSACTIONS

IN CONNECTION WITH

# POSTAL NOTES

# APPENDIX F

#### POSTAL NOTES.

Statement showing the revenue derived from commission on Postal Notes for the year ended March 31, 1909.

Denominations.	Number of Paid Notes.	Total.	Rate of Commission.	Amount of Commission received.
		1		\$ cts.
20 cents	94,872 182,015 125,358 114,761	517,006	1 cent	5,170 06
50 " 60 " 70 " 75 " 80 "	239,763 99,293 57,386 118,044			
\$0 " 90 " \$ 1.00 1.50 2.00 2.50	81,001 $72.261$ $403,267$ $141,282$ $238,603$ $81,740$			
		1,532,640	2 cents	30,652 80
3.00. 4.00. 5.00.	137,090 94,121 212,592			
		443,803	3 ,,	13,314 09
10.00	137,054	137,054	5 ,,	6,852 70
		2,630,503		55,989 65

R. M. COULTER,

Deputy Postmaster General.

W. J. GLOVER,

Accountant.

# SESSIONAL PAPER No. 24

APPENDIN F—Continued.

STATEMENT showing the number and value of Postal Notes received from the American Bank Note Company and issued to Postmasters during the year ended March 31, 1909.

Total Value.	octs.	441,895 25	375,455 40	392,121 00	387,760 50	362,451 35	380,310 60	435,387 45	508,874 45	622,343 50		530,111 55	425,715 65	517,269 00	79,695 70
Total Number of Notes.		244,265 4	198,810 3	198,745. 3	190,025 3	172,895 3	173,765 3	213,240 4	248,195 5	313,550 6		293,810 5	240,985 4	292,325 5	Total. 165,025 [155,140] 133,550 122,075 254,745 [105,930 64,785 126,015 87,975 77,045 421,075 149,035 249,300 86,500 [142,875 100,235 219,580 [140,515 2,780,610 5,379,695 70
\$5.00. \$10.00, Number of Notes.		10,570	9,220	10,490	10,735	10,555	11,335	12,500	14,760	16,205		12,470	9,695	11,980	140,5152
85.00.		7,620 18,400 10,570	6,859, 16,070	16,500 10,490	15,740	15,085	16,195	18,525	21,425	25,275 16,205		9,375 19,910 12,470	16,735	19,720	219,580
£ 50.				6,855	7,695	6,640	7,865	7,710	9,680	12,555		9,375	7,530	9,860	100,235
\$3.00.		7,110 11.530	9,615	10,755	10,310	9,475	10,000	11 230	12,595	17,020		26,220 9,005 15,055	11,435	8,730 13,855	142,875
\$9.50.			5,725	6,225	6,690	5,610	5,905	6,835	2,165	28,810 11,265		9,005	6,325		86,590
\$1,50, \$2,60,		20,618	10,445 18,370	10,610 17,885	16,980	16,075	16,135	19,185	21,630				22,100	25,295	249,300
		13,370	10,445		10,595	8,810	9,190	9,200	12,930	45,555 16,645		16,895	14,090	16,255	149,035
\$1.60.	Ocean accommon	7,060 6,745 37,930 13,370 20,615	29,105	29,795	27,745	25,325	23,935	31,665	36,750			7,410 14,575 9,890 9,120 48,170 16,895	38,405	10,845 6,655 15,130 9,330 7,075 46,695 16,255	421,075
80 90 cents.		6,745	5,610	4,625	5,250	5,400	4,190	5,730	7,295	9,690, 9,165		9,120	6,840	7,075	77,045
			7,205	0 6,035	0,870	0 5,390	5 5,060	5, 5,845	5 8,010			5 9,390	0 7,190	9,330	587,975
75 cents.		11,120	8,750	8,260	7,900	7,280	6,845	9,925	10,375	7,010 13,605		14,57	12,250	15,13	126,01
70 cents.	1	6,145	0 4,805	5,430	3,230	4,030	3,695	0 4,960	0 5,550				5,865	5 6,655	064,785
60 cents.		9,050	8,730	7,395	7,570	7,010	6,350	8,920	8,270	12,000		11,330	8,400	10,84	105,93
50 cents.		10,740 25,260	18,135	17,665	16,640	14,665	14,205	19,560	22,660	28,075		26,495	22,660	28,725	254,745
40 cents.			9,385	8,800	8,255	6,955	7,710	9,010	10,905	12,755		13,605	20,675	13,280	122,075
30 cents.		12,240	10,235	028'6	8,285	7,770	8,365	10,075	11,300	15,490		13,255	12,505	14,160	133,550
20 25 conts, cents,		10,065 18,695 12,240	6,975 13,580 10,235	028'6 098'11 061'2	7.23a 12,365	6,085 10,735	5,915 10,870	7,770 14,595 10,075	8,665 18,230 11,300	26,525		20,270	18,215	22,780	195,169
20 cents.			6,975			5,085				11,845		11,260	10,070	11,955	105,025
Months.	1998.	April	Мау	June	July	August	September	October	November	December 11,845 20,525 15,490	1909.	January . 11,260 20,270 13,255	February, 10,070 18,215 12,505	March, 11,955 22,780 14,160	Total.

9-10 EDWARD VII., A. 1910 APPENDIX

STATEMENT of the number and value of paid Postal Notes received in the Postal Note thereto to enable broken

Months.	20 cents.	25 cents.	30 cents.	40 cents.	50 cents.	60 cents.	70 cents.	75 cents.	80 cents.	90 cents.	\$1.00
1908.		·									
April	8,554	16,347	11,638	10,524	21,573	9,306	5,776	10,313	7,448	6,412	33,610
May	8,176	15,170	10,639	9,561	18,974	8,072	4,702	9,016	6,595	5,587	30,380
June	7,020	13,050	9,417	8,877	17,994	7,740	4,146	8,295	6,071	5,183	29,275
July	6,587	12,535	9,080	8,501	16,885	7,386	3,905	8,030	6,071	5,306	28,318
August	5,977	11,751	8,140	7,513	15,892	6,684	3,605	7,584	5,384	4,781	26,594
September	6,055	11,710	7,899	7,311	14,520	6,457	3,499	6,862	5,098	4,449	25,414
October	7,454	14,669	9,771	8,776	19,265	7,807	4,147	8,604	6,295	5,488	31,514
November	7,009	13,694	9,474	8,524	18,685	7,478	4,195	8,977	6,072	5,527	31,822
December	9,407	18,238	12,402	11,480	24,259	10,234	5,862	12,529	8,563	7,689	43,545
1909.											
January	9,140	17,564	11,577	10,899	23,204	9,276	5,801	12,996	7,900	7,556	41,170
February	8,890	17,443	10,987	10,455	21,767	8,711	5,266	11,729	7,076	6,743	38,108
March	10,603	19,844	14,334	12,340	26,345	10,142	6,482	13,109	8,428	7,540	43,517
Total	94,872	182,015	125,358	114,761	239,763	99,293	57,386	118,044	81,001	72,261	403,267

# SESSIONAL PAPER No. 24

F-Continued..

Division during the year ended March 31, 1909, and the value of Postage Stamps affixed amounts to be remitted.

\$1.50	\$2.00	\$2.50	\$3.00	\$4.00	\$5.00	\$10.00	Total Number of Notes.	Total value, including Postage Stamps affixed to Notes.	Value of Postage Stamps affixed to Notes for extension of value.
								S ets.	\$ cts.
12,245	20,112	6,771	11,172	7,472	17,387	10,963	227,623	423,277 44	803 64
11,311	18,464	6,588	10,838	7,396	16,430	10,400	208,329	396,901 25	732 05
10,678	17,393	6,380	10,383	7,295	16,643	10,387	196,227	387,442 94	672 59
10,244	17,912	6,299	10,699	7,500	16,567	10,723	192,548	389,941 09	685 74
9,177	16,821	5,722	9,799	6,733	15,920	10,813	178,890	371,329 38	605 53
8,453	15,525	5,514	9,480	6,713	15,511	10,433	171,303	357,154 28	603-68
10,918	19,439	6,781	11,430	8,556	19,462	13,248	213,624	447,971 30	698 25
10,396	19,172	6,588	11,130	8,007	17,832	12,332	206,914	425,222 24	686-69
15,312	25,434	8,984	14,728	10,061	22,278	14,006	275,011	536,873 24	860 19
15,160	22,604	7,615	12,760	8,525	18,302	11,481	253,530	465,839 51	836 61
13,107	22,110	6,883	11,574	7,638	17,207	10,368	236,062	428,882 01	757 61
14,251	23,617	7,615	13,097	8,225	19,053	11,900	270,442	482,018 32	924 27
141,282	2.8,603	81,740	137,090	94,121	212,592	137,054	2,630,503	5,112,853 00	8,866 85

# APPENDIX F-Continued.

Statement showing the number and value of Postal Notes returned to the Postal Note Division by Postmasters, and cancelled: and including the number and value of Postal Notes destroyed by fire, &c., while in possession of Postmasters, during the year ended March 31, 1909.

									9-	-10	EDΙ	VAF	RD V	/11., /	A. 1910
Total Value.	& cts.	2,411 06	3,793 70	2,617 38	3,475 46	3,348 61	2,794 12	2,745 95	2,677 49	5,554 26		3,781 34	3,607 75	3,461 34	40,298 46
Total number of Notes.		1,586	3,296	1,696	2,062	1,862	1,579	1,637	2,105	3,080		2,169	2,225	2,155	25,449
\$10.00		55	22	22	92	88	11	58	<del>4</del>	145		16	87	98	920
\$5.00		67	94	66	118	104	95	93	83	187		128	122	106	1,308
\$4.00		43	36	37	69	7-1	Lif	89	97	118		73	19	58	727
\$3.00		52	81	57	105	86	19	68	51	137		103	85	 %	995
\$2.50		49	20	92	85	97	99	8	64	142		86	28	17	931
\$2.00		115	526	107	155	122	102	138	142	216		161	147	142	1,773
\$1.50		8	171	94	114	101	106	96	108	177		112	112	125	1,406
\$1.00		196	315	203	252	154	156	183	239	304		236	294	265	2,797
90 cents.		13	220	73	69	£	69	62	129	136		73	105	75	1,168
80 cents.		89	224	99	ος ι -	85	98	55	86	132		8	80	82	1,141
75 cents.		29	139	16	103	114	35	87	35	194		129	118	•106	1,317
70 cents.		73	234	81	98	96	87	65	110	153		75	84	98	1,236
60 cents.		69	148	63	104	63	71	200	93	134		104	65	92	1,064
50 cents.		150	252	154	185	151	127	149	191	229		184	188	229	2,189
40 cents.		94	244	96	95	95	8	11	171	155		116	128	96	1,445
30 cents.		97	368	121	105	111	98	88	191	139		119	137	108	
20 25 30 cents, cents.		120	270	125	164	111	103	143	153	211		153	181	172	1,912
20 cents.		100	267	102	66	115	99	91	159	171		122	140	148	1,580 1,912 1,540
Мохтня.	1908.	April	May	June	July	August	September	October	November	December	1909.	January	February	March	Total

### SESSIONAL PAPER No. 24

# APPENDIX F-Concluded.

Statement showing the number and value of Paid Postal Notes received in the Postal Note Division, year by year, from August 1, 1898, to June 30, 1906; for the nine months ended March 31, 1907, and for the subsequent years ended March 31.


Year ended June 30.	20 cents	25 cents	30 cen			50 ents.	60 cents.	70 cents.	75 cent	s, cents.	90 cents.	\$1.00.
1809. 1900. 1901. 1902. 1903. 1904. 1905. 1906. (Niue month ended Mar	. 28,51 . 35,60 . 36,38 39,69 45,73 . 59,38 . 74,36 s	5 47,29 7 51,07 9 61,19 4 71,58 7 82,7- 0 112,29 0 141,67	38,8 70   42,6 48,7 55,6 10   63,7 80,6 72   101,1	817   37, 542   42, 718   46, 966   53, 67, 67, 199   94,	592 424 995 744 046 659 1 647	44,149 61,784 71,313 79,793 96,008 12,776 49,982 88,784	16,402 33,461 36,923 40,984 46,098 52,447 64,742 82,451	28,388 23,127 27,502 28,576 31,066 33,240 38,248 43,968	30,0 30,3 39,4 48,1 60,4 78,7 91,5	46 27,963 79 31,388 86 34,305 88 32,492 21 47,192 82 59,143 98 70,379	6,490 20,863 26,014 29,107 35,201 39,780 47,982 57,953	74,589 102,626 120,556 144,028 173,114 206,924 270,258 332,506
31) 1907 Year ended Mar. 31,190	8 88,29	8 168,81	12 118,6	412 73, 613 112, 358 114,	722 2	48,916 24,906 39,763	65,847 98,958 99,293	33,824 52,737 57,386	70,9 106,9 118,0	67 76,779	46,613 68,479 72,261	271,583 391,943 403,267
Year ended June 39.	\$1.50.	\$2.00.	32.50.	\$3.00.	\$4.00.	\$5.00.	\$10.00.	Total number of Notes.	Т	otal Value, including Postage Stamps, affixed to Notes.	Value of Postage Stamps affixed for extension of value.	Extra Commission paid in Postage Stamps.
1899	89,985 109,790	48,316 67,785 78,682 94,105 114,053 132,805 168,255 203,945	31,048 34,036 38,022 46,211 53,219 64,713	43,989 50,880 58,128 68,804 83,001 106,226	60,507 $78,416$	91,31 99,68 118,79 147,30 140,87 172,64	8	877 1,012 1,196 4 1,431 0 1,843	250 1 ,599 1 ,091 1 ,563 3 ,717 2 ,985 3	\$ c. 771,490 28 1,289,976 47 1,459,015 75 1,702,469 85 2,046,094 54 2,898,751 28 3,879,568 86 4,707,563 88	5 2,272 3 4,897 9 5,045 7 5,775 7 6,390 3 6,985 3 7,767 0	7 38 4 70 61 8 70 70 34 87 6 33 67 4 91 41 1
Year ended Mar. 31, 1908	147.563		86.204	144,981	102,607	225,96	9 147.14	5 2,600	342 5	3,786,876 73 5,310,588 26	9,250 2	1 45 7

R. M. COULTER,

Deputy Postmaster General.

W. J. GLOVER,

Accountant.



# APPENDIX G

LOSSES SUSTAINED IN COLLECTING THE POSTAL REVENUE AND IN CONDUCTING THE MONEY ORDER. POSTAL NOTE AND SAVINGS BANK SYSTEMS.



STATEMENT showing the losses sustained in collecting the Postal Revenue and conducting the Money Order, Postal Note and Savings Bank Systems, brought to account during the year ended March 31st, 1909.

	\$ et
ostage Stamps destroyed by fire.	
Altong Man September 7 1908	27
Cass Bridge, Ont., January 24, 1908	3
Cass Bridge, Ont., January 24, 1908 Couturval, Que., March 6, 1908 De Cewsville, Ont., January 3, 1908.	9
De Cewsville, Ont., January 3, 1908.	15
	8
East Newbridge, N.B., July 14, 1908.  La Barre, Que., March 18, 1908.  Lotus, Ont., February 13, 1908.	1
La Barre, Que. March 18, 1908.	5
Lotus, Ont., February 13, 1908.	7
	11
Newburgh, Ont., October 3, 1908	5
Newburgh, Ont., October 3, 1908 Raven, Alta., September 7, 1997 St. Prosper de Dorchester, Que., Sept 21, 1908 Spanish Out. June 10, 1908	12
St. Prosper de Dorchester, Que., Sept 21, 1908.	1)1)
	121
Talbot, Alta, October 4, 1908 ostage Stamps and Post Office funds destroyed by fire:	2
ostage Stamps and Post Office funds destroyed by fire:	
Airdrie Alta. May 21, 1907	62
Cairo, Ont., August 21, 1908.	25
Cairo, Ont., August 21, 1908. Caplin River, Que., April 26, 1908.	74
Carnolme, Ont., April 25, 1908	12
Carlsbad Springs, Ont., October 14, 1908,	18
Carmel, Que, March 19, 1908. Comaplix, B.C., Nov. 20, 1906	32
Comaplix, B.C., Nov. 20, 1906	184
Dillonport, Ont., October 30, 1907.	11
Dillonport, Ont., October 30, 1907.  Drummond Station, Ont., February 9, 1908	1
Erwood, Sask., July 11, 1908	23
Galetta, Ont., February 23, 1908. Hazelton, B.C., February, 3, 1907.	109
Hazelton, B.C., February, 3, 1907	289
Kelliher, Sask., November 6, 1908	7
Ladds Mills, Que., October 22, 1907	16
Niagara Falls South, Ont., August 29, 1908 North Brookfield, N.S., December 6, 1907	38
North Brookfield, N.S., December 6, 1907.	43
O'Leary Station, P.E.I., March 6, 1908	60
Reserve Mines, N.S., March 22, 1907.	.107
Richards Landing, Ont., December 27, 1907	124
Richards Landing, Ont., December 27, 1907 Rounthwaite, Man., February 27, 1908 St. Philippe de Laprairie, Que., June 17, 1907 Tiny, Sask., December 19, 1908	10
St. Philippe de Laprairie, Que., June 17, 1907	183
Tiny, Sask., December 19, 1908	29
Tracy Mills, N.D., December 29, 1908	11
ost Office funds destroyed by fire:	10
Baynes Lake, B.C., August 1, 1908.	10
Baynes Lake, B.C., August 1, 1908. Glenemma, B.C., January 27, 1909	7
Perivale, Ont., November 3, 1904	26 2
Reiswig, B.C., July 25, 1907.	-
ostage Stamps stolen:	1
Angus, Ont., July 6, 1908	1
Painswick, Ont., July 8, 1908. St. Sauveur de Quebec, Que., April 18, 1908.	9
St. Sanveur de Quebec, Que., April 18, 1905.	J
ostage Stamps and Post Office funds stolen:	17
Armow, Ont., September 2, 1908	250
Milverton, Ont., October 4, 1908 Strathcona, Ont., July 7, 1908	17
Villanova, Ont., May 27, 1908	- 8
Vinatiova, Oht., May 21, 1900	
ost Office funds stolen: Bayfield, N.S., October 10, 1907	99
Cantley, Que., October 27, 1908	6
Cambragh P.C. Sentumber 0, 1908	7
Cranbrook, B.C., September 9, 1908	108
Denmark, N.S., May 14, 1907 Fenwick, Out., September 20, 1908	25
Henvick, Onto., September 29, 1995	1
Hanley, Sask., June 16, 1908 Kawende, Man., August 30, 1908	32
Tranchic, Prant, Pringust ou, 1900	1,2

9-10 EDWARD VII., A. 1910

# APPENDIX G-Concluded.

STATEMENT showing the losses sustained in collecting the Postal Revenue and conducting the Money Order, Postal Note and Saving Bank Systems—Concluded.

	\$ cts.
Brought forward  Post Office funds stolen—Con.	2,359 14
Ladner, B.C., October 5, 1908	75 17
Laurierville, Que., June 22. 1908	47 73
Moulton, Ont., June 1, 1908	14 87
Petitcodiac, N.B., July 2, 1908.	12 00
Pine Lake, Alta., September 7, 1908.	25 00
Roseisle, Man., October 8, 1908.	27 90
Turbine, Ont., March 14, 1908 Shortage in Postage Stamps issued to Postmaster at	10 42
Shortage in Postage Stamps issued to Postmaster at	2.00
Berlin, Ont., August 17, 1908.	2 00
Shortage in Postage Stamps issued to Postmaster at	1 00
Oxford, N.S., September 25, 1908.  Shortage in Postage Stamps issued to Postmaster at  State in Postage Stamps issued to Postmaster at	1 00
St. Cunegonde, Que., November 14, 1907	4 00
Shortage in Postage Stamps returned by Postmaster at	4 00
Aldermere B.C. January, 1908	64
Postage Stamps lost in transit between Ottawa, Ont., and Quebec, Que., July 14, 1908	80
Aldermere, B.C., January, 1908	
fire of June 22, 1908	6 47
Post Office funds abstracted from a remittance of Postmaster at Plum Coulee, Man., to	
Merchants Bank of Canada, Winnipeg, Man., June 20, 1908	10 00
Post Office funds abstracted from a remittance of Postmaster at Ethelbert, Man., to Mer-	
chants Bank of Canada, Winnipeg, Man., June 9, 1908	5 00
Post Office funds contained in a remittance of Postmaster at Coal Creek, B.C., destroyed by	112 00
fire at Fernie, B.C., August 1, 1908	115 00
Fost Office runds contained in a reinitiance of Fostmaster at Fludson, Que., stolen in transit	45 00
to Bank of Montreal. Ottawa, July 23, 1908	45 00
to Vancouver R.C. July 6, 1907	27 00
to Vancouver, B.C., July 6, 1907  Post Office funds contained in a remittance of Postmaster at Esquimaux Point, Que., lost in	2, 00
transit to Bank of Montreal, Ottawa, Ont., October 16, 1908	20 00
Post Office funds contained in a remittance of Postmaster at Grimsthorpe, Ont., lost in	
transit between Cutler and Gore Bay, Ont., January 19. 1908	15 90
Post Office funds contained in a remittance of Postmaster at Excelsior, Ont., lost in transit	
between Cutler and Gore Bay, Ont., January 19, 1908	5 00
Ottawa, Ont., January 9, 1909	50
Balance due by ex-Postmaster at Raven, Alta., retired from office February 15, 1908	$\frac{44}{1.95}$
Balance due by ex-Postmaster at Mass Town, N.S., retired from office October 18, 1907	1 99
Total	2,832 03
1000	2,002 00

W. J. GLOVER,

Accountant.

R. M. COULTER,

Deputy Postmaster General.

# APPENDIX H

# REPORT OF LOST LETTERS

# APPENDIX H

A STATEMENT of all cases occurring within the Year ended March 31, 1909, of the abstraction or loss of Letters containing Money sent through the Post, showing the particulars of each case, and stating the result of the proceedings instituted therein by the Department.

-	ns sa in	Recap		13 13	1a 2b	ลลส	95 96	1a 1a	la	13 13	1a 2b	3b	
	Result of Proceedings instituted in each case by the	Department	٠	Steveston, B.C Responsibility located. Value made good.  Edmonton	Merchants Bank Winnipeg Lost in the Battle River while the courier was attempting to cross the stream. Impossible to recover value.		= =	Responsibility located. Value made good.	=	=	These letters were destroyed in the wreck, near Owen Sound, of the rostal car in which they were	being conveyed. Impossible to recover value. These letters were destroyed in the fire which consumed the Three Rivers, nost office on the 22nd	June, 1908. Impossible to recover value
	of Letter.	Place.		Steveston, B.C Edmonton	Winnipeg	Rosalie, M North Battleford Winnipeg	North Battleford	Sudbury	Paspebiac	of Maple Creek	Quebec	Three Rivers	:
	Address of Letter	Name.		F. Ueyama M. Fisher F. A. Osborn	Merchants Bank T. Eaton Co		fice Lonning Lands Of- John Perrie.	Sudbury Mining News.	Bank of Nova Scotia Paspebiac.	an k	Canada. McColl & Shehyn Quebec J. Cochrane Owen Sound	Miss A. Gagnon, care Three Rivers	La BanqueProvincial
	Alleged	Contents.	& cts.	11 00 5 00 1 00	10 00 35 60	1 00 3 50 10 00		17 25	18 00	5 00 10 00	25 00 4 00	20 00	40 00
	When	mailed.	1908.	April 1	21		<del>7</del> <del>7</del> <del>7</del> <del>7</del> <del>1</del>	: : :	May 1	9	: :	" 29 June 18	25
		Where mailed.		Kamiyima Ganges, B.C M. Fisher Battleford G. Stringer Lloydminster	Lamont		= =			Hervey Junction, C	Beaumont, Q Duntroon, O	Dundalk, O	St. Genevieve de Batiscan.
1		Name of Writer.		E. Kamiyima J. M. Fisher H. G. Stringer	Nalker, Keid & Lanont. Holmes. G. W. Babb Holmstead	G. W. Babb H. Moss				F. Dinadio	Miss L. Pouliot Beaumon John Carr Duntroon	Miss M. Robinson. Dundalk, O E. Bisonnette La Tuque, Q	20 Postmaster St. Genevieve de Batiscan.
	;	No.		H 21 23 .		© 1-20	n 9	1 2		14 1 15 F	16 17	18 7	80

O L O	SOIOINAL I	, , , ,	2												
116	12 12 12 13	la	1a 1b	350	13	la	1a Ug		La La	13	1 s s s		es	ಣ	13
des Responsibility focated. Value made good	F. H. Richardson Deseronto	=	These letters duly reached the Fernic office route and were destroyed in the burning of that office on the 1st August, 1908, impossible to recover	value.  The strength by which these letters were being con-	letters consumed. Impossible to recover value. Responsibility located. Value made good	. Responsibility located. Value made good.	The Kawende post office was entered by burglars on the 29th Aug., 1908, and this letter stolen. No club to the perpetrators of the robbery. Impossible to recover value.		Responsibility located. Value made good.	4	Responsibility located. Value made good.		Impossible to definitely locate responsibility.	=	& Terrebonne, Que Responsibility located. Value made good.
(Ste. Agathe des	Deseronto Charlton, O. Ottawa.	:	St. Alban's, Q	. Melford, Sask	Winnipeg	Longue Pointe, Q	. Hope, B.C	R. C. Jamieson & Co. Montreal	Ste. Cecile de	Whitton	Winnipeg	Crown Quebec	Montreal	Keting. St. Theophile, Q. Faton Co. Teronto. Toward. Bresaylor, Sask.	& Terrebonne, Que
Alex, Stewart	F. H. Richardson Deseronto F. J. Castle Co. Ltd. M. M. Devanney C. H. Adams Rev. Mother St. Louis Quebec	J. A. Gagnon	4 50 Dr. L. P. Houle	Bank of Montreal Beatty & Wood	A. A. Strang	P. Desjardins	Jas. WardleT. Eaton Co	R. C. Jamieson & Co	A. Bouffard	F. J. Castle Co	T. Eaton Co Mrs. V. Poulter Kelley & Classey	Minister of Crow	2 L2 -	:≥ <u>≓</u>	Matthew Moody Sons.
10 00	28 60 38 00 100 00 2 00 45 00	15 00	4 50 10 00	115 00 10 00	8 8	10 00	20 00 5 60	93 10	100 00	3 25 3 00	10 00 20 00 3 00	25 00	33 57 10 00 10 37	40 00 119 00 999 20	14 00
\$°1	22 x 1919	4.	25.	- 7	17	S	20 20 20	29	Si	1-1	5 8 21	Ç1	21 21 3	प्रकाशीय	9
=	inly	=	Aug.	= =	= =	=	: :	Ξ	=	Sept.	"Oct.	=		= = = =	=
Mrs. Alex. Stewart Huntingdon	R. Peden. Garlsbad Spgs, O. Bank of Outawa. Chestevelille, O. July Miss M. Gilbert. St. George, bast. "	Alf. Richard Grande Mere	Jos. White Bayne's Lake, Aug. B.C.	D. B. Smith Norway House	C. C. Sinelair C. L. Duquette St. Henri de	Z. Therrien. St. Andre Avelin,	J. W. Wirdl Hedley, B.C Florence Irvine Kawende, M	N. Nadeau St. Victor de	Pring, Q. Jos. Veulleux St. Victor de	Fring, Q. Bonfield, O. Sept. Albert Smith. Maniwaki	S. Muir S. Muir B. Rock- K	A. E. Joncas Natashquam	Mrs. R. Joneas	I. Vignault " Mr. Landry " Mrs. R. Jonens " Northern Crown Langham, Sask.	Bank. G. Verreault St. Joseph d'Al- ma, Q.
Mrs.	R. Pe G. O. Bank Miss	Alf. 1	Jos. Postn	D. B.	00 00	Z. T.	J. W.	Z	Jos.	F. O.	Mrs. Gro.	A. E. J	Mrs.	North North	G. J
21	38238	777		8 2	别兒		36	37		8.4	主立表	Ţ	54	255	51

# APPENDIX H-Continued.

A STATEMENT of all cases occurring within the Year ended March 31, 1909, of the abstraction or loss of Letters containing Money sent through the Post, showing the particulars of each case, and stating the result of the proceedings instituted therein by the Department.

ni ss in stantion.	elO iqsəəA		0	3		c	o		G	12	13	1 E	la,	Га		la		la	ď	1.8°	13	la
Result of Proceedings	Department.		Responsibility located. Value in part made good.	The sentenced to three years in the penitentiary.		Immoscific to doff with love to	triffossible to definitely tocate responsibility.		Responsibility located. Value made good	= = =	2		=	=		Responsibility located. Value made good, Thief sentenced to four years in penitentiary.		Responsibility located. Value made good	=	In mossible to definitely locate reserveibility	Responsibility located. Value made good. Thief	sentenced to three years in penitentiary. Responsibility located. Value made good
Address of Letter.	Place,		Toronto	Quebec)	Montreal		Quebec	Quebec	Ottawa	Hurry, Alta	St. Thomas, O Westmount Montre'l	Stirling, O.	Sillery, Q.	Jessop Falls, O.	Lac Grosleau.	St. Hermas, Q		Quebec	St. Bruno, Q.	Fraserville, Q		Amberst, N.S
ADDRESS C	Name.		3 00 W. W. Dunlop		Paquet Co W. H. Scroggie	Z. Paquet	Z. Faquet	Louis Mercier.	Bank of Toronto		Mrs. Jas. T. Gilbert.		Sister St. Croix	D. Gauthier		: :		rochelle		:		bank of Nova Scotta, Amberst, N.S J. R. Laughlin (Winnipeg
Alleged	Contents.	ં	3 00	5 00	4 H	3 06	+ 61	5 00	00 05 00 05	10 00	5 S 2 S	00 9	# £1	146 75	326 75	3 8 3 8	202		30 40		00 0	
When	manled.	1908.	Oct. 7	× =	oc oc = =	13	: :	=	191	97	38	21	200	38		68	96		" 10	= = 12	= :	14
Where mailed.	-			Piastre Bay, Q	= =	Esquimaux Pt	= =		Dunchurch, O.,.	Wetaskiwin, Alt	St. Luc. O	Sudbury	Wartle Sttn	Montreal	:::::::::::::::::::::::::::::::::::::::	Ste. Cunegonde.	:	Moulin Charette Nov.	Roberval	Viger, Q Roxton Pond, Q.	Pointe de Bute.	Toronto
Name of Writer.			Post Office Inspec-Orillia, O.	Mrs. J. Beetz.	Mrs. J. Beetz	H. Landry	Dr. Tremblay	Mrs. N. Martin		E. H. Harris			Levi Tordiff		A. A. Ayer & Co	Victor Grenier	Jive, Dorion & Strond		ale	Joseph St. Pierre. Alfred Houde	C. B. Townsend   Pointe de	Mrs. J.R. Laughlin Toronto
N.o.			52 II	53				66		333		65			69 20 20 20 20 20 20 20 20 20 20 20 20 20		2_ ?!	57.73		-	22	79 62

# SESSIONAL PAPER No. 24

13 13 13	12 8 8 12 14 14 15 15 15 15 15 15 15 15 15 15 15 15 15	13	18	.ही	1a 2b	<del>1</del>	<u>e</u> 00	e -
	Responsibility located. Value made good. Thief softeneed to three years in penitentiary. Impossible to definitely locate responsibility	=	; ; ;	This letter duly reached the Flägstaff post office and was consumed in the fire which destroyed that office, on the 15th January, 1909. Impossible to	recover value. Responsibility located. Value made good The train by which this letter was being conveyed was precipitated into the Fraser River and the letter lost. Impossible to recover value.	Responsibility located. Value made good. Third sentenced to three years in penitentiary	Responsibility located. Value made good	To various addresses Montreal Responsibility located. Value made good
Vancouver Montreal	Montreal.  Roulean, Sask Edmundston, N. B. (Juches, Minitonas, M	L'Anse au Beaufils, Q	Chicoutimi, Q St. Bruno, Q Alma St. Bruno, O	Chicoutini, Q	Toronto	Peterboro'	Yarmouth, N. S	Montreal
Mrs. M. J. Morrison Vanceuver. Joseph Dooner	James Tudhope Montread  Bank of Ottawa Rouleau, Sask Mra Tardif	Geo, Cloutier	Singer MFg. Co J. A. Coté G. Gaguon Rev. II. Lavoic Rev. A. Gnav.		R. Simpson & Co Hop Yick Lung	Mrs. S. Dockrill Mrs. A. Head Mrs. Robt. Martin.	Corning & Chipman. Yarmouth, N. Edward Allen	To various addresses
25 00 10 00 10 00	2 00 200 00 3 00 10 00 5 00	5 90	21 38 108 38 15 65 15 65 15 65	10 10 10 10 10 10 10 10 10 10 10 10 10 1	12 90 10 00	3 00	10 00 20 50 1010 00	195 75
n 21 Dec. 2	1 1 1 1 1 1 1 1 1 1 1 1 1 1 1 1 1 1 1 1	1909 Jan. 2	00000		114	Feb. 1	2 2 2	On various
Upper Sumas, B.C. Ste. Clothilde de Chatecuguay Roblin, M	Montreal Corinne Wapske, N. B Thetford Mines. Ridgeville, O	Station'B' Mont. Jan.	Que	Neuchatel, Alta.	Canford, B. C North Bend, B.C	Sault Ste Marie Feb. O. Peterboro, Jut. Postmarked Promite. Potenkoro, Jut.	jend of product	At various post offices,
80 R. J. Morrison Upper B.C. B.C. B.C. C. B.C. C. C. Cha. S.C. T. Langley Roblin Roblin B.C. B.C. B.C. C. Cha. B.C. C. B.C. C. C. C. C. C. C. C. C. C. C. C. C.		Jeanne Cloutier Station B	I. F. Tremblay Rev. Jos. Lapointe Banque Nationale	Alf. Pagé	Mrs. W. M. Fisher Canford, B. C., Ab Chow North Bend, B.C.	N. Mansell Sault Ste Marie O. Post Office Inspec Peterboro, but tor, Kingston. Post marked Des Office Inspect		====
S 2 3 3		E.	88588		26	8 8 8	103 103	五百 多麗

9-10 EDWARD VII., A. 1910

A STATEMENT of all cases occurring within the Year ended March 31, 1909, of the abstraction or loss of Letters containing Money sent through the Post, showing the particulars of each case, and stating the result of the proceedings instituted therein by the APPENDIX H-Continued. Department.

ss in strion.	Cla Recapit	138
Result of Proceedings	insulured in each case by the Department,	Responsibility located. Value made good to extent 1a of \$44.96. Thief sentenced to three years in pententiary.
Address of Letter,	Place.	Winnipeg
ADDRESS	Name.	s ets. 182–23   T. Baton Co (Winnipeg
Alleged	Contents.	\$ ets.
When	mailed.	•
Whome meiled	Torre more	At various post-
Nowo of Waiton Whose mailed	Traine of Willel.	128-From various wri-At various 236 ters
2		128-J

# RECAPITULATION.

R. M. COULTER,

Deputy Postmaster General.

# APPENDIX I

# TRANSACTIONS

OF THE

# DEAD LETTER BRANCH

9-10 EDWARD VII., A. 1910

### APPEN

STATEMENT of Letters, etc., received at the Dead Letter Branches in Canada, for the how such Letters, &c.,

Table No. 1.—Showing the Number of Letters, &c., of

Dead   Letters   Received from Great Britain (of these were registered 623)	Number received.	_		. —	_
Less—Registered, accounted for below	Received from Great Britain (of these were registered 623)   United States (	151,515 1,063 546 605 686 629 345 499			
follows:— Registered letters on hand March 31, 1908.  " received during the year ended March 31, 1909, including those of foreign origin 18,119  Letters found to contain value and recorded, on hand March 31, 1908 508  Letters found to contain value and recorded, received during the year ended March 31, 1909 9,422 9,730  Ordinary dead letters received during the year ended March 31, 1909 803,031  Ordinary dead letters with printed address of senders 16,444  " " official franks 14,957  Returned dead letters, i.e., letters sent out from Dead Letter Branches and again returned unclaimed, during the year ended March 31, 1909 45,736  Dead samples received during the year ended March 31, 1909 52,854  Dead postal cards, parcels, books, &c., on hand March 31, 1908 704,769  Dead postal cards, parcels, books, &c., received for the year ended March 31, 1909 703,248	Less—Registered, accounted for below  Books, postal cards, &c., also returned			294,461	
Letters found to contain value and recorded, received during the year ended March 31, 1909	follows:— Registered letters on hand March 31, 1908.  received during the year ended March 31, 1909, including those of foreign origin  Letters found to contain value and recorded, on hand	18,119	19,225		
Returned dead letters, i.e., letters sent out from Dead Letter Branches and again returned unclaimed, during the year ended March 31, 1909	Ordinary dead letters with printed address of senders  Ordinary dead letters received during the year ended March 31, 1909  Ordinary dead letters with printed address of senders		803,031 16,444		
year ended March 31, 1909	Letter Branches and again returned unclaimed, during the year ended March 31, 1909.  Dead samples received during the year ended March 31, 1909.  Dead postal cards, parcels, books, &c., on hand March 31, 1908.  Dead postal cards, parcels, books, &c., received for the			45,736	
	year ended March 31, 1909		704,769	708,248	1,904,68

DIX I.

year ended 31st March, 1909, and of their contents, valuable or otherwise, showing have been disposed of.

all kinds received, with the disposition made of them.

•				
How disposed of.	_		-	_
Dead Letters:—  Returned to Great Britain, including all foreign letters not enumerated below (of these were registered.7,249)  Returned to United States (	168,564 108,821 4,591 523 1,444 2,363 653 780 391 2,470 290,600	282,289 129,148	411,437	
refusal to redeem, want of address, &c., found to be of no value and destroyed	1,614 971 9,204 14 512	19,225 9,730		
Ordinary dead letters returned to writers  with printed addresses, returned to senders  returned to government departments  without signatures or postmarks,		359,347 16,444 4,957	28,955	
Returned dead letters disposed of		363,668 	744,416 45,736	
Dead postal cards, parcels, books, &c., forwarded or returned to senders.  Dead postal cards, parcels, books, &c., disposed of remaining in Dead Letter Branches.		77,318 588,334 5,636	2,854	1,904,686
Carried forward				1,904,686

9-10 EDWARD VII., A. 1910

### APPENDIX

# STATEMENT of Letters received at the Dead Letter Branches,

Table No. 1.—Showing the Number of Letters of all kinds

TABLE 10. 1. Showing	<u> </u>		1	
Number received.		_	-	_
Brought forward		.,		1,904,686
Special Letters, classified as follows:—  Registered letters on hand March 31, 1908  Registered letters received for postage, better direction, &c., for the year ended March 31, 1909	218 11,284			
Letters found to contain value and recorded, on hand	397	11,502		
March 31, 1908  Letters found to contain value and recorded, received for postage, better direction, &c., for year ended March 31, 1909	12,082			
		12,479	23,981	
Ordinary letters received for postage, on hand March 31, 1908	762			
March 31, 1909 Ordinary letters received for better direction	56,759	57,521 99,340		
Drop letters on hand March 31, 1908		4		
March 31, 1909  Letters for foreign countries on hand March 31, 1908		4,645	4,649	
Letters for foreign countries received as unpaid or short paid for year ended March 31, 1909		29,704	30,182	
Post cards received for postage or better direction, on hand March 31, 1908	3,199	180,998		
Samples received for postage or better direction on hand March 31, 1908	6			
year ended March 31, 1909	2,384	819		
Parcels, books, &c., received for postage, better direction for the year ended March 31, 1909	71,154	73,538		
			255,355	471,028
Grand total				2,375,714

I-Continued.

Canada, for the year ended March 31, 1909—Continued.

		- 1		
How disposed of.	-	-	-	
Brought forward				1,904
CIAL LETTERS:— Registered letters returned to writers or forwarded to address. Registered letters unsigned and of no value, destroyed in consequence of the inability of the Department to	11,020			
return or deliver. Registered letters in Dead Letter Branches awaiting claim	218 264			
Letters found to contain value returned to writers or forwarded to address  Letters destroyed being of no further value	11,741 182	11,502		
Letters found to contain value in Dead Letter Branches awaiting claim	556	12,479	23,981	
Ordinary letters received for postage returned or forwarded to address. Ordinary letters destroyed in consequence of the inability of the Department to return or deliver Ordinary letters remaining in Dead Letter Branches	51,417 5,123 981		20,001	
Ordinary letters received for better address returned or forwarded Ordinary letters received for better address destroyed in consequence of the inability of the Department to	84,181	57,521		
Drop letters received for postage, returned or forwarded. Drop letters received for postage, destroyed in consequence	3,717	99,340		
of the inability of the Department to return or deliver. Drop letters received for postage, remaining in Dead Letter Branches.	922	4,649		
Letters for foreign countries returned or forwarded Letters for foreign countries destroyed in consequence of the inability of the Department to return or deliver Letters for foreign countries remaining in Dead Letter	3,072	•,		
Post cards returned or forwarded	728 86,687 88,584	30,182		
Samples returned or forwarded  destroyed, being of no value  remaining in Dead Letter Branches	5,727 535 280 4	180,998		
Books, parcels, &c., returned or forwarded	41,134 28,681 3,723	819		
	-	73,538	447.047	471.

9-10 EDWARD VII., A. 1910

### APPENDIX

SUM

STATEMENT of Letters received at the Dead Letter Branches,

# Table No. 1.—Showing the Number of Letters of all kinds

G. J. BINKS,

Superintendent.

SESSIONAL PAPER No. 24

I-Continued.

MARY.

Canada, for the year ended March 31, 1909—Continued.

received, with the disposition made of them--Continued.

2,375,714

R. M. COULTER,

Deputy Postmaster General.

# APPENDIX I-Continued.

Table No. 2.—Showing the number of Letters received containing Money or other inclosures of value; the amount and nature of their contents; the number of such Letters delivered during the year ended March 31, 1909, and the number remaining undelivered.

No. of Letters received during the year ended March 31, 1909.	Nature of Contents.	Value of contents of Letters received during the year ended March 31, 1909.	No of Letters de- hivered of those re- ceived during the year ended March 31, 1909.	No. of Letters undelivered on March 31, 1909, and now I ying unclaimed in Dead Letter Branches,
		\$ cts.		
5,348	Money including \$124.40 inclosed in letters under other	00 550 00	F 000	900
4 30	heads. Benefit certificates Bills of exchange	$\begin{array}{c} 23,550 \ 00 \\ 3,000 \ 00 \\ 4,571 \ 01 \end{array}$	5,028 4 30	320
$\substack{2,654\\2}$	Bonds . Cheques. Coupons	57 80 245,307 37 16 00	$\substack{2,625\\2}$	29
1 400	Deposit receipts	145 00 58,490 10	1 395	5
1 165	I. O. U Money orders (Bank)	50 00 3,426 48	1 161	4
1,985 3,314 28	(Express) (Post Office) Orders	25,734 11 39,889 50 859 97	$   \begin{array}{r}     1,947 \\     3,261 \\     26   \end{array} $	38 53 2
2,002	Pawn tickets Postal Notes	15 00 5.134 31	$\frac{20}{1}$ 1,963	39
564	Policy	1,000 00 193,209 73	1 554	10
1,181 14 6	Receipts Stock certificates Time cheques	134,023 31 3,461 00 81 11	1,168 14 5	13
1	Voucher choque	77 50 64 94	1 1	
7,249 375	Warrant Registered letters sent to Dead Letter Office at London, England Registered letters sent to Dead Letter Office at Washington. Registered letters sent to Dead Letter Office of other		7,249	
687	ton		375	
2	countries Abstracts		687 2	
$\frac{1}{2}$	Accordions		1	2
$\begin{array}{c} 6 \\ 2 \\ 15 \end{array}$	Accounts Advertising matter		$\begin{array}{c} 6 \\ 2 \\ 15 \end{array}$	
37	Attidavits		$\frac{13}{37}$	
1 1			1	
15 20	photos post cards		15 19	1
1 1 1	Amber cigar holder	1	1 1	
5	Apple. Applications Appliances, electrical.		1 5 1	
37 1	masonic		37 1	
2 4 1	Armlets		$\begin{bmatrix} 2\\3 \end{bmatrix}$	1
1 5	Atlas		$\begin{array}{c} 1 \\ 1 \\ 5 \end{array}$	
1	ıı blanket.		1	

# APPNDIX I—Continued.

Table No. 2.—Showing the number of Letters received containing Money or other inclosures of value, &c.—Continued.

31, 1909.	Nature of Contents.	Value of contents of Letters received during the year ended March 31, 1909.	No. of Letters de- livered of those re- ceived during the year ended March 31, 1909.	No. of Letters undelivered on March 31, 1909, and now lying unclaimed in Dead Letter
		\$ cts.		
6	Baby bonnets		6	
14			14	
1	coat		$\frac{1}{9}$	
4	i jackets		4	
1	" shoes		1	
1	trousseau		1	
2 3	Badges. military		2 3	
10	" military	• • • • • • • • • • • • • • • • • • • •	9	
36	" hand		86	
1	ıı jewel		1	
1	leather.		1	
1	" opera		1	
1 4	11 0		$\frac{1}{4}$	
2			2	
1 3	Baking soda		1	
3	Balls rubber		3	
2			2	
2			$\frac{1}{2}$	
3	Indian		3	
4	Beads.		4	
1	n necklace		1	
5	a prayer		4	
1	Doork myte		1	
1	Beech nuts		1	
11	Belts		41	
9	n buckles		8	
1	" electric		1	
3	Bibles		3	
4	Bills of lading.		1	
3	Birds eggs		3	
1	" wings		1	
1	Bladders dry			
3	Blankets		3	
$\frac{1}{2}$	Diodit monoty periodical contract contract contract contract contract contract contract contract contract contract contract contract contract contract contract contract contract contract contract contract contract contract contract contract contract contract contract contract contract contract contract contract contract contract contract contract contract contract contract contract contract contract contract contract contract contract contract contract contract contract contract contract contract contract contract contract contract contract contract contract contract contract contract contract contract contract contract contract contract contract contract contract contract contract contract contract contract contract contract contract contract contract contract contract contract contract contract contract contract contract contract contract contract contract contract contract contract contract contract contract contract contract contract contract contract contract contract contract contract contract contract contract contract contract contract contract contract contract contract contract contract contract contract contract contract contract contract contract contract contract contract contract contract contract contract contract contract contract contract contract contract contract contract contract contract contract contract contract contract contract contract contract contract contract contract contract contract contract contract contract contract contract contract contract contract contract contract contract contract contract contract contract contract contract contract contract contract contract contract contract contract contract contract contract contract contract contract contract contract contract contract contract contract contract contract contract contract contract contract contract contract contract contract contract contract contract contract contract contract contract contract contract contract contract contract contract contract contract contract contract contract contract contract contract contr		9	
6			192	
1	n lace		1	
2	" lengths		2	
1	Discontinuo I III II II II II II II II II II II II		2	
2	Rande		ĩ	
10	Books		236	
32	" bank		82	
1	n coupon		1	
1	n fashion		1 13	
1	hymn ironworkers		1	
1	loan		1	
i	medical		1	
î	n memo			

# APPENDIX I-Continued.

Table No. 2.—Showing the number of Letters received containing Money or other inclosures of value, &c.—Continued.

No. of Letters received during the year ended March 31, 1905.	Nature of Contents.	Value of contents of Letters received during the year ended March 31, 19),	No. of Letters delivered of those received during the year ended March 31, 1909.	No of Letters undelivered on March 31, 1999, and now lying undraimed in Dead Letter Branches.
		\$ cts		
1	Book mileage		1	
1	" inusic		1	
3	note		3	
8 3	picture poem.		8 3	
3	poem. prayer	•• •••••	i	9
6	pocket.		$\hat{6}$	4
1	railway ticket		ĭ	
179	n receipt		179	
4	" registration		4	
4	" savings		3	1
1	(a scrap)		1	
1 1	share		$\frac{1}{1}$	
16	specimen subscription		16	
16	n views		16	
1	, rack		1	
1	Booklets		1	
34	Boots		34	
3	trees		1	
1	Bottle cognac		1	
1 1	" cologne		$\frac{1}{1}$	
5	ginger wineliquid		4	1
2	n liquid n perfume		2	1
1	whiskey		ĩ	
3	Boxes		3	
1	n cash		1	
2	" jewel		2	
1 1	leather		1	
1	metaltin		$\frac{1}{1}$	
3	wooden	* * * * * * * * * * *	1	2
14	Bracelets		14	
1	ıı cameo			1
1	" shell			1
3 3	Braces		3	
211	Braid		3	
1	Broacnes		204	1
ī	enamel		i	
2	n gilt		2	
1	" liand painted		$\bar{1}$	
1	Brushes		1	
5	n and combs		5	
6 5	Buckles		5 5	1
2	7)		2	
ĩ	Butter, packages of		1	
3	Buttons		3	
1	" amethyst		ĩ	
1	n hook		1	
355 53	Cakes		330	25
1	Calendars		48	5
2	Camphor ice		$\frac{1}{2}$	
	,		4	**********

### SESSIONAL PAPER No. 24

# APPENDIX I—Continued.

Table No. 2.—Showing the number of Letters received containing Money or other inclosures of value, &c.—Continued.

No. of Letters received during the year ended March 31, 1999	Nature of Contents.	Value of contents of Letters received during the year ended March 31, 1909.	No. of Letters de- livered of those re- ceived during the year ended March 31, 1909.	No. of Letters understead on March 31, 1909, and now lying unclaimed in Dead Letter Branches.
		S cts.		
1 1111 2 2 1 11 27 10 19 2 2 2 1 1 3 3 2 2 1 1 1 1 1 2 7 1 1 1 1 1 1 1 1 1 1 1	m withdrawal. Carpet designs Carvers, sets of Carved wood tea pot stand. Carvings, wooden Cases, card.  mancy pin material feet feet feet feet feet feet feet fee		1 966 22 1 31 11 127 100 199 544 1 1 1 1 2 1 1 1 1 1 1 1 1 1 1 1 1 1 1	15
28 3 4 1 1 2 1 3 3 1 1 1 1 1 1 1 1 1 1 1 1 1 1	baptism beneft birth blessing breed. burial. C. O. F. character. church citizenship citizenship commercial travellers consular. death deposit. discharge education entrance engineers fireman		27 3 4 1 1 2 1 3 1 1 1 1 1 1 1 1 1 1 1 1 1 1 1	

# APPENDIX I—Continued.

Table No. 2.—Showing the number of Letters received containing Money or other inclosures of value, &c.—Continued.

No. of Letters received during the year ended March 31, 1909.	Nature of Contents.	Value of contents of Letters received during the year ended March 31,	No of Letters delivered of those received during the year ended March 31, 1909.	No. of Letters undelivered on March 31, 1909, and now lying unclaimed in Dead Letter Offices.
1	Certificates I. O. F	Ψ Cus.	1	
1 2 1 3 20 1 3 2 2 2 17 1 3 1 1 5 2 1 1 1 1 5 2 1 1 1 1 1 1 1 1 1 1	pharmaceutical society pedigre physician pre-emption		1 2 1 3 2 20 1 3 2 2 17 1 1 1 5 2 1 1 1 1 1 1 1 1 1 1 1 1 1 1 1	
$\frac{2}{1}$	" seaman's discharge		$\begin{array}{c c} 2\\1\end{array}$	
$\begin{bmatrix} 2 \\ 1 \end{bmatrix}$	service.		$\begin{bmatrix} 2 \\ 1 \end{bmatrix}$	
5 1	school teachers sick benefit.		5 2	
47	n stock		45	2
1 1	shares. stationary engineers.		1 1	
1 1	transfer.		1 1	• • • • • • • • • • • • • • • • • • • •
1	travellers		1	
8	title		8 1	
25	various		25	
$\begin{array}{c c} 1 \\ 1 \end{array}$	warranty weights and measures.		1	
1	Chain, coral hair hair		1 1	
1	Chair cover		1	
$\frac{2}{1}$	Charms Chart.		$\begin{bmatrix} 2\\1 \end{bmatrix}$	
1	Chemise		1	
1	Chest protector		$\begin{bmatrix} 1 \\ 3 \end{bmatrix}$	
2	China cup and saucer		$\begin{bmatrix} 2 \\ 2 \end{bmatrix}$	
$\frac{2}{1}$	Chinese toys hatpin		$\begin{bmatrix} 2\\1 \end{bmatrix}$	
1	n sandals		1	
	Chocolates		4 1	
21	Cigars		20	1
49	Cigarettes holders	• • • • • • • • • • • •	38	11
$\frac{2}{2}$	paper		$\begin{bmatrix} 2\\2 \end{bmatrix}$	

# APPENDIX I—Continued.

Table No. 2.—Showing the number of Letters received containing Money or other inclosures of value, &c.—Continued.

No. of Letters received during the year ended March 31, 1909.	Nature of Contents.	Value of contents of Letters received during the year ended March 31, 1909.	No. of Letters de- livered of those re- ceived during the year ended March 31, 1909.	No. of Letters undelivered on March 31, 1909, and now lying unclaimed in Dead Letter Branches.
		\$ cts.		
6	Clocks		6	
17	Cloth		14	3
1	cotton		1	
5	" tray		5	
1	Cinnamon		1	
432	Clouding		400	32
52	II CHILLED		50 2	2
10	dolls		10	
2	old		2	
28	womens		27	1
5	Coats		4	1
1	" fur		1	
2	" hanger Coffin plates		2	
2	Coins		$\overline{2}$	
1	" advertising		1	
4	foreign		4	
1° 41	Collar box. Collars		40	1
1	" crochet		I	
1	n fur		1	
1	" lace		1	
1 9	shirt		$\frac{1}{9}$	
1	Combs		1	
9	Confectionery		9	
1	Concertina		1	
5	Contracts		4	1
1	Contribution cards		1	
1	Cord and tassels		î	
4	Corsets		4	
15	" covers		14 1	1
1	Casters, glass		1	
4	garments		4	
4	goods		3	. 1
1	Cribbage board		1 4	
4	Crochet works Cross, plated		1	
1 1	Cross, plated ebony ebony		î	
î	Crucifix			1
1	Cover		1	
1	egg		1	
$\frac{1}{9}$	Cuff buttons.		9	
1	Cups		1	
1	" and saucer		1	
1	and plate		1 1	
1 44	Curios " Indian.		42	2
1	" Indian		1	[
1	bands		1	
8	Cushions		8	

# APPENDIX I—Continued.

Table No. 2.—Showing the number of Letters received containing Money or other inclosures of value, &c.—Continued.

No. of Letters received during the year ended March 31, 1909.	Nature of Contents.	Value of contents of Letters received during the year ended March 31, 1909.	No. of Letters delivered of those received during the year ended March 31, 1909.	No. of Letters undelivered on March 31, 1909, and now lying unclaimed in Dead Letter Branches.
		\$ cts.		
110	Cushion covers		$107 \\ 123$	3 8
131 1	" tops		120	0
1	Darner		î	
$\hat{2}$	Debentures		2	
7	Declarations		7	
38	Deeds		38	
$\frac{1}{2}$	" blank quit claim		2	
ī	Diary		1	
î	Die		1	
5	Diplomas		5	
2	Discharges, mortgage		2 2	
$\frac{2}{1}$	of chattel mortgage		1	
9	Doilies		9	
9	Dolls.		9	
1	furniture		1	
1	Drape		1	
1	Drapery.		1 1	
1	Drawing		$\frac{1}{2}$	
$\frac{2}{6}$	Drawn work.		6	
1	evening		1	
12	child's		12	
1	doll's		1	
24	ıı goods		20	. 4
1	lustre night		1 5	
5 3	muslin		3	
1	skirt		1	
ī	Dresser covers		1	
1	mats		1	
2	Dressing sacques		$\frac{2}{1}$	
1 1	Dried apples " blood		1	
i	flowers		î	
î	ıı grass		1	
4	Drugs		4	
2	Dry goods		$\frac{2}{1}$	
1 5	Duplicate of title		5	
2	" rings		2	
$\frac{1}{2}$	Easter novelties		$\overline{2}$	
1	Easter novelties Eggs		1	
1	n cups		1	
13	Electros		12 1	1
1 5	Electro phone   Electro-types		4	1
5	Embroidery		5	
2	silk goods		2	
1	Emery ball		1	
1	Engraving		1	
1	Entomological specimen		1	
8	Envelopes. Eyeglasses		8	
()	2,00000		- 0	

# APPENDIX I-Continued.

Table No. 2.—Showing the number of Letters received containing Money or other inclosures of value, &c.—Continued.

_				
2 2 -		4m 4 m	1120	1 1 10 5 100 5
b. of Letters received during the year ended March 31, 1908.		alue of contents of Letters received during the year ended March 31, 1908.	No. of Letters delivered of those received during the year ended March 31, 1908.	No. of Letters underlivered on March 31, 1908, and now lying unclaimed in Dead Letter Branches,
, La		\$ £ A B	2 2 2	直蓋甲.直貫
No. of Letters ceived during year ended Ms 33, 1908.		5 5 7	Z 2 2 2	でるできる
£'5-		ri Lie	\$4.E4	
o. of Lette ceived durin year ended 31, 1908.	Nature of Contents.	2 3	च्यान्य .	\$ 0 1 B 2 8
ceived c	Nature of Contents.	due of c Letters during en ded 31, 1908	i, of L livered c crived d year end 31, 1908.	ivered of Lett in 1908, wing n Dead Sranches
4250		0.3.2.5.6	4 2 2 2 2	T 25 47 5
A. B		alue of Letters during en ded 31, 1908	2.5 E	ivered St. 196 Sing in D
5 5 × 5		226 ER	3 ± 5 5.55	16年最近年
Z		-	7.	7.
		\$ cts.		
2	Eyeglasses lenses		2	
1	Exposed films Fancy articles.		1	
204	Fancy articles		200	4
1	holder		1	
7	work		7	
7	Fans		7	
4	Fascinators.		.1	
6	Feathers		6	
1	ostrich		1	
2			5	
ī	Figs, dried		1	
i			1	
	Firearm, part of		9	
10	Films		3	1
3	Fish			
1	Fishing net		I	
1	Flags		1	
1	Flannellette		I	
4	Flies, artificial.		3	1
1	Flowers.		1	
1	, " artificial		1	
1	n seed		1	
1	Flint		1	
1	Floss		1	
48	Fountain pens		48	
1	Forms, blank		1	
1	Frames, wooden		1	
1	Fret work designs		1	
1	Frilling		1	
4	Fruit		3	1
85	Furs, raw		84	1
	n boas		1)	
2 2 2 5	n caps		•)	
9	muffs		_	9
Ę.	" ruffs		5	_
1	" stole		1	
2	Game		2	
	Garment, knitted		5	
2	Garters			
10		1	10	
	Gauntlets		1	*******
1	Genealogical tree		1	
1	Gilt and copper plates		1	
1	Ginger		1	
1	Glass		I	
1	n bottle		1	
2	n eyes.		1	
1	magnifying		1	
2	Globes, Christmas		182	
190				8
1			1	1
1	buckskin		1	
S	" kid		1	1
1	doeskin		1	
7	riding	10.1	7	
42	Gold bracelets		40	2
85			81	1
29	" chains		27	*)

# APPENDIX I-Continued.

Table No. 2.—Showing the number of Letters received containing Money or other inclosures of value, &c.—Continued.

No. of Letters received during the year ended March 31, 1909.	Nature of Contents.	Value of contents of Letters received during the year ended March 31, 1909.	No. of Letters delivered of those received during the year ended March 31, 1909.	No. of Letters undelivered on March 31, 1909, and now lying unclaimed in Dead Letter Branches.
		\$ cts.		
1 1	Gold chains and bracelets		1 1	
3	charms		3	
5 1	" crosses with pearl		5 1	
1	recover for tooth		1	
$\frac{12}{3}$	cuff links		9 3	3
1	" fish		1	
$\frac{6}{1}$	n fobs hat pin.		5 1	1
1	hat pin heart		î	
1	" jewellery			1
$\frac{45}{1}$	" lockets " pencil		44	1
3	" pens		3	
1 35	n n holder		$\frac{1}{31}$	4
1	pins		1	
1	" set in pearls		1	
13 235	rimmed glasses rings		$\frac{12}{224}$	1 11
2 5	" rubies and pearls		2	
	" " signet		3	2
1 8	"   wedding lined spoons		8	
3	n scarf pins		3	
2	thimblestooth		$\frac{2}{1}$	
55	" watches		51	1
1	11 11 case		1	
3 1	" " chains		$\frac{2}{1}$	1
1	" " wrist		1	
1	d quartz		1 1	
1	Golf jacket Gown, dressing		1	
1	Grease		1	
1 3	Grebe		$\frac{1}{3}$	
1	n part of		1	
1	Hair		1 3	
3 1	n brushes false		1	
1	" goods		1	
$\frac{2}{2}$	puffs		$\frac{2}{2}$	
$\bar{2}$	" tonic		1	1
275	Handkerchiefs		275	
9	n cases		8	1
2	satchets		2	
10 1	Hats		7	3
1	HeatherHerbs		1	
1	Honey		1	

### APPENDIX I—Continued.

Table No. 2.-—Showing the number of Letters received containing Money or other inclosures of value, &c.—Continued.

No. of Letters re- ceived during the year ended March 31, 1909.	Nature of Contents.	alue of contents of Letters received during the year ended March 31, 1909.	No. of Letters delivered of those received during the year ended March 31, 1909.	No. of Letters undelivered on March Hivered on March 11, 1909, and now lying unclaimed in Dead Letter Branches.
ž	·	2007	Z	Ž
		8 cts.		
10	Hosiery		8	2
1 3	Hypodermic syringe		1 3	
1	India rubber washers		1 7	
7	Indian grass baskets work		í	
2 2	Inhalers		$\frac{2}{2}$	
1	Ink wells Insoles		1	
3	Instruments, musical		3	
5 115	" surgical		5 111	4
3	n life		3	
5 1	fire I. O. F		5 1	
1	unsigned		1	
1	Iron clamps		1	
3	11 baby		3	
1 1	" cardigan dressing		1	
2	Japanese goods		2	
4	Jerseys		3 1	1
170	Jewelled tooth pick		162	8
	Journal		1	
1	Jumper dress Junket tablets.		i	
1	Jug		1	
14	Keys rack		13	1
2	Kimonas		2	
18	Knives.		18	
1	n paper		1	
1 1	" plated Knife and fork.		1	
1	pearl handle		1	
6	and spoon		6	
1 5	Kodak, parts of		5	
17	Lace		17	
1 1	Battenburg blouse.		1	
1	н сар		1	
3 1	u jacket		3	
2	Lamps		i	1
1	Lantern slide		· · · · · · · i	1
11	Leases		10	1
1	Leather		1 7	
$\frac{7}{67}$	Legal papers		66	1
2 17	Leggings		2 15	9
17	Letters		10	-

### APPENDIX I—Continued.

Table No. 2.—Showing the number of Letters received containing Money or other inclosures of value, &c.—Continued.

No. of Letters received during the year ended March 31, 1909.	Nature of Contents.	Value of contents of Letters received during the year ended March 31, 1909.	No. of Letters delivered of those received during the year ended March 31, 1909.	No. of Letters unde- livered on March 31, 1909, and now lyng unclaimed in Dead Letter Branches.
		\$ cts.		
1	Letters old		1	
24 1	registered packet		24	
$\frac{1}{2}$	Licenses fishing		2	
ĩ	" marriage		1	
1	medical		1	
2	miners		2	1
1 1	Linen  " goods			1
1	marked		1	
1	Lining fer blouse		1	
1	Liquorice		1	
1 1	Lists laundry laundry		1	
1	laundry pay.		i	
1	" price		1	
8	voters		8	
2 3	Lockets.		2 3	
3 1	gilt		3	
2	Locks		2	
ĩ	Lodge jewel		1	
34	Machinery		33	1
1	shuttle		1	
$\frac{1}{2}$	Magazines		$\frac{1}{2}$	
13	Manuscripts.		13	
9	Maps		8	1
1	Maple leaves.		1	
3	products		2	1
109	" sugar		107	2
$\frac{4}{23}$	" syrup Match safes		22	1
1	" scratcher		1	
10	Mats		10	
1	" crochet		1	
1 1	Meat.		1 1	
3	Medals.		2	1
1	religious		1	
1	n war		1	
95	Medicine		85	10
$\frac{1}{2}$	Melodian. Metal articles		$\frac{1}{2}$	
ī	u carving		1	
1	" rims		1	
$\frac{2}{3}$	Minerals		2	
	Miniatures		2 8	1
8	Mirrors		8	
23	Mitts		22	1
150	Moccasins		148	$\frac{1}{2}$
21	Mortgages		21	
1	Woton marks		1	
1 5	Motor parts. Mouth organs.		5	1
2	Mouth organs.		2	
2	7 P. COOOL			

## . APPENDIX I—Continued.

Table No. 2.—Showing the number of Letters received containing Money or other inclosures of value, &c.—Continued.

No. of Letters received during the year ended March 31, 1909.	Value of contents of Letters received during the Near ended March 31, 1909.		No, of Letters de- livered of those re- ceived during the year ended March 31, 1909.	No. of Letters midelivered on March 31, 1909, and now lying unclaimed in Dead Letter Branches.
		8 ets.		
13	Mufflers.		13	
4	Municipal returns		4	
14	Muslin Music		1 14	1
1	Napkin		1	
1 6	n paper rings.		1 6	
9 8	Necklaces		9 6	
26	Neckscarfs Neckties		26	
4	Needles		4	
$\frac{1}{10}$	n work Newspapers		10	
$\frac{1}{109}$	Night gown case		1 109	
103	Notices Novel		103	
1	Nugget		1	
1	" jewellery		1	
6	Oil		4 10	2 2
12 1	Ointment Olives,		10	3
1	Opal		1	
3	Opera glasses Option		3	
16	Ore		16	
3	Orders		3	
7	Ornaments		7	
4 2	Overalls. Overcoats		1 2	
1	fur lined		1	
1	Overshoes		1	
3	Paintings, oil		3	
6	Pamphlets. Paper article		6	
3	blank		3	
2	n knives		2 2	
2 3	" patterns		3	
1	Papers, medical examination		1	
1	" mining " requisition		1	
92 1	valuable		91	1
1	Parts of case.		1	
3	Patents		3 43	
45 1	Passbooks  A.O.U.W. A.O.W.W. Canadian Order of Friends		1	
1	" A.O.W.W.	(1)	1	
1	Canadian Order of Friends		1	
1	exhibition		1	
13	" railway." sayings bank.		13 8	
1	savings bank.		1	

### APPENDIX I-Continued.

Table No. 2.—Showing the number of Letters received containing Money or other inclosures of value, &c.—Continued.

No. of Letters re. ceived during the year ended March 31, 1909.	Name of contents.	Value of contents of Letters received during the year ended March 31, 1909.	No. of Letters de- livered of those re- ceived during the year ended March 1909.	No. of Letters undelivered on March 31, 1909, and now lying unclaimed in Dead Letter Branches.
		\$ cts.		
7	Passports		7	, [
1	Passes		1	
10	railway		10	
2	Paste		$\frac{2}{1}$	
1	Patterns		$\frac{1}{3}$	
3	Pearl brooches		1	
1 1	Pearl handled knife.		1	
$\frac{1}{2}$	n pin.		$\frac{1}{2}$	
í	r crescent		ĩ	
3			3	
1			1	
5			5	
1	Peanuts		1	
7	Pedigrees		7	
5	Pencils.		5	
4	Pens		4 1	
$\frac{1}{2}$	" holders		$\frac{1}{2}$	
$\overset{2}{2}$	stylographic		$\frac{2}{2}$	
9	Perfume.		9	1
1	bottle		ĭ	
$\frac{1}{2}$	Permits.		$\tilde{2}$	
5	" timber		5	
4	Petticoats		4	
1			1	
1,017	2 110000011111111 111111111111111111111		966	51
1			1	
$\frac{4}{27}$	films		$\frac{4}{27}$	
5	frames.		5	
$\frac{3}{2}$	n plates requisites		$\overset{3}{2}$	
ĩ	Piano drape		ĩ	
$2\overline{1}$	Pictures.		15	6
1	binding		. 1	
1	frame		1	
3	postcards		3	
1	Pickles		1	
$\frac{1}{2}$	Pillow cases		$\frac{1}{2}$	
$\frac{2}{3}$	" ruffing		3	
1	1.		ĭ	
$1\overline{3}$	Pills		$1\overline{3}$	
5	Pinafores		5	
1	Pinchers		1	
26	Pincushions		25	1
1	Pin holders		1	
1	" tie		1	
3 10	n trays		3 10	
10	Pins		10	
6	belt		6	
í	n baby		ĭ	
ī	" blouse		î	
1	u diamond		1	
1	n enamel		1	
2	gilt		2	J

## APPENDIX I-Continued,

Table No. 2.—Showing the number of Letters received containing Money or other inclosures of value, &c.—Continued.

ceived during the year ended March 31, 1908.	Nature of Contents,	Value of contents of Letters received during the year ended March 31, 1908.	No. of Letters delivered of those received during the year ended March 31, 1908.	No. of Letters undelivered on March 31, 1908, and now lying unclaimed in Dead Letter Branches.
		\$ cts.		
12	Pins, hat		12	
5	maple leaf		4	1
$\frac{1}{2}$	n opal	• • • • • • • • • • • •	$\frac{1}{2}$	
$\frac{2}{2}$	safety		$\frac{1}{2}$	
ĩ	" stick		ĩ	
1	" turquoise		1	
34	Pipes		34	
1	u briar		1 1	
1	n calabash clay		î	
î	" meerschaum		Î	
1	Pipe rack		1	
1	n holder		1	
3 2	Pitchers		$\frac{3}{2}$	
13	PlacquetsPlans		13	
3	Plants		3	
1	Plasters		1	
12	Plum puddings		12	
$\frac{1}{2}$	Poison		$\frac{1}{2}$	
15	Portraits. Post cards.		13	9
13	Polish.		1	
3	Postage stamps		3	
9	и и old		9	
1	Postum cereal		1	
$\frac{2}{7}$	Potatoes		7	1
í	puffs		i	
î	" tooth		1	
8	Power of attorney		8	
12	Printed matter		11 2	1
$\frac{2}{2}$	Deints block		2	
3	Prints		3	
1	Puffed rice		1	
56	Purses		56	
1	Puzzle		$\frac{1}{2}$	
$\frac{2}{1}$	Pyjamas		ī	
15	Quilt. Razors		tŝ	
1	" strop		1	
2	" safety		9	
1	Receipts		1 8	
8	homestead		1	
13	" mterim registered letters		ŝ	5
, 1	" renewal		1	
1	" stock		1	
1	Receipt cards, Royal Arcanum		1	
1	Passymmondation		1	
1	Recommendation		î	
13	Ribbons.		12	1
27	Rings		27	

## APPENDIX I—Continued.

Table No. 2.—Showing the number of Letters received containing Money or other inclosures of value, &c.—Continued.

No. of Letters received during the year ended March 31, 1909.	Nature of Contents.	Value of contents of Letters received during the year ended March 31, 1909.	No. of Letters de- livered of those re- ceived during the year ended March 31, 1909.	No. of Letters undelivered on March 31, 1909, and now lying unclaimed in Dead Letter Branches.
		\$ ets.		
1	Rings, baby	 		1
13	diamond		13	
1	garnet and ruby		1	
3	n gilt n opal.		$\frac{1}{2}$	1
1	n plated		2	1
1	ıı sapphire		1	
8	n signet		8	
$\frac{2}{2}$	wedding.		$\frac{1}{2}$	1
. 2	Robes, baby carriage		4	
2	Rosaries		2	
1	Roses		1	
1	bushes		1	
3	Rubbers		3	
$\frac{2}{1}$	n bandsladies		1 1	
1	ladiesgarment		1	
î	n goods		î	
1	ıı stamp			1
1	_ " solution	:	1	
2	Rugs		2	
1	Ruby		1	
1	Rushes, braided		1	
3	Satchels		3	
1	Satchet		1	
2	Salt and pepper casters		2	
$\frac{1}{19}$	n shaker		19	
19	Samples		19	
1	asbestosbelting		1	
î	flour		î	
1	n fruit		1	
1	" lace		1	
7	" ore		7	
1	n paint tea.		1	
î	travellers'		î	
1	Satin cover		1	
1	Sausages		1	
$\frac{1}{2}$	Scales		1 2	
16	Scapulars		15	1
$\frac{1}{2}$	n Sideboard		2	
4	Seissors		4	
1	Screw driver		1	
2	Seals		2	
$\frac{1}{71}$	Sealing wax. Seeds		$\frac{1}{66}$	· · · · · · · · · · · · · · · · · · ·
1	Serum .		1	
i	Sewing companion		î	
1	Sewing set		1	
1	Shaving set		1	
37 1	Shawls		37	
20	Shirts		$\frac{1}{20}$	
(ات	Shirts		00	*

### APPENDIX I-Continued.

Table No. 2.—Showing the number of Letters received containing Money or other inclosures of value, &c.—Continued.

year ended March 31, 1809.	Nature of Contents.	Value of contents of Letters received during the year ended March 31, 1909.	No. of Letters delivered of those received during the year ended March 31, 1909.	No. of Letters undelivered on March 31, 1909, and now lying unclaimed in Dead Letter
		\$ cts.		
1 1	Shirts protector studs		1 1	
ŝ	studs Shoes.		8	
4	Shortbread		1	
1	Sick benefit claim.		1	
14	Silk bag.		13	
î	" belt.		î	
5	n blouses		5	
6	" collar		1 6	
1	drapesdress		1	
2	ıı goods		2	
34	" handkerchiefs		32	
1	n hat		1 1	
1 3	mitts		2	
2	pinafores		2	
1	ribbon and lace		1	
10	u scarts		10	
9	" shawls		1	
1	" stockings		i	
8	ties		8	
1	underwear		1 6	
6	waists		1	
1			i	
1	n badges		1	
1			1	
1	n serily speed the series of the series of the series of the series of the series of the series of the series of the series of the series of the series of the series of the series of the series of the series of the series of the series of the series of the series of the series of the series of the series of the series of the series of the series of the series of the series of the series of the series of the series of the series of the series of the series of the series of the series of the series of the series of the series of the series of the series of the series of the series of the series of the series of the series of the series of the series of the series of the series of the series of the series of the series of the series of the series of the series of the series of the series of the series of the series of the series of the series of the series of the series of the series of the series of the series of the series of the series of the series of the series of the series of the series of the series of the series of the series of the series of the series of the series of the series of the series of the series of the series of the series of the series of the series of the series of the series of the series of the series of the series of the series of the series of the series of the series of the series of the series of the series of the series of the series of the series of the series of the series of the series of the series of the series of the series of the series of the series of the series of the series of the series of the series of the series of the series of the series of the series of the series of the series of the series of the series of the series of the series of the series of the series of the series of the series of the series of the series of the series of the series of the series of the series of the series of the series of the series of the series of the series of the series of the series of the series of the series of the series of the series of the series of the series of the series of t		1	
5			5	
11	brooches		11	
1			I 1	
1	butter knife.		1	
1	" candlestick		1	
2	n chains		2	
1 1	" and bracelet		1	
1	cigar case.		1	
2	" cigarette cases		2	
2	" cuff links		2	
6	n cup,		1 6	
i	n forks handled brush		ĭ	
î	hat pin		1	
1	n knives		1	
1	n rest		I 1	
2			2	
3	match safes.		3	
1	medal		1	
1			1	
5	napkin rings		5	
$\frac{1}{24}$ .	nugget		1	

### APPENDIX I—Continued.

Table No. 2.—Showing the number of Letters received containing Money or other inclosures of value, &c.—Continued.

No. of Letters received during the year ended March 31, 1909	Nature of Contents.	Value of contents of Letters received during the year ended March 31, 1909.	No. of Letters delivered of those received during the year ended March 31, 1909.	No. of Letters undelivered on March 31, 1909, and now lying unclaimed in Dead Letter Branches.
		\$ cts.		
1	Silver ore		1	
4 5	pencilsphoto frames		4 5	
7	photo frames		7	
í	n box		i	
î	purse		î	
1	safety pin			1
1	n salt set		1	
1	u scissors		1	
1	" seal		1	
1	shoe horn		1	
36	11 spoons		35	1
1	" table		1	
6	n tea		6	
1	" stick pin			1
1 1	sugar tongs.		1	
	tea strainers		1	
$\frac{1}{7}$	12 * 13		6	1
í	" tray		ĭ	
1	war medal		î	
90	" watches		86	4
ĩ	watch and chain		1	
î	Skins, animal		1	
1	" ermine		1	
10	" fisher		10	
1	n fox		1	
2	lynx		2	
3	" mink		3	
1	" rabbit		1	
3	" skunk		3	
7	" snake		7	
1	weasel		19	
19 1	wolf		1.7	
5	Skipping rope		5	
ĭ	Sleeve holders		1	
43	Slippers		42	1
9	bedroom		8	1
2	Smelling salt bottle		2	
1	Smokers set		1	
7	Soap			
63	Socks		46	1.
1	Soda water		1 12	
12	Souvenirs		8	9
$\frac{10}{10}$	Spectacles. Spoons		9	$\frac{2}{1}$
1	u sugar		1	
10	souvenir		9	1
1	Sponge		1	
• Î	Spoon holder		1	
î	Stamps, collection		1	
1	" date		1	
3	" old		3	
1	Statement		1	
18	Stationery		17	1
1	Statue		1	}

### APPENDIX I-Continued.

Table No. 2.—Showing the number of Letters received containing Money or other inclosures of value, &c.—Continued.

year ended March 31, 1909.	Nature of Contents.	Value of contents of Letters received during the year ended March 31, 1909.	No. of Letters delivered of those received during the year ended March 31, 1909.	No. of Letters undelivered on March 31, 1909, and now lying unclaimed in Dead Letter Recorded
		\$ cts.		
			1	
			1	
			$\frac{19}{2}$	
	Stones.		3	
	Strawberries		ĭ	
	Strychnine		1	
2	Stylet		2	
5	Subpenas		5	
	Suits		10	2
$\frac{1}{32}$	" flannel		1	
	Summons. Surplice		$\frac{24}{1}$	8
7	Suspenders		7	
8	Sweaters		7	1
	Switch.		i	
6	Table cloths.		6	
16	n covers		15	1
1			1	
1			1	
1	Tax notice		1	
3	Tea		3	
1	" cosy		$\frac{1}{1}$	
	reddy bears.		5	
	Teeth, artificial		19	
1	broken.		1	
4	ıı elk		4	
1	plate broken		1	
2	Tennis balls		2	
1	" press		1	
3	Thermometers		3	
2	Thimbles		2	
$\frac{1}{6}$	Tickets boats		1 3	
4	boats lottery lottery.		4	•
î	mileage		1	
î			î	
1	n pawn		1	
102			54	48
4	ıı steamer		4	
1	11 DVGCC11		1	
23	Ties		22	1
$\frac{1}{2}$	clip		1	
1	Holders		ī	
1	Title		1	
63	Tobacco.		54	9
10	pouches		8	6
1	Toilet mat		1	
1	" requisites		1	
6	" sets		6	
1	Tomatoes		1	
1	Tongs, carling		1	
	Toque		1	

### APPENDIX I-Continued.

Table No. 2.—Showing the number of Letters received containing Money or other parally inclosures of value, &c.—Continued.

o. of Letters re- ceived during the year ended March 31, 1909.	Nature of Contents.	Value of contents of Letters received during the year ended March 31, 1900.	No. of Letters de- livered of those re- ceived during the year ended March 31, 1909.	No. of Letters undelivered on March 31, 1909, and now lying unclaimed in Dead Letter Branches.
No. of L ceived d year end 31, 1909		Value of c Letters during ended 1	No. of L livered c ceived c year end 31, 1909	No. of liver 31, 11 lying in Bran
		\$ ets.		
1	Torpedo		1	
8		,	8 29	
29 1	10y3		1	
í	" cover		1	
1	Transfers of estate		1	
7 4	of land		6 3	1
3	Trousers		3	
5	Tubes, wooden		5	
1	Umbrellas		1	
1 19	underclothing	• • • • • • • • • • • • • • • • • • • •	1 17	2
1	woollen		i	
1	Underwaists		1	
1	Vaccine		1	
1 3	Vases		$\frac{1}{3}$	
2	Veils.		$\frac{3}{2}$	
1	Veiling (nun's)		1	
3	Vests		3	
$\frac{1}{6}$	woollen		$\frac{1}{6}$	
1	Views		1	
3	Vouchers		3	
6	Waists		6	
14	Waistcoats Wall paper		13	1 1
1	Warrants		ī	
ĩ	Washers		1	
20	Watches		20	
$\frac{1}{2}$	n case		1	
1	ii charms		ī	
4	fobs		4	
1	11 guard		1	
16 1	gun metal		16	
8	makers requisites		8	
2	11 old		2	
1	n pocket		1	
$\frac{2}{1}$	" safes		$\frac{2}{1}$	
5	works		5	
2	n and chain		2	
1	Waterproof coat		1	
1 8	Wax. Wearing apparel		1 7	1
1	ıı old		1	
1	Wheat flakes		1	
1	Wheels. Whip.		1	
2	Whisks		2	
2	holders		2	
1 1	Whist markers		1 1	
1	Wig		, 1	1

### SESSIONAL PAPER No. 24

### APPENDIX I-Concluded.

Table No. 2.—Showing the number of Letters received containing Money or other inclosures of value, &c.—Concluded.

No. of Letters received during the year ended March 31, 1909.	Nature of Contents.	Value of contents of Letters received during the year ended March 31, 1909.	No. of Letters de- livered of those re- cived during the year ended March 31, 1909.	No. of Letters undelivered on March 31, 1909, and now lying unclaimed in Doad Letter Branches.
		\$ cts.		
1 5 1 1 1 7 1 7 1 1 7 1 1 2	Wild rice Wills Wings Wing gauge Wire Wool. Work, faney. Writs Yarn. Yeast cakes Zambuk		1 4 1 1 7 1 7 1 1 2	1
36,160 18,596	Add to these ordinary recorded letters not enumerated above which have been returned, forwarded or other-	742,164 24	35,156	1,004
	wise disposed of, as shown in Table No. 1		17,545	1,051
	Grand total of letters containing value disposed of Grand total of letters remaining unclaimed in Dead Letter		52,701	
	Branches		2,055	
54,756	Grand total		54,756	

G. J. BINKS,
Superintendent.

R. M. COULTER,

Deputy Postmaster General.



# APPENDIX J

# TRANSACTIONS

OF THE

# POSTAGE STAMP BRANCH

APPEN

# STATEMENT of Receipts and Issues of Postage

		RECEIPT	S.			
I enominations.	Stamps, &c., on hand from last year.	Received from Man- ufacturers.	Returned by Post- masters unfit for use.	Returned by Post- masters fit for use.	Total number of Stamps, &c., to be accounted for.	Amount to be accounted for.
1c. postage stamps	12,010 31,132 145,300 325,200	\$7,500 \$7,500 \$7,159,000 \$454,000 \$25,000,000 \$626,000 \$1,957,000 \$402,000 \$89,000	69,546 104,005 24,956 5,404 3,294 1,098 2,213 8,716 1,788 1,954 1,151 244 1,113 1,378 84,598	75,100 36,700 11,100	2,657,637 240,945,746 346,512,305 8,804,656 4,471,654 2,027,144 301,098 660,688 156,616 1,783 1,954 1,151 99,754 1,191,245 600,678 25,420,898 736,000 2,163,000 458,100 113,480 267,546	$\begin{array}{c} 6,930,246\ 10\\ 440,232\ 80\\ 313,015\ 78\\ 202,714\ 40\\ 45,164\ 70\\ 132,137\ 60\\ 78,308\ 00\\ 5,349\ 00\\ 7,816\ 00\\ 5,755\ 00\\ 9,975\ 40\\ 297,811\ 25\\ 7,208\ 13_{3}^{3}\\ 254,208\ 98\\ 7,360\ 00\\ 21,630\ 00\\ 4,581\ 00\\ 2,269\ 60\\ \end{array}$
1c. at \$1.20 per 100	16,600 46,800				1,045,635 2,474,403	12,547 62 54,436 863
1c	102,600 109,500 102,500	900,000			402,600 1,009,500 302,500	20,190 00
1c	172,200 113,000 40,400 437,375 71,052,942		4,374 690	167,246 11,790 900	927,843 284,620 52,880 438,275	9,278 43 5,692 40 1,586 40 26,296 50 11,343,059 5275

### E. P. STANTON,

Superintendent, Postage Stamp Branch.

DIX J
Stamp-, &c., for the year ended March 31, 1909.

		ISS	UES.			
Denominations.	Issued to Postmas- ters during the year.	Stamps, &c., destroyed as unfit for use.	Stamps, &c., on hand, March 31, 1909.	Total number of Stamps, &c., thus accounted for.	Amount accounted for.	Value of the issue to Postmasters during the year.
					\$ ets.	\$ cti
c. postage stamps.  1c. " 2c. " 5c. " 7c. " 0c. " 0c. " 0c. " 0c. " 3.00 jubilee stamps. 4.00 " 5.00 " 0c. special delivery stamps. 2c. stamp books at 25c. each. 1c. post bands. 1c. post cards 1c. " " 8 " 1c. " " 8 " 1c. " " single. 2c. Postal Union cards.	2,655,000 210,069,000 266,070,700 8,548,900 3,397,700 1,920,300 597,050 94,925 	880	1,700 30,807,200 80,337,600 230,800 1,068,550 103,550 	2,657,637 240,945,746 346,512,305 8,804,656 4,471,654 2,027,144 301,098 660,688 156,616 1,783 1,954 1,151 99,754 1,191,245 600,678 25,420,898 736,000 2,163,000 458,100 113,480 267,546	440,232 80 313,015 78 202,714 40 45,164 70 132,137 60	13,275 0 2,100,690 0 5,321,414 0 427,445 0 237,839 0 192,030 0 45,000 0 119,410 0 47,462 5  8,943 5 291,227 7 6,598 8 251,020 0 6,740 0 19,890 0 4,153 0 1,578 0 4,592 0
Stamped Enrelopes.  1c. at \$1.20 per 100	1,036,700	835	8,100	1,045,635	12,547 62	12,440 4 54,021 (
2c. at \$2.20 —	2,455,500	1,503	17,400	2,474,403	54,436 868	04,021 0
1c 2c 5c	946,700		114,1(0 62,800 52,0 0	402,600 1,009,500 302,500		2,885 ( 18,934 ( 12,525 (
Newspaper Wrappers.						
1c	854,800 280,246 52,190 2,475	7,643 4,374 690	65,400	927,843 284,620 52,880 438,275	$9,278 \ 43$ $5,692 \ 40$ $1,586 \ 40$ $26,296 \ 50$	8,548 0 5,604 9 1,565 7 148 5
Totals	530 117 939	399 011	114 085 146	644 531 389	11,343,059 5217	9.216.011 (

R. M. COULTER,

Deputy Postmaster General.

APPENDIX J-Concluded.

STATEMENT showing the increase and decrease in the issue of Postage Stamps, &c., for the year ended March 31, 1909, as compared with the issue of the preceding twelve months.

Dominio	ISSUE	Jssue 1908-9.	Issue	Issue 1907-8.	INCREASE	ASE.	Decrease.	EASE.
Denominations.	Number.	Value.	Number.	Value.	Number.	Value.	Number.	Value.
		& cts		* cts.	on the case of the case of the case of the case of the case of the case of the case of the case of the case of the case of the case of the case of the case of the case of the case of the case of the case of the case of the case of the case of the case of the case of the case of the case of the case of the case of the case of the case of the case of the case of the case of the case of the case of the case of the case of the case of the case of the case of the case of the case of the case of the case of the case of the case of the case of the case of the case of the case of the case of the case of the case of the case of the case of the case of the case of the case of the case of the case of the case of the case of the case of the case of the case of the case of the case of the case of the case of the case of the case of the case of the case of the case of the case of the case of the case of the case of the case of the case of the case of the case of the case of the case of the case of the case of the case of the case of the case of the case of the case of the case of the case of the case of the case of the case of the case of the case of the case of the case of the case of the case of the case of the case of the case of the case of the case of the case of the case of the case of the case of the case of the case of the case of the case of the case of the case of the case of the case of the case of the case of the case of the case of the case of the case of the case of the case of the case of the case of the case of the case of the case of the case of the case of the case of the case of the case of the case of the case of the case of the case of the case of the case of the case of the case of the case of the case of the case of the case of the case of the case of the case of the case of the case of the case of the case of the case of the case of the case of the case of the case of the case of the case of the case of the case of the case of the case of the case of the case of the case of the case of the case of the	& ets.		& cts.
c. fostage stamps	2,655,000	13,275 00 2,100,690 00 5,391,413,00	585,200 158,742,800 979,957,800	2,926 00 1,587,428 00 5,450 156 00	2,069,800 51,326,200	10,349 00 513,262 00	001 288 9	197 749 00
7.9	8,548,900 3,397,700	237,839 00	2,876,250 2,876,250	201,337 50 201,337 50	521,450	25,890 00 36,501 50	0,000,0	201,161
1.0c. 1.10c. 1.10c. 1.2c. 1.2c. 1.2c. 1.2c. 1.2c. 1.2c. 1.2c. 1.2c. 1.2c. 1.2c. 1.2c. 1.2c. 1.2c. 1.2c. 1.2c. 1.2c. 1.2c. 1.2c. 1.2c. 1.2c. 1.2c. 1.2c. 1.2c. 1.2c. 1.2c. 1.2c. 1.2c. 1.2c. 1.2c. 1.2c. 1.2c. 1.2c. 1.2c. 1.2c. 1.2c. 1.2c. 1.2c. 1.2c. 1.2c. 1.2c. 1.2c. 1.2c. 1.2c. 1.2c. 1.2c. 1.2c. 1.2c. 1.2c. 1.2c. 1.2c. 1.2c. 1.2c. 1.2c. 1.2c. 1.2c. 1.2c. 1.2c. 1.2c. 1.2c. 1.2c. 1.2c. 1.2c. 1.2c. 1.2c. 1.2c. 1.2c. 1.2c. 1.2c. 1.2c. 1.2c. 1.2c. 1.2c. 1.2c. 1.2c. 1.2c. 1.2c. 1.2c. 1.2c. 1.2c. 1.2c. 1.2c. 1.2c. 1.2c. 1.2c. 1.2c. 1.2c. 1.2c. 1.2c. 1.2c. 1.2c. 1.2c. 1.2c. 1.2c. 1.2c. 1.2c. 1.2c. 1.2c. 1.2c. 1.2c. 1.2c. 1.2c. 1.2c. 1.2c. 1.2c. 1.2c. 1.2c. 1.2c. 1.2c. 1.2c. 1.2c. 1.2c. 1.2c. 1.2c. 1.2c. 1.2c. 1.2c. 1.2c. 1.2c. 1.2c. 1.2c. 1.2c. 1.2c. 1.2c. 1.2c. 1.2c. 1.2c. 1.2c. 1.2c. 1.2c. 1.2c. 1.2c. 1.2c. 1.2c. 1.2c. 1.2c. 1.2c. 1.2c. 1.2c. 1.2c. 1.2c. 1.2c. 1.2c. 1.2c. 1.2c. 1.2c. 1.2c. 1.2c. 1.2c. 1.2c. 1.2c. 1.2c. 1.2c. 1.2c. 1.2c. 1.2c. 1.2c. 1.2c. 1.2c. 1.2c. 1.2c. 1.2c. 1.2c. 1.2c. 1.2c. 1.2c. 1.2c. 1.2c. 1.2c. 1.2c. 1.2c. 1.2c. 1.2c. 1.2c. 1.2c. 1.2c. 1.2c. 1.2c. 1.2c. 1.2c. 1.2c. 1.2c. 1.2c. 1.2c. 1.2c. 1.2c. 1.2c. 1.2c. 1.2c. 1.2c. 1.2c. 1.2c. 1.2c. 1.2c. 1.2c. 1.2c. 1.2c. 1.2c. 1.2c. 1.2c. 1.2c. 1.2c. 1.2c. 1.2c. 1.2c. 1.2c. 1.2c. 1.2c. 1.2c. 1.2c. 1.2c. 1.2c. 1.2c. 1.2c. 1.2c. 1.2c. 1.2c. 1.2c. 1.2c. 1.2c. 1.2c. 1.2c. 1.2c. 1.2c. 1.2c. 1.2c. 1.2c. 1.2c. 1.2c. 1.2c. 1.2c. 1.2c. 1.2c. 1.2c. 1.2c. 1.2c. 1.2c. 1.2c. 1.2c. 1.2c. 1.2c. 1.2c. 1.2c. 1.2c. 1.2c. 1.2c. 1.2c. 1.2c. 1.2c. 1.2c. 1.2c. 1.2c. 1.2c. 1.2c. 1.2c. 1.2c. 1.2c. 1.2c. 1.2c. 1.2c. 1.2c. 1.2c. 1.2c. 1.2c. 1.2c. 1.2c. 1.2c. 1.2c. 1.2c. 1.2c. 1.2c. 1.2c. 1.2c. 1.2c. 1.2c. 1.2c. 1.2c. 1.2c. 1.2c. 1.2c. 1.2c. 1.2c. 1.2c. 1.2c. 1.2c. 1.2c. 1.2c. 1.2c. 1.2c. 1.2c. 1.2c. 1.2c. 1.2c. 1.2c. 1.2c. 1.2c. 1.2c. 1.2c. 1.2c. 1.2c. 1.2c. 1.2c. 1.2c. 1.2c. 1.2c. 1.2c. 1.2c. 1.2c. 1.2c. 1.2c. 1.2c. 1.2c. 1.2c. 1.2c. 1.2c. 1.2c. 1.2c. 1.2c. 1.2c. 1.2c. 1.2c. 1.2c. 1.2c. 1.2c. 1.2c. 1.2c. 1.2c. 1.2c. 1.2c. 1.2c. 1.2c. 1.2c. 1.2c. 1.2c. 1.2c. 1.2c. 1.2c. 1.2c. 1.2c	1,920,300 300,000 597,050	192,030 00 45,000 00 119,410 00	1,514,775	151,477 50	405,525 300,000 247,825	40,552 50 45,000 00 49,565 00		
50c. 10c. special delivery stamps	94,925	47,462 50 8,913 50		54,462 50 7,612 00	13,315	1,331 50	14,000	7,000 00
2c. stamp books, at 25c. each.	1,164,911	231,227 75 6,598 80	7	340,399 25 6.450 00	12,400	148 80	196,686	49,171 50
vt 16 on sheet.	25,103,000	251,030 00 6,760 00		6,000 00	355,400 76,000	3,554 00		
	1,989,000	19,890 00	.,	19,290 00	60,000	00 009	1.500	15 00
2c. Postal Union cards 2c. reply cards.	78,900	1,578 00 4,592 00	108,600	3,645 90	47,350	947 00	29,700	294 00
Stamped Envelopes.								
1c. at \$1.20 per 100. 2c. at \$2.20	1,636,700 2,455,500	12,440 40 54,021 00	352,000 2,577,900	4,224 00 56,713 80	684,700	8,216 40	122,400	2,692 80
Postage Due Stamps.								
1c. 2c. 5c.	288,500 946,700 250,500	2.885 00 18,931 00 12,525 00	191,000 990,400 275,100	1,910 00 19,808 00 13,755 00	97,500	975 00	43,700	874 00 1,230 00

SES	SIC	NΔ	l P	ΑP	ER	No.	24
-DE0	-	1117		$\sim$ 1		1.0.	~

SES	SSIONAL	- PAP	ER N
	4,780 00 401 08 3,609 00	208,109 38	
	478,000 20,054 60,150	7,877,890 208,109 38	
	1,097 70	738,750 40	
plijelgemme	36,590	56,771,855 738,750	
	13,328 00 6,006 00 468 00 3,757 50	1	
	1,332,800 300,300 15,600 62,625	481,223,267	
	8,548 00 5,604 92 1,565 70 148 50	9,216,011 07 481,223,267	
	854,800 280,246 52,190	530,1	
Newspaper Wrappers.	1c. 2c. 3c.	oc. International reply coulous.	"Tercentenary issue.

Superintendent, Postage Stamp Branch.

E P. STANTON,

R. M. COULTER,

Deputy Postmaster General.



# APPENDIX K

TRANSACTIONS OF THE

POSTAL STORES BRANCH



### APPENDIX K

# POSTAL STORES

General Summary of Payments for Printing, Stationery, Mail Bags, &c., Stamping Material, Scales and Weights, Street Letter Boxes, Letter Carriers' Uniforms, &c., supplied to the Inside and Outside Service of the Post Office Department, through the Postal Stores Branch, from April 1, 1908, to March 31, 1909.

Printing, Binding, Lithographing, &c.	\$ cts.
King's Printer's Accounts (Inside Service)	18,898 66 86,993 01
Stationery,	
Stationery Office Accounts (Inside Service)	15,016 33 42,259 46
Mail bags, mail locks, &c Stamping material, scales and weights, &c Street letter boxes, rural mail delivery boxes, and miscellaneous items Letter carriers' uniforms, &c	79,026 80 39,918 36 41,411 13 44,762 92
Total	368,286 67
Note:	
The miscellaneous revenue received from the sale of new and condemned articles of postal stores through the Postal Stores Branch, and deposited to the credit of the Receiver General of Canada, from April 1, 1908, to March 31, 1909, amounted to the sum of  The sum credited in the accounts of the contractors for mail bags to the department for old metal bars and label cases removed from condemned mail bags and utilized again	182 12
for new ones amounted to	114 66
Total	296.78

### APPENDIX K-Continued.

Statement showing the balance in stock March 31, 1908, the balance carried forward March 31, 1909, and the quantity and cost of Forms, Envelopes, Books, Labels, &c., Sheets of Writing Paper and Miscellaneous Articles obtained and issued to the Postal Service generally through the Postal Stores Branch, from April 1, 1908, to March 31, 1909.

	Forms.	Envelopes	Books and Pam- phlets.	Tags, Cards and Labels.	Writing Paper (Sheets)	Miscellaneous.	Value.
							\$ ets.
Balance in stock March 31, 1908 Received from King's Printer	13,644,426 38,078,678		70,612 $192,272$				32,457 84 105,891 67
Total	51,723,104	11,222,335	262,884	45,974,264	700,414	243,182	138,349 51
Issued to Inside Service  Outside Service	1,608,100 $27,078,678$			125,060 36,196,988			
Total	28,686,778	6,591,212	173,192	36,322,048	246,629	243,182	93,132 67
Balance in stock March 31, 1909	23,036,326	4,631,123	89,692	7,287,697	453,785		45,216 84

### APPENDIX K-Continued.

STATEMENT showing the number of Forms, Envelopes, Books, Labels, Sheets of Writing Paper, and Miscellaneous Articles specially printed, and issued from stock, to the Inside and Outside Service of the Post Office Department, through the Postal Stores Branch, from April 1, 1908, to March 31, 1909.

	Forms.	Envelopes	Books and Pam- phlets.	Tags, Cards and Labels.	Writing Paper (Sheets)	Miscel- laneous.	Value.
							\$ cts.
Inside Service, from stock special printing			$6,465 \\ 3,102$			110,343 36,774	11,265 53 5,633 13
Total	1,608,100	1,588,150	9,567	125,060	95,240	147,117	16,898 66
						0	
Outside Service, from stock special printing	26,141,349 937,329		163,415 210	21,770,534 14,426,454	150,609 $780$	94,933 1,132	65,622 61 10,611 40
Total	27,078,678	5,003,062	163,625	36,196,988	151,389	96,065	76,234 01
Total issue from stock to Inside and Outside Service	27,229,464			21,880,325			76,888 14
and Outside Service	1,457,314	485,184	3,312	14,441,723	10,486	37,906	16,244 53
Grand total	28,686,778	6,591,212	173,192	36,322,048	246,629	243,182	93,132 67

# APPENDIX K—Continued.

Statement showing the balance in stock, April 1, 1908, the balance carried forward, March 31, 1909, and the Quantity and Cost of Articles of Stationery obtained and issued to the Postal Service generally, through the Postal Stores Branch, from April 1, 1908, to March 31, 1909.

W raping Paper (sheets.)	340,047	340,047	93,978 246,069	340,047	
Plotting Paper (sheets.)	 59,105	59,105	26,071 33,034	59,105	
Paper Manifolding (.sbeds)	 493,256	493,256	263,556 200,600	464,156	29,100
Mucilage bottles	 1,115	1,115	336 779	1,115	
Lead pencils, Leads,	43,940	43,940	5,538	43,772	168
Labels, &c.	 97,649	97,649	42,308 55,341	97,649	
Knives.	931	931	32 899	931	
Inkstands.	612	612	155 457	612	
Ink-bottles, Pellets,	1,797	1,797	584 1,213	1,797	
Gum Arabic (Ibs.)	$272\frac{1}{2}$	$272\frac{1}{2}$	151 1213	2723	:
Files for Papers, &c.	 1514	1514	390 1124	1514	
Erasers.	3,270	3,270	1,704 1,566	3,270	
Envelope Openers	181	181	130	181	
Rubber Bands (boxes.)	3,235	3,235	1,304	3,235	
Duplicating supplies.	2,562	2,562	568 1,994	2,562	
Directories.	292	292	99 193	292	:
Copying Material.	5,284	5,284	1,500	5,284	
Books and Pamph-	13,564	13,564	1,657	13,564	
Pads, Blotting and Desk.	433	433	83 350	433	<u> </u> :
Baskets, New and Repaired.	408	408	110	408	:
	Balance in stock, March 31, 1908. Stationery received during year	Total	Issued to Inside Service	Total Issue	Balance in stock, March 31, 1909.

### SESSIONAL PAPER No. 24

APPENDIX K—Continued. STATIONERY—Concluded.

Value.	\$ cts.	448 38	57,275 79	57,724 17	15,016 33	42,173 39	57,189 72	534 45
Miscellaneons.	`		33,618	33,618	23,695	9,923	33,618	•
Typewtg. Ribbons.		:	799	799	255	544	799	:
Wax-bougies.		569	49	618	49	475	524	94
Twine spindles.		:	316	316	22	292	316	:
Twine (lbs.)			63,282	63,282	1,2741	$62,007\frac{1}{2}$	63,282	4 4 4
Carbon Paper.		9,350	130,038	139,388	19,387	92,901	112,288	27,100
Typewriting Sup-		:	291	291	1 47	144	291	:
Typewig. Machines.		:	53	133	11	112	23	:
Tape (hanks).			2,086	2,086	1,799 11	287	2,086	
Stamp Ribbons.		:	57	57	:	57	52	:
Sponges and Sponge Cups.		:	1,936	1,936	382	1,554 57	1,936	
Sealing wax (lbs.)		200	6,730	7,230	467	6,163	6,630	009
Scratch pads.		:	9,222	9,222	1,338	4,566	5,904	3,318
Scissors,		:	276	276	45	231	276	:
Rulers.		:	157	157	27	130	157	:
Pins, papers, pyra- mids, &c.		:	2,636	2,636	897	1,739	2,636	:
Penholders.			8,888	8,888	1,149	7,739	8,888	
Pens, Boxes, Foun- tain, &c.		85	3,195	3,277	869	2,384	3,253	24
Paper Fasteners.			1,465	1,465	652	813	1,465	
Envelopes.		:	50,800	50,800	40,100	10,700	50,800	
Writing Paper (sheets).		:	340,506 50,800	340,506 50,800	165,843 40,100	174,663 10,700	340,506 50,800	
	0 0	Balance in stock, March 31, 1908	Stationery received during the year	Total	Issued to Inside Ser-	Issued to Outside Service	Total Issue	Balance in stock, March 31, 1909

Statement showing the balance in stock, March 31, 1908, the balance carried forward, March 31, 1909, and the Quantity and the Cost of Mail Bags, Mail Locks, &c., obtained and issued to the Postal Service generally, through the Postal Stores Branch, from April 1, 1908, to March 31, 1909.

GS,	Satchels and Pouches.		:	:	:		:		:	
Mail Bags, Repaired, &c.	Cotton Duck and Linen.		2,708	54,563	:	57,271	:	53,583	53,583	3,688
REI	Leather.		92	:	:	92		ೞ	6	73
AND S.	Reversible Cotton Duck Pouches.		:	1,116	:	1,116		1,116	1,116	
SATCHELS AND POUCHES.	Brown Duck Satchels.		70	1,168	116	1,289		803	803	486
SAZ	Leather Satchels.		14	38		52	:	30	30	65
	Miscellaneous Mail Bags.		:	935	:	935	:	922	922	13
*8	Making up Newspaper Sack		:	1,390 21,196	:	21,196	:	21,196	21,196	
Заскз	Cotton Cord for Newspaper (lbs.)		626		ŗĊ.	2,021	:	1,469	1,469	552
rspaper	Material for making up New Sacks (Yards).		$6,613\frac{1}{2}$	$41,853\frac{1}{2}$	186	48,653		37,3713	37,3713	11,2811
тионт	Seamless Cotton Bags, wi Fastening.		526	009	C1	1,128		760	760	368
	Drab and yellow, without Fastening.	٠	253	1,711		1,964		1,964	1,964	
Linen Bags, New.	Cotton Duck and Linen Newspaper Sacks.		721	:		721	:	396	396	325
N BAGS	Orab Bolt and Wax Seal Cup Fastening.		233	:	:	23		23	133	
LINE	Red Striped Bolt and Wax Seal Cup Fastening.		475	2,539		3,014		2,854	2,854	160
j	Red Striped Bar Clamp Lock Fastening.		56	:		56	:	12	12	#
BAGS,	Waterproof Staple and Strap Fastening.	,	199	:	:	199		40	40	159
COTTON DUCK BAGS, NEW.	Bolt and Wax Seal Cup Fastening.			:	92	7		1	1	
Corro	Bar Clamp Lock Fastening.		1,161	7,335	33	8,529	:	7,525	7,525	1,004
	Leather Bags, New.		12	:		12	:	:		12
			Balance in stock, March 31, 1908	Received—Purchased or Repaired	Returned from service and added to stock for re-issue	Total	Issued to Inside Service	" Outside Service	Total issue	Balance in stock, March 31, 1909

### SESSIONAL PAPER No. 24

APPENDIX K—Continued. Quantity and Cost of Mail Bays, Mail Locks, &c.—Concluded.

			Value.	\$ cts.	13,366 08	79,026 80	17,020 50	109,413 38		92,819 07	16,594 31
			Мічев Пяпеоия.		 :	3,677		3,677	3,677	3,677	
	Æa·	ea list	A tol atemment) sand		39,600	360.576	6,368	406,553	273,446	273,446	133,107
			Old Fastenings.		4,751	7,991	2, 425	15,167	10,003	10,003	5,164
			Lead Seals.		69,700	300,000		369,700 15,167	305,460 10,003	305,460 10,003	64,240
lì	101	səib y	Presses with stationar lead seals.		:	17	:	14	: L=	, f	
			Mail Catching Posts repaired.		:	9	:	10	: 07	9	
	Parcel Post Hampers, new and repaired,				14	G+	:	50	: 2	÷	16
	Obsolete.  International Registered.  Patent Steel Clamp.  Patent Steel Clamp.				1,603	6,107	982	8,695	6,935	0,935	1,760
					16	:	:	16	9	9	101
	Repaired.			4,119	20	17	4,186	123	123	4,063	
				163	5,456	16,176	21,795	20,422	10,589 20,422	1,373	
				:	71 12,000	:	12,000	105 10,589 20,422	10,589	1,411	
	Mail Locks.		International Registed, new and repaired,		39	-1	14	124	105	105	19
			Obsolete.		8,816 11,707	:	I	11,708	181	181	6,704 11,527
		*8	broO tol salurral last&		8,816	78,000	:	86,846 11,708	80,142	80,112	6,704
		es.	Patent Slip Label Cas		3,286	27,000	19,929	50,215	40,465	40,465	9,750
		• 6	Letter Carriers' Straps		295	1,400	130	1,825	1,286	1,286	539
					Balance in stock, March 31, 1908	Received Purchased or repaired	Returned from service and added to stock for re-issue	Total	Issued to Inside Service	Total issue	Balance in stock, March 31, 1909

APPENDIX K—Continued.

STATEMENT showing the balance in stock, March 31, 1908, the balance carried forward, March 31, 1909, and the Quantity and Cost of Stamping Material, Scales and Weights, &c., obtained and issued to the Postal Service generally, through the Postal Stores Branch, from April 1, 1908, to March 31, 1909.

	Bottles of Ink f	:	443	:	443	:	443	443	
CAN-	Gallons.	22	290		342		298	298	44
Postmarking and Can- CELLING INK.	Half Pints.		:	:		:	:		
MARKING	Pints.	98	5,279	21	5,336	:	5,168	5,168	168
Post	Quarts.	46	200		546	:	431	431	115
	Fountain Pads.	95	1,475		1,570	:	1,510	1,510	09
.bərired	Stamping Pads, Mew and R	364	4,824	16	5,204	:	4,757	4,757	447
and Mul-	Wooden Boxes	432	1,500	38	1,970	:	1,388	1,388	585
VING	Wooden Wells and Rollers.	126	12	4	142	:	101	101	41
REVOLVING CANCELLERS.	New and Repaired.	:	209	:	509	:	500	509	
	Brass Rating an Stamps.	1,277	4,467	505	6,246	:	4,738	4,738	1,508
Fac-simile Stamps, Brass and Rubber. Rubber Stamps, New and Repaired.		:	1,655	:	1,655	:	1,655	1,655	i :
		:	34	:	34	:	35	34	:
	M Ens well	:	44	:	44	:	44	44	
als, epaired.	Brass Crown Se A bna weN	:	321	:	321	:	321	321	
ING	Repaired.		146		146	:	971	146	
DATING STAMPS.	New.	:	1,645		1,645	:	1,645	1,645	
		Balance in stock, March 31, 1908	Received—Purchased or repaired	Returned from service and added to stock for re-issue	Total	Isrued to Inside Service	" Outside Service	Total issue	Balance in stock, March 31, 1909

APPENDIX K—Continued.
Stamping Material, Scales and Weights, &c.—Concluded.

SESSIONAL PAPER No. 24

		Trun				SCALES	ES.					Buis	*sət	3	.Atı		
		11.15.		Letter (16 oz.)	er Z.)	Parcel (12 lbs.)		Plat-	rt-		Зu	Mari		anins.	ıI 101		
	nres.	sths.	stroF read.	٠,٧	e.	٠,٧	1 '0	*4	arred,	rs Weights.	der Stampi Cushions.	tal of Mail Machines.	plies for Ma Marking M	shes for Cla Dating Star	оден Boxes	ellaneous.	Value.
	Fig			Nev	Rel	Nev	Rep 3	Nev	gan	Ezt	ny	Кеп	dns	Brus	Noo.	sil	
																	& cts.
Balance in stock, March 31, 1908	1,970	1,023	:	128	:	10	:	7		1,131	15	:		10	1,407	7	1,891 14
Received-Purchased or repaired	21,238	4,352	242	800	152	500	49	13	-	236	1,467	221	924	:	4,750	50	39,918 36
Returned from service and added to stock for re-issue.	530	1,415	:	7	20	25	:	· ·	:	901	<del>2</del>	:	:	:	1,080	-	632 86
Total	23,738	6,790	247	932	157	235	- G	20	T	2,268	1,527	221	476	10	7,237	55	42,445 36
lasued to Inside Service	:	:			:	:	:	:	:	:	:	:	:	:	:	:	
" Ontside service	20,084	4,671	247	7.13	122	212	49	13	7	1,329	1,310	321	476	10	5,276	20	39,718 49
Total issue.	20,084	4,671	247	7.13	122	212	67	133	7	,329	1,310	221	476	10	5,276	50	39,718 49
Balance in stock, March 31, 1909,	3,654	2,119	:	189	33.	55		t-	:	939	212			:	1,961	5	2,726 87
										-							

APPENDIN K-Continued.

Statement showing the balance in stock, March 31, 1908, the balance carried forward, March 31, 1909, and the Quantity and Cost of Street Letter Boxes, Rural Mail Delivery Boxes and Miscellaneous Articles obtained and issued to the Postal Service generally, through the Postal Stores Branch from April 1, 1908, to March 31, 1909.

									9-10	EDWARD	VII.,	A. 1910
				v alue.	\$ cts.	5,0.8 32	41,411 13	2,720 57	49,170 02	25,185 84	25,185 84	23,984 18
			'smə	Miscellaneous It		99	1,877	317	2,260	2,020	2,020	240
			səxo	Special Letter H	<u>.</u> ,	<u> </u>	:	:	13		1 :	1.5
				Key Chains.	Mary car	13	288		305	231	231	12
	xes, &c.	. Во	rery	iled lisM lsma		:	6,731	17	6,748	2,142	2,142	4,606
1	berired.	H br	is we	Mail Trucks, No			7.3	:	1 10	: 70	۵	1 :
		c,	y 'sı	Tin Labels, Sign		:	67	:	67	9	459	
				Bougie Holders.		Ξ	100	:	==	62	6.2	33
	.ired.			Wooden Stores		_ :	281	:	281	: \frac{22}{22}	281	
	es, aired.	Reps Rox	and	al Sortable Lew		9	71	:	7.2	7.2	127	ū
	.beai.	Repa	pur			12	177	œ	197	190	190	1-
	K.	SAFETY LOCKS.		Heys for		7.93	252	18	1,063	339	339	127
	D.M.	SAF		New and Repaired.		208	238	41	487	330	330	157
				Inside attachabl		65	104	34	200	117	147	53
		-	Keys for.			101	219	9	326	299	390	27
			•	Removing and Fitting u		:	989	:	086	686	989	: 1
			*E	Bure barised And Converted		:	704	:	704	704	701	1 : 1
	OXES.	sə	grad	Miscellaneous of for,		160	1,177	-13	1,409	1,129	1,129	280
	er B		'Sa	Newspaper and Parcel Boxe		54	209	7	307	233	233	7.
	STREET LETTER BOXES.	ļ }		Street Letter No. 5.		278	480	558	816	631	631	185
	STREED		on.	or gaidold and same, samoT rol to No. 4o. N		17	120	5	180	147	147	33
		New.	Wrought Iron.	Sloping top, for Cities, No. 2, Small.		~~~~~~~~~~~~~~~~~~~~~~~~~~~~~~~~~~~~~~	:	30	11		20	9
			Wro	Sloping top, for Cities, lor Cities, No. 2.		12	50	C1	64	- 53	23	41
				Hotels, No. L.			:	<del>,                                    </del>	çı	: :	:	ÇÌ
-				Old Pattern.		<u> </u>	: · ·	: g ;	:	: : !	:	<del>-</del> ;
					Rolomes in ctools Manal.	31, 1908	Received—Purchased or repaired	Returned from service and added to stock for re-issue.	Total	Issued to Inside Service " Outside Service	Total issue	Balance in Stock, March 31, 1909

# SESSIONAL PAPER No. 24

STATEMENT showing the balance in stock, March 31, 1908, the balance carried forward, March 31, 1909, and the Quantity and Cost of Uniforms for Letter Carriers, Collectors, Railrang Transfer Agents, Mail Porters, &c., obtained and issued to the Postal Service generally, through the Postal Stores Branch, from April 1, 1908, to March 31, 1909.

APPENDIN K-Concluded.


	ė.	cts.	68.	66	10	0	3 03	3.
	Value.	Q.	3,946 99	11,762 92	9,351	51,061 01	38,733	12,327
	Miscellaneous.		:	36	:	36	36	:
	.sdms.l	_	£	20	:	L L	90	33
pus sa	Buttons Stic		666	1,164	55	1,438	536	206
	Moceasins.		10		:	10	:	2
	Rubber Boots.		-	27		2,1 X	101	-
	Leather Boots.		10	1,820	23	1,889	1,880	- G.
	.egnigg9.I		=======================================	300	3	415	25 25 25 25 25 25 25 25 25 25 25 25 25 2	133
	Waistbelts.		3	300	7	407	196	1 2 3
	Chamois Vests.		10	77	61	95	7	12
	Fur Collarettes.		23	14	50	13	-1	21
'squ	O loordrats W		<u>s</u>	1,012	£1	1,138	987	652
	rmA		Ξ	276	9	333	33	0
CAPS.	Cloth,		17.1	539	10	1,067	735	335
Helmets.			106	1,023	61	1,139	15	69
	Oilskin Capes.		196	450	<u></u>	188	3558	325
-tunZ pu	Brass Buttons a bers.		2,793	36,301	2,700	11,797	27,620	14,177
bus 931a	Monograms, L Small.		67	15,261 36,301	ಣ	15, 188	5,081	27 10, 107 14,177
ERS.	Serge.		10	99.1	56	1,060	1,033	101
TROUSERS.	Cloth.		53	1,031	8	1,109	1,074	18
FUNICS.	Serge.		1	596	10	1,033	1,904	8
Tun	Cloth.		21	615	THE THE PERSON NAMED IN COLUMN 1	989	00	3
-в ₉ ч Б	Overcoats an jackets.		17		20		583	97
*spa	Cloth for Letter Uniforms, ya		88	7,0383	©.	7,9711 609	6,942	1,020,1
	1		Balanco in stock March 31, 1908	Purchased 7,038\ 541	Returned from service and added to stock for resistant.	Total	Issued	Balance in stock March 31, 1909 1,0201

SIDNEY SMITH,

R. M. COULTER,

Deputy Postmuster General.

Controller of Postal Stores.



# APPENDIX L

RAILWAY MAIL SERVICE

### APPENDIX L

### RAILWAY MAIL SERVICE.

STATEMENT showing the total salaries of Superintendents, Railway Mail Clerks, Transfer Agents, &c., also the mileage paid Railway Mail Clerks for fiscal years 1894–95, 1895–96, 1896–97, 1897–98, 1898–99, 1899–1900, 1900–01, 1901–02, 1902–03, 1903–04, 1904–05, 1905–06, 19)6–07, 1907–08, 1908–09.

Year.	Salaries.	Increase.	Decrease.; ]
1894-95 1895-96 1896-97. 1897-98. 1898-99. 1899-00. 1900-01. 1901-02. 1902-03. 1902-04. 1904-05. 1905-06. 1906-07. 1907-08. 1908-09.	\$ cts.  292,317 58 301,118 51 297,313 21 276,075 49 276,108 02 283,551 46 294,219 59 298,148 31 301,973 83 321,250 19 362,801 32 389,338 97 *313,119 50 461,475 40 494,221 39	\$ cts.  8,800 93  32 53 7,443 44 10,668 13 3,928 72 3,825 52 19,276 36 41,551 13 26,537 65  148,355 90 32,745 99	\$ cts.  3,805 30 21,237 72  76,219 47
Year,	Mileage.	Increase.	Decrease.
1894-95 1895-96. 1896-97. 1897-98. 1898-99. 1899-09. 1900-01. 1901-02. 1902-03. 1902-04. 1904-05. 1905-06. 1906-07. 1906-07. 1907-08. 1908-09.	\$ cts.  104,639 58 109,779 61 111,107 61 107,156 46 108,050 85 114,910 59 120,660 60 120,994 46 122,213 93 129,185 33 136,865 41 147,348 71 *115,266 29 176,105 59 193,150 42	\$ cts.  5,140 03 1,328 00  894 39 6,859 74 5,750 01 333 86 1,219 47 6,971 40 7,680 08 19,483 30  56,839 30 17,044 83	\$ cts.  3,951 17  28,082 42

^{*}Expenditure for 9 months only.

### APPENDIX L-Continued.

Comparative Statement showing number of Railway Mail Clerks, Transfer Agents and Train Porters in the employ of this Branch on June 30, 1896, 1897, 1898, 1899, 1900, 1901, 1902, 1903, 1904, 1905, 1906, March 31, 1907, 1908 and 1909.

	1896,	1897.	1898.	1899.	1900.	1901.	1902.	1903.	1904.	1905.	1906.	1907.	1908.	1909
											-	1		
Superintendents	9	9	9	9	9	9	9	9	9	9	8	8	- 8	10
Railway mail clerks	355	333	328	331	337	372	380	383	409	425	449	504	550	615
Temporary	34	31	25	21	39	5	4	4	2	2	2	2	2	2
Mail transfer agents	10	7	7	7	7	12	10	7	6	8	14	15	29	32
Temporary ,	6	5	5	5	5									2
Train porters								3	4	6	6	5	1	2
Total	414	385	374	373	397	398	403	406	430	450	479	534	590	663

In addition to the above there is a staff consisting of five first class clerks, eleven senior second class clerks, two junior second class clerks, three senior third class clerks, four junior third class clerks, thirteen fourth class clerks, making a total of thirty-eight, belonging to the outside service of this department, assisting the superintendents in their office.

### CASE EXAMINATIONS.

The following statements show the number and extent of such examinations held during the fiscal years 1897-98, 1898-99, 1899-1900, 1900-01, 1901-02, 1902-03, 1903-04, 1904-05, 1905-06, 1906-07, 1907-08 and 1908-09.

	Year.	Cards handled.	Corrrectly handled.	Percentage correctly distributed.	Examinations held.	Average cards handled per each examination.
November,	1898	353,563	289,156	81:78	298	1,180
11	1899	357,426	316,804	88 63	305	1,175
11	1900	403,063	359,700	89 · 24	338	1,192
11	1901	453,962	419,492	92:40	330	1,375
11	1902	438,252	405,256	92:47	346	1,266
11	1903	456,709	430,975	94 37	349	1,308
11	1504	496,153	. 465,252	93 77	372	1,333
91	1905	513,137	487,717	95 04	375	1,368
**	1906	557,088	528,292	94-83	396	1,406
11	1907	587,709	560,072	95 29	420	1,399
11	1908	637,047	611,287	95 95	447	1,425

### APPENDIX L—Continued.

Number of Superintendents, Railway Mail Clerks and Transfer Agents, &c., in the employ of the Post Office Department on

July	1.	1880	190
"	,	1885	290
4.4		1890	372
46		1895	421
" "		1896	414
"		1897	385
4.4		1898	374
4.6		1899	373
6.		1900	397
6.6		1961	398
4.6		1902	403
6.6		1903	406
4.6		1904,	430
6.6		1905	450
"		1906	479
April	1,	1907	534
""		1908	590
4.6		1909	663

### RAILWAY MAIL SERVICE.

During the fiscal years 1908-09, 2,033.95 miles of additional railway were utilized for mail purposes, making a total actual track mileage over which mail were carried on March 31, 1909, of 23,508.54.

The following statement shows the details of such additional service:

3			
Railway.	Terminal Points.	Distance in miles.	Service.
Canadian Northern Ry.  """""""""""""""""""""""""""""""""""	Searchmont-Superior Mines Brandon-Carberry Emerson-South Jct Fort Francis-Int. Boundary Kelwood-McCreary Jct Parry Sound-Pickerel River Pickerel River-Sudbury Sudbury-Sellwood Embro-Code Jct. Guelph JctGoderich Kaizer-Wolseley Lanigan-Saskatoon. Moosejaw-Outlook. Saugeen-Walkerton Saskatoon-Wilkie Toronto-Sudbury  Chatham-Cedar Springs, Galt-Berlin  Winnipeg-Wainwright Plum Coulee-Kronsgart. Bannerman-Brandon. Morden-Haskett Dudswell JctLime Ridge Napierville-St. Constant Jct New Westminster-Coverdale Englehart-Matheson Matheson-Cockrane Jct New Liskeard-Earlton Windsor-Leamington	15·7 66·1 47·5 15·9 36·	B.C. daily ex. Sunday. B.C. tri-weekly. B.C. " R.P.O. daily ex. Sunday. B.C. " B.C. " B.C. " B.C. " B.C. " B.C. " B.C. " B.C. tri-weekly. B.C. tri-weekly. B.C. daily ex. Sunday. B.C. daily ex. Sunday. B.C. daily ex. Sunday. B.C. daily ex. Sunday. B.C. daily ex. Sunday. B.C. daily ex. Sunday. B.C. daily ex. Sunday. B.C. daily ex. Sunday. B.C. tri-weekly. B.C. daily ex. Sunday. B.C. daily ex. Sunday. B.C. tri-weekly. B.C. daily ex. Sunday. B.C. tri-weekly. B.C. " B.C. " B.C. " B.C. " B.C. " B.C. " B.C. " B.C. " B.C. " B.C. " B.C. " B.C. " B.C. " B.C. " B.C. " B.C. " B.C. " B.C. " B.C. " B.C. " B.C. " B.C. " B.C. " B.C. " B.C. " B.C. " B.C. " B.C. " B.C. " B.C. " B.C. " B.C. " B.C. " B.C. " B.C. " B.C. " B.C. " B.C. " B.C. " B.C. " B.C. " B.C. " B.C. " B.C. " B.C. " B.C. " B.C. " B.C. " B.C. " B.C. " B.C. " B.C. " B.C. " B.C. " B.C. " B.C. " B.C. " B.C. " B.C. " B.C. " B.C. " B.C. " B.C. " B.C. " B.C. " B.C. " B.C. " B.C. " B.C. " B.C. " B.C. " B.C. " B.C. " B.C. " B.C. " B.C. " B.C. " B.C. " B.C. " B.C. " B.C. " B.C. " B.C. " B.C. " B.C. " B.C. " B.C. " B.C. " B.C. " B.C. " B.C. " B.C. " B.C. " B.C. " B.C. " B.C. " B.C. " B.C. " B.C. " B.C. " B.C. " B.C. " B.C. " B.C. " B.C. " B.C. " B.C. " B.C. " B.C. " B.C. " B.C. " B.C. " B.C. " B.C. " B.C. " B.C. " B.C. " B.C. " B.C. " B.C. " B.C. " B.C. " B.C. " B.C. " B.C. " B.C. " B.C. " B.C. " B.C. " B.C. " B.C. " B.C. " B.C. " B.C. " B.C. " B.C. " B.C. " B.C. " B.C. " B.C. " B.C. " B.C. " B.C. " B.C. " B.C. " B.C. " B.C. " B.C. " B.C. " B.C. " B.C. " B.C. " B.C. " B.C. " B.C. " B.C. " B.C. " B.C. " B.C. " B.C. " B.C. " B.C. " B.C. " B.C. " B.C. " B.C. " B.C. " B.C. " B.C. " B.C. " B.C. " B.C. " B.C. " B.C. " B.C. " B.C. " B.C. " B.C. " B.C. " B.C. " B.C. " B.C. " B.C. " B.C. " B.C. " B.C. " B.C. " B.C. " B.C. " B.C. " B.C. " B.C. " B.C. " B.C. " B.C. " B.C. " B.C. " B.C. " B.C. " B.C. " B.C. " B.C. " B.C. " B.C. " B.C. " B.C. " B.C. " B.C. " B.C. " B.C. " B.C. " B.C. " B.C. " B.C. " B.C. " B.C. " B.C. " B.C. " B.C. " B.C. " B.C. " B.C. " B.C. " B.C. " B.C. " B.C. " B.C.
		2,033.95	

### APPENDIX L-Continued.

### RAILWAY MAIL SERVICE—Continued.

### CHANGES IN EXISTING SERVICES.

During the year there have been established the following increases in the frequency of railway mail service:--

R	ailway.		Terminal Points.	Distance in Miles.	Particulars.
Canadian	Northern	Que-			
			Montreal—St. Jerome Castlegar Jct.—Rossland	$73.2 \\ 29.3$	B.C. service superseded by R.P.O. Additional daily ex. Sunday service by B.C.
0	11		Cowansville—Sutton	12.44	H H H
U	11		Foster-Kowlton	5.3	D G H H D TO TO G
11	11		Grandes Piles—Trois Rivieres.	29.53	B.C. service superseded by R.P.O.
11	11		Guelph Jct.—Toronto	39:2	B.C. additional daily service by R.P.O
11	11		Lacombe—Steller Montreal—Ottawa	49.6 111.4	B.C. service superseded by R.P.O.
11	11		Montreal—Ottawa	114.4	Additional daily ex. Sunday service
11	11		" " " " " " " " " " " " " " " " " " " "	114 4	by B.C.
11	11		Montreal—Quebec	172.4	B.C. service superseded by R.P.O.
11	H		Orangeville-Teeswater	82.8	Additional daily ex. Sunday service
11	11		Port Burwell-Ingersoll	35.	by R.P.O. Additional daily ex. Sunday service
			D . 317 1 1	100.4	by B.C.
**	11		Reston Wolseley	122·4 13·39	B.C. service superseded by R.P.O.
11	11		St. Hyacinthe—St. Hugues	19 99	'Additional daily ex. Sunday servic by B.C.
11			Saskatoon-Asquith	24.5	Additional weekly services by B.C.
11	11		Strassburg StnLanigan	54.9	Additional tri-weekly service by B.C
11	11		St. Constant Jet.—Montreal	15.	Additional daily ex. Sunday service by B.C.
11	11		Toronto—Romford Jet	99.	11 11 11
	ti.		Victoria—Nanaimo	73.	Additional weekly service by B.C.
			Watrous-Wainwright	258 4	11 11 11 11 11 11 11 11 11 11 11 11
			Levis-Richmond	96.50	Additional daily ex. Sunday R. P. C
11	11		London-Sarnia	58.95	P.C. service supercoded by P.P.O.
			Montreal—Dundee	74·20	B.C. service superseded by R.P.O.
Great Nor	thern Rv		Blaine-Vancouver	37.8	Additional daily service by B.C.
Lotbiniere	& Megan.	Rv.	Lyster St'n-Deschaillons	30.	B.C. service superseded by R.P.O.
Maine Ce	ntral Ry.		Beechers Falls-Dudswell	48.8	11 11 11
			Montreal-Malone	65.9	et tt U
Quebec Ce	ntral Ry.		Beauce JctSt. George	24 ·	0 0 0
. 11	tt	· · · ·	11 11	24	Additional daily ex. Sunday service
	Lake St.		To Torono Olivino A Piro	90.	by B.C.
	ing & Nort		La Tuque—Riviere à Pierre	22.	Additional service five times a week by B.C.
Ontario	Ry	nern	New Liskeard-Englehart	26.	Additional tri-weekly service by B.C.
	Essex &		210 Inskeard Inglenare	20	2. Additional til-weekly service by D.C.
			Essex-Cottam	5	11 11 11

.9-10 EDWARD VII., A. 1910

### APPENDIX L-Continued.

Comparative Statement of Railway Mail Service from June 30, 1895, to Mar. 31, 1909.

Date.	Miles of railway in operation on which mails are carried.	Daily service by postal cars. Distance tray	Daily service by baggage cars. Distance travelled in spiles.	TOTAL D	Yearly.
In June, 1896	14,669 14,463	28,65 30,43	19,153 20,119	47,807 50,554	14,915,784 14,836,735
	206	1,781	966	2,747	79,049
In June, 1897	14,779 14,669	29,000 28,654	19,302 19,153	48,302 47,807	15,118,526 14,915,784
	110	346	149	495	202,742
In June, 1898	15,324 14,779	29,540 29,000	20,855 19,302	50,395 48,302	15,773,635 15,118,526
	545	540	1,553	2,093	655,109
In June, 1899	15,848 15,324	31,000 29,540	21,898 20,855	52,898 50,395	16,132,255 15,773,635
	524	1,460	1,043	2,503	358,620
In June, 1900	16,354 15,848	33,51H 31,00%	24,754 21,898	58,268 52,898	16,743,466 16,132,255
	506	2,51,4	2,856	5,370	611,211
In June, 1901	16,962 16,354	34,695 33,514	26,014 24,754	60,709 58,268	17,625,847 16,743,466
	608	1,181	1,260	2,441	882,381
In June, 1902	17,268 16,962	35,000 34,695	26,712 26,014	61,712 60,709	18,249,389 17,625,847
	306	305	698	1,003	623,542
In June, 1903	17,441 17,268	35,262 35,000	27,340 26,712	62,602 61,712	18,666,598 18,249,389
	173	262	628	890	417,209
In June, 1904	18,361 17,441	36,249 35,262	28,200 27,340	64,449 62,602	19,756,019 18,666,598
	920	987	860	1,847	1,089,421
In June, 1905. " 1904.	19,179 18,361	40,626 36,249	29,096 28,200	69,722 64,449	20,903,947 19,756,019
	818	4,377	896	5,273	1,147,928
In June. 1906	20,274 19,179	45,857 40,626	29,790 29,096	75,647 69,722	23,672,855 20,903,947
	1,095	5,231	694	5,925	2,768,908
In March, 1907. In June, 1906.	20,818 20,274	46,263 45,857	29,166 29,790	75,429 75,647	17,650,610 23,672,855
	544	406	624	218	6,022,245
In March, 1908	21,474 20,818	50,300 46,263	29,169 29,166	79,469 75,429	24,873,784 17,650,610
	656	4,037	3	4,040	7,223,174
In March, 1909	23,508 21,474	53,413 50,300	29,141 29,169	82,554 79,469	25,839,656 24,873,784
	2,034	3,113	28	3,085	965,872

### SESSIONAL PAPER No. 24

### APPENDIX L-Continued.

DETAIL of service performed by postal and baggage car during the fiscal year 1908-09.

### POSTAL CAR.

Frequency.	Miles.
Daily, including Sundays	16,689:67
Daily, excluding Sundays	33,217:25
Tri-weekly	1,137 - 59
Weekly	1,003.56
	52,048 07

Or when reduced to a daily (except Sur lay) basis, 53, 413 37.

#### BAGGAGE CAR.

Frequency.	Miles.
Daily, including Sundays	4,826.77
Daily, excluding Sundays	21,171 79
Five times a week	7 03
Tri-weekly	3,977:17
Semi-weekly	413.33
Weekly	1,297 66
	31,693.75

Or when reduced to a daily (except Sunday) basis, 29,141-45.

### APPENDIX L—Concluded.

In addition to the mileage by railway the following mail service by water was performed during the fiscal year 1908-09.

District.	Mileage.
British Columbia	1,126,584
Manitoba	29,280
Ontario	312,440
Quebec	202,980
New Brunswick	101,490
Nova Scotia,	188,601
Prince Edward Island	55,280
Total	2,016,655
Service performed 1908-9. 2,016,655 " 1907-8. 2,010,151	
6,504	

B. M. Armstrong,

Controller, R.M.S.

R. of. COULTER,

Deputy Postmaster General.









Gov. Doc. University of Toronto Library DO NOT 106232 REMOVE THE CARD Author Canada. Parliament. Sessional papers. FROM THIS POCKET DATE. Acme Library Card Pocket Under Pat. "Ref. Index File"

