


Government Publications

- -

Session Paymen







SESSIONAL PAPERS

VOLUME 5

THIRD SESSION OF THE NINTH PARLIAMENT

OF THE

DOMINION OF CANADA

SESSION 1903





See also Numerical List, page 5

ALPHABETICAL INDEX

OF THE

SESSIONAL PAPERS

OF THE


PARLIAMENT OF CANADA

THIRD SESSION, NINTH PARLIAMENT, 1903.

A	C
Accident at West Lorne Station 11	Colonial Conference, 1902
Adulteration of Food 1	
Agriculture, Annual Report 13	Culture Divon C.
Alaska Boundary 149	(Citetome Depositions
Archives, Canadian 18	Criminal Statistics
Auditor General, Annual Report	17
Automatic Grain-Weighers 80	
В	Detroit River 125
	Disallowance 125
Banks, Chartered	Disallowance
Banks, Unpaid Balances in 7	Dividends unpaid in banks
Barnes, Amos 133	Dixon, F. A
Bonds and Securities	Dominion Lands
British Canadian Loan and Investment Co. 43	Dry Dool: Montreel 70
British Columbia Industrial Disputes 36	Dry Dock, Montreal 104
British Columbia Salmon Commission 131	E
British Columbia, Statutes Disallowed 78, 78	1
Brunet, Acthur 51, 51	Electric Light, Inspection of
	Emigration from Europe
C	Estimates 3 to 5c
Canadian Contingents to South Africa 356	Euxine, Schooner
Canadian Northern Railway	Experimental Farms
Canadian Pacific Railway:	Export of Wood
Business with Interior Department 48	•,
Exemption from Taxation 79	IF.
Lands sold by 55	False Creek
Carlton Point, Pier at 118	Farran's Point Canal
Cattle, Canadian	Fast Steamship Service
Cattle-guards 150	Fisheries, Annual Report
Cattle, Killed on Railways 74	Fishery Rights
Census Returns 49, 82	Fitzgerald, W. W
Chartered Banks 6	French River Surveys
Civil Service:	
Appointments and Promotions 60	G
Examiners	Gas, Inspection of
Insurance	Ligarnor John Emanaia
List 20	Geographic Board
Superannuations	[Goological Summer Depart
Claims by Quebec 144	German Tariff
Cold Storage Service 102, 102a	Government Offices in Otto
Colonels and Lieutenant-Colonels 99	Governor General's Wanners
1	37

G	1	PI	
Grain Act	151	Measures, Inspection of	13
Grain-Weighers	80	Militia and Defence, Annual Report	35
Grand Trunk Railway	73	Montreal Dry Dock	104
Greene, Benjamin D	90	· ·	123
		Montreal Subway Co	75
н			108
Half-breed Commission 8	1 84a	Mounted Police	28
Harbour Commissioners	23	Mutual Reserve Life Insurance Co 147,	
Hog Cholera	77		
Hutton and Hughes Correspondence	94	Me	
itution una tragnos correspondence		McNee, Archibald	134
I			
Immigration Agents	56	N	
Imperial Government Supplies	128	National Transcontinental Railway	143
Indian Act	53	New Brunswick Representation	54
Indian Affairs, Annual Report	72	Newspapers, Money paid to 72	, 72a
Indian Lands	81	Nord, Rivière du	135
Indian Reserve, Doncaster	70	North Atlantic Trading Co	146
Indian Reserves, Schedule of	27a	North-west Irrigation25a	, 45
Industrial Disputes	36a	North-west Mounted Police	28
Inland Revenue, Annual Report	12	North-west Territories, Autonomy116, 116a,	1166
Insurance, Abstract	9	North-west Territories, Customs and Excise	137
Insurance, Annual Report	8	North-west Territories, Naturalization in	136
Intercolonial Railway:			
Accident near Windsor Junction	96	V	
Freight Cars	140	Ottawa, Government Offices in	105
Freight Rates	87	Ottawa Improvement Commission	40
Goods duty free	91	Ottawa River Surveys	106
Ties	141	Over-rulings of Treasury Board	42
Interior, Annual Report	25	P	
Interior Department Officials	110	F	
International Boundary	65	Pacific Cable	89
Irrigation in the North-west 2	5a, 45	Paradis, Amable	88
J		Penitentiaries, Annual Report as to	34
T/ T)	105	Police, North-west Mounted	28
Jésus River	107	Postmaster General, Annual Report	24
Justice, Annual Report	34	Privy Council, Law Library for	58
К		Provincial Subsidies	68 2
Kars, N.B	127	Public Accounts, Annual Report	32
Rars, Iv.D.	124	Public Printing and Stationery Public Works, Annual Report	19
L		Pulp wood from Three Rivers	111
Tabassa Department of Annual Percent	90	I mp wood from three terreits	
Labour, Department of, Annual Report Lake Erie	$\frac{36}{125}$	Q	
Lake Nipissing Surveys	106	Qu'Appelle, Long Lake and Saskatchewan	
Lakes Simcoe and Couchiching	119	Co	1397
L'Assomption Post Office		Onebec Bridge.	148
Law Library, Privy Council	58	Quebec Claims	144
Library of Parliament, Annual Report	33	Quebec Harbour Improvements	103
List of Shipping	21b	Quebec Military Riding School	109
		Quebec-New York International Boundary	65
1911			
Manitoba School Lands	117	R	
Manitoba School Question	2, 153	Railway Accidents	74
Marine, Annual Report	21	Railways and Canals, Annual Report	20
Martineau Defalcation29b, 2	9c, 29d	Rifle Factory	52
Mathurin, Joseph A	112	Rivière du Nord	135
		0	

s		v v
School Lands in Manitoba	117	Unclaimed Balances in Banks
School Question, Manitoba	2, 153	Unforeseen Expenses. 41
Schooner Euxine	92	United Counties Railway 85
Secretary of State, Annual Report	29	United States, Government Works of 125
Shareholders in Chartered Banks	6	,
Shipping, List of	216	
Short Line Railway	139	V
South Africa, Canadian Contingents to	35a	Vegetables from United States 64
South Eastern Valley Railway	85	Vessels, List of
Standard Grain-Weigher	80	Volunteer Force 99
Steamer Service to South Africa	124	
Steamship Service, Fast	101	WWY
St. Lawrence River	123	W.
Strikes during past year	100	Warrants, Governor General's
Subsidies to Provinces	68	Weights, Measures, &c 13
Sugar Imports	97	West Lorne Station, Accident at 114
Supplies for Imperial Government	128	Wharf in Montreal 108
T		Winter Steamers. 98 Wood for Export 129, 130
Terrebonne Post Office	71	Woodstock, N.B., Drill Shed95,95a
Three Rivers, Pulp wood from	111	Woodstock, N.B., Post Office
Tobacco Trade	62	120
Toronto Public Works	121	
Trade and Commerce, Annual Report	10	Y
Trade and Navigation, Annual Report	11	Yukon:
Trade Unions	59	A. N. C. Treadgold
Transportation, Commission re	93	Newspapers, Money Paid to
Treasury Board Over-rulings	42	Ordinances 44
Trent Valley Canal	86	Regulations 145



See also Alphabetical Index, page 1.

LIST OF SESSIONAL PAPERS

Arranged in Numerical Order, with their titles at full length; the Dates when Ordered and when presented to the Houses of Parliament; the Name of the Member who moved for each Sessional Paper, and whether it is ordered to be Printed or Not Printed.

CONTENTS OF VOLUME A.

CONTENTS OF VOLUME 1.

(This volume is bound in two parts.)

CONTENTS OF VOLUME 2.

- 3. Estimates of the sums required for the services of Canada, for the year ended 30th June, 1904. Presented 16th March, 1903, by Hon. W. S. Fielding. Printed for both distribution and sessional papers.

- 6. List of Shareholders in the Chartered Banks of Canada, as on 31st December, 1902. Presented 20th April, 1903, by Hon. W. S. Fielding.
 Printed for both distribution and sessional papers.

CONTENTS OF VOLUME 3.

- 8. Report of the Superintendent of Insurance, for the year ended 31st December, 1903. Presented 21st August, 1903, by Hon. W. S. Fielding..... Printed for both distribution and sessional papers.
- Abstract of Statements of Insurance Companies in Canada, for the year ended 31st December, 1902.
 Presented 6th April, 1903, by Hon. W. S. Fielding.

Printed for both distribution and sessional papers.

CONTENTS OF VOLUME 4.

10. Report of the Department of Trade and Commerce, for the fiscal year ended 30th June, 1902. Presented 16th March, 1903, by Sir Richard Cartwright.

Printed for both distribution and sessional papers

CONTENTS OF VOLUME 5.

CONTENTS OF VOLUME 6.

- Inspection of Weights, Measures, Gas and Electric Light, for the fiscal year ended 30th June. 1902. Presented 13th March, 1903, by Hon. M. E. Bernier.

Printed for both distribution and sessional papers.

- 16. Report of the Director and Officers of the Experimental Farms, for the year 1902. Presented 28th April, 1903, by Hon. W. S. Fielding..... Printed for both distribution and sessional papers.

CONTENTS OF VOLUME 7.

- 18. Report on Canadian Archives, 1902. Presented 25th June, 1903, by Hon. S. A. Fisher.

Printed for both distribution and sessional papers.

CONTENTS OF VOLUME 8.

- 20. Annual Report of the Department of Raîlways and Canals, for the fiscal year ended 30th June, 1902, Presented 16th June, 1903, by Hon. A. G. Blair. . Printed for both distribution and sessional papers.
- 21. Report of the Department of Marine and Fisheries (Marine), for the fiscal year ended 30th June, 1902. Presented 19th March, 1903, by Hon. J. R. Préfontaine.

Printed for both distribution and sessional papers.

21a. Fourth Annual Report of the Geographic Board of Canada, 1902.

Printed for both distribution and sessional papers.

CONTENTS OF VOLUME 9.

- 22. Report of the Department of Marine and Fisheries (Fisheries), for the fiscal year ended 30th June, 1902. Presented 13th March, 1903, by Hon. J. R. Préfontaine.

Printed for both distribution and sessional papers.

23. Report of the Harbour Commissioners, etc., 1902.... Printed for both distribution and sessional papers.

CONTENTS OF VOLUME 10.

- 25. Annual Report of the Department of the Interior, for the fiscal year ended 30th June, 1902. Presented 13th March, 1903, by Hon. C. Sifton...... Printed for both distribution and sessional papers.
- 25a. Irrigation in the North-West Territories of Canada. Issued by the Department of the Interior.

 Printed for both distribution and sessional papers.

CONTENTS OF VOLUME 11.

- 27. Annual Report of the Department of Indian Affairs, for the fiscal year ended 30th June, 1902. Presented 13th March, 1903, by Hon. C. Sifton.......Printed for both distribution and sessional papers.

CONTENTS OF VOLUME 12.

- 28. Report of the North-West Mounted Police, 1902. Presented 16th March, 1903, by Sir Wilfrid Laurier.

 Printed for both distribution and sessional papers.

- 29c. Statement by the Auditor General, on the Report of the Commission to inquire into the Martineau defalcation. Presented 4th August, 1903, by Hon. W. S. Fielding.

Printed for both distribution and sessional papers.

29d. Correspondence with the Auditor General re Treasury Board regulations arising from the Martineau defalcations. Presented 25th September, 1903, by Hon. W. S. Fielding.

Printed for both distribution and sessional papers.

- 30. Civil Service List of Canada, 1902. Presented 18th March, 1903, by Sir Wilfrid Laurier.
 - Printed for both distribution and sessional papers.
- 31. Report of the Board of Civil Service Examiners, for the year ended 31st December, 1902. Presented 25th March, 1903, by Hon. W. S. Fielding...... Printed for both distribution and sessional papers.
- 32. Annual Report of the Department of Public Printing and Stationery, for the year ended 30th June, 1902. Presented 8th April, 1903, by Sir Wilfrid Laurier.

Printed for both distribution and sessional papers.

CONTENTS OF VOLUME 13.

- 34. Report of the Minister of Justice as to Penitentiaries of Canada, for the year ended 30th June, 1902, Presented 13th March, 1903, by Hon. C. Fitzpatrick.
 - Printed for both distribution and sessional papers.
- 35. Report of the Department of Militia and Defence of Canada, for the year ended 31st December, 1902. Presented 23rd March, 1903, by Sir Frederick Borden.
 - Printed for both distribution and sessional papers.
- 35a. Further Supplementary Report of the Department of Militia and Defence:—Organization, equipment, despatch and service of the Canadian Contingents during the war in South Africa, 1899-1902.
 Printed for both distribution and sessional papers.

- 36. Report of the Department of Labour, for the year ended 30th June, 1902. Presented 17th March, 1903, by Sir William Mulock...... Printed for both distribution and sessional papers.
- 36a. Report of the Royal Commission on Industrial Disputes in the province of British Columbia Presented 24th August, 1903, by Sir William Mulock. Printed for both distribution and sessional papers.
- 37. Statement of Governor General's Warrants issued since the last session of parliament, on account of the fiscal year 1902-1903. Presented 13th March, 1903, by Hon. W. S. Fielding.. Not printed.
- 38. Statement in pursuance of section 17 of the Civil Service Insurance Act, for the fiscal year ending
- 39. Statement of all superannuations and retiring allowances in the civil service during the year ended 31st December, 1902, showing name, rank, salary, service, allowance and cause of retirement of each person superannuated or retired, also whether vacancy filled by promotion or by new appointment, and salary of any new appointee. Presented 16th March, 1903, by Hon. W. S. Fielding.

Not printed .

- 40. Statement of receipts and expenditures of the Ottawa Improvement Commission, for the fiscal year ended 30th June, 1902. Presented 16th March, 1903, by Hon. W. S. Fielding......Not printed.
- 41. Return showing the expenditure on account of unforeseen expenses from the 1st July, 1902, to the 12th March, 1903. Presented 16th March, 1903, by Hon. W. S. Fielding. Not printed.
- 42. Return of over-rulings by the treasury board of the auditor general's decisions between the commencement of the session of 1902 and that of 1903. Presented 16th March, 1903, by Hon. W. S.
- 43. Statement of the affairs of the British Canadian Loan and Investment Company, as on the 31st
- 44. Ordinances of the Yukon for 1902. Presented 18th March, 1903, by Sir Wilfrid Laurier.
- Not printed. 45. Return of orders in council which have been published in the Canada Gazette between 1st January and 31st December, 1902, in accordance with the provisions of section 52 of the North-west Irrigation Act, chapter 35 of 61 Victoria. Presented 20th March, 1903, by Sir William Mulock.

Not printed. 46. Return of orders in council which have been published in the Canada Gazette between 1st January and 31st December, 1902, in accordance with the provisions of clause 91 of the Dominion Lands Act, chapter 54 of the Revised Statutes of Canada and its amendments. Presented 20th March,

- 47. Return of orders in council which have been published in the Canada Gazette and in the British Columbia Gazette, between 1st January and 31st December, 1902, in accordance with the provisions of subsection (d.) of section 38 of the regulations for the survey, administration, disposal and management of Dominion lands within the 40-mile railway belt in the province of British Columbia.
- 48. Return (in so far as the Department of the Interior is concerned) of copies of all orders in council, plans, papers and correspondence which are required to be presented to the House of Commons, under a resolution passed on 20th February, 1882, since the date of the last return under such
- 49. Return to an order of the House of Commons, dated 23rd March, 1903, showing the total cost of taking of the Census for 1871, 1881, and 1891. Also the amount paid on account of the taking of the Census for 1901, up to 1st March, 1903. Also a statement showing the nature of the information given in the Census of 1891 and of 1901, and the mode of remuneration of the enumerators on each
- 50. Return to an address of the House of Commons, dated 16th March, 1903, for copies of all correspondence exchanged since last session between the Canadian government and the British authorities on the subject of the embargo on Canadian cattle. Presented 27th March, 1903.—Mr. Monet.

Printed for both distribution and sessional papers.

51. Return to an address of the House of Commons, dated 16th March, 1903, for copies of all petitions, orders in council, correspondence, documents and papers in connection with the conviction and imprisonment of one Arthur Brunet, of the city of Montreal, convicted of offences against the Dominion Elections Act, 1900; and the pardon, reprieve, or release of the said Arthur Brunet from

- 55. Return of all lands sold by the Canadian Pacific Railway Company, from the 1st October, 1901, to the 1st October, 1902. Presented 8th April, 1903, by Sir William Mulock..............Not printed.
- 56. Return to an order of the House of Commons, dated 23rd March, 1903, for a statement giving:—1. The names of all immigration agents employed by the government in foreign countries. 2. The names of the countries wherein each of such agents does his work. 3. The place of residence of each one of such agents. 4. The salary paid to each one of them. 5. The travelling expenses paid to each one of them. 6. The office expenses and other expenses made or incurred by each one of such agents during the last year of his employment. Presented 8th April, 1903.—Mr. Bourassa.

- 63. Return to an address of the House of Commons, dated 23rd March, 1903, for copies of all correspondence, orders in council, or applications, relating to or concerning the grant or concession to A. N. C. Treadgold, or to the Hydraulic Mining Syndicate, either separately or associated with A. N. C. Treadgold, of claims, rights or privileges, on Bonanza, Bear, and Hunker Creeks, or their tributaries, or elsewhere in the Yukon. Presented 16th April, 1903.—Mr. Bell.

 Printed for both distribution and sessional papers.
- 64. Return to an order of the House of Commons, dated 6th April, 1903, showing: 1. The quantity of vegetables entered at the custom-house at Moutreal, as imported from the United States, from the first of February, 1902, to the first of March, 1903. 2. The quantity of vegetables entered at the custom-house at Toronto, as imported from the United States, from the first of February, 1902, to the first of March, 1903. 3. The amount of duty levied and collected in each case respectively, Presented 20th April, 1903.—Mr. Borden (Halijax).
 Not printed.

- 66. Return to an address of the Senate, dated 19th March, 1903, for copies of all orders in council disallowing acts passed by the different legislatures from the date of the last return made to parliament, together with copies of the reports to council of ministers of justice giving the reasons for such disallowance. Presented (Senate) 17th April, 1903.—Hon. Sir Mackenzie Bowell....... Not printed.

- 71. Return to an order of the House of Commons, dated 23rd March, 1903, for copies of all correspondence, letters and documents relating to the request made to the federal government in connection with the building of a post office in the town of Terrebonne, county of Terrebonne. Presented 27th April, 1903.—Mr. Desjardins
 Not printed.

- 74. Return to an order of the House of Commons, dated 9th April, 1902, showing: 1. The number of cattle, sheep and horses killed by engines on all Canadian railways during each year since 1890; (a.) at points of intersection of highways; (b.) elsewhere on the lines. 2. How many engines and ears, if any, were derailed or disabled on all Canadian railways during each year since 1890, owing to their striking cattle, sheep and horses; (a.) at points of intersection of highways; (b.) elsewhere on the lines. 3. How many railway employees and passengers, if any, were killed or injured on all Canadian railways during each year since 1890, on account of engines striking cattle, sheep and horses; (a.) at points of intersection of highways; (b.) elsewhere on the lines. 4. What is the total estimated value of the cattle, sheep and horses killed on all Canadian railways, during each year since 1890; owing to their being struck by engines. 5. What is the total estimated damage to rolling stock and other railway property on all Canadian railways during each year since 1890, caused by collisions with cattle, sheep and horses. 6. How many trains have been derailed or partly derailed on all Canadian railways during each year since 1890, owing to the action of frost on the road-bed at points where the old pit cattle-guards were in existence. Presented 28th April, 1903.—Mr. Erb.

- 76. Return to an address of the House of Commons, dated 6th April, 1903, of all papers, documents and correspondence between the department of railways and canals, the department of justice, the treasury board and the auditor general, or between any of them, relating to the promotion of Mr. F. A. Dixon to the rank of chief clerk, at a salary of \$1,800 a year; to take effect from July 1, 1902, and the payment of said salary; and including amongst other papers the report of the deputy head of the department of railways and canals, as provided for by subsection (a) of section 15 of the Civil Service Act; the minute or memorandum of concurrence of the minister of railways in said report; and a copy of the order in council creating such chief clerkship; pursuant to section 15 of said Act, and of the order in council in this matter of May 20th, 1902; and including all papers, documents, letters and proceedings in this matter, referred to on pages A—49, 50, 51, 52, 53, 54 and 55 of the Auditor General's Report for the year ending June, 1902. Presented 28th April, 1903.—Mr. Lennox. Not printed.

- 78a. Supplementary return to No. 78. Presented 7th May, 1903.

Printed for both distribution and sessional papers.

- 81. Return to an order of the House of Commons, dated 15th April, 1903, for copies of lease made between the Superintendent General of Indian Affairs and S. G. Holbrook and Adam S. Benn for the south half of lot number twelve, concession two, township of Tuscarora, county of Brant, also of lease made by said superintendent general to one Gibson for south half of lot number five, in said township, for better identification, both said half lots belonging to or for the benefit of Indian locatee, Robert S. Sawyer; also of lease or agreement for or in reference to one of said half lots made (previous to said leases to Holbrook and Benn and Gibson) by said superintendent general, or the late Indian agent, Captain Hugh Stewart, to or with one R. Brant; also of all indorsements made on the said leases, or any of them; also of all other agreements or writings made by or between said superintendent general, or Indian agent Daniel J. Lynch, and said Holbrook and Benn in reference to the said lease to them; also of all receipts or acknowledgments made to the department having charge of Indian affairs, or the said Lynch, of or for rent or other payments made by the said Holbrook and Benn, or either of them, under or in connection with the said lease to them, or having reference to or in connection with the lands mentioned therein; also of all letters or correspondence

- 84. Partial return to an order of the House of Commons, dated 16th March, 1903, for copy of the full and each partial report of Half-breed Commissioners for each of their sittings since the first of January, 1900. Also a list of all applications made for scrip, names and residence of applicants whose applications have been received; and class of scrip issued in each case. Also list of all applications made for scrip, names and residence of applicants whose applications were not accepted; and the reason or reasons for refusing the same. Presented 7th May, 1903.—Mr. LaRivière ... Not printed.
- 84a. Supplementary return to No. 84. Presented 29th June, 1903.
- 85. Return to an address of the House of Commons, dated 25th March, 1903, for copies of all correspondence received by the government, and of all answers made thereto, concerning the South Eastern Valley Railway, and the United Counties Railway. Also copies of all reports that may have been made regarding the actual condition of such railways. Presented 12th May, 1903.—Mr. Tarte.

Not printed.

- 89. Correspondence in continuation of correspondence already brought down respecting agreement between Australia and the Eastern Extension Company with reference to the Pacific cable. Presented 13th May, 1903, by Sir Wilfrid Laurier...... Printed for both distribution and sessional papers.
- 90. Return to an address of the House of Commons, dated 16th March, 1903, for copies of all papers, documents, letters, correspondence, etc., in relation to the proceedings for the extradition of one John Francis Gaynor, and one Benjamin D. Greene. Presented 13th May, 1903.—Mr. Casgrain.
 Not wrinted.
- 92. Return to an address of the House of Commons, dated 30th March, 1903, for copies of all correspondence, orders in council, and other papers, in connection with the prosecution by the custom department, for the scuttling of the schooner Euxine, of Margaree Island, while reported on a smuggling expedition, from St. Pierre, Miquelon. Presented 26th May, 1903.—Mr. McLennan...Not printed.
- 94. Return to an order of the House of Commons, dated 25th February, 1901, of the following data, correspondence, letters and reports, between General Hutton and Lieutenant-Colonel Sam. Hughes; or concerning the action of the latter in volunteering men for service of the British Empire in connection with the South African struggle. 1. Address, official, Major General Hutton to the District Officers Commanding and Commanding Officers of Regiments, at his first inspection, 1898. 2. Letter, Major General Hutton to Lieutenant-Colonel S. Hughes asking for criticism of and suggestion rc same. 3. Official reply of Lieutenant-Colonel S. Hughes. 4. Letters, Lieutenant-Colonel Hughes to General Hutton, by request, re:-(a.) Canadians in wars of 1812, 1837, 1866, 1870 and 1885, and offering to raise a corps for Imperial service. (b.) Copies of former applications to Imperial and Canadian authorities for Colonial assistauce in Imperial wars, and renewed offer of service. (c.) Plans for Colonial Brigade in Imperial wars; and renewal of offer to raise a corps. 5. Requests, General Hutton to Colonel Hughes, to state his qualifications and record as soldier, and to show why a Permanent Corps officer should not be preferred. 6. Circular letter, General Hutton to Honourable Colonel Gibson and Council of the Dominion of Canada Rifle Association. 7. Reply of Honourable Colonel Gibson to General Hutton. 8. Reply of Council of D.R.A. 9. The plan originally proposed by General Hutton of Annual Camps, making 3 and 4 Military Districts drill in September, while 1, 2, 5 and 6 should drill in June, annually. 10. Report or communication of General Hutton to the Canadian press just prior to the opening of the Session of Parliament, 1899, that no Member of Parliament would be allowed to speak on military questions in the House of Commons, if he were also a militia officer, without permission of General Hutton. 11. Reports, or data, on same subject to the Minister of Militia and Defence. 12. The proposals of General Hutton to amend the law, or regulations and orders, so as to prevent militia officers retaining commission if or while a Member of Parliament. 13. Report by request, Colonel Hughes to General Hutton re staff ride. 14. The authority under the law which makes the application of Colonel Hughes, 24th July, 1899, to Honourable Dr. Borden, Minister of Militia, an irregularity and breach of military discipline, vide General Hutton to Minister of Militia, 31st July, 1899. 15. Application, Colonel Hughes to General Hutton (through D.O.C.), to raise a corps for Imperial service in the Transvaal, July 24th, 1899. 16. Reports to General Hutton of two militia officers of the city of Toronto and others, stating that few, if any, men or officers could be obtained in Canada for such a service. 17 (a.) Application, Col. Hughes to Honourable Dr. Borden, Minister of Militia, July 24, to raise a corps for service in the Transvaal. (b.) Reply of the Minister of Militia thereto. (c.) Report and papers connected with the application before the Privy Council of Canada. (d.) General Hutton's reprimand to Colonel Hughes for applying to the Minister of Militia. (c.) General Hutton's letter, July 31st, 1899, to Minister of Militia re same. (f.) The authority upon which Colonel Foster, C.S.O., based the statement in his letter of September 19th, 1899, to Colonel Hughes, "after which you withdrew it." 18 (a.) Application of Colonel Hughes to Right Honourable Joseph Chamberlain to raise a corps in Canada for service in

Transvaal. (b.) An acknowledgment by Mr. Chamberlain. (c.) Letters, Military Secretary to His Excellency to General Hutton re same. (d.) General Hutton (C.S.O.) to Colonel Hughes, August 24, 1899, reprimanding him for having written to Mr. Chamberlain re the raising of a corps. (e.) Colonel Hughes to General Hutton (C.S.O.), September 2, 1899, in reply. (f.) Colonel Foster, C.S.O. to General Hutton, to Colonel Hughes, September 19th, asking him to withdraw the letter of September 2nd, 1899. (g.) Complete letter—not an extract—from Colonel Hughes to Colonel Foster, C.S.O. to General Hutton, September 22nd, 1899, in refusal to withdraw the letter of September 2nd. (h.) Colonel Foster, C.S.O. to General Hutton, to Colonel Montizambert, D.O.E., Mil. Dis. 3 and 4, October 9th, re Hughes' letter of September 2nd re having it withdrawn. (i.) Letter, Colonel Montizambert, forwarding same to Colonel Hughes and urging withdrawal. (i.) Letter, Colonel Hughes to Colonel Montizambert refusing to withdraw the letter, and giving reasons therefor. (k.) Letter, Colonel Montizambert to Colonel Foster, C.S.O. to General Hutton, re the same. (a.) Letter, Colonel Hughes to the press of Canada, re troops from Canada for service in the Transvaal, dated September, 1899, referred to in the letter-Colonel Foster, C.S.O. to General Hutton, to Colonel Hughes, September 25th, 1899. (b.) Telegram, General Hutton (C.S.O.) to Colonel Hughes, September 25th, 1899, re above letter and Section 98, Army Act. (e.) Letter, General Hutton (C.S.O.) to Colonel Hughes, re same. (d.) The evidence upon which General Hutton sent the telegram and the letter of September 25th, 1899. (e.) The authority under the law empowering General Hutton to send such letter and telegram. (f.) Despatch dictated by General Hutton and published in the London (England) Times, stating that in his letter to the Canadian press, Colonel Hughes was usurping the functions of the Government of Canada, September 25th, 1899. (g.) Despatch, General Hutton to the Canadian press, re the same, September 25th, 1899. (h.) Despatch, General Hutton to Canadian press, September 28th, 1899, re Colonel Hughes being liable to fine or imprisonment under Section 98. (i.) Colonel Hughes' telegram in reply to General Hutton (C.S.O.), September 25th, 1899. (j.) Letter, Colonel Hughes (September 30th) to General Hutton's (C.S.O.) letter of September 25th, re Section 98.—Official. (k.) General Hutton's letter to Colonel Foster, October 11th, 1899 re Colonel Hughes' letter of September 30th, 1899. (l.) Letter, Colonel Foster, C.S.O. to General Hutton, to Colonel Montizambert, October 16th, 1899, threatening to suspend Colonel Hughes from the command of his battalion for writing the letter of September 30th, 1899. (m.) The authority under the law, permitting General Hutton to make such threats. (n.) Letter, Colonel Montizambert (October 17th, 1899) to Colonel Hughes re above. 20. (a.) Letter, Colonel Hughes to General Hutton, October 10th, re the press reports against Colonel Hughes, dictated by General Hutton. (b.) General Hutton (C.S.O.) to Colonel Hughes and to Minister of Militia (October 25th and 26th respectively) re above. 21 (a.) Colonel Hughes to General Hutton, August 18th, 1899, by request re qualification. (b.) Reply of General Hutton, August 26th, 1899. (c.) Letter, Colonel Hughes to General Hutton, August 28th 1899, in reply to above and to the words of General Hutton: "You" Canadians "might as well try to fly to the moon as to take the field alongside British regulars, short of three years' training, and not then unless led by Imperial officers." 22. Letter, Colonel Hughes withdrawing controversial matter on his receiving notification of his appointment to the Transvaal force. 23. Letter, Colonel Hughes to General Hutton, October 23rd, 1899, in friendly parting. 24. Letter, Colonel Hughes to the Right Honourable Sir Wilfrid Laurier, on General Hutton's declining to accept proffered friendliness—demanding that general's recall, October 27th or 28th, 1899. 25. Report of the speech delivered by General Hutton to the officers of the Canadian Contingent in the Chateau Frontenac, Sunday, 29th October, 1999, against Colonel Hughes. 26. Letters of General Hutton to South African British Generals, against Colonel Hughes. 27. Copies of the reports furnished to the press of Canada, Great Britain, the United States and South Africa, against Colonel Hughes by General Hutton's agency, during November and December, 1899 and January and February, 1900. 28. The legal authority for General Hutton to write officially to South African Generals, without the sanction of the Minister of Militia, against Colonel Hughes. 29. Letter of Colonel Hughes from Upington in Gordonia, South Africa, about 30th March, 1900, to Honourable Dr. Borden, Minister of Militia, Canada, correcting errors, omissions, and misstatements ir General Hutton's brief as submitted to Parliament last session. 30. The authority under the law permitting General Hutton and Colonel Foster to use personal, unofficial, confidential and private correspondence in official returns. 31. The authority under the law permitting the G.O.C., General Hutton, to receive official correspondence from His Excellency the Governor General, through the Military Secretary. 32. A copy of the "notification to Lieutenant-Colonel Hughes that they, private letters, would be so submitted" by General Hutton, referred to in the letter of

Lieutenant-Colonel Pinault, March 16th, 1900. 33. The authority under the law forbidding a Canadian who chances to be a militia officer, not of the Permanent Corps, from volunteering to Great Britain to serve in South Africa. 34. The authority under the law authorizing General Hutton, as G. O. C., to reprimand a Canadian militia officer, not on duty, from volunteering to the Minister of Militia of Canada, to raise a corps for the service of Great Britain. 35. The legal authority for General Hutton, through Colonel Foster, vide letter of September 19th to Colonel Hughes, to use the language: -- "but as officer commanding a Battalion it would, I am sure, be quite impossible for any general to overlook the character of your letter (September 2nd), which from a military point of view, could only be considered as inconsistent with discipline." 36 The legal authority of Major General Hutton for stating (October 9, 1899), "No officer has the right to dispute the authority of the Major General Commanding as his superior officer, or to question his action; still less that of the Governor General, the representative of Her Majesty in Canada." 37. Reports or recommendations of General Hutton producing changes in the command of the R.C.R.1. in 1899. 38. Report of Colonel Herkimer showing that General Hutton declined to treat as official or public, a telegram and a letter written in his capacity as Major General to Colonel Herkimer, the General claiming he had the right to regard them not as official, but private, and that they were not binding on him. 39. The "authority" referred to in the letter of Colonel Hughes to General Hutton (vide D.O.C.,) September 2, 1900, in paragraphs (a.) to (g.) 40. The following letters and data: (a.) General Hutton to Minister of Militia, October, 26, 1899. (b.) Colonel Hughes to General Hutton, October 27, 1899. (c.) General Hutton (C.S.O.) to Colonel Hughes, October, 28, 1899. (d.) General Hutton (C.S.O.) to Colonel Otter re Lieutenant-Colonel Hughes going to South Africa, &c., October, 1899, and October, 29, 1899, and October 30, 1899. (e.) General Hutton to the Deputy Minister of Militia, November, 14, 1899. (f.) Telegram January 31, 1900, C.S.O., to Colonel Sam. Hughes, Cape Town, re Strathcona Horse. (g.) General Hutton to Minister of Militia, February

- 95. Return to an order of the House of Commons, dated 18th May, 1903, for copies of all papers, letters, telegrams or other documents, relating to the purchase of land for a drill shed in the town of Woodstock, N.B. And also copies of all papers, letters, telegrams or other documents, relating to the construction of a drill shed on said land. Presented 28th May, 1903.—Mr. Sproule.....Not printed.
- 96. Return to an order of the House of Commons, dated 29th May, 1903, for a copy of the Report of the Commissioners appointed to investigate an accident upon the Intercolonial Railway, near Windsor Junction, at 23 o'clock on 11th April, 1903. Presented 29th May, 1903.—Mr. Clarke....Not printed.
- 97. Return to an order of the House of Commons, dated 18th May, 1903, for a statement setting forth:
 1. The quantity of refined sugar imported into Canada from '1st January to 31st December, 1902.
 2. The quantity of raw sugar imported during the same period, and giving the name of the country whence such sugar was imported. Presented 1st June, 1903.—Mr. Marcil (Bonaventure).

Not printed.

98. Correspondence re winter steamers. Presented (Senate) 1st June, 1903, by Hon. R. W. Scott.

Not printed.

- 102. Return to an order of the House of Commons, dated 1st June, 1903, for statement showing: 1. The value of fruit shipped to Europe in cold storage in each of the calendar years 1897, 1898, 1899, 1900, 1901, 1902. 2. The value of fruit shipped in cooled chambers to Europe in seasons 1901 and 1902, respectively. 3. In what further steamers were cooling plants placed in the season of 1902, if any. 4. In what further steamers were mechanical ventilating plants placed in the season of 1902, if any. 5. How much money has the government advanced to date, as bonus or subsidy to steamship companies, to induce them to put in ventilating apparatus, to enable than to carry in better condition perishable-cargo, since 1896. 6. How much to induce them to put in cold storage plants, since 1896. 8. Tracings of temperatures, as recorded by thermographs placed on ocean steamers by officers of the government, (a) in cold storage chambers; (b) in cooled chambers; (c) in ventilated chambers, if any; (d) in other parts of steamers, if any, naming location. Presented 9th June, 1903.—Mr. Smith (Wentworth).......Not printed.
- 102a. Return to an address of the Senate, dated 26th and 28th August, 1903, for papers relating to the ventilation of space in steamships used for storage during transportation of perishable products, such as apples and cheese—in so far as the department of agriculture is concerned. Presented (Senate) 24th September, 1903.—Hon. Mr. Ferguson.
 Not printed.
- 104. Return to an address of the House of Commons, dated 30th March, 1903, for copies of all orders in council, and of all other documents and correspondence relating to the appointment of a commission instructed to secure a site for a dry dock in the port of Montreal; likewise of the instructions given regarding that subject, the reports that may have been made, etc. Presented 11th June, 1903.—Mr.

 Tarte Not printed.
- 106. Return to an order of the House of Commons, dated 15th April, 1903, for copies of all engineers' reports, plans, specifications, estimates and correspondence in reference to surveys made on French River and Lake Nipissing. Also copies of all reports and surveys recently made on the Ottawa and Culbute Rivers. Presented 11th June, 1903.—Mr. Murray.
 Not printed.
- 107. Return to an order of the House of Commons, dated 23rd March, 1903, for copies of all correspondence, letters, documents, specifications, plans concerning the deepening of the River Jésus, from the end of the isle to the end of the Pacific Bridge, on the said river, so as to allow the passage of vessels drawing five feet of water. Presented 11th June, 1903.—Mr. Desjardins......Not printed.

- 111. Return to an address, dated 1st June, 1903, for a statement showing, year by year, the quantity and value of pulp wood exported from the port of Three Rivers, from 1896 up to date; such statement to show the name of each exporter, as well as the quantity and value of the wood exported by each one, also year by year; and in the case of exporters not having declared the quantities to the customs officer, the statement to show the value by the cord upon which the total value has been based, as declared by the exporters. Presented (Senate) 15th June, 1903.—Hon. Mr. Landry....Not printed.
- 112. Return to an address, dated 1st May, 1903, for a copy of all documents whatsoever relating to the commutation of the sentence of death pronounced against Joseph A. Mathurin, including therein the report of the judge who presided at the trial, the permission of the judge for the production of such report having been previously obtained. Presented (Senate) 15th June, 1903.—Hon. Mr. Landry.

 Not printed.
- 113. Return to an order of the House of Commons, dated 19th June, 1903, for copies of certain estimates in connection with the Canadian Northern Railway, as follows:
 1. Approximate estimate of cost of line from Grandview to Edmonton-62 miles.
 2. Approximate estimate of cost of construction from 100 miles east of Prince Albert to Prince Albert.
 Presented 19th June, 1903.—Hon. A. G. Blair.
 Printed for both distribution and sessional papers.

- 116. Return to an address of the House of Commons, dated 11th May, 1903, for copies of all orders in council, memorials, letters, telegrams, and other correspondence, and all other documents and communications in writing, between the 1st day of January, 1897, and the 1st day of May, 1903, relating to, or concerning, or in any way having reference to the granting of provincial autonomy to the North-west Territories; or the creation of the said territories into a province, or provinces. Presented 26th June, 1903.—Mr. Borden (Halifax)....Printed for both distribution and sessional papers.
- 116a. Supplementary return to No. 116. Presented 24th July, 1903.

Printed for both distribution and sessional papers.

116b. Further supplementary return to No. 116. Presented 13th October, 1903.

Printed for both distribution and sessional papers.

- 117. Return to an order of the House of Commons, dated 30th March, 1903, of all sales of school lands in Manitoba and the North-west Territories since 1896, showing: 1. Date of sale. 2. Place where the sale occurred. 3. Name of auctioneer. 4. Total amount of purchase money. 5. Total amount paid at time of sale. 6. Total amount paid since time of sale. 7. Total amount still due for principal and interest, respectively. 8. Total amount of sale by each auctioneer. 9. Total amount paid to each auctioneer for his services. Presented 29th June, 1903.—Mr. Roche (Marquette). Not printed.

- 20. Return to an order of the House of Commons, dated 30th March, 1903, for copies of all papers, letters, telegrams, contracts, specifications, and correspondence of every description whatever, between the minister of public works, or any other member of the government, and the contractors,

- 122a. Return to an address of the House of Commons, dated 18th May, 1903, for copies of all letters addressed to the government by Rudolph Arbour, Phineas Viger, Vital Racette, Joseph Ed. Duhamel, Charlemagne Laurier, M.P., and all answers thereto, in respect to a new post office for the town of L'Assomption, in regard to the contract for the acquisition of a post office site. Also a copy of the contract of sale; copies of tenders for building said post office, and of all reports sent in by the architect, in reference to said site and new building. Presented 2nd July, 1903.—Mr. Monk.

- 127. Return to an order of the House of Commons, dated 1st June, 1903, for copies of all papers and documents connected with the enumeration of the parish of Kars, King's County, N.B., in the Census of 1901; including copies of all correspondence between the Rev. Joseph McLeod, D.D., and Census Commissioner Blue, in relation thereto. Presented 13th July, 1903.—Mr. Lancaster.

 Not wrinted.

- 131. Return to an order of the House of Commons, dated 22nd July, 1903, for a copy of the Report of the British Columbia Salmon Commission. Presented 22nd July, 1903.—Hon. J. R. Préfontaine.

- 132. Return to an order of the House of Commons, dated 24th July, 1903, covering map showing: 1. Odd sections finally reserved for the Qu'Appelle, Long Lake and Saskatchewan Railway and Steamboat Company for selection of its land grant. 2. Original tract reserved for same purpose, and also map showing: 3. Area available throughout the whole North-west Territories out of which the company was authorized to select its land grant, as per letter of 25th January, 1900, of the minister of the interior, with copy of such letter. Presented 24th July, 1903.—Mr. Sifton..........Not printed.

- 135. Return to an order of the House of Commons, dated 11th May, 1903, for copies of all reports, correspondence, petitions and papers that are to be found in the department of marine and [fisheries, or in any other department] concerning the construction and placing of fish-ladders in the Rivière du Nord, crossing the county of Two Mountains, from its confluence with the Ottawa River, at St. André, in the county of Argenteuil, to St. Jerome, in the county of Terrebonne, for the purpose of preventing the destruction of fish in the Rivière du Nord. Presented 24th July, 1903.—Mr. Ethier.
 Not printed.

- 141. Return to an order of the House of Commons, dated 1st June, 1903, giving: 1. The number of ties that have been issued in the sidings and on the main lines of the Intercolonial Railway; and charged to the capital account, for the years 1900-01 and 1901-02, and to the first of April, 1903.
 2. Also as to the number of ties purchased between the 30th June, 1902, and the first of April, 1903.

The list of names from whom purchased, and the quality and prices paid. 3. The number of ties that have been actually used in the track, between the 30th of June, 1902, and the first of April, 1903, and charged to ordinary maintenance. Presented 5th August, 1903.—Mr. Haggart.

Not printed

- 143. Return to an order of the House of Commons, dated 15th September, 1903, for copies of the report on the resources of the country between Quebec and Winnipeg along the line of the National Transcontinental Railway. Presented 15th September, 1903.—Sir Wilfrid Laurier.

Printed for both distribution and sessional papers.

144. Return to an address of the House of Commons, dated 18th May, 1903, for copies of the correspondence exchanged between the Dominion government and that of the province of Quebec regarding the following claims produced by the latter: 1. \$1,425,855, being the share of the province of Quebec in the indemnity paid by the United States government as a compensation for the advantages accorded to American fishermen. 2. \$490,000, indemnity due to the province of Quebec for leases and licenses granted by the federal government to fish in the interior and salt waters within the limits of the said province. Presented 11th September, 1903.—Mr. Lemieux.

Not printed.

- 146. Copy of correspondence respecting the arrangements entered into between the department of the interior and the North Atlantic Trading Company, for the promotion of emigration to Canada from the continent of Europe. Presented 16th October, 1903, by Hon. J. Sutherland... Not printed.

TABLES

OF THE

TRADE AND NAVIGATION

OF THE

DOMINION OF CANADA

FOR THE

FISCAL YEAR ENDED JUNE 30

1902

COMPILED FROM OFFICIAL RETURNS

PRINTED BY ORDER OF PARLIAMENT



OTTAWA
PRINTED BY S. E. DAWSON, PRINTER TO THE KING'S MOST
EXCELLENT MAJESTY
1902



To His Excellency the Right Honourable Sir Gilbert John Elliot, Earl of Minto, G.C.M.G., &c., &c., Governor General of Canada.

MAY IT PLEASE YOUR EXCELLENCY,-

The undersigned has the honour to present to Your Excellency the Tables of Trade and Navigation of the Dominion of Canada for the Fiscal Year ended June 30, 1902, as prepared from Official Returns and laid before me by the Commissioner of Customs.

All of which is respectfully submitted.

W. PATERSON,

Minister of Customs.

Ottawa, August 26, 1902.

Customs Department,
Ottawa, August 26, 1902.

Hon. William Paterson,
Minister of Customs.

I have the honour to hand you the annual statement of the Trade and Navigation of the Dominion of Canada for the fiscal year ended June 30, 1902.

I have the honour to be, Sir,
Your obedient servant,

JOHN McDOUGALD,

Commissioner of Customs.

INDEX TO TABLES.

NUMBER OF STATEMENT.	Subject.	Description.	PAGE PART I.
		PART I.	
		Comparative Tables.	
1	Imports and Exports	Total Exports, Imports, Goods entered for Consumption and Duty collected from 1868 to 1902	1
2	Aggregate Trade	Total Trade (entered for Consumption and Exported) by Coun-	
3	11 11	tries, 1873 to 1902. Total Trade, Imports and Exports, 1868 to 1902	2 3
4	Exports	Total Exports by Countries, 1873 to 1902	4
5 6	Revenue	Total Duty Collected by Countries, 1873 to 1902	5 6
7	" percentage	Percentage of Duty on Imports, percentage expense of collec-	0
0	T	tion, 1868 to 1902	7
8	Imports and Exports	Comparative Statement of Imports and Exports, showing per-	8
9		centage excess of Imports over Exports, &c., 1868 to 1902. Comparative Statement by Ports, Exports, Imports entered	0
		for Consumption, 3 years	10
10	11 11	for Consumption, 3 years. Comparative Statement, Exports, Imports entered for Con-	20
11	" "	sumption by Provinces, 3 years	24
12	tt 11	Articles exported from principal Ports	38
13	Shipping	Total Vessels built, registered and sold, and Total Tonnage	
		entered Inwards and Outwards since Confederation	56
	,	Tables for Fiscal Year 1902.	
14	Revenue :	Statement of Customs Duties collected at each Port and Out-	
15	Imports	port, 1902 Summary Statement, Dutiable, 1902.	57 74
15		Free 1902	138
16		Statement of Imports from Countries embraced in the British	100
1.7		Empire and other Countries, 1902	155
17 18		Statement of Goods entered for Consumption, 1901 and 1902.	163
10	"	Statement, by Countries, of Articles Imported in 1902 under French Treaty.	171
19		Statement of Imports from the West Indies, 1902	175
20	Imports and Exports	Dominion Abstract value of Imports by Countries, 1902 (Du-	170
21	Imports	tial le and Free) and Exports (Home and Foreign products) Abstract by Countries value of Goods Imported and entered	176
21		for Consumption 1902	178
22	Exports	Abstract by Countries value of Exports from Canada, 1902	180
23		Summary Statement of Exports, showing Home and Foreign	. 184
24		produce	194
25		Statement of Exports to Countries embraced in the British	
96	Town outs and Thomas	Empire and all other Countries	204
26	Imports and Exports	Value of Goods Imported and Exported via United States Ports, 1902	212
27	Warehousing	Statement of the Value of Goods remaining in Warehouse,	23.2
90		1900, 1901 and 1902	213
28 29	Transhipment	Statement of Transhipment trade at Montreal	214 220
, and	amporto and maporto	, value of Goods Imported and Exported via by, Dawrence	240

2-3 EDWARD VII., A. 1903

INDEX TO TABLES—Concluded.

NUMBER OF STATEMENT.	Subject.	Description	Page. Part II.
5		PART II.	
1 2 3	General Exports Shipping """"""""""""""""""""""""""""""""""""	by Countries. Abstract by Countries of Total Exports. Statement of Vessels entered Inward from Sea, by Ports and Outports. Abstract by Countries of Vessels entered Inwards from Sea. Statement of Vessels entered Outwards for Sea, by Ports and Outports. Abstract by Countries of Vessels entered Outwards for Sea. Summary Statement of Sea-going Vessels entered and cleared by Ports. Statement of the Nationalities of Sea-going Vessels. Summary of Sea-going Vessels entered Inwards and Outwards. Summary Statement of all Vessels arrived and departed	2 262 320 322 378 386 396 396 396 404 406 407 408
15	tt	Trade with each Country by Ports and Nationalities of Vessels, Outwards	448
16 17 18 19	et	Summary Statement of Vessels Outwards for Sea, by Countries and Nationalities Statement of intercourse by Inland Navigation, between Canada and United States, Inwards. Statement of intercourse by Inland Navigation, between Canada and United States, Outwards. Summary Statement of Inland Navigation, Inwards and Outwards. Statement of Vessels employed in the Coasting Trade.	484 485 490 494 495
20 21	11	harfly and an alat and	508

EXPLANATORY NOTES.

- In General Statement No. 1 (Pt. ii) of Imports and Goods entered for Consumption,
 The term "Entered for Consumption" is the technical term in use at the customhouse, and does not imply that the goods have been actually consumed in Canada,
 but that they have passed into the possession of the importer and that duty has
 been paid on that portion liable for duty.
 - The value of goods imported is governed by Section 58 of the Customs Act, which provides that the value of imported goods subject to ad valorem duty "shall be the fair market value thereof, when sold for home consumption, in the principal markets of the country whence and at the time when the same were exported direct to Canada."
- In General Statement No. 3 (Pt. ii) of Exports, The term "The Produce of Canada" includes all imported articles which have been changed in form or enhanced in value by further manufacture in Canada, such as sugar refined in Canada from imported raw sugar, flour ground from imported wheat, and articles constructed or manufactured from imported materials.
 - "Goods not the produce of Canada" shows the exports of foreign goods which had been previously imported.
 - Under the Regulations commencing the 1st July, 1900, all *Export* entries are delivered at the "frontier port of exit," and the totals thereof are credited to the respective ports where the goods pass outwards from Canada. In view of the more complete returns obtained under this system the additions heretofore made to the export statistics (prior to 1st July, 1900) under the head of "Short returns" are now omitted.
 - In this Report, the tables of imports and exports at the several ports of entry indicate that merchandize of the value stated was entered inwards or passed outwards at the ports mentioned, but do not imply that the imports were all for consumption at such ports or that the exports originated there.
 - The trade by Countries, with the Dominion as a whole, is recorded in the General Statements of Imports and Exports.
 - The value of "Goods the Produce of Canada" is their value at the time of exportation at the ports of Canada whence shipped.
 - The value of "Goods not the Produce of Canada" is the actual cost of such goods.
 - The initals N.E.S. mean "not elsewhere specified."
 - N.O.P. mean "not otherwise provided for."
 - The expression "Ton" means two thousand pounds, and "Cwt." one hundred pounds.
 - "Standard hundred" when applied to deals, means 2,750 feet board measure.
 - "Ton," applied to square timber, means 40 cubic feet.
 - In the shipping tables the tonnage is given in net tons.

and the state of t

ERRATA.

rage	32,	part 11.	Cocoanut desiccated, ac., for D. w. Indies read B. E. Indies.
"	100	"	Plate glass; instead of 2 ft. read 25 ft.
			C

" 198 " Sausage casings, N.E.S., total duty; for \$4,089.85 read \$11,089.85.

" 304 " Tin plates; omit "Nos. 9, 12 and 13 gauge."

" 318 " Other miscellaneous, total imports; for 30,725 read 66,570.

TABLES

OF THE

TRADE AND NAVIGATION

PART 1.

No. 1.—Value of total Exports, Imports and Goods entered for consumption in the Dominion, with the duty collected thereon, for the undermentioned years:

		Total Exports.	Total Imports.	Entered for Consumption.	Duty.
		\$	\$	\$	\$ cts.
Fiscal year ended June 30,	1868	57,567,888	73,459,644	71,985,306	8,819,431 63
do do	1869	60,474,781	70,415,165	67,402,170	8,298,909 71
do do	1870	73,573,490	74,814,339	71,237,603	9,462,940 44
do do	1871	74,173,618	96,092,971	86,947,482	11,843,655 75
do do	1872	82,639,663	111,430,527	107,709,116	13,045,493 50
do do	1873	89,789,922	128,011,281	127,514,594	13,017,730 17
do do	1874	89,351,928	128,213,582	127,404,169	14,421,882 67
do do	1875 1876	77,886,979 80,966,435	123,070,283	119,618,657	15,361,382 12
do do do	1877	75,875,393	$93,210,346 \\ 99,327,962$	94,733,218 96,300,483	12,833,114 48
do do	1878	79,323,667	93,081,787	91,199,577	12,548,451 09
do do	1879	71,491,255	81,964,427	80,341,608	12,795,693 17 12,939,540 66
do do	1880	87,911,458	86,489,747	71,782,349	14,138,849 22
do do	1881	98,290,823	105,330,840	91,611,604	18,500,785 97
do do	1882	102,137,203	119,419,500	112,648,927	21,708,837 43
do do	1883	98,085,804	132,254,022	123,137,019	23,172,308 97
do do	1884	91,406,496	116,397,043	108,180,644	20,164,963 37
do do	1885	89,238,361	108,941,486	102,710,019	19,133,558 99
do do	1886	85,251,314	104,424,561	99,602,694	19,448,123 70
do do	1887	89,515,811	112,892,236	105,639,428	22,469,705 83
do do	1888	90,203,000	110,894,630	102,847,100	22,209,641 53
do do	1889	89,189,167	115,224,931	109,673,447	23,784,523 23
do do	1890	96,749,149	121,858,241	112,765,584	24,014,908 07
do do	1891	98,417,296	119,967,638	113,345,124	23,481,069 13
do do	1892	113,963,372	127,406,068	116,978,943	20,550,581 53
do do	1893	118,564,352	129,074,268	121,705,030	21,161,710 93
do do	1894	117,524,949	123,474,940	113,093,983	19,379,822 32
do do	1895	113,638,803	110,781,682	105,252,511	17,887,269 47
do do	1896	121,013,852	118,011,508	110,587,480	20,219,037 32
do do	1897	137,950,253	119,218,609	111,294,021	19,891,996 77
do do	1898	164,152,683	140,323,053	130,698,006	22,157,788 49
do do	1899	158,896,905	162,764,308	154,051,593	25,734,228 75
do do	1900	191,894,723	189,622,513	180,804,316	28,889,110 13
do do	1901	196,487,632	190,415,525	181,237,988	29,106,979 89
do do	1902	211,640,286	212,270,158	202,791,595	32,425,532 31

2-3 EDWARD VII., A. 1903

No. 2.—Aggregate Trade of the Dominion by Countries on the basis of Goods entered for Consumption and Exported.

Fiscal Year ended June 30.	Great Britain.	United States.	France.	Germany	. Spain.	Portugal	. Italy.	Holland.
1874	7,256,123 12,988,727 19,670,030 16,639,690 17,499,735 16,151,978 12,526,098	\$9,808,204 90,524,060 90,524,060 78,003,492 77,087,914 73,876,437 70,904,720 62,696,857 73,570,337 96,229,763 97,701,056 89,333,366 89,333,366 89,333,366 89,135,913 94,059,844 92,814,783 91,053,913 94,059,844 92,814,783 92,125,599 102,144,986 95,932,197 103,022,434 111,022,513 111,022,513 124,410,926 138,140,687 178,463,401 178,463,401 178,463,401 178,463,401	\$ 2,655,195 2,569,712 2,154,065 2,394,812 1,730,062 1,754,304 2,247,066 1,928,670 2,294,043 2,922,931 2,934,210 2,160,804 2,233,890 2,509,581 2,415,001 2,642,557 2,562,893 2,884,154 3,081,950 2,920,456 3,392,482 3,292,047 5,743,272 6,979,352	\$ 1,176,47 1,022,42 839,44 608,35 404,91 521,58 552,99 532,02 1,019,19 1,633,11 1,942,85 2,171,34 2,408,82 3,672,98 3,563,10 3,836,17 4,286,13 4,336,23 4,576,22 7,887,59 7,421,13 6,688,99 7,538,80 7,421,46 9,613,02 10,099,40	8	\$ 266,188 294,007 236,790 199,195 175,425 145,941 161,258 201,656 243,199 240,235 227,096 301,927 238,100 291,811 191,148 155,475 135,488 126,465 115,921 88,265 82,337 135,159 92,937 187,801 181,707	236,296 214,366 5 183,199 5 242,942 205,171 205,171 234,723 256,841 255,712 255,712 215,298 245,560 233,816 244,545 322,499 245,560 233,816 244,545 322,808 322,808 324,908,339 26661,403 31,511,631 415,919 287,676 287,676	271,048 260,503 297,895 296,860 266,764 210,288 273,837 440,944 613,241 324,800 333,977 361,879 309,920 332,169 414,302 423,309 404,532 461,67 656,427 625,764 348,164 436,980 480,531 750,486 872,941 767,781
1902 10	66,526,283	192,012,434	8,061,042	13,515,74		234,874		
Fiscal Year ended June 30.	Belgium.	New- foundland	West Indies.	South America.	China and Japan.	Switzer- land.	Other Countries.	Total.
1873 1874 1875 1876 1876 1877 1878 1879 1880 1881 1882 1883 1884 1885 1886 1887 1888 1889 1890 1891 1892 1893 1894 1895 1896 1897 1898 1899 1900 1901 1902	534,153 337,674 374,880 318,724 805,692 219,461 887,897 671,267 645,568 6611,112 746,528 551,645 507,800 505,496 763,146 728,120 573,244 1,268,551 1,258,692 693,019 1,018,789 1,518,218 2,204,654 3,166,136	1,791,496 1,655,400 2,218,911 2,503,963 3,247,903 3,633,154 3,065,046 2,333,721 2,144,874 2,632,184 2,335,323 2,804,748 2,886,067	\$ 1,163,425 6,086,529 6,189,910 5,291,433 5,081,667 4,397,996 4,753,099 6,489,257 6,962,516 7,494,291 6,726,486 5,698,057 5,266,042 4,017,593 5,870,149 6,138,109 5,808,189 6,360,926 7,638,846 7,390,377 7,121,172 8,681,622 4,707,243 4,322,230 3,829,346 4,328,9346 4,398,902 4,707,677 5,472,747	\$ 1,701,633 1,686,508 1,064,593 975,762 656,591 669,804 745,830 1,073,421 1,369,731 2,314,779 2,954,628 2,756,371 2,802,042 2,111,029 2,625,066 2,437,240 1,782,950 1,905,346 2,264,677 1,610,470 2,063,145 2,063,145 2,026,085 2,505,195 2,631,635 2,2423,994 2,567,278 3,440,987	\$ 1,709,856 1,263,728 694,472 971,314 455,755 486,244 505,513 931,457 1,430,734 1,635,717 1,750,642 1,970,541 2,528,369 2,495,703 2,819,584 2,261,155 2,048,712 2,161,816 2,202,102 3,300,108 2,766,712 3,065,768 2,906,574 3,300,331 2,829,890 3,194,849 2,749,759 3,149,591 2,555,462	\$ 120,514 130,674 116,128 56,168 69,066 61,178 94,781 94,225 141,789 268,093 336,040 242,380 217,666 203,085 219,777 194,938 166,905 316,923 244,319 193,033 258,464 276,065 260,040 332,405 223,192 357,003 571,526 603,397 780,183	\$ 1,099,998 927,743 1,153,082 1,764,483 1,471,734 1,366,532 1,291,709 1,314,429 1,644,170 2,134,932 1,706,595 2,078,676 1,989,280 2,363,014 2,841,913 2,016,480 3,167,496 3,162,393 3,685,842 5,168,657 4,465,666 4,220,266 3,059,444 5,882,830 4,201,156 5,215,018 6,726,787 7,113,487 11,161,301	\$ 217,304,516 216,756,097 197,505,636 175,699,653 172,175,876 170,523,244 151,832,863 159,693,807 189,902,427 214,786,130 221,222,823 199,587,140 191,948,380 184,854,008 195,155,239 193,050,100 198,362,814 209,514,733 211,762,420 230,942,318 240,269,382 230,618,932 218,891,314 231,601,332 249,244,274 294,850,689 312,948,498 372,699,039 377,725,620 414,431,881

No. 3.—Showing the grand aggregate trade from 1868 to 1901, inclusive, on the basis of "Total Exports and Imports."

			Grand total,
$Y_{ m EARS}$.	Total Exports.	Total Imports.	Imports and Exports
	\$	s	\$
1868	57,567,888	73,459,644	131,027,532
.869	60,474,781	70,415,165	130,889,946
.870	73,573,490	74,814,339	148,387,829
871	74,173,618	96,092,971	170,266,589
872	82,639,663	111,430,527	194,070,190
873	89,789,922	128,011,281	217,801,203
874	89,351,928	128,213,582	217,565,510
875	77,886,979 80,966,435	123,070,283	200,957,262
876	75,875,393	93,210,346 99,327,962	174,176,781 $175,203,355$
877	79,323,667	93,081,787	175,205,350
879	71,491,255	81,964,427	153,455,682
880	87,911,458	86,489,747	174,401,208
881	98,290,823	105,339,840	203,621,663
882	102,137,203	119,419,500	221,556,703
883	98,085,804	132,254,022	230,339,826
884	91,406,496	116,397,043	207,803,539
885	89,238,361	108,941,486	198,179,847
886	85,251,314	104,424,561	189,675,875
887	89,515,811	112,892,236	202,408,047
888	90,203,000	110,894,630	201,097,630
889	89,189,167 96,749,149	115,224,931	204,414,098
890	98,417,296	121,858,241 119,967,638	218,607,390
892	113,963,375	127,406,068	218,384,934 241,369,443
893	118,564,352	129,074,268	247,638,620
894	117,524,949	123,474,940	240,999,889
895	113,638,803	110,781,682	224,420,485
896	121.013,852	118,011,508	239,025,360
897	137,950,253	119,218,609	257,168,862
898	164,152,683	140,323,053	304, 475, 736
899	158,896,905	162,764,308	321,661,213
900	191,894,723	189,622,513	381,517,236
901	196,487,632	190,415,525	386,903,157
902	211,640,286	212,270,158	423,910,444
Total for thirty-five years	3,675,238,714	4,150,549,821	7,825,788,535

Excess of imports over exports since Confederation, \$475,311,107. Average per year, \$13,580,317.

2-3 EDWARD VII., A. 1903

No. 4.—Value of Exports, by Countries.

Fiscal	Great	United	Umamas		C	- C	Doutson	Ta . I	77.11 3
year ended June 30.	Britain.	States.	France	·	Germany	Spain.	Portuga	d. Italy.	Holland.
o une so.									
	\$	\$	\$		S	. \$	S	\$	S
1873	38,743,848	42,072,52	6 31,9	907	76,553			6 177,232	13,142
1874	45,003,882	$2 \mid 36,244,31$	1 267.9	219	65,511	96	0 193.46	$3 \mid 190,211$	14,905
1875	40,032,902			767	91,019	7,30	0 170,78	4 170,408	28,724
1876	40,723,477		9 553,3	135	125,768	9,41	$7 \mid 127,54$	0 142,787	30,816
1877	41,567,469		5 319,3	330	34,324 $122,254$	62,65	$9 \mid 129,96$		94,303
1878	45,941,539			391	122,254	47,81	$6 \mid 104,02$		
1879	36,295,718	27,165,50	714,8	5/0	112,090	50,59	$6 \mid 135,74$	8 148,472	9,713
1880	45,846,062	33,349,90		529	82,237 84,932	60,72	7 165,88		
1881	53,571,570		1 825,5	579	159 114	46,65			
1882 1883	45,274,461 47,145,217	41,668,72	617	730	153,114 $133,697$	$\begin{bmatrix} 1 & 108,08 \\ 1 & 164,92 \end{bmatrix}$	$\begin{bmatrix} 2 & 149,74 \\ 5 & 179,84 \end{bmatrix}$	$\begin{vmatrix} 4 & 163,755 \\ 3 & 218,113 \end{vmatrix}$	365,198 27,599
1884	43,736,227	38,840,54		955	195,575	144,09	$\begin{bmatrix} 2 & 173,84 \\ 172,25 \end{bmatrix}$	2 247,151	15,500
1885	41,877,705		303,3	309	264,075				24,094
1886	41,542,629	36,578,76	534,	363	253,298	53,07		108,601	7,587
1887	44,571,846	31,660,19	99 341,	531	437,536	72,02	0 146,52		
1888	40,084,98	42,572,00	397,	773	198,543	52,31	7 155,82		
1889	38,105,120	$3 \mid 43,522,40$	397,3 34 334,5	210	143,603	$3 \mid 13,52$	$26 \mid 166,02$	60,062	1,222
1890	48,353,69	4 + 40,522,81	$0 \mid 278,$	552 +	507,143	69,78	8 207.77	7 81,059	1,042
1891	49,280,858	3 41,138,69		734	532,142		0 120,61	.1 90,999	14,741
1892	64,906,549		367,	039	942,698				
1893	64,080,493	3 43,923,01	264,	047	750,461	44,38	83,00	87,387	282,569
1894	68,538,850		10 544,9 76 335,5	980	2,046,052	2 56,27	79,36	109,188	
1895 1896	61,856,996 66,690,288				626,976 $757,531$				$ \begin{array}{c ccccccccccccccccccccccccccccccccccc$
1897	77,227,50	2 49,373,47		898	1,045,432	2 50,45		$\begin{vmatrix} 50,758 \\ 108,627 \end{vmatrix}$	
1898	104,998,81	3 45,705,33	36 1,025,	262	1,837,448		5 87,88		
1899	99,091,85			722	2,219,569		8 29,64	125,263	372,548
1900	107,736,368		23 1,374,	770	1,715,903	86,48	66 115,01	260,450	188,199
1901	105,328,95		30 1,581,		2.141.552	$2 \mid 155.33$			
1902	117,320,22	1 71,197,68	34 1,388,	848	2,692,578	8 161,82			320,241
			1			1		/	
				(1 1	
Fiscal	70.1.1	New-	West	s	outh	China		Other	m
year ended	Belgium.	New- foundland.	West Indies.		outh	and	Australia.	Other Countries.	Total.
	Belgium.	New- foundland.			outh nerica.		Australia.		Total.
year ended		foundland.	Indies.		nerica.	and Japan.		Countries.	
June 30.	\$	foundland.	Indies.	An	nerica.	and Japan.		Countries.	
year ended June 30.	\$ 17,754	foundland. \$ 2,800,555	Indies. \$ 3,988,493	An	s 8285,434	and Japan. \$ 46,466	\$ 41,822	Countries. \$ 277,954	\$ 89,789,922
year ended June 30. ————————————————————————————————————	\$ 17,754 240,494	\$ 2,800,555 1,569,079	\$ 3,988,493 3,778,796	1,2 1,2	\$ 285,434 212,978	and Japan. \$ 46,466 39,222	\$ 41,822 98,733	Countries. \$ 277,954 432,171	\$ 89,789,922 89,351,928
year ended June 30. 1873 1874 1875	\$ 17,754 240,494 59,563	\$ 2,800,555 1,569,079 1,901,831	\$ 3,988,493 3,778,796 3,945,506	1,2 1,2 1,2	s 285,434 212,978 285,797	and Japan. \$ 46,466 39,222 37,046	\$ 41,822 98,733 181,938	Countries. \$ 277,954 432,171 349,411	\$ 89,789,922 89,351,928 77,886,979
year ended June 30. ————————————————————————————————————	\$ 17,754 240,494 59,563 13,825	\$ 2,800,555 1,569,079 1,901,831 1,900,891	\$ 3,988,493 3,778,796 3,945,506	1,2 1,2 1,2 7	s 385,434 212,978 85,797 688,209	and Japan. \$ 46,466 39,222 37,046 23,075	\$ 41,822 98,733 181,938 79,643	Countries. \$ 277,954 432,171 349,411 938,273	\$ 89,789,922 89,351,928 77,886,979 80,966,435
year ended June 30. ————————————————————————————————————	\$ 17,754 240,494 59,563 13,825 66,912 49,998	\$ 2,800,555 1,569,079 1,901,831 1,900,891 2,112,106	\$ 3,988,493 3,778,796 3,945,506 3,675,320 3,788,858	1,2 1,2 1,2 7 6 6	\$285,434 212,978 785,797 688,209 551,625	and Japan. \$ 46,466 39,222 37,046 23,075 37,149	\$ 41,822 98,733 181,938 79,643 185,610	Countries. \$ 277,954 432,171 349,411 938,273 836,151	\$ 89,789,922 89,351,928 77,886,979 80,966,435 75,875,393
year ended June 30. 1873 1874 1875 1876 1877	\$ 17,754 240,494 59,563 13,825 66,912 49,998	\$ 2,800,555 1,569,079 1,901,831 1,900,891 2,112,106 2,094,682	\$ 3,988,493 3,778,796 3,945,506 3,675,320 3,788,858 3,414,147	1,2 1,2 1,2 7 6 6 6	885,434 212,978 885,797 888,209 851,625	and Japan. \$ 46,466 39,222 37,046 23,075 37,149 102,568	\$ 41,822 98,733 181,938 79,643 185,610 370,723	Countries. \$ 277,954 432,171 349,411 938,273 836,151 651,655	\$9,789,922 89,351,928 77,886,979 80,966,435 75,875,398 79,323,667
year ended June 30. 1873	\$ 17,754 240,494 59,563 13,825 66,912	\$ 2,800,555 1,569,079 1,901,831 1,900,891 2,112,106	\$ 3,988,493 3,778,796 3,945,506 3,675,320 3,788,858	1,2 1,2 1,2 7 6 6 6 7	\$285,434 212,978 785,797 688,209 551,625	and Japan. \$ 46,466 39,222 37,046 23,075 37,149	\$ 41,822 98,733 181,938 79,643 185,610	Countries. \$ 277,954 432,171 349,411 938,273 836,151	\$ 89,789,922 89,351,928 77,886,979 80,966,435 75,875,393
year ended June 30. 1873	\$ 17,754 240,494 59,563 13,825 66,912 49,998 40,430 688,811 258,433	\$ 2,800,555 1,569,079 1,901,831 1,900,891 2,112,106 2,094,682 1,641,417 1,510,300	\$ 3,988,493 3,778,796 3,945,506 3,675,320 3,788,858 3,414,147 3,500,670 3,544,103 3,147,369	1,2 1,2 1,2 7 6 6 6 7 7	8 285,434 112,978 185,797 188,209 151,625 154,357 141,442 189,940 132,111	and Japan. \$ 46,466 39,222 37,046 23,075 37,149 102,568 56,551 37,546 19,761	\$ 41,822 98,733 181,938 79,643 185,610 370,723 290,762 133,901 146,363	Countries. \$ 277,954 432,171 349,411 938,273 836,151 651,655 587,270 616,829 580,881	\$ 89,789,922 89,351,928 77,886,979 80,966,435 75,875,393 79,323,667 71,491,255 87,911,458 98,290,823
year ended June 30. 	\$ 17,754 240,494 59,563 13,825 66,912 49,998 40,430 688,811 258,433 142,358	\$ 2,800,555 1,569,079 1,901,831 1,900,891 2,112,106 2,094,682 1,641,417 1,510,300 1,523,469 1,974,923	\$ 3,988,493 3,778,796 3,945,506 3,675,320 3,788,858 3,414,147 3,500,670 3,544,103 3,147,369 2,905,572	1,2 1,2 1,2 7 6 6 6 7 7 7 7	\$ 285,434 212,978 285,797 388,209 351,625 354,357 41,442 32,111 341,162	and Japan. \$ 46,466 39,222 37,046 23,075 37,149 102,568 56,551 37,546 19,761 106,675	\$ 41,822 98,733 181,938 79,643 185,610 370,723 290,762 139,901 146,363 340,608	Countries. \$ 277,954 432,171 349,411 938,273 836,151 651,655 587,270 616,829 580,881 655,267	\$ 89,789,922 89,351,928 77,886,979 80,966,435 75,875,393 79,323,667 71,491,255 87,911,458 98,290,823 102,137,203
year ended June 30. 1873	\$ 17,754 240,494 59,563 13,825 66,912 49,998 40,430 688,811 258,433 142,358	\$ 2,800,555 1,569,079 1,901,831 1,900,891 2,112,106 2,094,682 1,641,417 1,510,300 1,523,469 1,974,923 2,187,338	\$ 3,988,493 3,778,796 3,945,506 3,675,320 3,788,858 3,414,147 3,500,670 3,544,103 3,147,369 2,995,572 3,125,031	1,2 1,2 1,2 1,2 6 6 6 7 7 7 7 7 7 1,4	\$285,434 212,978 885,797 885,797 851,625 554,357 41,442 89,940 732,111 941,162 189,957	and Japan. \$ 46,466 39,222 37,046 23,075 37,149 102,565 56,551 37,546 19,761 106,675 105,388	\$ 41,822 98,733 181,938 79,643 185,610 370,723 290,762 139,901 146,363 340,608 375,065	S 277,954 432,171 349,411 938,273 836,151 651,655 587,270 616,829 580,881 655,267 451,473	\$ 89,789,922 89,351,928 77,886,970 80,966,435 75,875,393 79,323,667 71,491,255 87,911,458 98,290,823 102,137,203 98,085,804
year ended June 30. 1873	\$ 17,754 240,494 59,563 13,825 66,912 49,998 40,430 688,811 258,433 142,358	\$ 2,800,555 1,569,079 1,901,831 1,900,891 2,112,106 2,094,682 1,641,417 1,510,300 1,523,469 1,974,923 2,187,338 1,920,450	Indies. 3,988,493 3,778,796 3,945,506 3,675,320 3,788,858 3,414,147 3,500,670 3,544,103 3,147,369 2,995,572 3,125,031 3,119,569	1,2 1,2 1,2 1,2 6 6 6 7 7 7 7 7 7 7 1,4 1,2	\$285,434 112,978 (85,797 888,209 551,625 554,357 (41,442 (89,940 (32,111 941,162 189,957 277,383	and Japan. \$46,466 39,222 37,046 23,075 37,149 102,568 56,551 37,546 19,761 106,675 105,388 60,979	\$ 41,822 98,733 181,938 79,643 185,610 370,723 290,762 139,901 146,363 340,608 375,065 502,181	Countries. \$ 277,954 432,171 349,411 938,273 836,151 651,655 587,270 616,829 580,881 655,267 451,473 496,264	\$ 89,789,922 89,351,928 77,886,979 80,966,435 75,875,393 79,323,667 71,491,255 87,911,458 98,290,823 102,137,203 98,085,804 91,406,496
year ended June 30.	\$17,754 240,494 59,563 13,825 66,912 49,998 40,430 688,811 258,433 142,358 195,705 287,378 72,385	\$ 2,800,555 1,569,079 1,901,831 1,900,891 2,112,106 2,094,682 1,641,417 1,510,300 1,523,469 1,974,923 2,187,338 1,920,450 1,670,968	\$ 3,988,493 3,778,796 3,945,506 3,675,320 3,788,558 3,414,147 3,500,670 3,544,103 3,147,369 2,995,572 3,125,031 3,119,569 2,535,283	1,2 1,2 1,2 7 6 6 6 7 7 7 7 7 1,4 1,2 1,4	\$85,434 285,434 285,797 885,797 888,209 551,625 554,357 41,442 89,940 332,111 941,162 89,957 277,383 161,206	and Japan. \$46,466 39,222 37,046 23,075 37,149 102,568 56,551 37,546 19,761 106,675 105,388 60,979 29,918	\$ 41,822 98,733 181,938 79,643 185,610 370,723 290,762 139,901 146,363 340,608 373,065 502,181 415,887	Countries. \$ 277,954 432,171 349,411 938,273 836,151 651,655 587,270 616,829 580,881 655,267 451,473 496,264 383,822	\$ 89,789,922 89,351,928 77,886,979 80,966,435 75,875,393 79,323,667 71,491,255 87,911,458 98,290,823 102,137,203 98,085,804 91,406,496 89,238,361
year ended June 30. 1873	\$ 17,754 240,494 59,563 13,825 66,912 49,998 40,480 688,811 258,433 142,358 195,705 287,378 72,385 6,565	\$ 2,800,555 1,569,079 1,901,831 1,900,891 2,112,106 2,094,682 1,641,417 1,510,300 1,523,469 1,974,923 2,187,338 1,920,450 1,670,968 1,754,980	\$ 3,988,493 3,778,796 3,945,506 3,675,320 3,788,858 3,414,147 3,500,670 3,544,103 3,147,369 2,995,572 3,125,031 3,119,569 2,535,283 2,121,570	1,2 1,2 1,2 7 6 6 6 7 7 7 7 7 1,4 1,2 1,4 1,0	\$35,434 112,978 885,797 885,797 888,209 51,625 54,357 41,442 89,940 732,111 141,162 189,957 777,383 161,206	and Japan. \$46,466 39,222 37,046 23,075 37,149 102,568 56,551 37,546 19,761 106,675 105,388 60,979 29,918 63,118	\$ 41,822 98,733 181,938 79,643 185,610 370,723 290,762 139,901 146,363 340,608 375,065 502,181 415,877 250,960	Countries. \$ 277,954 432,171 349,411 938,273 836,151 651,655 587,270 616,829 580,881 655,267 451,473 496,264 383,822 711,315	\$89,789,922 89,351,928 77,886,979 80,966,435 75,875,393 79,323,667 71,491,255 87,911,458 98,290,823 102,137,203 98,085,804 91,406,496 89,238,361 85,251,314
year ended June 30. 1873	\$ 17,754 240,494 59,563 13,825 66,912 49,998 40,430 688,811 258,433 142,358 195,705 287,378 72,385 6,565 223,729	\$ 2,800,555 1,569,079 1,901,831 1,900,891 2,112,106 2,094,682 1,641,417 1,510,300 1,523,469 1,974,923 2,187,338 1,920,450 1,670,968 1,754,980 1,718,604	Indies. 3,988,493 3,778,796 3,945,506 3,675,320 3,788,858 3,414,147 3,500,670 3,544,103 3,147,369 2,995,572 3,125,031 3,119,569 2,535,283 2,121,570	1,2 1,2 1,2 1,2 6 6 6 7 7 7 9 1,4 1,2 1,4 1,6 1,4	nerica. \$\\$\\$\\$\\$\\$\\$\\$\\$\\$\\$\\$\\$\\$\\$\\$\\$\\$\\$	and Japan. \$46,466 39,222 37,046 23,075 37,149 102,568 56,551 37,546 19,761 106,675 105,388 60,979 29,918 63,118 69,196	\$ 41,822 98,733 181,938 79,643 185,610 370,723 290,762 139,901 146,363 340,608 375,065 502,181 415,887 259,960 269,471	Countries. \$ 277,954 432,171 349,411 938,273 836,151 651,655 587,270 616,829 580,881 655,267 451,473 496,264 383,822 711,315 362,540	\$ 89,789,922 89,351,928 77,886,979 80,966,435 75,875,393 79,323,667 71,491,255 87,911,458 98,290,823 102,137,203 98,085,804 91,406,496 89,238,361 85,251,314 89,515,811
year ended June 30. 1873	\$17,754 240,494 59,563 13,825 66,912 49,998 40,480 688,811 258,433 142,358 195,705 287,378 72,385 6,565 223,729 17,057	\$ 2,800,555 1,569,079 1,901,831 1,900,891 2,112,106 2,094,682 1,641,417 1,510,300 1,523,469 1,974,923 2,187,338 1,920,450 1,670,968 1,754,980 1,718,604 1,523,827	\$ 3,988,493 3,778,796 3,945,506 3,675,320 3,788,858 3,414,147 3,500,670 3,544,103 3,147,369 2,995,572 3,125,031 3,119,569 2,535,283 2,121,570 2,075,411 2,601,486	1,21,21,21,21,21,21,21,1,41,1,51,1,51	\$85,484 112,978 185,797 188,209 151,625 154,357 141,442 189,957 277,383 161,206 110,034 1126,660 110,637	and Japan. \$46,466 39,222 37,046 23,075 37,149 102,568 56,551 37,546 19,761 106,675 105,388 60,979 29,918 63,118 69,196 132,448	\$ 41,822 98,733 181,938 79,643 185,610 370,723 290,762 139,901 146,363 340,608 375,065 502,181 415,887 250,960 269,471 446,019	Countries. \$ 277,954 432,171 349,411 938,273 836,151 651,655 587,270 616,829 580,881 655,267 451,473 496,264 496,264 496,264 496,265	\$ 89,789,922 89,351,928 77,886,979 80,966,435 75,875,393 79,323,667 71,491,255 87,911,458 98,290,823 102,137,203 98,085,504 91,406,496 89,238,361 85,251,314 89,515,811 90,203,000
year ended June 30. 1873	\$ 17,754 240,494 59,563 13,825 66,912 49,998 40,430 688,811 258,433 142,358 195,705 287,378 72,385 6,565 223,729 17,057 64,756	\$ 2,800,555 1,569,079 1,901,831 1,900,891 2,112,106 2,094,682 1,641,417 1,510,300 1,523,469 1,974,923 2,187,338 1,920,450 1,670,968 1,754,980 1,718,604 1,523,827 1,303,335	\$ 3,988,493 3,778,796 3,945,506 3,675,320 3,788,858 3,414,147 3,500,670 3,544,103 3,147,369 2,995,572 3,125,031 3,119,569 2,535,283 2,121,570 2,075,411 2,601,486 2,759,455	1,22 1,22 1,22 77 66 66 67 77 77 77 1,44 1,22 1,44 1,54 1,54	\$35,434 112,978 885,797 885,797 888,209 51,625 54,357 41,442 889,940 32,111 41,162 89,957 27,383 161,206 101,034 126,660 110,637 188,999	and Japan. \$ 46,466 39,222 37,046 23,075 37,149 102,568 56,551 37,546 19,761 106,675 105,388 60,979 29,918 63,118 69,196 132,448 84,174	\$ 41,822 98,733 181,938 79,643 185,610 370,723 290,762 130,901 146,363 340,608 375,065 502,181 415,887 259,960 269,471 446,019 661,208	Countries. \$ 277,954 432,171 349,411 938,273 836,151 651,655 587,270 616,829 580,881 655,267 451,473 496,264 483,822 711,315 362,540 454,555 481,051	\$ 89,789,922 89,351,928 77,886,970 80,966,435 75,875,393 79,323,667 71,491,255 87,911,458 98,290,823 102,137,203 98,085,804 91,406,496 89,238,361 85,251,314 89,515,811 90,203,000 89,189,167
year ended June 30. 1873	\$ 17,754 240,494 59,563 13,825 66,912 49,998 40,430 688,811 258,433 142,358 195,705 287,378 72,385 6,565 223,729 17,057 64,756 41,814	\$ 2,800,555 1,569,079 1,901,831 1,900,891 2,112,106 2,094,682 1,641,417 1,510,300 1,523,469 1,974,923 2,187,338 1,920,450 1,670,968 1,754,980 1,718,604 1,523,827 1,303,335 1,185,739	Indies. \$ 3,988,493 3,778,796 3,945,506 3,675,320 3,788,858 3,414,147 3,500,670 3,147,369 2,995,572 3,125,031 3,119,569 2,535,283 2,121,570 2,075,411 2,601,486 2,759,455 2,719,141	1,221,21 1,221,27 666677 777 991,441,211,411,411,411,411,411,411,411,41	nerica. \$	and Japan. \$46,466 39,222 37,046 23,075 37,149 102,56551 37,546 19,761 106,675 105,388 60,979 29,918 63,118 69,196 132,448 84,174 61,751	\$ 41,822 98,733 181,938 79,643 185,610 370,723 290,762 139,901 146,363 340,608 375,065 502,181 415,887 259,960 269,471 446,019 661,208 471,028	Countries. \$ 277,954 432,171 349,411 938,273 836,151 651,655 587,270 616,829 580,881 655,267 451,473 496,264 383,822 711,315 362,540 454,555 481,051 695,924	\$ 89,789,922 89,351,928 77,886,979 80,966,435 75,875,393 79,323,667 71,491,255 87,911,458 98,290,823 102,137,203 98,085,804 91,406,496 89,238,361 85,251,314 80,515,811 90,203,000 89,189,167 96,749,149
year ended June 30. 1873	\$ 17,754 240,494 59,563 13,825 66,912 49,998 40,480 688,811 258,433 142,358 195,705 287,378 72,385 6,565 223,729 17,057 64,756 41,814 72,672	\$ 2,800,555 1,569,079 1,901,831 1,900,891 2,112,106 2,094,682 1,641,417 1,510,300 1,523,469 1,974,923 2,187,338 1,920,450 1,670,968 1,754,980 1,754,980 1,718,604 1,523,827 1,303,335 1,185,739 1,467,908	Indies. 3,988,493 3,778,796 3,945,596 3,675,320 3,788,858 3,414,147 3,500,670 3,544,103 3,147,369 2,995,572 3,125,031 3,119,569 2,535,283 2,121,570 2,075,411 2,601,486 2,759,455 2,710,141 3,122,770	1,21 1,21 1,21 76 66 77 77 79 1,44 1,2 1,44 1,5 1,4 1,5 1,5	\$85,484 112,978 885,797 888,209 8551,625 554,357 41,442 89,957 277,383 161,206 110,034 1226,660 110,637 188,999 551,887	and Japan. \$ 46,466 39,222 37,046 23,075 37,149 102,568 56,551 37,546 19,761 106,675 105,388 60,979 29,918 63,118 63,118 63,148 84,174 61,751 78,791	\$ 41,822 98,733 181,938 79,643 185,610 370,723 290,762 139,901 146,363 340,608 375,065 502,181 415,887 259,960 269,471 446,019 661,208 471,028 589,100	Countries. 277,954 432,171 349,411 938,273 836,151 651,655 587,270 616,829 580,881 655,267 451,473 496,264 498,38,822 711,315 362,240 454,555 481,051 695,924 523,993	\$ 89,789,922 83,351,928 77,886,979 80,966,435 75,875,393 79,323,667 71,491,255 87,911,458 98,290,823 102,137,203 98,085,804 91,406,496 89,238,361 85,251,314 89,515,811 90,203,000 89,189,167 96,749,149 98,417,296
year ended June 30. 1873	\$ 17,754 240,494 59,563 13,825 66,912 49,998 40,480 688,811 258,433 142,358 195,705 287,378 72,385 6,565 223,729 17,057 64,756 41,814 72,672	\$ 2,800,555 1,569,079 1,901,831 1,900,891 2,112,106 2,094,682 1,641,417 1,510,300 1,523,469 1,974,923 2,187,338 1,920,450 1,670,968 1,754,980 1,718,604 1,523,827 1,303,335 1,185,739 1,467,908 1,750,714	\$ 3,988,493 3,778,796 3,945,506 3,675,320 3,788,858 3,414,147 3,500,670 3,544,103 3,147,369 2,995,572 3,125,031 3,119,569 2,535,283 2,121,570 2,075,411 2,601,486 2,759,455 2,719,141 3,122,770 3,546,559	1,21 1,21 1,21 76 66 77 77 79 1,44 1,2 1,44 1,5 1,4 1,5 1,5	\$85,484 112,978 885,797 888,209 551,625 554,357 '41,442 89,957 277,383 161,206 110,034 1226,660 110,637 188,999 551,887	and Japan. \$ 46,466 39,222 37,046 23,075 37,149 102,568 56,551 37,546 19,761 106,675 105,388 60,979 29,918 63,118 63,118 63,148 84,174 61,751 78,791	\$ 41,822 98,733 181,938 79,643 185,610 370,723 290,762 139,901 146,363 340,608 375,065 502,181 415,887 259,960 269,471 446,019 661,208 471,028 589,100	Countries. \$ 277,954 432,171 349,411 938,273 836,151 651,655 587,270 616,829 580,881 655,267 451,473 496,264 483,882 711,315 362,540 454,555 481,051 695,924 523,993 744,693	\$9,789,922 89,351,928 77,886,970 80,966,435 75,875,393 79,323,667 71,491,255 87,911,458 98,290,823 102,137,203 98,085,804 91,406,496 89,238,361 85,251,314 89,515,811 90,203,000 80,189,167 96,749,149 98,417,296 113,963,375
year ended June 30. 1873	\$ 17,754 240,494 59,563 13,825 66,912 49,998 40,480 688,811 258,433 142,358 195,705 287,378 72,385 6,565 223,729 17,057 64,756 41,814 72,672 56,212 669,040	\$ 2,800,555 1,569,079 1,901,831 1,900,891 2,112,106 2,094,682 1,641,417 1,510,300 1,523,469 1,974,923 2,187,338 1,920,450 1,670,968 1,754,980 1,754,980 1,718,604 1,523,827 1,303,335 1,185,739 1,467,908	Indies. 3,988,493 3,778,796 3,945,596 3,675,320 3,788,858 3,414,147 3,500,670 3,544,103 3,147,369 2,995,572 3,125,031 3,119,569 2,535,283 2,121,570 2,075,411 2,601,486 2,759,455 2,710,141 3,122,770	1,22 1,22 1,22 1,66 66 67 77 77 77 1,44 1,2 1,4 1,5 1,4 1,5 1,4 1,5 1,5 1,5 1,5 1,5 1,5 1,5 1,5 1,5 1,5	nerica. \$\$5,484 112,978 185,797 188,209 151,625 154,357 141,442 189,940 132,111 141,162 189,957 197,383 161,206 110,634 110,034 110,034 110,034 110,034 110,034 110,034 110,034 110,034 110,037 1188,999 151,887 163,172 1927,525 126,743	and Japan. \$ 46,466 39,222 37,046 23,075 37,149 102,568 56,551 37,546 19,761 106,675 105,388 60,979 29,918 63,118 69,196 132,448 84,174 61,751 283,251 341,140 540,849	\$ 41,822 98,733 181,938 79,643 185,610 370,723 290,762 139,901 146,363 340,608 375,065 502,181 415,887 259,960 471,028 589,100 436,603 288,352 322,745	Countries. \$ 277,954 432,171 349,411 938,273 836,151 651,655 587,270 616,829 580,881 655,267 451,473 496,264 383,822 711,315 362,540 454,555 481,051 695,924 523,993 744,693 744,693 643,413	\$ 89,789,922 89,351,928 77,886,979 80,966,435 75,875,393 79,323,667 71,491,255 87,911,458 98,290,823 102,137,203 98,085,804 91,406,496 89,238,361 85,251,314 89,515,811 90,203,000 89,189,100,203,000 89,189,140,494 98,417,296 113,963,375 118,564,352
year ended June 30.	\$ 17,754 240,494 59,563 13,825 66,912 49,998 40,430 688,811 258,433 142,358 195,705 287,378 72,385 6,565 223,729 17,057 64,756 41,814 72,672 56,212 669,040 708,455	\$ 2,800,555 1,569,079 1,901,831 1,900,891 2,112,106 2,094,682 1,641,417 1,510,300 1,523,469 1,974,923 2,187,338 1,920,450 1,670,968 1,754,980 1,718,604 1,523,827 1,303,335 1,185,739 1,467,908 1,750,714 2,594,633 2,818,592 2,325,196	\$ 3,988,493 3,778,796 3,945,506 3,675,320 3,788,858 3,414,147 3,500,670 3,544,103 3,147,369 2,995,572 3,125,031 3,119,569 2,753,411 2,601,486 2,759,455 2,719,141 3,122,770 3,1243,761 3,725,426	1,21,21,21,21,21,21,21,21,21,21,21,21,21	\$85,484 112,978 885,797 888,209 551,625 554,357 '41,442 89,957 277,383 161,206 110,034 1226,660 110,637 188,999 551,887	and Japan. \$ 46,466 39,222 37,046 23,075 37,149 102,568 56,551 37,546 19,761 106,675 105,388 60,979 29,918 63,118 69,196 132,448 84,174 61,751 283,251 341,140 540,849 378,160	\$ 41,822 98,733 181,938 79,643 185,610 370,723 290,762 139,901 146,363 340,608 375,065 502,181 415,887 259,960 471,028 589,100 436,603 288,352 322,745	Countries. 277,954 432,171 349,411 938,273 836,151 651,655 587,270 616,829 580,881 655,267 451,473 496,264 498,382 711,315 362,540 454,555 481,051 695,924 454,555 481,051 695,924 523,993 744,693 683,413 832,545	\$ 89,789,922 89,351,928 77,886,979 80,966,435 75,875,393 79,323,667 71,491,255 87,911,458 98,290,823 102,137,203 98,085,804 91,406,496 89,238,361 85,251,314 89,515,811 90,203,000 89,189,167 96,749,149 98,417,296 113,963,375 118,564,352 117,524,949
year ended June 30. 1873	\$ 17,754 240,494 59,563 13,825 66,912 49,998 40,430 688,811 258,433 142,358 195,705 287,378 72,385 6,565 223,729 17,057 64,756 41,814 72,672 56,212 669,040 708,455 251,402 98,031	\$ 2,800,555 1,569,079 1,901,831 1,900,891 2,112,106 2,094,682 1,641,417 1,510,300 1,523,469 1,974,923 2,187,338 1,920,450 1,670,968 1,754,980 1,718,604 1,523,827 1,303,335 1,185,739 1,467,908 1,750,714 2,594,633 2,818,592 2,325,196 1,782,309	\$ 3,988,493 3,778,796 3,945,506 3,675,320 3,788,858 3,414,147 3,500,670 3,544,103 3,147,369 2,995,572 3,125,031 3,119,569 2,535,283 2,121,570 2,075,411 2,601,486 2,759,455 2,719,141 3,122,770 3,546,559 3,145,708 3,443,761 3,725,426 2,810,817	1,2 1,2 1,2 1,2 1,6 6 6 6 7 7 7 7 7 9 1,4 1,2 1,4 1,5 1,4 1,5 1,5 1,5 1,5 1,5 1,5 1,5 1,5 1,5 1,5	\$85,484 112,978 885,797 885,797 888,209 551,625 554,357 41,442 889,940 32,111 441,162 489,957 277,383 161,206 100,034 126,660 110,637 110,637 110,637 110,637 110,637 120,752	and Japan. \$ 46,466 39,222 37,046 23,075 37,149 102,568 56,551 37,546 19,761 106,675 105,388 60,979 29,918 63,118 69,196 132,448 84,174 61,751 78,791 283,251 341,140 540,849 378,160 668,011	\$ 41,822 98,733 181,938 79,643 185,610 370,723 290,762 139,901 146,363 340,608 375,065 502,181 415,887 259,960 269,471 446,019 461,208 471,028 589,100 436,603 288,352 322,745 417,124 517,258	Countries. \$ 277,954 432,171 349,411 938,273 836,151 651,655 587,270 616,829 580,881 655,267 451,473 496,264 383,822 711,315 362,540 454,555 481,051 695,924 523,993 744,693 744,693 643,413	\$ 89,789,922 89,351,928 77,886,979 80,966,435 75,875,393 79,323,667 71,491,255 87,911,458 98,290,823 102,137,203 98,085,804 91,406,496 89,238,361 85,251,314 89,515,811 90,203,000 89,189,100,203,000 89,189,140,494 98,417,296 113,963,375 118,564,352
year ended June 30.	\$ 17,754 240,494 59,563 13,825 66,912 49,998 40,430 688,811 258,433 142,358 195,705 287,378 72,385 6,565 223,729 17,057 64,756 41,814 72,672 56,212 669,040 708,455 251,402 98,031 354,584	\$ 2,800,555 1,569,079 1,901,831 1,900,891 2,112,106 2,094,682 1,641,417 1,510,300 1,523,469 1,974,923 2,187,338 1,920,450 1,670,968 1,754,980 1,718,604 1,523,827 1,303,335 1,185,739 1,467,908 1,750,714 2,594,633 2,818,592 2,325,196 1,782,309 1,692,798	\$\\$3,988,493\\ 3,778,796\\ 3,945,596\\ 3,675,320\\ 3,788,858\\ 3,414,147\\ 3,500,670\\ 3,544,103\\ 3,147,369\\ 2,995,572\\ 3,125,503\\ 2,121,570\\ 2,075,451\\ 2,601,486\\ 2,759,455\\ 2,719,141\\ 3,122,770\\ 3,546,559\\ 3,145,708\\ 3,443,761\\ 3,725,426\\ 3,725,426\\ 3,143,761\\ 3,613,810,817\\ 2,643,360\\	1,22 1,22 1,22 1,26 66 66 77 77 77 77 1,44 1,2 1,4 1,5 1,5 1,5 1,5 1,5 1,5 1,5 1,5 1,5 1,5	\$885,484 112,978 885,797 888,209 551,625 554,357 41,442 889,940 32,111 441,162 189,957 777,383 161,206 110,034 1126,660 510,637 188,999 551,887 551,887 503,472 199,285 303,474 496,118	and Japan. \$ 46,466 39,222 37,046 23,075 37,149 102,568 56,551 37,546 19,761 106,675 105,388 60,979 29,918 63,118 69,196 132,448 84,174 61,751 283,251 341,140 540,849 378,160 668,011 903,922	\$ 41,822 98,733 181,938 79,643 185,610 370,723 290,762 133,901 146,363 340,608 375,065 502,181 415,887 259,960 269,471 446,019 661,208 471,028 589,100 436,603 288,352 322,745 417,124 417,124 517,258 1,418,289	Countries. 277,954 432,171 349,411 938,273 836,151 651,655 587,270 616,829 580,881 565,267 451,473 496,264 498,255 481,051 695,924 454,555 481,051 695,924 523,993 744,693 683,413 832,545 853,626 841,472 894,593	\$ 89,789,922 89,351,928 77,886,979 80,966,435 75,875,393 79,323,667 71,491,255 87,911,458 98,290,823 102,137,203 98,085,804 91,406,496 89,238,361 85,251,314 89,515,811 90,203,000 83,189,167 96,749,149 98,417,296 113,963,375 118,564,352 117,524,949 113,638,803 121,013,852 137,950,253
year ended June 30. 1873	\$ 17,754 240,494 59,563 13,825 66,912 49,998 40,430 688,811 258,433 142,358 195,705 287,378 72,385 6,565 223,729 17,057 64,756 41,814 72,672 56,212 669,040 708,455 251,402 98,031 354,584	\$ 2,800,555 1,569,079 1,901,831 1,900,891 2,112,106 2,094,682 1,641,417 1,510,300 1,523,469 1,974,923 2,187,338 1,920,450 1,718,604 1,523,827 1,303,335 1,185,739 1,467,908 1,750,714 2,594,633 2,818,592 2,325,196 1,782,309 1,692,798 2,167,860	\$ 3,988,493 3,778,796 3,945,506 3,675,320 3,788,858 3,414,147 3,500,670 3,544,103 3,147,369 2,995,572 3,125,531 3,119,569 2,535,283 2,121,570 2,075,411 2,601,486 2,759,455 2,719,141 3,122,770 3,546,559 3,145,708 3,443,761 3,725,426 2,810,817 2,643,360 2,749,080	1,22 1,22 1,22 1,26 66 66 77 77 77 77 1,44 1,2 1,4 1,5 1,5 1,5 1,5 1,5 1,5 1,5 1,5 1,5 1,5	\$885,484 112,978 885,797 888,209 551,625 554,357 41,442 889,940 32,111 441,162 189,957 777,383 161,206 110,034 1126,660 510,637 188,999 551,887 551,887 503,472 199,285 303,474 496,118	and Japan. \$ 46,466 39,222 37,046 23,075 37,149 102,568 56,551 37,546 19,761 106,675 105,388 60,979 29,918 63,118 69,196 132,448 84,174 61,751 283,251 341,140 540,849 378,160 668,011 903,922	\$ 41,822 98,733 181,938 79,643 185,610 370,723 340,608 375,065 502,181 415,887 259,960 269,471 446,019 661,208 471,028 471,028 471,028 1,1418,289 1,148,289 1,418,289	Countries. \$ 277,954 432,171 349,411 938,273 836,151 651,655 587,270 616,829 580,881 655,267 451,473 496,264 454,555 481,051 695,924 454,555 481,051 695,924 454,555 481,051 695,924 849,4593 683,413 832,540 849,4593 832,540 841,472 894,593	\$ 89,789,922 89,351,928 77,886,970 80,966,435 75,875,393 79,323,667 71,491,255 87,911,458 98,290,823 102,137,203 98,085,804 91,406,496 89,238,361 85,251,314 89,515,811 90,203,000 89,189,167 96,749,149 98,417,296 113,963,375 118,564,352 117,524,949 113,638,803 121,013,852 137,950,253 164,152,683
year ended June 30. 1873	\$ 17,754 240,494 59,563 13,825 66,912 49,998 40,430 688,811 258,433 142,358 195,705 287,378 72,385 6,565 223,729 17,057 64,756 41,814 72,672 56,212 669,040 708,455 251,402 98,031 354,584 973,944 849,413	\$ 2,800,555 1,569,079 1,901,831 1,900,891 2,112,106 2,094,682 1,641,417 1,510,300 1,523,469 1,974,923 2,187,338 1,920,450 1,670,968 1,754,980 1,718,604 1,523,827 1,303,335 1,185,739 1,467,908 1,750,714 2,594,633 2,818,592 2,325,196 1,782,309 1,692,798 2,167,860 1,808,317	Indies. \$ 3,988,493 3,778,796 3,945,506 3,675,320 3,788,858 3,414,147 3,500,670 3,147,369 2,995,572 2,975,411 2,601,486 2,759,455 2,719,141 3,122,770 3,443,761 3,725,426 2,810,817 2,643,360 2,749,080 3,043,963	1,22 1,22 1,22 1,26 66 66 77 77 1,4 1,5 1,4 1,5 1,5 1,4 1,5 1,5 1,5 1,5 1,5 1,5 1,5 1,5 1,5 1,5	\$85,484 112,978 885,797 885,797 888,209 551,625 554,357 41,442 89,940 32,111 441,162 149,957 277,383 161,206 110,034 126,660 110,034 126,660 110,034 126,67 1388,999 551,887 99,57 27,525 326,743 3992,285 303,474 196,118 196,359 1960,420	and Japan. \$ 46,466 39,222 37,046 23,075 37,149 102,568 56,551 37,546 19,761 106,675 105,388 60,979 29,918 63,118 69,196 132,448 84,174 61,751 78,791 283,251 341,140 540,849 378,160 668,011 903,922 511,919 425,350	\$ 41,822 98,733 181,938 79,643 185,610 370,723 290,762 139,901 146,363 340,608 375,065 502,181 415,887 259,960 269,471 446,019 436,603 288,352 322,745 517,124 517,258 1,418,289 1,630,714 1,506,138	Countries. \$ 277,954 432,171 349,411 938,273 836,151 651,655 587,270 616,829 580,881 655,267 451,473 496,264 383,822 711,315 362,540 454,555 481,051 695,924 523,993 744,693 683,413 832,545 853,626 841,472 894,593 864,168 1,218,374	\$ 89,789,922 89,351,928 77,886,979 80,966,435 75,875,393 79,323,667 71,491,255 87,911,458 98,290,823 102,137,203 98,085,804 91,406,496 89,238,361 85,251,314 89,515,811 90,203,000 89,189,167 96,749,149 98,417,296 113,963,375 118,564,352 117,524,949 113,638,803 121,013,852 137,950,253 164,152,683 158,896,905
year ended June 30. 1873	\$17,754 240,494 59,563 13,825 66,912 49,998 40,430 688,811 258,433 142,358 6,565 223,729 17,057 64,756 41,814 72,672 56,212 669,040 708,455 251,402 98,031 354,584 973,944 849,413 1,197,798	\$ 2,800,555 1,569,079 1,901,831 1,900,891 2,112,106 2,094,682 1,641,417 1,510,300 1,523,469 1,974,923 2,187,338 1,920,450 1,670,968 1,754,980 1,718,604 1,523,827 1,303,335 1,185,739 1,467,908 1,750,714 2,594,633 2,818,592 2,325,196 1,782,399 1,692,798 2,167,860 1,808,317 2,144,070	\$ \\$3,988,493\\ 3,778,796\\ 3,945,596\\ 3,675,320\\ 3,788,858\\ 3,414,147\\ 3,500,670\\ 3,544,103\\ 3,147,369\\ 2,995,572\\ 3,125,503\\ 1,212,570\\ 2,601,486\\ 2,759,455\\ 2,719,141\\ 3,122,770\\ 3,546,559\\ 3,145,708\\ 3,443,761\\ 3,725,426\\ 2,810,817\\ 2,603,436\\ 3,743,963\\ 3,043,963\\	1,22 1,22 1,26 66 66 77 77 79 1,44 1,5 1,5 1,5 1,5 1,5 1,5 1,5 1,5 1,5 1,5	serica. \$83,484 112,978 185,797 188,209 1501,625 1504,357 141,442 189,997 1777,383 161,206 110,034 110,034 110,034 110,637 188,999 1501,687 188,999 1501,687 188,999 1501,687 188,999 1501,687 188,999 1501,887 161,206 110,637 188,999 1501,887 161,206 110,637 188,999 1501,887 161,206 110,637 188,999 1501,887 161,206 110,637 188,999 1501,887 161,206 110,637 188,999 1501,887 161,206 110,637 188,999 1501,887 161,206 110,637 188,999 1501,887 161,206 110,637 188,999 1501,887 161,206 110,637 188,999 1501,887 161,206 110,637 188,999 1501,887 161,206 110,637 188,999 1501,887 161,206 110,637 188,999 1501,887 161,206 110,637 188,999 1501,887 161,206 110,637 188,999 1501,887 161,206	and Japan. \$ 46,466 39,222 37,046 23,075 37,149 102,568 56,551 37,546 19,761 106,675 105,388 60,979 29,918 63,118 69,196 132,448 84,174 61,751 341,140 283,251 341,140 378,160 668,011 903,922 511,919 425,350 368,615	\$ 41,822 98,733 181,938 79,643 185,610 370,723 290,762 139,901 146,363 340,608 375,065 502,181 415,887 259,960 269,471 446,019 661,208 471,028 589,100 436,603 288,352 322,745 417,124 417,124 517,258 1,418,289 1,630,714 1,506,138	Countries. 277, 954 432, 171 349, 411 938, 273 836, 151 651, 655 587, 270 616, 829 580, 881 655, 267 451, 473 496, 264 498, 265 481, 051 695, 924 523, 993 744, 693 683, 413 832, 545 853, 626 841, 472 894, 593 864, 168 1, 218, 374 2, 160, 158	\$ 89,789,922 89,351,928 77,886,979 80,966,435 75,875,393 79,323,667 71,491,255 87,911,458 98,290,823 102,137,203 98,085,804 91,406,496 89,238,361 85,251,314 89,515,811 90,203,000 89,189,167 96,749,149 98,417,296 113,638,803 121,013,638,752 117,524,949 113,638,803 121,013,852 137,950,253 164,152,683 158,896,903 191,894,723
year ended June 30. 1873	\$ 17,754 240,494 59,563 13,825 66,912 49,998 40,430 688,811 258,433 142,358 195,705 287,378 72,385 6,565 223,729 17,057 64,756 41,814 72,676 41,814 72,679 56,212 669,040 708,455 251,402 98,081 354,584 849,413 1,197,798 2,806,142	\$ 2,800,555 1,569,079 1,901,831 1,900,891 2,112,106 2,094,682 1,641,417 1,510,300 1,523,469 1,974,923 2,187,338 1,920,450 1,670,968 1,754,980 1,718,604 1,759,463 1,750,714 2,594,633 2,818,592 2,325,196 1,782,309 1,692,798 2,167,860 1,808,317 2,144,070 2,260,499	\$ 3,988,493 3,778,796 3,945,506 3,675,320 3,788,858 3,414,147 3,500,670 3,544,103 3,147,369 2,995,572 3,125,031 3,119,569 2,535,283 2,121,570 2,075,411 2,601,486 2,759,455 2,719,141 3,122,770 3,546,559 3,145,708 3,443,761 3,725,426 2,810,817 2,643,360 2,749,080 3,043,963 2,870,343 2,870,343	1,22 1,22 1,22 1,26 66 66 77 77 77 1,44 1,5 1,5 1,5 1,5 1,5 1,5 1,5 1,5 1,5 1,5	\$\\$85,484 285,484 285,484 285,797 888,209 551,625 554,357 41,442 89,957 277,383 161,206 110,034 1226,660 110,637 188,999 551,887 563,172 1227,525 326,743 392,285 303,474 496,118 496,118 496,519 496,420 496,	and Japan. \$ 46,466 39,222 37,046 23,075 37,149 102,566 119,761 106,675 105,388 60,979 29,918 63,118 69,196 132,448 84,174 61,751 283,251 341,140 540,849 378,160 668,011 903,922 511,919 425,350 368,615 699,569	\$ 41,822 98,733 181,938 79,643 185,610 370,723 290,762 139,901 146,363 340,608 375,065 502,181 415,887 259,960 471,028 589,100 436,603 288,352 322,745 417,124 517,258 1,418,289 1,630,714 1,506,138 1,626,441 1,506,138	Countries. 277, 954 432, 171 349, 411 938, 273 836, 151 651, 655 587, 270 616, 829 580, 881 655, 267 451, 473 496, 264 496, 264 496, 264 496, 265 481, 051 695, 924 481, 051 695, 926 681, 051	\$ 89,789,922 89,351,928 77,886,979 80,966,435 75,875,398 79,323,667 71,491,255 87,911,458 98,290,823 102,137,203 98,085,804 91,406,496 89,238,361 85,251,314 89,515,811 90,203,000 89,189,167 96,749,149 98,417,296 113,638,803 121,013,852 137,950,253 164,152,683 158,896,905 191,894,723
year ended June 30. 1873	\$ 17,754 240,494 59,563 13,825 66,912 49,998 40,430 688,811 258,433 142,358 195,705 287,378 72,385 6,565 223,729 17,057 64,756 41,814 72,672 56,212 669,040 708,455 251,402 98,031 354,584 973,944 849,413 1,197,798 2,806,142	\$ 2,800,555 1,569,079 1,901,831 1,900,891 2,112,106 2,094,682 1,641,417 1,510,300 1,523,469 1,974,923 2,187,338 1,920,450 1,670,968 1,754,980 1,718,604 1,523,827 1,303,335 1,185,739 1,467,908 1,750,714 2,594,633 2,818,592 2,325,196 1,782,399 1,692,798 2,167,860 1,808,317 2,144,070	\$ \\$3,988,493\\ 3,778,796\\ 3,945,596\\ 3,675,320\\ 3,788,858\\ 3,414,147\\ 3,500,670\\ 3,544,103\\ 3,147,369\\ 2,995,572\\ 3,125,503\\ 1,212,570\\ 2,601,486\\ 2,759,455\\ 2,719,141\\ 3,122,770\\ 3,546,559\\ 3,145,708\\ 3,443,761\\ 3,725,426\\ 2,810,817\\ 2,603,436\\ 3,743,963\\ 3,043,963\\	1,22 1,22 1,22 1,26 66 66 77 77 77 1,44 1,5 1,5 1,5 1,5 1,5 1,5 1,5 1,5 1,5 1,5	serica. \$83,484 112,978 185,797 188,209 1501,625 1504,357 141,442 189,997 1777,383 161,206 110,034 110,034 110,034 110,637 188,999 1501,687 188,999 1501,687 188,999 1501,687 188,999 1501,687 188,999 1501,887 161,206 110,637 188,999 1501,887 161,206 110,637 188,999 1501,887 161,206 110,637 188,999 1501,887 161,206 110,637 188,999 1501,887 161,206 110,637 188,999 1501,887 161,206 110,637 188,999 1501,887 161,206 110,637 188,999 1501,887 161,206 110,637 188,999 1501,887 161,206 110,637 188,999 1501,887 161,206 110,637 188,999 1501,887 161,206 110,637 188,999 1501,887 161,206 110,637 188,999 1501,887 161,206 110,637 188,999 1501,887 161,206 110,637 188,999 1501,887 161,206	and Japan. \$ 46,466 39,222 37,046 23,075 37,149 102,568 56,551 37,546 19,761 106,675 105,388 60,979 29,918 63,118 69,196 132,448 84,174 61,751 341,140 283,251 341,140 378,160 668,011 903,922 511,919 425,350 368,615	\$ 41,822 98,733 181,938 79,643 185,610 370,723 290,762 139,901 146,363 340,608 375,065 502,181 415,887 259,960 269,471 446,019 661,208 471,028 589,100 436,603 288,352 322,745 417,124 417,124 517,258 1,418,289 1,630,714 1,506,138	Countries. 277, 954 432, 171 349, 411 938, 273 836, 151 651, 655 587, 270 616, 829 580, 881 655, 267 451, 473 496, 264 498, 265 481, 051 695, 924 523, 993 744, 693 683, 413 832, 545 853, 626 841, 472 894, 593 864, 168 1, 218, 374 2, 160, 158	\$ 89,789,922 89,351,928 77,886,979 80,966,435 75,875,393 79,323,667 71,491,255 87,911,458 98,290,823 102,137,203 98,085,804 91,406,496 89,238,361 85,251,314 89,515,811 90,203,000 89,189,167 96,749,149 98,417,296 113,638,803 121,013,638,752 117,524,949 113,638,803 121,013,852 137,950,253 164,152,683 158,896,903 191,894,723

No. 5.—Value of Goods entered for Consumption by Countries.

Fiscal year ended June 30.	Great Britain.	United States.	Fran		many.			gal.	Italy.	Holland.
1070	\$ 77	\$ 45 595 C	50 0.00	$\begin{bmatrix} 3 \\ 3,288 \end{bmatrix}$	\$ 005	\$ 477,88	8 75	029	\$ 495	916 698
1873	68,522,776 63,076,437				99,925 56,917	477,88		544	52,425 46,085	216,628 256,138
1874	60,347,06				18,423	383,48	4 66,	006	43,958	231,779
1876	40,734,260				32,587	436,03			40,412	267,079
1877	39,572,23			0,732 3	0,594	278,09	8 45,	465	29,250	202,557
1878 .	37,431,180	$0 \mid 48,631,73$	39 1,383	5,003 3	9,326	277,42	9 41,		53,310	213,014
1879	30,993,130	$0 \mid 43,739,23$			10,909	343,84			33,461	200,575
1880	34,461,22				19,791	236,51			459,508	171,245 225,190
1881	43,583,808 50,597,34			1,332 93	34,266 30,004	$ \begin{array}{r} 399,68 \\ 462,21 \end{array} $	$\frac{1}{9}$ $\frac{30}{51}$		88,726 93,086	248,043
1883	52,052,463				9,154	584,97			104,441	297,201
1884	43,418,013		26 1,769	,849 1,97	5,771	504,47			75,348	318,477
1885	41,406,777	7 47,151,20	$01 \mid 1,938$	$5,581 \mid 2,13$	21,269	349,21			108,162	337,785
1886	40,601,199	44,858,03	39 + 1,978	$5,218 \mid 2,18$	5,523	379,46			106,697	301,972
1887	44,962,233	3 45,107,00	66 2,073	$3,470 \mid 3,23$	35,449	409,26			119,889	295,061
1888	39,298,72				4,563	374,93			180,726	331,791
1889	42,317,389 43,390,241				2,570 + 8,993	407,26 $322,50$		034	126,124 163,486	232,267
1891	42,047,520			2.143 3.80	4,090	488,80	7 70,	537	241,809	389,791
1892	41,348,43		72 2,405	2,634 5,58	3,530	396,17	6 53,	109	341,559	278,288
1893	43,148,413	$3 \mid 58,221,97$	76 - 2,832	2,117 3,83	25,763	343,50	6 52,		170,564	373,858
1894	38,717,267 31,131,737	53,034,10			1,542	389,29	3 47,	106	402,443	344,706
1895	31,131,737	7 54,634,55			14,159	402,47	9 57, 8 4 i.	140	381,594	243,900
1896 1897	32,979,749 $29,412,188$	2 58,574,09 8 61,649,0		351 6 40	31,459 3 368	361,77 386,53			230,917 224,885	299,852 376,109
1898	32,500,917				34,014	488,78			421,258	374,047
1899	37,060,12		66 3.889	$0.295 \mid 7.39$	3,456	534,48	$2 \mid 63, 3$	296	395,599	500,393
1900	44,789,730	0 109,844,37		8,502 8,38	3,498	560,70	1 72,7	85	144,573	579,582
1901	43,018,16	4 110,485,00	$08 \mid 5,398$	$3,021 \mid 7,02$	1,405	742,53			327,361	797,462
1902	49,206,065	$2 \mid 120,814,73$	6,672	2,194 10,8	23,169	694,97	$0 \mid 129,3$	579	726,742	875,615
7717					C	ina	1	-		1
Fiscal	Balgium	New-	West	South	9	nina	Switzer-	Oth		Total
year ended	Belgium.	New- foundland	West Indies.	South America.	8	nd	Switzer- land.	Oth		Total.
Fiscal year ended June 30.	Belgium.	New- foundland			8					
year ended June 30.		foundland 8	Indies.	America.	Ja	nd pan.	land.	Count	tries.	s
year ended June 30	\$ 346,702	foundland 8 1,808,997	Indies. \$ 2,174,932	America. \$ 416,199	Ja 1,6	and pan. \$ 663,390	land. \$ 120,514	Count	tries. 8 0,222 1	\$.27,514,594
year ended June 30. ————————————————————————————————————	\$ 346,702 293,659	foundland 	\$ 2,174,932 2,307,733	America. \$ 416,199 473,530	1,6 1,2	\$ 663,390 24,506	\$ 120,514 139,674	780 396	tries. 8 0,222 1 6,839 1	\$.27,514,594 .27,404,169
year ended June 30. 1873 1874	\$ 346,702 293,659 278,311	foundland 	\$ 2,174,932 2,307,733 2,194,404	America. \$ 416,199 473,530 278,796	1,6 1,2 6	\$ 663,390 24,506 57,426	\$ 120,514 139,674 116,128	780 396 621	8 0,222 1 3,839 1 1,733 1	\$.27,514,594 .27,404,169 .19,618,657
year ended June 30. 	\$ 346,702 293,659 278,311 361,055	foundland 	\$ 2,174,932 2,307,733 2,194,404 1,616,113	America. \$ 416,199 473,530 278,796 287,553	1,6 1,2 6 9	\$ 663,390 224,506 57,426 48,239	\$ 120,514 139,674	780 396 621 746	tries. 8 9,222 1 6,839 1 1,733 1	\$.27,514,594 .27,404,169
year ended June 30. ————————————————————————————————————	\$ 346,702 293,659 278,311	foundland 	8 2,174,932 2,307,733 2,194,404 1,616,113 1,242,809 1,033,849	America.	1,6 1,2 6 9 4 3	\$ 663,390 224,506 157,426 148,239 118,606 183,676	\$ 120,514 139,674 116,128 56,168 69,066 61,178	780 396 621 746 449 344	tries. 8 9,222 1 6,839 1 7,733 1 6,567 9,973 1,154	\$ 27,514,594 27,404,169 19,618,657 94,733,218 96,300,483 91,199,577
year ended June 30. ————————————————————————————————————	\$ 346,702 293,659 278,311 361,055 251,812 255,694 179,031	\$ 1,808,997 1,088,468 904,224 774,586 641,642 672,665 639,406	\$ 2,174,932 2,307,733 2,194,404 1,616,113 1,242,809 1,033,849 1,252,429	8 416,199 473,530 278,796 287,553 4,971 15,447 4,388	1,6 1,2 6 9 4 3 4	\$ 663,390 624,506 648,239 118,606 883,676 648,962	\$ 120,514 139,674 116,128 56,168 69,066 61,178 94,781	780 396 621 746 449 344 413	tries. 8 9,222 1 6,839 1 7,733 1 7,733 1 7,734 1 7,737 1 8,767	\$.27,514,594 .27,404,169 .19,618,657 .94,733,218 .96,300,483 .91,199,577 .80,341,608
year ended June 30. 1873 1874 1875 1876 1877 1878 1879 1880	\$ 346,702 293,659 278,311 361,055 251,812 255,694 179,031 149,086	\$ 1,808,997 1,088,468 904,224 774,586 641,642 672,665 639,406 581,961	\$ 2,174,932 2,307,733 2,194,404 1,616,113 1,242,809 1,033,849 1,252,429 2,945,154	America. \$ 416,199 473,530 278,796 287,553 4,971 15,447 4,388 283,481	1,6 1,2 6 9 4 3 4 8	\$ 663,390 624,506 657,426 648,962 693,911	\$ 120,514 139,674 116,128 56,168 69,066 61,178 94,781 94,225	780 396 621 746 449 344 413 557	8 0,222 1,839 1,733 1,567 0,973 1,154 1,767 7,689	\$ 27,514,594 27,404,169 19,618,657 94,733,218 96,300,483 91,199,577 80,341,608 71,782,349
year ended June 30. 	\$ 346,702 293,659 278,311 361,055 251,812 255,694 179,031 149,086 412,834	1,808,997 1,088,468 904,224 774,586 641,642 672,665 639,406 581,961 652,304	Indies. \$ 2,174,932 2,307,733 2,194,404 1,616,113 1,242,809 1,033,849 1,252,429 2,945,154 3,815,147	8 416,199 473,530 278,796 287,553 4,971 15,447 4,388 283,481 637,620	1,6 1,2 6 9 4 3 4 8 1,4	\$ 663,390 624,506 657,426 648,239 618,676 6448,962 993,911 610,973	\$ 120,514 139,674 116,128 56,168 69,066 61,178 94,781 94,225 141,789	780 396 621 746 449 344 413 557 916	\$,222 1 5,839 1 1,733 1 1,567 1,973 1 1,154 1,15	\$ 27,514,594 .27,404,169 19,618,657 94,733,218 96,300,483 91,199,577 80,341,608 71,782,349 91,611,604
year ended June 30. 1873 1874 1875 1876 1877 1878 1879 1880 1881 1882	\$ 346,702 293,659 278,311 361,055 251,812 255,694 179,031 149,036 4412,834 503,210	\$ 1,808,997 1,088,468 904,224 774,586 641,642 672,665 639,406 581,961 652,304 493,509	\$ 2,174,932 2,307,733 2,194,404 1,516,113 1,242,809 1,252,429 2,945,154 3,815,147 4,023,384	8 416,199 473,530 278,796 287,553 4,971 15,447 4,388 283,481 637,620 1,373,617	1,6 1,2 6 9 4 3 3 4 8 1,4 1,5	\$ 663,390 624,506 657,426 648,239 618,606 683,676 648,962 693,911 610,973 629,042	\$ 120,514 139,674 116,128 56,168 69,066 61,178 94,781 94,225	780 396 621 746 449 344 413 557 916 1,139	tries. 8 9,222 1 18,839 1 1,733 1 1,733 1 1,764 1,767 1,689 1,926 1,057 1	\$.27,514,594 .27,404,169 .19,618,657 .94,733,218 .96,300,483 .91,199,577 .80,341,608 .71,782,349 .91,611,604 .12,648,927
year ended June 30. 1873 1874 1875 1876 1877 1879 1879 1880 1881 1882 1883	\$ 346,702 293,659 278,311 361,055 251,812 255,694 179,031 149,086 412,834	1,808,997 1,088,468 904,224 774,586 641,642 672,665 639,406 581,961 652,304	Indies. \$ 2,174,932 2,307,733 2,194,404 1,616,113 1,242,809 1,033,849 1,252,429 2,945,154 3,815,147	8 416,199 473,530 278,796 287,553 4,971 15,447 4,388 283,481 637,620	1,6 1,2 6 9 4 3 4 8 1,4 1,5 1,6	\$ 663,390 624,506 657,426 648,239 618,676 6448,962 993,911 610,973	\$ 120,514 139,674 116,128 56,168 69,066 61,178 94,781 94,225 141,789 268,093	780 396 621 746 449 344 413 557 916 1,139	tries. 8 9,222 1 1,733 1 1,733 1 1,5467 1,973 1,154 1,689 1,926 1,057 1 1,057 1 1,231 1	\$ 27,514,594 27,404,169 19,618,657 94,733,218 96,300,483 91,199,577 80,341,608 71,782,349 91,611,604 12,648,927 23,137,019 108,180,644
year ended June 30. 1873	8 346,702 293,659 278,311 361,055 251,812 255,694 179,031 149,086 412,834 503,210 415,407 459,150 479,260	\$1,808,997 1,088,468 904,224 774,586 641,642 672,665 639,406 581,961 652,304 493,509 765,935 780,670 351,105	\$\frac{\\$2,174,932}{\\$2,307,733}\$\\ 2,194,404\\ 1,616,113\\ 1,242,809\\ 1,033,849\\ 1,552,429\\ 2,945,154\\ 4,023,384\\ 4,369,260\\ 3,606,917\\ 3,162,774\end{a}	America. \$ 416,199 473,530 278,796 287,553 4,971 15,447 4,388 283,481 637,620 1,373,617 1,464,671 1,478,988 1,340,836	1,66 1,26 9 44 33 48 1,44 1,5 1,6 1,9	\$ 63,390 (24,506 (57,426 (48,239 (10,973 (10,9	\$ 120,514 139,674 116,128 56,168 69,066 61,178 94,781 94,225 141,789 268,093 336,040 242,380 217,666	County 780 396 621 746 449 344 413 557 916 1,139 880 1,080 1,189	tries. 8 9,222 1,839 1,733 1,733 1,154 3,767 7,689 1,926 1,057 1,057 1,057 1,154 1,571 1,571	\$ 27,514,594 27,404,169 19,618,657 94,733,218 96,300,483 91,199,577 80,341,608 71,782,349 91,611,60 12,648,927 23,137,019 08,180,644
year ended June 30. 1873 1874 1875 1876 1877 1878 1880 1881 1882 1883 1884 1885	8 346,702 293,659 278,311 361,055 251,812 255,694 179,031 149,086 412,834 503,210 415,407 459,150 479,260 510,907	\$ 1,808,997 1,088,468 904,224 774,586 641,642 672,665 639,406 581,961 652,304 493,509 765,935 780,670 351,105 384,321	\$ 2,174,932 2,307,733 2,194,404 1,616,113 1,242,809 1,033,849 1,252,499 2,945,154 3,815,147 4,023,384 4,369,260 3,606,917 3,162,774 3,144,472	America. \$ 416,199 473,530 278,796 287,553 4,971 15,447 4,388 283,481 637,620 1,373,617 1,464,671 1,478,988 1,340,836 1,340,836 1,100,995	1,66 1,26 9 44 33 48 1,44 1,5 1,6 1,9 2,4	nd pan. \$ 63,390 224,596 657,426 448,239 113,696 883,676 448,962 93,911 110,973 229,042 45,254 00,562 93,451 32,585	\$ 120,514 139,674 116,128 56,168 69,066 61,178 94,225 141,781 94,225 141,789 268,093 336,040 242,380 217,666 203,085	County 780 396 621 746 449 344 413 557 916 1,139 880 1,080 1,189 1,391	tries.	\$ 27,514,594 27,404,169 19,618,657 94,733,218 96,300,483 91,199,577 80,341,608 71,782,349 91,611,604 12,648,927 23,137,019 08,180,644 02,710,019 99,602,694
year ended June 30.	\$ 346,702 293,659 278,311 361,055 251,812 255,694 179,036 412,834 503,210 415,407 459,150 479,260 510,907 703,851	\$ 1,808,997 1,088,468 904,224 774,586 641,642 672,665 639,406 551,961 652,304 493,509 765,935 780,670 351,105 384,321 354,342	\$ 2,174,932 2,307,733 2,194,404 1,616,113 1,242,809 1,033,849 1,252,429 2,945,154 3,815,147 4,023,384 4,369,260 3,606,917 3,162,774 3,144,472 1,942,182	America. \$ 416,199 473,530 278,796 287,553 4,971 15,447 4,388 283,481 637,620 1,373,617 1,464,671 1,478,988 1,340,836 1,100,995 1,198,406	1,6 1,2 6 9 4 3 4 4 1,4 1,5 1,6 1,9 2,4 4 2,4 2,7	8 8,390 624,506 657,426 48,239 118,606 83,676 48,962 93,911 110,973 129,042 445,254 45,254 600,562 93,451 332,585 50,388	\$ 120,514 139,674 116,128 56,168 69,066 61,178 94,781 94,225 141,789 268,093 336,040 242,380 217,666 203,085 219,777	County 780 396 621 746 449 344 413 557 916 1,139 880 1,080 1,1891 2,209	tries. 8 9,292 1 1,839 1 1,733 1 5,567 9,973 1,154 8,767 6,689 6,926 1,027 1 1,231 1 1,571 1 1,739 1,709 1	\$ 27,514,594 27,404,169 119,618,657 94,733,218 96,300,483 91,199,577 80,341,608 71,782,349 91,611,604 12,648,927 23,137,019 08,180,644 02,710,019 99,602,694
year ended June 30. 1873	8 346,702 293,659 278,311 361,055 251,812 255,694 179,031 149,086 412,834 503,210 415,407 459,150 479,260 510,907 703,851 488,743	\$ 1,808,997 1,088,468 904,224 774,586 641,642 672,665 639,406 581,961 652,304 493,509 765,935 780,670 351,105 384,321 354,342 421,599	Indies. \$ 2,174,932 2,307,733 2,194,404 1,616,113 1,242,809 1,033,849 1,252,429 2,945,154 4,369,260 3,606,917 3,162,774 3,144,472 1,942,182 3,268,663	America. \$ 416,199 473,530 278,796 287,553 4,971 15,447 4,388 283,481 637,620 1,373,617 1,478,988 1,340,836 1,100,995 1,198,406 876,603	1,66 1,2 66 99 43 48 1,4 1,5 1,6 1,9 2,4 2,4 2,4 2,4 2,1	nd pan. \$ 623,390 623,590 624,506 657,426 48,239 118,606 83,676 848,962 993,911 110,973 229,042 445,254 009,562 993,451 32,585 50,388 28,707	\$ 120,514 139,674 116,128 56,168 69,068 61,178 94,781 94,225 141,789 268,093 336,040 217,666 203,085 219,777 193,838	780 396 621 746 449 344 413 557 916 1,080 1,189 1,391 2,2009 1,117	tries.	\$ 27,514,594 27,404,169 19,618,657 94,733,218 96,300,483 91,199,577 80,341,608 71,782,349 91,611,60 12,648,927 23,137,019 99,602,694 02,710,019 99,602,694 05,639,428 02,847,100
year ended June 30. 1873 1874 1875 1876 1877 1878 1879 1880 1881 1882 1883 1884 1885 886 886 1887 1888	8 346,702 293,659 278,311 361,055 251,812 255,694 179,031 149,086 412,834 503,210 415,407 459,150 479,260 510,907 703,851 488,743 530,740	\$ 1,808,997 1,088,468 904,224 774,586 641,642 672,665 639,406 581,961 652,304 493,509 765,935 780,670 351,105 384,321 354,342 421,599 488,161	\$ 2,174,932 2,307,733 2,194,404 1,616,113 1,242,809 1,033,849 1,252,429 2,945,154 3,815,147 4,023,384 4,369,260 3,606,917 3,162,774 3,144,472 1,942,182 3,268,663 3,784,654	America. \$ 416,199 473,530 278,796 287,553 4,971 15,447 4,388 283,481 637,620 1,374,637 1,478,988 1,340,836 1,100,995 1,198,406 876,603 1,324,588	1,6 1,2 6 9 9 4 4 8 1,4 1,5 1,6 1,9 2,4 2,4 2,7 2,1 1,9	nd pan. \$ 63,390 633,390 648,239 13,696 848,962 93,911 10,973 10,973 220,042 45,254 00,562 93,913 32,585 50,388 228,707 644,538	\$ 120,514 139,674 116,128 56,168 69,066 61,178 94,781 141,789 268,093 336,040 242,380 217,666 203,085 219,777 193,383	County 780 396 621 746 449 344 413 557 916 1,139 880 1,080 1,189 1,391 2,209 1,117 2,095	tries. 8 9,292 1 1,839 1 1,733 1 5,567 9,973 1 1,574 7,689 1,926 1 1,571 1 1,739 1 1,902 1 1,902 1 1,902 1 1,902 1 1,902 1 1,841 1	\$ 27,514,594 27,404,169 19,618,657 94,733,218 96,300,483 91,199,577 80,341,608 71,782,349 91,611,604 71,2648,927 23,137,019 08,180,644 05,639,428 05,639,428 002,847,100 009,673,447
year ended June 30.	\$ 346,702 293,659 278,311 361,055 251,812 255,694 179,031 149,086 412,834 503,210 415,407 459,150 479,260 510,907 703,851 488,743 530,740 721,332	\$ 1,808,997 1,088,468 904,224 774,586 641,642 672,665 639,406 581,961 652,304 493,509 765,935 780,670 351,105 384,321 354,342 421,599 488,161 469,711	\$2,174,932 2,307,733 2,194,404 1,616,113 1,242,809 1,033,849 1,252,429 2,945,154 3,815,147 4,023,384 4,369,260 3,606,917 3,164,472 1,942,182 3,268,663 3,378,654 3,089,048	America. \$ 416,199 473,530 278,796 287,553 4,971 15,447 4,388 283,481 637,620 1,373,617 1,464,671 1,478,988 1,340,836 1,100,995 876,603 1,324,588 1,324,588	1,6 1,2 6 6 9 4 4 3 3 4 8 1,4 1,5 1,5 1,9 2,4 2,7 2,1 1,9 1,9 1,9 1,9 1,9 1,9 1,9 1,9 1,9 1	nd pan. \$ \$ (23,390 to 24,506 to 25,456 to 26,458 to 26,	\$ 120,514 139,674 116,128 56,168 69,066 61,178 94,781 94,225 141,789 268,093 336,040 242,380 217,666 203,085 219,777 193,838 166,890 316,523	County 780 396 621 746 449 344 413 557 916 1,139 880 1,080 1,189 1,391 2,209 1,117 2,095	tries. 8 9,222 1 1,539 1 1,733 1 1,567 1,973 1 1,567 1,973 1 1,571 1 1,571 1 1,571 1 1,571 1 1,571 1 1,739 1 1,902 1 1,906 1 1,937 1 1,941 1	\$ 27,514,594 27,404,169 19,618,657 94,733,218 96,300,483 91,199,577 80,341,608 71,782,349 91,611,604 112,648,927 23,137,019 99,602,694 402,710,019 99,602,694 605,639,428 02,847,100 09,673,447 112,765,584 13,345,124
year ended June 30. 1873 1874 1875 1876 1878 1879 1880 1881 1882 1883 1884 1885 1886 1887 1888 1889 1890 1891 1892	8 346,702 293,659 278,311 361,055 251,812 255,694 179,031 149,086 412,834 503,210 415,407 459,150 510,907 703,851 488,743 530,740 721,332 530,740 721,332 517,032	\$ 1,808,997 1,088,468 904,224 774,586 641,642 672,665 639,406 581,961 652,304 493,509 765,935 780,670 351,105 384,321 354,342 421,599 488,161 469,711 751,003 753,249	\$\frac{1}{\$\\$2,174,932}\$\\ 2,307,733\\ 2,194,404\\ 1,616,113\\ 1,242,809\\ 1,033,849\\ 1,252,429\\ 2,945,154\\ 4,023,384\\ 4,369,260\\ 3,606,917\\ 3,162,774\\ 3,144,472\\ 1,942,182\\ 3,288,663\\ 3,378,654\\ 3,089,048\\ 3,238,156\\ 4,092,287\end{array}	America. \$ 416,199 473,530 278,796 287,553 4,971 15,447 4,388 283,481 637,620 1,373,617 1,464,671 1,478,988 1,340,836 1,100,995 1,198,406 876,603 1,324,588 1,003,962 719,778 877,821	1,6 1,2 6 9 4 4 3 3 4 4 1,5 1,6 1,9 2,4 2,4 2,7 2,1 1,9 2,1 1,9 1,9 1,9 1,9 1,9 1,9 1,9 1,9 1,9 1	nd pan. \$ 663,390 663,390 663,390 663,390 6648,239 6648,239 6648,962 693,911 60,973 629,042 645,254 690,562 693,451 695,585 60,388 60,065 623,3311 66,857	\$ 120,514 139,674 116,128 56,168 69,068 61,178 94,781 94,225 141,789 268,093 336,040 242,380 217,666 203,085 219,777 193,838 166,890 316,523 244,319 192,365	Cound	tries.	\$ 27,514,594 27,404,169 19,618,657 94,733,218 96,300,483 91,199,577 80,341,608 71,782,349 91,611,604 12,648,927 23,137,019 .08,180,644 .05,639,428 .02,710,019 .99,602,694 .05,639,428 .00,673,447 .12,765,584 .13,345,124 .16,978,943
year ended June 30. 1873 1874 1875 1876 1877 1879 1880 1881 1882 1883 1884 1885 886 1887 1888 1889 1890 1891 1892	\$ 346,702 293,659 278,311 361,055 251,812 255,694 179,031 149,086 412,834 503,210 415,407 459,150 479,260 510,907 703,851 488,743 530,740 721,332 655,448 517,032 599,511	\$ 1,808,997 1,088,468 904,224 774,586 641,642 672,665 639,406 581,961 652,304 493,509 765,935 780,670 351,105 384,321 354,342 421,599 488,161 469,711 751,003 753,249	Indies. \$ 2,174,932 2,307,733 2,194,404 1,616,113 1,242,809 1,033,849 1,252,429 2,945,154 3,815,147 4,023,384 4,369,260 3,606,917 3,162,774 3,144,472 1,942,182 3,208,663 3,378,654 3,383,566 4,092,287 4,244,669	America. \$ 416,199 473,530 278,796 287,553 4,971 15,447 4,388 283,481 637,620 1,373,617 1,464,671 1,478,988 1,340,836 1,100,995 1,198,406 876,603 1,324,588 1,003,962 719,778 877,821	3	nd pan. \$ \$ (23, 390, 624, 506, 633, 390, 624, 506, 648, 239, 648, 239, 648, 962, 993, 911, 648, 962, 993, 911, 648, 962, 993, 911, 648, 962, 993, 945, 945, 945, 945, 945, 945, 945, 945	\$ 120,514 139,674 116,128 56,168 69,066 61,178 94,781 94,225 141,789 268,093 336,040 242,380 217,666 203,085 219,777 193,838 166,890 316,523 244,319 192,365 258,464	Count 780 396 621 746 449 344 413 557 916 1,139 880 1,189 1,391 2,209 1,117 2,025 1,995 2,572 3,988 3,782	tries. 8	\$ 27,514,594 27,404,169 19,618,657 94,733,218 96,300,483 91,199,577 80,341,608 71,782,349 91,611,604 2,3137,019 08,180,644 02,710,019 99,602,694 05,639,428 02,847,100 09,673,447 12,765,584 13,345,124 16,978,943 21,705,030
year ended June 30.	\$ 346,702 293,659 278,311 361,055 251,812 255,694 179,031 149,086 412,834 503,210 415,407 459,150 479,260 510,907 703,851 488,743 530,740 721,332 655,448 517,032 599,511 550,237	\$ 1,808,997 1,088,468 904,224 774,586 641,642 672,665 639,406 551,961 652,304 493,509 765,935 780,670 351,105 384,321 354,342 421,599 488,161 469,711 751,003 753,249 653,270 814,562	\$\frac{1}{8}\$ 2,174,932 2,307,733 2,194,404 1,616,113 1,242,809 1,033,849 1,252,429 2,945,154 3,815,147 4,023,384 4,369,260 3,606,917 3,162,774 3,144,472 1,942,182 3,268,663 3,378,654 3,083,048 3,238,156 4,092,287 4,244,669 3,677,411	America. \$ 416,199 473,530 278,796 287,553 4,971 15,447 4,388 283,481 637,620 1,373,617 1,464,671 1,478,988 1,340,836 1,100,995 1,198,406 876,603 1,324,588 1,003,962 719,778 877,821 772,613 872,392	1,6 1,6 1,2 9 4 4 3 3 4 1,5 1,6 1,9 2,4 2,7 2,1 1,9 2,1 1,9 2,1 1,9 1,9 1,9 1,9 1,9 1,9 1,9 1,9 1,9 1	nd pan. \$ 8 (63, 390 (63, 390 (624, 506 (63, 390 (63, 390 (63, 390 (63, 390 (63, 390 (63, 390 (64, 523 (64, 523 (64, 538	\$ 120,514 139,674 116,128 56,168 69,066 61,178 94,781 94,225 141,789 268,093 336,040 242,380 217,666 203,085 219,777 193,838 166,890 316,523 244,319 192,365 258,464 274,825	Cound 780 396 621 746 449 344 413 557 916 1,139 1,209 1,117 2,025 1,995 2,572 3,988 3,782 3,762	tries. 8 9,292 1 1,839 1 1,733 1 5,567 9,973 1 1,154 1,654 1,669 1,926 1,057 1 1,571 1 1,739 1,902 1 1,2749 1 1,029 1 1,2749 1 1,029 1 1,2749 1 1,029 1 1,275 1 1,2749 1 1,029 1 1,275 1 1,2749	\$ 27,514,594 27,404,169 19,618,657 94,733,218 96,300,483 91,199,577 91,611,604 12,648,927 23,137,019 08,180,644 02,710,019 99,602,694 05,639,428 02,847,100 00,673,447 12,765,584 13,345,124 16,978,943 21,705,303 13,003,983
year ended June 30. 1873	8 346,702 293,659 278,311 361,055 251,812 255,694 179,031 149,086 412,834 503,210 415,407 459,150 479,260 510,907 703,851 488,743 530,740 721,332 655,448 517,032 599,511 550,237 441,617	\$1,808,997 1,088,468 904,224 774,586 641,642 672,665 639,406 581,961 652,304 493,509 765,935 780,670 351,105 384,321 354,342 421,599 488,161 469,711 751,003 753,249 653,270 814,562 739,850	\$ 2,174,932 2,307,733 2,194,404 1,616,113 1,242,809 1,033,849 1,252,429 2,945,154 4,369,260 3,606,917 3,162,774 3,144,472 1,942,182 3,268,663 3,378,654 3,089,048 3,238,156 4,092,287 4,244,669 3,677,411 4,794,020	America. \$ 416,199 473,530 278,796 287,553 4,971 15,447 4,388 283,481 637,620 1,373,617 1,464,671 1,478,988 1,340,836 1,100,995 1,198,406 876,603 1,324,588 1,003,962 719,778 877,821 772,613 877,821 469,172	1,6 1,2 6 6 9 4 4 8 1,4 1,5 1,6 1,9 2,4 2,4 2,7 2,1 1,9 2,1 1,9 2,1 2,1 2,1 2,1 2,1 2,1 2,1 2,1 2,1 2,1	nd pan. \$ 663,390 663,390 683,890 6848,239 6848,239 6848,962 693,911 694,962 694,962 695,254 690,562 695,388 696,588 6	\$ 120,514 139,674 116,128 56,168 69,066 61,178 94,781 94,225 141,789 268,093 336,040 242,380 217,666 203,085 219,777 193,838 166,890 316,523 244,319 192,365 258,464 274,825 258,464	Count 780 396 621 746 449 344 413 557 916 1,139 880 1,189 1,391 2,095 1,197 2,025 1,995 2,572 3,988 3,782 3,066 1,789	tries. 8 9,222 1 1,539 1 1,733 1 1,733 1 1,733 1 1,54 3,767 1 1,973 1 1,571 1 1,571 1 1,571 1 1,571 1 1,571 1 1,571 1 1,571 1 1,571 1 1,739 1 1,902 1 1,902 1 1,902 1 1,933 1	\$ 27,514,594 27,404,169 19,618,657 94,733,218 96,300,483 91,199,577 80,341,608 71,782,349 91,611,604 91,613,007 02,710,019 99,602,694 05,639,428 02,847,100 09,673,447 12,765,584 13,345,124 16,978,943 21,705,030 31,093,983
year ended June 30. 1873	\$ 346,702 293,659 278,311 361,055 251,812 255,694 179,031 149,086 412,834 503,210 415,407 459,150 479,260 510,907 703,851 488,743 530,740 721,332 655,448 517,032 599,511 550,237 441,617 920,758	\$ 1,808,997 1,088,468 904,224 774,586 641,642 672,665 639,406 6581,961 652,304 493,509 765,935 780,670 351,105 384,321 354,342 421,599 488,161 469,711 751,003 753,249 653,270 814,562 739,850 551,412	\$ 2,174,932 2,307,733 2,194,404 1,616,113 1,242,809 1,033,849 1,252,429 2,945,154 3,815,147 4,023,384 4,369,260 3,606,917 3,162,774 3,144,472 1,942,182 3,268,663 3,378,653 4,092,287 4,092,287 4,092,287 4,094,092 2,87 4,794,020 3,677,411 4,794,020 1,896,426	America. \$ 416,199 473,530 278,796 287,553 4,971 15,447 4,388 283,481 637,620 1,373,617 1,464,671 1,478,988 1,340,836 876,603 1,198,406 876,603 1,224,588 1,003,962 719,778 877,821 772,613 872,392 469,172 567,027	1,6 1,2 6 6 9 4 4 8 1,4 1,5 1,6 1,9 2,4 2,4 2,7 2,1 1,9 2,1 1,9 2,1 2,1 2,1 2,1 2,1 2,1 2,1 2,1 2,1 2,1	nd pan. \$ 663,390 663,390 683,890 6848,239 6848,239 6848,962 693,911 694,962 694,962 695,254 690,562 695,388 696,588 6	\$ 120,514 139,674 116,128 56,168 69,066 61,178 94,781 141,789 268,093 336,040 242,380 217,666 203,085 219,777 193,838 166,593 244,319 192,365 259,400 332,120	Cound 780 780 396 621 746 449 344 413 557 916 1,139 880 1,080 1,189 1,391 1,117 2,025 1,995 2,572 3,988 3,782 3,066 1,789 2,413	tries. 8	\$ 27,514,594 27,404,169 19,618,657 94,733,218 96,300,483 91,199,577 80,341,608 71,782,349 91,611,604 23,137,019 08,180,644 05,639,428 02,847,100 09,673,447 12,765,584 13,345,124 16,978,943 21,705,030 13,093,983 05,252,511 10,587,480
year ended June 30.	\$ 346,702 293,659 278,311 361,055 251,812 255,694 179,031 149,086 412,834 503,210 415,407 703,851 488,743 530,740 721,332 655,448 517,032 599,511 550,237 441,617 920,758 1,163,632	\$ 1,808,997 1,088,468 904,224 774,586 641,642 672,665 639,406 551,961 652,304 493,509 765,935 780,670 351,105 384,321 354,342 421,599 488,161 469,711 751,003 753,249 653,270 814,562 739,850 551,412 452,076	Indies. \$ 2,174,932 2,307,733 2,194,404 1,616,113 1,242,809 1,033,849 1,252,429 2,945,154 3,815,147 4,023,384 4,369,260 3,606,917 3,162,774 3,144,472 1,942,182 3,268,663 3,378,654 3,083,048 3,238,156 4,092,287 4,244,669 3,677,411 4,794,020 1,896,426 1,678,870	America. \$ 416,199 473,530 278,796 287,553 4,971 15,447 4,388 283,481 637,620 1,373,617 1,464,671 1,478,988 1,340,836 1,100,995 1,198,406 876,603 1,324,588 1,003,962 719,778 877,821 772,613 872,392 469,172 567,027 620,250	1,6 1,6 1,2 9 4 4 4 1,5 1,6 1,9 2,4 2,4 2,1 1,9 2,1 1,9 2,1 1,9 2,1 1,9 2,1 1,9 2,1 1,9 2,1 1,9 1,9 1,9 1,9 1,9 1,9 1,9 1,9 1,9 1	3 8 63,390 63,390 663,390 663,390 663,390 67,426 67	\$ 120,514 139,674 116,128 56,168 69,066 61,178 94,781 94,225 141,789 268,093 336,040 242,380 217,666 2203,085 219,777 193,838 166,890 316,523 244,319 192,365 258,464 274,825 259,400 332,120 222,173	Cound 780 780 396 621 746 449 344 413 557 916 1,189 1,209 1,117 2,025 1,995 2,572 3,988 3,788 3,788 3,788 3,788 3,788 3,788 3,788 3,788 3,788	tries. 8	\$ 27,514,594 27,404,169 19,618,657 94,733,218 96,300,483 91,199,577 94,733,218 96,300,483 91,199,577 91,611,604 12,648,927 23,137,019 08,180,644 02,710,019 99,602,694 05,639,428 02,847,100 09,673,447 112,765,584 13,345,124 11,2765,584 13,345,124 11,705,030 13,093,983 05,252,511 10,587,480 11,294,021
year ended June 30. 1873 1874 1875 1876 1877 1878 1879 1880 1881 1882 1883 1884 1885 1886 1887 1889 1890 1890 1891 1892 1893 1894 1895 1896 1897 1898	\$ 346,702 293,659 278,311 361,055 251,812 255,694 179,031 149,086 412,834 503,210 415,407 459,150 479,260 510,907 703,851 488,743 530,740 721,332 655,448 517,032 599,511 550,237 441,617 920,758 1,163,632 1,230,110	\$\ \ \ \ \ \ \ \ \ \ \ \ \ \ \ \ \ \ \	Indies. \$ 2,174,932 2,307,733 2,194,404 1,616,113 1,242,809 1,033,849 1,552,429 2,945,154 3,815,147 4,023,384 4,369,260 3,606,917 3,162,774 3,144,472 1,942,182 3,268,663 3,378,654 3,238,156 4,092,287 4,244,669 4,678,870 1,880,426 1,678,870 1,080,266	America. \$ 416,199 473,530 278,796 287,553 4,971 15,447 4,388 283,481 637,620 1,373,617 1,464,671 1,478,988 1,340,836 1,100,995 1,198,406 876,603 1,324,588 1,003,962 719,778 877,821 772,613 872,392 469,172 567,027 620,250 1,425,653	1,6 1,2 6 9 4 4 1,5 1,6 1,9 2,4 2,7 1,9 2,1 1,9 2,1 2,5 2,5 2,3 2,3 2,3	nd pan. \$ 623,390 623,4506 624,506 627,426 48,239 118,606 883,676 48,962 993,911 10,973 229,042 45,254 909,562 93,451 32,585 550,388 28,707 64,538 00,065 223,311 16,857 224,919 228,414 771,418 199,645 117,971	\$ 120,514 139,674 116,128 56,168 69,068 61,178 94,781 94,225 141,789 268,093 336,040 2242,380 217,666 890 316,523 244,319 192,365 258,464 274,825 259,400 332,120 222,173 349,678	Cound 780 396 621 746 6449 3444 413 5557 916 1,139 880 1,080 1,189 1,391 2,209 1,117 2,025 1,995 2,578 3,782 3,066 1,789 2,413 3,571 1,732 2,493	tries. 8	\$ 27,514,594 27,404,169 19,618,657 94,733,218 96,300,483 91,199,577 80,341,608 71,782,349 91,611,604 23,137,019 08,180,644 05,639,428 02,847,100 09,673,447 12,765,584 13,345,124 16,978,943 21,705,030 13,093,983 05,252,511 10,587,480
year ended June 30.	\$ 346,702 293,659 278,311 361,055 251,812 255,694 179,031 149,086 412,834 503,210 415,407 459,150 479,260 510,907 703,851 488,743 530,740 721,332 655,448 517,032 599,511 550,237 441,617 920,758 1,163,632 1,230,110 2,318,723 3,223,918	\$ 1,808,997 1,088,468 904,224 774,586 641,642 672,665 639,406 551,961 652,304 493,509 765,935 780,670 351,105 384,321 354,342 421,599 488,161 469,711 751,003 753,249 653,270 814,562 739,850 551,412 452,076	Indies. \$ 2,174,932 2,307,733 2,194,404 1,616,113 1,242,809 1,033,849 1,252,429 2,945,154 3,815,147 4,023,384 4,369,260 3,606,917 3,162,774 3,144,472 1,942,182 3,268,663 3,378,654 3,083,048 3,238,156 4,092,287 4,244,669 3,677,411 4,794,020 1,896,426 1,678,870	America. \$ 416,199 473,530 278,796 287,553 4,971 15,447 4,388 283,481 637,620 1,373,617 1,464,671 1,478,988 1,340,836 1,100,995 1,198,406 876,603 1,324,588 1,003,962 719,778 877,821 772,613 872,392 469,172 567,027 620,250	a Jaa 1,66 1,26 99 43 44 1,55 1,66 1,15 1,91 1,91 1,91 1,91 1,91 1,91 1,91	8 663,390 663,390 663,390 663,390 663,390 663,390 663,390 663,390 663,390 663,676 664,538 664,538 664,538 664,538 664,990 664,	\$ 120,514 139,674 116,128 56,168 69,066 61,178 94,781 94,781 94,225 141,789 268,093 336,040 242,380 217,666 203,085 219,777 193,838 166,893 316,523 244,319 192,365 259,400 332,120 222,173 349,678 568,768 529,176	Cound 780 780 396 621 746 449 344 413 557 916 1,189 1,391 2,209 1,117 2,025 1,995 2,572 3,988 3,788 3,788 3,788 2,413 1,732 2,493 2,493	tries. 8	\$ 27,514,594 27,404,169 19,618,657 94,733,218 96,300,483 91,199,577 80,341,608 71,782,349 91,611,604 12,648,927 23,137,019 08,180,644 002,710,019 99,602,694 005,639,428 002,847,100 009,673,447 12,765,584 13,345,124 16,978,943 12,705,300 13,093,983 05,252,51 10,587,480 11,294,021 30,698,006 54,051,598
year ended June 30. 1873	8 346,702 293,659 278,311 361,055 251,812 255,694 179,031 149,086 412,834 503,210 415,407 760,500 510,907 703,851 488,743 530,740 721,332 599,511 550,237 441,617 929,758 1,163,632 1,230,110 2,318,723 3,223,918	\$\ \ \ \ \ \ \ \ \ \ \ \ \ \ \ \ \ \ \	Indies. \$ 2,174,932 2,307,733 2,194,404 1,616,113 1,242,809 1,033,849 1,252,429 2,945,154 3,815,147 4,023,384 4,369,260 3,606,917 3,162,774 3,144,472 3,268,663 3,378,654 3,089,048 3,238,156 4,092,287 4,244,669 3,677,411 4,794,020 1,896,426 1,678,870 1,080,266 1,334,339 1,331,776	America. \$ 416,199 473,530 278,796 287,553 4,971 15,447 4,388 283,481 637,620 1,373,617 1,464,671 1,478,988 1,340,836 1,100,995 1,198,406 876,603 1,324,588 1,003,962 719,778 877,821 772,613 872,392 469,172 567,027 620,250 1,425,653 1,175,584 992,887 1,048,088	1,6 1,2 1,6 1,2 4 4 1,5 1,6 1,9 2,4 2,7 1,9 2,1 1,9 2,1 1,9 2,1 1,9 2,1 1,9 2,1 1,9 1,9 1,9 1,9 1,9 1,9 1,9 1,9 1,9 1	nd pan. \$ \$ (63, 390	\$ 120,514 139,674 116,128 56,168 69,066 61,178 94,781 94,225 141,789 268,093 336,043 242,380 217,666 203,085 219,777 193,838 166,890 316,523 316,523 316,523 274,825 259,400 332,120 222,173 349,678 568,768 529,176 602,658	Cound 780 396 621 746 449 344 413 557 916 1,139 1,209 1,117 2,025 1,995 2,572 3,988 3,782 3,066 1,789 2,413 3,571 1,732 2,493 2,940 2,995	tries. 3	\$ 27,514,594 27,404,169 19,618,657 94,733,218 96,300,483 91,199,577 80,341,608 71,782,349 91,611,604 12,648,927 23,137,019 90,602,694 402,710,019 99,602,694 405,639,428 405,639,428 405,639,428 407,710,019 407,673,447 112,765,584 113,345,124 16,978,943 21,705,030 13,093,983 405,252,511 10,587,480 11,294,021 30,698,006 54,051,598 80,804,316 81,237,988
year ended June 30.	\$ 346,702 293,659 278,311 361,055 251,812 255,694 179,031 149,086 412,834 503,210 415,407 459,150 479,260 510,907 703,851 488,743 530,740 721,332 655,448 517,032 599,511 550,237 441,617 920,758 1,163,632 1,230,110 2,318,723 3,223,918	\$ 1,808,997 1,088,468 904,224 774,586 641,642 672,665 639,406 551,961 652,304 493,509 765,935 780,670 351,105 384,321 354,342 421,599 488,161 469,711 751,003 753,249 653,270 814,562 739,850 551,412 452,076 464,324 527,006 660,678	\$\frac{2}{3},174,932\frac{2}{2},307,733\frac{2}{2},194,404\frac{1}{1},616,113\frac{1}{1},242,809\frac{1}{1},252,429\frac{2}{3},945,154\frac{3}{3},815,147\frac{4}{4},233,884\frac{3}{3},144,472\frac{1}{2},942,182\frac{3}{3},268,663\frac{3}{3},378,654\frac{3}{4},092,287\frac{2}{4},244,669\frac{3}{3},677,411\frac{4}{4},794,020\frac{1}{2},896,426\frac{4}{1},678,870\frac{1}{1},896,426\frac{1}{1},	America. \$ 416,199 473,530 278,796 287,553 4,971 15,447 4,388 283,481 637,620 1,373,617 1,464,671 1,478,988 1,340,836 876,603 1,324,588 1,003,962 719,778 877,821 772,613 872,392 469,172 567,027 620,250 1,425,653 1,175,584 992,887	1,6 1,2 1,6 1,2 4 4 1,5 1,6 1,9 2,4 2,7 1,9 2,1 1,9 2,1 1,9 2,1 1,9 2,1 1,9 2,1 1,9 1,9 1,9 1,9 1,9 1,9 1,9 1,9 1,9 1	8 663,390 663,390 663,390 663,390 663,390 663,390 663,390 663,390 663,390 663,676 664,538 664,538 664,538 664,538 664,990 664,	\$ 120,514 139,674 116,128 56,168 69,066 61,178 94,781 94,781 94,225 141,789 268,093 336,040 242,380 217,666 203,085 219,777 193,838 166,893 316,523 244,319 192,365 259,400 332,120 222,173 349,678 568,768 529,176	Cound 780 780 396 621 746 449 344 413 557 916 1,189 1,391 2,209 1,117 2,025 1,995 2,572 3,988 3,788 3,788 3,788 2,413 1,732 2,493 2,493	tries. 3	\$ 27,514,594 27,404,169 19,618,657 94,733,218 96,300,483 91,199,577 80,341,608 71,782,349 91,611,604 12,648,927 23,137,019 08,180,644 002,710,019 99,602,694 05,639,428 02,847,100 09,673,447 12,765,584 13,345,124 12,765,584 13,345,124 12,765,584 13,345,124 10,978,943 12,705,300 13,093,983 105,252,511 10,587,480 11,294,021 30,698,006 54,051,598 80,804,316

Fiscal Y'r ended
June 30.

Great

Britain.

United

States.

France.

Holland.

2-3 EDWARD VII., A. 1903

Italy.

No. 6.—Duty Collected.

Germany.

Spain.

Portugal.

F	٦								
1873, 1874, 1875, 1876, 1877, 1880, 1891, 1882, 1883, 1884, 1885, 1886, 1887, 1892, 1893, 1894, 1895, 1896, 1897, 1898, 1899, 1900, 1901, 1902,	7,867,4 8,881,9 6,075,7 6,377,5 6,445,6 5,561,9 6,737,9 8,772,7 8,001,5 7,617,2 7,817,3 9,318,9 9,576,9 9,114,2 9,074,2 9,498,7 7,006,6 7,358,6 6,49,4 7,328,1 8,074,7	81 41 3,66 97 81 3,86 97 81 3,86 98 92 4,11 996 23 4,42 885 38 4,72 997 05 4,55 997 05 4,55 997 07 4 7,42 449 45 6,65 870 74 7,42 449 45 6,65 870 74 7,74 249 45 6,75 220 08 7,22 271 75 7,73 200 71 7,83 445 87 6,96 87 66 80 8,14 128 60 9,94 191 92 11,7 13,44 106 49 13,3	56,119 34 62; 515,564 03 74; 50,877 10 60; 617,223 40 72; 626,394 79 40; 629,150 64 50; 621,311 08 42; 657,292 75; 657,292 75; 658,023 35; 622,722 29 74; 658,023 35; 620,080 76; 631,006 23; 690,080 76; 73,351 82; 690,318 1	1,059 10 1,092 47 1,309 47 1,340 56 1,600 04 1,747 90 1,7937 89 1,7948 79 2,774 93 1,963 17 5,152 71 1,515 29 1,515 29 1,840 07 1,4,805 00 1,7312 22 1,4,805 00 1,7312 22 1,4,4805 00 1,7312 22 1,1044 99 1,963 12 1,044 99 1,047 63 1,047 63 1,048 73 1,048 74 1,048 79 1,048 79 1,0	\$ cts. 334,415 51 272,234 68 272,234 68 173,427 65 134,282 11 75,762 93 104,211 80 103,156 82 1215,108 04 338,691 39 388,556 85 554,181 88 572,947 91 588,168 44 190,267 30 214,748 15 266,638 56 165,158 67 320,583 23 753,740 50 857,264 35 978,224 53 892,547 04 392,583 23 763,740 50 364,159 04 903,223 16 489,755 60 364,159 04 903,223 16 189,798 17 811,974 55 741,263 29	\$ cts. 102,711 21 112,918 73 113,599 78 157,287 58 79,515 38 87,755 88 120,385 81 106,720 56 167,412 55 210,766 86 231,866 95 210,766 86 231,866 95 154,680 24 150,268 47 171,740 38 185,969 38 170,028 06 217,612 94 186,168 39 180,132 25 207,724 68 184,788 45 162,118 81 150,587 43 176,764 64 181,346 14 183,147 66 191,527 27 205,803 45	28, 421 97 29, 302 21 20, 322 20 13, 452 55 7, 970 14 14, 935 79 25, 307 99 29, 105 63 34, 135 50 34, 135 50 34, 128 80 29, 345 65 30, 510 74 33, 329 81 36, 621 03 36, 895 32 36, 680 47 27, 171 69 27, 171 69 22, 269 68 23, 191 61 120, 606 24 425, 559 36 23, 191 61 20, 606 24 425, 559 36 23, 188 80	26,842 73 45,171 84	879,107 85 755,251 48 792,609 63 920,096 46
Fiscal Y'r end- ed June 30.	Belgium.	New- found- land.	West Indies.	South America.	China and Japan.	Switzer- land.	Other Countries.	Additional du- ties, post en- tries, over col- lections, &c.	Total.
1891 1892 1893 1894 1895 1896 1897 1898 1899 1900 1901	150, 349, 40 126, 180, 23 104, 003, 88 112, 081, 99 119, 020, 54 93, 303, 46 192, 457, 64 250, 770, 38 287, 411, 60 663, 898, 07 916, 374, 13 1, 081, 162, 82 387, 008, 06	1,494 56 1,623 12 1,053 95 1,197 81 1,274 89 1,690 86 1,669 28 2,740 46 1,190 88 7,023 17	926, 463 33 603,819 84 435,718 43 341,240 28 454,872 58 4,305,495 00 1,584,622 00 1,615,945 44 1,770,682 99 1,397,926 55 1,327,363 99 1,384,327 91 968,496 12 1,831,368 64 1,727,816 27 1,223,559 61 1,337,754 14 272,167 34 314,148 32 292,464 66 380,955 12 478,829 02 454,418 06 304,971 01 374,161 69 363,563 81 471,923 66	194, 325, 88 124, 963, 26 120, 843, 58 1, 834, 11 6, 874, 10 2, 591, 84 161, 936, 81 280, 009, 74 504, 255, 748 665, 708, 66 665, 708, 66 655, 708, 66 5503, 738, 53 848, 562, 83 641, 834, 29 849, 431, 97 75, 439, 20 78, 592, 25 73, 489, 61 68, 786, 81 106, 494, 83 97, 167, 56 120, 148, 16 209, 761, 53 97, 167, 56 120, 148, 16 205, 344, 97 199, 921, 52	26, 185 10 83, 469 42 68, 261 35 1132, 042 28 68, 261 35 113, 447 24 127, 283 34 127, 283 34 148, 466 71 178, 499 46 157, 166 29 273, 708 37 450, 153 25 148, 098 67 1222, 799 93 162, 844 61 185, 782 89 273, 256 10 265, 198 43 273, 256 10 265, 720 22 273, 712 97 230, 890 41 263, 572 02 267, 575 35 291, 747, 74 349, 381 86 279, 351 97 341, 473 58 370, 966 45	5 15,994 95) 121,950 85) 2 20,917 93 8 10,274 57; 12,387 96 9 855 02 16,597 54 18,764 19 33,740 02 0 65,780 72 0 83,492 95 5 15,863 04 49,052 66 3 59,393 20 0 38,653 78 0 79,331 47 3 63,161 46 0 49,388 45 70,418 15 77,42 85 93,877 62 164,153 55 91,525 82 156,108 44 143,983 86 159,147 86 199,638 08	115,349 29 156,016 88 311,133 47 352,318 25 239,042 13 308,608 01 478,033 91 4828,686 99 340,166 62 845,532 61 11,215,178 05 201,112 48 160,133 95 172,318 29 231,349 72 521,413 34 757,363 19 328,978 26 414,930 52 414,866 20 416,207 47 509,973 06	7,952 63 7,089 94 9,190 73 20,723 09 7,538 96 10,108 32 14,523 65 64,312 97 47,439 87 *350,715 08 109,390 35 53,760 91 43,006 49 72,994 33	\$ cts. 13,017,730 17 14,421,882 67 15,361,382 12 12,833,114 48 12,548,451 09 12,795,693 17 12,939,540 66 14,138, 849 22 17,708,837 43 23,172,308 97 21,708,837 43 23,172,308 97 19,448,123 70 22,469,705 83 22,209,614 53 23,784,523 23 24,014,908 07 22,269,611 53 23,784,523 23 24,014,908 07 22,209,611 53 22,157,788 49 22,157,788 49 25,734,228 75 28,889,110 13 29,106,979 89 32,425,532 31 2een received.
2110	rados pous, i	OU. VI COIL	Cocci at P t. O	dany and I	Jawaoii, IOF	Which host	a distribution	ALIIS IMPE O	2011 10001 1001

No. 7—Percentage of Duty on Total Value of Goods imported and entered for Consumption, Dutiable and Free; and percentage of expenses of collection of Customs Revenue in the Dominion of Canada, during each year from 1868 to 1902, inclusive.

-			
Year,	Percentage of Duty on Total Value of Goods Imported. Dutiable and Free.	Percentage of Duty on Total Value of Goods entered for Consumption. Dutiable and Free.	Percentage of Expenses of Collec- tion of Customs Revenue.
	p. c.	p. c.	р. с.
868	12.00	12.25	05.99
869	11.78	12.31	07.09
870	12.65	13.28	05.41
371	12.32	13.62	04.51
372	11.70	12.11	04.04
73	10.17	10.20	04.35
874	11 25	11.32	04.55
375	12.48	12.83	04.44
376	13.76	13.44	05.61
377	12.63	13.03	05.75
378	13.74	14.03	05.28
379.	15.78	16.10	05.20
380	16.34	19.70	05.04
881	17.56	20.19	03.87
382	18.18	19.27	03.33
83	17.52	18.82	03.26
84	17 · 32	18:64	03.96
85	17.55	18.61	04.14
86	18.60	19.50	04.10
87	19.87	21.24	03.64
88	20:03	21.57	03.81
89	20.60	21.65	03.62
90	19.63	21.21	03.63
91	19.52	20.06	03.83
92	16:13	17.56	04:39
93	16:39	17.38	04.26
94	15:69	17:13	04.75
95	16 14	16.99	05.13
96.	17:13	18.28	04 · 43
97	16.68	17.87	04:75
98	15:79	16.95	04:37
99	15.81	16.70	04.02
00	15.23	15.98	03.71
01	15.28	16.06	03.86
002.	15.28	15.99	03.62

2-3 EDWARD VII., A. 1903

No. 8.—Comparative Statement of the Total Value of Imports and Exports of 1901-02; showing also percentage excess of Imports over

			EXPORTS.	
Fiscal Year ended June 30.	Total Imports, including Coin and Bullion.	Canadian, including Coin and Bullion.	Foreign.	Total.
	8	8	\$	\$
68	73,459,644	53,371,067	4,196,821	57,567,888
69		56,618,980	3,855,801	60,474,78
70	74,814,339	67,045,868	6,527,622	73,573,49
71	96,092,971 111,430,527	64,320,585 69,895,538	9,853,033 $12,744,125$	74,173,61
73		80,384,012	9,405,910	82,639,60 89,789,92
74	1 200 0 0 0 0 0 0	78,737,832	10,614,096	89,351,92
75		70,749,660	7,137,319	77,886,97
76		73,731,474	7,234,961	80,966,43
77		68,764,285	7,111,108	75,875,39
78		68,158,789	11,164,878	79,323,60
79 80.	81,964,427	$\begin{bmatrix} 63,135,611 \\ 74,671,452 \end{bmatrix}$	8,355,644 13,240,006	71,491,25 87,911,45
81		84,915,706	13,375,117	98,290,82
82	119,419,500	94,508,750	7,628,453	102,137,20
83	132,254,022	88,334,031	9,751,773	98,085,80
84	116,397,043	82,017,390	9,389,106	91,406,49
85		81,158,715	8,079,646	89,238,3
86		77,813,235	7,438,079	85,251,3
87		80,966,478	8,549,333	89,515,8
888		81,399,606	8,803,394	90,203,00
89		$82,250,712 \ 87,697,368$	6,938,455 9,051,781	89,189,10 96,749,1
991.		88,801,066	9,616,230	98,417,2
92		99,338,913	14,624,462	113,963,3
393	1 400 001 000	105,798,257	12,766,095	118,564,3
394	. 123,474,940	104,161,770	13,363,179	117,524,9
395		103,085,012	10,553,791	113,638,80
896		109,915,337	11,098,515	121,013,8
97.,		123,959,838	13,990,415	137,950,23
98		145,594,385 138,462,037	18,558,298	164,152,6
399 300		170,642,369	20,434,868 21,252,354	158,896,96 191,894,7
001		177,443,439	19,044,193	196,487,63
002		196,024,928	15,615,358	211,640,28

Merchandise into and from the Dominion of Canada, in each year, from 1867-68 to Exports, and of Exports over Imports in each year.

Excess of	IMPORTS.	Excess of	Percent-	Percent-	Percentage Increase or Decrease.				
Over Canadian	Over Exports Canadian	Total * Exports over Total	age excess of Imports over Total	age excess of Exports over Total Imports.		orts ed with ng year.	Total I compare preceding	ed with	
Exports.	and Foreign.	Imports.	Exports.	Imports.	In- crease.	De- crease.	In- crease.	De- crease.	
\$	8	\$	р. с.	р. с.	р. с.	р. с.	р. с.	р. с.	
20,088,577 13,796,185 7,768,471 31,772,386 41,534,989 47,625,269 49,475,750 52,320,623 19,478,872 30,563,677 24,932,998 18,828,816 11,818,295 20,415,134 34,910,750 43,919,991 34,378,653 27,782,771 26,611,326 31,925,758 29,495,024 33,974,219 34,160,873 31,166,572 28,967,155 23,276,011 19,313,170 8,096,171	5,891,456 9,940,384 1,740,849 21,919,353 28,790,864 38,221,359 38,861,654 45,183,304 12,243,911 23,452,569 13,758,120 10,473,172 7,040,017 17,282,297 34,168,218 24,990,547 19,703,125 19,173,247 23,376,426 20,991,630 26,035,764 25,109,092 21,550,342 13,442,693 10,509,916 5,949,991 3,867,403	2,457,121 3,002,342 18,731,644 23,829,630 2,272,207 6,072,107	27 6 16·4 01·7 29·5 34·8 32·5 43·5 58·0 15·1 30·9 17·3 14·6 07·1 14·5 25·8 21·4 18·0 18·3 20·7 18·6 22·6 20·6 17·9 10·5 8·1 4·8	01 6 02 21 02 254 15 71 16 98 01 2 03 2	06 2 28 4 15 0 14 9 00 16 06 5 21 8 13 3 10 7 08 1 03 9 05 4 6 2 1 3 6 14 1 02 17 70 00 14 16 00 42 11 47	04·1 0·4 24·2 06·3 11·9 06·4 04·1 01·8 4·3 9·95	05 05 21 6 00 8 11 4 08 6 	00°5 12°8 06°3 09°6 03°9 06°8 02°3 04°3 01°1 00°8 03°3	

2-3 EDWARD VII., A. 1903

No. 9.—Comparative Statement (by Provinces) of the Values of Exports, of total at each Port in the Dominion of Canada during the Fiscal

	December	F	'iscal Year en	ded June 30,	1900.	Fiscal
Number	, Ports.	Exports.	Imports.	Entered for Consumption.	Duty.	Exports.
		\$	\$	\$	\$ cts.	\$
1 2 3 4 4 5 6 6 7 7 8 8 9 9 10 11 12 13 14 15 16 6 17 18 19 20 21 22 3 22 4 25 6 27 28 8 29 30 31 32 33 34 35 36 37 38 8 39 40 41 42 43 44 45	Amherstburg Belleville Berlin Boymanville Brantford Brockville Chatham Cobourg Collingwood Cornwall Deseronto Fort Erie Fort William Galt Gananoque Goderich Goderich Guelph Hamilton Hope Ingersoll Kingston Lindsay London + Midland Morrisburg Napanee Niagara Falls Oshawa Ottawa Owen Sound Paris * Parry-Sound Peterboro Picton Port Arthur Prescott * Rat Portage St. Catharines St. Thomas Sarnia Sault Ste. Marie. Simcoe Stratford Toronto Trenton	277,479 1,691,935 624,874 131,370 993,346 460,948 582,262 302,741 2,657,413 22,538 617,607 2,383,159 3,671,154 165,913 1,317,583 734,345 1,908,200 295,680 2,427,335 348,168 550,862 1,855,153 25,208 105,968 2,076,921 87,415 3,833,639 533,313 83,723 1,165,155 123,932 360,420 550,777 374,545 650,913 795,065 2,457,771 327,839 1,950,482 9,506,911 285,555	143,534 460,326 1,058,439 105,925 1,413,950 1,111,461 466,182 346,079 277.770 653,594 104,784 1,189,832 1,164,482 729,931 271,558 526,142 869,280 6,891,149 114,066 205,178 1,299,269 143,995 3,915,180	139,641 457,322 1,057,135 105,925 1,408,761 1,112,076 466,539 346,079 266,133 653,594 104,784 1,183,964 1,206,752 729,931 271,558 526,917 867,951 6,717,061 114,066 205,178 1,291,599 143,095 3,901,128 42,647 124,070 672,656 202,744 3,533,291 261,672 342,612 794,593 107,262 512,708 702,820 1,294,781 841,748 868,901 836,263 756,893 1,073,675 31,176,946 117,764 63,742	18,409 49 86,949 74 102,073 27 9,560 58 178,540 10 143,036 35 54,631 86 52,699 91 48,004 93 39,587 90 12,705 15 370,886 25 132,615 60 56,970 29 16,331 75 35,770 63 104,601 89 829,446 04 9,551 64 26,129 89 162,752 10 16,345 49 677,336 91 5,040 89 9,795 64 74,696 06 23,457 48 662,165 97 34,208 29 25,392 67 122,454 48 13,137 03 53,207 16 66,879 46 133,712 97 126,252 92 157,672 59 131,927 17 52,569 28 90,901 88 5,363,816 19	122,356 1,659 8,867 237,123 37,271 3,942 767,371 49,086 226,30 4,360,691 504,241 18,252 14,765 91,151 133,696 265,039 4,595 16,177,735 464,587 2,439 239,302 32,283 199,944 5,959,709 376 6,671 37,493 1,775,246 2,033,071
46 47 48 49	Wallaceburg. Whitby. Windsor. Woodstock.	$103,659 \\ 113,605 \\ 1,296,756 \\ 266,421$	63,742 99,096 2,240,254 491,423	63,742 99,096 2,025,969 491,423	6,027 26 5,772 58 367,614 19 57,568 67	85,333 22,016 2,236,035
	Total Estimated amount short returned at Inland Ports	51,014,871 5,101,885				
	Total	56,116,756	71,258,544	70,221,464	10,763,213 79	36,490,028

^{*}Nine months only, 1901.

[†]Two months only, 1901.

Imports and of Imports entered for Consumption and of the Amount of Duty collected Years ended, respectively, on June 30, 1900, 1901, 1902.

ONTARIO.

Year ended	June 30, 1901.		I	Fiscal Year er	nded June 30,	1902.	
Imports.	Entered for Con- sumption.	Duty.	Exports.	Imports.	Entered for Con- sumption.	Duty.	Number.
8	\$	\$ ets.	\$	\$	\$	\$ ets.	•
161,501 624,335 1,079,793 98,731 1,434,687 1,208,290 536,564 420,247 388,457 718,231 158,008 1,441,535 1,469,639 700,804 216,205 351,682 971,482 6,079,874 137,351 171,435 1,245,841 179,037 3,821,395 142,673 58,905 117,052 816,372 214,723 3,356,791 294,955 306,793 63,947 743,940 115,124 388,180 695,020 20,005 1,337,084 961,331 1,293,475 2,216,701 764,004 904,714 31,803,016 102,507 96,347 96,3	161,029 621,663 1,075,061 98,738 1,433,803 1,204,560 536,061 420,249 391,698 718,231 158,008 1,433,860 1,464,066 70,627 216,205 350,931 971,168 6,082,220 137,331 171,217 1,227,955 179,037 3,767,337 150,654 58,905 117,052 782,513 214,723 3,348,619 295,204 306,793 63,947 741,231 115,979 390,424 675,442 20,688 1,437,341 115,979 390,424 675,442 20,688 1,437,341 115,979 390,424 675,442 20,688 1,437,341 115,979 390,424 675,442 20,688 1,437,341 115,979 390,424 675,442 20,688 1,437,341 115,979 390,424 675,442 20,688 1,457,341 1,457,190 2,216,827 764,004 900,087 31,475,798 102,823 72,507 96,347 2,253,321 504,644	17, 276 11 80, 134 77 111, 926 25 7, 988 01 199, 623 58 147, 729 36 74, 527 32 17, 646 91 60, 945 86 30, 210 78 11, 100 45 289, 028 32 123, 451 52 59, 314 16 12, 690 42 34, 386 39 101, 173 79 771, 106 10 13, 142 55 26, 472 75 146, 507 96 620, 570 09 655, 387 66 12, 081 45 6, 360 71 8, 333 61 76, 353 31 23, 642 93 3592, 445 01 34, 942 64 19, 664 17 5, 545 49 130, 010 28 17, 073 69 18, 933 25 60, 919 23 2, 488 23 153, 112 98 17, 073 69 18, 112 98 180, 157 61 215, 386 29 369, 369 59 34, 744 86 93, 395 78 16, 242 65 6, 398 49 7, 692 35 413, 514 57 56, 771 32	106,743 6,404 5,757 230,846 32,922 10,403 61,951 105,690 308,013 6,062,690 7,376,996 12,802 2,939 71,780 215,088 542,598 6,630 1,099 17,462,156 322,857 2,428 1,437,810 21,834 290,011 4,792,858 1,710 11,577 58,907 2,104,654 3,885,335 7,023 94,964 74,711 47,085 16,452 2,794,657	275,735 335,163 1,510,023 148,132 1,527,286 882,205 880,751 446,524 320,991 785,425 151,133 1,145,127 1,562,886 797,159 322,065 427,123 1,024,589 6,721,646 161,101 213,501 1,263,973 249,826 4,192,735 407,001 41,521 108,049 723,842 261,806 4,272,258 366,232 385,472 158,094 984,035 104,138 378,140 1,061,839 396,911 1,574,177 1,223,736 1,394,573 1,214,860 38,191,850 119,713 634,187 124,380 1,90,573 1,214,860 38,191,850 119,713 634,187 124,380 2,877,216 563,743	214,130 323,634 1,511,770 148,132 1,531,025 900,802 879,324 446,524 317,518 785,615 151,133 953,356 1,407,042 797,159 322,065 420,392 1,024,188 6,669,049 161,101 213,501 1,274,916 249,826 4,209,764 403,783 41,521 108,049 790,785 261,806 4,221,611 335,353 41,521 108,049 790,785 261,806 4,221,611 335,354 1,521 1,020,626 396,656 1,568,484 1,207,626 1,330,788 2,920,579 189,063 1,211,085 38,007,593 1,211,085 38,007,593 1,211,085 38,007,593 1,211,085 38,007,593 1,211,085 38,007,593 1,211,085 38,007,593 1,211,085 38,007,593 1,210,036 633,837 124,339 2,813,169 563,743	28,815 38 67,958 48 131,698 71 10,546 06 213,887 19 150,346 85 111,691 83 19,763 75 28,002 33 42,550 46 19,198 92 285,349 75 237,667 97 66,181 54 20,591 61 47,004 46 113,243 34 839,877 56 16,764 49 29,030 87 149,730 60 26,879 51 719,705 31 26,585 36 4,766 04 9,841 83 128,487 46 27,734 93 716,999 65 38,628 35 23,177 44 36,277 54 147,353 49 17,139 07 46,661 95 92,427 95 10,367 19 152,870 45 212,124 84 250,671 66 486,449 09 33,889 54 131,979 70 6,003,510 64 18,107 96 13,042 72 9,136 84 494,108 98 68,604 99	1 2 3 4 4 5 6 6 7 8 9 10 11 12 13 14 15 16 17 18 19 20 21 22 23 4 25 26 29 30 31 32 33 33 34 35 36 37 38 39 40 41 42 43 44 45 46 47 8 48 49
********						,	
- · · · · · · · · · · · · · · · · · · ·						10 8== 010 00	
73,490,379	73,047,975	10,913,597 94	48,597,480	86,232,560	85,235,418	12,577,342 63	

2-3 EDWARD VII., A. 1903

No. 9.—Comparative Statement of the Values of

•:	· Ports.]	Fiscal			
Number.		Exports.	Imports.	Entered for Consumption.	Duty.	Exports.
4.		\$	\$	\$	\$ c.	\$
1 2 3 4 5 6 6 7 8 9 10 11 12 13 14 15 16 17 18** 19** 19** 19** 19** 19** 19** 19**	Abercorn Coaticook Cookshire Gaspé Hemmingford. Mansonville. Montreal. Paspebiac. Percé. Quebec. Rimouski St. Armand. St. Hyacinthe St. Johns. Sherbrooke Sorel. Stanstead. Three River. Valleyfield. Estimated amount short returned at Inland Ports. Grand Total.	115,877 984,463 460,771 148,236 64,568 27,166 65,314,197 271,060 33,079 5,173,843 418,175 256,176 62,500 502,537 941,381 53,174 188,164 1,326,675 76,432,042 359,626 76,791,668	138,681 159,361 48,886 51,109 137,346 15,264 68,550,993 45,840 12,480 5,439,022 22,571 55,674 383,835 2,387,396 1,001,467 88,730 631,753 337,285	136,651 159,361 48,886 51,109 137,346 10,959 61,427,495 43,326 12,480 5,355,105 22,571 55,674 387,474 2,399,465 1,007,021 89,484 631,753 337,696	3,346 06 15,503 09 4,649 68 10,331 75 4,737 67 997 89 9,136,377 02 5,721 00 635 55 961,937 79 1,774 72 3,983 91 51,463 71 144,172 09 9,445 81 40,522 31 64,901 34	2,502,052 14,975,571 228,507 174,358 2,032,564 15,040 59,708,154 270,457 124,172 5,055,356 310,857 3,396,040 2,709,172 71,742 1,392,839 573,748

^{* 9} months only, 1902.

SESSIONAL PAPER No. 11

Exports and Imports at each Port, &c.—Continued.

QUEBEC.

Imports.	Entered for Consumption.	Duty.	Exports.		Entered for	
\$			33770101	Imports.	Con- sumption.	Duty.
	\$	\$ c.	\$	\$	\$	\$ c.
156,988	156,560	4,590 33	2,934,830	80,931	80,631	4,649 90
126,956	126,956	10,337 41	13,460,545	101,496	101,496	8,256 08
62,685	62,685	4,084 13	327,165	56,260	56,260	3,757 82
11,869	11,869	1,937 27	192,368	12,907	12,907	1,713 44
228,210	228,210	9,093 93	2,612,351	127,949	127,949	7,598 56
12,314	12,314	1,042 89	26,238	9,179	9,179	1,265 17
64,372,300	56,199,450	9,018,659 74	55,442,159	69,173,465	60,949,352	10,041,662 05
38,993	43,399	4,828 91	275,625	57,327	69,852	8,889 50
14,982	14,982	605 63	56,910	15,112	15,112	1,021 98
6,324,991	6,279,477	1,065,026 39 648 66	4,438,492 283,860	6,941,665 28,825	6,813,839	1,096,658 58
25,653	25,663	2,819 95	4,641,984	53,210	28,845 52,520	1,331 20 5,006 39
33,181 395,990	32,681 391,741	44,743 10	4,041,004	389,662	391,599	45,468 80
2,477,942	2,409,629	169,022 63	3,971,997	1,582,976	1.583,988	119,549 56
1,016,360	1.016,140	149,051 71	0,011,001	1,147,772	1.111.093	168,534 64
122,875.	122,010	12,866 24	53,261	195,464	193,904	17,120 57
804,932	800,742	52,272 62	1,770,017	580,790	577,049	21,834 22
489,069	487,908	110,037 78	569,399	383,231	381,876	68,005 86
				1,076,222	1,076,550	52,790 08
• • • • • • • •		1				•••••
6,716,290		10,661,669 32	91,057,201	82,014,443	73,634,001	11,675,114 40

2-3 EDWARD VII., A. 1903

No. 9.—Comparative Statement of the Value

	Ports.	F	iscal Year er	nded, June 30	, 1900.	Fiscal
Number.	FORTS.	Exports.	Imports.	Entered for Consumption.	Duty.	Exports.
1 2 3 4 4 5 6 6 7 8 9 10 11 12 13 14 15 6 17 18	Amherst Annapolis Antigonish Arichat Baddeck Barrington Canso Digby Halifax Kentville Liverpool Lockeport Lunenburg Middleton *New Glasgow North Sydney Parrsboro' Pictou	\$ 333,525 366,561 15,588 36,823 21,837 65,469 107,153 118,459 6,758,403 184,151 145,235 108,182 697,291 35,426	\$ 219,422 65,210 21,893 5,619 13,044 5,961 34,121 38,323 6,335,691 145,905 32,665 8,945 107,411 16,058 93,019 6,349 637,180	\$ 218,586 65,870 21,893 5,619 13,044 5,961 34,125 38,640 6,051,350 145,905 32,883 10,735 109,640 16,058	\$ cts. 37,842 09 5,289 05 5,163 33 737 16 558 06 643 32 6,507 20 4,794 02 1,252,067 65 11,479 63 3,429 70 903 02 12,899 25 3,256 47 16,486 72 994 74 53,750 23	\$ 273,862 172,542 9,861 36,980 42,006 62,132 105,932 6,936,940 75,839 98,840 45,270 552,558
19 20 21 22 23 24 25 26	Port Hawkesbury Port Hood Shelburne Sydney Truro Weymouth Windsor Yarmouth. Total	155,238 4,856 70,285 850,689 37,392 168,771 291,745 917,797 12,608,973	90,214 3,398 12,552 1,613,479 348,785 33,018 235,501 522,953 	90,214 3,398 12,730 1,614,200 348,323 33,296 235,465 523,370	8,299 97 255 92 1,262 68 292,727 85 120,411 25 4,541 96 10,935 14 49,740 42	151,430 5,394 37,880 1,262,903 29 138,197 192,256 1,309,462 ————————————————————————————————————

^{*}Two months only.

SESSIONAL PAPER No. 11

of Exports and Imports at each Port, &c.—Continued.

NOVA SCOTIA.

ear ended	June 30, 1901.		Fis	cal Year end	ded June 30, 1	902.	
Imports.	Entered for Consumption.	Duty.	Exports.	Imports.	Entered for Consumption.	Duty.	Municipan
\$	\$	\$ cts.	\$	\$	\$	\$ cts.	
370,195 70,740 19,954	370,573 70,764 19,954 5,767	53,137 07 5,814 39 5,026 74 486 50	$\begin{array}{c} 260,813 \\ 194,793 \\ 13,914 \\ 2,602 \end{array}$	397,797 72,407 24,108 8,424	397,867 73,191 24,108 9,202	62,001 08 6,544 15 5,803 37	Market December of the Parket State of the Par
4,364 3,188 5,210 20,559	3,188 5,210 20,588	703 07 514 58 2,505 05	35,101 9,590 101,426	8,900 7,530 26,014	8,900 7,530 20,614	1,520 74 936 62 903 99 2,263 54	
33,273 6,455,253 128,391	33,029 6,345,337 128,520	3,535 35 1,400,165 15 15,386 07	116,319 7,589,957 92,142	36,707 6,936,983 144,571	36,904 6,929,263 144.651	3,683 83 1,503,293 23 18,581 43	1
41,120 10,175 122,967	41,129 8,626 128,443	5,721 88 647 68 14,867 13	91,218 52,959 721,969	23,076 14,438 190,902	23,071 13,359 165,478	3,011 95 725 36 22,039 42	1 1 1
15,883 55,343 172,795	15,883 55,463 173,045	2,346 97 8,814 18 25,914 63	569,776	20,907 448,951 456,517	20,907 449,631 457,008	4,107 30 51,582 10 25,494 79	
6,200 249,748 427,363 7,514	6,160 250,315 427,432 8,065	1,186 12 42,807 93 4,614 50 779 58	388,532 132,224 122,128 8,816	14,857 549,630 358,929	14,877 549,854 358,865	1,791 03 19,163 60 12,896 00	1
9,683 2,850,607 339,687	9,630 2,850,711 339,007	$ \begin{array}{c ccccccccccccccccccccccccccccccccccc$	51,066 2,680,541	13,995 13,711 1,499,323 333,637	13,995 12,141 1,498,972 338,668	2,943 77 1,369 31 148,287 74 101,998 60	64 64
31,885 103,817 590,968	31,915 103,568 588,863	5,412 75 11,053 99 57,797 20	143,474 254,489 1,344,373	20,104 221,962 666,372	20,258 222,261 668,589	2,722 69 9,639 37 56,683 90	4 64 64
12,146,882	12,041,185	2,091,536 82	14,978,222	12,510,752	12,480,164	2,069,988 91	

2-3 EDWARD VII., A. 1903

No. 9.—Comparative Statement of the Value

		F	Fiscal Year e	nded June 30, 19	900.	Fiscal
Number.	Ports.	Exports.	Imports.	Entered for Consumption.	Duty.	Exports.
1 2 3 4 5 6 7 8 9	Bathurst Chatham Dalhousie Fredericton Moncton Newcastle Sackville St. John St. Stephen. Woodstock Total	\$ 191,963 1,483,563 645,819 151,334 606,988 729,304 118,134 9,733,534 361,025 143,842 14,165,506	\$ 25,953 161,378 40,346 419,441 418,829 35,956 42,354 4,730,403 676,444 122,605	\$ 25,943 162,008 40,744 419,441 425,091 36,401 43,972 4,623,417 680,675 123,203 6,580,895	\$ cts 4,345 42 13,698 60 9,607 00 39,544 50 37,645 20 11,653 65 5,395 66 897,659 20 72,948 73 18,014 61	\$ 138,250 977,354 472,876 53,417 591,523 696,733 172,062 11,094,903 619,365 69,971 14,886,454

SESSIONAL PAPER No. 11

of Exports and Imports at each Port, &c.—Continued

NEW BRUNSWICK.

ear ended	June 30, 1901.			J	Fiscal Year e	nded June 30	1902.	
Imports.	Entered for Consumption.	Duty.		Exports.	Imports.	Entered for Con- sumption.	Duty.	
\$	\$	\$	cts.	8	\$	\$	\$ ets.	
24,212	24,281	2,980		133,925	36,148	36,218	4,616 75	
170,398	171,232	19,597		957,266	117,302	117,304	13,172 51	
53,140 409,053	52,266 409,053	9,801 31,513		446,724 39,184	42,793 460,453	43,572 460,453	9,902 41 41,352 45	
495,688	496,262	34,847		540,657	660,904	660,923	38,786 08	
34,873	35,213	10,621	77	478,209	31,101	31,302	8,963 19	
47,853	48,007	5,687		99,034	51,157	51,157	5,629 21	
4,623,134	4,587,988	959,655		14,273,846	4,990,004	4,927,624	1,055,348 97	
749,693 133,804	744,020 135,936	60,125 15,979		617,067	761,354 156,052	760,243 157,031	61,183 44 16,833 46	
100,004	100,000	10,513		11,000	100,002	101,001	10,000 40	
6,741,848	6,704,258	1,150,810	09	17,657,751	7,307,271	7,245,827	1,255,788 47	

2-3 EDWARD VII., A. 1903

No. 9.—Comparative Statement (by Provinces) of the

	1					
]	Fiscal Year e	nded June 30, 1	900.	Fiscal
Number.	Ports.	Exports.	Imports.	Entered for Con- sumption.	Duty.	Exports.
		\$	\$	\$	\$ cts.	. \$
1 2 3 4 5 6 7 8	Grand Forks Kaslo Nanaimo Nelson New Westminster Rossland Vancouver Victoria	6,211 961,416 3,679,344 1,199,225 2,477,594 4,991,348 2,484,744 2,051,930	524,953 126,549 354,632 834,516 683,899 768,999 3,877,173 3,389,811	518,506 126,278 357,768 841,814 687,051 766,593 3,798,846 3,235,963	115,617 71 29,399 50 87,912 78 185,544 14 135,174 35 154,763 81 841,253 60 805,113 17	12,085 1,251,653 4,364,903 923,998 2,318,007 4 213,047 2,756,985 5,807,513
	Total	17,851,812	10,560,532	10,332,819	2,354,779 06	21,648,191
				,	PROV	INCE OF
$\frac{1}{2}$	Brandon	105,525 $3,463,150$	410,998 6,280,866	408,875 6,290,269	68,759 11 1,212,542 76	70,729 1,014,263
•	Total	3,568,675	6,691,864	6,699,144	1,281,301 87	1,084,992
					PRINCE I	EDWARD
1 2	CharlottetownSummerside	1,147,574 201,955	435,032 67,533	438,841 67,533	134,211 48 9,190 13	612,233 69,170
	Total	1,349,529	502,565	506,374	143,401 61	681,403
***************************************]	NORTH-WES	T TERRI
1 2 3	Calgary Lethbridge Dawson	261,866 83,984	779,956 321,884 1,443,945	786,397 321,884 1,437,364	86,182 66 38,641 85 356,684 70	$1,314,250 \\ 206,686 \\ 12,699,403$
4 5	*White Horse	9,095,954	1,234,176	1,234,176	255,933 20	1,215,273
	Total	9,441,804	3,779,961	3,779,821	737,442 41	15,435,612

^{*} Two months only, 1901.

SESSIONAL PAPER No. 11

Value of Exports and Imports, at each Port, &c.—Continued.

BRITISH COLUMBIA.

Year ended	June 30, 1901.	•	1	Fiscal Year e	nded June 30,	1902.	
Imports.	Entered for Con- sumption.	Duty.	Exports.	Imports.	Entered for Con- sumption.	Duty.	Number.
\$	8	\$ cts.	\$	\$	\$	\$ cts.	
305,187 140,388 374,233 787,915 622,097 672,209 4,271,666 3,963,743	306,276 137,543 374,906 801,545 615,258 673,423 4,079,828 3,917,515	55,421 80 26,868 87 99,865 28 171,001 38 100,838 64 134,224 34 900,564 53 870,057 80	$\begin{array}{c} 17,721\\385,828\\3,512,893\\1,800,996\\5,276,619\\2,609,224\\3,597,559\\1,184,495\end{array}$	416,402 80,755 358,810 1,042,374 644,341 449,643 4,161,817 3,237,114	425,398 83,746 316,580 1,061,683 646,204 450,611 4,088,214 3,203,112	67,690 30 18,054 18 84,573 41 212,548 81 153,797 31 96,578 34 980,433 46 740,728 97	1 2 3 4 5 6 7 8
11,137,438	10,805,794	2,358,842 64	18,385,335	10,391,256	10,275,548	2,354,404 78	
MANITO 270,927 5,125,262	BA. 271,910 5,166,964	42,552 10 974,420 87	4,920 4,891,229	541,615 8,117,413	545,540 8,157,948	77,176 29 1,486,564 03	1 2
5,396,189	5,438,874	. 1,016,972 97	4,896,149	8,659,028	8,703,488	1,563,740 32	
ISLAND.	1 1						1
449,214 77,403	465,696 77,434	137,986 58 10,271 58	758,726 42,287	557,465 86,364	562,320 86,394	138,842 25 11,424 49	1 2
526,617	543,130	148,258 16	801,013	643,829	648,714	150,266 74	
TORIES	AND YU	KON.			,		
993,426 442,823 1,661,633 180,856 981,144	1,000,246 442,823 1,629,287 180,856 981,144	92,112 30 48,839 56 396,343 48 36,447 07 191,549 54	1,037,867 145,781 4,246,713 9,836,774	1,731,251 759,986 1,541,316 478,466	1,740,274 759,986 1,589,709 478,466	151,764 04 100,380 24 432,941 18 93,800 60	1 2 3 4 5
4,259,882	4,234,356	765,291 95	15,267,135	4,511,019	4,568,435	778,886 06	

2-3 EDWARD VII., A. 1903

No. 10.—Comparative Statement (by Provinces) showing the value of of Duty collected by the Dominion of Canada, during the

		F	Fiscal			
	Provinces.	Total Exports.	Total Imports.	Entered for Con- sumption.	Duty.	Total Exports.
		\$	\$	\$	\$ cts.	\$
1	Ontario	56,116,756	71,258,544	70,221,464	10,763,213 79	36,490,028
2	Quebec	76,791,668	79,508,622	72,313,856	10,593,487 59	93,540,609
3	Nova Scotia	12,608,973	10,646,716	10,369,943	1,904,971 83	12,720,343
4	New Brunswick	14,165,506	6,673,709	6,580,895	1,110,511 97	14,886,454
5	Manitoba	3,568,675	6,691,864	6,669,144	1,281,301 87	1,084,992
6	British Columbia	17,851,812	10,560,532	10,332,819	2,354,779 06	21,648,191
7	Prince Edward Island	1,349,529	502,565	506,374	143,401 61	681,403
8	North-west Territories	345,850	1,101,840	1,108,281	124,824 51	1,520,936
9	Yukon District	9,095,954	2,678,121	2,671,540	612,617 90	13,914,676
	Total	191,894,723	189,622,513	180,804,316	28,889,110 13	196,487,632

Exports, of Total Imports and of Imports entered for Consumption, and the Amount Fiscal Years ending respectively on June 30, 1900, 1901 and 1902.

ear ended Ju	ne 30, 1901.		Fiscal Year ended June 30, 1902.						
Total Imports.	Entered for Con- sumption.	Duty.	Total Exports.	Total Imports.	Entered for Con- sumption.	Duty.			
s	s	\$ cts.	\$	\$	\$	\$ cts.			
73,490,379	73,047,975	10,913,597 94	48,597,480	86,232,560	85,235,418	12,577,342 63			
76,716,290	68,422,416	10,661,669 32	91,057,201	82,014,443	73,634,001	11,675,114 40			
12,146,882	12,041,185	2,091,536 82	14,978,222	12,510,752	12,480,164	2,069,988 91			
6,741,848	6,704,258	1,150,810 09	17,657,751	7,307,271	7,245,827	1,255,788 47			
5,396,189	5,438,874	1,016,972 97	4,896,149	8,659,028	8,703,488	1,563,740 32			
11,137,438	10,805,794	2,358,842 64	18,385,335	10,391,256	10,275,548	2,354,404 78			
526,617	543,130	148,258 16	801,013	643,829	648,714	150,266 74			
1,436,249	1,443,069	140,951 86	1,183,648	2,491,237	2,500,260	252,144 28			
2,823,633	2,791,287	624,340 09	14,083,487	2,019,782	2,068,175	526,741 78			
190,415,525	181,237,988	29,106,979 89	211,640,286	212,270,158	202,791,595	32,425,532 31			

No. 11.—Statement showing the Value of Goods Entered for Consumption at the undermentioned Ports during the Fiscal Year ended June 30, 1902.

								2-3	EDWAF	RD VII.,	A. 1903
Quebec.	%	1,658 2,010	306	1,429 412 2,290 616	712	1,225 672	27,383 1,127	2,454 13,332	4,432 4,469 4,073 813	2,686 2,993 3,560	1,970 7,295 304
Ottawa.	40	1,844 3,574 314	303	riri		670 591	26,923	904		1,422 1,805 509	110,155
Montreal.	%	36,655 4,793 20,509 323	25,910 192 11,745	23,5824 23,585 8,490	6,207 316	8,693 483	24	24,580 28,662 179,949		87,388 110,870 12,331	
London.	so.	1,	•	737 841 802 907	86	1,287	38,284 232	2,829	12,575 15,937 10,911		169 19,505 5,045 83
Hamilton.	s,	537 338 274	262 83 675	4,913 437 576 1,753		662	154 26,089 152	1,560 20,697	16,006 20,800 2,075	10,299 5,412 3,803	123 12,513 10,086
Halifax.	%	19,471 886 1,124	:	2,262 470	1,331	955	121 263 33,954 616	2,304	17,455 11,835 2,204	3,293 2,491 5,667	6,734
Dawson,	90	21,012 5,996 8	1,436 105 97	0.00 S. C.	31	28	389 31 4,337 8	4,030 760 4,665	11,236 68,140 564	1,584 61 28,346	11,695
Calgary.	00	689 81,156 132	970	22882	53	. w c	4,725	1,003	3,336 3,292 1,182	1166	8,451
Brantford.	Ø.	118	24	753 64 49 6	110	369	36,7	133	3,163 3,018	388 375	250 6,921 98
Dutiable Articles.		Ale, beer and porter. Animals, living. Antiseptic surgical dressing.	Baking powder. Balls, cues and racks for bagateffe tables Baskets.	Belting, all kinds, except rubber and leather. Belts, surgical, trusses and suspensory bandages. Belts, all kinds, N. E.S. Belts	hoe, and shoemakers' ink.	Elinds, of wood, metal of other material, except textue of paper. Blue, laundry, all kinds.	Bolses and pillows Bone, manufactures of Books, periodicals and other printed matter Books, how and stay laces.	Boots, shoes and slippers, except rubber and leather. Bracers and suspenders and parts of. Brass and manufactures of.	Breadstuffs, viz.:— Arrowroot, biscuits, rice, macaroni, sage and tapioca. Grain, dour and meal. Bricks, tiles and manufactures of clay, N. E. S.	Brouns and brushes. Brotons and brushes Gandles.	Canvas for sals. Can, reed or rattan, split and manufactures of Carriages of all kinds, railway cars, trucks and parts of. Carpets, N. E. S. Carpets, and the cars of the carbets of the carbet sweepers.

SESSIONAL	PAP	ER No.	11									
534 186 67,771 107 206 552	3,529 1,091	15,088	4,601 92 881 6,485	3,344 5,249 1,340	216,017	8,055	5,461 19,715 52,266	1,658 100 44,831	1,545 34,773 55,928 10,883	182° 182°	6,074	39,194 6,767 178,122
28,318 189 189 888	1,995	150,418	:							1,800		
21,532 7,082 230,862 4,102 1,212 10,927	71,467 3,930 70,371	218,910 4,063 1,469	147,990 15,064 38,010 56,218	54,306 46,127 67,325 26,729	3,029,738 9,654	119,330	15,325 749,392 303,981	56,701 40,087 382,260 29,130	3,543 52,483 725,543 12,659	505 9,749 6,093	185,251 693,918 2,620	1,086,704 111,991 484,922
582 87 13,482 180 91	1,486	105,324	16,592 7,294 1,060 3,388	2,547 161 30 1,744	213,426	18,312	1,878 42,611 70,361	1,722 104 4,292 421	3,247 39,085 85,872 1,021	388	12,243 58,298 49	140,624 9,614 44,168
2,333 45,685 573 15	10,398	241,732 40 2,474	1,904 8,613 2,136 4,272	23.618 268 2,985	207,984	6,580	3,868 63,773 30,500	1,030 148 31,921 2,343	244 49,919 46,870	1,890	17,710 56,599 133	146,642 6,289 14,239
31,460 31,460 90 139	4,681	232 11 20,781	19,007 1,989 2,895 3,564	8,369 14,484 2,706 2,660	105,044	9,884	3,027 64,477 36,544	1,492 961 11,867	258 22,323 37,171	1,120	11,079	149,423 7,662 2,649
110. 295 44. 39	387	2,082	23,382 23,382 489 139	2,047 2,657 30 1,231	37,589	968	9,393	28,581	3,340	7.1	17,565	72,712 10,401 2,195
312	. 135		642	1,119 248 83 335	6,543	165	3,262	23	25 15,711 618	106	1,128	23,015
2,393	427	45,441	235 115 36	336 270 467	18,735	1,555	394 3,544 2,440	207 800 3,640	2,590 8,651 7,104		6,132 6,918 497	47,576 1,843 205
Cash registers Celluloid, manufactures of Cement Chalk, prepared Chicory Chicory	Clocks, clock cases, springs and movements. Clothes wringers.	Coal, bituminous and matching. Coosa carpeting, mats and matting.	" desicated paste, shells, nibs and other preparations. Coffee, all kinds, N. E.S. (see free goods). Collars. Combs, dress and toilet.	Copper and manufactures of Cordage of all kinds Corks and other manufactures of cork wood Corsets, clasps, &c.	Costumes and scenery, theatrical. Cotton, manufactures of Crape, black.	Cutfis. Cutains, made up Contains, made up	Oyeonees and promodels Dressing, harness and elather Drugs, dyes, chemicals, medicines Earthenware and china	Figsh Flashic Electric light carbons and points Flectric apparatus motors, &c.	Emery wheels and manufactures of emery Express parcels. Fancy goods Feathers, bed, &c	Featherbone Fertilizers Fibreware, N.E.S.	Fish (see free goods). Flax, hemp, jute and manufactures of Foundry former	Fruits and nuts (see free goods) Furniture, wood, iron or other material Furs and manufactures of furs (see free goods).

2-3 EDWARD VII., A. 1903

ing the Fiscal Year ended	
undermentioned Ports du	
nowing the Value of Goods Entered for Consumption at the	June 30, 1902.
No. 11.—STATEMENT Sh	

Winnibeg.	0	%	21,743 172,800 2,394	11,375	$\frac{1,320}{1,168}$	1,514 1,514 1,886	694 2,379	1,275	359 442	60,047	11,534 5,829 13,208	36,663	29,082	8,224	1,483	411,912 5,556
Windsor,	Ont.	SP .	32,745 122	12	1,940	2019	192	4.0		20,410	18,924	50 599	3,736	333	490	66,715
Victoria		€ €	27,187	12,205	259	313 136	530 606	98	168	24,077	3,892 2,311 9,364	65,452	1,029	3,422 2,186	6,397	603 10,983 244
Vancou-	ver.	· %	23,482 59,733 923	16,394	576	911 143	546	1 030	186	29,476	3,353 2,312 8,222	100,870	4,327	7,506	5,107	11,748 3,756
Toronto		u _r	7,824 7,276 10,655	458 292 1 998	10,613	6,398 10,660 5,393	4,861	1,853	1,019	581,012 28,366	20,529	35,898	15,205	75,661 60,948	4,793	8,558 111,152 68,650 8,929
Sydnov	·founda	S.	4,024	525	Ξ :	65 716	190	300		4,077	89	453	7,217	139	17	6,289
St. John's	Que.	es-	383		4	62	6			3,789	20	1,800	251	282	2,281	9,898
St. John,	N.B.	99	18,424 578 138	32 5,826	3,807	442 4,016 1,546	871	315		25,403 25,403	3,949		1.736	3,214	1,086	5,922
Sault Ste.	Marie.	so.	11,465		760	121 131		15	710	7,909	33 162 2.990	3,482	19,149	761	295 52	175,927 1,198
The state of the s	Dudable Articles.		Ale, beer and porter. Animals living. Antiseptic surgeal dressing.	Bagatelle tables. Baking powder. Pollinger	Daris cues and tacks for bagacene labors. Basker, Belting, all kinds, except rubber and leather.	Belts, surgical, trusses and suspensory bandages. Belts, all kinds, N. E.S. Belts,	Billiard tables. Blacking, shoe, and shoemakers ink	Blinds of wood, metal or other material except textile or paper Blue, laundry, all kinds.	Bolsters and pillows	Done, manuactures or. Books, periodicals and other printed matter. Boot. shoe and stay laces.	Books, shoes and slippers, except rubber and leather. Braces and suspenders, and parts of. Brass and namparters of	Breadstuff, viz.— Arrowcot, biscuits, rice, macaroni, sago and tapioca.	Bricks tiles and manufactures of clay, N.E.S	Drown gun, uekanie, sizing creani, wc. Bronsand brushes Buttons		Cane, reed or rattan, split, and manufactures of. Carriages of all kinds, railway cars, trucks and parts of. Carpets, -N. E.S. Carpet sweepers.

0.00		0.4050	81 44
SESS	IONAL	PAPER	No. 11

SESSIONAL PAPER No. 11	
28	
9,602 8,802 1,256 1,	
2, 612 2, 612 2, 612 2, 613 2, 613 2, 613 3, 140 4, 204 4, 204	
6,23,699 3,699 6,699 6,699 6,699 10,869 11,338 14,411 11,338 1,344 11,338 1,441 11,338 1,537 1,138 1,108	
2, 222, 123, 124, 124, 124, 124, 124, 124, 124, 124	
2,736 2,736 845 846 846 847 847 848 848 848 848 848 848	
19, 25 19, 341 19, 262 19, 262 10, 262 11, 262 11, 232 12, 823 12,	
288 2 2 6 6 7 7 7 7 8 8 8 9 8 8 9 8 8 9 8 8 9 8 8 9 8 9	
80,654 148 148 111 13,27 1443 1,443 1,443 1,443 1,1787 1,787 1,787 1,787 1,787 1,787 1,787 1,787 1,787 1,787 1,787 1,787 1,787 1,787 1,788 20,088 509 509 509 509 509 509 509 509	
Cash registers Celluloid, manufactures of Celluloid, manufactures of Celluloid, manufactures of Chicory Chicory Chicory Chicory Chicory Chicory Chicory Chicory Cod, bituminous and dust. Coda, bituminous and dust. Correct codes of the coolate paste, shells, nibs and other preparations Coffice, all kinds (see Free Gods). Coffice, all kinds (see Free Gods). Correct clasps, &c. Correct clas	

i

Imports for Consumption by Ports-Continued.

					'	2-3	EDWARD VII.,	A. 19J3
Quebec.	%	72,785 115,270 111,255 67 8,580 12,917 11,034 92,569	15,495 1,897 457,153		1,214 102,395	420	1,645 1,645 56 1,182 19,397	348 3,747 4,813
Ottawa.	€	18,176 5,815 6,600 397 4,081 11,489 207 21,031	:		1,859 41,914 666 161	292	2,114 2,114 19,935 2,736	2,428
Montreal,	ø,	753,438 382,574 142,975 4,041 55,153 188,895 5,961 5,961	32,813 32,813 38,316 6,902,477	18,423 234,660	94,427 513,540 1,506 7,248	11,417 11,763 1,957	39,696 39,696 179 42,590 278,624 1,444 11,444 50,328	2,003 3,003 83,095 28,014
London.	ø.	99,370 9,566 2,993 117 6,214 26,753 293 113,225	1,199 5,528 5,091 5,091	:	40,604	6	1,629 1,629 3,190 23,597 82 82 82 82 943	
Hamilton.	ø.	44,024 5,909 7,218 3,321 22,491 21,512 96 44,177	5,586 8,498 895,547	958	1,751 55,096 381 112	1,396 1,014 40	4,917 4,917 3,245 59,635 59,635 9,313	:
Halifax.	se.	57,934 10,070 8,851 548 5,228 32,995 600 40,885	883 12,214 4,437 283,494	3,755 8,198	13,391 21,936 1,121	41	2,964 175 5,729 15,744 2,814	1,355 779 8,124 2,808
Dawson.	S.	6,667 7,659 1,439 2,827 68,168	205,852	4,144 2,465	28,434 28,434 228	27	3,535 735 8,941 37,166	1,628 61 2,398 108
Calgary.	SO.	2,269 216 685 685 141 2,407 375 270 2,675	321 321 259 345,071	:	15,538		2,712 2,712 12,712	1,283
Brantford.	Ø÷.	2,249 308 589 589 51 579 1,702 47 4,184		358	8 9,981 16	403	137 101 564 9,172	275 275 558
Dutiable Articles.		Glass and manufactures of Gloves and mitts Gold, silver and manufactures of Grease, axle. Gunpowder and other explosives Gutta percha, India rubber and manufactures of Hair and manufactures of Hats, caps and bonnets.	Hay. Honey. Hops. Ink. Iron and steel and manufactures of (see free goods)	Joory Jellies, jans and preserves. Jewellery	Knutted goods. Lead and manufactures of. Leather and manufactures of. Lime Lime juice and other fruit juices	Lathographic presses	Mather and manufactures of Marble and manufactures of Mathresses Mats and rugs. Metals and manufactures of Milk, condensed. Milk, condensed. Mineral substances, N.O.P.	Mosaic flooring. Mucliage. Musical instruments. Musicard and mustard dake.

SESSIONAL PAPE	D No. 11					
41.01.02.02.02.02.02.02.02.02.02.02.02.02.02.	1,597 2,199 2,199 409 1,397 4,497	8,948 ,4,540 3,200 117,040	3,328	261 23 1,308 172 43,449	76, 051 76, 051 1,243 3,010 5,610 126,984	2,518 2,518 1,308
35, 437 10,021 13,082 11,161 11,161 1,698 1,698	1,705 1,705 1,3726 1,384 2,182 930	20,902 237 20,820 285 159,827	267	:	2,634 2,792 3,792 32,105 32,909	
809,367 127,448 77,794 204,676 588,517 463,513 4,006 29,481 18,945 27,149	8,457 18,177 31,372 6,740 25 47,479 13,984	303 83,637 17,917 73,800 12,961 143,298	33,202 6,822 11,230	1,453 17,332 17,079 18,180 62,499	1,298,031 1,298,031 9,625 125,012 63,686 550,261	121,821 17,912 24,835 94 13,966 63,280
29, 596 16, 410 11, 438 10,062 49, 798 2, 656 1,362	1,276 1,276 1,408 1,408 1,408 931 4,609	12,820 768 2,286 3,117 3,483	24,230 24,230 5,558	292 3,454 1,013 661 18,668	129 1119,056 4,797 9,300 119,939 115,018	2,453 146 514 1,910 8,620
94, 043 10, 175 11, 175 11, 175 11, 175 11, 175 12, 175 175 175 175 175 175 175 175 175 175	881 1,881 1,826 1,826 1,681	17,028 10,634 6,449 3,935 20,551	5,119	2,167 2,447 2,447 3,453 7,351 16,559	61,920 61,920 2,169 14,331 26,757 14,553	2,294 4,876 1,770 5,364
168,685 14,138 2,160 50,227 59,133 44,808 3,003 3,464 2,158	2,138 17,265 1,360 1,360 19 2,521 4,552	17,117 6,929 3,963 61,645	696 214	2,183 2,183 7,117	2,849 2,849 10,759 133,562	2,363 2,152 2,053 975 842
26,082 2,912 33,452 23,769 25,842 23,31 283 186	5,686 12,42	2,965 754 2,313 131,081 161,234		1,377	3,000 6,929 1,525 24,150	2,100 2,100 58 943
3,096 518 518 2,192 1,969 1,969 139	172 407 1255	22,463 755 2,050 14,818		855	1,866 1,866 101 101 8,276	2077
11,544 4,133 277 1,766 1,212 10,914	287.88	3,666 3955 3955 438	727	221 634 68 68 3,546 1,056	13,708 13,708 1,589 6,003 2,201	344
Oils, all kinds, N. E.S Olide cloths, of all kinds, cork matting and linoleum. Optical, philosophical photographic and mathematical instruments Packages. Paints and colours. Paper and manufactures of. Paraffine wax. Penoils, lead. Penoils, lead. Penoils, non-alcoholic.	Photographic dry plates Picture and photograph frames. Pickles Plants and trees Plaster of paris. Plates, engraved on wood or metal Pocket books, purses, tobacco pouches Polish or composition, briffs or other	Ponades Post office parcels Precious stones, N. E.S. Printing presses and machines and parts of Provisions, viz.:— Butter, cheese and lard Means, all kinds.	Quills Régalia and badges Régalia and badges Ribbons, N.E.S Rove, imported for the manufacture of twine for harvest binders. Railway and travelling rugs	Sails Satt (see Free Goods). Sand, glass, emery and fint paper Sauces, catsups and soy. Sausage casings, cleaned. Seeds, N.E.S.	Ships and vessels and repairs on Signs of any material and letters for signs. Silk and manufactures of Slate. Soaps. Spices. Spices. Spices. Spirits	" wme, not sparking. " sparking. Sponges Starch Starch Stearic acid. Stockinettes for manufacture of rubber boots, etc.

Imports for Consumption by Ports-Continued.

						2-3 E	DWARD	VII., A	. 1903
Winnipeg.	\$	93,231 18,247 2,695 2,874 81,441 23,449 707 38,333	233 836 3,541 5,394 1,899,406	7,831	2,939 52,908 4,606 813	354	6,131 43 2,007		367 6,242 6,684
Windsor, Ont.	SP	23,680 878 878 5540 3355 2,435 4 797	3,348 353 675,974	1,135	11,555 15,801 69 45	25	1,781	27,587	1,707
Victoria.	%	23,268 7,551 3,466 901 16,037 25,809 135 21,495		5,080	7,599 24,250 864	195	1,682 1,563 6,175	3,921 1,175 1,724	285 7,205 3,070
Van- couver.	₩	46,822 9,481 2,447 1,748 27,232 31,533 1,533 1,833		9,166 2,968	6,602 23,446 800 934	14,859	1,154 560 5,319 14,993	2,935 2,935	104 6,895 2,600
Toronto.	**	448,493 132,220 119,803 7,334 25,786 143,170 15,982 583,160	30,013 54,056 3,038,249	5,293 257,190	28,109 478,061 875 3,599 607	7,510	6,208 15,161 122 40,353	15,657 4,975	
Sydney.	49	7,171 1,798 1,798 189 189 6,754 9,525	326	480 468	1,666 2,346	30	952	3,343	3,128
St. Johns, Que.	S.	1,078 1,114 97 7,685 2,578	104,211		1,092		1,862		112
St. John, N.B.	99	79,874 20,084 10,493 5,073 26,497 79,756	7	1,017	12,940 30,308	279 810	1,231	5,603 1,354	496 2,684 3,387
Sault Ste. Marie.	%	3,350 367 212 212 1,631 6,401	1,777 60 164 95 95 963,487	200	9,065 8,856 681	1,784	116	1,005	425
Dutiable Articles.		Glass and manufactures of Gloves and mitts. Gold, silver and manufactures of Grass, axle. Gunpowder and other explosives Gutta percha, India rubber and manufactures of Hair and manufactures of Hats, caps and bonnets.	Hay. Honey Ink Ink Iron and steel and manufactures of (see free goods).	Jellies, Jams and preserves. Jellies, Jams and preserves. Levela from Levela from	Lead and manufactures of Leadher and manufactures of Lime Lime juice and other fruit juices Lithernaphic prosess	Machine card clothing. Magic lauterns and slides therefor.	"extract. Marble and manufactures of Mattresses. Matts and rugs. Matals and rugs.	Milk, condensed. Mineral substances, N.O.P. " and acrated waters.	Mucilage Musical instruments Mustard and mustard cake

SESSIONAL	L PAPER	R No. 11							
91,359 31,675 2,046 50,406 12,367 74,428	2,539 2,539 2,270 1,646	4,430 6,454 1,368	1,315 488 32,274	18,095 34,418 104,187	663	9,214 1,441 3,319 5,937	161,119 1,619 8,814 21,387 57,633	3,216 7,492 1,373 264 	7,311
17,862 3,251 268 1,446 8,810 23,186	214 771 146	3,103 1,273 1,260 23	167 273 2,704 2,016	801 7,508		24 980 382 402 10,243	7,600 13,034 1,855 1,668	1,882 308 233 506 1,008	1262,2
25,301 11,638 3,418 41,806 20,014 38,643	1,132 1,190 1,190 314 861	1,634 5,732 1,378 977	865 1,115 23,650	35,642 130,591	96	•	4,475 4,475 670 58,460 463 7,490 2,109 99,075	::	1000
32,679 14,584 14,584 2,933 32,087 27,562	1,166 1,400 3,655 554		1,394 1,160 1,160 16,095	31,271 1167,514		:	1,675 1,723 31,233 1,833 14,464 3,415 7,4121		121
337,000 1106,857 113,542 47,865 189,197 803,107	43,005 43,005 42,328 13,313 30,921	23,439 30,791 7,826 230	65,693 7,583 2,368 101,046	102,097 102,097 11,210 30,840	1,605	1,114 4,858 20,211 10,582 9,559 105,621	i,	3.7.8.7. 1.2.8.	000,20
1,690 2,397 1,313 1,933 1,295 1,681	189 251	596 878 35	46 5 2,778	2,016 131 3,693	23 502	133	1,000 6,983 1,083 218 218 21 7,502	143	
1,912 187 74 2,780 141 3,347	213	215	677,4	345	1,339	231	60,415 884 17 78 78 8,938	30 135 12,250	ton
135,322 14,991 2,664 48,108 24,805 49,714	2,230 1,286 1,286 837 53	2,313 12,988 15	6,431 1,953 14,648	2,742 1,219 54,170	4,629	890 890 3,251 2,931 15,935	118,866 2,097 9,737 12,137 135,999	363 363 4,405	1, 122
1,698 689 1,747 2,011 2,677 6,840	72 76 49	172 61 76 91	38 81 2,000	375 7,552 43,130		253 180 180 171	9866 99665 1,450 3629	162	70,000
Oils, all kinds, N.E.S. Oiled cloths of all kinds, cork matting and linoleum. Optical, philosophical, photographic and mathematical instruments. Packages. Paints and colours. Paper and manufactures of	Pencils, lead. Pens, penholders and rulers. Perfumery, non-alcoholic. Photographic dry plates.	Picture and photograph frames Pickles Plants and trees Plaster of Paris. Plates engraved on wood or metal	Pocket books, purses, tobacco ponches. Polish or composition, kaife or other. Pomades Predous free parcels Predous M. E. S	Printing presses and machines and parts of Provisions, viz.:— Butter, cheese and lard. Meat, all kinds. Ouills.	Regalia and badges. Ribbons, N. E. S. Rove, imported for the manufacture of twine for harvest binders. Railway and travelling rugs.	Sails Salt (See free grods). Salt (See renery and flint paper. Sauces, catsups and soy. Sansage casings cleaned. Seeds, N. H. S. Seeds, N. H. S.	Signs of any material and letters for signs. Silk and manufactures of Slate Soap. Spices. Spirits.	Sponges State State State State State Stockinettes for manufacture of rubber boots, &c. Stone and manufactures of	

2-3 EDWARD VII., A. 1903

-Continued.
r Ports-
by
Consumption
for
IMPORTS

Dutiable Articles.	Brantford.	Calgary.	Dawson.	Halifax.	Hamilton.	London.	Montreal.	Ottawa.	Quebec.
			,						
	49	(f)	69	¢.	SO.	•	¢0	%	S.
Straw	904			405	1 110				066
Sugars and syrups.	12,467		28,393	1,856,021	43,397		4	24,818	81,248
n molasses.	2,537	100	6 047		11,076				127,288
glucose, saccharine, maple sugar and syrup.	1,844	:	7,922	3,490	3,042	4,162	21,445		264
Table cloths.	:	:	944		321				10
Tape lines.	00	36	18	275	497	482	4,443	17	585
Tea (see Free Goods). Telephones telegraph instruments and batteries		475	3,579	G	699				1 721
	320	475	314		4,223	. रा			2,569
Tobacco and manufactures of	83	137	47,819	23, 158	2,546	993			964
Trawls and trawling spoons.	1	707	7 1 C	7,007	2,404				2,030
Turpentine, spirits of	36		1,009	11,931	18,688	4			57
Trunks, valises, hat boxes, &c	888	151	2 1	798	1,367				1,863
Umbrellas, parasols and sunshades	459	:	30	2,439	1,965				4,496
Unenumerated articles.	268	99	5,630	23,169	3,271				6,494
Varmish, lacquers, Japans, &c. Vegetables.	3,532		59.541	1,881	3,539	3,858			2,2/5
Vinegar	391	121	842	338	313				811
Watches, watch cases, movements, glasses, &c	110	110	1,809	2,590	20,934	64			813
Webbing	255	202		232	1,1,0				2,920 9,993
Whips, thougs and lashes	:	950	206	193	456	:		:	144
Window cornices and cornice poles.	78					29	1.174	029	
Wood and manufactures of,	16,936	3,789	5,442	14,028	35,354	24,469	160,168	15	13,130
Wool and manufactures of	211	0 905	20 550	385	200	212	1,223	196 500	202
Zinc and manufactures of.	157	0,430	118	220,324	409	770	1,500,150	100	56,050
Damaged goods	:			3,860	422		8,461	:	692
	980,807	623,719	1,556,604	4,448,947	3,443,871	2,777,001	37,138,169	2,594,879	2,994,915

IMPORTS for Consumption by Ports-Continued.

Winnipeg.		23.25 24.25 25	. 2 5.6
Windsor, Ont.	8 1,859 798 830 830 286 92 92 92	312 312 3030 3030 3030 44 402 402 402 402 402 1,369 1,788 1,369 1,	2,00
Victoria.	\$ 1,438 43,959 5,608 648 740	488.0 8.4 1.0 8.6 1.0 8.8 1.0 1.0 1.0 1.0 1.0 1.0 1.0 1.0 1.0 1.0	21,718 283 116,744 397 2,363,330
Van-	\$ 751,310 1,515 10,284 1,124 3,77 94	282 100 1,001 1,435 1,189 1,275 1,275 1,275 1,643 27,846 27,846 1,648 1,648 1,648 1,648 1,648 1,648 1,648 1,648	3888 33,840 87,556 138 3,139,672
Toronto.	212,002 212,002 21,540 25,705 2,956 3,724 3,724	1, 243 17, 284 17, 284 19, 177 19, 184 19, 187 19, 188 19, 188	22, 269 1, 060 1, 060 1, 102 20, 168 3, 228, 517 1, 036 23, 607, 538
Sydney.	% 61.	138 138 138 138 438 438 438 438 438 438 438 438 438 4	25,994 37 25,994 587,421
St. John's	8, 8, 924 962 42	3, 269 3, 268 3, 268 3, 268 3, 7, 7, 7, 7, 7, 7, 7, 7, 7, 7, 7, 7, 7,	32
St. John, SN.B.	\$ 1,306 84,705 188,791 1,355 1,347	6.2 2.2 2.2 2.2 2.2 2.2 2.2 2.2 2.2 2.2	357 185 18,198 244,845 137 2,982,489
Sault Ste. Marie.	3,919 3,919 3,02 5,8 5,8 1,16 1,16	1,342 352 352 352 352 102 1,297 1,297 5,005	43,628 120 16,328 64 1,942,293
Dutiable Articles.	Straw Sugar and syrups Molasses Candy and confectionery Glucose, saccharine, maple sugar and syrup Table cloths Table cloths	Tea (See free goods). Telephones, telegraph instruments and batteries The phones, telegraph instruments of. Tobacco and manufactures of. That and manufactures of. Trawls and trawling spoons. Turpentine, spirits of. Trunke, valises, hat boxes, &c. Twines, and manufactures of. Twinelas, parasols and sunshades Unenumerated articles. Varnish, lacquers, japans, &c. Varnish, lacquers, japans, &c. Variegales Watches, watch cases, movements, glasses, &c. Watches, watch cases, movements, glasses, &c.	Webbing Whips, thougs and lashes. Whips, thougs and osines. Willows and osines of the wood and manufactures of the wood and the wood

Imports for Consumption by Ports—Continued.

								-	1
Free Goods,	Brantford.	Calgary.	Dawson.	Halifax.	Halifax. Hamilton.	London.	Montreal.	Ottawa.	Quebec.
PRODUCE OF THE MINE.		%	est-	40	\$	49	66	€	€
Clay Coal, anthracite. Minerals Ores	1,793 109,392 21	45	50	352 76,274 196	8,567 348,602 4 4	1,282 212,409 433	32,223 1,058,133 38,360	2,089	2,794 155,348 2,179
Precious stones, not polished Salt. Whiting Other articles	5,561	370	13,619	72,341 1,587 1,088	1,109 1,547 1,547 57,135	3,075	136,769 100,425 31,472 25,689	185	29,552
Total	116,767	415	13,660	152,493	466,386	217,991	1,423,479	422,525	190,438
Fish of all kinds Fish oil Other articles				404,712 9,138	362	128	8,901 16,416 782	1,215	2,875
Total				413,890	362	128	26,099	1,215	2,875
FOREST. Corkwood bark				844	442		32,610		
Lyopy nuss. Lumber and timber, planks, &c., sawn, not shaped. Other articles	36,642	3,096	3,407	9,304	43,670	104,061	4,047 408,020 16,743	87,684 3,249	23,366 138,366 214 396 396
Total	36,642	3,153	3,407	11,258	44,207	104,809	461,420	90,933	139,476
	1,235	33,997	200	1,097 241 8,537 3,102 28,286	5,693 15,925 1,413 22,210 112,719	13,955 11,196 7,122 13,366 33,492	27,363 4,702 1,015,358 93,907 832,309 231,556	1,947	O VII., A. 1903 17,691 200,323 200,323

SESS	1018	VAL F	PAPER No. 11												
397	1,020,158		5,215 949 13,674 775 28,391 188 37,705	86,197		20,026 683 486,234	82,106	3,072	1,957 1,902 65,515	14,785 466	20,020 145 552	253	91 4,144	42,608	770,837
200,568	224,870		1,022 109 30,482 10,599 789 1,511 3,772	48,284		1,367	:	3,425	8,544 1,188	r	120,120,000,000,000,000,000,000,000,000,	:	3,224	88,226	248,614
147, 53c 54 307	2,407,133		10,731 5,259 203,650 524,987 1,257,325 1,425,937 1,024,074 25,153	4,477,116		10,074 147 1,613,267	74,761	821,781	196,162 916,708	750,825 67,072	62,785 1,924 1,924	58,479 16,762	74,453	1,369,739	10,348,044
3,013	82,476		15,537 1,368 16,719 12,537 6,473 2,35,441 1,893	289,968		6,098	130,828	101	17,894 59,799 89,305	92,921	2, 22 628 2, 327 2, 628	10,194	3,361	139,787	585,712
65,930	228,264		14,145 4,334 37,396 6,028 6,028 7,397 189,898 5,473	265,299		822 598 547,272	93,843	20,204	38,619	168,616 2,155	50 50 50 50 50 50 50 50 50 50 50 50 50 5	321 321	385	381,722	1,820,584
26,306	67,584		635 26 34,677 509,868 146,772 3,062 83,346	778,983		170,686	100.000	11,132	2,854 9,407	132,809 132,809 135,536	1,168	6,831	3,281	58,142	677,070
*	220		103	163		143	- T	-6		39 236	76			2,869	3,908
	33,997		1,109 388 388 523 3,769	5,789		541	2.821							95,488	99,737
3,987	6,710		1,270 314 22,834 134,371 35,735 20,022 106	214,685		9,667	022,62	- 00	2,052	1,079	177	52	2,107	37,090	145,270
Wool. Other articles	Total	AGRICULTURAL PRODUCTS.	Enom corn Fibres, Mexican and vegetable Fruits, green. Hemp, undressed Indian corn Seeds. Tobacco leaf for excise purposes. Other articles	Total	MANUFACTURED AND PARTIALLY MANUFACTURED ARTICLES.	Bells for churches Bolting cloths. Cotton, wool and waste.	Drugs, tyes and elements Duck for belting and hose Fish books, neets, seenes, &c.	Gutta pereha, crude, rubber, &c. Junia and oakum. Matels	Copper Copper Tron and steel	Tin Zine Orber	Newspapers and magazines Olicake meal and ootton seed cake and meal	Pitch and tar, pine. Plaits, straw, Tuscan and grass	Rags Resin or rosin Vaccous of incour	Other articles.	. Total

Imports for Consumption by Ports-Continued.

								2-3 ED	WAI	RD VII., A. 1903
Winnipeg.	e/o	:	3,188 6 673 212	81,403	1 9	64		374 151,620 19,882	171,876	25, 588 2, 699 9, 652 9, 652
Windsor. Winnipeg.	vo	43,361 362	13 360 4,410	48,916	646	.646		2,361 117,998 34,470	154,829	3,800
Victoria.	- %	412	19,	29,863	10	10		8,100 5	8,121	3,613 17,492 1,658 1,89 1,89 100
Toronto. Vancouver	0/0	1,939	20,594 16,418 18 301	39,447	114	114		10,867	11,020	2,386
Toronto.	(A)	11,210 1,498,017 8,181	524,106 3,882 1,782 16,671	2,064,163	668 9,944 794	11,406	22,487 23,742	308,825 81,383	436,842	36,667 25,861 261,311 66,770 2,160,118
Sydney.	o/o	9,470	195	498,768	699	699		20,220	20,220	2,500
St. Johns, Que.	es.	10,468 487,252 1,917	5,268	504,905				12,944	14,179	35 2,493 16,490
St. John, S. N.B.	· •	3,250	51,542 1,508 1,924	257,093	93 2,869 113	3,075		53,037	53,037	15,364 20,414 8,216 5,107 205,941
Sault Ste. Marie.	49	5,436 46,104	92	55,015				18,249 180,414 16,038	214,701	160
Free Goods.	PRODUCE OF THE MINE.	Clay. Coal, anthracite Minerals.	Ores Salt. Whiting Other articles	Total	Fish of all kinds Fish oil Other articles	Total	FOREST. Corkwood. Corkwood bark	Ivory nuts. Logs, round, and unmanufactured timber. Lumber and timber, planks and sawn, not shaped. Other articles.	Total	Animals for improvement of stock. Bristles Fur skins, not dressed Grease. Hides and skins, undressed Skins, raw

SESS	101	IAL F	PAPER	No. 11										
1,669	39,717		2,089 312 32,550	6,037 1,404 49,389 2,263	94,044		544 1,228 3,396 25,944	33,897	833 159 337,477 31.371	3,074	8,869 2,711 43	172 6,293	762,651	1,225,460
443	12,929		188 40 12,688	1,862 7,431 2,803 461	25,473		2,428 86,792	1,449	3,644 11,083 163,766 554	193 128 1,304	57	2,757	48,219	322,668
1,597	25,495		7,965	6,308 1,509 13,240 2,474	31,500		661 2,142 32,011	2,163	1,457 29,732 29,732 71,999	15,804 120	1,673	2,270	10,029	183,724
15,342	18,104		1,617 145 13,280	1,289 37 20,566 1,590	38,524		1,009	1,064 192,566 39 2,870	7,622 26,294 293,802	8,614 2,081 167	455 455	1,818	21,901	580,640
291,035	2,894,914		45,558 17,523 202,661	134,481 95,058 46,380 114,648 91,938	748,247		736 5,499 27,948 1,067,875	54,844 98,449 272,539 1,713	85,186 162,180 218,214 348,492	30,392 136,705 77,450	65,409 1,803 30,762	9,296	858,977	3,615,191
	2,560		8,401		8,404		226 1,436 4,734		2,044 20,705 187,471	123,583	955	2,639	380	344,456
29,951	194,220			5,851 12,473 37,617	56,021		355 12,440 57,114	188,249	207 139 48,671 2,557	1,749	36.971	747	40,925	390,768
1,606	256,648		18,229 3,776 54,992	130,910 191 16,773 2,120	226,991		100 128,308 116,536	21,990	8,916 30,488 221,574 71,545	12,683 25,327 21,000	3,501 564 1,409 246	541	41,196	693,374
290	774		4,574	3,025 17 1,748	9,367		1,671	15,614 74 498	55 1,419 336,542	93	223		249,234	606,358
Wool. Other articles.	Total	AGRICULTURAL PRODUCTS.	C. Broom corn	Hemp, undressed Indian corn Seed Tokacco leaf for excise purposes Other articles.	Total	MANUFACTURED AND PARTIALLY MANUFACTURED ARTICLES.	Bells for churches	Duck for belting and hose F.sh books, nets, seines, &c. Gutta percha, crude rubber, &c. Junk and oakum	Metals— Brass. Copper Iron and steel.		Olicake men and coron seed cake and meal. Oil, coconnt and palm. Pitch and tar, pinc. Platts, straw, thscan and grass	Rags Region Version Version of the Control of the C	Other articles	Total

IMPORTS for Consumption, by Ports—Continued.

Quebec.	*	667,438 19,103 10,797 160 873,436 22,275 644 15,090	1,608,943	3,818,924 2,994,915	6,813,839
Ottawa.	66	246,277 54,658 13,537 42,892 206,345 27,604	590,291	1,626,732 2,594,879	4,221,611
Montreal.	¢ø.	267, 284 329 144, 041 172 262, 431 630, 938 2, 769, 550 593, 147	4,667,892	23 811.183 37138,169	4,209,764 60,9493 2
	%	20,528 27,528 30,084 74,803 3,231 23,006	152,471	1,432,763	4,209,764
Halifax. Hamilton. London.	S.	1,443 800 62,808 730 47,721 225,689 60,635 29,250	429,076	3,254,178	6,698,049
Halifax.	Se.	32,718 27,587 6,386 16,404 215,553 57,487 22,903	379,038	2,480,316	6,929,263
Dawson.	S.	10,350	11,747	33,105 1,556,604	1,589,709
Calgary.	se.	4,225 1,614 946,417 19,826	973,464	1,116,555	1,740,274
Brantford. Calgary.	9 9	99 306 179 14,596 6,684 6,684 7,616	30,144	550,218 980,807	1,531,025
Free Goods.	MISCELLANEOUS ARTICLES,	Articles for the Dominion government. army and nilitia. Coffee, green (see dutiable). Models of inventions. Settlers' effects. Tea (see dutiable). Coin and bullion. Other anticles.	Total	Total Free Dutiable	Grand Total

IMPORTS for Consumption, by Ports—Continued.

Winnipeg.	96	2,283 66,772	501,035 238,914 19,389 17,282	846,537	2,459,101 5,698,847	8,157,948
Windsor, Vont.	S		75,276 1,818 17,062 147,438	242,034	807,495	2,813,169
Victoria.	S.	1,644 382,077 11,982	28,839 40,065 58,243 38,214	561,069	839,782 2,363,330	3,203,112
Vancou-	G	18,084 2,123 30,294	58,929 105,755 250 45,249	250,684	948,542 3,139,672	4,088,214
Toronto.	S.	267,866 21,869 78,823	හි	4,629,292	14,400,055 23,607,538	1,498,972 38,007,593
Sydney.	S.	4,620	29,185 1,249 750 730	36,534	911,551	1,498,972
St. Johns, Que.	99	829	45,084 61 481	46,334	1,206,427	1,583,988
Sault Ste. St. John, St. Johns, Marie. N.B. Que.	S.	78,784 1,019 1,730	28,683 329,921 14,780	454,917	1,945,135	4,927,624
Sault Ste. Marie.	%	312	66,462 4,015 700 19,722	92,071	978,286	2,920,579
Free Goods.	MISCELLANEOUS ARTICLES.	Articles for the Dominion Government array and militia Coffee, green (see Dutable). Models of inventions.	Settlers' effects. Tea (see Dutiable). Coin and bullion. Other articles.	Total	Total Free. " Dutiable.	Grand Total

No. 12.—Exiorrs of Canadian Produce from the undermentioned Ports—Fiscal Year, 1902.

		2-5 LDWAND	VII., A. 1903
Niagara Falls.	S.	1770 298,278 17,636 1,860 1,25 125 18	275 1,861
Montreal. Nanaimo Westminster	Ø₽:	1,081,928	
Nanaimo.	S	2,850,867	7,486
Montreal.	O.	123,998 1,939 6,258 11,400 264,725 264,725 157,368 38,013 38,013 5,798 5,798	95,635
Hemming- ford.	es.	11,550 8,370 8,370 14,589 300 17 17	170 680 2,122 2,966
Halifax.	S.	102,140 155 88 88 135 135 135	9
Fort William.	S.		
Fort Erie.	SP.	22,060 113,480 11,060 2,141 2,141 2,22 2,22 1,457 1,562	125 1,040 6,851 12,461
Abercorn, Coaticook, Fort Erie.	S.	66,795 3,686 164,131 5,270	0.2.
Abercorn.	90	23,877 6,324 113	2,802
	THE MINE.	Asbestus, first-class. " third class Goal Coal Coal Chromite (chronic iron) Felsnar Gold-bearing quartz, dust, nuggets, &c. Gypsum or plaster, crude. Retals, viz.— Copper, fine, contained in ore, matte, regulus, &c. Copper, black or coarse, cemeut copper and copper, black fine, contained in ore, &c. Lead, pig. Nickle, fine, contained in ore, matte or specie Platitum, contained in ore, concentrates, &c. Micher on contained in ore, concentrates, etc. Allow, metallic, contained in ore, concentrates, etc. Cother forms Charles &c. Mineral pigment, iron oxides, ochres, &c. Mineral pigment, iron oxides, ochres, &c. Mineral pigment, iron oxides, crude Crudio-Mineral, coal and kerosene, crude Authorsal, coal and kerosene, crude	Iron Manganese Other Phosphates Plumbago, crude ore and concentrates.

SESSIONAL PAP	ER No.	11						
8,543	340,162			0		718		5,998 60,156
	1,235,301						3,840,431 55,878	998
90	3,148,694	* · · · · · · · · · · · · · · · · · · ·		7,000			2,550	
157	978,797	210	3,598		483	143,749	255 304,062 1,199	715
169 395 1,522	45,806	51,350	2,119	ត់ ត	4,164	6,351	28,911 4,557 11,895	78,068
475	104,031	1,869,095	2,825 1,017 28,856 258 258 252,696	207,162	6,712 2,542 1,716 60	60,058	375 375 553 25,570	2,133 184 38,875 4,729
16	16							
12,149 117,556	329,558				50			5,747 276,135 119
427	240,744	41		26	21		19,300	1,887
1,310	34,441	123	13 956	2			2,145	533 38 4,225 13,665
Salt Sand and gravel. Slate Stone, ornamental, granite, marble, &c., unwrought Building, freestone, limestone, &c., unwrought For manufacture of grindstones, rough Other articles	Total	Codfish, including haddock, ling and pollock, fresh Dry salted Wet salted	Pickled. Tonguesand sounds. Mackerel, fresh Canned Canned Fickled Halling fresh	Pickled Herring, frosh or frozen Pickled Camed	Smoked	Preserved in cans Lobsters, fresh Canned Bait, fish Clanus or other	Salmon, fresh Smoked. Canned. Pickled.	Salmon or lake trout Fish, all other, fresh Prisk led. Fish oil, cod Seal. Whale Other.

No. 12.—Exports of Canadian Produce from the undermentioned Ports—Fiscal Year, 1902—Continued.

Winnipeg.	₩	439	380			10,000		118
Vancouver. Winnipeg		3,701	309,906	45,096	178,325	446,164		1,141
Sydney.	€	1,323,602						π, 800
Sault Ste. Marie.	es-			26,154		2,000		1,288,081
S. John, N.B.	%	6,313	100	171,512	51,078	317	296	4,864
St. Johns,	ese.	11,793 640 45,090 185	78,365			30,550 14 8,536	00	5,261
St.	₩.		676				74	532
Rossland.	€		1,926,819	494,629		130,343	25	
Quebec.	%	58,568 38,114 104,395					Ď	
Prescott.	€	410	90 481,970	1,349,346	36,928	293,093 46,359 20,027	441	803
	THE MINE.	Asbestus, First-class "Second-class "Third-class Barytes, ground and unground. Coal.	Felspar. Gold-bearing quartz, dust, nuggets, &c	Metals, viz Copper, fine, contained in ore, matte, regulus, &c Copper, black or coarse, cement copper and copper in pigs	Lead, metallic, contained in ore, &c. Lead, pig. Nickle, fine, contained in ore, matte or speiss. Platinum, contained in concentrates, or	other forms. Silver, metallic, contained in ore, concentrates, &c. Mica, cut to sizes. Edges trimmed (to cut to size). Edges untrimmed (to cut to size). Ground.	Mineral pigment, iron oxides, ochres, &c. Mineral water Oil, mineral, coal and kerosene, crude. Ores, viz.:—	Antimony Iron Manganese. Other Phosphates Plumbage, crude ore and concentrates

SESS	IONA	AL P	API	ER	No.	11			•															
2,574				13,573				:								20		-		20	: :	284,816		
1,363			10	986,231			7,770	:	14		409	2.044	92		154				2,615	319,378	0.00	452 179		
	:		2	1,329,407													447							
3,871	750	5,655	4,745	1,331,710			12									00	5,326				20,868	02,083 2,059		
1,649			3,907	241,019		167	40,100	6.115	11,881	26,100	614	59,946	9,919		6,039	255	. 21		109,142	67,899	000	115,992	one	6,776
48		:	6,880	192,504		•			36		GI	495			9	20	988.6		4,730	1,750		11.989	234	
	12		1,148	2,447		58	44,079		गुं ।	30	II :	67			192	56			1,094	7	000	719	0.1	
	:			2,551,856		:																		
09	:			201,190			74,039					3,165				126	31.500			1.680	:		016,1	
	:		33,633	3,002,723								32							16,701	1,313	1,720	107,20		
Salt Sand and gravel. Slate	Stone, ornamental, granite, marble, &c., un- wrought.		Other articles.	Total	THE FISHERIES,	Codfish, including haddock, ling and pollock, fresh.	Dry salted	Pickled Townes and sounds.	Mackerel, fresh	Pickled.	rialibut, fresh.	Herring, fresh or frozen. Pickled.	Canned	Sea fish, other, fresh	n pickled	Oysters, fresh	Lobsters, fresh	Bait, fish	Salmon, fresh	a canned	Salmon or lake trout	Fish, an other, Iresu	Fish Oil, Codseal	whale other

No. 12.—Exports of Canadian Produce from the undermentioned Ports—Fiscal Year, 1902—Continued.

										, 2	2-3	ED	VVAF	RD	VII.	, A. 1	903
Niagara Falls.	40	1,856	68,728	622	13, 39,941 3,160 360			2,296	2,170		3,023	20,624	9,904		13,495	326,551	
Montreal. Nanaimo. Westminster	¥5	2,862	3,900,724		16						40,775					252	
Nanaimo.	%		4,200	*			:			::	62,678				4,117	1,640	
	S.	85,664	541,575	34,543	888		•	2,190	1,820	720	7,118	2,878	2,750,111	234,906	25	8,857	
Hemming- ford.	se.	. 4,418	200,879		360	5,425	*	8 0 0 0 0 0 0 0 0 0 0 0 0 0 0 0 0 0 0 0				3,183			21,515	2,025 336,606	301
Halifax.	Ø₽.	12,406	3,509,290		62			403			8.590		1,050	18,772	18,000	117,153	18,909
Fort William.	V			•													
Fort Erie.	Se.	5,258	287,381		9,405		•	437	2,433 488	: :	7,044	583	470		32,855	233,267	
Abercorn. Coaticook. Fort Brie.	60	1,814	23,657	5,287	2,821 8,160 684	1,405			1,412	:	:	856	36,061	879	170	145,404	
Abercorn.	40	121,814	186,543		6,171 4,184 60			128		200,0	1,000	2,202			613	2,200	
	THE FISHERIES—Con.	Furs or skins, the produce of fish or marine animals. Other articles.	Total	Ashes, pot and pearl. Leached	All other. Bark for tanning Firewood	Knes, and futtocks.	Logs, cedar, capable of being made into shingle bolts.	Hemlock	Pine.	" Tamarack " All other	Lumber, viz.: battens	Dasswood. Butternut.	Deals, pine Spruce and other	Hickory	Laths. Palings.	Pickets. Planks and boards. Joists	Seantling

S	FS	SI	ON	AI	PAP	FR I	No. 11	

SESSIONAL PAP	En No. 11				
78,558 19,492 2,058 165,127 11,196	10,956		207	787,284	76,318 482 482 482 483 483 483 483 483 483 677596 677596 4964 4964 4964 48964
1,679				56,636	39 90 33 23 21 21 2,818
1,810				318,592	
8,906 6,509 19,143 19,441 1,770	616	6,603 17,398 16,779	6,476 8,950 7,805 6,230 89,069 10,061	4,377,805	538,060 4,682,629 23 257 257 257 257 257 257 257 257 257 257
72,755 27,644 2,560 2,717	14,347 13,798 1,349 268		4,309	513,517	1,534 4,975 650 660 1,468 35,420 774,452 774,452 1,845 1,845
1,592 17,791 16,389 1,464 24,465 2,149	97	12,324	2,603	999,565	2,817 122,21 12,221 12,221 833 90,890 222,605 14,689 14,689 49,911
			16,688	16,688	
60,433 4,046 36,362 4,003	16,302 638 179 4,106		283 283 1,283	418,532	260 102,055 82,166 1,080,949 1,584,118 1,584,118 1,737 1,613 1,613 1,613 1,613 34,547
15,443 93,318 22,233 31,385 . 240	387 60 161 10,527	2,320	1,203 3,237 94,492 8,220	507,549	1,703,683 38,217 66,024 92 174 219,136 3,032,194 257,743
46,121 394 5,137 12,846	52.		804 804 806 908 909	243,920	3,847 25 401,690 52 8,522 8,522 32 52 10,533 4,115,754 10,825 30,969
Shingles Shooks, box Other Staves, standard " other than headings " other humber, N. E.S. Match blocks. Masts and spars. Pring. Pring.	" hoop " telegraph " telegraph " other Posts, cedar, tamarack and other Shingle bolts, of pine or cedar Sleepers and railroad ties Stave bolts.	Timber, square, viz Ash. Birch. Birch. Maple.	Pine, red "white All other Wood, blocks and other, for pulp Other articles of the forest	Total	ANIMALS AND THEIR PRODUCE. Animals, horses, one year old or less. " cattle, one year old or less. " over one year old. " swine. " sheep, one year old. " sheep, one year old. " over one year old. " other Doultry. Bones. Butter Cheese. Eggs. Figgs. Firs, dressed.

No. 12.—Exports of Canadian Produce from the undermentioned Ports-Fiscal year, 1902—Continued.

Winnipeg.	6 €	88	284,934			46				, .	:						99	
Vancouver, Winnipeg.	00	500	356,590									60,094				5,801	235 430,036	
Sydney.	u ₀		447		:			•				0 0 0 0 0 0 0 0 0 0 0 0 0 0 0 0 0 0 0						
Sault Ste, Marie	9	12	90,868		:	507	85		700	109,253		3,650				37,384	36,955	
St. John, N.B.	\$	273,249	1,045,045		2,286	1,404 22,945 8,151	5,481	7	30		88	554		2,141,374	65, 195	252,076	3,192 815,681	157,516
St. Johns,	€.	15 2,590	31,521		133	11,605 11,605 10,539	06				40	33	4,503	1,016		40,423	1,5	2,848
St. Armand.	S.		53,624		1,010	25,648 1,181 324	1,322		09			1,480	7,682	3,384		182	7,356	
Rossland.	Sp.			,														
Quebec.	SP.		112,030				001	:				9 437		131,227	41,884	324	119,720	2,570
Prescott.	se.	4,114	93,236			155		:					22,914			28,604	4,235	• • • • • • • • • • • • • • • • • • • •
	THE FISHERIES—Con.	Furs or skins, the produce of fish or marine animals.	Total	THE FOREST—Con.	-6	, all other Bark for tanning Firewood	Ivory nuts, vegetable Lynes and futtocks	: 2	" elm."			all other Lumber, viz battens	Basswood	Deals, pine 8t. spruce and other 8t.	Deal ends Hickory	Laths Police	A status Pickets Planks and boards	Joseph Scanding

SESSIONAL PAPER No. 11	
Α	122 18,274 3300 4,850 28,83 28,830 8,696 696 696 110 110
16.5	498,672 4,700 4,700 1,65 1,00 1,345 9,612
082	105
8,902 12,728 344 5,651 23,278	1,907,062 4,258 220 22 22 28 88 28 28 28 28 250 250 250
323,098 119,246 25,839 11,303 23,658 29,704 162,326 33,407 31,864 31,663 8,618 8,618 3,652 1,028	482,531 725,974 725,974 725,974 725,974 106 106 805 506,805 544,365 35,218 35,218 11,861 67,380
84,466 4,839 41,684 1,294 1,294 1,046 16,988 16,988 16,988 16,988 1576 1,576 1,576 322,025 409	2,119,877 8,085 233 24,375 56,700 70,139 13,075 46,516 45,516 45,516 113,075 2,193 116,169
96,154 1,101 4,3350 22,201 4,185 359 359 359 47 47 47 2,383 2,383 27,423 22,122 27,423 232	395,554 41,360 1,420,185 5,261 33,209 508 696 286,216 177 177 187 58,216 58,216 58,216
63	1,035 1,035 1,2 1,2 1,2 1,2 1,2 1,0
55,046 28,360 3,790 27,395 27,395 13,325 13,227 40,531 21,768 21,768 21,768 21,768 21,768 21,768 21,768 21,768 21,768 21,768 21,768 21,768 21,768 21,768	3,248,026 42,380 3,600 3,600 123,640 8,891 8,800 8,146
52,567 1,626 479 13,861 13,861 4,000 4,000	1,142,053 8,165 1,426 1,980 1,
Shingles Shooks, box. Shooks, deter Shooks, other Shaves, standard All other lumber, N. E. S. Maste blocks. Maste blocks. Piling Poles, hop " telegraph" " other " other " other " osts, cedar, tamarack and other Shingle bolts, of pine or cedar Sleepers and railroad ties Sleepers and railroad ties Sleepers and other, for pulp Maple Oak Him Maple Oak Pine, red Pine, white Pine,	Animals—Horses, one year old or less Animals—Horses, one year old or less " Cattle, one year old or less " Cattle, one year old or less " Neep, one year old or less " Sheep, one year old or less " Over one year old or less " Other Over one year old or less " Over one year old or less

No. 12.—Exports of Canadian Produce from the undermentioned Ports—Fiscal year, 1902.—Continued.

2-3 EDWARD VII., A. 1903

Niagara Falls.	\$ 488 11,623 215,625 10 10	7,862,302 20,894 64 88 38,954 224 224 17,582	1,956 639 60 36,561 97,80 4 9,262,652	74,352 93,590 4,527 1,746 10,358
New West- minster.	se ⊗		3,096	
Montreal, Nanaimo.	66			
Montreal.	2,608 12,561 27,676 141 141 6,606	631,183 325,822 30,997 37,201 2,077 2,077 708,425 21,785 4,492	3,200 4,050 11,514 27,390,495	385,477 385,477 30,882 15,292
Hemming- ford.	\$ 4,406 2,297 29,552 1,038	24	16, 494 10, 908 871, 259	1,328 328 1,328
Halifax.	\$8 80 30 1,301 505	57,697 9,898 5,996 5,996 11,301 2,024 2,024 5,379 5,379	1,591 42 701 562,192	3 197 819,241 2,844 51,650 1,166
Fort William.	OF:			
Fort Erie.	\$ 506 7,578 6,214 104,836	239 1, 1, 2,	7,515 282 27,774 10,853 2,486,845	11,429 1,252 1,252 273 2,397 975 989
Coati- cooke.	\$ 288 8,221 9,692	2,607,269 66,467 138,314 1,871 1,578 26,216 1,350 39,851 17,799	1,807 2,638 26,184 8,414,556	690 382 3415 245,548 8,132 27,145
Abercon.	\$ 576 6,214 286,243 1,277 55	265,639 7,932 7,20 18,856 240 1,751	35,746 4,489 1,627,540	1,197 5 140
	Grease and grease scraps. Glue stock Hair Hides and skins, other than fur Honey Lond		Tails Total Total Total	Balsam Gider Flax Fruit, viz.: Apples, dried. Berries all kinds. Canned or preserved. All others, N.E.S. 4

SESSIONA	AL PAPER No.	11					
87,539 65,663 35,590 100,777	619,829 246,570 99,440 9,185 136,868 70,484	1,160 66,411 1,703 135,642	. :101 101 322 323	900,931 	1,656 29,811 9,214 28,490 10,259	3,338,580	1,148,997 21,092 4,479 300
			10		2,499	2,881	1,040
112,451 864 78,287 12,365	578,486 557,238 202,678 4,598,498 1,698,087	100,602 23,792 435,610	88 900 938 850	1,805 350 960	1,184 2,976 305 2,078	8,905,033	6 44,300 13,544 7,009 178
146	4.769	310,959	198	1,896	2,2572	324,720	1,165
2,24	38,137 6,265 8,245 8,245 501 501 5,207 174,460	2,894 1,483 15,777	750 750 16 10	908	2,254 2,254 299,598 2,081 4,372	1,440,918	319 6,500 7,567 247
	82,600					7,358,725	
14,773	22,098 62,096 30,948 573 91 31,901	:: :	473	108,899	222 10,169 17,270 20,107 4,900	433,737	311,955 11,295 420
12,152 4,043 57,110 370	255 530 60 60 60 60 60 60 60 60 60 60 60 60 60	119,171 3,063 145,160	10,077 376 85	24,655	17,802 17,802 242 712	2,849,033	27,407
× : ×	364 4,412 882 882 43,762 55,270 24,517	2,730 3,307 144,655	7,500	176 44 649 762 762	3,012	294,956	37,501
Grain and Products of, viz.: Barley Beans. Buckwheat Indian corn	Oats Canned. Peas, whole Split Rye Uheat Other grain Bran Flour of wheat	Flower of rye Indian meal Oatmeal Meal, all other Hay.	Hops Malt Maple sugar Nus Souds	Clover Flax Grass All other Straw Tolacco leaf	Trees, shrubs and plants. Vegetables, caned or preserved Potatoes. Turnips. All other vegetables. Vines, grape and other. Other articles.	Total	Acid, sulphuric Agricultural implements. Books, pamphlets, maps, &c. Biscuits and bread Bricks. Buttons.

No. 12.—Exports of Canadian Produce from the undermentioned Ports—Fiscal Year, 1902.—Continued.

					2-3	EDWA	ARD VII., A. 1903
Winnipeg.	90	1 13 91,906 125	27 131	16	62	512,274	10 1,023 1,023
Vancouver.	€	. 86 48,966	152	70	28,067	103,845	57.
Sydney.	90	348				853	
Sault Ste. Marie.	S.	66,841	25 376		6 : 62	73,206	3,475
St. John, N.B.	%	2,273 3,400 1,344 182,550 140	183,749 186 24,138	1,060 45,631 469 3,177 48,139	147 987 17 17 4,633	2,677,474	1,069 35,149 25,310 16,647 25,32
St. Johns, Que.	99	1,032 1,815 83,363 315 29	68,061	1,864 49 32 32	64.	439,953	1,290 (553 726
St. Armand.	99	1,007 2,762 61,540 643 85	215,692 4,350 4,030	87,305 17 112 112	962	2,520,873	33,317 37,330 1,500 38,
Rossland.	€0	26				1,149	
Quebec.	*	1,096			2,719	257,524	
Prescott.	€	18,749	9,780	123	2,350	211,019	107
	ANIMALS, ETC.—Con.	Grease and grease scraps. Gine stock Hair Hides and skins, other than fur Homes Land	Meats, viz Bacon Beef Hams	Pork. Poultry, dressed or undressed. Game Tongues Camed All other, N.E.S.	Oll—Lard Neat's foot and other animal, N. E.S. Sheep Pelts Tails Tails Wool Other articles	TotalAGRICULTURAL PRODUCTS—Con.	Balsam Gider Flax Fruit, viz.: Apples, dried " green or ripe Berries of all kinds Canned or preserved All other, N. E.S.

SESSIONA	SESSIONAL PAPER No. 11										
	134 3,885,092 5,606 815 32,640	242		963	28,033	3,955,490	1,795				
	34,330	3,442	9	52	1,676 10,958 10	285,108	7,989 9,786 1,036				
	503	455			5000	2,244	63				
2	218		1,101	388	85 460 2,559	15,034	1,204				
11,245 931 4,039 1,574	314,245 82,523 3,500 7,997 1,466,744 8,547 685,019	2,127,588	163	6,304	8,753 48,529 9,558 9,558 397 5,535	4,908,638	56 932 13,545 2,949				
	74 14,357 161,851 16	484,526	59	2,770	822 433 300 279 6,324	673,805	5,100				
23.55 23.55	3,764 11,966 11,966 12,720 6,731	16,240 348 463,455	15	577 748 748 252 1,630	6.827 1,245 13,996 109	662,625	137,601 9,982 4,877 413				
			6		50	24	343				
24	186 18,224 3,714 109,374	177 128 22 22 54,422			·	186,387	205 1,324 25				
	72,247	21,624	177	2,950	8 7 8 7	97,174	7,148				
Grain and Barley Beans. Buckwl	Oats. Pease, whole Rye Wheat Other grain Bran Flour of wheat.	Front of rye Indian meal Oatmeal. Meal, all other. Hay. Hemp.	Malt Maple sugar " syrup. "Vuts	Seeds:— Clover Flax. Grass. All other.	Tobacco, leaf Trees, shrubs and plants Vegetables, canned or preserved Potatoes Turnips All other vegetables, Vines, grape and other. Other articles	Total	Acid, sulphuric Agricultural implements Books, pamphlets, maps, &c Bisenits and bread Bricks. Bricks. Butons.				

No. 12.—Exports of Canadian Produce from the undermentioned Ports—Fiscal Year, 1902—Continued.

2-3 EDWARD VII., A. 1903

		2-3 EDWARD VII., A. 18	103
Niagara Falls.	99	28, 100 12, 310 14, 068 14, 068 14, 068 16, 681 16, 681 11, 68	39,332
New West- minster.	Ø.	22,076 22,067 22,067 13,930 11,193 13,930 100 100	
Nanaimo.	S	36,342	
Montreal.	Se.	1,734 1,658 1,0304 1,658 1,0304 1,0304 1,0304 1,1423 1,1423 1,1423 1,1423 1,1609 8,9151 1,609 8,9151 1,5036 8,9151	46,578
Heniming- ford.	40		49,422
Halifax.	6/2	1,383 1,383 1,383 1,383 830 660 660 660 13,849 1,488 1,488 1,033 1,033 1,488 1,488 1,488 1,488 1,488 1,488 1,488 1,488 1,488 1,488 1,488 1,488 1,488 1,536 1,638 1	5,246
Fort William.	90)	
Fort Erie.	66	300 219 109 420 253 4,192 1,192 6,016 6,016 6,016 6,016 6,016 6,016 1,20 1,53 1,5	64,070
Coati- cooke.	%	341 46, 146 483 3,258 3,258 3,258 16,326 151 16,326 153 16,326 450 308 180 180 451 4,151 4,151 4,151	9,750
Abercorn.	S.	20 20 20 20 20 60 60 60 60 60 60 60 60 60 60 60 60 60	1,600 3,564
	MANUFACTURES—Con.	Candles. Carriages. Carriages. Wagons. Wagons. Bicycles "parts of Charcoal Cement Conders. Clothing and wearing apparel Colching and wearing apparel Cotton vaste. Cotton waste. Drugs, chemicals and medicines, N.E.S. Dry estuffs Electrotypes Explosives and fulminates of all kinds Felt, manufactures of Fertificans Felt, manufactures of Gypsum or plaster, ground Hats and caps. Household effects, N.E.S. Los Iron and steel and manufactures of, viz.— Stoves.	Pig-iron. Machinery, N.E.S.

SESSIONAL PAPER No. 11
2, 451 16,334 21,334 9,557 12,373 13,015 11,013 13,015 14,607 2,538 3,583 1,588 11,064
88 88 88 99 99 99 99 99 99 99 99 99 99 9
2, 458 2, 458 2, 458 3, 334 16, 515 10, 528 10, 528 10, 528 10, 528 10, 528 10, 528 10, 528 11, 548 11, 548 11, 681 12, 287 13, 287 14, 274 14, 274 14, 274 11, 681 12, 287 13, 688 14, 548 14, 574 14, 574 14, 574 14, 574 16, 518 17, 528 18, 688 18, 688
2,069 1,777 2,099 498 895 895 3,222 1,839 4,227 4,227 4,730 2,214 2,214 2,214
271 15,552 11,582 11,583 22,456 60,606 60,145 1,043 332 255 25 25 25 25 25 25 25 25 25 25 25 2
8
1,020 1,457 1,457 1,457 1,000
821 9,738 1,160 1,16
1,067 4,255 194,255 2,073 388 888 16,616 16,616 16,626 10,625
Sewing machines Iron and steel and manufactures of, viz.— Scrap iron or steel. Hardware, N.E.S. Steel and manufactures of Juweller's sweepings Lamps and lanterns. Sole Upper Boots and shoes. Harness and saddery Other manufactures of Liquors:— Ate and beer Brandy Gin. Wines Wines Wines Wines Wines Other spirits, N.E.S. Metals, other than iron and steel Musical instruments, viz.— Other Other Other Other Other Other Other Strach Other Oil, N.E.S. Photographs Plumbago, manufactures of shafes. Cother Oil, N.E.S. Photographs Plumbago, manufactures of shafes. Ships sold to other countries Soap. Starch Store, ornamental, viz.— Granite, marble, &c. Granite, marble, &c. Sugar of all kinds, N.E.S. Building, viz.: Freestone, limestone, &c. Sugar of all kinds, N.E.S. Sugar fourse syrup. Thin, manufactures of Tobacco, viz.— Cigarer Sungar

No. 12.—Exports of Canadian Produce from the undermentioned Ports—Fiscal Year, 1902—Continued.

							2	-3 EDWA	RD VII.,	A. 1903
Winnipeg.	9 €	140	25 19 2,060	28	1,541	29,983		332	28,516 28,516 4,678	47 23
Vancouver.	: \$\text{\$\psi_{\text{\text{\$\psi_{\text{\text{\$\psi_{\text{\text{\$\psi_{\ext{\$\psi_{\text{\$\psi_{\text{\$\psi_{\ext{\$\pi_{\ext{\$\psi_{\ext{\$\psi_{\ext{\$\psi_{\ext{\$\exitingles}}}}}}}} \ext{\$\pi_{\ext{\$\psi_{\ext{\$\psi_{\ext{\$\psi_{\ext{\$\exitinglestininterestinestininterinfty}}}}} \ext{\$\pi_{\ext{\$\pi_{\ext{\$\exitinglestininterinfty}}}} \ext{\$\pi_{\ext{\$\pi_{\ext{\$\psi_{\ext{\$\psi_{\ext{\$\psi_{\ext{\$\exitinglestinintering}}}}} \ext{\$\pi_{\ext{\$\pi_{\ext{\$\pi_{\ext{\$\pi_{\ext{\$\exitinglestininterinftininterinfty}}}}} \ext{\$\pi_{\ext{\$\pi_{\ext{\$\exitinglestininterinfty}}}} \ext{\$\pi_{\ext{\$\exitininterinfty}}}}}} \ext{\$\pi_{\ext{\$\exitininterinfty}}}} \ext{\$\pi_{\ext{\$\pi_{\ext{\$\exitinininterinfty}}}} \ext{\$\pi_{\ext{\$\exitininterinfty}}}} \ext{\$\pi_{\ext{\$\exitininterinfty}}}} \ext{\$\pi_{\ext{\$\exitininterinfty}}}} \ext{\$\pi_{\ext{\$\exitininterinfty}}} \ext{\$\pi_{\ext{\$\exitininterinfty}}}} \ext{\$\pi_{\ext{\$\exitinininterinfty}}}} \$		185 108,744 75,020 10		9,685	406,709	10,072	1,547	35,829 35,829 34,431	1,974
Sydney.	oo.				45	85,184	9,303		397	1,060,371
Sault Ste. Marie.	€€	35	195 60	36	2,131			20	48,390	25 109 3,601
St. John, N.B.	¥÷	105	545 1,898 114	28	2,989 118 2,160	2,190 35,176 36,176	2,656	1,621 185 2,519	63,996 200 200 6,225	2,297 2,297 264 6,966
St. Johns,	90	5,230	3,943	8	2,114	34 7,231 5,403 729	223	28,143 100 238	68 52,872 35 10,961	204
St. Str.	49	195	110 55 60 60 1,217		1,048	989 1,871 8,616 89	5,643	5,104 350 50 107	99,185	205 272 272 10,329
Rossland.	₩		32.55		2,825	12		9	19,898	2225
Quebec.	90		20.08		1,891	1,781		450	009	316
Prescott.	99		35	750	239	7,352	74,505	300	23,320	246 16,495 285
	MANUFACTUEES—Con.	Candles. Carriages. " parts of.	Carts. Wagons. Bicycles. Diarts of parts of Other vehicles.	Charcoal Cement Cinders	Clay, manufactures of Clothing and wearing apparel Codeling and wearing apparel Cordage, rope and twine	Cotton fabrics. Cottons, other. Cotton waste. Drugs, chemicals and medicines, N.E.S. Dye stuffs.	Electrotypes Extract of hemlock bark. Explosives and fulminates of all kinds.	r eu, manuacures or Pertilizers Fur, manufactures of Glass and glassware, N.E.S. Grindstones, manufactured.	(cypsum or plaster, ground. Hats and caps. Household effects, N.E.S Ice India rubbe, manufacture of	Store and manuactures or, v.z., Store and manuactures or, v.z., Store and Machinery, N.E.S. Machinery, N.E.S.

SESSIONAL PAPER No. 1	1				
		. 1000 .	සු දා		es 9 · · · ·
107 107 622 252 252 253 145 148	27 204 4,125	175 1,950 10	53	7 =	
2,033 3,629 17,155 185 363 363 11,236 1,085 1,085 1,726 7,917	269 . 6 . 220 675	9,170	680		7 : : : : : : : : : : : : : : : : : : :
2,033 3,629 17,1155 17,1155 17,1155 17,115 363 363 11,236 11,035 1,726 1,726 1,726 1,726	269 6 .39,220 6 1,224 71,675	17,0			334 10,051 1,150
1 1912 1 1 1 1 1 1 1 1 1 1 1 1 1 1 1 1 1		1 1111	1 1 1 1 1		
726 178,377 56					
		: :::::			
625 163 30,934 16 760 780	297	: 145 940 : 3	39	: : : : :	
66 : : : : : : : : : : : : : : : : : :					
m #150000#00000		. = 10 = 000	: : :	0#	10 80
1,043 224 877 12,612 50 10,460 193 87,204 11,288 32,718 34,518 34,518	73	11,991 5,635 357 488	8,884 656 7,204	1,808	195 4,050
स स ळ सळ - ठा		6	4		
		:	:		
w waden	33.995	1,295	73	22	3
ર્જાઈનેં: નેનેં:	37			10	
Ø 44000 #5400 :	0 := :08 :0	ا . تا	-1-1-1-	: :	4 · · 0 · · 6/
802 10,444 17,711 18,879 16,243 16,243 17,091 19,091 270 277 7,777	10 1 279 2,710 6,710	86,916 1,165 725	737 47 21,327	1,610	46
32.5 315	323				
600					
31,948 3,948 3,997 13,281		300	် တို		
	9 00 00	· 6774 ·	23. 34.		
15 20 20 20 20 20 20 20 20 20 20	668	1000	800		
		: :			
		· · · · ·			
ZZ Z					
ig :	stee			₂₀	
uffac.	and	z z	so of	e litrie	202
mann sl	E.S. ion	8, VI	ture	cour viz.	of
stee stee stee stee stee stee stee stee	Zan	nent	infac	her tal, ble,	rup.
nach eel s n or e, N e, N l ma wee l land ole. I sho and nufa	rits,	trun	ns	to ot men marl viz.	l kin e syr actu z.—
ng r nd st lwar lwar and ar's s r s and r s and r s and r s and s and	dykey	lins ns	E.S.	old orna orna ite, ling,	of all hous anuf
Sewing machines Iron and steel and manufactures of, viz.— Scrap-iron or steel Hardware, N.E.S. Steel and manufactures of Jeweller's sweepings Lamps and lanterns. Leather—Sole " Upper Boots and sladdery Harness and saddlery Other manufactures of Lime. Liguors:—	Ale and beer. Brandy. Gin. Rum. Whiskey. Wines Other spirits, N.E.S.	Molasses. Musical instruments, viz.:— Pigans Pianos Other.	Oil, NE.S. Photographs Plumbago, manufactures of Sags	Ships sold to other countries Soap Starch Stone, ornamental, viz.— Granite, marble, &c Building, viz.— Freestone, limestone, &c	Sugar of all kinds, N.E.S. Sugar house syrup Tar Tin, manufactures of Tobacco, viz.— Cigans Cigans Signif
Line Lead Line	Me	NA CO	22258	W W W W	S S I I S S S S S S S S S S S S S S S S

2-3 EDWARD VII., A. 1903

	Niagara Falls.	*	6,269	III.	136 98,472 153,785 17,045	1,701	1,672	87,436 81,962 5,048 53,957	2,748,199				26	26	16,545,631
ued.	New West- minster.	€6						37	42,791		1 0 0 0 0 0 0 0 0 0 0 0 0 0 0 0 0 0 0 0				5,241,429
-Continued.	Nanaimo.	%						243	38,816						3,510,302
Fiscal Year, 1902-	Montreal.	Ø.	56 13,213	470 2,916	51,541 15,872 110	4,895	1,115	183, 49, 112, 576,	2,568,775			18,866	10	18,876	44,781,356
	Hemming- ford,	se.	498	13,671	100 108 3,844 1,565		47	65,468 9,103 186,975	571,002						2,528,183
led Ports-	Halifax.	69	18,624	2,668	2,689 9,337 63 4,559	206	2	238,911 49,094 6,097 86,916	756,036		348		10,500	10,871	7,382,903
ermention	Fort William.	SP:			* * * * * * * * * * * * * * * * * * *	:			895						7,376,324
the und	Fort Erie.	40	1,771	387	24 1,144 1,270		993	3,485 2,635 187 26,472	982,136						4,938,189
duce from	Abercorn. Coaticook. Fort Erie.	4P	1,869	11	24,680 12,060 724	49	2 1	6,778 37,910 910 57,364	1,397,619			1,680		1,680	2,820,609 13,434,838
dian Pro	Abercorn.	49			10,608	:		80,155 10,370 7,066 37,065	433,209						2,820,609
No. 12.—Exports of Canadian Produce from the undermentioned Ports-		MANUFACTURES—Con.	Tobacco—Con. Stems and cuttings. The MI other, N.E.S.	Vinegar. Wall paper	Wood, viz.:— Barrels, empty. Houseld furniture. Doors, sashes and blinds. Matches and match splints.	Mouldings, trimmings and other house Furnishings. Pails, thirts, chirms and other hollow wood	Enware Spool wood and spools	Wood pulp. Other manufactures of. Woollens Other articles.	Total	MISCELLANEOUS ARTICLES.	Coffee Dried frmits, N.E.S.	Rice meal	Tea. Other miscellaneous articles	Total	Grand total

SESSIONAL PAPER No. 11

iver. Winnipeg.	(() () () () () () () () () (10 6		362 30	37 12 856 68 1,109 593 54,725 7,673	1,258,916 86,758			23 50	23 50	3,489,385 4,853,201
7. Vancouver.	60			16	130						
Sydney.	60					9 1,340,366					9 2,674,097
Sault Ste. Marie.	49			831	230,419	397,369					3,815,249
St. John, N.B.	%	6		14, 536 14, 536 45, 228 1, 953	479, 21, 1, 175,	1,239,162			09	09	14,142,506
St. John's, Que,	60		1,375	951	136,913 4,759 1,032 36,380	376,796					3,834,456
St. Armand.	40	18 1,581 1,005	223	38,288 67,427 4,525	1,902 124 8,003 20,369 117 16,086	901,023		0 0 0 0 0 0 0 0 0 0 0 0 0 0 0 0 0 0 0	· · · · · · · · · · · · · · · · · · ·		4,536,146
Rossland.	90				712	45,937					2,598,968
Quebec.	86	17.0		760 673 21,145	40, 189,	345,268					4,350,425
Prescott.	99	109		11,368	21,384 24,876 2,638 11,761	217,801			196	1961	4,764,967
	MANUFACTURES—Con.	Tobacco—Con Stems and cuttings All other, N.E.S	Vinegar Wall paper	Marches and match splints. Matches and match splints. Mouldings, trimmings and other furnish.	Pails, tubs, churns and other hollow wood-enware. Spool wood and spools. Wood pulp. Other manufactures of Woollens. Other articles.	Total	MISCELLANEOUS ARTICLES.	Coffee Dried fruits, N. E.S. Bloo.	Rice meal Tea Other miscellaneous articles	Total	Grand total

No 13.—Comparative Statement showing the total tonnage of all vessels entered inwards and outwards in the Dominion of Canada, during each fiscal year ended June 30, from 1868 to 1902, inclusive.

SHIPPING.

SHIFFING.											
Fiscal Year ended. June 30.	Tonnage of Vessels built.	Tonnage of Vessels registered.	Tonnage of Vessels enter- ed Inwards and Outwards (Sea-going and Inland Navi-	Tonnage of Vessels employed in the coasting Trade entered In-	Tonnage as Vesse to other (ls sold					
i			gation) exclusive of Coasting.	wards and Outwards.	Tonnage.	Value.					
	Tons.	Tons.	Tons.	Tons.	Tons.	\$					
1868	87,230	113,692	12,982,825								
1869	96,439	125,408	10,461,044								
1870	93,166	110,852	11,415,870								
1871	106,101	121,724	13,126,028								
1872	114,065	127,371	12,808,160								
1873	140,370	152,226	11,748,997			********					
1874	174,404	163,016	11,399,857								
1875	188,098	204,002	9,537,155								
1876	165,041	144,422	9,911,199	10,300,939	64,134	2,189,270					
1877	127,297	126,160	11,091,244	8,968,862	46,329	1,576,244					
1878	106,976	100,089	12,054,890	11,047,661	35,039	1,218,145					
1879	103.551	94,882	11,646,812	12,066,683	19,318	529,824					
1880	68,756	64,982	13,577,845	14,053,013	16,208	464,327					
1881	79,364	70,210	13,802,432	15,116,766	16,808	348,018					
1882	68,240	78,076	13,379,882	14,791,064	16,161	402,311					
1883	73,576	78,229	13,770,735	15,683,566	23,896	506,538					
1884	70,287	80,822	14,359,026	15,473,707	17,368	416,750					
1885	57,486	65,962	14,084,712	15,944,422	13,177	246,277					
1886	37,531	40,872	13,969,232	16,368,274	14,343	266,363					
1887	26,798	67,662	14,090,998	17,513,677	9,263	143,772					
1888	22,698	33,298	15,217,308	18,789,279	14,479	289,969					
1889	23,835	31,998	16,054,221	19,834,577	16,173	266,817					
1890	39,434	53,853	18,446,100	22,797,115	22.844	442,781					
1891	55,477	52,506	18,803,648	24,694,580	15.143	280,474					
1892	44,321	61,457	18,692,455	24,783,844	36,399	506,747					
1893	38,521	45,796	18,539,534	24,579,123	31,317	363,916					
1894	23,497	29,878	20,353,081	26,560,968	21,960	243,429					
1895	18,728	26,125	19,100,963	25,473,434	16,567	172,563					
1896	10,753	14,144	21,870,473	27,431,753	12,203	99,392					
1897	12,058	22,959	23,373,933	27,267,979	9,158	105,164					
1898	22,426	27,716	24,746,116	29,633,950	17,210	191,069					
1899	22,085	28,257	25,420,110	30,212,496	7,562	126,466					
1900	28,544	40,443	26,914,095	33,631,730	13,354	205,618					
1901	20,156	35.156	26,029,808	34,444,796	4,490	66,468					
1902	28,288	34,236	30,025,404	40,700,907	11,360	235,865					
AUTHOR STATES AND ADDRESS OF THE PARTY OF TH	20,200	03,200	00,020,101	30,100,001	11,000	200,000					

No. 14.—Statement of Customs Revenue collected throughout the Dominion, by Chief Ports and Outports, during the Fiscal Year ended June 30, 1902.

ONTARIO.

Chief Port.	Outport.	Customs Duties.	Other Revenues.	Total Revenues.	Remarks.
Amhertsburg	Essex Centre Kingsville.	\$ ets. 6,638 31 5,078 76 7,884 45 8,140 73		\$ cts.	
	Learnington	8,140 73 1,073 13 28,815 38		28,815 38	
Belleville	Campbellford	64,487 65 3,470 83	80 00		
	Oampsonford	67,958 48	1	68,038 48	
Berlin		131,698 71	80 00	131,778 71	
Bowmanville	Newcastle	10,541 76 4 30		0	
		10,546 06		10,546 06	
Brantford		213,887 19	80 00	213,967 19	
Brockville		150,346 85	1 91	150,348 76	
Chatham	Ridgetown Romney Rondeau Blenheim Glencoe Tilbury.	82,172 72 10,351 73 23 24 85 96 13,021 04 3,646 28 2,390 86			
		111,691 83	5 30	111,697 13	
Cobourg	Brighton Colborne Grafton	16,946 16 1,894 85 871 93 50 81			
	•	19,763 75		19,763 75	
Collingwood	Meaford	22,171 62 5,830 71			
		28,002 33		28,002 33	
Cornwall	Aultsville.	41,871 85 678 61			
		42,550 46		42,550 46	

2-3 EDWARD VII., A. 1903

No. 14.—Statement of Customs Revenue Collected, &c.—Ontario—Continued.

			1		
Chief Port.	Outport.	Customs Duties.	Other Revenues.	Total Revenues.	Remarks.
	r	\$ cts.	\$ cts.	\$ ets.	
Deseronto		19,198 92		19,198 92	1
Fort Erie		285,349 75	1,882 89	287,232 64	
Fort William		237,667 97	50 01	237,717 98	
Galt	Preston	45,785 14 19,945 37 451 03			Established a Preven-
·		66,181 54		66,181 54	tive Station from Feb. 17, 1902.
Gananoque	RockportRiverview	20,028 30 552 43 10 88			
		20,591 61		20,591 61	
Goderich	Clinton Kincardine. Lucknow Seaforth Southampton. Wingham.	13,222 16 9,608 56 4,898 02 6 43 9,347 78 3,472 28 6,449 23	10 00		
		47,004 46	. 10 00	47,014 46	
Guelph	Walkerton	105,487 25 7,756 09			
		113,243 34		113,243 34	
Hamilton	Burlington Dundas Dunnville Oakville	798,878 87 1,357 47 29,224 66 7,202 25 3,214 31	683 15		
		839,877 56		840,560 71	
Hope		16,764 49		16,764 49	
Ingersoll		29,030 87		29,030 87	
Kingstom	Bath	149,682 97 47 63			
		149,730 60	474 94	150,205 54	
Lindsay	Fenelon Falls	26,879 51 Nil,			. 1
		26,879 51		26,879 51	

No. 14.—Statement of Customs Reveuue Collected, &c.—Ontario—Continued.

Chief Port.	Outports.	Customs Duties.	Other Revenues.	Total Revenues.	Remarks.
London	Strathroy	\$ cts. 707,608 32 12,096 99		\$ cts.	
		719,705 31	281 00	719,986 31	
Midland		26,585 36		26,585 36	
Morrisburg	Iroquois	1,915 50 2,850 54			
		4,766 04		4,766 04	
Napanee		9,841 83		9,841 83	
Niagara Falls	Chippewa	122,099 27 4,887 46 1,472 16 28 57			•
		128,487 46	60 24	128,547 70	
Oshawa		27,734 93		27,734 93	•
Ottawa	Almonte. Arnprior Carleton Place Pembroke	595,811 11 5,593 75 2,829 74 6,309 72 20,271 13			
	Perth	41,266 36 4,041 02 9,746 62 31,039 90 0 30	20 00		
	-	716,909 65	490 00	717,399 65	
Owen Sound	Chesley	38,553 44 74 91			
		38,628 35	41 19	38,669 54	
Paris,	St. George.	22,688 70 488 74			Established a Preven-
		23,177 44		23,177 44	tive Station from Nov. 1, 1901.
Parry Sound	Byng InletFrench River	34,537 86 1,403 53 336 15			
		36,277 54		36,277 54	
Peterboro		147,353 49	40 00	147,393 49	

2-3 EDWARD VII., A. 1903

No. 14.—Statement of Customs Revenue Collected, &c.—Ontario—Continued.

Chief Port.	Outports.	Customs Duties.	Other Revenues.	Total Revenues.	Remarks.
·		. \$ cts.	\$ cts.	\$ cts.	
Picton	Wellington	16,870 82 268 25			
	=	17,139 07		17,139 07	
Port Arthur	Fort FrancisBeaver Mills	43,973 77 607 90 2,080 28			
		46,661 95	40 00	46,701 95	
Prescott	Cardinal	83,574 32 8,852 18 1 45			
		92,427 95	66 39	92,494 34	
Rat Portage	Mine Centre	10,087 59 279 60			
		10,367 19	.40 00	10,407 19	
St. Catharines	Port Dalhousie Thorold. Welland.	102,357 16 8,228 96 15,462 18 10,944 24			
	Port Colborne	15,877 91 152,870 45	-		
St. Thomas	Aylmer Burwell Stanley	180,221 15 10,229 85 1,442 88 20,230 99	5 00		
		212,124 84	5 00	212,129 84	
Sarnia	Courtright Petrolia Point Edward				4
		250,671 66	1,657 50	252,329 16	
Sault Ste. Marie	Algoma Mills Bruce Mines Little Current Michipicoten River. Sudbury Spanish River. Thessalon Cockburn Island	1,105 48 9,665 40 35,753 22 1,350 68 596 17	7 1 1 1 1 1 1 1	7	
	Moose Factory	12,662 40	0	490 021 00	
		486,449 0	9 482 87	486,931 96	

No. 14.—Statement of Customs Revenue Collected, &c.—Ontario—Cancluded.

Chief Port.	Outport.	Customs Duties.	Other Revenues.	Total Revenues.	Remarks.
Simcoe	Tilsonburg	\$ ets 18,577 86 12,233 25 2,481 60	\$ cts.	\$ cts.	
	Port Rowan	596 83 33,889 54	7 00	33,896 54	
Stratford	Listowel St. Mary's Mitchell. Mount Forest. Wiarton.	48,765 17 47,270 24 22,536 39 10,637 41 119 05 2,651 44			
		131,979 70	60 00	132,039 70	
Toronto	Barrie. Brampton Georgetown. Orangeville., Orillia. Penetanguishene. Port Credit. Streetsville. Aurora & Newmarket	5,897,991 06 10,486 45 9,657 58 10,649 33 15,241 46 38,396 60 3,889 29 8,527 46 2,753 15 5,918 26	0 20		
		6,003,510 64	4,134 92	6,007,645 56	
Trenton		18,107 96		18,107 96	
Wallaceburg	Lambton	11,901 50 424 51 569 45 147 26			
		13,042 72		13,042 72	
Whitby		9,136 84		9,136 84	
Windsor	Walkerville Belle River	342,352 80 151,636 48 119 70	3		Established a Preven
		494,108 98	4,075 41	498,184 39	
Woodstock	Norwich	62,902 60 5,702 39			
		68,604 99	9 00	68,613 99	
	Total Ontario.	12,577,342 63	14,889 72	12,592,232 35	

No. 14.—Statement of Customs Revenue Collected, &c.—Continued.

PROVINCE OF QUEBEC.

Chief Port.	Outports.	Customs Duties.	Other Revenues.	Total Revenues.	Remarks.
		\$ cts.	\$ cts.	\$ cts.	
Abercorn		4,649 90	206 00	4,855 90	
Coaticook	Island Pond Stanhope		155 00		
		8,256 08	155 00	8,411 08	
Cookshire	Comin's Mills Lake Megantic Hereford	1,659 57 1,296 92 744 53 56 80	0 50 14 50		
		3,757 82	15 00	3,772 82	
Gaspė		1,713 44		1,713 44	
Hemmingford	Athelstan. Franklin Centre Roxham Vicars Station Huntingdon Corbin	190 99	16 00 560 00		
		7,598 56	576 00	8,174 56	
Mansonville	Mansonville Station.	696 57 568 60	140 75 46 60		
		1,265 17	187 35	1,452 52	
Montreal	Dundee. Joliette St. Jerome St. Regis. Trout River Coteau Landing.	9,965,366 17 1,792 07 55,091 18 17,923 13 464 87 114 15 910 48	24,374 61 80 00 80 00		0
		10,041,662 05	24,534 61	10,066,196 66	
Paspebiac	New Richmond	8,850 15 39 35	40 00		
		8,889 50	40 00	8,929 50	
Percé		1,021 98		1,021 98	

No. 14.—Statement of Customs Revenue Collected, &c.—Quebec—Concluded.

Chief Port.	Outport.	Customs Duties.	Other Revenues.	Total Revenues.	Remarks.
		\$ cts.	S cts.	\$ cts.	
Quebec	Beauce Chambord Chicoutimi Magdalen Islands Victoriaville Riviére du Loup St. Thomas	1,062,675 68 2,135 27 32 93 2,201 43 312 93 15,443 41 13,828 22 28 71	1,638 85 3 30 40 00 80 00 60 00		Abolished November, 1901.
		1,096,658 58	1,822 15	1,098,480 73	
Rimouski	Matane	1,312 29 18 91			
		1,331 20		1,331 20	
St. Armand	Philipsburg	4,855 45 150 94			
		5,006 39		5,006 39	
St. Hyacinthe	Drummondville	44,670 29 798 51	80 00		-
		45,468 80	80 00	45,548 80	
St. John's	Clarenceville	78,630 74 373 51 350 00 26,082 97 313 60 13,390 36 50 45 357 93			Established a chief port from October 1, 1901.
		119,549 56	243 60	119,793 16	
Sherbrooke	Richmond Windsor Mills Thetford Mines	151,530 60 8,858 22 4,601 45 3,544 37	88 00		
		168,534 64	88 00	168,622 64	
Sorel		17,120 57	40 00	-17,160 57	
Stanstead	Georgeville	7,944 95 384 13 6,312 13 7,193 01	72 80		- •
		21,834 22	533 12	22,367 34	
Three Rivers		68,005 86	140 00	68,145 86	
Valleyfield		52,790 08	40 00	52,830 08	
Total, Quebec	•	11,675,114 40		11,703,815 23	

No. 14.—Statement of Customs Revenue Collected, &c.—Continued.

PROVINCE OF NEW BRUNSWICK.

Chief Port.	Outports.	Customs Duties.	Other Revenues.	Total Revenues.	Remarks.
Bathurst	Caraquet Shippegan Tracadie	\$ cts. 3,996 57 220 02 311 45 88 71	\$ cts.	\$ cts.	
•		4,616 75	400 00	5,016 75	
Chatham	Buctouche	11,461 31 93 46 1,617 74	40 00		
		13,172 51	40 00	13,212 51	
Dalhousie	Campbellton	3,047 80 6,854 61			
		9,902 41		9,902 41	
Fredericton		41,352 45		41,352 45	
Moncton	Cocagne Alma Dorchester Harvey Hillsboro Shediac.	34,407 98 7 52 21 22 1,549 02 111 65 1,557 98 1,130 71	267 11		
		38,786 08	267 11	39,053 19	
Newcastle		8,963 19		8,963 19	
Sackville	Bay VerteRockport	5,281 42 345 39 2 40			
		5,629 21		5,629 21	
St. John	McAdam's Junction. St. George Sussex Lepreaux Musquash Quaco Back Bay Beaver Harbour.	1,012,549 49 36,429 42 517 84 5,478 94 9 85 5 01 104 24 70 53 183 65	50 00		

No. 14.—Statement of Customs Revenue Collected, &c.—New Brunswick—Continued.

Chief Port.	Outport.	Customs Duties.	Other Revenues.	Total Revenues.	Remarks.
St. Stephen	Campobello. Milltown. North Head. St. Andrews. Upper Mills. West Isles	\$ cts 42,625 61 1,346 84 11,364 44 450 99 3,602 80 1,135 02 452 83	22 00 75 00		
	Grand Harbour	204 91 61,183 44		62,184 4	4
Woodstock	Aroostook Junction. Centerville	12,021 56 1,282 88 674 00 1,351 80 186 94 652 09 414 54 249 65	122 25 294 00 25 00 474 97 371 40		
	Total New Brunsw'k	16,833 46 1,255,788 47		18,121 00	-

PROVINCE OF NOVA SCOTIA.

mherst	Northport	47,511	09	40	00			
	Pugwash	238 227						
	Tidnish	Nil	00					
	Springhill	13,682	04					
	Wallace	339	23					
		62,001	08	40	00	62,041	08	
					1			
nnapolis		4,091		40	00			
	Bridgetown	2,157						
	Clementsport	279					İ	
	Thorn's Cove	16	65					
		6,544	15	40	00	6,584	15	
ntigonish		5 710	07					
rugomsn	Bayfield	5,748	89					
	Harbour au Bouche.		51					
							_	
		5,803	37		• • •	5,803	37	
richat		353	32		ł			
	St. Peters	1,138						
	West Arichat	1						
	Descouse		83					
	L'Ardoise		71					
	River Bourgeois	3	46					
		1,520	74			1,520	74	
11—i—5			1					

No. 14.—Statement of Customs Revenue Collected, &c.—Nova Scotia—Continued.

Chief Port.	Outport.	Customs Duties.	Other Revenues.	Total Revenues.	Remarks.
		\$ cts.	\$ cts.	\$ cts.	
3addeck	Aspey Bay. St. Annes. Great Bras d'Or. Ingonish. Noils Harbour Little Narrows.	787 18 8 35 127 26 0 85 4 38 0 50 8 10			
*		936 62		936 62	
Barrington	Cape Sable Island Port Latour	456 75 390 76 56 48	12 50		
	-	903 99	12 50	916 49	
Canso	Guysborough Sherbrooke Isaac's Harbour. Liscombe. Queensport.	1,726 75 232 11 177 69 114 04 9 69 3 26		•	
	Cuccinpor	2,263 54		2,263 54	
Digby	Bear River. Free Port. Sandy Cove. Westport.	2,298 80 1,045 89 35 03 64 11 240 00			
		3,683 83		3,683 83	
Halifax	Sheet Harbour	1,503,132 86 160 37	1,709 19		•
,		1,503,293 23	1,709 19	1,505,002 42	
Kentville	Berwick Canning Kingsport Port Williams Wolfville Harbourville	13,479 33 1,384 40 349 95 393 70 1,701 34 774 24 1 61			
	Aylesford Station	496 80		19 501 49	
		18,581 43		18,581 43	
Liverpool	Port Medway	3,002 65			
		3,011 95	*******	3,011 95	
Lockeport		725 36	40 00	765 36	

No. 14.—Statement of Customs Duties, &c.—Nova Scotia—Continued.

Chief Port.	Outports.	Customs Duties.	Other Revenues.	Total Revenues.	Remarks.
		\$ cts.	\$ cts.	\$ cts.	
unenburg		12,755 74	200 00		
	Chester Bridgewater Mahone Bay LaHave	255 53 7,982 54 636 57 409 04	20 00		
		22,039 42	260 00	22,299 42	
Iiddleton	Port George	4,003 37 24 00 79 93			
		4,107 30		4,107 30	
New Glasgow		51,582 10	80 00	51,662 10	
North Sydney	Grand Narrows Little Bras d'Or Millville Sydney Mines	25,381 09 73 21 3 57 0 99 35 93			
		25,494 79	1,449 60	26,944 39	
arrsboro	Advocate Harbour Apple River. Port Greville Five Islands	1,215 98 472 72 41 95 23 09 37 29			
•		1,791 03	, , ,	1,791 03	
lictou	Tatamagouche Merigonish River John	18,738 42 165 30 114 89 144 99			~
		19,163 60		19,163 60	
ort Hawkesbury	Port Mulgrave Port Hastings. Whycocomagh. West Bay. Marble Mountain	11,900 83 395 38 211 69 124 51 118 52 145 07			
		12,896 00		12,896 00	
ort Hood	Cheticamp Margaree Mabou Broad Cove Mines	581 02 138 14 69 04 151 31 2,004 26	200 00		
		2,943 77	200 00	3,143 77	

2-3 EDWARD VII., A. 1903

No. 14.—Statement of Customs Duties, &c.—Nova Scotia—Continued.

Port Chief.	Outports.	Customs Duties.	Other Revenues.	Total Revenues.	Remarks.
		\$ cts.	\$ cts.	\$ cts.	
Shelburne	Jordan Bay North East Harbour.	1,137 70 Nil. 231 61	40 00		
		1,369 31	60 00	1,429 31	
Sydney	Glace Bay	131,443 53 16,388 22			
	Port Morien	123 57 324 81 5 70 1 91	50 00		
		148,287 74	130 00	148,417 74	
Truro	Economy Londonderry	100,330 36 - 9 02 1,656 73	The second secon		
	Bass River	101,998 60		102,098 60	
Weymouth	Belliveau's Cove Meteghan. Port Gilbert Church Point	1,490 44 245 71 673 74 214 73 98 07			
	•	2,722 69		2,722 69	
Windsor	Cheverie. Hantsport Maitland Walton	8,852 34 149 45 411 08 203 34 23 10			
		9,639 37		9,639 37	
Yarmouth	Pubnico. Salmon River.	55,978 24 208 24 190 05			
•	Tusket Wedge	166 98 140 44	40 00		
		56,683 90	280 50	56,964 40	
	Total N. Scotia	2.069,988 91	4,401 79	2,074,390 70	

No. 14.—Statement of Customs Duties, &c.—Continued.

MANITOBA.

Port Chief.	Outports.	Customs Duties.	Other Revenues.	Total Revenues.	Remarks.
Brandon	Carberry Deloraine Killarney Virden Rapid City. Melita	\$ cts. 50,252 05 3,921 15 4,268 87 2,487 68 10,213 93 97 47 5,935 14 77,176 29	270 75		
Winnipeg	Crystal City. Emerson. Gretna Morden Neepawa. Portage la Prairie. York Factory. Mowbray	1,400,367 55 1,858 55 32,116 12 11,891 27 6,225 94 4,565 61 24,827 23 969 43 551 63			
	Selkirk Stonewall. Manitou Birtle Yorktou Gladstone Minnedosa Sprague	2,008 47 71 01 32 26 209 12 74 34 124 46 235 30 435 74 1,486,564 03	5,905 55	1,492,469 58	Established an Outport from January 1, 1902
	Total Manitoba.	1,563,740 32	6,595 53	1,570,335 85	

BRITISH COLUMBIA.

Grand Forks	Cascade City Midway Osoyoos Sidley	37,220 10,198 1,132 262 234	64 05 00 14	120 00 455 00 142 50		
	Greenwood. Fairview. Carson.	17,387 177 77 67,690	17 91	757 50		Established a collecting station from February 17, 1902.
Kaslo	NakuspBedlington	15,537 1,607 909	04	116 87	7	
		18,054	18	116 87	18,171 05	

No. 14.—Statement of Customs Duties, &c.—British Columbia—Continued.

Port Cheif.	Outports.	Customs Duties.	Other Revenues.	Total Revenues.	Remarks.
		.\$ cts.	\$ cts.	\$ cts.	***************************************
Janaimo	Comox. Chemainus Ladysmith Courtney. Cumberland Wellington New Alberni Alberni	65,662 78 4,981 53 4,004 57 9,446 75 46 54 144 63 19 25 216 87 50 49	178 40 305 00 40 00 300 00		
		84,573 41	823 40	85,396 81	
Nelson	Cranbrook Fernie Fort Steele. Phillipps Waneta Pilot Bay	123,770 47 25,098 00 29,015 99 335 26 24,406 88 9,872 44 18 62	251 57 40 00 20 00		
	Erie	31 15 212,048 81	311 57	212,860 38	
New Westminster	Aldergrove	66,951 09 176 59 20,436 31 4,378 03 3,211 61 706 72	119 55 40 00 40 00		
	Huntingdon Kamloops Revelstoke Steveston Upper Sumas Vernon	6,309 58 13,028 22 27,559 23 178 94 5,173 86	40 00 38 60		
	Ladner's Landing Agassiz Chilliwack Lytton Yale	5,466 39 47 43 124 76 19 03 29 52	40 00		
		153,797 31	318 15	154,115 46	
		07.040.02			
Rossland	PatersonTrail	87,248 38 2,187 83 7,142 13	475 95		
		96,578 34	475 95	97,054 29	
Vancouver		980,433 46	155,854 77	1,136,288 23	

No. 14.—Statement of Customs Duties, &c.—British Columbia—Concluded.

Chief Port.	Outports.	Customs Duties.	Other Revenues.	Total Revenues.	Remarks.
Victoria	Stickeen Sidney. Alberni Port Simpson. Duncans. Port Essington. Metlakatla. Esquimalt. Massett Salt Springs Island.	650 72 219 60 13 85 89 42 449 43 17 80 38 37 18 25 48 31 72 86	196,475 19		This is revenue actually collected in 1900-1, but not reported till 1901-2. This place was transferred to the survey of Nanaimo and called New Alberni.
	Total B. Columbia.		196,475 19 355,133 40		

PRINCE EDWARD ISLAND.

Charlottetown	Cardigan. Crapaud Georgetown. Grand River Montague Bridge. Murray Harbour Rustico. Souris St. Peters Vernon River.	131,773 87 1,346 02 157 57 988 02 Nil. 971 51 163 30 2 63 2,998 54 394 33 46 46	40 00		
Summerside	Alberton Malpeque. Port Hill Tignish	9,248 21 575 69 4 24 294 92 1,301 43		71.40.40	
	Total P. E. Island.	11,424 49	161 50	11,424 49	

No. 14.—Statement of Customs Duties, &c.—Continued.

NORTH-WEST TERRITORIES.

				·	
Ports.	Outports.	Customs Duties.	Other Revenues.	Total Revenues.	Remarks.
Calgary	Edmonton. North Portal Prince Albert Regina Maple Creek Wood Mountain Moosejaw Qu'Appelle Station.	\$ cts. 59,881 45 20,536 23 19,382 80 1,341 95 33,535 63 172 48 948 00 6,315 20 106 04	\$ cts. 162 50 40 00 250 00	\$ cts.	This is revenue collected in 1900-1901, but not reported till 1901-02.
	Banff Canmore Battleford Broadview Grenfell. Medicine Hat Moosomin Qu'Appelle. Wapella Wolseley. Whitewood Indian Head. Medicine Hat P.O.	74 20 28 10 23 57 38 97 234 65 8,171 27 264 32 156 33 120 58 146 67 95 18 181 66 8 76			This place was transferred to the survey of Lethbridge from July 1, 1901.
Lethbridge	Coutts Macleod Cardston P. O. Pincher Creek Maple Creek Stand Off Cardston Wood Mountain.	21,716 92 9,859 32 6,899 98 8 53 209 42 10,660 77 5 00 49,211 85 1,808 45		152,523 04	
		100,380 24	971 75	101,351 99	

SESSIONAL PAPER No. 11

No. 14.—Statement of Customs, &c.—Continued.

YUKON TERRITORY.

Ports.	Outports.	Customs Duties.	Other Revenues.	Total Revenues.	Remarks.
Dawson	Forty Mile	\$ cts. 422,708 92 10,232 26 432,941 18	9,320 50		Formerly called Fort Cudahy.
White Horse	White Pass Log Cabin Cariboo Dalton Trail Wells Atlin.	6.080 09	20 75		
	Total Yukon	93,800 60 526,741 78	1,208 37 10,528 87		

RECAPITULATION.

Provinces.	Customs	Other	Total
	Duties.	Revenues.	Revenues.
	\$ cts.	\$ cts.	\$ ets.
Ontario Quebec New Brunswick Nova Scotia Manitoba British Columbia. Prince Edward Island North-west Territories. Yukon Territory.	12,577,342 63	14,889 72	12,592,232 35
	11,675,114 40	28,700 83	11,703,815 23
	1,255,788 47	5,486 35	1,261,274 82
	2,069,988 91	4,401 79	2,074,390 70
	1,563,740 32	6,595 53	1,570,335 85
	2,354,404 78	355,133 40	2,709,538 18
	150,266 74	161 50	150,428 24
	252,144 28	1,730 75	253,875 03
	526,741 78	10,528 87	537,270 65
Totals, Dominion	32,425,532 31	427,628 74	32,853,161 05

2-3 EDWARD VII., A. 1903

No. 15.—Summary Statement of Foreign Merchandise Imported into Canada, the Tariffs, the Duty Collected by Articles under each Tariff, and Consumption and Amount of Duty collected

			Total I	MPORTS.	
Number.	ARTICLES.	General Tariff Rates of Duty.	Quantity.	Value.	Quantity.
	DUTIABLE GOODS.			\$	
$\frac{1}{2}$	Ale, beer and porter in bottles	24c. per gall	231,669 177,064	166,962 39,519	236,394 177,593
	Total ale, &c			206,481	413,987
3	Ginger ale\$ Animals, living, viz.:	20 p. c		9,668	• • • • • • • • •
4 5 6 7 8	Hogs	1½c, per lb 20 p. c 20 " 20 "	9,723 18,060 139,695		9,524 17,822 139,155
	Total animals	• • • • • • • • • • • • • • • • • • • •		1,161,429	
9 10 11 12 13	Antiseptic, surgical dressings such as absorbent cotton, cotton wool, lint, lamb's wool, tow, jute, gauzes and oakum, prepared for use as surgical dressings, plain or medicated	20 p. c	306,903	89,188 3,024	50 321,726
14 15 16 17	Belting of all kinds, except rubber and leather. Belts, surgical, and trusses, electric belts, pessaries and suspensory bandages of all kinds. Belts of all kinds, N.O.P	20 " 35 " 30 "		16,378 50,321	
18 19	Without pockets No. With pockets "	35 · · · · · · · · · · · · · · · · · · ·	196 21	7,309 1,849	
	Total billiard tables		217	9,158	210
$\frac{20}{21}$	Blacking, shoe and shoemakers' ink \$ Blinds of wood, metal or other material, not	25 p. c		,	
22 23	textile or paper	30 H	165,622	656 18,825	12,750
24 25 26	canoes	25 " 30 " 20 "		10,394	
27	N.E.S. Sooks—Novels or works of fiction, or literature of a similar character, unbound or paper bound, or in sheets, including freight rates for railways and telegraph rates, bound in book or pamphlet form, not including Christmas annuals or publications commonly known as juvenile and toy books. Bank notes, bonds, bills of exchange, cheques, promissory notes, drafts, and all similar work unsigned, and cards or other commercial blank form printed or lithographed, or printed from steel or	20 "		82,026	
	copper or other plates, and other printed matter, N.E.S.	35 "		64,754	

SESSIONAL PAPER No. 11

Quantity and Value entered for Consumption under the General and Preferential the Total Quantity and Value of each Article entered for thereon during the Fiscal Year 1902.

General Tariff.			referential "	rential Tariff.		Total.			
		_			1		Duty		
Value.	Duty.	Quantity.	Value.	Duty.	Quantity.	Value.	Collected.	Number,	
\$	\$ et	S.	\$	\$ ets.		\$	\$ cts.		
167,582 39,300	56,734 28,414				236,394 177,593	167,582 39,300	56,734 56 28,414 88		
206,882	85,149	14		•••••	413,987	206,882	85,149 44		
1,798	359	60	6,864	915 29		8,662	1,274 89	1	
6,782 133,717 537,470 357,927	$ \begin{array}{c} 1,740 \\ 26,743 \\ 107,494 \\ 71,585 \end{array} $	40 00 1 40	58	7 73	116,066 9,524 17,823 139,155	6,782 133,717 537,528 357,927	1,740 99 26,743 40 107,501 73 71,585 40	6	
29,034 1,064,930	5,806	_	58	7 73		1,064,988	5,806 80 213,378 32		
32,428 714 93,655	6,485 249 19,303	90 18		726 79 27 07 14 20	68 322,081	37,879 830 93,709	7,212 39 276 97 19,317 76	10	
2,832 28,039 27,626	991 8,411 5,525	20 70	192 2,136 31,156	44 79 427 20 4,154 25		3,024 30,175 58,782	1,035 99 8,838 90 9,679 45	1:	
15,449 39,636 24,861	3,089 13,872 7,458	60,	929 10,545 945	123 90 2,460 67 189 00		16,378 50,181 25,806	3,213 70 16,333 27 7,647 30	1	
6,936 1,130	2,427 395	60 50 4		87 03 167 77	196 21	7,309 1,849	2,514 63 563 27		
8,066	2,823	10 7	1,092	254 80	217	9,158	3,077 90		
21,923	5,480	75	1,567	261 18		23,490	5,741 93	20	
2,778	196 694		15,263	2,543 86	155,235	656 18,041	196 80 3,238 36		
14,772 2,542 9,151	3,693 762 1,830	60	430 236 1,198	71 67 47 20 159 82	273	15,202 2,778 10,349	3,764 67 809 80 1,990 02	2	
574,072	57,407	20	126,219	8,415 29		700,291	65,822 49	26	
00.020	10.000	00	1			07 500	12 840 00	0	
69,953	13,990	60	11,836	1,578 33		81,789	15,568 93	2	

2-3 EDWARD VII., A. 1903 No. 15.—Summary Statement of Foreign Merchandise

		General	TOTAL I	MPORTS.	
Number.	ARTICLES.	Tariff Rates of Duty.	Quantity.	Value.	Quantity.
	DUTIABLE GOODS—Con.	According to		\$	
$\frac{1}{2}$	Books, &c.—Con. Posters, advertising bills and folders Lbs. Labels for cigar boxes, fruits, vegetables,	15c. per lb	102,128	24,380	95,142
	meat, fish, confectionery and other goods; also shipping, price or other tags, tickets or labels; and railroad or other tickets whether lithographed or printed or part-				
3 4	ly printed, N. E.S	35 p. c		80,100 13,240	
	cards, illustrated advertising periodicals, illustrated price books, catalogues and price lists; advertising calendars and				
	almanacs; patents medicine or other advertising circulars, fly sheets or pamphletsLbs.	15c. per lb	318,167	76,519	298,768
5	Chromos, chromotypes, oleographs or like work produced by any process other than hand painting or drawing, and having		\	,	
•	any advertisement or advertising matter printed, lithographed, or stamped there- on, or attached thereto, or other similar artistic work, lithographed, printed or				
6	stampe I on paper or cardboard for business or advertisement purposes, N.O.P. Printed music, bund or in sheets	15 " 10 p. c	8,374	2,877 47,682	
	types, oleographs, paintings, drawings, pictures, engravings or prints, or proofs therefrom, and similar works of art, N.	20		970 750	
	O.P.; blue prints and building plans " Total books	20 11			••••
	TOTAL BOOKS			1,000,001	
8 9	Boot, shoe and stay laces of any material \$ Boots and shoes, and slippers of all kinds, except rubber and leather	30 p. c			
10	Brages or suspenders and metal parts of	35		93, 163	
11 . 12 . 13	Brass and manufactures of: Nails, tacks, rivets and burs or washers Pumps Wire, plain Wire cloth, &c., N.E.S Manufactures of, N.O.P	30 "	2,464 172,479	9,862 11,997 25,780	2,520 161,023
14 15	Manufactures of, N.O.P.	30 "		37,848 425,723	
	Total brass			511,210	
16 17 18	Breadstuffs, &c., viz.: ArrowrootLbs. Biscuits of all kinds, not sweetened" Biscuits of all kinds sweetenedLbs.	25 " 27½ p. c	21,105 246,094 122,940	13,498 14,219	202,263 70,753
19 20 21 22	Macaroni and vermicelli	25 "	11,199,134 984,772	$146,728 \\ 15,827$	9,124,158 2,789,986 333,251
23	Tapioca	25 "	2,940,080	67,083	
,	Total breadstulls		······	001,021	

SESSIONAL PAPER No. 11

		Ente	RED FOR H	OME CONSUMPT	rion.			
General Taris	ff.	P	referential	Tariff.		Total.		er.
Value.	Duty.	Quantity.	Value.	Duty.	Quantity.	Value.	Duty Collected.	Number
s	\$ ets.		s	\$ cts.		\$	\$ ets.	A COLUMN TO THE
22,757	14,271 30	6,356	1,497	635 58	101,498	24,254	14,906 88	1
70,163 9,638	24,557 05 1,927 60		9,917 3,560	2,314 19 474 71		80,080 13,198	26,871 24 2,402 31	2 3
71,651	44,815 20	21,456	4,880	2,145 60	320,224	76,531	46,960 80	4
2,877 37,184	1,256 10 3,718 40		10,488	699 28	8,374	2,877 47,672	1,256 10 4,417 68	
237,209	47,441 80		32,185	4,291 52		269,394	51,733 32	7
1,146,873	227,364 40		207,654	22,204 81	• • • • • • •	1,354,527	249,569 21	
32,702	9,810 60		62,886	12,577 20		95,588	22,387 80	8
40,123 61,845	10,030 75 21,645 75		11,160 31,568	1,860 04 7,366 16		51,283 93,413	11,890 79 29,011 91	
9,366 11,446 23,349 23,232 388,440	2,809 80 3,433 80 2,334 90 5,808 00 116,532 00	9,621	2,067 14,616 34,513	99 20 137 88 2,436 13	2,520 170,644	9,862 11,446 25,416 37,848 422,953	2,909 00 3,433 80 2,472 78 8,244 13 123,434 60	11 12 13 14
455,833	130,918 50		51,692	9,575 81		507,525	140,494 31	
603 11,315 6,756 45,136 193,780 41,891 -5,702 7,895	120 60 2,828 75 1,858 62 11,284 00 114,051 74 13,949 94 1,425 50 1,973 75	41,794 53,355 228 5,380,884 7,976,023 770,535	765 2,183 7,740 21 108,190 98,893 11,950 58,046	102 04 363 89 1,419 20 3 3 144,841 00 26,586 75 1,991 75 9,674 47	244,057 124,108 939,190 14,505,042 10,766,009	1,368 13,498 14,496 45,157 301,970 140,784 17,652 65,941	222 64 3,102 64 3,277 82 11,287 51 158,892 74 40,536 69 3,417 25 11,648 22	17 18 19 20 21 22 23
313,078	147,492 90		287,788	84,982 61		600,866	232,475 51	

2-3 EDWARD VII., A. 1903 No. 15.—Summary Statement of Foreign Merchandise

	•				
			TOTAL I	MPORTS.	
Number.	Articles.	General Tarifi Rates of Duty.	Quantity.	Value.	Quantity.
	DUTIABLE GOODS—Con.			\$	
1 2 3 4 5 6 7 8	Grain and products of, viz.:— Barley. Bush. Beans " Buckwheat. " Indian corn for purposes of distillation. " Pease, N.E.S " Rye " Wheat. "	30 p. c	8,629 11,241 35 498,493 322,454 16,687 406,574 9,487,255	3,691 21,333 29 290,059 131,818 20,748 239,404 7,217,137	8,041 11,602 39 474,795 129,917 9,663 2,038 148,326
	Total grain			7,924,219	
9 10 11 12 13 14 15 -16 17	Bran, mill feed, &c	20 p. c	56,922 26,136 560,761 592 49,988	104,519 1,928 66,033 12,413 1,714 155,544 2,980 300,314 5,884	56,922 26,136 515,255 617 47,131
	Total products of grain			651,329	
18 19 20 21 22 23	Bricks and tiles (see earthenware):— Fire brick and stove linings, N.E.S. \$ Bath brick	20 p. c	4,077 1,030	33,802 16,788 269 55,238	
24	Manufactures of clay, N.O.P.	20 11			
25 26 27	British gum, dextrine, sizing cream and enamel sizing. Lbs. Brooms and whisks. \$\S\\\\\\\\\\\\\\\\\\\\\\\\\\\\\\\\\\\	10 p. c	1,366,436	52,241 3,820	1,231,811
28 29 30	Buttons, pantaloon wholly of metal	25 "	98,479 205	$ \begin{array}{r} 24,142 \\ 42 \\ 194,851 \\ \hline 219,035 \end{array} $	94,053
	`				
31 32 33	Candles, tallow. Lbs. paraffine wax " all other, N.E.S. "	25 p. c	229,283 51,110 642,718	23,368 5,754 67,925	227,228 48,146 565,171
	Total candles		923,111	97,047	840,535
34 35	Cane, reed or rattan, split or otherwise manufactured, N.O.P	15 p. c		38,591 2,161	

SESSIONAL PAPER No. 11

	Entered for Home Consumption.									
Genera	al Tariff.	Preferential Tariff.				Total.		er.		
Value.	Duty.	Quantity.	nantity. Value. Du		Quantity. Value.		Duty Collected.	Number		
\$	\$ ets.		\$	\$ ets.		S	\$ cts.			
3,423 21,923 29 286,993 69,137 15,426 981 89,407	1,026 90 1,740 30 3 50 35,609 62 12,991 70 966 30 203 80 17,799 18	588 8 3,195	268 16 2,363	53 60 0 80 213 00	35 474,795	3,691 21,939 29 286,993 71,500 15,426 981 89,407	1,080 50 1,741 10 3 50 35,609 62 13,204 70 966 30 203 80 17,799 18	1 2 3 4 5 6 7 8		
487,319	70,341 30		2,647			489,966	70,608 70			
104,519 1,928 66 033 10,933 1,817 144,785 2,986 287,304	20,903 80 142 31 6,534 00 2,186 60 308 50 28,278 60 597 20 57,460 80	12			56,922 26,136 517,361 617 47,143	104,519 1,928 66,033 11,034 1,817 144,850 2,986 302,696	20,903 80 142 31 6,534 00 2,200 07 308 50 28,283 40 597 20 59,513 13	12 13 14 15		
1,316	263 20		4,568	609 07		5,884	872 27	17		
621,621	116,675 01		20,126	2,679 67	• • • • • • • • • • • • • • • • • • • •	641,747	119,354 68			
40,576 12 31,923 6,899 269	8,115 20 2 40 6,384 60 1,379 80 53 80	83 711		63 48 250 54	4,087 1,030	45,608 488 33,802 16,788 269	8,786 17 65 88 6,635 14 2,698 37 53 80	21		
50,229 13,669	17,580 15 2,733 80		5,032 ·6,396	1,174 14 852 79		55,261 20,065	18,754 29 3,586 59			
143,577	36,249 75		28,704	4,330 49		172,281	40,580 24			
47,324 3,743 208,841	4,732 40 748 60 52,210 25		5,998 72 14,670	9 62		53,322 3,815 223,511	5,132 29 758 22 54,655 50	26		
$ \begin{array}{r} 23,214\\ 40\\ 170,276 \end{array} $	5,803 50 10 00 59,596 60	24		0 32	205	24,124 42 194,796	5,955 26 10 32 65,318 33	29		
193,530	65,410 10		25,432	5,873 81		218,962	71,283 91			
23,801 5,275 61,343	5,950 25 1,582 50 15,335 75	2,974	477	456 73 95 40 1,309 81		26,541 5,752 69,201	6,406 98 1,677 90 16,645 56	31 32 33		
90,419	22,868 50	118,884	11,075	1,861 94	959,429	101,494	24,730 44			
38,094 413	5,714 10 20 65		497 1,748	49 70 58 26		38,591 2,161	5,763 80 78 91	34 35		

2-3 EDWARD VII., A. 1903 No. 15.—Summary Statement of Foreign Merchandise

=						
			General	TOTAL I	MPORTS.	
	Number.	ARTICLES.	Tariff Rates of Duty.	Quantity.	Value.	Quantity.
-						
		DUTIABLE GOODS—Con.			\$	
	1 2 3 4 5 6	Carriages and vehicles— Buggies and carriages. No. Cutters " Farm wagons. " Freight wagons, drays and similar vehicles. " Pleasure carts and similar vehicles, N.E.S. " Finished parts of buggies, carriages and similar vehicles, N.E.S., including parts of	35 II	1,255 18 2,140 485 60	71,192 635 95,512 29,934 3,220	1,240 18 2,140 481 55
	7 8 9 10 12 13 14 15 16 17	cutters, children's carriages and sleds, N.O.P. \$ Railway passenger cars, 1st class. No. " 2nd class. " " tram or horse. " " cars, parts of. \$ " or road scrapers. No. Sleighs. " Wheelbarrows, trucks and hand-carts. " Bicycles and tricycles. " " parts of. \$ Children's carriages and sleds. No.	35 " 30 " 30 " 30 " 30 " 30 " 30 " 30 "	16 2 18 992 4,433 478 12,919 5,862	63,870 38,200 1,340 6,071 443,931 371,346 30,617 11,361 44,894 81,714 125,350 11,177	16 2 18 992 4,359 478 12,954 6,258
		Total carriages and vehicles			1,430,364	
	18 19 20	Carpets, N.E.S. Yds. Carpet sweepers No. Cash registers.	35 p c	189,106 2,860 813	119,045 9,067 109,921	8,005 2,860 813
	21	Celluloid, moulded into sizes for handles of knives and forks, not bored nor otherwise manufactured, also Moulded Celluloid Balls and Cylinders, coated with tin-foil or not, but not finished or further manufactured, and Celluloid lamp shade blanks	10 "		43 22,608	
		Total celluloid			22,651	
. :	23 24 25 26	Cement, hydraulic or waterlime Cwt.	12½ c. p. 100 lbs 12½ c. p. 100 lbs 20 p.e	2,022,566	17,755 861,751 10,801 1,464	29,585 1,666,862
		Total cement			891,771	
:	27	Chalk prepared	20 11		11,337	
	8	Chicory kiln-dried, roasted or ground Lbs.	4 cts. per lb	109,838	4,179	40,045
	29	Church vestments of any material	20 p.c		13,152	
	30 31	Cider, clarified or refined Gals.	10c. per gall 5c. "	2,276 874	3,728 207	1,930 874
		Total cider		3,150	3,935	2,804
	32 33	Clocks 8 Clock keys and clock movements	25 p.c., 25 "		230,509 3,281	
	34	Clothes wringers, and parts thereof, for domestic use No.	35 "	9,918	16,796	9,958

SESSIONAL PAPER No. 11

General	Tariff.	Preferential Tariff.				Total.	
Value.	Duty.	Quantity.	Value.	Duty.	Quantity.	Value.	Duty.
\$	\$ cts.		\$	\$ cts.	,	\$	\$ cts.
68,258	23,890 30 222 25	5			1,245 18	70,692 635	24,458 24 222 25
635 95,512 28,434 1,845	23,878 00 7,108 50 645 75				2,140 481 55	95,512 28,434 1,845	23,878 00 7,108 50 645 75
63,154	22,103 90		716	167 06		63,870	22,270 96
38,200 1,340	11,460 00 402 00 1,821 30				16 2 18	38,200 1,340 6,071	11,460 00 402 00 1,821 30
6,071 443,931 370,303	133,179 30 111,090 90		3,209		992	443,931 373,512	133,179 30 111,732 70
30,290 11,361	9,087 00 2,840 25				4,359 478	30,290 11,361	9,087 00 2,840 25
45,067 87,843	13,520 10 26,352 90	24 7	122 321	24 40 64 20	12,978 6,265	45,189 88,164	13,544 50 26,417 10
106,067 10,243	31,820 10 3,585 05	1,002	4,975 934		9,308	111,042 11,177	32,815 10 3,802 99
,408,554	423,007 60		12,711	2,678 34		1,421,265	425,685 94
7,842 9,067 109,921	2,744 70 2,720 10 32,976 30	180,508	110,324	25,742 50	188,513 2,860 813	118,166 9,067 109,921	28,487 20 2,720 10 32,976 30
			(
19,326	3,865 20		43 3,480			43 22,806	2 87 4,329 32
19,326	3,865 20		3,523	466 99		22,849	4,332 19
17,755	3,698 14	201754	120,005	25,396 04	29,585 1,971,616	17,755	3,698 14
713,652 7,396 1,436	208,357 88 1,479 20 287 20	304,754	3,374	25,350 04 449 89 3 73		833,657 10,770 1,464	233,753 92 1,929 09 290 93
740,239	213,822 42		123,407	25,849 66		863,646	239,672 08
10,767	2,153 40		570	76 03		11,337	2,229 43
1,654	1,601 80	61,815	2,304	1,648 45	101,860	3,958	3,250 25
13,114	2,622 80		521	69 49		13,635	2,692 29
3,005 207	193 00 43 70	140	167	9 33	2,070 874	3,172 207	202 33 43 70
3,212	236 70	140	167	9 33	2,944	3,379	246 03
222,657 2,445	55,664 25 611 25		8,057 836	1,342 90 139 35		230,714 3,281	57,007 15 750 60

2-3 EDWARD VII., A. 1903

			,		
	-		TOTAL I	MPORTS.	
*	ARTICLES.	General Tariff Rates			
aber		of Duty.	Quantity.	Value.	
Number					Quantity.
	DUTIABLE GOODS—Con.			\$	
1	Cloths, not rubbered or made waterproof, whether of wool, cotton, unions, silk or namie, sixty inches or over in width and				
	weighing not more than seven ounces to the square yard imported exclusively for the manufacture of mackintosh clothing Yds.	15 p.c	343,610	70,631	
2	Coal—bituminous	53e per ton	3,247,256	6,020,129	3,009,565
3	" dust, N.E.S	20 p.c. not over 13c. per ton.	492,855	265,770	466,261
	Total coal	-	3,740,111	6,285,899	3,475.826
	10001 0001				0,110.020
4 5	Cocoa carpeting, mats, rugs and matting \$ Cocoa nuts, imported from place of growth by	25 p.c	• • • • • • • •	4,783	
6	vessel direct to a Canadian port	50c. per 100 \$1 per 100	2,229,961 158,499	37,130 4,369	26,445 157,999
	Total cocoa nuts		2,388,460	41,499	184,444
7	Cocoa nut, desiccated, sweetened or not Lbs.	5c. per lb	19,337	2,007	11,471
3	Cocoa paste, chocolate paste, cocos and cocoa butter, N.O.P	4c. "	886,915	165,928	429,541
9	Cocoa shells and nibs, chocolate and other pre- parations of cocoa, N.E.S	20 p.c	619,087	154,160	276,908
	Total cocoa		1,525,339	322,095	717,920
		10	X 24.000		
10 11	Coffee, green, N.E.S Lbs. extract of, N.E.S., or substitutes there-	10 "	531,039	55,716	523,348
12	for of all kinds	3c. per lb	60,197	5,213	52,623
13	and production roasted or ground, and imitations of	2 " and 10 p.c.	291,788	57,933	275,616
14	and substitutes for, N.O.P.	2 p.c	137,057 336	15,729 48	137,068
	Total coffee		1,020,417	134,639	988,655
15	Collars of cotton or linen, xylonite, xyolite or	35 p.c	93,262	89,957	67,746
16	cellu'oid	35 h			07,740
17	Copper and manufactures of— Nails, tacks, rivets and burrs or washers	30 "	600 000	7,454	600.400
18 19	Wire, plain, tinned or platedLbs. Wire cloth, &c	15 "	603,268	93,891 1,932 46,916	603,198
	Total copper			150,193	
20 21	Cordage, cotton, of all kinds Lbs.	25 p.e	106,433 1,239,899	12,551 133,559	91,351 490,045
	Total cordage		1,346,332	146,109	581,396
		1			

SESSIONAL PAPER No. 11

		Ente	RED FOR H	IOME CONSUMPT	TION.					
Gener	al Tariff.	Pr	Preferential Tariff.			Total.		er.		
Value.	Duty.	Quantity.	Value.	Duty.	Quantity.	Value.	Duty Collected.	Number.		
\$	\$ ets.		\$	\$ cts.		\$	\$ cts.			
		347,171	70,371	7,037 10	347,171	70,371	7,037 10	1		
5,627,549	1,595,069 50	37,827	84,509	13,366 42	3,047,392	5,712,058	1,608,435 92	2		
233,339	42,539 51	23,287	31,211	2,018 07	489,548	264,550	41,557 58	3		
5,860,888	1,637,609 01	61,114	115,720	15,384 49	3,536,940	5,976,608	1,652,993 50			
3,166	791 50		2,055	342 52		5,221	1,134 02	4		
444 4,332	132 23 1,579 99	2,211,324	36,577	7,371 15	2,237,769 157,999	37,021 4,332	7,503 38 1,579 99	5 6		
4,776	1,712 22	2,211,324	36,577	7,371 15	2,395,768	41,353	9,083 37			
1,472	573 55	. 8,091	568	269 70	19,562	2,040	843 25	7		
92,789	17,181 64	433,270	70,497	11,554 07	862,811	163,286	28,735 71	8		
82,746	16,549 20	318,790	66,295	8,839 53	595,698	149,041	25,388 73	9		
177,007	34,304 39	760,151	137,360	20,663 30	1,478,071	314,367	54,967 69			
54,936	5,493 60				523,348	54,936	5,493 60	10		
2,611	1,578 69	9,676	2,682	193 52	62,299	5,293	1,772 21	11		
54,281	10,940 24	916	212	26 34	276,532	54,493	10,966 58	12		
15,728	2,741 36	$\begin{array}{c} 12 \\ 216 \end{array}$	4 30	0 16 6 00	137,080 216	15,732 30	2,741 52 6 00	13 14		
127,556	20,753 89	10,820	2,928	226 02	999,475	130,484	20,979 91			
63,519 93,410	22,231 65 32,693 50	25,524	26,429 57,653	6,166 96 13,452 84	93,270	89,948 151,063	28,398 61 46,146 34	15 16		
7,089 93,880 431 45,118	- 2,126 70 14,082 00 107 75 13,535 40	70	365 11 1,501 1,891	$\begin{array}{c} 73 \ 00 \\ 1 \ 10 \\ 250 \ 18 \\ 378 \ 20 \end{array}$	603,268	7,454 93,891 1,932 47,009	2,199 70 14,085 10 357 93 13,913 60	17 18 19 20		
146,518	29,851 85		3,768	702 48		150,286	30,554 33			
10,616 55,625	2,654 00 13,906 25	15,082 735,518	1,935 75,747	322 62 12,624 65	106,433 1,225,563	12,551 131,372	2,976 62 26,530 90	21 22		
66,241	16,560 25	750,600	77,682	12,947 27	1,331,996	143,923	29,507 52			

11—i— $6\frac{1}{2}$

2-3 EDWARD VII., A. 1903 No. 15.—Summary Statement of Foreign Merchandise

=				
			Total Import	s.
	ARTICLES.	General Tariff Rates		
Number.		of Duty.	Quantity. Val	ne.
un			- Carrier - Carr	Quantity
Z				
	DUTIABLE GOODS—Con.		4	
1	Corks, and other manufactures of cork-wood, or cork-bark, N.O.P Lbs.	20 p.c	13	5,334
.2	Corrects	35 "	10	1,807
3	Corset clasps, busks, blanks and steels, and corset wires, tipped or untipped	35 "	17,326	4,093 17,326
4	Costumes and scenery, theatrical	35 11		9,291
	Cotton, manufactures of—			
5	Duck, gray or white, N.E.S Yds.	$\begin{array}{cccccccccccccccccccccccccccccccccccc$		4,719 322,682 6,522
6	Embroideries, white	25 "	3,452,833 12	5,732 1,483,571
8	White or bleached cotton fabrics	25 " 35 "	10,366,668 75 36,193,723 3,48	1,809 3,076,843 2,253 9,424,423
9	Fabrics, printed, dyed or coloured, N.O.P Jeans, contilles and sateens, imported by	00 11	00,100,120 0,40	2,200 3,424,420
	corset and dress stay-makers for use in	20 11	959,251 8	8,538 936,552
11	Handkerchiefs \$	35 11		3,409
12	Batts, batting and sheet wadding, not bleached, dyed or coloured Lbs.	25 "	105,250	8,517 105,140
13	Knitting yarn, hosiery yarn or other cotton			
14	Wadding, batting, bleached, dyed or coloured	25 "		9,540 41,256 3,509 32,635
. 15	Knitting yarn, hosiery yarn, &c., dyed or			
16	colouied	25 "		2,064 60,982 2,481 13,032
17	Warn on heans Yds.	25 11	29,850	1,053 29,850
18 19	Seamless bags. Lbs. Sheets	30 "		7,283 4,999 58,307
20	Shirts of cotton. Doz. Sewing thread on spools. \$	35 "	14,613 7	6,101 9,146
21 22	Sewing thread on spools	25 ···		54,858
23	Crochet cotton thread, on spools or tubes or			
24	in balls	25 "	3,657	24,707 636 3.057
25	Bed quilts of cotton, N.O.P No.	30 11	117,920	636 3,057 15,971
$\frac{26}{27}$	Clothing			71,823
28	Damask 2c. of cotton, N.O.P.			11,824
2 9	Cotton bags made up by the use of the needle,	35		23,254
30	Hosiery, N.E.S	35 11		10,549
$\frac{31}{32}$	Lampwicks			11,393
33	Socks and stockings	. 35	88,102	06,218 61,221 32,141
34 35	Tape not dyed or coloured.			25,595
36	Towels "	30 11		35,036
$\frac{37}{38}$	Undershirts and drawers "Uncoloured cotton fabrics, bleached, viz.:—	35 "		7,539
90	Scrims and window scrims, cambric cloths,			
	muslin apron checks, brilliants, cords, piques, diapers, lenos, mosquito nettings;			
	Swiss jaconet and cambric muslins, and	95	9 991 000	00 594 596
39	plain, striped or checked lawns	30 11		$ \begin{array}{c cccc} 90,524 & 234,536 \\ 81,190 & 416,763 \end{array} $
40	Other articles made by the seamstress from			
	cotton fabrics, N.O.P \$	35 "		78,168
	Total cottons		7,3	70,647
				00.004
41	Crapes, black \$	20 p. e		20,394

SESSIONAL PAPER No. 11

T7	TT		Consess	
ENTERED I	FOR H	OME	CONSU	MPTION.

General	Tariff.	Pi	referential	Tariff.		Total.		10r
Value.	Duty.	Quantity.	Value.	Duty.	Quantity.	Value.	Duty.	Number
\$	\$ cts.		S	\$ ets.		\$	\$ cts.	
130,522 101,399	26,104 40 35,489 65		933 1,086	124 45 253 44		131,455 102,485	26,228 85 35,743 09	
4,093 8,975	1,432 55 1,795 00				17,326	4,093 8,975	1,432 55 1,795 00	
46,836 360,453 62,880 217,107 825,296	10,538 32 90,113 25 15,720 00 54,276 75 288,853 60	26,550 2,626,612 7,277,327 26,744,239	5,368 4,235 89,739 536,645 2,663,716	805 22 705 87 14,956 71 89,442 78 621,537 60	349,232 4,110,183 10,354,170 36,168,662	52,204 364,688 152,619 753,752 3,489,012	11,343 54 90,819 12 30,676 71 143,719 53 910,391 20	
84,443 -25,799	16,888 60 9,029 65		4,095 206,963	545 98 48,291 95	959,251	88,538 232,762	17,434 58 57,321 60	1
8,497	2,124 25	110	20	3 33	105,250	8,517	2,127 58	1
8,737 3,509	2,184 25 877 25	51,507	10,803	1,800 56	92,763 32,635	19,540 3,509	3,984 81 877 25	1
11,297 1,990 1,053 6,965 1,551 46,380 127,215 1,242	2,824 25 497 50 263 25 1,393 00 465 30 16,233 00 31,803 75 186 30	56,268 2,247 3,218 5,196 592,303	10,767 491 318 3,358 27,208 127,830 345,387	671 60	15,279 29,850 61,525	2,481 1,053 7,283 4,909	4,618 82 579 34 263 25 1,435 40 1,136 90 22,581 59 53,109 09 34,725 00	1 1 1 1 2 2
21,944 470 12,050 269,284 14,547 3,691	5,486 00 117 50 3,615 00 94,249 40 5,091 45	600	2,763 166 81,121 102,930 412 8,133	460 51 27 67 16,224 20 24,017 73	3,657 116,495	24,707 636 93,171 372,214 14,959 11,824	5,946 51 145 17 19,839 20 118,267 13 5,187 59 2,733 90	2 2 2 2 2 2
22,740 88,826 9,579 84 68,705 7,553 10,156 2,250 5,798	7,959 00 31,089 10 2,394 75 25 20 24,046 75 1,888 25 3,554 60 675 00	27,198	514	119 93 5,105 31 281 85 228 20 8,948 29 4,121 31 3,602 44 6,413 00	88,419	23,254 110,705 11,270 1,225 107,054 32,279 25,595 34,315 7,539	8,078 93 36,194 41 2,676 60 253 40 32,995 56 6,009 56 7,157 04 7,088 00 2,435 56	3 3 3 3 3 3 3
22,850 120,162	5,712 50 36,048 60	1,978,378 1,168,490	165,722 259,563	27,621 01 51,912 60	2,212,914 1,585,253	188,572 379,725	33,333 51 87,961 20	3
55,951	19,582 85		19,789	4,617 74		75,740	24,200 59	4
2,577,890	788,944 82		4,815,087	998,703 83		7,392,977	1,787,648 65	

2-3 EDWARD VII., A. 1903 No. 15.—Summary Statement of Foreign Merchandise

		G1	TOTAL I	MPORTS.	
	Articles.	General Tariff Rates			
nber		of Duty.	Quantity.	Value.	
Number.					Quantity.
	DUTIABLE GOODS—Con.			\$	
1				***	
	Cuffs of cotton, linen, xylonite, xyolite or celluloid	35 р. с	16,811	2,800	11,035
2	Curtains and shams when made up, trimmed or untrimmed	35 11		476,378	
3 4	Cyclometers and pedometers	25 · · · · · · · · · · · · · · · · · · ·		504 56,393	
	Drugs, dyes, chemicals and medicines:— Acids—				
5	Acetic and pyroligneous, N.E.S., not exceeding proof strength	15c per gall	12	3	12
6	Acetic and pyroligneous, in excess of the		12		12
	strength of proof	15c. per gall. & 2c. addtl. for			
7	Acid, acetic and pyroligneous, crude, of	each degree above proof.	2,437 6,378	2,343	216
8	any strength, not exceeding 30 per cent. Acid phosphate, N.O.P Lbs.	25 p. c	6,378 $267,172$	730 16,056	5,978 $263,726$
9	Acid phosphate, N.O.P. Lbs. Acids, mixed, N.E.S	20 "	18,981 467,143	890 8,200	18,976 466,727
11 12	Sulphuric	25	422,876 433,019	5,091 50,182	420,128 288,316
13	Aniline dyes, in packages of less than 1 lb.				
14	Weight	25 "	5,026 196,606	347 57,071	4,166 $178,528$
15 16	Glue, powdered or sheet	25 "	1,993,212	165,363 14,867	1,678,758
17 18	Glycerine, N.E.S. Lbs. imported by manufacturers of	20 "	862,652	102,850	29,058
	explosives for use in the manufacture	10 ,,	1,186,245	130,858	241,990
19	Gums	22	67,592	18,998	
20	Camphor "Opium (crude) "	\$1 per lb	72,806	249,888	5,011
$\frac{21}{22}$	Other, N.E.S.	20 p. c	10,868 1,653,261	2,427 $106,790$	
23 24	in rolls and sticks	20 "	299,041 74,736	$25,770 \ 3,007$	285,015 62,818
25 26	Milk food, and other similar preparations \$ Morphine	30 "		38,779 3,655	
27 28	Opium, powdered. Lbs. Proprietary medicines, in liquid form, con-	\$1.35 per lb	220	602	27
	taining alcohol\$	50 p. c		75,086	
29 30	Proprietary medicines, N.O.P	25 "	154,001	315,455 2,763	103,995
$\frac{31}{32}$	Soda, bicarbonate of	20 11		66,106	
33	peroxides of hydrogen " Vaseline and all similar preparations of	25 "	69,664	19,301	57,021
	petroleum, for toilet, medicinal or other purposes	35 "	209,754	8,434	209,724
34 35	Yeast cakes " compressed, in packages weighing less	6c. per lb	6,549		
36	than 50 lbs	6e. "	915	166	915
	Yeast, compressed, in bulk or mass of not less than 50 lbs.	3e. "	277,266	68,799	277,266
37	All other drugs, dyes and chemicals, &c., N.O.P	20 p. c		552,102	
	Total drugs			2,113,832	

SESSIONAL PAPER No. 11

-			Dutu	-				
			Duty.					
ti	tity.	-	Value.		Colle	uty ected		
			\$			\$	cts.	
6,	5,811	1	2,800) -		\$81	18	3
			477,762	2	131	1,080	14	1
	• • • •	-	354 56,131	1			50)
	12	2	3	3		1	. 80	
3.	3,230	0	2,840		{	3,171	18	5
6,	3,378	8	730			177	25	5
	1,172 $3,981$		15,906 890			3,968 177	83	5
7,	,143	3	8,200		1	1,637	94	Ł
	0,731 3,331		4,626 47,157		7	1,152 $7,954$	57	2
5.	5,026	6	347			66	24	ı
0,	,883	3	56,464	L)	13	3,057	20	
4,	1,393	3	164,273 14,921		38	$8,911 \\ 3,702$	09	3
8,	3,314	4	102,292		13	3,945	54	
5,	5,501	1	95,626		7	7,295	58	3
5.	5,424	4	18,009		3	3,112	32	2
2,	2,059	9	250,005	5	49	9,709	60	3
0, 3),867 3,577	7	2,427 98,307		19	485 $9,640$		
9,	,537	7	25,917 3,007			5,098	62	2
	1,736		3,007 38,327		16	532 $0,566$		
3,	3,071	1	3,655	5		515	95)
	220	0	602	2		210	15	
	٠.		72,954		36	6,477	00	
4	1,195	5	315,608 2,741		73	3,406 512		
	0,677		2,741 66,364	1	11	1,535	37	
ā,	5,861	1	18,984	1	4	4, 267	20	
	9,974 8,824		8,450 1,403	3	2	2,954 5 2 9	12	2
	915		166				90	
7,	7,266	6	68,799	3	8	8,317	98	3
			515,143	3	95	2,904	41	1
_		- -	2,025,143			6,050	_	-

2-3 EDWARD VII., A. 1903

				General	TOTAL I	MPORTS.	
Number.	ARTICLES.		Ta	riff Rates of Duty.	Quantity.	Value.	Quantity.
<u>A</u>	DUTIABLE GOODS—Con.	<u> </u>				s	
1	Earthen and chinaware:—(See Bricks and Tiles.) Baths, tubs and washstands of earthenware,						
2	stone, cement or clay, or of other material, N.O.P	\$	30 1	o. c		78,332	
3	ware, and Rockingham ware Decorated, printed or sponged, and all earthenware, N.E.S.	11	30	n			
4 5	Demijohns, churns or crocks	11	30	"		9,196	
6 7 8	cream coloured ware. China and porcelain ware Earthenware tiles Manufactures of earthenware, N.E.S	11 11 11	30 35	11		342,479 39,111	
Q	Total earthenware						
9 10	Eggs	Doz.	3c. 35	per doz	776,562	170,260 98,673	772,572
11 12	Electric light carbons and carbon points, of all kinds, N.E.S. Electric light carbons over 6 inches in circumference.				,	.29,122 48,086	
	Total electric carbons						
13 14	Electric apparatus, N.E.S., insulators of all kinds, &c., electric and galvanic batteries Electric motors, generators, dynamos and sockets	11	25	p . c		,	
	Total electric apparatus and motors					1,267,044	
15 16 17	Embroideries, N.O.P Emery wheels and manufactures of emery Express parcels of small value		25	p. c		23,946	
18	Fancy goods, viz.: Alabaster, spar, amber, terra cotta, or composition ornaments	11		o. e _′			
19 20	Bead ornaments and statuettes, N.E.S Boxes, fancy, ornamental canes and writing desks, &c Braids, bracelets, cords, fringes, tassels, &c.	11	35			64,377	
21 22	Cases of jewellery, watches, silver ware, plated ware and cutlery	11	35 35	· · · · · · · · · · · · · · · · · · ·		404,892 7,527	
23 24 25	Fancy manufactures of bone, shell, horn and ivory, N.E.S. Fans. Flowers, artificial.	11	35 35 25	#		9.503	
25 26 27 28	Feathers, fancy, undressed.	11 11	20 30 30	# #		2,153 106,453	
28 29 30	Ivory or bone dice, draughts, chessmen, &c Laces, lace collars and similar goods, lace nets and nettings of cotton, linen, silk or	11	20	11		16	••••
	other material	11	35			969,807	

SESSIONAL PAPER No. 11

Genera	l Tariff.		referential '	Tariff.		Total.		
Value.	Duty.	Quantity.	Value.	Duty.	Quantity.	Value.	Duty.	
\$	\$ cts.		8	\$ ets.		8	\$ ets.	
F0.070	as 00 <i>a</i> 00		0.001	400.00		70 027	99 407 00	
76,956	23,086 80		2,001			78,957	23,487 00	
14,203			10,174			24,377	6,295 70	
46,645 7,051	13,993 50 2,115 30		322,326 2,113	64,465 20 422 60	•••••	368,971 9,164	78,458 70 2,537 90	
6,211 277,962 27,493 107,956	1,863 30 83,388 60 9,622 55 32,386 80		171,456 73,368 11,421 117,757	34,291 20 14,673 60 2,664 98 23,551 40		177,667 351,330 38,914 225,713	36,154 50 98,062 20 12,287 53 55,938 20	
564,477	170,717 75		710,616	142,503 98		1,275,093	313,221 73	1
169,457 20,922	23,177 16 7,322 70		77,771	18,146 88	772,572	169,457 98,693	23,177 16 25,469 58	
90 940	10 997 15		1	0 23	3,761	29,250	10,237 38	
29,249	10,237 15			0 23	377,693		7,212 90	
48,086	7,212 90		1	0 23			$\frac{7,212}{17,450}$ 28	
							21(10) 20	
927,169	231,792 25		7,157	1,192 92		934,326	232,985 17	1
330,062	82,515 50		2,422	403 67		332,484	82,919 17	
,257,231	314,307 75		9,579	1,596 59		1,266,810	315,904 34	
51,059 23,398 1,105,676	17,870 65 5,849 50 283,954 64		8,169 494 2,924	1,906 13 82 35 617 29		59,228 23,892 1,108,600	19,776 78 5,931 85 284,571 93	i
4,149 54,596	1,452 15 19,108 60	-	$747 \\ 1,642$	174 31 383 22		4,896 56,238	1,626 46 19,491 82	
56,460 346,026	19,761 00 121,109 10		7,815 54,855	1,823 96 12,800 15		64,275 400,881	21,584 96 133,909 25	
6,492	2,272 20		1,035	241 54		7,527	2,513 74	
124 9,290 121,819 2,142 62,568 54,806 16	43 40 3,251 50 30,454 75 428 40 18,770 40 16,441 80		397 57,770 11 43,800 75,103	92 63 9,628 70 1 47 8,760 00 15,020 60		521 9,290 179,589 2,153 106,368 129,909	136 03 3,251 50 40,083 45 429 87 27,530 40 31,462 40 3 20	

2-3 EDWARD VII., A. 1903

_	*				
er.	ARTICLES.	General Tariff Rates of Duty.	Total I	MPORTS.	
Number.			Quantity.	Value.	Quantity.
	DUTIABLE GOODS—Con.			\$	
1	Fancy goods—Con. Millinery not elsewhere provided for\$	According to			
2	Toys and dolls of all kinds	material 35 p. c		273,203	
3	All other, N.E.S	35 "			
	Total landy goods				
4 5	Feathers, bed and other, undressed, N.O.P \$ """ dressed, N.O.P "	20 p. c			
6	" all other, N.E.S	30 "			• • • • • • • • • • • • • • • • • • • •
	Total feathers, &c			26,277	
7 8 9	Featherbone in coils \$ Fertillizers, compounded or manufactured " Fibre, Kartavert, indurated fibre, vulcanized	20 p. c			
10	fibre and like material and manufactures of N.E.S	25 11 25 11		33,089 19,729	
11 12 13 14 15	Fish:— Cod, haddock, ling and pollock, fresh, imported otherwise than in barrels, &c Lbs. Cod, haddock, ling and pollock, dry salted " wet salted " smoked " pickled in	50c. per 100 lbs. 50c. " 50c. "	778,783 2,118,216 622 24,974	25,591 80,705 32 1,750	45,456 510
16 17 18	Halibut, fresh, not in barrels " " pickled, in barrels " Herrings, fresh, not in barrels "	1c. per 100 lbs. 1c. per 1b 50c. per 100 lbs.	3,311 377,410 314 3,819	240 19,782 31 175	377,410 314 3,819
19 20 21	n pickled or salted n smoked	1c. per lb	182,921 50 11,810	8,793 1 $1,027$	50
22 23 24	Mackerel, fresh. " pickled. " Sea fish, other, fresh, not in barrels. " " pickled, in barrels. "	1c. "	11,139 96,167 15,570	$ \begin{array}{c} 1,027 \\ 1,143 \\ 6,927 \\ 285 \end{array} $	10,925 96,167
25 26	Sea fish, other, preserved, N.E.S. Lbs. Oysters, fresh, in shell Brls.	25 p. c	16,896 1,801	1,186 11,024	14,273 1,801
27 28 29	shelled, in bulk		170,210 79,765	197,701 9,316	
30	not over one quart "	5c. " 5c. addit'al for		8,155	
31	" canned, in cans exceeding one quart " prepared or preserved, N.E.S "	each quart or fraction of.		12 29,688	
33 34 35	Lobsters, fresh (not alive). Brls. canned, N.E.S. Lbs. Bait fish, fresh, not in barrels.	25 p. c 25 " 50c. per 100 lbs	120 390	1,981 39 77	120 390
36 37 38	Salmon, fresh " " " " " " " " " " " " " " " " " " "	ic. per lb	6,389,200 9,180	101,688	6,389,200 10,280
39 40	n canned, prepared or preserved, N.E.S pickled or salted Fish smoked, and boneless fish, N.E.S	25 p. c 1c. per lb 1c. "	3,313 7,725 46,071	606	725

SESSIONAL PAPER No. 11

		Ente	RED FOR H	Home Consump	TION.			
Genera	l Tariff.	Pr	eferential?	Lariff.		Duty.		er.
Value.	Duty.	Quantity.	Value.	Duty.	Quantity.	Value.	Duty Collected.	Number.
\$	\$ cts.		\$	\$ cts.		8	\$ cts.	
1,350 267,628 11,805	465 20 93,669 80 4,131 75		364 7,614 2,110	81 48 1,776 81 492 40		1,714 275,242 13,915	546 68 95,446 61 4,624 15	1 2 3
1,552,416	524,964 00		666,292	147,652 92	••••	2,218,708	672,616 92	
20,408 2,990 1,409	4,081 60 897 00 422 70		963 506	192 60 101 20		20,408 3,953 1,915	4,081 60 1,089 60 523 90	4 5 6
24,807	5,401 30		1,469	293 80		26,276	5,695 10	
281 78,744	56 20 7,874 40		58 6,252	7 73 416 79		339 84,996	63 93 8,291 19	7 8
33,031	8,257 75 4,933 75		58 45	9 67 7 50		33,089 19,780	8,267 42 4,941 25	9 10
25,591 1,560 25 1,798	3,893 98 227 29 2 55 253 70	100 112	7	0 33 0 37	778,783 45,556 622 25,370	25,591 1,567 32 1,798	3,893 98 227 62 2 92 253 70	11 12 13 14
240 19,782 31 175 6,568	33 11 1,887 09 3 14 19 10 699 74		2,191	142 14	3,311 377,410 314 3,819 182,575	240 19,782 31 175 8,759	33 11 1,887 09 3 14 19 10 841 88	15 16 17 18 19
1,027 1,154 6,927 41	0 50 118 10 109 25 480 83 5 70				50 11,810 10,925 96,167 570	1,027 1,154 6,927 41	0 50 118 10 109 25 480 83 5 70	20 21 22 23 24
903 11,024 197,701 9,285	225 75 2,756 00 17,021 00 2,383 83		472	78 69		1,375 11,024 197,701 9,285	304 44 2,756 00 17,021 00 2,383 83	25 26 27 28
7,641	876 80				17,536	7,641	876 80	29
12 27,277	2 20 6,819 25				288,799	12 27,277	2 20 6,819 25	30
1,981 39 2 101,688 852	495 25 9 75 0 15 31,946 03 102 80				120 390 30 6,389,200 10,280	1,981 39 2 101,688 852	495 25 9 75 0 15 31,946 03 102 80	32 33
330 46 4,021	82 50 7 25 441 04				3,313 725 44,104	330 46 4,021	82 50 7 25 441 04	37 38

CUSTOMS DEPARTMENT

2-3 EDWARD VII., A. 1903

Anchovies and sardines, in quarter boxes measuring not more than 4\frac{1}{4} inches long, 3\frac{1}{4} inches wide and 1\frac{1}{4} inches deep \frac{1}{4} boxes. \frac{2}{4} Anchovies and sardines, imported in any other form \frac{3}{5} inches wide and 1\frac{1}{4} inches deep \frac{1}{4} boxes. \frac{2}{4} Anchovies and sardines, imported in any other form \frac{3}{5} 0p. c \frac{3}{3} 3p. c \frac{3}{3} 3p. c \frac{3}{3} 3p. c \frac{3}{5} 3p. c \frac{3}	
Tariff Rates of Duty. Quantity. Value. Quantity. Quantit	
Fish—Con.	
Fish—Con.	ity.
Anchovies and sardines, packed in oil or otherwise, in tin boxes measuring not more than 5 inches long, 4 inches wide and 3½ inches deep	
Inches deep	
wide and 1\(\frac{1}{2}\) inches deep \(\frac{1}{2}\) boxes	204
3½ inches wide and 1½ inches deep ½ boxes. 2c 1,376,305 96,655 1,28	5,232
Fish preserved in oil, except anchovies and sardines	
fresh	
Fish, fresh or dried, N.E.S., imported in barrels or half barrels.	,766
Fish, fresh or dried, N.E.S., imported in barrels or half barrels	1,006
9 Fish, all other, pickled or salted, in barrels. " 1c. " 2,684 127 10 Fish, prepared or preserved, N.E.S. " 25 p. c. 423,759 41,611 20 11 Fish oil—Cod, N.E.S	,034
11 Fish oil—Cod, N.E.S. Galls 20 " 2,895 1,321 12 Fish oil—Cod liver " 20 " 16,339 8,653 1 13 Whale and spermaceti, N.E.S. " 20 " 2,531 1,816 Other, N.E.S. " 20 " 22,342 7,411 2 Packages containing oysters or other fish not otherwise provided for \$25 " 11,566	2,434
12 Fish oil—Cod liver	,561 3,075
Whale and spermaceti, N.E.S	5,187
Packages containing oysters or other fish not otherwise provided for	$2,531 \\ 2,342$
Other articles, the produce of fisheries, not specially provided for,	
Total fish	
Flax, hemp and jute, manufactures of viz.:— Bags or sacks of hemp, linen or jute \$ Carpeting, rugs, matting, and mats of hemp 20 p. c	
or jute	
21 Sail twine of flax or hemp to be used for	775
Damask of linen, stair linen, diaper, napkins, doylies, tray cloths, quilts, and like articles	
of linen, N.O.P	
factured	
25 Towels	1,355
	5,225
manufactures of flax, N.E.S	
28 Linen clothing. " 35 "	2,426
30 Shirts of linen	958
31 Yarns, singles, flax, hemp and jute, N.E.S. Lbs. 25 " 15,554 1,128 1 25 " 25 " 25 "	1,864
Jute cloth, not otherwise finished than bleached or calendered	5,143
Other articles made by the seamstress from linen fabrics, N.O.P	

1,682 49 33

4,823 41 34

1,103

10,334

110 30

3,616 90

460,372

23,578

5,170

1,572 19

1,206 51

475,515

24,681

15,504

SESSIONAL PAPER No. 11
Imported into Canada, &c.—Continued.

		Ente	RED FOR H	lome Consump	rion.			
General Tarif	f.	Pr	eferential	Cariff.	Total.			
Value.	Duty.	Quantity.	Value.	Duty.	Quantity.	Value.	Duty Collected.	Number
8	\$ cts.		\$	\$ cts.		\$	\$ cts.	
31	10 20				204	31	10 20	1
6,073	880 80				35,232	6,073	880 80	2
88,167	25,608 58	7,200	527	96 01	1,287,629	88,694	25,704 59	3
2,291	687 30		1,198	239 60		3,489	926 90	4
1,349	404 70		3,434	686 80		4,783	1,091 50	5
4,311	398 84	448	25	1 49	80,214	4,336	400 33	6
1,893	270 07				. 54,006	1,893	270 07	7
812 103 20,143 1,409 8,754 1,816 7,411	100 34 24 34 5,035 75 281 80 1,750 80 363 20 1,482 20	225,095 115	20,525	3,420 97 11 60	10,034 2,434 432,656 3,075 15,302 2,531 22,342	812 103 40,668 1,409 8,841 1,816 7,411	100 34 24 34 8,456 72 281 80 1,762 40 363 20 1,482 20	8 9 10 11 12 13 14
9,599	2,399 75		184	30 69		9,783	2,430 44	15
10,150	2,030 00		15	2 01		10,165	2,032 01	16
592,034	112,632 35		28,672	4,710 70		620,706	117,343 05	
13,680	2,736 00		50,396	6,719 51		64,076	9,455 51	17
15,353 • 987	3,838 25 246 75		84,436 148	14,073 12 24 67		99,789 1,135	17,911 37 271 42	18 19
217	10 85	7,580	1,822	60 76	8,355	2,039	71 61	20
75,083 21,778	22,524 90 7,622 30		402,223 130,373	80,444 60 30,421 27		477,306 152,151	102,969 50 38,043 57	21 22
3,148 18,374 204 4,688	944 40 5,512 20 61 20 1,172 00	1,288	103 134,659 471 116,131	20 60 26,931 80 94 20 19,355 59	2,643	3,251 153,033 675 120,819	965 00 32,444 00 155 40 20,527 59	23 24 25 26
34,262 4,528 14,989 6,752 1,017 52	8,565 50 1,584 80 3,747 25 2,363 20 254 25 13 00	308,213 568	476,716 7,116 174,560 3,992 111 240	931 49 18 50	340,639 1,526 15,554	510,978 11,644 189,549 10,744 1,128 292	88,019 76 3,245 27 32,840 93 3,294 69 272 75 53 01	30

2-3 EDWARD VII., A. 1903

	•				
		General	TOTAL 1	IMPORTS,	
Number.	ARTICLES.	Tariff Rates of Duty.	Quantity.	Value.	Quantity.
	DUTIABLE GOODS—Con.			\$	
1	Flax, hemp and jute—Con. Other manufactures of hemp or jute, N.E.S., or of flax, hemp and jute combined \$	25 p. c		141,289	
	Total, flax, hemp and jute			1,979,778	
2	Foundry facings of all kinds \$	25 p. c	*****	8,563	
	Fruits, including nuts, viz.:-				
3 4	Dried—Apples Lbs. Currants.	25 "	91,517 7,501,397	6,001 294,883	78,717 7,294,228
5	Dates	25 p. c	1,500,631	32,243	1,463,020
$\frac{6}{7}$	Figs	1c. per lb		91,356 176,078	
8	Raisins	1c. "	10,506,311	491,097	11,644,657
9	All other, N.E.S.	25 p. c	1,737,165	126,407	1,810,185
10 11	Almonds, shelled " not shelled "	5c. per lb 3c. "	384,471 724,304	67,244 52,877	388,007 668,703
12	Brazil nuts, not shelled	3e. 11	74,763		
13	Pecans, not shelled and shelled peanuts,	3c. 11	604 059	20 000	509 096
14	N.E.S. "Walnuts, not shelled Lbs.	3c. 11	604,953 1,106,459	36,868 77,003	1.107,369
15	All other nuts, N.O.P	2c. 11	3,514,888	145,069	3,586,063
16	shelled	5c. 11	350,227	40,600	367,880
17 18	Green apples	40c. per pri	23,365	90,307	21,425
	strawberries, N.E.S Lbs.	2c. per lb	1,064,946	94,224	1,064,251
19	Cherries	2c. "	118,024	11,334	117,574
$\frac{20}{21}$	Currants. Lbs.	2c. p. c	26,995 1,138	52,679 58	26,839 238
22	Grapes	2c. per lb	1,034,132	70,485	
23	Oranges, lemons and limes, in boxes of capacity not exceeding 2½ cubic feet Boxes	25e. "	480,048	1,038,412	451,048
24	Oranges, lemons and limes, in ½ boxes of capacity not exceedity 1½ cubic feet ½ "	13c. per box	15,489	19,343	51,052
25	Oranges, lemons and limes, in cases, .cu. ft. holding	10c per cu. foot			
26 27	or other packages, N.E.S capacity. Oranges, lemons and limes, in bulk No. barrels, n o t	holding cap'y. \$1.50 per 1,000	240,827 9,115	143,966 115	240,532 9,115
	exceeding the capacity of flour barrels Brls.	55c. per brl	17,991	46,466	5,273
28	Peaches, N.O.P Lbs.	1c. per lb	3,559,824	91,870	3,558,358
29 30	Plums Bush. Quinces.	25 p. c	33,812 271	40,368 357	- 32,200 271
31	All other, N.E.S\$	20 "		60,903	
32 33	Fruits in air-tight cans or other packages Lbs.			88,901	1,023,767
99	Fruits preserved in brandy, or preserved in other spirits	\$2 per gall	189	742	360
	Total fruits, dry, green and preserved			3,494,223	
34	Furniture-House, office, cabinet or store fur-			•	
	niture of wood, iron or other material, in	30 р. с		489,306	
		00 P. O			
0.11	Furs and manufactures of, viz. :-	15		0.17 00.1	
35 36	Furskins, wholly or partially dressed, N.E.S.	15 "	1	940,824	
00	Caps, hats, muffs, tippets, capes, coats, cloaks and other manut'rs. of fur, N.O.P	30 11		111,042	
	Total fur and manufactures of			1,056,866	
	a com the man and and allower of the comment				

SESSIONAL PAPER No. 11

	Entered for Home Consumption.									
		ENT	ERED FOR E		rion.					
Genera	al Tariff.	, Pi	referential I	Cariff.	Total.					
Value.	Duty.	Quantity.	Value.	Duty.	Quantity	Value.	Duty Collected.	Number.		
\$	\$ cts.		\$	\$ cts.	Translation of the Control of the Co	8	\$ cts.			
10,434	2,608 50		130,482	21,747 29		140,916	24,355 79	1		
236,983	67,532 55		1,742,727	313,870 52		1,979,710	381,403 07			
8,010	2,002 50	••••	555	92 50		8,565	2,095 00	2		
5,310 298,213 31,772 87,945 181,006 551,876 132,138 68,338 49,360 6,202 35,973 79,019 146,346 43,757 85,252 94,139 11,310 52,487	2,351 48 13,121 75	275 5,054 54 368	81 598 3 77	3 91 2 33 9 17 101 08 1 08 4 92	5,299,799 11,644,657 1,810,185 388,282 673,757 78,050	298,278 31,772 87,959 181,006 551,876	72,946 19 7,943 00 21,988 58 52,283 04 116,446 57 33,034 50 13,524 16 14,207 89 2,341 50 17,459 00 23,697 96	15 6 7 8 9 10 11 12 13 14 15 16 17 18 19 20		
69,951 999,274	20,558 02		****		1,027,901	69,951	20,558 02 114,610 19	22		
63,367	6,636 76				51,052	63,367	6,636 76			
143,814 115	24,053 20 13 82	352	152		240,884 9,115		24,076 67 13 82	25 26		
19,414 91,839 39,057 357 60,254 62,810	2,900 15 35,583 58 9,764 25 89 25 12,050 80 23,035 17		214		17,991 3,558,358 32,200 271 1,605,053	46,466 91,839 39,057 357 60,468 87,904	7,563 42 35,583 58 9,764 25 89 25 12,079 34 31,754 45	28 29 30 31		
1,105	720 00				360	1,105	720 00	33		
3,511,815	750,366 46		65,642	15,405 24		3,577,457	765,771 70			
473,503	142,050 90		14,246	2,849 20		487,749	144,900 10	34		
803,152	120,472 80		146,387	14,638 70		949,539	135,111 50	35		
73,537	22,061 10		37,445	7,489 00		110,982	29,550 10	36		
876,689	142,533 90		183,832	22,127 70		1,060,521	164,661 60			

2-3 EDWARD VII., A. 1903 No. 15.—Summary Statement of Foreign Merchandise

		General	TOTAL I	MPORTS.	
Number.	ARTICLES.	Tariff Rates of Duty.	Quantity.	Value.	,
Nun					Quantity.
	DUTIBLE GOODS—Con.			\$	
$\frac{1}{2}$	Glass and manufactures of— Bulbs for electric lights	10 p. c	116,600	29,894	116,600
3	Glass carboys or demijohns, empty or filled, bottles, decanters, flasks and phials \$ Glass jars and glass balls, and cut, pressed or	30 "		329,164	
	moulded, crystal or glass table ware decorated or not	30 "		218,653	
4	Lamp chimneys, glass shades or globes, and blown glass table ware	30 11			
5	Ornamental, figured and enamelled coloured glass and memorial or other ornamental	30		10.004	
6	window glass, N.OP Painted or vitrified, chipped figured, enamelled and obscured white glassSq. ft.	30 11			10,880
7	Common and colourless window glass and plain, coloured, opaque, stained or tinted,			,,,,,,	10,000
8	or muffled glass in sheets	,	24,355,644		18,354,174
9	not exceeding 25 sq. ft. each, N.O.P	25 II	547,763	121,780 134,527	281,205
10	n bevelled, N.O.P	35 11		834 18,595	
12 13	German looking glass (thin plate), unsilvered or for silvering	20 11		49,988	,
14	not framed	35 "			
15	otherwise provided for, including bent				
		20 "			
16	Total glass and manufactures of	35 p. c			
10	Groves and limits of all kinds	о р. с		000,204	
17	Gold and silver, manufactures of— Gold, silver and aluminium leaf, Dutch or				
18	schlag metal leaf	30 "		37,994 10,093	
19 20	Electro-plated ware and gilt ware of all kinds, N.E.S	30 "			
20	Total gold and silver and manufactures of				
21	Grease, axle			28,147	
22 23	Gun, rifle and sporting powder Blasting and mining powder Giant powder, nitro and other explosives	3c. per lb	121,123 269,287 835,182	44,480 16,704	99,075 259,287
24 25 26	Giant powder, nitro and other explosives Nitro-glycerine Gun, rifle and pistol cartridges or other am-	3c. "	6	125,948	619,138
27	munitions, N.O.P	30 p. c		199,677	
28	ridge cases	30c. 11		29,676	
	loading tools and cartridge belts of any material	30c. 11		7,489	
	Total gunpowder and explosives			423,982	

SESSIONAL PAPER No. 11
Imported into Canada, &c.—Continued.

		Ente	RED FOR H	IOME CONSUMP	TION.			
Genera	al Tariff.	P	referential	Tariff.	Total.			er.
Value.	Duty.	Quantity.	Value.	Duty.	Quantity.	Value.	Duty.	Number.
8	\$ cts.		\$	\$ cts.		8	\$ ets	
29,894	2,989 40				116,600	29,894	2,989 40	1
317,690	95,307 00		13,283	2,656 60		330,973	97,963 60	2
213,074	63,922 20		8,167	1,633 40		221,241	65,555 60	3
124,503	37,352 40		2,210	442 00		126,718	37,794 40	4
8,097	2,429 10		7,949	1,589 80		16,046	4,018 90	5
779	233 70	51,466	3,622	724 40	62,346	4,401	958 10	6
527,787	105,557 40	6,056,945	193,101	25,747 31	24,411,119	720,888	131,304 71	7
91,994 69,985 560 2,540	22,998 50 24,494 75 196 00 762 00	154,254 266,558 1,005 208,746	29,786 64,542 274 16,055	4,964 45 15,059 99 63 94 3,211 00	597,457 547,763 2,176 240,934	121,780 134,527 834 18,595	27,962 95 39,554 74 259 94 3,973 00	8 9 10 11
49,988	9,997 60			******		49,988	9,997 60	12
35,637 3,754	12,472 95 1,126 20		950	221 70		36,587 3,754	12,694 65 1,126 20	13 14
104,959	20,991 80		17,623	2,350 03		122,582	23,341 83	15
1,581,246	400,831 00		357,562	58,664 62		1,938,808	459,495 62	
550,520	192,682 00		100,789	23,518 20		651,309	216,200 20	16
38,360 9,457	9,590 00 2,837 10		374 636	62 35 127 20		38,734 10,093	9,652 35 2,964 3 0	17 18
196,586 53,515	58,975 80 16,054 50		30,458 21,960	6,091 60 4,392 00	• • • • • • • • • • • • • • • • • • • •	227,044 75,475	65,067 40 20,446 50	19 20
297,918	87,457 40		53,428	10,673 15		351,346	98,130 55	
27,391	6,847 75	10,305	493	82 17	. 801,589	27,884	6,929 92	21
30,303 15,366 97,736	2,972 25 5,185 74 18,574 14	22,048 10,000 2,000 6	14,177 1,338 486 8	440 96 133 34 40 00 12	121,123 269,287 621,138 6	44,480 16,704 98,222 8	3,413 21 5,319 08 18,614 14 0 12	22 23 24 25
113,709	34,112 70		85,642	17,128 40		199,351	51,241 10	26
21,576	6,472 80		8,045	1,609 00		29,621	8,081 80	27
6,928	2,078 40		561	112 20		7,489	2,190 60	28
285,618	69,396 03		110,257	19,464 02		395,875	88,860 05	

No. 15.—Summary Statement of Foreign Merchandise

-			1		
		G 1	TOTAL I	MPORTS.	
Number.	ARTICLES.	General Tariff Rates of Duty.	Quantity.	Value.	
Nun					Quantity.
	DUTIABLE GOODS—Con.	,		\$	
	Gutta percha and India rubber, manufactures				
$\frac{1}{2}$	of :— Boots and shoes\$ Belting	25 p.c 25 "		150,775	
3	Belting Clothing, and clothing made waterproof with India rubber.		1	30,289	
4	Hose, including cotton or linen lined with	35 "		51,870	
5	Packing, mats and matting	35 "		39,048	
7	All other, N.O.P.				
	Total gutta percha and manufactures of. "			775,029	
8	Hair and manufactures of, N.O.P.:— Braids, chains or cords	35 p.c		192	
9	Curled or dyed Lbs. Hair cloth of all kinds \$	20 "	82,875	16,213 6,814	81,937
11	Other manufactures of, N.E.S	35 "		4,148	
	Total hair and manufactures of	• • • • • • • • • • • • • • • • • • • •		27,367	
12	Hats, caps and bonnets, N.E.S.:— Beaver, silk or felt	30 p.c		1.100.811	
13 14	Straw, grass, chip or other material, N.E.S. Hat, cap and bonnet shapes	30 11		603,507	
-	Total hats, caps, &c			1,743,057	
15	Hay Tons.	\$2 per ton	8,397	121,624	8,397
16	Honey in the comb or otherwise, and imitations thereof. Lbs.			9,019	99,653
17	Hops	6 11	802,737	131,964	
18 19	Ink, writing.	20 "		45,468 99,609	
	Total, inks			145,077	
	Iron and manufactures, steel and manufac-				
	tures of, or both combined;				
90	Agricultural implements, N.E.S., viz.: Binding attachments	20 ,,	103	0.001	109
20 21	Cultivators, weeders	20 "	2,755	9,991 22,863	103 2,743
22 23	Drills, grain seed	25 "	2,014 216	50,243 3,127	2,012 216
24 25	Forks, pronged	25 "	13,930 2,472	7,816 36,755	13,549 2,469
26	Harvesters, self-binding and without binders	20. "	9,230	894,474	9,288
27 28	Hay tedders	25 "	3,406	3,028 1,010	3,161
29 30	Horse raks Knives, hay or straw	25 "	9,798 446	181,581 246	9,741 246
31 32	Lawn mowers " Manure spreaders "	35 m 20 m	1,193 91	6,466 2,356	1,185 91
33 34	Mowing machines.	20 "	17,658	600,743 214,193	17,643
34	· Floughs	20	10,092	214,195	10,092

SESSIONAL PAPER No. 11

ENTERED	FOR	HOME	CONSUMPTION.
---------	-----	------	--------------

	Tariff.		eferential T			Duty.	
Value.	Duty.	Quantity.	Value.	Duty.	Quantity.	Value.	Duty Collected.
\$	\$ cts.		\$	\$ cts.		\$	\$ cts.
147,513 30,479	36,878 25 7,619 75		142 146	23 67 24 34		147,655 30,625	36,901 92 7,644 09
56,252	19,688 20		177,362	41,384 98		233,614	61,073 18
50,522 38,501 19,895 217,347	17,682 70 13,475 35 4,973 75 54,336 75		732 564 56 31,915	170 85 131 63 9 33 5,319 09		51,254 39,065 19,951 249,262	17,853 55 13,606 98 4,983 08 59,655 84
560,509	154,654 75		210,917	47,063 89	0 0 0 0 0	771,426	201,718 64
192 15,396 411 3,709	67 20 3,079 20 123 30 1,298 15	938	817 6,403 439	108 97 1,280 60 102 47	82,875	192 16,213 6,814 4,148	67 20 3,188 17 1,403 90 1,400 62
19,708	4,567 85		7,659	1,492 04		27,367	6,059 89
541,716 351,332 14,077	162,514 80 105,399 60 4,223 10		555,465 243,471 24,662	111,093 00 48,694 20 4,932 40		1,097,181 594,803 38,739	273,607 80 154,093 80 9,155 50
907,125	272,137 50		823,598	164,719 60		1,730,723	436,857 10
121,624	16,794 00	,	* * * * * * * * * *		8,397	121,624	16,794 00
8,077 110,586	2,989 59 39,862 14	46,858 125,229	1,654 20,599	937 16 5,009 16	146,511 789,598	9,731 131,185	3,926 75 44,871 30
31,399 92,081	6,279 80 18,416 20		13,992 7,726	1,865 66 1,030 25		45,391 99,807	8,145 46 19,446 45
123,480	24,696 00		21,718	2,895 91		145 198	27.591 91
9,991 22,834 50,092 3,127 7,700 36,718	1,998 20 4,566 80 10,018 40 781 75 1,925 00 7,343 60	381 1	29 116 12	3 87 19 33 1 60	103 2,755 2,012 216 13,930 2,470	9,991 22,863 50,092 3,127 7,816 36,730	1,998 20 4,570 67 10,018 40 781 75 1,944 33 7,345 20
900,179 3,028 970 180,658 176 6,256 2,356 599,050	180,035 80 757 00 242 50 36,131 60 44 00 2,189 60 471 20 119,810 00	245 200 8	40 70 210	6 67 11 67 49 00	9,288 115 3,406 9,741 446 1,193 91 17,643 10,092	900,179 3,028 1,010 180,658 246 6,466 2,356 599,050 214,193	180,035 80 757 00 249 17 36,131 60 55 67 2,238 60 471 20 119,810 00

2-3 EDWARD VII., A. 1903

		Covered	TOTAL I	MPORTS.	
	ARTICLES.	General Tariff Rates of Duty.	0	37.1	
			Quantity.	Value.	Quantity.
	DUTIABLE GOODS—Con.			\$	
13	Iron and steel—Con.				
	Agricultural implements—Con. Post holes diggers	25 p.c	541	489	541
	Potatodiggers	25 11	118	1.780	541 118
	Potatodiggers	25 11	5,028	1,139	5,028
	Reapers Scythes and snaths, sickles or reaping hooks Doz.	20 11		37,879	755
	Scythes and snaths, sickles or reaping nooks Doz. Spades and shovels and spade and shovel blanks, and iron or steel cut to shape	25 "	2,949	11,949	1,662
	for the same	35	5,410	29,036	2,400
	Parts of agricultural implements \$	20 11		489,930	
İ	All other agricultural implements, N.E.S	30 "		47,897 27,762	
	Anvil and vices	30 11	38,806	27,762 2,459	33,733
	Springs, axles, axle bars, N.E.S., and axle blanks and parts thereof, of iron or steel,		90,000	2,100	00,100
	for railway or tramway or other vehicles. Cwt.	35 11	40,937	107,442	37,528
	Bar iron or steel rolled whether in coils, bundles, rods or bars, comprising rounds,				
	ovals, squares and flats, and rolled shapes,				
	N.O.P	\$7 per ton 30 p. c	525,450	947,420	414,418
	Butts and ninges, N.E.S	30 p. c		29,223	
	Castings, iron or steel, in the rough, N.E.S.	25 "		198,902	
	Canada plates; Russia iron; flat galvanized iron or steel sheets, terne plate, and rolled				
	sheets of iron or steel coated with zinc,				
	spelter or other metal, of all widths or				
	thickness, N.O.P Cwt.	5 11	466,464 29,351	1,214,045	
	Cast iron pipe of every description	\$8 per ton	29,351	44,691	22,860
3	Chains, coil chain, chain links and chain	. 52.50 per ton.	2,823	36,139	1,895
1	shackles, of iron or steel, 16th of an inch				
	in diam, and over	5 p. c	37,926	138,700	25,550
)	Chain, malleable sprocket or link belting, for	00			
	binders \$ Chains, N.E.S. "	20 "		14,462	
)	Tacks, shoe	35 "	51,815	62,806 $3,882$	
	Cut tacks, brads, sprigs, or shoe nails, double		01,010	0,002	01,000
	pointed, and other tacks of iron and steel,		4.00.105		
.	N.O.P Engines, locomotives for railways, N.E.S No.	35 ii		11,075	
3	Fire	35 "		748,129 $2,376$	
	Fire extinguishing machines	35 "		19,327	25,968
3	Steam engines and boilers	25 "	851	383,681	774
	Fittings, iron or steel, for iron or steel pipe. Lbs.	30 "	3,879,499	233,056	3,885,187
3	Ferro-silicon, spiegeleisen and ferro-man- ganese	5	6,513	150,977	1 955
9	Forgings of iron or steel, of whatever shape	11	0,010	100,011	1,357
	or size, or in whatever stage of manufac-				
	ture: N.E.S., and steel shafting, turned.				
	compressed or polished; and hammered iron or steel bars or shapes, N.O.P Lbs.	30	2,799,673	93,077	9 795 799
)	Hardware, viz. : Builders', cabinetmakers',	11	2,100,010	33,077	2,725,783
	upholsterers', harnessmakers', saddlers'and				
-	carriage hardware, including curry combs,	20		070.05	
	and horse boots, N.E.S	30 "	• • • • • • • • • • • • • • • • • • • •	653,837	
	Horse, mule and ox shoes	00 11		5,796	
2	slabs, billets, puddled bars, and loops or				
	Iron or steel ingots, cogged ingots, blooms, slabs, billets, puddled bars, and loops or other forms, N.O.P., less finished than iron				
:	or steel pars, but more advanced than pig	\$0	4/1 053	440.	000.00
2	iron, except castingsCwt.	\$2 per ton	401,306	419,543	230,00

SESSIONAL PAPER No. 11

ENTERED FOR HOME CONSUMPTION.

General Ta	ariff.	Pi	referential'	Tariff.		Duty.	-	er.
Value.	Duty.	Quantity.	Value.	Duty.	Quantity.	Value.	Duty Collected.	Number.
\$	\$ cts.		\$ cts.	\$ cts.		\$	\$ cts.	
489 1,780 1,139 36,329 7,241	445 00	1,290	4,729	788 19	541 118 5,028 755 - 2,952	1.780	122 25 445 00 284 75 7,265 80 2,598 44	2
17,339 489,734 44,849 16,796 1,693	6,068 65 97,946 80 11,212 25 5,038 80 507 90		93 2,287 10,825	12 41 381 16		28,993 489,827 47,136 27,621 2,459	8,788 14 97,959 21 11,593 41 7,203 80 661 10	9
96,858	33,899 80	3,409	10,584	2,469 69	40,937	107,442	36,369 49	11
758,053 28,925 196,058	145,046 29 8,677 50 49,014 50		188,783 295 2,016	25,829 01 59 00 336 02	525,114	946,836 29,220 198,074	170,875 30 8,736 50 49,350 52	13
208,947 36,824 28,239	10,447 35 9,146 56 4,730 01	402,251 6,597 1,156	1,005,098 7,867 10,719	1,759 29	466,464 29,463 3,048	1,214,045 44,691 38,958	43,951 27 10,905 85 6,656 72	15 16 17
97,971	4,898 55	11,931	40,378	1,346 36	37,487	138,349	6,244 91	18
14,462 48,168 3,880	2,892 40 14,450 40 1,358 00	10	14,053	2,810 60 0 47	51,815	14,462 62,221 3,882	2,892 40 17,261 00 1,358 47	19 20 21
11,082 611,925 2,376 19,327 347,274 231,652	3,878 70 214,173 75 831 60 6,764 45 86,818 50 69,495 60			5,791 41 155 20	80	11,188 611,925 2,376 19,327 382,022 232,428	3,903 44 214,173 75 831 60 6,764 45 92,609 91 69,650 80	23 24 25 26
27,770	1,388 50					150,977	5,495 42	28
90,639	27,191 70	75,990	2,633	526 60	2,801,773	93,272	27,718 30	29
596,117 5,671	178,835 10 1,701 30		57,244 125	11,448 80 25 00		653,361 5,796	190,283 90 1,726 30	30 31
215,301	23,000 82	171,298	204.242	11,420 19	401,306	419,543	34,421 01	32

2-3 EDWARD VII., A. 1903

		Comme	TOTAL I	MPORTS.	
Number.	ARTICLES.	General Tariff Rates of Duty.	Quantity.	Value.	Quantity.
	DUTIABLE GOODS—Con.			\$	\$
1	Ison and steel—Con. Iron or steel bridges or parts thereof; iron or steel structural work, columns, shapes or sections, drilled, punched, or in any further stage of manufacture than as rolled or cast,	0.5	00.100	150,000	40.700
2 3	N.E.S	\$2.50 per ton	62,108 52,200	152,388 750,294	46,733 29,217
3 4	" charcoal	\$2.50 " 30 p. c	58	1,086 146,912	38
	Locks of all kinds \$ Machines, machinery, &c.:				
5	Fanning mills. No. Grain crushers "	25 "	271 43	4,555 1,619	271 43
7 8	Windmills	25 "	483	20,373	483
0	cornish and belted rolls, rock drills, air				
	compressors, cranes, derricks, and percussion coal cutters	25 "		56,112	
9	Portable machines: Fodder or feed cutters No.	25 11	16	60	16
10 11	Horse powers.	25 II	60 270	6,137 $260,336$	$\begin{array}{c} 62 \\ 271 \end{array}$
12	Portable saw nulls and planing mills	25 p. c	7	5,163	7
13 14	Threshers and separators	25 "	673 894	146,271 49,694	678 888
15	Parts of above articles	25 "		122,950	000
16	Sewing machines and parts of No			246,179	
17 18	Slot machines	25 II		8,030 $130,232$	
19	All other machinery composed wholly or in		-,		
20	part of iron or steel, N.O.P \$ Malleable iron castings and iron or steel	25 11		3,509,181	* * * * * * * *
21	castings, N.E.S	. 25 "	1,411	5,511	1,411
	nails Lbs	. 15 "	44,273	7,109	12,248
22	Nails and spikes, wrought and pressed,				
	trunk, clout, cooper, cigar box, Hungarian, horse shoe and other nails, N.E.S.	30 11	175,660		
$\frac{23}{24}$	Nails and spikes, cut, and railway spikes Lbs	. 2c. per lb	$\begin{array}{ c c c c }\hline 1,457,275\\ 372,591\\ \end{array}$	32,725 $12,862$	1,450,291 372,491
25	Mould boards, or shaves or plough plates,	8C. 11	3,2,001	12,002	3/2,431
	land sides and other plates for agricultural implements, cut to shape from rolled				
	plates of steel but not moulded, punched,				
26	polished or otherwise manufactured Cwt	. 5 p. c		178,704 187,726	
27	Pumps, N.E.S	20 11	0	101,120	********
	form, punched or not punched, N.E.S., for railways, which term for the purposes				
	of this item shall include all kinds of rail-				
	ways, street railways and tramways, even				
	although the same are used for private purposes only, and even although they are				
	not used or intended to be used in connec-				
	tion with the business of common carrying of goods or passengers	s. 30 "	8,285	206,908	7,112
28	Railway fish plates and tie plates	\$8 per ton	4,094	122,840	2,488
29	Rolled iron or steel angles, tees, beams, channels, joists, girders, zees, stars or				
	channels, joists, girders, zees, stars or rolled shapes, or trough, bridge, building				
	or structural rolled sections, or shapes, not punched, drilled or further manufactured				
	than rolled, N.E.S., and flat eye bar				
	blanks not punched or drilled Cwt	. 10 p. c	560,783	789,905	460,753

SESSIONAL PAPER No. 11

		Ent	ered for H	IOME CONSUMPT	rion.			
General Taris	ff.	Pı	referential	Γariff.		Total.		er.
Value.	Duty.	Quantity.	Value.	Duty.	Quantity.	Value.	Duty Collected.	Number.
\$	\$ ets.	\$. 8	\$ cts.	\$	\$	\$ ets.	}
$ \begin{array}{r} 107,575 \\ 437,194 \\ 726 \\ 139,023 \end{array} $	37,651 25 73,042 50 95 00 41,706 90	*******	827 147,883 7,866	192 97 17,935 13 1,573 20	381	108,402 585,077 726 146,889	37,844 22 90,977 63 95 00 43,280 10	3
4,555 1,619 20,373	404 75				271 43 483	4,555 1,619 20,373	1,138 75 404 75 5,093 25	
48,581 60 6,590 261,188 5,163 147,634 47,258 122,647 243,094 8,030 129,949	$\begin{array}{c} 15 & 00 \\ 1,647 & 50 \\ 65,297 & 00 \end{array}$	1 147	2,433	657 67 405 50 661 20	16 62 271 7 678 889	52,527 60 6,590 261,188 5,163 147,634 49,691 122,647 246,400 8,030 129,949	12,802 92 15 00 1,647 50 65,297 00 1,290 75 36,908 50 12,220 00 30,661 75 73,589 40 2,007 50 32,487 25	9 10 11 12 13 14 15
3,165,995				50,488 60	-	3,468,923	841,987 35	19
5,511	1,377 75				1,411	5,511	1,377 75	20
1,881	282 15	32,065	5,237	523 70	44,313	7,118	805 85	21
7,531 32,492 12,852	2,259 30 7,251 48 2,234 95	37,696 6,984 100	1,985 233 10	397 00 23 29 0 40	170,310 1,457,275 372,591	9,516 32,725 12,862	2,656 30 7,274 77 2,235 35	22 23 24
178,704 186,255	8,935 20 46,563 75		1,030	171 67	46,721	178,704 187,285	8,935 20 46,735 42	
177,563 80,642	53,268 90 19,904 00	1,173 1,606	29,345 42,198	5,869 00 8,565 39	8,285 4,094	206,908 122,840	59,137 90 28,469 39	27 28
647,104	64,710 40	99,480	142,540	9,502 69	560,233	789,644	74,213 09	29

2-3 EDWARD VII., A. 1903

		General	TOTAL I	MPORTS.	
ber.	ARTICLES.	Tariff-Rates of Duty.	Quantity.	Value.	
Number.					Quantity.
-				- \$	
	· DUTIABLE GOODS—Con.				
1	Iron and steel—Con. Rolled iron or steel hoop, band, scroll or				
	strip, 8 inches or less in width, No. 18 gauge and thicker, N.E.S	\$7 per ton	36,300	68,551	26,278
2	Rolled iron or steel hoop, band, scroll or strip, thinner than No. 18 gauge, N.E.S	5 p. c	40,737	94,069	31,330
3	Rolled iron or steel angles, tees, beams, channels, girders and other rolled shapes or sections, weighing less than 35 lbs. per				
	lineal yard, not punched, drilled or fur- ther manufactured than rolled, N.O.P	\$7 per ton	251,173	357,037	155,169
4	Rolled iron or steel plates or sheets, sheared or unsheared, and skelp iron or steel,				
5	sheered or rolled in grooves, N.E.S Rolled iron or steel plates, not less than 30	\$7	216,023	333,872	151,700
6	inches in width and not less than \(\frac{1}{4} \) inch in thickness, N.O.P	10 p. c	390,008	571,291	236,779
7	thinner, N.O.P.	5 "	243,430 2,126	619,759 7,591	
8	Safes, doors for safes and vaults	30 "		21,315	
10	'wood screws,' N.E.S Lbs. Scales, balances, weighing beams, and	35 11	120,047	14,167	
11 12	Sheet iron or steel corrugated, galvanized Cwt. Sheet iron or steel corrugated, not gal-	30 "	1,683	103,592 5,696	
13	vanized	30 "	12,104 49,328	17,053 18,133	
14	Skelp iron or steel, sheared or rolled in grooves, imported by manufacturers of		20,020	10,200	, ,,,,,,,,,,,,,,,,,,,,,,,,,,,,,,,,,,,,,
	wrought iron or steel pipe for use only in the manufacture of wrought iron or				,
15	steel pipe in their ownfactories Cwt. Stoves of all kinds and parts thereof, N.E.S. \$	5 "	323,915	496,130 173,003	321,422
16	Stove plates, and sad or smoothing hatters' and tailors' irons, plated wholly or in part	0.5		10.00**	
17	or not	25 11		10,225	
18	for the manufacture of horse shoe nails Cwt. Switches, frogs, crossings and intersections	15 "	13,900	27,300	13,900
	for railways	£0 11	7,037	20,221	7,037
19	Boiler tubes of wrought iron or steel, including flues and corrugated tubes for marine boilers Lbs.		0.020.000	001010	# KOO 100
20	marine boilers Lbs. Tubes of rolled steel, seamless, not joined or welded, not more than 1½ inches in	H	8,628,283	324,042	7,523,438
21	diameter	10 "	164,313 227,500	8,475 $16,722$	
22	Tubing, wrought iron or steel, plain or galvanized, threaded and coupled or not,				
23	over 2 inches in diameter, N.E.S Tubing, wrought iron or steel, plain or	15 "	9,061,060	287,832	6,426,055
24	galvanized, threaded and coupled or not, 2 inches or less in diameter, N.E.S	35 "	3,329,762 347,525	108,088 24,273	
25 WIL.	Other iron or steel tubes or pipes, N.O.P Ware—Galvanized sheet iron or galvanized sheet steel, manufactures, N.O.P.	25 11	041,020		301,331
2010.	The state of the s		,	20,,00	

SESSIONAL PAPER No. 11

	Entered for Home Consumption.											
Genera	l Tariff.	Pı	referential 1	Γariff.		Total.		er.				
Value.	Duty.	Quantity.	Value.	alue. Duty.		Value.	Duty.	Number.				
\$	\$ cts.		\$	\$ cts.		\$	\$ cts.					
52,226	9,197 69	10,018	16,315	2,337 72	36,296	68,541	11,535 41	1				
75,478	3,773 90	9,452	18,636	621 20	40,782	94,114	4,395 10	2				
								-				
236,712	54,309 21	95,371	119,525	22,253 46	250,540	356,237	76,562 67	3				
237,988	53,094 91	64,330	95,904	15,010 87	216,030	333,892	68,105 78	4				
371,132	37,113 20	153,229	200,159	13,344 09	390,008	571,291	50,457 29	5				
216,576 7,591	10,828 80 2,277 30	172,417	403,183	13,439 69	243,430 2,126	619,759 7,591	24,268 49 2,277 30	6 7				
20,910	6,273 00		420	84 00		21,330	6,357 00	8				
13,795	4,828 25		329	76 76		14,124	4,905 01	9				
101,587 756	30,476 10 189 00		1,105 4,940	221 00 823 34	1,683	102,692 5,696	30,697 10 1,012 34	10 11				
17,022 19,105	5,106 60 6,686 75		31	6 20	12,104 50,896	17,053 19,105	5,112 80 6,686 75	12 13				
							3383					
492,646 172,457	24,632 30 43,114 25		3,484 334	116 14 55 68	323,915	496,130 172,791	24,748 44 43,169 93					
10,065	2,516 25		150	25 01		10,215	2,541 26	16				
27,300	4,095 00				13,900	27,300	4,095 00	17				
20,221	6,066 30				7,037	20,221	6,066 30	18				
284,389	14,219 45	1,104,845	39,653	1,321 81	8,628,283	324,042	15,541 26	19				
8,163 16,380	816 30 1,638 00		312 170	20 80 11 33		8,475 16,550	837 10 1,649 33	20 21				
205,435	30,815 25	2,368,843	75,705	7,570 50	8,794,898	281,140	38,385 75	22				
50,942 22,961	17,829 70 6,888 30		56,453 1,348	13,172 37 269 60	3,308,697 347,575	107,395 24,309	31,002 07 7,157 90	23 24				
21,703	5,425 75	l	2,124	354 02		23,827	5,779 77	25				

2-3 EDWARD VII., A. 1903

No. 15.—Summary Statement of Foreign Merchandise

		1			<u> </u>		
	8		Common		TOTAL IMPORTS.		
iber.	ARTICLES.		Т	General ariff Rates of Duty.	Quantity.	Value.	
Number.							Quantity.
	DUTIABLE GOODS—Con.					\$	
1	Iron and steel—Con. Ware—Agate, granite or enamelled iron or	e e	0.5			00 700	
2	steel hollow ware Ware—Enamelled iron or steel ware, N.E.S.; iron or steel hollow ware, plain black, tinned or coated; and nickel and alumi-	\$	33	р. с		28,703	•••••••
	num kitchen or household hollow ware, N.E.S.	11	30			101,373	
3	Wire cloth or wove wire and netting of iron or steel		30			31,751	198,128
5	Wire fencing, woven, buckthorn strip, and			11		13,825	
6	wire fencing of iron or steel, N.E.S Wire, single or several, covered with cotton, linen, silk, rubber or other material, &c.,	1300,	147	11	555,010	10,020	210,100
7 8	N.E.S Wire of all kinds, N.O.P. Wire rope, stranded or twisted wire, clothes	Lbs.	30 20	H	2,257,510 7,051,029	314,766 190,423	
	lines, picture or other twisted wire and	11	25		1,647,129	131,951	579,975
9	Iron or steel nuts, washers, rivets and bolts with or without threads, and nut, bolt and hinge blanks, and T and strap hinges of						
10	all kinds, N.E.S	H		per lb. & 25		92,154	2,256,878
	refuse, including punchings, cuttings and clippings of iron or steel plates or sheets, having been in actual use; crop ends of						
	tin plate bars, blooms and rails, the same not having been in actual use	Cwt.	\$1	per ton	720,925	519,398	404,050
11	Pen knives, jack knives, and pocket knives of all kinds.	\$		p. c			
12 13 14	Table cutlery, all kinds, N.O.P	11		#			
15	tols, revolvers or other firearms Bayonets, swords, fencing foils and masks	11	30 30	H	,	256,969 $2,716$	
16 17	Needles, of any material or kind, N.O.P Steel, chrome steel		30	p.c		58,581 35,218	
18	Steel plate, universal mill or rolled edge bridge plates imported by manufacturers of bridges	11	10		71,861	101,682	
19	Steel in bars, bands, hoops, scroll or strips, sheets or plates, of any size, thickness or						
	width when of greater value then $2\frac{1}{2}$ c. per lb., N.O.P		5		135,650	595,299	114,080
20	Adzes, cleavers, hatchets, wedges, sledges, hammers, crow-bars, cant dogs and track						
	tools; picks, mattecks and eyes or poles for the same	_ 11	30			28,996	
21 22	Axes. Saws. Files and rasps, N.E.S.		30	11		50,135 120,338	
23 24 25	Tools, hand or machine, of all kinds, N.O.P. Knife blades, or blanks, and forks of iron or	. "	30			93,708 605,471	
26	steel, in the rough, not handled, filed, ground or otherwise manufactured Manufactures, articles or wares not specially	. 11	10) u		452	
	enumerated or provided for, composed wholly or in part of iron or steel, and whether partly or wholly manufactured.		30) 11		1,440,621	
	Total Iron					24,482,366	

1,382,101

19,691,552

414,630 30

4,349,481 85

51,961

4,380,589

10,392 20

423,541/38

1,434,062

24,072,141

425,022 50 26

4,773,023 23

SESSIONAL PAPER No. 11
Imported into Canada, &c.—Continued.

		ENTERE	D FOR HOM	E CONSUMPTIO	ON.			
deneral Tarif	ff.	Pre	eferential Ta	riff.		Total.		
Value.	Duty.	Quantity.	Value.	Duty.	Quantity.	Value.	Duty Collected.	
\$	\$ ets.		\$	\$ cts.		\$	\$ cts.	
26,058	9,120 30		2,656	619 80		28,714	9,740 10	1
							T I	
98,790	29,637 0)		2,357	471 40		101,147	30,108 40	
13,278 9,796	3,983 40 2,938 80	512,816	18,435 864	3,687 00 172 80	710,944	31,713 10,660	7,670 40 3,111 60	
9,059	1,358 85	136,911	4,766	476 60	385,670	13,825	1,335 45	
300,611 174,107	90,183 30 34,821 40	48,134 677,303	15,095 16,315	3,019 00 2,175 34	2,269,407 7,051,024	315,706 190,422	93,202 30 36,996 74	
59,857	14,964 25	1,032,231	70,708	11,784 77	1,612,206	130,565	26,749 02	
90,975	39,670 33	33,052	1,056	341 34	2,289,930	92,031	40,011 67	
277,599	20,202 50	316,875	241,799	10,562 57	720,925	519,398	30,765 07	
56,558 45,087 134,800	16,967 40 13,526 10 40,440 00		50,551 168,989 71,702	10,110 20 33,797 80 14,340 40		107,109 214,076 206,502	27,077 60 47,323 90 54,780 40	
235,734 2,064 28,308 35,218	70,720 20 619 20 8,492 40 5,282 70		21,401 652 30,245	4,280 20 130 40 6,049 00	4,217	257,135 2,716 58,553 35,218	75,000 40 749 60 14,541 40 5,282 70	
100,496	10,049 60	895	1,186	79 08	71,861	101,682	10,128 68	
500,753	25,037 65	21,416	94,013	3,134 04	135,496	594,766	28,171 69	
27,404 50,134 116,681 83,891 568,577	8,221 20 12,533 50 35,004 30 25,167 30 170,573 10	1	1,637 14 3,642 9,777 34,613	327 40 2 34 728 40 1,955 40 6,922 60	10,379	29,041 50,148 120,323 93,668 603,190	8,548 60 12,535 84 35,732 70 27,122 70 177,495 70	2 64 64
51	5 10		401	26 78		452	31 88	4

2-3 EDWARD VII., A. 1903

			TOTAL IMPORTS. Quantity. Value.		
Number.	Articles.	General Tariff Rates of Duty.			Quantity.
,	DUTIABLE GOODS—Con.			\$	
1	Ivory, manufactures of, not otherwise pro-			*	
2	vided for	s. 3½c per lb	798 597	569 62,170	77,791
	Jewellery, N.O.P	30 p.c	100,001	648,590 520	
E	Lead and manufactures of :	1.5	100,000	100.051	00.710
5 6	Old, scrap, pig and block	t. 15 " 25 "	. 18,176	102,351 47,009	
7 8	Bars and in sheets. Pipe Lb Shot and bullets. Manufactures of, N.O.P.	s. 35 "		8,182 $3,760$	46,458 5,456
9	Manufactures of, N.O.P 8	30 11		48,485	
	Total lead			209,787	
10 11	Sole leather, all kinds Lb	s. 15 p.c 15 "		64,264	185,173
12	Upper leather, not dressed, waxed or glazed "	15 "		55,156 918	9,587 2,259
13	Calf, kid or goat, lamb and sheep skins, tanned	15 "	6,408	1,942	6,142
14	Calf, kid or goat, lamb and sheep skins, dressed, waxed or glazed	17½ "	294,737	237,128	231,894
15	Glove leathers, taimed or dressed, coloured or uncoloured, imported by glove manu-				
	facturers for use n their own factories in the manufacture of gloves	10 "	333,951	174,247	333,701
16	Harness leather	$17\frac{1}{2}$ "	6,236	2,528	4,607
17 18	Tanners' scrap leather	15 "	. 39,800	5,520	26,609
	kangaroo, alligator and chamois skins, or other upper leather, N.E.S., dressed,				
19	waxed or glazed	17½ "	257,033	181,669	217,511
20	Morocco leather	25 "	. 38,193	43,497	36,856
21	further manufactured			2,011	1,976 31,327
22	All other leather and skins, N.O.P dressed, waxed or glazed.	15 "		35,797	
	&c., N.E.S	17½ "		41,017	61,537
	Total leather		. 1,554,554	845,094	1,149,179
23	Manufactures of, viz.: Boots and shoes	25 p.e		701,383	
24 25	Harness and saddlery, N.E.S Leather belting All other manufactures of leather and raw	30 11		82,137	
26	All other manufactures of leather and raw hide, not otherwise provided for				
	Total leather manufactures			959,668	
97					24,485
27 28	Lime juice, and fruit juices, fortified with or containing not more than 25 per cent of proof	s. 20 p. c		17,584	
29	spirits	ls. 60c per gal		314	162
'30	than 25 per cent of proof spirits	\$2 11	. 5	19	5
00	juices, N.O.P.	20 p. e	. 13,006	15,132	4,765
	Total lime juice		13,157	15,465	4,932

SESSIONAL PAPER No. 11

	Entered for Home Consumption.								
Gener	ral Tariff.	P	referential '	Tariff.	Total.				
Value.	Duty.	Quantity.	Value.	. Duty.	Quantity.	Value.	Duty.	Number.	
\$	\$ ets.		\$	\$ cts.		\$	\$ °cts.		
511 9,655 603,567 113	102 20 2,528 33 181,070 10 39 55	768,457	58 54,159 43,633 407	7 75 16,649 91 8,726 60 94 97	846,248	569 63,814 647,200 520	109 95 19,178 24 189,796 70 134 52	1 2 3 4	
44,466 5,261 3,089 298 45,151	6,668 89 1,315 25 1,081 15 104 30 13,545 30	15,616 149,523 82,756	60,206 44,000 4,929 3,462 3,144	6,020 60 7,333 43 1,150 10 807 82 628 80	122,279 18,596 195,981 88,212	104,672 49,261 8,018 3,760 48,295	12,689 49 8,648 68 2,231 25 912 12 14,174 10	5 6 7 8 9	
98,265	22,714 89		115,741	15,940 75		214,006	38,655 64		
51,646 3,790 777	7,746 90 568 50 116 55	179,953	13,380 57,326 141	1,338 00 5,732 60 14 10	237,701 189,540 2,641	65,026 61,116 918	9,084 90 6,301 10 130 65	11	
1,699	254 85	266	243	24 30	6,408	1,942	279 15	13	
199,467	34,907 09	63,108	37,921	4,424 14	295,002	237,388	39,331 23	14	
174,052 1,760 1,444	17,405 20 308 02 216 60	1,629	195 768 4,076	12 94 89 61 407 60	333,951 6,236 39,800	174,247 2,528 5,520	17,418 14 397 63 624 20		
154,795	27,089 46	42,656	28,880	3,369 40	260,167	183,675	30,458 86	18	
42,495	10,623 75	1,337	1,002	167 02	38,193	43,497	10,790 77	19	
1,521 9,843	228 15 1,476 46		490 22,660	49 00 2,266 00	3,146 85,402	2,011 32,503	277 15 3,742 46		
36,497	6,387 24	9,686	4,255	496 44	71,223	40,752	6,883 68	22	
679,786	107,328 77	420,231	171,337	18,391 15	1,569,410	851,123	125,719 92		
671,714 73,643 31,019	167,928 50 22,092 90 6,203 80		28,077 8,393 12,976	4,679 62 1,678 60 1,730 16		699,791 82,036 43,995	172,608 12 23,771 50 7,933 96	24	
117,109	29,277 25		16,207	2,701 48		133,316	31,978 73	26	
893,485	225,502 45		65,653	10,789 86		959,138	236,292 31		
17,428	3,485 60	117	156	20 81	24,602	17,584	3,506 41	27	
. 339	97 20				162	339	97 20		
19	9 40	1			5	19	. 9 40	29	
7,516	1,503 20	9,876	9,279	1,237 41	14,641	16,795	2,740 61	30	
7,874	1,609 80	9,876	9,279	1,237 41	14,808	17,153	2,847 21		

2-3 EDWARD VII., A. 1903 No. 15.—Summary Statement of Foreign Merchandise

-						
			G1	TOTAL]	MPORTS.	
er.	ARTICLES.		General Tariff Rates of Duty.	0 1'1	77.1	
Number.				Quantity.	Value.	Quantity.
	•			,	\$	
1 2	Lithographic presses and type making accessories therefor	\$	10 p. c		4,537 12,272	
	Total lithographic presses and stones			• • • • •	16,809	
3 4 5	Machine card clothing	\$ "Bush	25 p. c			100,278
	and baking purposes	\$	25 p. c			
7 8 9	Marble, sawn only	11	20 "		9,537	
10	Manufactures of, N.O.P Total marble		35 11			
11 12	Mattresses, including hair, spring and other Mats and rugs, including door and carriage,	\$	30 p. c			• • • • • • • • •
13	N.E.S Metal, N.E.S., and manufactures of: Aluminium, manufactures of, N.O.P	11	35 ···	1	10,780	
14 15 16	Babbit metal	71 11	10 "		27,397	
17 18	Buckles of iron, steel, brass or copper, of all kinds, N.O.P. (not being jewellery) Cages, bird, parrot, squirrel and rat, of wire	17	30 ,,			
19	and metal parts thereof	н				
20	jewellery and filled gold watch cases Frames, clasps and fasteners for purses and chatelaine bags or reticules, not more than	11	10 "		4,705	
	seven inches in width, imported by the manufacturers of purses and chatelaine bags or reticules for use in their factories.	11	20 "		11.827	
21 22	Furniture springs . Phosphor tin and phosphor bronze, in blocks, bars, plates, sheets and wires	11	30 11		9,420	
23 24	Garden or lawn sprinklers	11				
25 26	lava or other tips, burners, collars, galleries, shades and shade holders	No.	30 "	1,577	152,819 12,528	497
27 28	factures of, not plated	11	25 "			
29 30	and chandeliers	\$	3C "		52,421	
31 32	Nickel anodes Patterns of brass, iron, steel or other metal. Pins, N.O.P	11 11 11			2,053	
33	Screws, brass or other metal, except iron or steel, N.O.P	п	35 "		5,904	

SESSIONAL PAPER No. 11

ENTERED FOR	HOME	CONSUMPTION.
-------------	------	--------------

General Tariff.		Pre	eferential T	ariff.		Total.		per
Value.	Duty.	Quantity.	Value.	Duty.	Quantity.	Value.	Duty Collected.	Number
s	\$ cts.		\$	\$ cts.		\$	\$ cts.	
4,537 12,272	453 70 2,454 20					4,537 12,272	· 453 70 2,454 20	
16,809	2,907 90		,	• • • • • • • • • • • • • • • • • • • •	•••	16,809	2,907 90	
14,030 4,982 68,901	3,507 50 1,245 50 15,041 70		21,940 1,869 175	3,656 79 311 57 16 00	100,438	35,970 6,851 69,076	7,164 29 1,557 07 15,057 70	4
6,861	1,715 25		851	, 141 83		7,712	1,857 08	
86,997 10,966 9,537 21,237	17,399 40 3,834 20 1,430 55 7,432 95		80 862 745			87,077 11,828 9,537 21,982	17,410 07 4,039 33 1,430 55 7,606 78	1
128,737	30,101 10		1,687	385 63	• • • • • • • •	130,424	30,486 73	
8,661	2,598 30					8,661	2,598 30	1
64,160	22,456 00		67,157	15,670 38		131,317	38,126 38	1
10,334 35,033 23,963 6,419	2,583 50 3,503 30 5,990 75 2,247 65		388 4,193 3,280 106	64 68 279 54 546 76 24 73		-10,722 $-39,226$ $-27,243$ $-6,525$	2,648 18 3,782 84 6,537 51 2,272 38	1 1
32,663	9,798 90		3,987	797 40		36,650	10,596 30	1
4,792	1,677 20					4,792	1.677 20	1
4,705	470 50)		,,,,,,,,,,		• 4,705	470 50	1
11,827 9,290	2,365 40 2,787 00		130	26 00		11,827 9,420	2,365 40 2,813 00	64 64
25,604 958	2,560 40 287 40		1,478 16	98 54 · 3 20		27,082 974	2,658 94 290 60	
147,781 4,586	44,334 30 1,605 10		4,849 7,942	969 80 1,853 15		152,630 12,528	45,304 10 3,458 25	
31,466 1,583	7,866 50 158 30		7,967	1,327 90		39,433 1,583	9,194 40 158 30	2 2
276,966 49,914 13,909 1,579 45,239	14,974 20 1,390 90		3,050 2,258 339 23,122	451 60		280,016 52,172 13,909 1,918 68,361	83,699 80 15,425 80 1,390 90 541 50 18,196 10	2 69 69
5,904						5,904	2,066 40	

2-3 EDWARD VII., A. 1903 No. 15.—Summary Statement of Foreign Merchandise

-	1	1			
			TOTAL I	MPORTS.	
Number.	ARTICLES.	General Tariff Rates of Duty.	Quantity.	Value.	
Nun					Quantity.
	DUTIABLE GOODS—Con.			\$	
1	Metal, N.E.S.—Con. Stereotypes, electrotypes and celluloids for				
	almanacs, calendars, illustrated pamphlets, newspaper and advertisements or engrav-				
	ings, and all other like work for commercial, trade or other purposes, N.E,S.; and matrices or copper shells for the samesq. in.	1½c. per sq. in.	244,242	8,557	237,931
2	Stereotypes, electrotypes, and celluloids of newspaper columns, and bases for the same,				
3	composed wholly or partly of metal or celluloid	‡c. " .	217,192		216,922
4	Type for printing, including chases, quoins and slugs of all kinds\$	1½c. " . 20 p.c	249	10 67 598	249
5	Type metal	30 "		4,254 2,048	
8	Wire of all kinds, except iron or steel, N.O.P lbs. Wire, twisted, &c., except iron or steel, N.E.S \$	25 "		16,983 120	17,899
	Total metals and manufactures of		·	912,248	• • • • • • • • •
9	Milk condensed	3½c. per lb	674,645	52,158	666,972
10	Mineral substances, not otherwise provided for— Asbestus, in any form other than crude, and all manufactures of	25 p.c		53,074	
11 12	Blacklead Mineral and bituminous substances, not	25 "		20,612	
13	otherwise provided for	10 "			
14	Plumbago, ground and manufactures of, N.E.S	25 "			
	Total mineral substances,			156,556	
15	Mineral and aerated waters, N.E.S	20 p.c		01 691	
16 17	Mosaic flooring of any material	30 "		6,374	
18 19	Musical instruments, viz.:— Brass band instruments	25 "	235	25,427 13,787	231
20 21	Parts of organs	25 " 30 "	· · · · · · i	17,867 730	
$\frac{22}{23}$ $\frac{24}{24}$	Pianofortes. "Pianos, parts of \$ Other musical instruments, N.E.S. "	30 " 25 " 30 "	664	106,171 154,249 114,828	660
	Total musical instruments			433,059	
0.0	25.6	15	0.074	105	0.054
25 26 27	Mustard cake	15 p.c 25 " 35 "	$\begin{array}{c} 2,274 \\ 525,590 \\ 47,486 \end{array}$	135 82,698 8,822	2,274 $211,159$ $46,561$
	Total mustard, &c			91,655	

SESSIONAL PAPER No. 11

							-	
		Ent	ered for I	Home Consump	TION.			
General Tari	iff.	Pr	eferential 7	Tariff.	Total.			
Value.	Duty.	Quantity.	Value.	Duty.	Quantity.	Value.	Duty Collected.	Number.
\$	\$ ets.		\$	\$ cts.		\$	\$ ets.	
8,253	3,569 06	5,596	285	55 96	243,527	8,538	3,625 02	1
1,400	542 33				216,922	1,400	542 33	2
10	3 74				249	10	3 74	3
40,702 2,589 1,987 15,355 120	8,140 40 258 90 596 10 3,071 00 30 00	5,999	24,942 1,665 61 1,628			65,644 4,254 2,048 16,983 120	11,466 03 369 91 608 30 3,288 07 30 00	5 6 7
814,931	220,014 43	• • • • • • • • • • • • • • • • • • • •	91,686	15,467 37	*	906,617	235,481 80	
54,022	21,676 67	24,069	1,647	521 50	691,041	55,669	22,198 17	9
50,080 15,009	12,520 00 3,752 25		2,384 5,458			52,464 20,467	12,917 38 4,661 96	10 11
61,166	12,233 20		3,406	454 14		64,572	12,687 34	12
3,649	364 90					3,649	364 90	13
11,699	2,924 75		3,322	553 72		15,021	3,478 47	14
141,603	31,795 10		14,570	2,314 95		156,173	34,110 05	
85,442 6,067 12,444	17,088 40 1,820 11 3,111 00		5,937 1,116 308	223 20		91,379 7,183 12,752	17,880 34 2,043 31 3,162 35	15 16 17
21,706 13,501 17,202	5,426 50 4,050 30 4,300 50	2	3,446 231 665 730	46 20 110 86	233	25,152 13,732 17,867 730	6,000 89 4,096 50 4,411 36 146 00	
105,240 153,464 116,715	31,572 00 38,366 00 35,014 50	1	107 35 597	21 40 5 83 119 40	661	105,347 153,499 117,312	31,593 40 38,371 83 35,133 90	22 23
427,828	118,729 80		5,811	1,024 08		433,639	119,753 88	
135 13,437 8,718	20 35 3,359 25 3,051 30	296,725	64,403 43	10,733 94 10 04	2,274 507,884 46,710	135 77,840 8,761	20 35 14,093 19 3,061 34	25 26 27
22,290	6,430 90		64,446	10,743 98		86,736	17,174 88	
1-		[]						

2-3 EDWARD VII., A. 1903

No. 15.—Summary Statement of Foreign Merchandise

_			1		
	,	General	TOTAL I	MPORTS.	
ber.	ARTICLES.	Tariff Rates of Duty.	Quantity.	Value.	-
Number.			Quantity.	v anne.	Quantity.
	DUTIABLE GOODS—Con.			\$	
1	Mineral— Coal and kerosene, distilled, purified or refined, naphtha, and petroleum, N.E.S Galls.	5c. per gall	11,811,083	930,791	10,916,396
$\frac{2}{3}$	Products of petroleum, N.E.S	5c. 11	493,808	47,245	491,105
	imported by manufacturers (other than oil refiners) for use in their own factories, for fuel purposes or for the manufacture				
4	of gas Illuminating oils composed wholly or in part of the products of petroleum, coal	2½c	591,328	40,568	591,328
	shale or lignite, costing more than 30c.	25 p.c	8,512	3,123	3,053
5 6 7	Animal— Lard oil	25 "	36,694 11,902 1,574	18,891 8,786 895	
8 9	Vegetable— Castor Cotton seed, crude	20 "	54,094	45,767 26,603	
10 11 12	Flaxseed or linseed, raw or boiled	20 "	692,889 36,305	348,735 407,101 40,648 388	52,925 26,688
13 14 15	Vegetable oil, not otherwise specified	20 "	46,881	32,996	
16 17	gallon	5c. per gall 25 p.c	280,504 13,753	134,510 95,081 93,591	210,760 13,498
18	· ·	20 "		22,933	
10	Total oilsOiled silk and cloth, and tape or other textile,			2,298,652	
19 20	india-rubbered, flocked or coated, N.O.Psq.yds Oil cloth, enamelled carriage, floor, shelf and table oil cloth, cork matting or carpets and	30 p.c	212,052	72,252	179,165
21	linoleum	30 "	1,071,866	377,821	102,197
22 23	matical instruments, N.E.S	25 p. c		184,118 9,230	
24	Packages"	20 "			
25	Paints and colours: Brocade and bronze powders and gold liquid paint.	25 "		42,964	
26 27	Colours dry, N.E.S. Lbs. Colours and paints pulped or ground in oil or other liquids and all liquid, prepared	20 11	1,223,858		
28	or ready-mixed paints, N.E.S	5	2,422,970	145,408 603,621	
29 30	Ochres, ochrey earths and raw siennas Oxides, fire proofs, umbers and burnt	20 "	978,095		
31	Oxides, fire proofs, umbers and burnt siennas, N.E.S	25 11	. 1,549,848	24,898	939,996
	japan, varnish, lacquers, liquid dryers, collodion, oil finish or oil varnish "	25 "	67,443	5,224	66,771

SESSIONAL PAPER No. 11

ENTERED FOR HOME CONSUMPTION.									
General T	Cariff.	P	Preferential Tariff. Total.						
Value.	Duty.	Quantity.	Value.	Duty.	Quantity.	Value.	Duty Collected.	Number.	
\$	\$ cts.		\$	\$ cts.		\$	\$ ets.		
878,087 52,282	545,819 80 24,555 25		3	0 03	10,916,396 491,106		545,819 80 24,555 28	$\frac{1}{2}$	
40,568	14,783 16		••••		591,328	40,568	14,783 16	3	
1,348	337 00	4,203	1,193	198 83	7,256	2,541	535 83	4	
15,877 8,786 895	4,719 25 2,196 50 179 00	• • • • • • • • • • • • • • • • • • • •		• • • • • • • • • • • • • • • • • • • •	36,674 11,902 1,574	18,877 8,786 895	4,719 25 2,196 50 179 00	5 6 .7	
5,278 20,179 339,746 27,352 30,754 388 28,669	1,055 70 4,035 80 67,949 20 6,838 00 6,150 80 97 00 5,733 80	74,002 12,060 14,140 639,965 5,366	39,591 6,424 7,272 377,614 7,520 3,857	5,278 89 856 54 969 59 62,935 77 1,002 82	85,227 54,094 1,037,780 692,890 32,054 465 46,045	44,869 26,603 347,018 404,966 38,274 388 32,526	6,334 59 4,892 34 68,918 79 69,773 77 7,153 62 97 00 6,248 08	8 9 10 11 12 13 14	
133,716 72,040 90,267 16,370	60,691 95 18,010 00 9,026 70 3,274 00	80 11,654 308 14,474	10 5,069 3,374 5,978	2 67 844 83 225 04 797 15	1,213,919 222,414 13,806 60,857	133,726 77,109 93,641 22,348	60,694 62 18,854 83 9,251 74 4,071 15	15 16 17 18	
1,765,602	775,452 91		457,905	73,626 44		2,223,507	849,079 35		
58,966	17,639 80	32,445	13,228	2,645 13	211,610	72,194	20,334 93	19	
29,659	8,897 70	969,988	347,528	69,505 60	1,072,185	377,187	78,403 30	20	
170,374 8,278	42,593 50 2,483 40		13,210 952	2,201 88 190 40		183,584 9,230	44,795 38 2,673 80	$\begin{array}{c} 21 \\ 22 \end{array}$	
43,709 674,503	8,741 80 134,900 60	• • • • • • • • •	22,731	3,031 24		43,709 697,234	8,741 80 137,931 84	23 24	
41,143 59,614	10,285 75 11,922 80	162,242	1,821 13,816	303 51 1,842 23	1,224,629	42,964 73,430		25 26	
114,083	28,520 75	461,411	39,448	5,074 94	2,307,842	144,531	33,595 69	27	
489,231 8,033	24,461 55 1,606 60	3,259,280 86,656	114,351 949	3,811 82 126 54	15,584,164 978,095	603,582 8,982		28 29	
14,335	3,583 75	612,652	10,592	1,765 44	1,552,648	24,927	5,349 19	30	
5,192 11—	$1,298 00$ $-i$ — $8\frac{1}{2}$	672	32	5 33	67,443	5,224	1,303 33	31	

2-3 EDWARD VII., A. 1903

No. 15.—Summary Statement of Foreign Merchandise

-					
		Comme	TOTAL I	MPORTS.	
er.	Articles.	General Tariff Rates of Duty.			
Number.			Quantity.	Value	Quantity.
Z_					————
	DUTIABLE GOODS—Con.			\$	
1	Paints and colours—Con. Paints and colours, and rough stuff and fillers, anti-corrosive and anti-fouling paints commonly used for ships' hulls,				
$\frac{2}{3}$	N.E.S. Lbs. Paris green, dry. " Paints and colours ground in spirits, and all	25 p. c	393,428 654,185	19,014 80,818	314,494 314,878
4	spirit varnishes and lacquers Galls.	$\$1.12\frac{1}{2}$ per gall. 20 p. c		2,134 2,615	678 149,728
	Total paints Paper and manufactures of, N.E.S.:—			1,008,851	
5	Albumenized and other papers and films chemically prepared for photographers'				
6	use	30 p. c		$\frac{105,339}{30,245}$	
7 8	Calendered, including writing and note	6c. per pack		38,711	,
9	paper, ruled	-		8,571 42,429	
10 11	size, N.E.S	35 II	30,185	31,414 43,496	
12 13	Hangings or wall paperRolls of 8 yds.	35 "	2,653,707	3,393 191,721	2,581,052
14 15	borders and bordering Leather board, leatheroid and manufactures of	25 "		2,509	25,860
16 17	Mill board, not straw board " Union collar cloth paper, in rolls or sheets,	10 "		22,342	
18	Union collar cloth paper, in rolls or sheets,	20 "			
19	Papeteries, pads not printed, papier maché ware, N.O.P., and manufactures of paper,	20 11		194	
20	N.E.S. " Printing paper, costing not more than 2½c. per lb. Lbs. Printing paper, N.E.S. "	35 п			
21 22	Printing paper, N.E.S	15 "	188,326 5,960,925	3,949 $299,570$ $53,529$	4,557,323
23 24	Straw board in sheets or rolls Lbs.	25 11	424,226	7,779 34,409	423,869*
25	Wrapping " All kinds, N.E.S. "	25 "		528,994	
	Total paper and manufuctures of			1,942,455	
26 27 28	Paraffine wax Lbs. Pencils, lead, in wood or otherwise \$ Pens, penholders and rulers of all kinds	30 p. c	225,885	$\begin{array}{c} 12,750 \\ 105,662 \\ 85,944 \end{array}$	202,055
29	Perfumery, non-alcoholic, viz.:— Hair oil, tooth and other powders and washes, pomatums, pastes and all other perfumed			33,0 41	
30 31	preparations, N.O P., used for the hair, mouth or skin. Photographic dryplates	30 "	204,569	57,028 44,366 74,947	
32 33	Pickles, in bottles, jars or similar vessels Galls.	35 11	146,465 45,662	135,838 19,207	46,841 46,427
	Total pickles		192,127	155,045	
	,				

SESSIONAL PAPER No. 11

	ENTERED FOR HOME CONSUMPTION.							
Genera	l Tariff.	Pı	referential '	Tariff.		Total.		er.
Value.	Duty.	Quantity.	Value.	Duty.	Quantity.	Value.	Duty.	Number
S	\$ cts.		\$	\$ ets.		\$	\$ ets.	
12,921 37,355	3,230 25 3,735 50		5,717 43,463	952 86 2,897 53				1 2
2,066 2,546	762 74 509 20	30 5,610	82 69	22 50 9 20		2,148 2,615	785 24 518 40	
786,519	89,916 89		221,340	16,811 90		1,007,859	106,728 79	
101,131 30,205 36,034	30,339 30 7,551 25 22,577 88	18,120	4,202 91 3,065	840 40 - 15 19 724 62		105,333 30,296 39,099	31,179 70 7,566 44 23,302 50	5 6 7
5,775	2,021 25		2,796	652 43		8,571	2,673 68	8
40,534 23,252 43,380 3,393 181,477 2,509	14,186 90 8,138 20 10,845 00 848 25 63,516 95 878 15	5,579	76	442 73 1,905 13 12 67 2,568 10	30,187	42,431 31,416 43,456 3,393 192,483 2,509	14,629 63 10,043 33 10,857 67 848 25 66,085 05 878 15	11 12 13
19,859 20,911	4,964 75 2,091 10		1,431	95 41		19,859 22,342	4,964 75 2,186 51	
2,717	407 55					2,717	407 55	17
154	30 80	,				154	30 80	18
385,433	134,901 55		83,035	19,375 69		468,468	154,277 24	19
3,856 215,475 40,071 7,746 32,830 411,103	578 40 53,868 75 14,024 85 1,936 50 8,207 50 102,775 75	1,470,178 357 23,013	93 86,077 13,458 33 1,468 121,049	9 30 14,346 46 3,140 35 5 50 244 70 20,175 58	6,027,501	3,949 301,552 53,529 7,779 34,298 532,152	587 70 68,215 21 17,165 20 1,942 00 8,452 20 122,951 33	21 22 23 24
1,607,845	484,690 63		337,941	64,554 26		1,945,786	549,244 89	
11,181 102,908 65,065	3,354 30 25,727 00 16,266 25		1,569 2,858 20,770	313 80 476 47 3,461 93		12,750 105,766 85,835	3,668 10 26,203 47 19,728 18	27
48,761 35,971 69,146	14,628 30 10,791 30 20,743 80	36,385	8,068 8,837 5,955	1,613 60 1,767 40 1,191 00	204,926	56,829 44,808 75,101	16,241 90 12,558 70 21,934 80	29 30 31
43,853 17,726	15,348 55 6,204 10	93,835 1,330	92,947 1,555	21,687 93 362 86	140,696 47,757	136,800 19,281	37,036 48 6,566 96	32 33
61,579	21,552 65	95,165	94,502	22,050 79	188,453	156,081	*43,603 44	

No. 15.—Summary Statement of Foreign Merchandise

		C1	TOTAL I	MPORTS.	
Number.	ARTICIES.	General Tariff Rates of Duty.	Quantity.	Value.	
Nun					Quantity.
	DUTIABLE GOODS—Con.			\$	
1 2 3 4	Plants and trees, viz.:— Apple trees	3c. each 3c. " 20 p. c	94,612 6,537 593	8,503 1,057 19	94,612 6,537 593
5 6 7 8 9 10 11 12	shrubs and plants, N.E.S. \$ Gooseberry bushes. No. Grape vines. " Peach trees " Pear trees " Plum trees. " Raspberry bushes. " Rose bushes. " Quince trees "	20 " 20 " 20 " 3c. each 3c. " 20 p. c. 20 " 3c. each 3c. " 3c. " 20 p. c. 20 " 3c. each 3c. e	22,628 44,176 19,022 3,999 26,204 44,445 10,021	33,470 551 1,220 1,357 405 2,505 593 757 55	14,278 44,176 19,022 3,999 26,101 44,445 8,377 418
	Total trees and plants			50,492	
13 14	Plaster of Paris, or gypsum, ground, not calcined	15 p. c	189	219	189
	factured	12½c.per 100 lbs	4,753	2,641	
15	Total plaster of Paris Plates, engraved on wood, steel or on other metal and transfers taken from the same, including engravers' plates of steel, pol-			2,890	
16 17	ished, engraved or for engraving thereon. \$	20 p.c	.,	136,640	
18			1	5,363	4,286
19	all other	30 "	28	24	28
	Total perfumery		4,314	5,387	4,314
20 21	Precious stones, N.E.S., polished, but not set, pierced or otherwise manufactured, and			588,765	•••••
22	imitations thereof	10 p.c	*, *	64,551	
23	machines, bookbinder', bookbinding, ruling, embossing and paper cutting machines No.	10 p. c	759	200,895 56,191	
	Total, printing presses			257,086	
24 25 26 27	Lard " Lard compound and similar substances, cottolene and animal stearine of all kinds,	4c. per lb 3c. " 2c. "	782,210 2,421,015 1,442,402	179,479 245,489 156,648	262,823
	N.E.S	2c. "	75,155	7,415	
	Total, provisions, N.E.S]	589,031	

SESSIONAL PAPER No. 11

ENTERED FOR I	HOME C	CONSUMPTION.
---------------	--------	--------------

	ariff.	Preferential Tariff.			Total.			
Value.	Duty.	Quantity.	Value.	Duty.	Quantity.	Value.	Duty Collected.	
s	\$ cts.		\$	\$ cts.		\$	\$ cts.	
8,503	2,838 36				94,612	8,503	2,838 36	
1,057 19	196 11 3 80				6,537 593	1,057 19	196 11 3 80	
32,355 291	6,471 00	0.920	1,115 260	148 71	00,000	33,470	6,619 71	
1,220	58 20 244 00	8,350	200	34 67	22,628 44,176	551	92 87 244 00	
1,357	570 66				19,022	1,220 1,357	570 66	
405	119 97				3,999	405	119 97	
2,486	783 02	103	19	2 06	26,204	2,505	785 08	
593	118 60	1 044	233	91.07	44,445	593	118 60	
524 55	104 80 12 54	1,644	200	31 07	10,021 418	757 55	135 87 12 54	-
48,865	11,521 06		1,627	216 51	• • • • • • • • • • • • • • • • • • • •	50,492	11,737 57	
249	37 35				189	249	37 35	
2,530	578 97	122	111	10 17	4,753	2,641	589 14	
2,779	616 32		- 111	10 17	••••	2,890	626 49	
6,277 121,438 50,250	1,255 40 36,431 40 12,562 50		5§8 15,303 2,452	78 42 3,060 60 408 82		6,865 136,741 52,702	1,333,82 39,492 00 12,971 32	
			2,102			02,102	12,011 02	
5,363 24	804 45 7 20				4,286 28	5,363 24	804 45 7 20	
5,387	811 65				4,314	5,387	811 65	
498,456	117,638 03		90,309	19,180 70		588,765	136,818 73	
57,257	5,725 70		7,294	486 30		64,551	6,212 00	
199,705	19,970 50	22	1,388	92 56	765	201,093	20,063 06	
56,320	5,632 00		201	13 41		56,521	5,645 41	
256,925	25,602 50		1,589	105 97		257,614	25,708 47	
161,978	26,259 88	2,499	555	66 64	658,996	162,533	26,326,52	
161,978 41,306 155,638	7,884 68 28,719 78	6,542	1,680	130 83	658,996 269,365 1,435,989	162,533 42,986 155,638	8,015 51 28,719 7 8	
7,181	1,456 26	2,342	234	31 24	75,155	7,415	1,487 50	
366,103	64,320 60		2,469	228 71		368,572	64,549 31	

2-3 EDWARD VII., A. 1903 No. 15—Summary Statement of Foreign Merchandise

		Commit	TOTAL I	MPORTS.	
	ARTICLES.	General Tariff Rates of Duty.			
Number.	•	or many.	Quantity.	Value.	
Na					Quantity.
	DUTIABLE GOODS—Con.			99	
$\frac{1}{2}$	Meats, viz.:— Bacon and hams, shoulders and sides Lbs. Beef, salted, in barrels " Canned meats and canned poultry and game. "	2c. per lb	5,491,935 2,388,866 1,181,179	656,024 123,242 146,253	5,322,369 1,542,282 1,090,082
4	Extracts of meats and fluid beef not medicated, and soups \$	25 11		56,320	1,000,002
5 6 7 8	Mutton and lamb, fresh Lbs. Pork, barrelled in brine Poultry and game, N.O.P. \$ Dried or smoked meats, and meats preserved	2c. per lb 20 p. c	264,151 7,064,653	12,671 587,784 61,073	31,987 6,946,813
9 10	in any other way than salted or pickled, N.E.S. Lbs. Other meats, fresh " Other meats, salted, N.E.S. "	2c. per lb 3c. " 2c. "	416,285 481,272 527,430	47,075 46,512 50,975	322,593
	Total, meats	•••••		1,787,929	
			1		
11 12 13	Quills, N.E.S	20 p. c 35 " 35 "		12,414	
14	Railway or travelling rugs and lap dusters of all kinds	30 "		56,961	
15	Sails for boats and ships	25 и		4,453	••••
16 17	Salt, coarse, N.E.S. Lbs. Salt, fine, in bulk.	5c. per 100 lbs.	10,475,085 644,372		10,786,285 644,372
18	Salt, N.E.S., in bags, barrels or other packages	$7\frac{1}{2}e.$ "	2,462,931	13,192	2,462,192
	Total, salt		13,582,388	39,079	13,892,849
19	Sand paper, glass, flint and emery paper and emery cloth	25 p. c	· · · · · · · · · · · · · · · · · · ·	64,031	
20 21 22	Sauces and catsups, in bottles	35 · · · · · · · · · · · · · · · · · · ·	55,343 12,497 31,825	69,191 4,068 5,625	28,067 12,553 31,825
	Total, sauces			78,884	*******
23	Sausage casings, N.E.S\$	20 p. c	<i></i>	59,533	
24	Seeds, viz.:— Garden, field and other seeds for agricultural or other purposes, N.O.P., when in	10		442 944	
25	bulk or in large parcels	10	• • • • • • • •		4 * 4 * . * * * *
26	papers or parcels "Bulbous roots, N.O.P. "	25 "		6,602	
	Total, seeds			450,553	•• •••

SESSIONAL PAPER No. 11

ENTERED FOR HOME CONSUMPTION.										
General	Tariff.	P	referential	Tariff		Total.	•	ber.		
Value.	Duty.	Quantity.	Value.	Duty.	Quantity.	Value.	Duty Collected.	Number		
s	\$ ets.		\$ cts.	\$		\$	\$ cts.			
635,707 77,554 132,873	106,447 38 30,845 64 33,218 25	574 188,372	124 21,663	7 65 3,610 61	5,322,943 1,542,282 1,278,454	635,831 77,554 154,536	106,455 03 30,845 64 36,828 86	1 2 3		
42,113 2,879 561,414 69,202	10,528 25 1,007 65 138,936 26 13,840 40	232,137	12,896 9,790 16		264, 124 6,946,813	55,009 12,669 561,414 69,218	12,677 70 3,292 09 138,936 26 13,842 53	4 5 6 7		
51,738 38,198 51,533	9,019 00 9,677 79 10,592 32	158,679	8,314	3,173 58	450,950 481,272 529,616	51,738 46,512 51,533	9,019 00 12,851 37 10,592 32	8 9 10		
1,663,211	364,112 94		52,803	11,227 86		1,716,014	375,340 80			
355 10,205 45,031	71 00 3,571 75 15,760 85		138 2,209 1,207	515 48		493 12,414 46,238	89 40 4,087 23 16,042 50	12		
26,240 3,651	7,872 00 912 75		30,556 282	6,111 19 47 01		56,796 3,933	13,983 19 959 76	14 15		
25,427 1,014	5,393 12 322 20				10,786,285 644,372	25,427 1,014	5,393 12 322 20	16 17		
13,164	1,846 83				2,462,192	13,164	1,846 83	18		
39,605	7,562 15				13,892,849	39,605	7,562 15			
62,489	15,622 25	····	1,560	260 00		64,049	15,882 25	19		
26,357 3,862 5,625	9,224 95 1,351 70 1,968 75	27,094 506	42,521 1,153	9,921 80 269 06	55,161 13,059 31,825	68,878 5,015 5,625	19,146 75 1,620 76 1,968 75	20 21 22		
35,844	12,545 40		43,674	10,190 86		79,518	22,736 26			
47,281	9,456 20		12,252	1,633 65		59,533	11,089 85	23		
397,485	39,748 50		1,591	106 11		399,076	39,854 61	24		
6,185 707	1,546 25 141 40		389	65 36		6,574 707	1,611 61 141 40	25 26		
404,377	41,436 15		1,980	171 47		406,357	41,607 62			

2-3 EDWARD VII., A. 1903 No. 15.—Summary Statement of Foreign Merchandise

			TOTAL I	MPORTS.	
	_ ARTICLES.	General Tariff Rates	. [
ber.		of Duty.	Quantity.	Value.	
Number.	<i>'</i>		Qualitity.	varue.	Quantity.
Z					
	DUTIABLE GOODS—Con.	·		\$	
1	Ships and other vessels, built in any foreign				
1	country, hull, rigging and all appurtenances,	4.0		00.401	
2	except machinery	10 р. с			
	and other machinery	25 "		37,951	
	Total, ships, &c			120,442	
3	Signs of any material, framed or not, and let-	,			
	ters of any material for signs or similar use. \$	30 p. c		26,945	
	Silk, and manufactures of :-				
4 5	Fabrics	35 n			
6	Hosiery, N.E.S "	35 11			
8	Blouses and shirt waists	35		224,591	
9 10	Kibbons	35 11		752,492	
	than singles, tram and thrown organzine, not coloured Lbs.	15 "	5,680	11,666	488
11	Sewing and embroidery silk and silk twist \$	25 11		31,608	
12 13	Shawls Doz.	30 "	10	435	17
14	Silk and all manufactures of, not otherwise provided for, or of which silk is the com-				
15	ponent part of chief value, N.E.S	35 11	380	$95,702 \\ 2,224$	178
16	Socks and stockings Doz. prs. Undershirts and drawers	35		307	
17	Velvets, velveteens, plush fabrics, N.E.S Yds.				327,565
	Total, silks			4,170,663	
	Slate, and manafactures of :-	00		101	
18 19	Manties \$ Roofing slate \$ Squares	30 p. c		171	
20	School writing slates	75 per square 25 p. c	11,319	37,390 13,761	
21.	Slate pencils	25		3,481	
22	Slate, and manufactures of, N.E.S	30 11			
	Total, slate and manufactures of			72,628	
	Soap—				
23	Common or laundry Lbs.	1c. per lb	1,002,830	48,926 48,475	
24 25	Castile, mottled or white	2c. " 35 p.c	1,017,281 143,431	3,225 1,596	118,678
$\frac{26}{27}$	Harness "Toilet "	25 ···	14,919 461,796	1,596 $103,933$	10,558 385,891
28	Soap, N.E.S., including pumice, silver and	35 11		44,636	
29	Pearline and other soap powders	30 11	4 000 450	67,599	
	Total soap		4,711,482	318,390	1,353,910
		j .		-	1

SESSIONAL PAPER No. 11

373		TT	~	
ENTERED	FOR	HOME	CONSUMP	TION.

Genera	d Tariff.	Pı	referential	Tariff.		Total.		er.
Value.	Duty.	Quantity.	Value.	Duty.	Quantity.	Valne.	Duty.	Number.
S	\$ ets.		\$	\$ cts.		8	\$ cts.	
82,491	8,249 10		•• •••••			82,491	8,249 10	1
37,277	9,319 25		674	112 34		37,951	9,431 59	2
119,768	17,568 35		674	112 34	••••••	120,442	17,680 69	
23,280	6,984 00		3,582	716 40	• • • • • • •	26,862	7,700 40	3
2,307,127 75,279 3,547 7,673 120,976 706,946	692,138 10 26,347 65 1,241 45 2,685 55 42,341 60 247,431 10		354,550 30,033 4,513 1,626 102,759 46,792	70,909 99 7,008 29 1,053 15 379 45 23,977 55 10,918 20		2,661,677 105,312 8,060 9,299 223,735 753,738	763,048 09 33,355 94 2,294 60 3,065 00 66,319 15 258,349 30	8
954 9,956 2,469 419	143 10 2,489 00 740 70 146 65	5,192	10,712 21,652 386 146	1,071 20 3,608 83 77 20 34 07	5,680	11,666 31,608 2,855 565	1,214 30 6,097 83 817 90 180 72	11 12
65,180 1,142 187 163,821	22,813 00 399 70 65 45 49,146 30	202	30,159 1,082 120 113,720	7,037 76 252 45 27 99 22,744 00	380	95,339 2,224 307 277,541	29,850 76 652 15 93 44 71,890 30	15 16
3,465,676	1,088,129 35		718,250	149,100 13		4,183,926	1,237,229 48	
171	51 30		• • • • • • • • •			171	51 30	18
37,390 13,729 3,481 17,677	8,439 13 3,432 25 870 25 5,303 10	216	5 148	0 84 29 60	11,319 548,571	37,390 13,734 3,481 17,825	8,439 13 3,433 09 870 25 5,332 70	19 20 21 22
72,448	18,096 03		153	30 44		72,601	18,126 47	
48,329 45,280 2,670 1,116 80,705	9,687 11 10,680 31 934 50 279 00 28,246 75	75,512 20 30,339 4,311 81,658	3,268 2 973 480 24,857	503 49 0 27 227 02 80 03 5,800 18	1,044,187 976,743 149,017 14,869 467,549	51,597 45,282 3,643 1,596 105,562	10,190 60 10,680 58 1,161 52 359 03 34,046 93	23 24 25 26 27
42,103 61,185	14,736 05 18,355 50	13,283 133,179	1,662 5,733	387 82 1,146 60	685,446 1,354,401	43,765 66,918	15,123 87 19,502 10	28 29
281,388	82,919 22	338,302	36,975	8,145 41	4,692,212	318,363	91,064 63	

No. 15.—Summary Statement of Merchandise

	* * ***********************************				
ber.	Articles.	General Tariff Rates of Duty.	Total I	MPORTS.	
Number.			Quantity.	Value.	Quantity.
	DUTIABLE GOODS—Con. Spices—			\$	
1	Ginger and spices of all kinds (N.E.S.), unground.	12½ p.c	2,026,212	196,863	747,035
$\frac{2}{3}$	ground	30 II	444,052 105,943 117,835	29,134 6,929 25,976	351,301 103,738 33,283
	Total spices		2,694,042	258,902	1,235,357
5 6	Amyl alochol or fusel oil, or any substance known as potato spirit or potato oil . Galls. Ethyl alcohol, or the substance known as	\$2.40 per gall.	244	220	244
7	alcohol, hydrated oxide of ethyl, or spirits of wine Methyl alcohol, wood alcohol, wood naphtha,	11	131,604	29,044	568
8	pyroxylic spirits, wood spirits, or methy- lated spirits	11	68 1,749	101 3,157	$\frac{68}{2,293}$.
9	Absinthe Arrack or palm spirit Brandy, including artificial brandy and imi-	11	168	165	
11	tations of brandy	н'	291,311	436,251	248,616
12	other schnapps; tafia, angostura and similar alcoholic bitters or beverages	11	23,476 594,691	55,166 270,982	21,565 565,402
13 14	Rum. "Whiskey. "	11	119,099 477,638	51,780 681,550	107,259 436,289
15 16	All spirituous or alcoholic liquors, N.O.P Spirits and strong waters of any kind, mixed with any ingredientor ingredients, as being or known or designated as anodynes, elixirs, essences, extracts, lotions, tinctures or medicines, or medicines, or medicines with the service of the servic	11	7,037	5,235	7,118
	N.E.S	\$2.40 per gall and 30 p.c	2,113	14,559	2,057
17	Medicinal or medicated wines containing not more than 40 per cent of proof spirit	\$1.50 per gall.		6,174	2,063
18	Alcoholic perfumes and perfumed spirits, bay rum, cologne and lavender waters, hair, tooth and skin washes, and other toilet	l l		-,	
•	preparations containing spirits of any kind, in bottles or flasks containing not more				
19	than 4 ounces each	50 p.c		43,026	3,161
20	than 4 ounces each	\$2.40 per gall. and 40 p.c		37,754	2,289
20 21	Vermouth containing not more than 36 per cent of proof spirits	90c. per gall	11,008	12,406	10,633
21	of proof spirits	\$2.40 per gall.			21
	aromatic spirits of ammonia	\$2.40 per gall. and 30 p.c		2,329	1,137
23	Wines, ginger, containing not more than 26 per cent of proof spirits	90c. per gall	1,608	1,260	1,677
24	" " containing more than 26 per cent of proof spirits	\$2.40	13	12	24
	Total spirits		1,670,629	1,651,171	1,412,652

SESSIONAL PAPER No. 11
Imported into Canada, &c.—Continued.

	Entered for Home Consumption.									
Genera	al Tariff.	I	referential	Tariff.		Total.		er.		
Value.	Duty.	Quantity.	Value. Duty.		Quantity.	Value.	Duty Collected.	Number.		
\$	\$ ets.		\$	\$ cts.		\$	\$ cts.			
65,712 20,592 6,360 6,439	8,214 58 5,148 00 1,908 00 1,609 75	100,256 3,441	129,814 9,241 563 19,964	10,819 05 1,540 32 112 60 3,327 45	1,976,688 451,557 107,179 119,704	195,526 29,833 6,923 26,403	19,033 63 6,688 32 2,020 60 4,937 20	1 2 3 4		
99,103	16,880 33	141,977	159,582	15,799 42	2,655,128	258,685	32,679 75			
220	585 60				244	220	585 60	5		
255	1,363 20				568	255	1,363 20	6		
101 3,411 165	163 20 5,503 20 403 20				68 2,293 168	101 3,411 165	163 20 5,503 20 403 20	7 8 9		
399,413	596,678 40				248,616	399,413	596,678 40	10		
49,004 280,458 51,670 650,263 5,292	51,756 00 1,356,965 00 257,421 60 1,047,092 60 17,083 20				21,565 565,402 107,259 436,289 7,118	49,004 280,458 51,670 650,263 5,292	51,756 00 1,356,965 00 257,421 60 1,047,092 60 17,083 20	12 13 14		
13,616	9,024 98	5			2,057	13,616	9,024 95	16		
5,818	3,094 50				2,063	5,818	3,094 50	17		
42,140	21,070 00				3,161	42,140	21,070 00	18		
36,175	19,963 7	0			2,289	36,175	19,963 70	19		
11,896	9,569 6	5			10,633	11,896	9,569 65	20		
26	50 4	0			21	26	50 40	21		
2,297	3,417 9	0			1,137	2,297	3,417 90	22		
1,303	1,509 3	0			1,677	1,303	1,509 30	23		
16	57 6	0			24	16	57 60	24		
1,553,539	3,402,773 2	0			1,412,652	1,553,539	3,402,773 20			

CUSTOMS DEPARTMENT

2-3 EDWARD VII., A. 1903 No. 15.—Summary Statement of Foreign Merchandise

			TOTAL I	MPORTS.	
er.	ARTICLES.	General Tariff Rates of Duty.		37.1	
Number.			Quantity.	Value.	Quantity.
	,			s	
`1 2 3 4 5	Spirits and wines—Con. Wines of all kinds, except sparkling wines, including orange, lemon, strawberry, raspberry, elder and currant wines: Containing 26 per cent or less of spiritsGalls. over 26 p. c. and not over 27 p.c. over 26 p. c. and not over 27 p.c. over 28 n n n 29 n n 29 n n 30 n n n 29 n n n 29 n n n 29 n n n 29 n n n 29 n n n 29 n n n 29 n n n 29 n n n 29 n n n 29 n n n 29 n n n 29 n n n 29 n n n 29 n n n 29 n n n 29 n n n n	and 30 p.c.: 23c. " " 31c. " " 34c. " "	290,043 13,517 10,379 14,233 18,895	181,613 6,258 5,827 8,952 10,800	270,805 15,062 13,135 13,255 22,038*
6 7 8 9 10 11 12 13 14 15	1	40c. " " 43c. " " 49c. " " 52c. " " 55c. " " 55c. " " 61c. " " 64c. " " 64c. " " 64c. " " 64c. " " 67c.	31,651 29,897 22,503 18,958 16,775 12,904 5,828 837 107 403	19,007 26,081 24,032 23,579 22,101 19,686 8,465 1,865 108	15,207 10,526 4,680
10	Total wines non-sparkling	0,000	486,930	358,618	464,709
16 17	Champagne and all other sparkling wines— In bottles containing each not more than a quart but more than a pint, old wine measure	\$3.30 per doz.	7,723	87,271	5,917
*1	but more than half a pint, old wine measure.	\$1.65 per doz.			
18	In bottles containing one half pint each or less	and 30 p.c 82c. per doz.	21,441	147,919	
19	In bottles containing more than one quart each	and 30 p.c \$3.30 per doz.,	911 Dog Call	2,632	912 Doz. Gall,
		\$1.65 p. gall. and 30 p.c	8 13	178	17 52
	Total wine, sparkling		30,083	238,000	25,579
20 21 22 23	Sponges. Starch, including farina, corn starch, &c., &c Lbs. Stearic acid Stockinettes for the manufacture of rubber boots and shoes, imported by manufacturers of rubber boots and shoes, for use exclusively	20 p.c	1,290,892 31,033	50,588 55,900 2,681	1,068,368 31,033
	in the manufacture thereof in their own factories	15 p.e		46,931	
24	Stone and manufactures of :— Flagstones, granite, rough freestone, sand- stone and all building stone, not hammered				
25	or chiselled		15,459	69,972	15,382
26 27 28 29	building stone, dressed, except marble. " Granite, sawn only" "finished and polished" "manufactures of, N.O.P. \$ Flagstones, dressed	20 "	2,786 15 641 232	29,102 247 21,410 27,056 1,231	2,323 15 49 232
30 31	Grindstones, not mounted and not less than 36 inches in diam	15 "			

SESSIONAL PAPER No. 11

ENTERED	FOR	HOME	Co	NSUMPTION.

General	Tariff.	P	referential '	Tariff.	T. Comments	Total.		er.
Value.	Duty.	Quantity.	Value.	Duty.	Quantity.	Value.	Duty.	Number.
\$	\$ cts.		\$	\$ cts.		\$	\$ cts.	
165,709 7,189 7,243 9,220 14,297 17,867 27,207 19,346 20,593 21,307 15,883 6,913 1,991 181 300	78,869 58 6,374 04 6,244 77 7,271 06 12,443 24 17,549 30 21,783 75 14,808 26 14,430 43 14,299 73 10,554 22 4,788 27 1,085 31 161 82 397 54				270,805 15,062 13,135 13,255 22,038 30,473 31,678 19,575 16,848 15,207 10,526 4,680 800 168 459	165,709 7,189 7,243 9,220 14,297 17,867 27,207 19,346 20,593 21,307 15,883 6,913 1,991 181 300	78,869 58 6,374 04 6,244 77 7,271 06 12,443 24 17,549 30 21,783 75 14,808 63 14,299 73 10,554 22 4,788 27 1,085 31 161 82 397 54	1 2 3 4 5 6 7 8 9 10 11 12 13 14 15
335, 246	211,061 32				464,709	335,246	211,061 32	
78, \$22 123,132 2,268	31,507 95				5,917 18,733 912 Doz. Gall.	78,822 123,132 2,268	20,976 60 31,507 95 754 44	17
680	149 30				17 52	680	149 30	19
204,902	53,388 29				25,579	204,902	53,388 29	
36,584 41,665 2,681	7,316 80 16,025 96 536 20	294,766	13,743 16,570			50,327 58,235 2,681	9,149 16 18,974 22 536 20	21
40,004	6,000 60		6,927	692 70		46,931	6,693 30	23
69,331	10,399 65	77	641	64 10	15,459	69,972	10,463 75	24
27,877 247 1,817 3,264 1,231	5,525 40 49 40 635 95 1,142 40 246 20	592	1,225 19,593 23,792	163 34 4,572 14 5,551 85	15 641	29,102 247 21,410 27,056 1,231	5,688 74 49 40 5,208 09 6,694 25 246 20	27 28
29,207 6,342				523 90		34,496 6,342	4,909 95 1,585 50	30

No. 15.—Summary Statement of Foreign Merchandise

Articles. Content Co		110. 10				
DUTIABLE GOODS—Con. S Stone and manufactures of—Con. Paving blocks. Stone and manufactures of—Con. Stone and manufactures of atone, N.O.F. Stone and manufactures Stone and manufacture Stone and				TOTAL I	MPORTS.	
Stone and manufactures of — Con. Paving blocks S Manufactures of stone, N.O.P.	Number.	Articles.	Tariff Rates	Quantity.	Value.	Quantity.
Paving blocks		DUTIABLE GOODS—Con.			\$	
Straw Tons 20		Paving blocks			8,512 15,422	
Total straw and manufactures 20 19,073 19,073		Total stone and manufactures			213,790	
Total straw and manufactures.	4	. manufactures of not otherwise provided .		1	55,254	
Sugar, syrups and molasses :— Sugar, above No. 16 D.S. in colour, and all refined sugars of whatever kinds, grades or standards			t .			
Sugar, above No. 16 D.S. in colour, and all refined sugars of whatever kinds, grades or standards.						
colour, sugar dramings or pumpings drained in transit, melado or concentrated melado, tank bottoms and sugar concrete.		Sugar, above No. 16 D.S. in colour, and all refined sugars of whatever kinds, grades or		53,458,247	1,328,832	51,341,329
Syrups and molasses of all kinds, N.O.P., the product of the sugar cane or beet, N.E.S., and all imitations thereof or substitutes therefor.	•	in transit, melado or concentrated melado,			-	
Stitutes therefor.	8	syrups and molasses of all kinds, N.O.P., the product of the sugar cane or beet.		337,900,702	6,576,212	275,482,867
Molasses produced in the process of the manufacture of cane sugar from the juice of the cane without any admixture with any other ingredient, when imported in the original package in which it was placed at the point of production and not afterwards subjected to any process of treating or mixing: Testing by polariscope, 40 degrees or over. Galls. 13c. per gall. 5,022,587 894,318 1,936,427		stitutes therefor	1 -			
Ufacture of cane sugar from the juice of the cane without any admixture with any other ingredient, when imported in the original package in which it was placed at the point of production and not afterwards subjected to any process of treating or mixing:— Testing by polariscope, 40 degrees or over. Galls. 1\frac{3}{4}c. per gall. 5,022,587 894,318 1,936,427		Total sugars and syrups		392,669,374	7,931,057	328,154,714
Testing by polariscope, 40 degrees or over. Galls. 13c. per gall. 5,022,587 894,318 1,936,427 10		ufacture of cane sugar from the juice of the cane without any admixture with any other ingredient, when imported in the original package in which it was placed at the point of production and not afterwards subjected)			
11		Testing by polariscope, 40 degrees or over. Galls	23c		894,318	1,936,427
Total molasses	11 12	11 11 37 11 11	3\frac{3}{4}c.	217	65	217
Sugar candy, brown or white, and confectionery, including sweetened gums, candied peel and popcorm. Lbs. 1/2 c. per lb. and 35 p. c		05				
tionery, including sweetened gums, candied peel and popcorm. Lbs. 16 Glucose or grape sugar, glucose syrup and corn syrup or any syrups containing any admixture thereof.		Total molasses		5,027,063	895,215	1,939,274
17 Saccharine or any syrups containing any admixture thereof	15	tionery, including sweetened gums, candied				
Saccharine or any product containing over one-half per cent thereof.	16	corn syrup or any syrups containing any				
19 Tablecloths, all kinds		Saccharine or any product containing over one-half per cent thereof	20 p. c	2,134		
	19 20	Sugar, maple and maple syrup	30 11	76,304	35,751 4,635	28,876

SESSIONAL PAPER No. 11

ENTERED FOR HOME CONSUMPTION.

eneral Tar	iff.	Pi	referential '	Tariff.		Total.		Her
Value.	Duty.	Quantity.	Value.	Duty.	Quantity.	Value.	Duty Collected.	Number
\$	S ets.		\$	\$ ets.		s	S ets.	
8,512 14,162	1,702 40 4,248 60		1,010	202 00		8,512 15,172	1,702 40 4,450 60	
161,990	29,916 55		51,550	11,082 33		213,540	40,998 88	
133 44,057	26 60 11,014 25		168	28 01	15	133 44,225	26 60 11,042 26	
19,008	3,801 60		65	8 66		19,073	3,810 26	
63,198	14,842 45		233	36 67		63,431	14,879 12	
						1	`	
1,293,120	641,989 44	38,099	814	289 09	51,379,428	1,293,934	642,278 53	
5,435,263	1,917,806 67	43,213,152	923,611	189,342 97	318,696,019	6,358,874	2,107,149 64	
24,889	9,978 92	25,034	1,148	125 17	1,355,552	26,037	10,104 09	
6,753,272	2,569,775 03	43,276,285	925,573	189,757 23	371,430,999	7,678,845	2,759,532 26	
				-				
446,573	33,887 63	2,578,451	452,783	30,082 04	4,514,878	899,356	63,969 67	
238	47 45	5,074 5,058	1,049 1,081	93 02 126 45	5,074 6,324	1,049 1,319	93 02 173 90	10
273	10 31	2,214	, 417	84 87	217 2,214 1,364	65 417 273	10 31 84 87 92 07	1: 1: 1:
447,149	34,037 46	2,590,797	455,330	30,386 38	4,530,071	902,479	64,423 84	1
84,859	32,868 93	804.231	80,131	21,379 30	1,430,653	164,990	54,248 23	18
103,437	38,177 76				5,090,359	103,437		16
2,869 9,551 8,176	573 80 1,910 20 2,452 80		26,895	5,379 00	2,134 84,715	2,869 9,551 35,071	573 80 1,910 20 7,831 80	13 18 19
1,838 6,947	367 60 1,736 75	43,753	26,895 2,563 4,728	5,379 00 341 74 788 03	72,629	4,401 11,675	709 34 2,524 78	20

.2-3 EDWARD VII., A. 1903 No. 15.—Summary Statement of Foreign Merchandise

			TOTAL I	MPORTS.	_
		General			•
Number.	ARTICLES.	Tariff Rates of Duty.	Quantity.	Value.	Quantity.
-					
	DUTIABLE GOODS—Con.			\$	
1 2 3 4 5 6 7 8 9	Tea of Ceylon, black Lbs. " green " " India, black " " Green " " China, black " " Green " Tea of Japan, green " " other countries, black " " green "	10 p. c	16,226 20,531 54,488 20 24,165 40,688 207,175 1,768 11,725	2,895 3,838 8,471 10 5,018 10,224 44,305 433 1,517	16,206 20,531 54,488 20 24,165 4,270 88,243 1,768 15,676
	Total teas		376,786	76,711	225,367
10	Telephones and telegraph instruments \$ Tin and manufactures of:—	25 p. c	••••	28,770	
11	Tin plate in sheets, decorated Lbs.	25 11	9,193	581	9,193
12	Tinware, plain, japanned, or lithographed, and all manufactures of tin, N.E.S \$	25 "		115,300	
	Total tin, and manufactures of			115,881	
13 14 15 16 17 18 19 20	$ \begin{array}{c ccccccccccccccccccccccccccccccccccc$	\$3 per lb. and 25 p. c. \$3 per lb. and 25 p. c. 55c. per lb 50c. " 40c. "	20,233 {7,291,150 81,032 162,577 8,935 144,810	107,152 3,532 46,118	17, 295 7,835,650 85,482 154,962 9,514 108,440 84 14,417,316
	(Los.)	417,629		375,777
21	Tobacco pipes of all kinds, pipe mounts, cigar and cigarette holders and cases for same, smokers' sets and cases therefor, and tobacco pouches	35 p. c		303,683	•••••
22	Trawls, trawling spoons, fly hooks, sinkers, swivels, and sportsman's fishing bait, and	0.0		40.140	
23 24	fish hooks, N. E.S. Turpentine, spirits of Trunks, valises, hat-boxes, carpet bags, satchels, tool bags or baskets, portmanteaus,	30 11 5 11	729,035	42,143 311,773	
	flybooks and parts thereof, N.O.P\$	30 "		61,006	
25 26	Twines of all kinds, N.E.S Lbs. "manufactures of, viz.: hammocks and lawn tennis nets, sportsman's fish	25 "	443,114	54,604	251,026
	nets and other articles, N.O.P \$	30 11		19,634	
	Total twines, and manufactures of			74,238	
27 28	Umbrellas, parasols and sunshades, of all kinds and materials. \$ Unenumerated articles	35 p. c		72,224 192,583	
29	Varnish, lacquers, japans, japan dryers, liquid dryers, and oil finish, not elsewhere specified Galls.	20c, per gall. and 20 p. c			

SESSIONAL PAPER No. 11
Imported into Canada, &c.—Continued.

		Ent	ERED FOR H	OME CONSUMPT	ION.			
General Ta	riff.	P	referential	Tariff.		Total.		er.
Value.	Duty.	Quantity.	Value.	Duty.	Quantity.	Value.	Duty Collected.	Number
\$	\$ ets.		\$ cts.	\$ cts.		\$ cts.	\$ cts.	
2,883 3,838 8,471 10 5,018 1,279 16,011 433 2,024	288 30 383 80 847 10 1 00 501 80 127 90 1,601 10 43 30 202 40	20	12	0 80	16,226 20,531 54,488 20 24,165 4,270 88,243 1,768 15,676	2,895 3,838 8,471 10 5,019 1,279 16,011 433 2,024	289 10 383 80 847 10 1 00 501 80 1,601 10 43 30 202 40	1 2 3 4 5 6 7 8 9
39,967	3,996 70	20	12	0 80	225,387	39,979	3,997 50	
28,760	7,199 00		10	1 67		28,770	7,191 67	10
581	145 25				9,193	581	145 25	11
105,212	26,303 00		9,903	1,650 65		115,115	27,953 65	12
105,793	26,448 25		9,903	1,650 65		115,696	28,098 90	
36,228 282,853 1 ₀ 3,644 3,680	60,942 00 327,159 25 85,229 10 4,757 00				6,581,666 17,295 7,835,650 85,482 154,962 9,514	36,228 282,853 103,644 3,680	60,942 00 327,159 25 85,229 10 4,757 00	14 15 16 17 18
38,597	54,220 00				108,440	38,597 44	54,220 00 33 60	
465,046	33 60 532,340 95				14,417,316 375.777	465,046	532,340 95	
247,406 18,396	5,518 80		56,005	13,067 95 4,629 40 0 03		303,411 41,543	99,660 05	22
311,772	15,588 60	1	1	0 00	729,033	311,773	15,588 63	20
52,988	15,896 40		7,272	1,454 40		60,260	17,350 80	24
30,114	7,528 50	190,321	24,291	4,048 57	441,347	54,405	11,577 07	25
18,924	5,677 20		716	143 20		19,640	5,820 40	26
49,038	13,205 70		25,007	4,191 77		74,045	17,397 47	
13,210 122,065			58,816 55,273	13,723 99 7,369 89		72,626 177,338	18,347 49 31,782 89	27 28
104,184 11	$\begin{vmatrix} 34,799 & 80 \\i &9\frac{1}{2} \end{vmatrix}$	12,963	33,356	6,176 00	82,778	137,540	40,975 80	29

2-3 EDWARD VII., A. 1903

No. 15.—Summary Statement of Foreign Merchandise

		Const	TOTAL I	MPORTS.	
Number.	ARTICLES.	General Tariff Rates of Duty.	Quantity.	Value.	
Nan	,				Quantity.
	DUTIABLE GOODS—Con.			\$	
$\begin{array}{c} 1 \\ 2 \\ 3 \end{array}$	Vegetables, viz.:— No. Melons. No. Potatoes. Bush. " sweet and yams. "		189,394 81,816 17,252	12,247 88,017 15,103	189,394 81,197 17,384
4 5	Tomatoes, fresh	20c. per bush. and 10 p. c	19,373	54,047	19,343
6	pkgs, N.E.S. Lbs. Fresh or dry salted, N.O.P. \$	1½c. per lb 25 p. c	1,017,822	73,684 187,299	
	Total vegetables			430,397	
7	Vinegar, of any strength not exceeding strength of proof	15c. per gall 2c. additional	66,152	19,106	27,820
Ü		for each degree	10,340	7,323	
	Total vinegar.		76,492	26,429	36,057
9 10 11 12	Watches \$ Watch cases " Watch actions and movements " Watch glasses and watch keys "	25 p. e		107,416 577,013	
	Total watches, cases, movements, glasses, &c.			742,558	
13 14	Wax, bees. Lbs. Wax, and manufactures of, N.E.S. \$	10 p. c	26,706	7,923 30,455	26,231
	Total wax, and manufactures of			38,378	
15 16	Webbing, elastic and non-elastic	20 p. c			
17 18 19	Window cornices, and cornice poles of all kinds shade or blind rollers	30 11			
20	med or mounted on rollers, N.E.S. Yds.		21,876	3,011	8,269
	Total window cornices, rollers, shades, &c. Wood, and manufactures of:—				
20	Barrels containing petroleum or its products, or any mixture of which petroleum forms a part, when such contents are chargeable				
21 22 23	with a specific duty	20c. each		22,919 7,636 10,749	22,202
24 25	manufactured	25 "	8,836 502	45,869 991 4,774	8,836 454
26	Woodenware, pails, tubs, churns, wash- boards, pounders and rolling-pins \$ Manufactures of wood, N.O.P	20 " 25 "		69,814 568,948	
28	Sawed boards, planks, deals, planed or dressed on one or both sides, when the edges thereof are jointed or tongued and	0.5	4.050	4= =00	
	grooved	29 11	4,070	47,722	4,064

SESSIONAL PAPER No. 11

Genera	al Tariff.		P	referential	Tariff.		Total.		
value.	Duty.	_	Quantity.	Value.	Duty.	Quantity.	Value.	Duty.	and the same
\$	\$ c	ts.		\$	\$ ets.		\$	\$ cts.	
12,247 87,259 15,297	3,061 12,179 1,738	55				189,394 81,197 17,384	12,247 87,259 15,297	3,061 75 12,179 55 1,738 40	1
53,906	9,259	20			*******	19,343	53,906	9,259 20	
64,028 181,288	14,028 45,322		31,689	2,377 1,005	316 89 167 51	966,937	66,405 182,293	14,345 61 45,489 51	
414,025	85,589	62		3,382	484 40		417,407	86,074 02	-
6,977	4,173	00	32,375	10,383	3,237 50	60,195	17,360	7,410 50	
5,449	2,020	77	3,024	1,946	1,824 47	11,261	7,395	3,845 24	
12,426	6,193	77	35,399	12,329	5,061 97	71,456	24,755	11,255 74	
45,799 107,572 576,856 11,302	11,449 32,271 57,685 2,825	60 60		355 45 144 683	59 22 9 00 9 60 113 85		46,154 107,617 577,000 11,985	11,508 97 32,280 60 57,695 20 2,939 35	
741,529	104,232	45		1,227	191 67		742,756	104,424 12	
7,764 23,352	776 4,670		475	159 6,917	10 60 922 34	26,706	7,923 30,269	787 00 5,592 74	
31,116	5,446	80		7,076	932 94		38,192	6,379 74	
112,785 4,077	22,557 1,426	00 95		43,463 2,194	5,795 25 511 98		156,248 6,271	28,352 25 1,938 93	
3,065 21,558	919 7,545			161 356	32 20 83 07		3,226 21,914	951 70 7,628 37	
1,025	358		13,607	1,986	463 42	21,876	3,011	822 17	
25,648	8,823	55		2,503	578 69		28,151	9,402 24	
	1								
22,353 6,293 10,749	4,440 1,887 2,687	90	2	1,441	_ 0 26 _ 288 20	22,206	22,355 7,734 10,749	4,440 66 2,176 10 2,687 25	
45,672 991 4,636	11,418 247 1,622	75		170	39 70	8,836 509	45,672 991 4,806	11,418 00 247 75 1,662 30	
69,764 547,778	13,952 136,944			25 20,428	3 34 3,404 67		69,789 568,206	13,956 14 140,349 17	

2-3 EDWARD VII., A. 1903 No. 15.—Summary Statement of Foreign Merchandise

	110. 10.—SUMMA				1 01 101	7611 11101	<u> </u>
			Gene	mal	Total I	MPORTS.	
Number.	Articles.	Ta		Rates Ity.	Quantity. Value.		Quantity.
	DUTIABLE GOODS—Con.					\$	
1 2	Wood and manufactures of—Con. Lumber and timber manufactured, N.E.SM. ft. Umbrella, parasol and sunshade sticks or	20 1	p. c.		, 550	10,236	549
3	handles, N.E.S	20		• • • • •		15,712	
4 5	thickness	$ \begin{array}{r} 7\frac{1}{2} \\ 30 \\ 25 \end{array} $	11			14,806	
	Total wood, and manufactures of					962,000	
6	Wool, manufactures of: BlanketsLbs.	35	tt		80,355	28,706	10,485
$\frac{7}{8}$	Cassimeres	35 35	11		19,295 3,804,448	4,210 1,935,462	17,416 393,205
10	Overcoatings	35 35	11		1,119,849 8,656	637,569 4,473	309
11 12	Tweeds	35 35	11	• • • •	1,874,787 37,322	1,028,400 31,661	28,343
13 14	Flannels	35 35	11	• • • • • •	824,270	153,398 82,465	
15 16	Bed comforters and counterpanes	35 30	11 -		1,333	1,756 87,444	1,015
17 18	Shirts of wool	35	11		4,511	31,074	767
19 20	hair of the alpaca, goat, &c., &c Doz. pairs Undershirts and drawers	35 35	11		358,402	572,183 72,254	
20	Yarns costing 30c. per lb. and over, imported on the cor, tube or in the hank by manufacturers of woollen goods for use in their						
21	yarns, N.E.S.	20 30	11 11		650,767 446,969	283,538 166,074	
22	All fabrics and manufactures composed wholly or in part of wool, worsted, &c., N. E.S	35				2 226 502	
23	Women's and children's dress goods, coat linings, Italian cloths, alpacas, orleans,	90	11			0,000,000	
	cashmeres, henriettas, serges, buntings, nun's cloth, bengalines, whip cords, twills						
	plains or jasquards of similar fabrics, com- posed wholly or in part of wool, worsted,						
	the hair of the camel, alpaca, goat or like animal, not exceeding in weight six ounces to the square yard, imported in the gray						
	or unfinished state for the purpose of being dyed or finished in Canada	25	11		333,110	67,632	139,921
24	Clothing, ready made, and wearing apparel, composed wholly or in part of wool, wor-						
25 26	sted, &c., N.E.S. \$ Hosiery, N.E.S. " Carpets, Brussels. Yds.	35 35 35	11		663,991	$\begin{array}{r} 975,587 \\ 132,270 \\ 419,655 \end{array}$	
27 28	Dutch " Tapestry "	35 35	11		2,811 1,576,839	1,262 $560,122$	
29 30	Druggets	35 35	11		133 140	53 107	133 108
31 32	Carpets, two-ply and three-ply, troble in-	35	11		6,400		
	grain, composed wholly of wool	35	18	• • •	149,990	87,525	5,749

SESSIONAL PAPER No. 11

		Ente	RED FOR H	OME CONSUMP	TION.			
General Tarif	f.	Pre	eferential T	rade.		Total.		er.
Value.	Duty.	Quantity.	Value.	Duty.	Quantity.	Value.	Duty Collected.	Number
\$	\$ cts.		\$	\$ ets.		\$	\$ cts.	
10,202	2,040 40	1	34	4 53	550	10,236	2,044 93	1
11,791	2,358 20		3,121	416 17		14,912	2,774 37	2
113,960 13,390 27,447	4,017 00		417 1,416	283 20		114,377 14,806 27,447	8,567 85 4,300 20 6,861 75	4
932,306	208,845 55		27,054	4,460 92		959,360	213,306 47	
4,195 3,167 158,738 18,405 248 72,330 25,322 94,069	1,468 25 1,108 45 55,558 30 6,441 75 86 80 25,315 50 8,862 70 32,924 15	1,729 3,396,002 1,092,637 7,283 1,695,229 9,068	28,022 866 1,765,774 625,733 3,898 945,446 6,364 59,286	6,538 51 202 07 412,013 93 146,004 40 909 53 220,604 07 1,485 01 13,833 40	19,145	32,217 4,033 1,924,512 644,138 4,146 1,017,776 31,686 153,355	8,006 76 1,310 52 467,572 23 152,446 15 996 33 245,919 57 10,347 71 46,757 55	7 8 9
34,608 945 31,016 4,394	12,112 80 330 75 9,304 80 1,537 90	276	47,659 756 56,285 26,497	11,120 43 176 43 11,257 00 6,182 70	1,291	82,267 1,701 87,301 30,891	23,233 23 507 18 20,561 80 7,720 60	15 16
75,245 18,535	26,335 75 6,487 25		499,070 55,440	116,449 67 12,936 13		574,315 73,975	142,785 42 19,423 38	
70,382 45,973	14,076 40 13,791 90		216,459 119,248	28,861 20 23,849 60		286,841 165,221	42,937 60 37,641 50	20 21
1,395,377	488,381 95		1,978,685	461,693 17		3,374,062	950,075 12	22
31,121	7,780 25	174,496	33,315	5,552 54	314,417	64,436	13,332 79	23
570,716 20,348 9,196 	199,750 60 7,121 80 3,218 60 	663,329 2,811 1,544,364	405,737 111,989 417,314 1,262 536,898	94,672 00 26,130 77 97,373 27 294 45 125,276 20 10 73 732 20	675,607 2,811 1,574,486 133 140 6,090	976,453 132,337 426,510 1,262 555,906 53 107 7,060	294,422 60 33,252 57 100,591 87 294 45 131,929 00 18 55 32 08 2,104 90	25 26 27 28 29 30
4,164	1,457 40		3,138 85,503	19,950 75		89,667	21,408 15	32

2-3 EDWARD VII., A. 1903

No. 15.—Summary Statement of Foreign Merchandise

		General	TOTAL I		
Number.	ARTICLES.	Tariff Rates of Duty.	Quantity.	Value.	Quantity.
	DUTIABLE GOODS—Con.			\$	
.1	Wool, manufactures of — Con. Carpets, two-ply and three-ply, ingrain, of which the warp is composed wholly of cotton or other material than wool, worsted, &c	35 p.c	1,987	816	530
2	Felt, pressed, of all kinds, not filled or covered by or with any woven fabric Lbs.		565,402 116,385	192,592	509,299
	Total wool, and manufactures of			10,962,608	
4 5 6	Zinc, manufactures of, N.O.P	25 "		13,132	
	Total duitable goods				

SESSIONAL PAPER No. 11

		Ente	ered for H	IOME CONSUMP	rion.			
Gener	al Tariff.	Preferential Tariff.			Total.			er.
Value.	Duty.	Quantity.	Value.	· Duty.	Quantity. Value. Duty.			Number.
\$	\$ ets.		\$	\$ ets.		S	\$ cts.	
143	50 05	1,457	673	157 07	1,987	816	207 12	1
170,818 3,425	34,163 60 685 00			3,018 90 923 79	566,952 116,385		37,182 50 1,608 79	
2,885,924	966,418 10		8,060,932	1,848,209 92	• • • • • • • • • • • • • • • • • • • •	10,946,856	2,814,628 02	
6,022	1,505 50		614	102 32		6,636	1,607 82	4
7,175	1,417 16		6,331	1,096 66		13,506	2,513 82	ō
	72,713 89			280 44			72,994 33	6
88,021,607	26,696,301 33		30,635,889	5,729,230 98		118,657,496	32,425,532 31	

2-3 EDWARD VII., A. 1903

ARTICLES.	Імро	RTED.	Entere Ho: Consum	М́Е
	Quantity.	Value.	Quantity.	, Value.
FREE GOODS.		\$		8
PRODUCE OF THE MINE.				
Burrstones in blocks, rough or unmanufactured, not bound up or prepared for binding into mill stones No. Chalk stone, China or Cornwall stone, Cliff stone and	1,854	2,559	1,854	2,559
felspar, ground or unground \$		8,751		8,751
Clays, viz.:— China clay Fire clay Pipe clay Clays, all other, N.E.S	136,609	337		54,331 64,541 337
		21,312		21,312
Total clays		140,521		140,521
Coal, anthracite and anthracite coal dust	1,652,451	7,021,939 14,476 3,647 132		7,021,939 14,476 3,647 132
Fuller's earth in bulk only, not prepared for toilet or other purposes \$ Gannister Cwt. Gravels and sands Tons. Gypsum, crude (sulphate of lime). Lava, unmanufactured Cwt. Punice and pumice stone, ground or unground "	10,826 47,381 541 61	3,909 2,249 58,668 1,697 246 7,254	10,826 47,381 541 61	3,909 2,249 58,668 1,697 246 7,254
Minerals, viz.:— Cryolite or kryolite Cwt. Litharge " Nickel "	1,484 13,002 36	8,842 47,021 1,539	13,002	8,842 47,021 1,539
Total minerals	:	7,171,619		7,171,619
Mineral waters, natural, not in bottle. Galls. Mineralogical specimens \$ Meerschaum, crude or raw Lbs. Ores of metals, all kinds, including cobalt ore Cwt. Phosphate rock (fertilizer) \$	3,081 2,232 8,135,004	492 1,094 30 727,099 15,370	2,232 8,135,004	492 1,094 30 727,099 15,370
Precious stones, in the rough		55,691 728,489		55,691 728,489
Total, precious stones		784,180		784,180
Salt, imported from the United Kingdom, or any British Possession; or imported for the use of the Sea or Gulf fisheries Lbs. Silex or chrystallized quartz Cwt. Whiting or whitening, gilders' whiting and Paris white.	238,648,737 4,388 153,982	385,629 3,858 42,136	4,388	385,629 3,858 42,136
Total, mine		9,283,338		9,283,338
	,		'	

SESSIONAL PAPER No. 11

ARTICLES.	Імров	RTED.	Entere Ho: Consum	ME
	Quantity.	Value.	Quantity.	Value.
FREE GOODS—THE FISHERIES.		\$		\$
Ambergris \$ Fish offal or refuse and fish skins. Fur skins, undressed, the produce of marine animals. Fur skins, undressed, the produce of marine animals. Fur skins, undressed, the produce of marine animals. Tortoise and other shells. Turtles. No. Whalebone, unmanufactured. Seed and breeding oysters, imported for the purpose of being planted in Canadian waters \$	977	1,162 2,806 16,177	977	1,088 1,162 2,806 16,177 8,957 932 1,265
SPECIAL FROM NEWFOUNDLAND,				
Fish— Cod, haddock, ling and pollock, fresh Lbs. "dry salted or smoked. Cwt.	40,244 49,966	1,134 182,644	49,966	1,134 182,644
wet n n pickled n	120 61	334 279		334 279
Halibut, fresh Lbs.	19,126	1,231	19,126	1,231
Herring, fresh	2,869,568 8,103,356	29,015 138,169		29,015 138,169
" smoked " Sea fish, other, pickled. "	1,485 3,589	40 116		40 116
Lobsters, fresh in cans	4,330	464	4,330	464
" preserved in cans	248,253 134,066	57,126 14,904		57,126 14,904
n canned	320 509,795	15 22,590		15 22,590
Fish, all other, fresh. \$ pickled. Lbs.	800	3,756 18		3,756
Total fish		451,835		451,835
Fish oil (N.E.S.), viz.:—				
Cod Gals. Seal "	52,751 48,635	18,984 17,342		18,984 17,342
Other	10,468	4,038		4,038
Total fish oil		40,364		40,364
Other articles, produce of the fisheries, N.E.S \$		848		848
Total fisheries		525,459		525,459
THE FOREST.				-
Cork-wood		· ·		53,881
Cork-wood. (D) Shovel, handles wholly of wood. Felloes of hickory wood, rough sawn to shape only, or rough sawn and bent to shape, not planed, smoothed		26,474 23,180		26,474 23,180
or otherwise manufactured		24,809		24,809
Handle, heading, stave and shingle bolts Hickory billets Hickory sawn to shape for spokes of wheels		10,475		10,926 10,475
Hickory sawn to shape for spokes of wheels		10,467		10,467
throated, faced, sized, cut to length, round tenoned		100.00=		100 (07
or polished				$122,307 \\ 822$
Hubs for wheels, posts, last blocks, wagon, oar, gun, heading and all like blocks or sticks, rough hewn or				
sawed only		15,937		15,937

2-3 EDWARD VII., A. 1903

ARTICLES. Quantity					
FREE GOODS—TRE FOREST—Con. S	ARTICLES.	Імро	RTED.	Но	ME
FIELE GOODS—TRE FOREST—Con.		Quantity.	Value.	Quantity.	Value.
Pence posts and railroad ties	FREE GOODS—TRE FOREST—Con.		8		Ş
Cocoboral Cocoboral Cocoboral Cocoboral Cocoboral Colerry, chestnut, gumwood, hickory and whitewood Sista 186,872 Sista 186,872 Sista 113,697 933 113,697 941,004 941,005 941,004 941,005 941,004 941,005 941,004 941,005 941,004 941,005 941,004 941,005 941,004 941,005 941,004 941,005 941,004 941,005 941,004 941,005 941,004 941,005 941,005 941,004 941,005 94	Fence posts and railroad ties		245,374		245,374
Spanish cedar	Cocoboral	5,543 953 34,037 15,884 941	186,872 113,697 941,004 344,567 23,253	5,543 953 34,037 15,884 941	186,872 113,697 941,004 344,567 23,253
Ship timber and ship planking, N.O.P. \$ 385 385 385 Timber or lumber hewn and sawed, squared or sided, or creosoted 472,967 472,96	Spanish cedar	116 51 1,317 812	5,547 1,984 49,286 29,953	116 51 1,317 812	5,547 1,984 49,286 29,953
Sawed or split boards, planks, deals, and other lumber, when not further manufactured than dressed on one side only or creosoted, vulcanized or treated by any preserving process.	Ship timber and ship planking, N.O.P		385	4	385
Total lumber	Sawed or split boards, planks, deals, and other lumber, when not further manufactured than dressed on one side only or creosoted, vulcanized or treated by any preserving process	28 1,035 3,822 17,374	675,910 615 9,181 6,595 1,212 30,752 82,360	51,712 28 1,035 3,822 17,374 3,613	675,910 615 9,181 6,595 1,212 30,752 82,360
Wood for fuel Cords. 13,366 29,961 13,366 29,961 Total, forest 4,242,358 4,242,358 Animals for improvement of stock, viz.:- No. 457 227,863 457 227,863 Cattle. " 1,604 114,575 1,604 114,575 14,323 659 14,323 Swine " 184 4,961 184 4,961 184 4,961 Dogs " 252 6,435 252 6,435 Fowls, domestic, pure bred " 1,253 5,358 1,253 5,558			4,995		4,995
Total, forest 4,242,358 4,242,358 Animals for improvement of stock, viz.:— Horses. No. 457 227,863 457 227,863 Cattle. " 1,604 114,575 1,604 114,575 Sheep. " 659 14,323 659 14,323 Swine " 184 4,961 184 4,961 Dogs. " 252 6,435 252 6,435 Fowls, domestic, pure bred " 1,253 5,358 1,253 5,358	Total lumber		4,132,042		4,132,042
Animals for improvement of stock, viz.:— Horses	Wood for fuel	13,366	29,961	13,366	29,961
Animals for improvement of stock, viz.:— Horses. Cattle. II 1,604 114,575 1,604 114,575 Sheep. II 659 14,323 659 14,323 Swine II 184 4,961 184 4,961 Dogs. II 252 6,435 252 6,435 Fowls, domestic, pure bred. II 1,253 5,358	Total, forest		4,242,358		4,242,358
Horses No. 457 227,863 457 227,863 Cattle. " 1,604 114,575 1,604 114,575 1,604 114,575 1,604 114,575 1,604 114,575 1,604 114,523 659 14,323 659 14,323 659 14,323 8wine 1,84 4,961 184	ANIMALS AND THEIR PRODUCE.				
Total animals for improvement of stock	Horses No. Cattle " Sheep " Swine " Dogs "	1,604 659 184 252	114,575 14,323 4,961 6,435	1,604 659 184 252	114,575 14,323 4,961 6,435
	Total animals for improvement of stock		373,515		373,515

SESSIONAL PAPER No. 11

ARTICLES.		IMPORTED.		ENTERED FOR HOME CONSUMPTION.	
		Quantity.	Value.	Quantity.	Value.
FREE GOODS—ANIMALS AND THEIR PRODUCE—Con.			\$		s
Animals brought into Canada, temporarily, and for a period not exceeding three months, for the purpose of exhibition or competition for prizes offered by any agricultural or other association, viz.:—		-			
Horses N	0.	2,392	436,180		
Cattle	3	68	6,980 7,382	• • • • • • • • • • • • • • • • • • • •	
Total animals for exhibition purposes, &c			450,542		
Bones, crude, not manufactured, burned, calcined, ground or steamed	3		159		159
ground or steamed	vt.	5,372 69,883	8,216 87,338		8,216 87, 3 38
Total bones, dust, &c		75,255	95,554	75,255	95,554
Bristles Lt Cat-gut or worm gut unmanufactured, for whip and	bs.	107,850	78,920	107,850	78,920
other cord. Egg yolk Fur skins, of all kinds, not dressed in any manner,	3		1,011 3,492		1,011 3,492
N.E.S Grease, degras and oleostearine Li	bs.	1,807,953	1,842,857 109,432		1,842,857 109,432
Grease, rough, the refuse of animal fat, for the manufacture of soap and oils only.	,	5,079,195	292,226	5,079,195	292,226
Total grease		6,887,148	401,658	6,887,148	401,658
Guano and other animal manures	vt.	5,400	6,549	5,400	6,549
Hair, cleaned or uncleaned, but not curled, dyed or otherwise manufactured. Lt Homing or messenger pigeons and pheasants and quails Horse hair, not further manufactured than simply	bs.	422,571	32,505 855		32,505 855
cleaned and dipped or dyed, for use in the manufacture of horse hair cloth	bs.	38,127		38,127	19,068 71,876
Hides and skins raw, whether dry salted or pickled, and tails undressed	,		5,079,343		5,079,343
not polished or otherwise manufactured than cleaned.	,			. :	6,699
Ivory, unmanufactured.	3		56		1,672 56
Musk in pods or in grains	Z.	231	2,407 10	231	2,407 10
Pelts, raw	7		2,351		2,351
Rennet, raw and prepared	1		68,426		68,426
doubled, twisted or advanced in manufacture in any way Li Silk in the gum or spun, imported by manufacturers of	bs.	106,637	352,134	106,637	352,134
silk underwear for such manufactures in their own / factories		895	2,430	895	2,430
Sausage skins or casings, not cleaned. Wool not further prepared than washed, N.E.S. L	bs.	10,360,738	71	10,360,738	71 1,374,054
Total animals and their produce	1		10,268,214		9,817,672

2-3 EDWARD VII., A. 1903

ARTICLES. Quantity. Value. Quantity. Quantity. Value. Quantity. Value. Quantity. Quantity. Value. Quantity. Value. Quantity. Value. Quantity. Value. Quantity. Value. Quantity. Value. Quantity. Quantity					
Eamboor-reeds, not further manufactured than cut into suitable lengths for walking sticks or canes, or for unbrellas, parasolo or sunshades, and bamboos manufactured.	ARTICLES.	IMPORTED.		Номе	
Bamboo-reeds, not further manufactured than cut into suitable lengths for walking sticks or canes, or for umbrellas, parasols or sunshades, and bamboos manufactured.		Quantity.	Value.	Quantity.	Value.
Suitable lengths for walking sticks or canes, or for umbrellas, parasols or sunshades, and bamboos manufactured. S	FREE GOODS—AGRICULTURAL PRODUCTS.		\$		s
Fruit, Green, viz.:— Bananas	suitable lengths for walking sticks or canes, or for umbrellas, parasols or sunshades, and bamboos manufactured. Broom corn. Cane and rattans not manufactured. Cocoa beans, not roasted, crushed or ground. Esparto, or Spanish grass, and other grasses and pulp of, including fancy grasses dried but not coloured or otherwise manufactured. Fibre, Mexican, Istle or Tampico. Flar fibre and flax tow. Florist Stock, viz.:— Palms, bulbs, corms, tubers, rhizomes, arucaria,	98 4,691	202,487 17,570 94,263 555 17,572 1,071	693,756 98 4,691 227	202, 487 17, 570 94, 263 555 17, 572 1,071
Bananas Bunches 765,767 733,168 765,767 738,168 765,769 765,	spiræa and lilies of the valley		70,799		70,799
Cocks	Bananas		87,929	1,095,949	
Total Fruit, Green	Berries, viz.: Wild blueberries, wild strawberries, and				
Foot grease, the refuse of the cotton seed after the oil has been pressed out, but not when treated with alkalies. Cwt. Hemp, undressed					
conditions of the Inland Revenue Act. Lbs. 11,877,862 2,020,099 11,329,674 1,948,358 Trees, N. E.S. \$ 1,577 1,577 1,577 Vegetable fibres, N.E.S. Cwt. 10,966 25,639 10,966 25,639	has been pressed out, but not when treated with alkalies. Cwt. Hemp, undressed	160,795 4,485,072 2,855 62,125 6,223 40 	1,296,799 2,480,397 7,905 1,347 55,661 10 139 543 4,851 214 57,502 7,971 1,871,333 31,706 785 183 7,700 11,067 513	160,795 4,485.072 2,855 62,125 6,223 40 	1,296,799 2,480,397 7,905 1,347 55,661 10 139 543 4,851 2,14 57,502 7,971 1,871,333 31,706 785 183 7,700 11,067 513
	conditions of the Inland Revenue Act. Lbs. Trees, N.E.S. \$		1,577		1,577

SESSIONAL PAPER No. 11

No. 15.—Summary Statement of Imports—Continued.

	Imported.		Entered for Home Consumption.	
ARTICLES.				
	Quantity.	Value.	Quantity.	Value.
FREE GOODS— MANUFACTURED AND PARTIALLY MANUFACTURED ARTICLES.		\$		\$
Admiralty charts	126,414 75,522	340		1,075 340 13,316 18,598 102,317
or rugs, wholly or partially dressed but not dyed \$ Bells, imported for the use of churches Binder twine of hemp, jute, manilla or sisal, and of		59,750		64,570 59,750
manilla and sisal mixed . Lbs. Binder twine; articles for the manufacture of . \$ Blanc fixe and satin white Lbs.	14,927,302	245,515	14,927,302 340,864	1,507,344 245,515 3,833
Blanketing and lapping and discs or mills for engraving copper rollers, imported by cotton manufacturers, calico printers and wall paper manufacturers, for use				
in their own factories only			• • • • • • •	13,192
Blast furnace slag Boltiug cloth, not made up. Bone pitch, crude only.		14,479		1,606 14,479 624
Books, viz.: Bibles, prayer books, psalm and hymn books and religious tracts, &c		167,834		167,834
Books, printed by or for any government or by any association for the promotion of science or letters, and official annual reports of religious or benevolent associations and issued in the course of the proceedings of said associations, to their members, and not for the purpose of sale or trade		1.949		1,949
Books for the instruction of the deaf and dumb and blind				386
Books, not printed or reprinted in Canada, which are included and used as text books in the curriculum of any university, incorporated college or normal school in Canada; books specially imported for the bona fide use of incorporated mechanics' institutes, public libraries, libraries of universities, colleges and schools, or for the library of any incorporated medical, law, literary, scientific or art association or society, being				
the property of the organized authorities of such library, and not in any case the property of individuals Books, bound or unbound, which have been printed and		174,885		174,885
manufactured more than twelve years		14,982		14,982
Books, viz.: Books on the application of science to industries of all kinds, including books on agriculture, horticulture, forestry, fish and fishing, metallurgy, architecture, electric and other engineering, carpentry, ship-building, mechanism, dyeing, bleaching, tanning, weaving and other mechanic arts, and similar industrial books; also books printed in any language other than the English and French languages, or in any two languages not being English and French, or in any				
three or more languages		64,026		64,026
Total, books		424,062		424,062

2-3 EDWARD VII., A. 1903

. ARTICLES.	Imported.		Entered for Home Consumption.	
	Quantity.	Value.	Quantity.	Value.
FREE GOODS—MANUFACTURED ARTICLES, ETC.—Continued.		**		\$
Bookbinder's cloth	20,740 26,739 77,974	34,406 329,116 4,320 4,315 3,223	20,740 26,739	34,406 329,116 4,320 4,315 3,223
bicycle tires, imported by the manufacturers of bicycles for use exclusively in the manufacture of bicycle tires, in their own factories. Caplins, unfinished leghorn hats.		552		4,665 552 7,922
Celluloid, xylonite, or xyolite, in sheets and in lumps, blocks or balls in the rough	1,772,021 267,142 161,297	7,117 98,551	267,142	35,273 7,117 98,551 842,815 11,283 8,280
Cotton waste, not dyed, &c	5,132,084 64,225,764	265,058 5,599,031	5,132,084	265,058 5,599,031
Total, waste and wool		5,864,089		5,864,089
Cotton yarns, No. 40 and finer Lbs. Cotton yarn, polished or glazed, when imported by man-	1,341,982	244,371	1,341,982	244,371
ufacturers of shoe laces, for the manufacture of such goods in their own factories " Colours, metallic, viz.: Oxides of cobalt, tin and copper,	14,007	4,702	14,007	4,702
N.E.S. " Crucibles, clay or plumbago. \$ Curling stones. No.	42,541 778	13,401 28,635 4,512		13,401 28,635 4,512
Diamond drills for prospecting for minerals, not to include motive power		15,130		15,130
Drugs, dyes, chemicals and medicines— Acid, boracic Lbs. Acid, oxalic. " Acid, tannic and blood albumen \$ Alazarine and artificial alazarine. Lbs.	88,735 136,774 107,445	4,938 7,545 13,311 11,893	136,774	4,938 7,545 13,311 11,893
Alum, in bulk only, ground or unground, and alum cake. Alumina, sulphate of. Ammonia, nitrate of.	4,841,957 3,460,180 29,252 595,645	54,092 115,310 2,076 13,758		54,092 115,310 2,076 13,758
Aniline dyes and coal tar dyes, in bulk or packages of not less than 1 lb Aniline salts and arseniate of aniline. Aniline oil, crude Annatto, liquid or solid.	1,006,720 231,918 10,464 68,199	331,844 20,330 1,010 11,789	231,918	331,844 $20,330$ $1,010$ $11,789$
Antimony, or regulus of, not ground, pulverized or otherwise manufactured. Antimony salts. Argols or argal.	248,373 256,449 11,647 106,857	16,821 22,455 1,987 6,004	11 647	16,821 22,455 1,987 6,004
Beans, viz.:— Nux vomica, crude only Tonquin, crude only Vanilla, crude only Berries for dyeing, or used for composing dyes	2,596 2,698 6,046 3,990	126 1,821 22,994 199	2,698 6,046	$\begin{array}{c} 126 \\ 1,821 \\ 22,994 \\ 199 \end{array}$
Borax, ground or unground, in bulk of not less than 25 lbs	2,186,787		<u> </u>	73,725

No. 13.—Summary Statement of Imports—Continued.

ARTICLES.	Імров	TED.	Entered for Home Consumption.		
	Quantity.	Value.	Quantity.	Value.	
FREE GOODS-MANUFACTURED ARTICLES, ETCContinued.		\$		\$	
Orugs, dyes, chemicals and medicines—					
Brimstone, crude, or in roll or flour, and sulphur, crude, in roll or flour Lbs.	24,640,735	325,397	24,640,735	325,30	
Bromine	4,658	1,952		1,95	
Burgundy pitch	1,043 681,712	36 15,816		15,81	
Chloralum or chloride of aluminum	2,056	45	2,056	4	
Chloride of lime, in packages of not less than 25 lbs.	3,979,318	57,082	3,979,318	57,08	
Copper, precipitate of, crude	6,658 8,027	1,823 1,235		1,82 1,23	
Cream of tartar in crystals	1,080,116	163,514		163,51	
Cream of tartar in crystals Cyanide of potassium	105,039	20,214		20,21	
Cyanogen or compound of bromine and potassium for reducing metals in mining operations	1,125	821	1,125	82	
Dragon's blood	162	124	162	12	
Dyes, patent prepared	12,895	1,672		1,67	
Dyeing or tanning articles in a crude state, used in dyeing or tanning, N.E.S	1,583,929	52,102	1,583,929	52,10	
Extract of logwood, fustic, oak, and of oak bark and	-,000,020	02,102	1,000,020	02,10	
quebracho	9,468,023	332,108	9,468,023	332,10	
Flowers, leaves and roots— Roots, medicinal, viz.: Alkanet, crude, crushed					
or ground; aconite, calumba, foliæ digitalis,					
gentian, ginseng, jalap, ipecacuanha, iris,					
orris root, liquorice, sarsaparilla, squills, taraxacum, rhuburb and valerian, unground \$		6,570		6,57	
		-,0,0		0,01	
Gums, viz.:—					
Amber, Arabic, Australian, copal, damar, eleuy, kaurie, mastic, sandarac, Senegal, shellac;					
and white shellac in gum or flake, for manu-			- 1		
facturing purposes; and gum tragacanth, gum gedda and gum barberry Lbs.	2,818,055	475,358	2,818,055	475,35	
Chicle or sappato gum, crude "	1,893,704	406,443	1,893,704	406,44	
Indigo "	50,572	32,652	50,572	32,65	
Indigo auxiliary or zinc dust" Indigo, paste and extract of"	154,935 54,854	2,536 $11,201$	154,935 54,854	2,53 $11,20$	
Iodine, crude	2,375	4,445	2,375	4,44	
Iodine, crude	187,360	2,650	187,360	2,65	
Lac, crude, seed, button, stick and shell Logwood and fustic, ground, and ground oak barl.	521,628	17, 12,321	521,628	12,32	
Madder and munjeet, or Indian madder, ground or	001,020	12,021	021,020	12,02	
prepared, and all extracts of	476 991	1,495	450 001	1,49	
Manganese, oxide of Lbs. Moss, Iceland, and other mosses	476,331 1,107,902	5,360 47,014	476,331 1,107,902	5,36 $47,01$	
Nut galls and extracts thereof	4,448	927	4,448	92	
Ottar or attar of roses, and oil of roses Oz.	1,602	6,705	1,602	6,70	
Persis, or extract of archill and cudbear Lbs. Phosphorus	287 5,548	17 520	287 5,548	52 52	
Quicksilver	97,283	56,615	97,283	56,61	
Quinine, salts of	88,086	26,149	88,086	26,149	
Saffron and safflower and extract of, and saffron cake Lbs.	249	116	249	116	
Sal ammoniae	171,977	9,460	171,977	9,460	
Saltpetre	1,521,816 11,648,381	61,559 90,178	1,521,816 11,648,381	61,559	
Soda ash	479,768	11,234	479,768	90,178 11,23	
Soda bisulphide	359,115	5,674	359,115	5,67	
Soda caustic.	7,005,703 92,577	145,117 6,099	7,005,703 $92,577$	145,117 6,099	
Soda chlorate	6,479,883	133,663	6,479,883	133,66	
Soda nitrite	1,427,782	29,647	1,427,382	29,647	
Soda, silicate of, in crystals or in solution	2,351,851 7,916,344	18,637 48,444	2,351,851 7,916,344	18,637 48,44-	
11—i—10	,,,,	20,111	7,010,011	40,44	

No. 13.—Summary Statement of Imports—Continued.

ARTICLES.	Імрон	TED.	Entered for Home Consumption.			
	Quantity.	Value.	Quantity	Value.		
Total Continued						
FREE GOODS—MANUFACTURED ARTICLES, ETc.—Continued.		\$		\$		
Drugs, dyes, chemicals and medicines— Sodium, sulphide of, arseniate, binarseniate, chloride						
and stannate of soda Lbs. Sulphate of iron (copperas)	302,698 1,278,360	6,390 4,337	302,698 $1,278,360$	6,390		
Sulphate of copper (blue vitriol)	1,566,514	67,710	1,566,514	4,337 67,710		
Tartar emetic and gray tartar	31,944 96,690	6,611 $22,312$	31,944 96,690	6,611 $22,312$		
Terra japonica, gambier or cutch	408,852	21,693	408,852	21,693		
Tin crystals	31,688	3,872 $2,055$	31,688	$\frac{3,872}{2,055}$		
Ultramarine blue, dry or in pulp	308,482	13,612	308,482	13,612		
Verdigris, or sub-acetate of copper, dry	134,998	78 4,467	134,998	78 4.467		
Drugs, crude, such as barks, flowers, roots, beans, berries,	101,000	2, 20,	101,000	1. 101		
balsams, bulbs, fruits, insects, grains, gums and gum resins, herbs, leaves, nuts, fruit and stein	-					
seeds—which are not edible and which are in a						
or grinding or any other process of manufacture,						
and not otherwise provided for		78,408		78,408		
Total, drugs		3,598.247		3,598,247		
Duck for belting and hose, imported by manufacturers						
of such articles for use in the manufacture thereof in their own factories		137,501		137,501		
Fashion plates, tailors', milliners' and mantle-makers'		3,865 705		3,865		
Felt, adhesive, for sheathing vessels		11,537		705 11,537		
Fillets of cotton and rubber, not exceeding 7 inches						
wide, imported by and for the use of manufacturers of card clothing		308		308		
Fisheries, for the use of, viz.:— Fish hooks for deep sea or lake fishing, not smaller						
in size than No. 2.0, not including hooks commonly		40.105				
Bank, cod, pollock and mackerel fish lines; and mack-		12,485		12,485		
erel, herring, salmon, seal, seine, mullet, net and						
trawl twine in hanks or coil, barked or not,—in variety of sizes and threads,—including gilling						
thread in balls, and head rope, barked marline, and						
net morsels of cotton, hemp or flax, and deep sea fishing nets or seines, when used exclusively for the						
fisheries, and not including lines or nets commonly used for sportsman's purposes		682,772		682,772		
Total, fish hooks, lines, &c		695,257		695,257		
shoe lace wire fasteners\$		98,131		93,131		
Globes, geographical, topographical and astronomical. Gold beaters' moulds and gold beaters' skins		2,325 598		2,325 598		
Gold and silver sweepings	7,358	114		114		
Hair brush pads	1,000	$2{,}125$ 116		2,125 116		
Hatters' bands (not cords), bindings, tips and sides, hat sweats and linings, both tips and sides, imported by				,		
hat and cap manufacturers, for use in the manufacture		100.000		100.007		
of these articles only in their own factories		$109,905 \\ 2,538$		109,905 2,538		
Hemp paper, made on four cylinder machines and calen-		_,		_,		
dered to between '006 and '008 inch thickness, for the manufacture of shot shells; primers for shot shells and						
cartridges and felt board sized and hydraulic pressed						
and covered with paper or uncovered, for the manu facture of gunwads, imported by manufacturers of						
shot shells, cartridges and gunwads, to be used for		4,388		4,388		
these purposes only in their own factories	1	7,000	,	7,000		

No. 13.—Summary Statement of Imports—Continued.

A DOMAL DO	IMPO	PRTED.	ENTERED FOR HOME CONSUMPTION.		
ARTICLES.	Quantity.	Value.	Quantity.	Value.	
FREE GOODS-MANUFACTURED ARTICLES, ETCContinued.		\$		\$	
Ingot moulds		27,079		27,079	
dyeing and calico printing		1,936		1,930	
Iron sand or globules or iron shot and dry putty for polishing glass or granite				5,627	
Ivories, piano key		59,441 60,364		59,441 60,364	
Jute cloth as taken from the loom, not coloured, cropped, mangled, pressed, calendered, nor finished, in any way. Yds Jute, flax or hemp yarn, plain, dyed or coloured, jute			22,317,975	930,342	
canvas, not pressed or calendered, imported by manufacturers of carpets, rugs and mats, jute webbing or					
jute cloth, hammocks, twines and floor oil cloth, for use in the manufacture of any of these articles only,	1 505 000	107 100	1 707 000		
in their own factories Lbs Kelp, sea grass and sea weed, N.E.S Cwt	i. 1,737,969 163	1,759	163	137,109 $1,759$	
Lampblack and ivory black Lbs Life boats and life saving apparatus specially imported by societies established to encourage the saving of	481,745	22,679	484,745	22,679	
human life	s. 34,081	9,579	34,081	72 9,579	
Lastings, mohair cloth, or other manufactures of cloth, imported by manufacturers of buttons for use in their own factories, and woven or made in patterns of such			3,300		
size, shape or form, or cut in such manner as to be fit for covering buttons exclusively		996		000	
Manilla hoods		182		996 182	
Manuscripts and insurance maps	••••	3,226		3,226 37	
articles, actually bestowed as trophies or prizes and received and accepted as honorary distinctions, and					
cups or other prizes won in bona fide competitions Mexican saddle trees and stirrups of wood		3,271 15,214		3,271 $15,214$	
Metals, viz.:— Aluminium in ingots, blocks or bars, strips, sheets or				,	
plates Lbs Anchors. Cwt	. 303,003			30,496	
Bismuth, metallic, in its natural state. Lbs	5,372		5,372 697	19,766 814	
Brass cups, being rough blanks, for the manufacture of paper shells or cartridges when imported by manufacturers of brass and paper shells and cart-					
ridges, for use in their own factories	10,000	66,041	10.000	66,041	
Brass, old and scrap or in blocks			18,028	110,300	
Brass in strips, sheets or plates, not polished, planished	5,038	75,910	5,038	75,910	
or coated	11,527	151,855	11,527	151,855	
lengths not less than 6 feet Lbs	. 489,879	101,978	489,879	101,978	
Total, brass		506,084		506,084	
Britannia metal, in pigs, blocks or bars Cwt	. 696	9,879	696	9,879	
Metals— Copper, old and scrap or in blocks Gopper in pigs or ingots	1,096 16,576		1,096 16,576	11,878 213,954	
Copper in bolts, bars and rods, in coils or otherwise in lengths not less than 6 feet, unmanufactured Copper, in strips, sheets or plates, not planished or	55,095	767,315	55,095	767,315	
coated, &c	22,525	307,429	22,525	307,429	

No. 13.—Summary Statement of Imports—Continued.

ARTICLES.	Impor	TED.	Entered for Home Consumption.		
THE TOTAL	Quantity.	Value.	Quantity.	Value.	
FREE GOODS—MANUFACTURED ARTICLES, ETC.—Continued	₹.		\$		\$
Metals— Copper tubing in lengths not less than 6 feet, and not polished, bent or otherwise manufactured Lt Copper rollers, for use in calico printing imported by	bs.	198,212	43,359	198,212	43,359
calico printers for use in their own factories	\$		13,133		13,133
Total, copper			1,357,068		1,357,068
Iron or steel, rolled round wire rods, in the coil, not over \(\frac{3}{2}\)-inch in diameter, imported by wire manufac-	wt.	119	308	110	308
	11	1,103,641	1,523,792	1,103,641	1,523,792
Machinery and structural iron for beet root sugar factories	\$		655,781		655,781
Rolled iron tubes not welded, or joined, under 1½ inch in diameter, angle iron 9 and 10 gauge, not over 1½	wt.	29	380	29	380
not over 1½ inch diameter, all of which are to be cut to lengths for the manufacture of bedsteads, and to be used for no other purpose, and brass trimmings		•			
for bedsteads, imported for the manufacture of iron or brass bedsteads. Scrap iron and scrap steel, old, and fit only to be remanufactured, being part of or recovered from any vessel wrecked in waters subject to the jurisdiction	17	29,023	96,309	29,023	96,309
of CanadaSteel bowls for cream separators, and cream separators. Iron or steel beams, sheets, plates, angles, knees and	\$	2,088	1,511 487,834	2,088	1,511 487,834
Manufactured articles of iron or steel or brass which	wt.	35,735 36,388	70,707 79,045		70,707 79,045
Lead, nitrate and acetate of, not ground L Lead, tea	\$.bs.	311,831 1,282,592	167,953 13,765 59,947	311,831	168,877 13,765 59,947
cutting machines except percussion coal cutters, coal heading machines, coal augers and rotary coal drills, core drills, miners' safety lamps, coal washing machinery, coke-making machinery, ore drying machinery, ore roasting machinery, electric or magnetic machines for separating or concentrating iron					
ores, blast furnace water jackets, converters for metallurgical processes in iron or copper, briquette making machines, ball and rock emery grinding machines, copper plates, plated or not, machinery					
for extraction of precious metals by the chlorination or cyanide processes, monitors, giants and elevators for hydraulic mining, amalgam safes, automatic ore					
samplers, automatic feeders, jigs, classifiers, separators, retorts, buddles, vanners, mercury pumps, pyrometers, bullion furnaces, amalgam cleaners, gold mining slime tables, blast furnace blowing					
engines, wrought iron tubing, butt or lap-welded, threaded or coupled or not, not less than $2\frac{1}{2}$ inches diameter, imported for use exclusively in mining,					
smelting, reducing or refining.	\$		843,905		848,155

No. 13.—Summary Statement of Imports—Continued.

ARTICLES.	Імров	TED.	ENTERED FOR HOME CONSUMPTION.		
	Quantity.	Value.	Quantity.	Value.	
FREE GOODS-MANUFACTURED ARTICLES, ETC Continued.			8		\$
Metals— Platinum wire and platinum in bars, strips, sheets or plates; platinum retorts, pans, condensers, tubing and pipe, imported by manufacturers of sulphuric					
acid for use in their works	3		19,357		19,357
Platinum and black oxide of copper for use in the manufacture of chlorate	os.	7	10	7	10
Ribs of brass, iron or steel, runners, rings, caps, notches, ferrules, mounts and sticks or canes in the rough, or not further manufactured than cut into lengths suitable for umbrella, parasol or sunshade or	-				
walking sticks, imported by manufacturers of um- brellas, parasols and sunshades for use in their fac- tories in the manufacture of umbrellas, parasols,					
sunshales or walking sticks			95,479 41,969		95,479 41,969
blocks, bars, strips, sheets or plates, unmanufactured Lt Steel rails weighing not less than 45 lbs. per lineal	08.	35,778	13,938	35,778	13,938
yard, for use only in the tracks of railways which are employed in the common carrying of goods and passengers and are operated by steam motive power					
only	t.	2,447,356	2,746,222	2,447,356	2,746,222
Steel strip and flat steel wire, imported by manufac-	1	13,365	111,261	13,365	111,261
turers of buckthorn and plain strip fencing, for use in their own factories in the manufacture thereof Steel wire, Bessemer soft drawn spring, of Nos. 10, 12	H	7,900	10,554	7,900	10,554
and 13 gauge, respectively, and homo steel spring wire of Nos. 11 and 12 gauge, respectively, imported by manufacturers of wire mattresses, to be used in					
Crucible sheet steel, 11 to 16 gauge, 23 to 18 inches	1	4,015	11,561	4,015	11,561
wide, imported by manufacturers of mower and reaper knives for manufacture of such knives in		0.000	90.900	0.000	90.960
Steel of No. 20 gauge and thinner, but not hinner than No. 30 gauge, for the manufacture of corset steels, clock springs and shoe shanks, imported by	11	6,886	30,360	6,886	30,360
the manufacturers of such articles for exclusive use in the manufacture thereof in their own factories. Flat steel wire, of No. 16 gauge or thinner, imported	"	1,788	6,643	1,788	6,643
by the manufacturers of crinoline or corset wire and dress stays, for use in the manufacture of such			10.100	* 0*4	40.400
articles in their own factories. Steel valued at 2½ cents per pound and upwards, imported by the manufacturers of skates, for use	1	5,351	19,138	5,351	19,138
exclusively in the manufacture thereof in their own factories	.	2,058	9,921	2,058	9,921
Steel, under hinch in diameter, or under hinch square, imported by the manufacturers of cutlery, or of knobs, or of locks, for use exclusively in the manu-					
	1	4,020	8,783	4,020	8,783
clasps, bed fasts, furniture casters and ice creepers, imported by the manufacturers of such articles, for use exclusively in the manufacture thereof in their					
own factories. Steel of No. 24 and 17 gauge, in sheets sixty-three	11	825	2,61,4	825	2,614
inches long, and from 18 inches to 32 inches wide, imported by the manufacturers of tubular bow sockets for use in the manufacture of such articles					
	ı	2,258	7,483	2,258	7,483

No. 13.—Summary Statement of Imports—Continued.

ARTICLES.	• Імрон	TED.	ENTERED FOR HOME CONSUMPTION.		
ANTOHAS.	Quantity.	Value.	Quantity.	Value.	
FREE GOODS—MANUFACTURED ARTICLES, ETC.—Con.		\$		\$	
Metals— Steel for the manufacture of bicycle chain, imported				*	
by the manufacturers of bicycle chain for use in the manufacture thereof in their own factories Cwt. Steel for the manufacture of files, augers, auger bits, hammers, axes, hatchets, scythes, reaping hooks, hoes, hand-rakes, hay or straw knives, wind mills	267	1,060	267	1,060	
and agricultural or harvesting forks imported by the manufacturers of such or any of such articles for use exclusively in the manufacture thereof in	ee 114	159 114	00.114	150 114	
their own factories. Steel springs for the manufacture of surgical trusses,	66,114	153,114	66,114	153,114	
imported by the manufacturers for use exclusively in the manufacture thereof in their own factories. Flat spring steel, steel billets and steel axle bars, imported by manufacturers of carriage springs and	245	3,923	245	3,923	
carriage axles for use exclusively in the manufac- ture of springs and axles for carriages or vehicles other than railway or tramway, in their own					
factories	73,624	119,309	73,624	119,309	
use exclusively in the manufacture of railway spiral springs in their own factories. Stereotypes, electrotypes and celluloids of newspaper	34,047	61,671	34,047	61,671	
columns in any language other than French and Euglish, and of books, and bases and matrices and copper shells for the same, whether composed wholly					
or in part of metal or celluloid	798,096 18,356	25,160 80,757	798,096 18,356	25,160- 80,757	
over 1½ in. wide, imported by manufacturers of shoe and corset laces for use in their factories	289	1,606	289	1,606-	
Tin in blocks, pigs and bars. Cwt. Tin plates and sheets. "	31,747 544,149	598,958 1,528,655	31,747 544,149	598,958 1,528,655	
Total, tin	575,896	2,127,613	575,896	2,127,613	
Tin foil	399,908	46,715	399,908	46,715	
Tin strip waste. Barbed fencing wire of iron and steel. Cwt. Wire, crucible cast steel. Lbs.	226 329,391 1,166,422	826,846 88,377	226 329,391 1,166,422	826,846 88,377	
Wire of brass, zinc, iron or steel, screwed or twisted, or flattened and corrugated, for use in connection with nailing machines for the manufacture of boots		04.040	00.015		
and shoes Galvanized iron or steel wire Nos. 9, 12, and 13 gauge. Cwt. Wire rigging for ships and vessels	96,641 297,084 11,152	31,340 548 185 32,949	96,641 297,084 11,152	31,340 548,185 32,949	
Total, wire		1,527,697		1,527,697	
Yellow metal, in bars, bolts and for sheathing Cwt.	5,419	67,246	5,419	67,246	
Zinc in blocks, pigs, sheets and plates	34,871 80	141,560 47	34,871 80	141,560° 47	
Total, zinc, &c		141,607		141,607	
Molasses, second process, or molasses derived from the manufacture of 'molasses sugar,' testing by polaris- cope less than 35 degrees, imported by manufacturers of blacking for use in their factories in the manufac-					
ture of blacking	2,876	69	2,876	69	

No. 13.—Summary Statement of Imports.—Continued.

A DELICITIES	Імро	RTED.	Entered for Home Consumption.		
ARTICLES.	Quantity.	Value.	Quantity.	Value.	
FREE GOODS—MANUFACTURED ARTICLES, ETC.—Con.		\$		\$	
Syrup or molasses of cane or beet testing under 35 degrees by the polariscope, for use in the manufacture					
of compressed food for live stock, when imported by the manufacturers of such food, to be used for such manufacture only in their own factories. O. C. Aug.					
19, 1899 Lbs. Mohair yarns	118	291 99	118	291 99	
magazines, and weekly literary papers, unbound \$ Noils, being the short wool which falls from the combs				145,809	
in worsted factories; and worsted tops, N.E.S Oil cake and oil cake meal, cotton seed cake and meal, palm nut cake and meal	68,600	204,995 35,183	68,600	204,995 35,183	
Oils, viz.:—Cocoa nut and palm, in their natural state. Galls Carbolic or heavy oil		116,481 8,166	286,915	116,481 8,166	
Olive oil, for manufacturing soap or tobacco or for canning fish	15,081	5,953	15,081	5,953	
liquid annatto, to be used in their factories exclusively in the manufacture of liquid annatto. O. C. Jan. 15, 1898.	13,381	6,487	13,381	6,487	
Packages		282		282	
manufactured in Canada, imported for use in universities, colleges, schools, scientific societies, and public hospitals		57,697		57,697	
Photographs, not exceeding three, sent by friends and not for purpose of sale		95		95	
Key pins, damper springs, jack springs, rail springs, regulating screws, spoons, bridle wires, damper wires, back check wires, dowel wires, German centre pins,					
brass pins, rail hooks, brass brackets, platees, damper rod nuts, damper sockets and screws, shell, brass cap-					
stan screws, brass flange plates and screws, hammer wires, fly felt, butt felt, damper felt, hammer rail cloth, back check felt, catch felt, thin damper felt,				,	
whip cloth, bushing cloth, hammer felt, back hammer felt, bridle leather and buck skin, when imported by manufacturers of piano keys, actions, hammers, base					
dampers and organ keys, to be used exclusively for the manufacture of such articles in their own facto- ries, O. C. June 6, 1901		39,144		39,144	
Pictorial illustrations of insects, &c., when imported				,1	
for the use of colleges and schools, scientific and literary societies Pitch and tar (pine) in packages of not less than 15		95		95	
gallons	332,527	26,654 97,927	547,615	26,654 97,927	
Potash, caustic	237,532 100,578	10,584 6,557	237,532 100,578	10,584	
Potash, German mineral.	45,420 1,176,021 139,375	1,524 44,914 13,467	45,420 1,176,021 139,375	1,524 44,914 13,467	
Potash, red and yellow prussiate of Prunella	199,910	3,544		3,544	
waste clippings, and waste of any kind, except mineral	367,373	167,902	367,373	167,902	
pyroligneous acid for dyeing and calico printing \$ Resin or rosin in packages of not less than 100 lbs Cwt.	132,415	434 147,613	132,415	434 147,613	

No. 13.—Summary Statement of Imports—Continued.

	1				
ARTICLES.	Імрон	TED.	Entered for Home Consumption.		
	Quantity.	Value.	Quantity.	Value.	
free goods—manufactured articles, etc.— Con .		\$		\$	
Rosin oil\$		15,806		15,806	
Rubber, crude caoutchouc or India rubber unmanufactured	2,903,080	1,404,257	2,903,080	1,404,257	
ber in sheets " Rubber powdered and rubber waste " Rubber thread, elastic "	865,052 1,016,598 1,693	135,976 111,346 2,263	1,016,598	135,976 111,346 2,263	
Total, rubber	4,786,423	1,653,842	4,786,423	1,653,842	
Seeds, aromatic, crude, not edible, viz.:— Anise, anise-star, caraway, coriander, cardamom, cummin, fenugreek and fennel	75,725	3,766	75,725	3,766	
Soda, sulphate of, crude, known as salt cake	77,284	792		792	
ware \$ Square or round reeds and raw hide centres, textile leather or rubber heads, thumbs and tips, and steel, iron or nickel caps for whip ends, imported by whip		372		372	
manufacturers for use in the manufacture of whips in their own factories		33,509 123,599		33,509 123,599	
Teasils M. Treenails M. Turpentine, raw or crude Lbs. Type writers, tablets with movable figures, and musical	7,938	1,243 358 295	10	1,243 358 295	
instruments, imported by and for use of schools for the blind	722	225 663	722	225 663	
Veneers of ivery, unmanufactured . S Yarn, spun from the hair of the alpaca or of the angora goat, imported by manufacturers of braid for use ex- clusively in their factories in the manufacture of such		3,630		3,630	
Yarns, wool or worsted, genapped, dyed or finished, imported by manufacturers of braids, cords, tassels	16,071	4,621	16,071	4,621	
and fringes. Yarn, botany yarn, in numbers 30 and finer, on mule cops, dry spun on what is known as the French or Belgian system, not doubled or twisted, in white	222,351	21,576	222,351	21,576	
only, when imported by manufacturers of cashmere socks and stockings, to be used exclusively for the manufacture of such articles in their own factories Cream separators: Articles for the construction or	145,266	55,154	145,266	55,154	
manufacture of, when imported by manufacturers of cream separators to be used in their own factories for the manufacture of cream separators, O.C		20,379		20,379	
verware to be used in their own factories in the man- ufacture of silverware, O.C		372		372	
facturers of rope to be used in their own factories for the manufacture of rope, O.C		127		127	
ported by manufacturers of scissors and hand shears to be used in making such articles in their own fac-					
tories, O.C		2,394		2,394	
manufacturers of cutlery to be used in their own fac- tories in the manufacture of such articles, O.C Cwt.	757	2,030	757	2,630	

No. 13—Summary Statement of Imports—Continued.

ARTICLES.	Імро	RTED.	ENTERED FOR HOME CONSUMPTION.		
	Quantity.	Value.	Quantity.	Value.	
FREE GOODS—MANUFACTURED ARTICLES, ETC.—Con.		\$		\$	
Yarn of jute, flax, or hemp, for the manufacture of jute, linen, or union towels, to be used in their own factories in the manufacture of such article. O. C. Feb. 13, 1902 Lbs.	379	77	379	77	
Total manufactures.		32,488,839		32,494,013	
Lower managements, assessment and a second	***			02,101,010	
MISCELLANEOUS ARTICLES.					
Anatomical preparations and skeletons or parts thereof. 8 Apparel, wearing, and other personal and household effects, not merchandise, of British subjects dying abroad, but domiciled in Canada; books, pictures, family plate or furniture, personal effects and heir-		6,473		6,473	
looms left by bequest		6,972		6,972	
Articles the growth, produce or manufacture of Canada, returned after having been exported		255,976		255,976	
Articles for the use of the Governor General.		10,889		10,859	
Articles for the personal or official use of Consuls General who are natives or citizens of the country they represent, and who are not engaged in any other business or profession		5 700		6,730	
Articles imported by, or for the use of, the Dominion		0,100	,.	0,,00	
Government, or any of the Departments thereof, or by and for the Senate and House of Commons, &c Articles for the use of the Army and Navy, viz.:— Arms, military or naval clothing, musical instruments		2,607,664		2,608,600	
for bands, military stores, and munitions of war; also articles consigned direct to officers and men on					
board vessels of Her Majesty's navy, for their own		*00.0*4		*O* *O*	
Articles ex-warehoused for ship's stores		523,954		525,591 365,526	
Articles ex-warehoused for Excise purposes to be manu-					
factured in bond, not elsewhere specified				2,440	
Barrels or packages of Canadian manufacture which		31,411		31,411	
have been exported filled with Canadian products, when returned, or exported empty and returned filled					
with foreign products		8,636		8,636	
Bird skins and skins of animals not native to Canada, for taxidermic purposes, not further manufactured					
than prepared for preservation \$	•	73		73	
Botanical specimens		225		225	
antiquities, including collections of postage stamps Casts as models for the use of schools of design		17,762 72		17,762 72	
Clothing, and books, donations of, for charitable pur-					
Coffee, green, imported direct from the country of		17,164		17,164	
growth and production Lbs.	5,343,817	452,011	5,345,691	452,434 111	
Entomological specimens		111 672		672	
arts, but no article shall be deemed a model which can be fitted for use	.,	4,014		4,014	
Paintings in oil or water colours, the productions of		536,075	• .	536,075	
Canadian artists. Passover bread, O.C.		1,814 4,328		1,814 4,328	
Settler's effects				4,580,481	

No. 13—Summary Statement of Imports—Concluded.

		1				
ARTICLES.	Імро:	RTED.	ENTERED FOR HOME CONSUMPTION.			
		Quantity.	Value.	Quantity.	Value.	
FREE GOODS—MISCELLANEOUS ARTICLES—Con.			\$		` \$	
Specimens, models and wall diagrams for illustration of natural history for universities and public museums.	\$		1,214		1,214	
Tea of India, black, imported direct, or purchased in bond in United Kingdom	Lbs.	3,382,614	506,870	3,382,614	506,870	
Tea of India, green, imported direct, or purchased in bond in United Kingdom	11	71,446	10,252	71,446	10,252	
Tea of Ceylon, black, imported direct, or purchased in bond in United Kingdom	H	7,100,139	1,139,082	7,100,139	1,139,082	
Tea of Ceylon, green, imported direct, or purchased in bond in United Kingdom	11	520,480	74,833	520,480	74,833	
Tea of China, black, imported direct, or purchased in bond in United Kingdom	11	1,033,056	149,540	1,033,056	149,540	
Tea of China, green, imported direct, or purchased in bond in United Kingdom	. 11	467,516	61,564	467,516	61,564	
Tea of Japan, green, imported direct, or purchased in bond in United Kingdom	11	6,459,953	914,640	6,459,953	914,640	
Tea of other countries, black, imported direct, or purchased in bond in United Kingdom	11	260,273	41,957	260,273	41,957	
Tea of other countries, green, imported direct, or purchased in bond in United Kingdom	11	9,790	1,680	9,790	1,680	
Total, tea		19,305,267	2,900,418	19,305,267	2,900,418	
Vaccine and ivory vaccine points	\$		27,177		27,177	
Coins, gold and silver, except U. S. silver coin	11		5,308,632		5,308,632	
Gold bullion, in bars, blocks, ingots, drops, sheets or plates, unmanufactured	-11		745,159		745,159	
Silver bullion, in bars, blocks, ingots, drops, sheets or plates, unmanufactured	11		257,614		257,614	
Total coin and bullion			6,311,405		6,311,405	
Circus Other miscellaneous articles	\$		35,845 30,725		30,939	
Total miscellaneous			18,379,261		18,715,592	
Total free goods			84,314,877		84,134,099	

No. 16.—Statement of the Quantities and Values of the Principal Articles entered for Consumption in Canada; distinguishing Goods imported from Countries, showing also the Duty collected thereon during the Fiscal Year ended June 30, 1902.

	ENT	ERED FOR CONS	UMPTION, FISC	CAL YEAR ENDE	ENTERED FOR CONSUMPTION, FISCAL YEAR ENDED JUNE 30, 1902.	23
ARTICLES.	B	British Empire.		All	All other Countries	
	Quantity.	Value.	Duty.	Quantity.	Value.	Duty.
DUTIABLE GOODS.		00	s cts.		W.	& ets.
Ale, beer and porter Galls.	143,744	111,022	33,346 32	270,243	95,860	51,803 12
Animals, living.		678	131 73		1,064,310	
	61	961		48	674	
Baking powder Balls, enes and racks for bagatelle tables 8	209	127		321,474	93,582	
Baskets Reling all binds avont rubbar and bather		2,620			27,555	
Belts, surgical, trusses and suspensory bandages.		1,056	149 30		15,399	3,061 40
		1,134			24,672	
Billiard tables. Blacking, shoe and shoemaker's ink.	12	1,590	266 93	C0Z	21,900	
Blinds of wood, metal or other material, except textile or paper " Blue, laundry, all kinds	142.683	15,293	2,551 36	12,552	9,748	
	61	430	71 67		14,772	
Bone, manufactures of.		1,643	248 82		8,706	
Books, periodicals and other printed matter. Boot, shoe and stay laces.		64,814	13,155 60	0 0 0 0 0 0 0 0 0 0 0 0 0 0 0 0 0 0 0	30,774	
Boots, shoes and slippers, except rubber and leather		11,953 35,023	8,575 41		29,830 28,390 28,390	20,436 50
Breadstuffs, viz.:-	:	198,40	10,344 21	:	453,261	
Arrowroof biscuits, rice and macearoni		310,063			290,803	140,138 75 186,200 06
Brieks, tiles and manufactures of clay, N.E.S British gum, dextrine, sizing cream, &c Lbs.	189,204	30,181	4,625 89	1,220,132	142,100	35,954 38 4,697 70

No. 16.—Statement of Quantities and Values of Imports of Consumption—Canada—Continued.

2-3 EDWARD VII., A. 1903

Entered for Consumption, Fiscal Year ended June 30, 1902.	All other Countries.	Value. Duty.	& cts.	207,889 182,011 90,239 76	1,404,755 3,356 1,174 60 9,067 2,200 1,000	19,921 32,976 19,108 3,821 736,974 212,661 10,404 2,080	1,204 13,031 2,606 3,132 235 235	55,411 5,920	5,860,334 1,637,460 61 2,534 633 50	$\begin{array}{ccc} 3,443 & 1,013 \\ 1,472 & 573 \\ 168,309 & 32,232 \end{array}$	127,239 20,698 95 60,619 21,216 65 142,186 29,158 85	31,959 20 15,918 00 94 339 40	8,975 2,316,234 709,295 92 8,977 1,795 00 1,795 00 1,795 00	
CAL YEAR ENI	Ą	Quantity.		838,943			26,911		କରି	102,329 11,471 684,419				
NSUMPTION, FISC		Duty.	es cts.	3,623 9,900 1,907 75	27,	510 59 27,010 11 148 63	2,173 86 10	2,346	15,532	& 12 & 12	7,181	14,187	1,078,352	
TERED FOR CO	British Empire	Value.	4	19,437 36,951 11,255 2,085	16,510 114,810	3,741	2,754 604 947	12,348	116,274	37,910 568 144.018	3,245 29,339 8,100	80,251	5,076,743	
EN		Quantity.		120,486			74,949		61,394	2,293,439 8,091 774,090	11,998			
	ARTICLES.		DUTIABLE GOODS—Continued.	Brooms and brushes & Buttons. Candles. Canvas for sails.	Cane, reeds and rattan, split, and manufactures. Carriages of all kinds, railway cars, trucks and parts. Carpets, N.E.S. Carpets sweeders.	Cash registers.	Chialk, prepared Chicory Chicory Chicory Chicory S Church vestments.	Clocks, cases, eprings and movements.	Cloth not rubbered or made waterproof for manufacturers. Coal, bituminous and dust. Cocoa. arrieting. matts and dusting.	nuts. "No. designated designated in the and other menarstrions." "No. designated anoste shells riles and other menarstrions."		Combs, dress and toilet Cordage, all kinds	Corks and other manufactures of cork wood. Corsets, clasps, &c. Costumes and scenery, theatrical.	COUCH MINISTERNATION OF THE PROPERTY OF THE PR

3,982 14,384 1,218,496 1,218,496 1,103,496 1,103,496 1,103,491 1,583,11 1,583,11 1,583,11 1,583,12 1,466 1,163,41 1,583,17 1,583,

7	1,22	3016	1,25	1,10	3 E-00	18	3,2%	1,23	S 21 8	88 - 51	10 12 12 12 19,31	57	1,54	
38 10,804 79	90 59 38	98	: : `	47.		2388	90 95 80	27.00		000000000000000000000000000000000000000	2.50 2.00 111 339		94 88 01	20
2,234 213 80,581	302 128,128 146,530	18,316 98		1,042 279,839	1,033 13 416 9	28 16,831 329,275		46,058 69,753 58,134	11,961	48,943 1,619 170,942	1,049 5,869 3,000 498,785	16.9	17,865 33,708 1,351	3,852
16,339 892 333,481	1,807 806,647 723,961	78,257	14,810 22,817	456 4,782 1,055,175	4,510 88 88 6,253	72, 72,817 1,796,050	278,913 18,678	341,902 403,033 199,693	57,723 678 678	217,477 217,477 8,041 844,340	1,802 22,783 22,230 4,756,342	69 54,954 69,444	407 123,319 262,563 156 9,803	891 22,723
6,007		* :							15,681			777,939		
Orapos. Outa	edometers. ind leather. and leather. binaware medicine.s	Eggs. Elastic.	Electric light carbons and carbon points. Embroideries, N. E.s. "	Emery wheels and manufactures of emery. Express parcels. Fancy goods.	Feathers, bed, etc. Featherbone Featherbone Featherbone	Fireworks. Fish. Fish. Fish. Fish. Fig. 1. Fig. 1. Fig. 2. Fig. 2. Fig. 3. Fig	Foundry facings. Fruits and nuts (see free) Furitine, word from or other material	Furs and manufactures of (see free).	Gold, silver and manufactures of. Grease, axle	Gumpowder and other explosives. Gutta percha, India-rubber and manufactures of. Hair and manufactures of. Hats, caps and bonnets.	Hay Tons. Honey S Hops. S Hops. Ink. Ink. Iron and steel and manufactures of (see free).	Ivory Jellies, jams preserves. Jewellery.	Knitted goods. Lead and manufactures of Leather and manufactures of. Limber and manufactures of. Lime luice and other fruit juices.	Lithographic presses

No. 16.—Statement of Quantities and Values of Imports for Consumption—Canada—Continued.

2-3 EDWARD VII., A. 1903

	Елт	ERED FOR CONS	UMPTION, FISC.	Entered for Consumption, Fiscal Xear ended June 30, 1902	JUNE 30, 1902	
ARTICLES.		British Empire.		All	All other Countries.	
	Quantity.	Value.	Duty.	Quantity.	Value.	Duty.
DUTIABLE GOODS—Continued.		Sp.	& cts.		op.	& cts.
Magic lanterns and slides		2,084	365 32		4,767	1,191 75
		175			68,901	15,041 70 29,787 05
		97,548	26,307 23		33,769	2,591 70 11,819 15
Aring and manufactures of Milk, condensed.		2,234			502,875 53,435	216,458 43
		11,050	370		80,329	
Mucilage Marine		308	35		12,444	3,111 00
Musted and mustard cake		64,662	1,642 43		425,639 22,074	6,360 50
Onleoth, all kinds, cork matting and linoleum. Onleoth, all winds, cork matting and linoleum.		367,045	74,037 43		1,745,404	24,700 80
Packages. Parkages. Parkages.		215,083	41,501 64		482,151	96,430 20
		361,756	198		1,584,030	478,153 33
		14,839	3,471 72		90,927	22,731 75
Perfumery, non-alcoholic		8,969	1,883 90		47,860	14,358 00
Figures and photographic frames District		8,894	2,072 70		39,927 66,207	19,862 10
		2,698	426 52		47,794	
Plates on a not on wood or metal Pocket books, purses and tobacco nonches.		77.8	348		6,087	
Polish or composition, knife or other.		2,874	514 32		40,828	12,457 00

SESSIONAL PAPER No. 11	
888588486648888886886484488888884148688898888888	584
80.808.808.808.808.808.808.808.808.808.	758
90000000 0000 000000000000000000000000	9 Kg Kg
₽ 01	
288 28 28 28 28 28 28 28 28 28 28 28 28	888
5.88.554 5.88.5	1,8,6, 4,1,8,
4 888	123
	• • • • •
,867,849 9070,559 9070,559 9070,559 145,731 25,046 580,870 589,870 589,870 589,870 589,870 589,870 589,870 589,870	9,21
	9
	::
0808C1808C000EEEEEEEEEEEEEEEEEEEEEEEEEEE	
1,086 1,086 1,086 1,086 1,086 1,086 1,086 1,086 1,087	20.00
	3 00
9. 20	548
88 8 8 8 8 8 8 8 8 8 8 8 8 8 8 8 8 8 8	38,3
, , , , , , , , , , , , , , , , , , ,	
	: .09
25,000 25,000 18,957,960 18,957,909 18,957,909 47,175 6,780	13,5
1 2 2 2 2 2 2 2 2 2 2 2 2 2 2 2 2 2 2 2	: :
	Gall.
	:::
s syrt	
S. (see free). d dint paper by rugs. g rugs. d fint paper y v. inighr. s of. facture of rubber res of. res of. res of. mery mery mery mery maphe sugar and of. tures of. poons.	
	fg: .
of forms and the second	nad
Soft book of the control of the cont	suns jar
m. f.	and
s, s, s, s, s, s, s, s, s, s, s, s, s, s	art
stones, N. E.S. (see free). stones, N. E.S. (see free). ll kinds. and badges. and badges. and travelling rugs. free). ses, see free). seslings. "E.S. (see free). sels and repairs on deters for signs. manufactures of. and annufactures of. and manufactures of. and confoctionery. se, saccharine, maple sugar and manufactures of. and confoctionery. se, saccharine, maple sugar and manufactures of. and confoctionery. se, saccharine, maple sugar and manufactures of. me and telegraph batteries and manufactures of. se, saccharine, maple sugar and traveling spoons. me and telegraph batteries and manufactures of. min spirits of. while sugar and that boxes and hat boxes and hat boxes and hat boxes and manufactures of walses wall walses and walses wall walses wall walses wall walses wall walses wall walses wall walses wall walses wall walses wall walses wall walse walses wall walses	ated cqu
in the series of	mer n, la
Pomades. Post office parcels. Precious stones, N. E.S. (see free) Butter, cheese and parts. Meats, all kinds Quills. Ribbous, N. E.S. Ribbous, N. E.S. Ribbous, N. E.S. Railway and travelling rugs. Sand, glass, emery and fint paper. Sand, glass, emery and fint paper. Sand, glass, emery and fint paper. Sand, glass, emery and soy Sausage casings. Salls.	Ombreilas, parasols, sinspades, «c Unenumerated articles
THIT THITTE SEE SEE DE SEE SEE SEE SEE SEE SEE SEE	Van V

2-3 EDWARD VII., A. 1903

-Statement of Quantities and Values of Imports for Consumption—Canada—Concluded. No. 16.-

	E .					Application of the state of the
	ENT	ERED FOR CONS	sumption, Fisc	Entered for Consumption, Fiscal Year ended June 30, 1902.	D JUNE 30, 190	.2.
ARTICLES,	B	British Empire.		A11	All other Countries.	S.
	Quantity.	Value.	Duty.	Quantity.	Value.	Duty.
DUTIABLE GOODS—Concluded.		Sp.	\$ cts.		00	& cts.
Vegetables Vinegar. Vinegar. Varches, cases, actions, glasses, &c. Wax and manufactures of Webbing. Window cornices and cornice poles. Window cornices and cornice poles. Window shade rollers. Wood and manufactures of. Zinc and manufactures of.	36,577	34,806 12,615 12,618 17,163 45,680 2,905 31,578 31,578 8,660,663 757 757 757 757 758 758	7,948 1F 2,418 57 2,418 87 9,40 8 47 9,50 8 6,238 65 5,510 82 4,570 82 8,570 82 8,570 82 8,570 82 8,57	34,879	383,101 12,110 730,138 31,029 110,563 4,065 24,765 927,789 977 2,086,193 5,819 6,420	78,125 84 102,005 25 5,997 17 102,005 25 1,429 40 1,422 75 .8,87 75 207,736 45 88,743 25 1,469 75 1,469 75 1,469 75
Total		37,103,563	8,940,473 53		81,553,933	23,412,064 45
British Empire. Other Countries. Additional Duties. Grand Total, Dutiable Goods	RECAPITULATION.	DN.	\$ 37,103,563 81,553,933 118,657,496	\$ 8,940,473 E 23,412,064 4 72,994 8 32,425,532 3	2 53 2 53 3 1 2 53	~

No. 16.—Dominion Free Imports.

		Entered for	CONSUMPTION	v.
ARTICLES.	British	Empire.	Other C	ountries.
	Quantity.	Value.	Quantity.	Value.
FREE GOODS.		\$		\$
PRODUCE OF THE MINE.				
Clay. \$ Coal anthracite Tons. Minerals. \$ Ores. " Precious stones "		59,918 29,974 486,974 318,146	1,652,451	80,603 7,021,939 27,428 240,125 466,034
Salt. "Whiting "Other articles. "		316,378 37,572 6,748		69,251 4,564 117,684
Total		1,255,710		8,027,628
FISHERIES.				
Fish of all kinds \$ Fish oil		452,683 40,364 822		31,590
Total		493,869		31,590
· FOREST.				
Corkwood. \$ Bark. " Ivory nuts " Logs and round unmanufactured timber. " Lumber and timber. " Other articles. "		1,039 7,063		53,863 26,474 14,495 664,778 2,980,370 494,258
Total		8,120		4,234,238
ANIMALS AND THEIR PRODUCTS.				
Animals for improvement of stock. Bristles. Fur skins, not dressed. Grease, &c Hides and skins. Silk, raw Wool Other articles. \$	5,556,657	114,915 26,340 339,238 27,326 1,327,051 702,339 50,167		258,600 52,580 1,503,619 374,332 3,752,292 352,134 671,715 265,024
Total		2,587,376		7,230,296
AGRICULTURAL PRODUCTS. Broom corn. \$ Fibre, Mexican and other " Fruit, green " Hemp, undressed " Indian corn. Bush. \$ Seeds. \$ Tobacco, (for excise). Lbs. Other articles. \$	1,472	3,153 27,960 627,142 153,137 1,263 95,735	4,485,072 11,328,202	202,487 41,129 805,647 669,657 2,480,397 1,835,837 1,947,095 165,028
Total		908,390		8,147,277
]			

No. 16.—Dominion Free Imports—Concluded.

	E	Intered for	Consumption	
ARTICLES.	British I	Empire.	Other Co	ountries.
	Quantity.	Value.	Quantity.	Value.
FREE GOODS-Concluded.		\$		s
MANUFACTURED AND PARTIALLY MANUFACTURED ARTICLES.				
Bells for churches		13,572	14,927,302	46,178 1,507,344
Boltings cloths	22,167	143 67,041 49,352		14,336 775,774 5,814,737
Drugs, dyes and chemicals. "Duck belting and hose. "Fish hooks, nets and seines. "		$727,839 \\ 1,248 \\ 359,807$		2,870,408 136,253 335,450
Gutta percha, crude rubber, &c	21,504,020	6,076 28,376 899,571		1,649,891 31,988 30,771
Metals— Brass (see Dutiable). \$ Copper "		62,877	020,000	443,207 1,257,475
Iron and steel " " " Tin " "		1,646,851 1,650,512		7,254,610 477,101 100,749
Zinc Other Newspapers and magazines.		148,344 35,524		$\begin{array}{c} 241,174 \\ 110,285 \end{array}$
Oil cake and meal, cotton seed cake and meal. Oil cocoanut and palm. Plitch and tar (pine). Plaits, tuscan, straw and grass.		652 41,114 1,849 11,995		34,531 75,367 24,805 85,931
Rags		44,793		123,109 147,607 3,168
Other articles	•			1,983,953 25,576,202
MISCELLANEOUS ARTICLES.		3,121,022		20,0,0,202
Articles for Dominion Government. \$ '' Army and Navy '' Coffee (see Dutiable). Lbs.	1,053,685	710,873 466,965 113,425 283	4,292,006	1,897,727 $58,626$ $339,009$
Models of invention. \$ Settlers' effects " Tea (see Dutiable). Lbs. Coin and bullion \$	11,730,690	809,413 1,839,810 248,766	7,574,577	3,731 $3,771,068$ $1,060,608$ $6,062,639$
Other articles		423,747		908,902
Total, Free		16,784,558 37,103,563		67,349,541 81,553,933
Grand Total		53,888,121		148,903,474
RECAPIT	ULATION.	Value.	Duty.	
British Empire	\$ 53 148		\$ 8,940,473 53 23,412,064 45 72,994 33	
Grand Total	\$202	2,791,595	\$32,425,532 31	

	IONAL I	APER	No. 11	* +000000000000000000000000000000000000	
ely.	30, 1902.	otion.	Duty.	85, cts. 85, 149 44 87, 149 44 87, 149 48 87, 149 48 87, 149 88 87, 149 89	
imption in the 02, respective	FISCAL YEAR ENDED JUNE 30, 1902.	Entered for Consumption.	Value.	\$ 206,882 8,662 1,064,988 37,879 8,3024 8,3024 9,178 11,378 12,202 1,203	
Free, entered for Consumption in the I 30th June, 1901 and 1902, respectively.	Fiscal Yr	Enter	Quantity.	413,987 68 3.22,081 217 155,235	
	т 30, 1901.	ption.	ption.	Duty.	\$ ck. 13,1311 60 13,531 21 13,1017 97 13,1017 97 13,1017 97 13,1017 97 13,1017 97 13,1017 97 13,1017 97 13,1017 97 13,1017 97 13,1017 97 13,1017 97 13,1017 97 13,1017 97 13,1017 97 14,1017 97 15,1017 97 15,1017 98 15,1017 98 15,1017 98 15,1017 98 15,1017 98 15,1017 98 15,1017 98 15,1017 98 15,1017 98 15,1017 98 15,1017 98 15,1017 98 15,1017 98 15,1017 98 15,1017 98 15,1017 98 15,1017 98 15,1017 98 15,1017 98 16,1017 98 17,1017 98 18,1017 98 18,1017 98 19,1017 98 10,1017 98
Dutiable and Years ended	FISCAL YEAR ENDED JUNE 30, 1901	Entered for Consumption.	Value.	88, 28, 28, 28, 28, 28, 28, 28, 28, 28,	
ipal Articles, ng the Fiscal	FISCAL YE	Enter	Quantity.	352,436 347,874 117 210,232	
No. 17.—Statement of the Quantity and Value of the Principal Articles, of Canada; and of the Duties collected thereon during the Fiscal.		ARTICLES.		Ale, beer and porter. Ale, beer and porter. Antiseptic surgical dressing. Bagatelle tables. Balking powder. Balking powder. Balking powder. Balking toward rackis for bagatelle tables. Balkets. Balking of all kinds, except rubber and leather. Belts, surgical, trusses and suspensory bandages. Balking, shoe, and shoemaker's ink. Billiard tables. Billiard tables. Billiard tables. Billiard tables. Billiard tables. Bolts. Bolts. Billiard tables. Bolts. Bolts. Brood, metal or other material, except textile or paper. Bone, manufactures of. Boots, shoe and shopers, except rubber and leather. Boots, shoes and stay laces. Braces and suspenders and parts of Brass and manufactures of. Breadstuffs, viz. Arrowroot, biscuits and macaroni Grain, flour and manufacture of clay. Brick, tile, and manufacture of clay. Brick, tile, and manufacture of clay. Brick, tile, and manufacture of clay. Brick, tile, and manufacture of clay.	

No. 17.—Statement of Quantities and Values of the Principal Articles Dutiable and Free, &c.—Continued.

2-3 EDWARD VII., A. 1903

re 30, 1902.	Duty.	\$ \$ \$ \$ \$ \$ \$ \$ \$ \$ \$ \$ \$ \$ \$ \$ \$ \$ \$
Fiscal Year Endel, June 30, 1902. Entered for Consumption.	Value.	\$ 101,494 101,494 1,421,285 118,165 118,165 118,165 118,37 118,37 118,37 118,37 118,38
FISCAL YE	Quantity.	959,429 101,860 2,395,768 19,562 1,458,509 999,475 93,270
2 30, 1901.	Duty.	\$\\\\\\\\\\\\\\\\\\\\\\\\\\\\\\\\\\\\\
FISCAL YEAR ENDED JUNE 30, 1901. Entered for Consumption.	Value.	8 20 00 1 1 1 1 1 1 1 1 1 1 1 1 1 1 1 1 1
Fiscal YE	Quantity.	2,930,834 2,190,336 1,271,204 1,271,204 1,033,272 1,00,691
ARTICLES.		Candles: Candles: Candles: Canvas for sails. Canvas for sails. Can'inges of all kinds, railway cars, trucks and parts of Carpets, N.E.S. Carpets, N.E.S. Carpets, N.E.S. Carpets, N.E.S. Can'inde, warningers. Colorks, clock cases, springs and movements. Clocks, clock cases, springs and matting. Colors and manufactures of cork bark. Corlags of all kinds. Correct clasps, &c. Corr

2,025,143 1,275,033 1,275,033 1,275,033 1,266,830 1,266,830 1,266,830 1,108,600 2,218,708 25,218,708 26,218,70	27,844 27,845 27,845 27,367 1,730,723 1,730,723 1,730,723 1,730,723 1,730,723 1,730,723 1,45,198 24,671 1,45,198 24,871 1,45,198 24,871 1,45,198 24,871 1,473,028 24,871 1,4810,261 17,584 17,584 17,153 17,153 17,153 17,153 17,153 17,153 17,153 17,153 17,153 17,153 17,153 17,153 17,153 17,153 17,153 17,153 18,100 17,153 18,100 17,153 18,100 17,153 18,100 17,153 18,100 17,153 18,100 17,153 18,100 17,153 18,100 17,153 18,100 17,153 18,100 17,153 18,100 17,153 18,100 17,153 18,100 17,153 18,100 17,153 18,100 17,153 18,100 17,153 18,100 17,153 18,100 18,10
120,908 24 42 00 12,518 49 12,518 49 28,552 38 29,741 36 5,660 00 5,660 00 5,660 00 5,660 00 5,660 00 5,660 00 5,660 00 5,600 00 5,600 00 5,600 00 5,600 00 6,600 00 6,600 00 6,600 00 113 20 7,716 00 8,600 00 113 20 114 70 8,600 00 115 20 117 20 118 20 118 20 119 2	8824248481818464886848888
436,950 108 10,476 1,114,677 13,1024 13,1024 11,131,945 19,93,725 19,93,725 19,93,725 19,93,725 19,93,738 11,131,945 19,93,725 19,93,738 11,131,945 11,131	22, 572 273, 570 (60), 891 1,661, 763 6,519 806, 873 116, 170 806, 873 18, 729 18, 729 18, 729 18, 729 18, 529 18, 638 17, 638 18, 638 17, 638 18, 638
ov = = = ∞ iov = = = = = = = = = = = = = = = = = = =	Toms, Lbs.
Curtains Cyclometers and pedometers. Dressing, harness and leather. Drugs, dyes, chemicals, medicines. Barthenware and chinaware. Eggs. Elastic Elasti	Gunpowder and manutactures of Gunpowder and other explosives Gutta percha India-rubber and manufactures of Hats, caps and bonnets, N.E.S. Hay Hay Hope Hope Hope Hope Hope Hope Hope Hope

No. 15.—Statement of Quantities and Values of the Principal Articles Dutiable and Free, &c.—Continued.

2-3 EDWARD VII., A. 1903

						Company of the last of the las
	FISCAL YEAR	FISCAL YEAR ENDED JUNE 30, 1501.	30, 1501.	Fiscal Ye.	Fiscal Year ended June 30, 1902.	30, 1902.
ARTICLES.	Entered	Entered for Consumption	ion.	Entere	Entered for Consumption.	tion.
	Quantity.	Value.	Duty.	Quantity.	Value.	Duty.
DUTIABLE GOODS—Concluded.		₩.	& cts.		€®	\$ cts.
" extract of		5,718			7,712	1,857 08
Marble and manufactures of		96,159		:	130,424	
Mattrasses		11,657			131 317	
Metals and manufactures of		775,051			906,617	
Milk, condensed		98,192	35,698 72		55,669	
Mineral substances, N.O.P.	:	113,297		:	156,173	
Massis Acadis desired waters		27177		:	7,183	
Mucilage		12,152			12,752	
Musical instruments		412,648			433,639	
Mustard and mustard cake		94,369		:	86,736	
Oils, all kinds, N.E.S.	:	1,945,676			2,223,507	
Ontion philosophical photographic and mathematical instruments		914 999	50,897,09		236,523	
Packages		676,399			697,234	
Paints and colours		768,843		:	1,007,859	
Paper and manufactures of	:	1,803,924			1,940,780	
Pencils lead		104.455			105,766	
Pens, penholders and rulers.		79,437			85,835	
Perfumery, non-alcoholic		55,498		:	56,829	
Photographic dry plates.		43,456		:	44,808 11,101	
Ficture and picture frames		157,527			156,031	
Plants and troos		37 101			50,492	
Plaster of Paris.		5,075	787 07		2,890	626 49
Plates engraved on wood or metal		2,643	525	:	6,865	
Pocket-books, purses, tobacco pouches		94,195			136,741	39,492 00
Powedes	:	42,367	777	:	22,102	322
Post office parcels	:	546.604	_		588.765	136,818 73
		2006000				

2, 1, 1, 1, 1, 1, 1, 1, 1, 1, 1, 1, 1, 1,	
88,551 1,716,014 1,716,014 1,183,865 1,183,805	311,773 60,260 74,045 72,095 177,338 137,540 417,407 24,755
2,655,128 1,412,652 464,709 25,577 1,363,134 4,580,071 1,430,653	729,035
\$88.887.888.888.888.888.888.888.888.888.	
25,555 1,656,911 1,656,912 1,256,913 1,2	308,495 53,213 69,708 80,665 214,974 117,124 441,139 33,734
2,358,236 1,380,067 462,110 23,900 1,458,540 1,458,540 1,15,234 115,234	807,363
Precious stones, N.E.S. Printing presses, machines and parts Meats, all kinds Quills Regalia and badges Ribbons, N.E.S. Railway and travelling rugs Sanls. Sanls. Sanls. Salls. Sal	Turpentine, spirits of Turpentine, spirits of Trunks, valises, hat boxes, &c. Truines and manufactures of Unbrellas, parasols and sunshades Vannish, lacquers, japans, &c. Vegetables Vinegar

No. 17.—Statement of Quantities and Walues of the Principal Articles, Dutiable and Free, &c.—Concluded.

	FISCAL YEAR ENDED JUNE 30, 1902. FYSCAL YEAR ENDED JUNE 30, 1902.	Entered for Consumption. Entered for Consumption.	Quantity. Value. Duty. Quantity. Value. Duty	Continued.	glasses, &c.	105,969,756 29,106,979 89
en en en en de deut de le ser en en en en en en en en en en en en en		ARTICLES		DUTIABLE GOODS—Continued.	Watches, watch cases, movements, glasses, &c. Wax and manufactures of Webbing Why thongs and lashes Window cornices and cornice poles. Wood and manufactures of (including willow and osier) Window shade rollers Window and manufactures of Zinc and manufactures of Zinc and manufactures of Additional Duties.	Total

No. 17.—Free Imports.

	1			
	F	Entered for	CONSUMPTION	τ.
ARTICLES.	19	001.	19	02.
	Quantity.	Value.	Quantity.	Value.
FREE GOODS.		\$		\$
PRODUCE OF THE MINE.				
Clay Coal, anthracite. Minerals Ores. Precious stones, not polished Whiting. Other articles.		141,251 7,923,950 54,337 598,016 662,948 339,887 60,878 109,928	1,652,451	140,521 7,021,939 57,402 727,099 784,180 385,629 42,136 124,432
Total		9,891,195		9,283,338
FISHERIES.				
Fish of all kinds \$ Fish oil. " Other articles. "		358,837 37,973 31,730		452,683 40,364 32,412
Total		428,540		525,459
FOREST.				
Corkwood. 8 " bark. " Ivory nuts. " Logs and round unnanufactured timber. " Lumber and timber, planks, boards, &c. " Other articles. "		66,443 15,597 16,458 240,561 2,660,271 489,163		53,881 26,474 14,495 665,817 2,987,433 494,258
Total		3,488,493		4,242,358
ANIMALS.				
Animals for improvement of stock Bristles Fur skins, not dressed. Grease Hides and skins, undressed. Silk, raw Wool. Other articles.		294,305 60,691 1,388,286 352,793 4,111,538 261,637 1,292,895 254,596		373,515 78,920 1,842,857 401,658 5,079,343 352,134 1,374,054 315,191
Total		8,016,741		9,817,672
AGRICULTURAL PRODUCTS.				
Broom corn. Fibre, Mexican and vegetable. Fruit, green. Hemp, undressed. Indian corn. Seeds. Tobacco (for excise). Ubs. Other articles.	14,400,888 10,746,178	776,802	4,485,072	202,487 44,282 833,607 1,296,799 2,480,397 1,988,974 1,948,358 260,763
Total		10,844,175		9,055,667
	l .]		

No. 17.—Free Imports—Continued.

	E	NTERED FOR	Consumption	
ARTICLES.	190	01.	190	2.
	Quantity.	Value.	Quantity.	Value.
FREE GOODSCon.		\$		\$
MANUFACTURED AND PARTIALLY MANUFACTURED ARTICLES.				
Bells for churches	9,674,268	35,877 928,096	14,927,302	59,750 1,507,34
Bolting cloth \$ Coke Tons.		6,709		14,479
CokeTons.	308,786	680,138	267,142	842,81
Cotton wool and waste	54,003,979	5,041,424 3,121,523	69,357,848	5,864,089 3,598,24
Duck for belting and hose		102,316		137,50
Fish hooks, nets, seines, &c		626,916		695,25
Gutta percha, crude rubber, &c "		1,984,562		1,655,96
Junk and oakum	15,162,568	52,774 663,752	22,317,975	60,364 930,34
Metals— Brass		381,036		506,08
Copper				1,357,06
Iron and steel		8,042,323		8,901,46
Tin		2,214,497		2,127,61
Zinc		103,457		141,60 $389,518$
OtherNewspapers and magazines		151 571		145,80
Oilcake meal and cotton seed cake and meal		29,836		35,18
Oil, cocoanut and palm		145,501		116,48
Pitch pine and tar		17,591		26,65 97,92
Plaits, straw, tuscan and grass		100,629		97,92 167,90
Rags Resin or rosin				147,613
Veneers of ivory				3,63
Other articles		2,390,060		2,963,30
Total		28,369,120		32,494,01
MISCELLANEOUS.				
Articles for Dominion Government \$		1,650,813		2,608,60
" Army and Navy. " Coffee (see dutiable). Lbs.	3,345,284	633,779 347,226	5,345,691	525,59 452,43
Models of inventions.	0,010,201	3,442	0,010,001	4,01
Settlers' effects		3,740,630		4,580,48
Tea (see dutiable)	22,915,304	3,153,179	19,305,267	2,900,41
Coin and bullionOther articles		3,537,294 1,163,605		6,311,40 $1,332,64$
Total		14,229,968		18,715,59
Total, Free Dutiable		75,268,232 105,969,756		84,134,09 118,657,49
Grand Total		181,237,988		202,791,598
Grand Total		101,201,988	******	202, 101,00

No. 18.—General Statement by Countries, showing the Quantity, Value and Duty Collected on Articles Imported and Entered for Consumption in Canada under the provisions of the *French Treaty*, during the Fiscal Year ended June 30, 1902.

Note.—The undermentioned articles are included in General Statement No. 1, part 2, and Summary Statement No. 15, part 1.

Articles.	Countries Whence	Імрон	RTED.	ENRERR CONSUM		Duty.
TATION	IMPORTED.	Quantity.	Value.	Quantity.	Value.	Doil.
		Lbs.	\$	Lbs.	\$.	\$ cts.
Nuts, almonds, shelled	Great Britain France Spain United States	2,047 119,148 182,679 26,717	207 20,540 31,176 5,876		207 20,749 32,848 6,471	68 23 4,005 12 6,328 00 986 26
·	Total	330,591	57,799	341,632	60,275	11,387 61
и и not shelled	Great Britain France Spain United States	5,365 216,749 337,368 55,529	342 14,951 22,185 5,870	5,365 198,967 318,902 75,927	342 14,547 21,125 7,234	107 30 3,979 34 6,378 04 1,518 54
	Total	615,011	43,348	599,161	43,248	11,983 22
pecans, not shelled	Spain	5,512	456	2,750	278	- 55 00
walnuts, not shelled	France United States Spain.	828,884 118,863	55,372 9,695	852,473 94,996 1,073	58,754 8,059 74	17,049 46 1,899 92 21 46
	Total	947,747	65,067	948,542	66,887	18,970 84
all other, N.O.P., not shelled	France	4,280 37,411 17,050	214 1,771 902	23,315 7,242 4,069	988 330 264	466 30 144 84 81 38
	Total	58,741	2,887	34,626	1,582	692 52
all other, N.O.P., shelled	France	299,454 4,400 15,125	31,606 383 1,970	326,326 5,670 12,375	35,863 572 1,578	6,526 52 113 40 247 50
	Total	318,979	33,959	344,371	38,013	6,887 42
Prunes,	FranceAustria	Lbs. 20,704 27,500	1,803 1,034	Lbs. 183,967 27,500	5,350 1,034	1,226 40 183 32
	Total	48,204	2,837	211,467	6,384	1,409 72
Soap, Castile	Great Britain France	4,601 899,857	208 41,811	4,601 879,813	208 39,351	46 0i 8,798 13
	Total	904,458	42,019	884,414	39,559	8,844 14

No. 18.—General Statement by Countries showing the Quantity, Value and Duty Collected on Articles Imported and Entered for Consumption in Canada under the provisions of the *French Treaty*, &c.—Concluded.

Articles.	Countries Whence	Імро	RTED.		RED FOR	DUTY.
	IMPORTED.	Quantity.	Value.	Quantity.	Value.	
		Galls.	\$	Galls.	\$	\$ ets.
Wines, non-sparkling, containing 26 p. c. or less of alcohol	Great Britain France Germany United States Austria	142 121,225 138 27	101,981	178 110,528 74 138 27	233 93,486 52 312 32	
Wines, champagne and all other	Fr. Poss. Africa Spain	116,247 647	40,777	191 114,326 637	39,711 404	47 75 28,581 50 159 25
sparkling:— " in bottles containing each not	Total	238,426	143,690		134,311	56,524 75
more than a quart but more than a pint, old wine measure	Great Britain France Spain.	Doz. 171 5,823		5,284		17,437 20
	United States Belgium St. Pierre	25 13 4	219		416	89 10
" in bottles containing not more		6,036	80,814	5,456	73,919	18,004 80
than a pint but more than ½ a pint, old wine measure	Great Britain France Belgium Spain	176 20,242 34 6	142,627 231		1,577 118,470	330 00 29,658 75
	Total	20,458	144,123	18,181	120,069	29,998 65
in bottles containing ½ pint each or less	France	911	2,632		2,246	738 82
" in bottles containing more than 1 quart each	France United States	Doz. Galls. 4 8 2 3	118	Doz.Galls. 11 30 4 20	458 202	85 80 47 60
	Total	6 11	158	15 50	660	133 40

SUMMARY STATEMENT showing the Quantity and Value of Goods imported and entered for consumption, the rates of duty and the amount collected under the operation of the *French Treaty* during the year ending June 30, 1902.

ARTICLES.	RATES	Імро	RTED.	Enter Consu	Duty.	
	Duty.	Quantity.	Value.	Quantity.	Value,	
			. \$		\$	\$ cts.
Nuts, almonds, shelled Lbs. not shelled Pecans, Waluuts, not shelled "	3½c. per lb 2c. " 2c. " 2e. "	330,591 615,011 5,512	43,348 456	599,161 2,750	43,248 278	
All other, N. O. P., not shelled	2c. " 2c. "	947,747 58,741 318,979	2,887	34,626	1,582	692 52 6,887 42
Prunes Lbs. Soap, Castile	ic. per lb	48,204 904,458	2,837 42,019	211,467 884,414	6,384 39,559	1,409 72 8,844 14
alcohol	25c. per gal	238,426	143,690	226,099	134,311	56,524 75
old wine measure Doz. In bottles containing not more than a pint but more than a pint, old	\$3.30 per doz	6,036	80,814	5,456	73,919	18,004 80
wine measure	\$1.65	20,458	144,123	18,181	120,069	29,998 65
pint each or less " In bottles containing	82c. "	311	2,632	901	2,246	738 82
more than 1 quart each	\$3.30 per doz. & \$1.65 per gall.			50 15		133 40
Total			619,789		587,431	165,630 89

ABSTRACT BY COUNTRIES

Showing the Value of Goods imported into Canada under the provisions of the *French Treaty*, during the fiscal year ended June 30, 1902.

	Imported.	Entered for Consumption.	Duty Collected.
	\$	\$	\$ cts.
Great Britain. Austria. Belgium. France. Germany French Africa. Spain. St. Pierre. United States.	5,048 1,066 500 490,907 96,750 493 25,025	4,913 1,066 461,413 52 81 94,966 404 24,536	117,603 84 18 50 47 75 41,635 44 159 25
Total	619,789	587,431	165,630 89

No. 19.—Statement of Imports into Canada from the West Indies (including Guiana), during the Fiscal Year, ended June 30, 1902.

	115001 10	, , , , , , , , , , , , , , , , , , , ,				
Dutiable Goods.	British W	om Test Indies ad Guiana.	Foreign W	om Vest Indies ad Guiana.	West	from Indies id
7	Quantity.		Quantity.		Quantity.	
Amount	9 005	\$ 201		\$	0 000	\$ 9/11
Arrowroot. Lbs. Cider			6	3	8,065	361
Cigars and cigarettes. Lbs. Cocoa nuts. No.	2,285,631	$\begin{bmatrix} 1,271 \\ 38,019 \end{bmatrix}$				229,203 38,062
u shells and nibs Lbs. Damaged goods \$	150	15			150	13 3,012
Express parcels \$		9				({
Fruits, green\$ Glass, &c\$		89				44,170 89
Honey and wax \$ Iron, scrap, &c \$		818 3,171		4.708		818 7,879
Jewellery \$	195	25			195	25 35
Lead, old and scrap \$		14				14
Molasses Gals . Oil, essential	2,998,861	55	1,290,197			732,772 55
Packages. \$ Ribbons. \$		4,287		16		4,303
Sauces and catsups \$		4				4
Ships, material	117,472	9.252			117 479	9,252
Spirits	81,626	22,195 1.863	233	$ \begin{array}{c} 228 \\ 2,753 \end{array} $	81,859	22,423 4,616
Sugars Lbs. Tallow "	46,560,991 3,422	880,728	104,413	2,959	81,859 46,665,404 3,422	883,687 103
Vegetables\$		62				62
Wood, manufactures of §		128				128
Free Goods.						
Articles—The growth and production of Canada, re-			name			
turned\$ For Consuls General\$		64		941		64 941
Ashes, pot and pearl Lbs. Asphaltum Cwt.	63 10,540				63	4
Books \$		3				10,90
Brass, copper and yellow metal.	431 188	$ \begin{array}{c c} 287 \\ 1,226 \end{array} $			431 188	$\frac{287}{1,226}$
Coffee, green Lbs. Cocoa, beans Lbs.	433,749 384,434	31,674	15,381	2,108	449,130 384,434	33,785 43,568
Drugs \$		2,096				2,096
Fruits, green \$		27,960				27,960
Grease Lbs.	1,100 73				1,100 73	38
Hides	230	72,624				72,624 292
Lime juice Gals.	32,289	8,547			32,289	8,547
Lumber	1	99 5		92		191 5
Ores. Cwt. Resin	9	6	66,120	21,000	66,120 9	21,000
Sait Lbs. Settlers effects. \$	21,835,591	26,487 1,050	182,400	243	22,017,991	26,730 1,050
Tobacco, unmanufactured Lbs.	14"		35,912	7,262	35,912	7,262
Wool	145	12 $1,982$			145	12 1,982
Total		1,702,293		539,697		
Imported through foreign countries		51,485		169,366		2,241,990 220,851
Imported direct		1,650,808		370,331		2,021;139
		l		}		

2-3 EDWARD VII., A. 1903

No. 20—Statement showing the Total Value of the Imports and Exports of the Dominion of Canada, from and to each Country during the Fiscal Year 1902.

Imports. Exports	Free Goods. Total. Produce of Foreign Canada.		112,343 153,057 2 15,805 15,806 3	1,185,787 1,593,505 47,067 70 171,141 503,860 1,116	228,910 1,5	8,089	4,388 10,450	02 1,083,265 1,118,567 2,289,601 103,844 42 4,038 4,180 350,130 3,563	21 16,736,969 54,031,390 120,914,009 8,122,641	13,127 448,123 9,532	274,757 1,665,675 1,363,	1,764 3,259	26,100 13,494 191,215	29.203 264,689 647,1 7,746 8,837 105, 8,901 5,0
	Dutiable Goods.	35,329,879	40,714	407,718 171,071	1,302,242		6,06	35,302 142	37,294,421	500	1,390,918	45	926,866	235,486 1,091 8,901
	COUNTRIES.	British Empire— Great Britain. Aden	Australia. British Africa.	Last Indies Guiana. Hordings	West Indies Possessions, all other	Fiji Islands. Gloraltar	Hong Kong Malta.	Newfoundland. New Zealand	Total British Empire	Other Countries— Arabia Argentina Augentina Austria Hungary	Helgium. Bolivia.	Brazil Cape De Verde Islands Control A Medicine Stands	Chili Chini Chia Corea	Cuba. Denmark. Danish West Indies

			-	44
SESS	IONA	LPA	PEK	No. 11

14,033		25,639 2,692,578 9,518 16,921		236,899 293,277 27,362		45,793 45,547 477,476 8,993	105,495	49,018			15,173 23,041	69,562,232 95,251 3,858	80,934,214	209,970,864	1,669,422	211,640,286
	88,050	ੋਜੀ : : :	112	, 50°	713	2,517 15,575		000	8,809		2,467	2,994,448	5,828,460	13,951,101		
	- Î	25,639 1,298,654 9,518 16,794		236,499 287,806 27,362		43,744 43,030 461,901 8,223						66,567,784 95,241 3,858	75,105,754	196,019,763		
706,794	6,915, 169,	228 10,919,994 220,518 15,292		T,		19,498 9,757 263,687	138,519			•	781,833 201,103	129,801,847 292,804 62,803	158,238,768	212,270,158		
6,928	1,123,571	., i			82,873 4,400	80 251				•	18,021 30,883	60,879,347 292,804 62,803	67,577,908	84,314,877		
998'809	15,395 5,791,812	9.175,383 2.20,518	488,639	526,318 539,70 4 239	26,461 56,221 4,884	19,498 9,677 263,436	120,606	28,909	81,899	567,080	763,812 170,220	68,922,500	90,660,860	127,955,281		
Dutch East Indies.	Ecuador. Egypt. France. French Africa.	Germany. Greece:	Hayti. Holland. Iceland.	Ifaly Japan Madeira	Mexico Mexico Poreix	Peru. Philippines Porto Rio. Porto Rio.	Potugal Dougles	Roumanna Russia San Domineo	St. Pierre.	Spain.	Spidusal Adrice Switzerland Turkey	United States. United States. Uruguay. Venezuela.	Total Other Countries	Totals.	Coin and bullion exported to the United States (bullion \$5,165, coin \$1,630,287), to Newfoundland (coin \$7,637), to British West Indies (coin \$2,4,33), to Great Britain (coin \$2,000)	Grand total

No. 21.—ABSTRACT BY COUNTRIES, DUTIABLE AND FREE.

								2-3 EDWARD VII., A. 1903
	Total.	Duty.	Ø∂:		9,187,77 0 35 96,184 30 273,996 97 121,205 34	5,390 94 2,760 75 7,023 17 30 90	8,940,473 53	1 00 100 00 73,468 74 1 03 387,008 06 2 94 58 2 94 58 2 62,783 03 262,783 03 262,783 03 272 50 569 91 146,118 52 19,393 65 2,163,016 40
	Grand Total.	Value.	Sp.	49,206,062	15,883 15,806 1,619,383 1,611,114 139,427	16,170 1,142 1,117,400 4,180	53,888,121	13,132 448,623 240,613 240,613 1,711,599 466,660 1,764 13,494 489,110 273,836 8,952 8,952 3,617 426,560 14,455 6,672,194
	Total Free.	Value.	(fe	14	112,923 15,805 1,185,787 229,096	1,083,265 4,038	16,784,558	13,127 448,123 9,717 274,757 466,158 1,683 1,98,705 38,904 7,746 7,746 7,746 1,125,318
Consumption.	Total Dutiable.	Value.	S.	35,062,564	39,960 1 433,596 1,382,018 139,341	10,664 1,142 34,135 142	37,103,563	230,896 230,898 1,486,842 451 125 286,405 2840,932 1,206 3,617 419,209 14,429 1,429 1,429
Consu	ial Tariff.	Duty.	90	5,395,599 80	8,243 26 92,646 53 206,904 31 25,556 64		5,728,950 54	
	Preferential Tariff	Value.	¢,	28,7	34,900 420,980 1,321,891 127,729		30,635,889	
	General Tariff.	Duty.	\$6	3,029,093 24	944 51 3537 77 67,092 66 95,648 70	5,390 94 2,760 75 7,023 17 30 90	3,211,522 99	1 00 73,468 74 100 00 73,468 74 1 03 387,008 06 94,58 94,58 20,27,783 03 27,278 03 27,2 50 146,118 146,118 148,388 65 2,163,016 40
	Gener	Value.	ef:	6,332,175	5,060 12,616 60,127 11,612	10,664 1,142 34,135 142	6, 467, 674	230,896 230,896 1,436,842 451 125 296,405 296,405 1,206 3,617 41,229 1,429 1,4429 5,546,876
	Total.	Value.	. 60	49,427,688	153,057 15,806 1,593,505 1,531,152 171,141	10,450 $10,450$ $1,290$ $1,118,567$ $4,180$	54,031,390	13,132 448,623 241,382 241,382 1,665,675 466,609 1,704 13,494 13,494 489,41 8,837 8,837 8,837 8,837 6,915,388
IMPORTS.	Free.	Value.	00		1,52	1,110 4,388 1,083,265 4,038	37,294,421 16,736,969	13,127 448,123 9,532 27,757 466,138 1,030 13,494 191,215 29,208 7,746 6,928 6,928
	Dutiable.	Value.	6 /2	35,329,879 14	40,714 1,302,242 1,71,071	6,062 1,290 35,302 142	37,294,421	231,850 231,850 1,390,918 451 125 125 238,226 235,486 1,091 8,901 (699,866 15,395 5,791,812
	COUNTRIES.			Great Britain	Australia British Africa Rast Indies West Indies	Hong Kong. Malta. Newfoundland New Zealand.	Total British Empire	Arabia Argentina Austria-Hungary Austria-Hungary Belgium Brazil Cape de Verde Islands Cape de Verde Islands Chili China China Denmark Denmark Dutch East Indies Egyyt.

SESS	LAMOIS	PAPER	No. 11

323310	IVAL	ALLI	1 140.	11				
104 40 235 20 2,741,263 29 55,360 74	1,306,967 57	88,174 178,483	21,047 9,448 1,104	23,172 22,667 22,667	4,428 80 623 09 623 09 205,803 48 199,638 08	34,732 15,155,136	23,412,064 45 72,994 33	32,425,532 31
10,823,169 218,748	2,192	726,742 1,495,766	112,178 60,478 4,296	253,314 1,956 282,902 190,370	3,017 8,017 694,970 765,010	192,748 120,814,750 292,804 62,803	148,903,474	202,791,595
	362,336	177,891 964,536	83,022	124 613	75,576 1,590 73,985 18,021	29,788 60,632,942 292,804 62,803	67,349,541	84,134,099
156 174 9,078,402 218,718	513,279	548,851 531,230 252		250, 314 9,832 282, 289 111 333	28,909 1,427 620,985 746,989	162,960	81,553,933	118,657,496
							280 44	5,729,230 98
								30,635,889
235 20 23741,263 29 55,360 74	1,306,967 57	88,174 27 178,483 42 120 99	21,047 75 9,448 30 1,104 00	22,667 28	24 22 25 25 25 25 25 25 26 25 25 25 26 25 25 25 26 25 25 25 26 25 25 26 25 25 26 26 26 br>26 26 26 26 26 26 26 26 26 26 26 26 26 26 2	34,732 14 15,155,136 39	23,412,064 45 72,713 89	26,696,301 33
156 174 9,078,402 218,718	513,279	548,851 531,230 252	20.23	282 a 252	28 1 620 746	162,	81,553,933	88,021,607
169,129 228 10,919,994 220,518	2,192 2,192 841,045	704,209 1,503,731	109,334		104,463 83,489 640,839 781,833	129	158,238,768	212,270,158
1,744,611	2,192	177,891 964,027	82,873	80 251 17 913	75,554 1,590 73,759 18,021	30,883 60,879,347 292,804 62,803	67,577,908	84,314,877
9,175,383 220,518	488,639	526,318 539,704 239	26,461 56,227 4,884	263,436 120,677 120,606	28,909 81,899 567,080 763,812	68,922,500	90,660,860	127,955,281
French Africa. French West Indies. Germany. Greece. Hausni	Hayti. Hayti. Holland	Italy C Japan.	Mexico	Feru Philippines Porto Kico	Russia. St. Pierre. Spain. Switzerland.	Turkey United States Uruguay. Venezuela	Total Other Countries.	Grand total

2-3 EDWARD VII., A. 1903

No. 22.—Abstract of the Total Value of Goods Exported from the

=		I							
		THE MINE.		THE FISHERIES.		THE FOREST.		Animals and their Produce.	
Number.	Countries.	Produce.	Not Produce,	Produce.	Not Produce.	Produce.	Not Produce.	Produce.	Not Produce.
Nm		Pro	Pr	Pr	Pr	Pr	Pr	Pr	- Pr
	British Empire—	\$	\$	\$	\$	\$	\$	\$	s
1 2 3	Great Britain					14,154,467 374,301 82,560			194,060
5 6	East Indies West Indies	25,301 37,379	5,609	10,510 961,522 261,770	8,108	26,103 156,186 25,673		60 132,453 10,515	
789	Honduras Poss., all other. Fiji Islands			4,943		770		1,030	
10 11 12		930	17.770	2,247 41,940 15.168	• • • •	12,447 1,262 16,792	120	18,528 254,840	90.571
13	New Zealand							216	
	Total, British Empire	1,207,629	23,389	7,874,340	8,157	14,855,163	6,952	53,841,858	214,870
14 15	Argentina								
16 17 18	Austria-Hungary Belgium Bolivia Brazil	325,191		30,364		91,963		42,955	150
19	Cape Verde Islands Central American States. Chili			3,539	••••	3,249		1,608	
22 23	China.	6,545	1 150	75		91,936		12,793	
25 26	China. Corea Cuba. Denmark Danish West Indies.	28,372	1,152	9,920 2,020	431	5		2,712 444 1,917	
28 28	Dutch West Indies Dutch Guiana Ecuador			14,676					
30 31 32	Egypt France French Africa	35,382		442,631		214,790 27,270		18,267	
33	French West Indies Germany Greece	105,671		385 55,794		5,102 43,863		15,819	109
37	Hayti			9,314 51,732 3,836	916				
39	Iceland Italy Japan	30,896		84,681 148,425		8,290		2,129	
43	Maderia	125		592		25,146 34,845		2,12.7	
48	Norway & Sweden Peru			35,846		41,810 15,978		6,705	
48	Porto Rico			412,377 5,449 79,764		40,526 25,584			
50 51	Roumania	2,310		264		30		1,062	
5	St. Pierre	21,528	945			31,143 144,563	200	68,520	
50	Spanish Africa7 Switzerland			11,100		94,143			

SESSIONAL PAPER No. 11

Dominion of Canada, during the Fiscal Year ended June 30, 1902.

									_
Agricu Prod	LTURAL UCTS.	Manuf	ACTURES.		LANEOUS	Ton	TALS.		
Produce.	Not Produce.	Produce.	Not Produce.	Produce.	Not Produce.	Produce.	Not Produce.	Grand Totals,	Number.
\$	\$	\$	\$	\$	\$	\$	\$	\$	
27,973,503 237,700 2,803,051	7,553,732 230	7,322,602 1,753,310 181,803 10,394 154,714	214,589 11,795 948 70			109,347,345 2,574,759 3,840,730 47,067	11,795 1,340	2,586,554 3,842,070	3
491,922 146,816	230	154,714 21,707 3,103	2,156	26	5,160	1,922,098 503,860 3,103		1,950,046 506,086 3,103	6
49 95	-87	1,137 19	5 31	211		7,159 8,089 12,447	92	7 159	8 9 10
985,182 39,801	2,966 1,217	4,490 681,821 290,343	856 46,955 2,154	211	15,432 192	27,621 2,269,601 350,130	92 31 856 103,844 3,563	28,477 2,373,445 353,693	12
			288,182	31,293	22,859	120,914,009	8,122,641	129,036,650	
1,887	1,080,292	3,287 164,769 244 12,773	409		385	3,287 1,363,058	1,081,392	527,727 3,287 2,444,450 288 496,006 3,259	15 16 17 18 19
287		13,331 25,880 163,130	415 413 2,543		****	16,900 67,866 274,766	409 415 413 2,543	17,315 68,279 277,309	$\frac{21}{22}$
261,243 47,005 201		29,646 19,289 901 8,893	1,330 100,000		142	647,172 105,030 5,044 14,033	1,943 1,330 100,142	53 649,115 106,360 105,186 14,033	24 25 26 27
	75,131	199 440				2.543		2,543	29 30
		225 119 598,290	5,437			27,495 25,639 1,298,654	1,393,924	1,388,848 27,495 25,639 2,692,578	32
		9,270 $7,448$ 72	127			9,518 16,794 51,804	127 916 126,332	9.518	35 36 37
68,100	125,988	140,395 140 44,532 112,166	344 400 5 471			193,909 140 236,499 287,806	126,332 400 5 471	320,241	39 40
301		46,029 37,594	713				400 5,471 713	27,362 82,605 100,828	42 43
8,796		3,934 $20,347$ 202	2,517			45,744 43,030 461,901	2,517 15,575	45,793 45,547 477,476	45 46 47
		362 147 12,952 45,616				105,495 $12,952$		8,223 105,495 12,952	49 50
26,332	572	$ 45,616 \\ 50 \\ 42,707 \\ 271 $	50 5,264	160	1,245	49,018 314 195,503 271	50 8,809	$ \begin{array}{r} 49,018 \\ 364 \\ 204,312 \\ 271 \end{array} $	52 53
		5,655 336 12,706				161,823 94,479 12,706	2,467	$ \begin{array}{r} 161,823 \\ 94,479 \\ 15,173 \end{array} $	55 56

2-3 EDWARD VII., A. 1903

No. 22.—Abstract of the Total Value of Goods Exported from the

		THE MINE.		THE FISHERIES.		Тне Го	OREST.	Animals and their Produce.	
Number.	COUNTRIES,	Produce.	Not Produce.	Produce.	Not Produce.	Produce.	Not Produce.	Produce.	Not Produce.
		\$	\$	\$	\$	\$.	\$	\$	\$
59 60 61	Turkey Uruguay U. S. of Colombia United States. Venezuela	33,145,856		11,139		87,660 8,475 15,517,528		128 5,139,262	
	Total, other Countries. Totals	33,739,945		65		17,264,266 32,119,429		5,319,351 59,161,209	

Coin and bullion to United States—(bullion, \$5,165; coin, \$1,630,287; to Newfoundland,
Grand total, exports......

SESSIONAL PAPER No. 11

Dominion of Canada, during the Fiscal Year ended June 30, 1902—Concluded.

MANUFACTURES. MISCELLANEOUS ARTICLES.	Totals.	
Produce. Produce. Not Produce.	Produce.	Grand Totals.
8 8 8 8	\$ \$	\$
23,041 7,581 2,943 15 6,024,373 3,858 1,942,504 1,146 297,020 60	23,041 95,241 23,295 66,567,784 3,858 10 2,994,448	23,310
3 8,037,527 2,084,256 1,306 298,792 75	5,105,754 5,828,460	80,934,214
5 18,462,970 2,372,438 32,599 321,651 196	06,019,763 13,951,101	209,970,864
ish West Indies, coin, \$24,333; to Great Britain	n, coin, \$2,000	1,669,422
		211,640,286

No. 23.—Summary Statement of Goods exported from the Dominion of Canada distinguishing Canadian Produce and Manufactures from those of other Countries, during the Fiscal Year ended June 30, 1902.

Articles.	GOO THE PRO CAN.	DUCK OF		PRODUCE	TOTAL EXPORTS.	
	Quantity.	Value.	Quantity.	Value.	Quantity.	Value.
THE MINE.		\$		\$		\$
Asbestus, first classtons. Second class" Third class"	3,509 $2,359$ $27,204$	368,983 97,191 665,028			3,509 2,359 27,204	368,983 $97,191$ $665,028$
Total asbestus	33,072	1,131,202			33,072	1,131,202
Coal tons. Chromite (chromic iron) " Felspar " Gold-bearing quartz, dust, nug-	1,817,534 1,327 5,870	4,867,088 16,944 14,623	55	67,172	1,849,600 1,327 5,925	4,934,260 16,944 14,814
gets, &c\$ Gypsum or plaster, crude tons.	268,480	19,668,015 273,335		16,589	268,480	19,684,604 273,335
Metals, viz.:— Copper, fine, contained in ore, matte, regulus, &c lbs. Copper, black or coarse, cement copper and copper	30,389,933	2,990,094			30,389,933	2,990,094
in pigs" Lead, metallic, contained in	683	268	650	63	1,333	331
ore, &c	30,613,704 200	889,310 8		51	30,613,704	889,310 59
matte or speiss	3,883,264	834,513			3,883,264	834,513
centrates, or other forms ozs. Silver, metallic, contained in ore, concentrates, &c	39 3,684,727	631 2,055,428	160	1,280	199 3,684,727	1,911 2,055,428
Mica, cut to sizes	540,228 111,385 345,323 229	124,855 42,268 75,167 20			540,228 111,385 345,323 229	124,855 42,268 75,167 20
Total mica	997,165	242,310			997,165	242,310
Mineral, pigment, iron oxides, ochres, &c lbs. Mineral water galls.	647,545 9,349			652	647,545 9,897	5,706 3,408
Oil, mineral, coal and kerosene, crude	1,525	125	12,807	847	14,332	972
Mineral, coal and kerosene, refined	953	200	2,962	374	3,915	580
Total oils	2,749	331	15,769	1,221	18,247	1,552
Ores, viz.;— Antimony	525,983 551 3,210	6,112	.1		525,983 552	2,170 1,303,901 6,142 123,271
Total ores	529,744	1,433,266	17	2,218	529,761	1,435,484
Phosphates tons.	70	1,880)		70	1,880

No. 23.—Summary Statement of Exports—Continued.

Articles.	GOO THE PRO CAN.	DUCE OF	Goo NOT THE OF CA	PRODUCE	TOTAL :	TOTAL EXPORTS.	
AMTOLES.	Quantity.	Value.	Quantity.	Value.	Quantity.	Value.	
THE MINT-Con.		\$	•	\$		\$	
Plumbago, crude ore and concentrates. cwt. Pyrites tons. Salt bush. Sand and gravel tons.	17,254 26,545 21,778 169,734	57,623 4,965	181,457	32,800	17,254 26,545 203,235 169,734	25.789 57,623 37,765 119,421	
Stone, ornamental, granite, marble, &c., unwrought " Building, freestone, limestone,	2,287				2,287	2,607	
&c., unwrought " For manufacture of grind- stones, rough "	251,238 814	127,293 7,260			251,238 814	127,293 7,260	
Total stone	254,339				254,339	137,160	
Other articles \$		174.908		21.417		196,325	
Total produce of the nine						35,091,228	
THE FISHERIES.							
Codfish, including haddock ling and pollock, fresh. lbs. Dry salted cwt. Wet salted "Pickled "Tongues and sounds. brls.	705,042 759,168 2,697 985 1,025	8,434 2,842	9,203	38,194	705,042 768,371 2,697 985 1,025	16,238 3,199,868 8,434 2,842 12,339	
Total codfish		3,201,527		38,194		3,239,721	
Mackerel, fresh	1,916,029 40,436 45,576	2,143			1,916,029 40,436 45,706	66,438 2,143 356,092	
Total mackerel		423,433		1,240		424,673	
Halibut, fresh lbs. Pickled brls.	1,352,455	55,580 22			1,352,455	55,580 22	
Herring, fresh or frozen lbs. Pickled brls. Canned lbs. Smoked "	30,460,256 79,444 261,160 3,560,334	293,652 9,941	113		30,460,256 79,557 261,160 3,560,334	149,881 294,024 9,941 75,410	
Total herring		528,884		372		529,256	
Sea fish, other, fresh. Lbs. pickled. Brls. preserved. Lbs.	861 2,607 485,289	32 13,190 23,028	2	14 - 208	861 2,609 487,789	32 13,204 23,236	
Total sea fish, other		36,250		222		36,472	
Oysters, fresh Brls. " preserved in caus Lbs.	458 26,002			1,197	458 39,162	1,533 2,585	
Fotal oysters		2,921	,	1,197		4,118	

No. 23.—Summary Statement of Exports—Continued.

ARTICLES.	THE PRO	GOODS, THE PRODUCE OF CANADA.		PRODUCE NADA.	TOTAL EXPORTS.	
	Quantity.	Value.	Quantity.	Value.	Quantity.	Value.
THE FISHERIES—Con.	•	\$		\$		\$
Lobsters, freshBrls.	35,573 10,154,587	365,194 2,149,395			35,573 10,154,587	365,194 2,149,395
Total lobsters		2,524,589				2,514,589
Bait—Clams or other Brls.	20,993	26,646			20,993	26,646
Salmon, fresh	2,100,351 4,468	511			2,100,351 4,468	196,896 511
" canned	49,302,654 41,483	5,012,738 187,114			49,302,654 41,521	5,012,738 187,556
Total salmon		5,397,259		442	•••••	5,397,701
Salmon or lake trout Lbs.	663,653	41,585			663,653	41,585
Fish, all other, fresh \$ pickled Brls.	1,629	1,263,011 7,977	103	317	1,732	1,263,011 8,294
Total fish, all other		1,270,988		317		1,271,305
Total fish		13,499,684		41,984		13,541,668
Fish oil, cod	189,966 15,686 58,826	4,963	3,022	810	192,988 15,686 58,826	55,721 4,963 20,714
Total fish oil	264,478	80,588	3,022	810	267,500	81,398
Furs or skins, the produce of fish or marine animals \$ Other articles,		538,530 24,492		982	*1	538,530 25,474
Total produce of the fisheries		14,143,294		43,776		14,187,070
O THE FOREST.						
Ashes, pot and pearl Brls.	1,781	45,476 418			1,781	45,476 418
" all other		87,904				87,904
'Total ashes		133,798				133,798
Bark for tanning	34,897 43,873	91,507			34,897 43,873	100,361 91,507 16
Ivory nuts, vegetable. \$ Knees and futtocks. No. Lathwood. Cords.	21,867 1,817	18,540 5,540			21,867 1,817	18,540 5,546
Logs, elm	6,978 5,805				6,978 5,805	54,245 32,604
11 oak 11	145 15,242	2,733			. 145 15,242	2,733 175,684
" spruce "	8,275	63,555			8,275	63,555
tamarack	39,311	237,009			39,311	237,009
Total logs	75,757	565,840			75,757	565,840
•						

No. 23.—Summary Statement of Exports—Continued.

Articles.	THE PRO	DDS, DDUCE OF ADA.	NOT THE	ODS, PRODUCE	TOTAL EXPORTS.	
TARTICUS.	Quantity.	Value.	Quantity.	Value.	Quantity.	Value.
THE FOREST—Con.		\$		\$		\$
Lumber, viz.: Battens \$		116,944				116,944
Basswood M. ft.	3,522	79,924			3,522	79,924
Butternut	34 66, 191	346 3,164,552		2,831	66,247	346
Spruce and other	242,636	7,451,148			242,636	3,167,383 7,451,148
Deals ends	15,273				15,273	472,015
Laths M. Palings	420,147 849	746,015 7,429			420,147 849	746,015 7,429
Pickets	59,976	87,270			59,976	87,270
Planks and boards M. ft. Joists M. ft.	934,082	12,568,991 2,848		1,854	934,197 236	12,570,849 2,848
Scantling	37,931	365,117			37,931	365,117
Shingles M.	781,160	1,525,386			781,160	1,525,386
Shooks— Box No.	3,839,933	97,430			3,839,933	97,430
Other \$		272,975				272,975
Total shooks		370,405				370,405
10002 500000						
				'		
Staves, standard M.	492	3,111			492	3,111
other and headings \$		297,936		1 405		297,936
All other lumber, N.E.S		256,705		1,491		258,196
Total lumber		27,516,142		6,180		27,522,322
Matal blocks		00 001				110 004
Match blocks \$ Masts and spars No.	1,967	32,601 7,965	5	350	1,972	32,601 8,315
Piling \$		208,479				208,479
Poles -						
Hop \$		478				478
Telegraph		1,248 $73,748$				1,248 73,748
Other		28,351				28,507
Total poles		103,825		156		103,981
2000 1000 00000000000000000000000000000		100,020				
Posts, cedar, tamrac and other \$		32,556				32,556
Shingle bolts of pine or cedar. Cords. Sleepers and railroad ties No.	38 868,800	182,198			38 968,800	182,198
Stave bolts Cords.	5,034	11,671			5,034	11,671
Timber, square, viz.: Ash Tons. Birch	3,065 10,597	43,934	220	2,994	3,065 10,817	43,934 107,861
Elm	13,117	104,867 $248,253$	220	43	13,119	248,296
Maple	266	3,000	69	961	266 15,379	3,000 356,913
Pine, red,	15,310 2,280	355,952 30,894	1	28	2,281	30,922
" white "	47,686	923,795			47,686	923,795
All other	3,997	56,884			3,997	56,884
Total timber, square	96,318	1,767,579	292	4,026	96,610	1,771,605

No. 23.—Summary Statement of Exports—Continued.

Articles.	Goo THE PRO CANA	DUCE OF	Goo NOT THE I OF CAS	PRODUCE	TOTAL]	Exports.
TENTIONEO	Quantity.	Value.	Quantity.	Value.	Quantity.	Value.
THE FOREST—Con.		\$		\$		\$
Wood, blocks and other, for pulp \$ Other articles of the forest		1,315,038 $25,679$		772		1,315,038 26,451
Total produce of the forest		32,119,429		11,484		32,130,913
ANIMALS AND THEIR PRODUCE,						
Animals—						
Horses, one year old or less No.	46 12,641 10,328	3,174 1,453,999 125,299	1,857	2,750 304,505	60 14,498 10,328	$5,924 \\ 1,758,504 \\ 125,299$
Cattle, one year old or less	174,145 5,778			35,811 60	174,364 5,786	19,574,331 84,079
Sheep, one year old or less	257,492 90,951	899,878 583,648	452	13,245	257,492 91,403	899,878 596,893
Poultry		38,686 11,890		382 11,050		39,068 22,940
Total animals		13,739,113		367,803		14,106,916
Bones Cwt. Butter Lbs. Cheese " Eggs Doz.	53,377 27,855,978 200,946,401 11,635,108	19,686,291	33,929 1,927,338 4,647	6,609 183,781 2,899	202,873,739	29,541 5,667,150 19,870,072 1,736,141
Furs, dressed. \$		21,440 1,775,438		2,123 17,421		23,563 1,792,859
Total furs		1,796,878		19,544		1,816,422
Grease and grease scraps . Lbs. Glue stock	186,141	10,919 17,699 60,401		23 305 4,078		10,942 $18,004$ $64,479$
Hides and skins, other than fur Horns and hoofs		1,659,195		34,046		1,693,241 5,983
Honey Lbs. Lbs.	15,703 319,076	1,544	5,400			2,104 28,560
Meats, viz. :—	107 041 900	10 100 050	9,099	5.50	105 045 900	10 162 505
Beef	105,841,366	414,095	143,481	7,378		12,163,505 421,473 241,485
Mutton	2,138,683	6,135			82,823	6,135 68,896
Pork	622,915	238,047		128	700,015	238,175 1,939
Game	19,254 8,644,916 1,594,370	1,786 881,578	40 6,014	613	8,650,930	1,791 882,191 135,975
Total meats		41,122,071		39,494		14,161,565
Oil :— Lard	44,929	4,492			44,929	4,492
Neat's foot and other animal, N.E.S.	11,020	2,202	177	118		118
Total oil, lard, &c	44,929	4,492		118	1	
*		-				

No. 23.—Summary Statement of Exports—Continued.

Articles.	THE PRO	ODS, ODUCE OF ADA.	NOT THE	PRODUCE	TOTAL	Exports.
	Quantity.	Value.	Quantity.	Value.	Quantity.	Value.
ANIMALS AND THEIR PRODUCE—Con.		\$		\$		\$ ets.
Sheep pelts No. Tails S	119,046	1 1 1 10			119,046	
Tallow Lbs.	223,878	11,164		20	224,003	1,156
Wool " Other articles	1,972,772	302,049	1,000 1,000	20 196 3,093	1,973,772	302,245
						262,987
Total animals and their produce		59,161,209		668,943		59,836,152
AGRICULTURAL PRODUCTS.						
Balsam \$		1,558				1,558
Cider Galls.	2,602 14,645	395				395
Flax Cwt.	19,040				14,040	143,531
Fruits, viz. : Apples dried Lbs	1,685,960	102,203	3,000	150	1,688,960	102,353
Apples, dried Lbs. green or ripe Brls.	516,215	1,586,808	179	514	516,394	1,567,322
Berries of all kinds \$ Canned or preserved				458 272		84,468 143,244
All other, N.E.S.				42,171		68,482
Total fruits		1,922,304		43,565		1,965,869
Grain and products of, viz. :						the state of the section of the sect
Barley Bush.	457,117 154,131	231,199				231,199
Beans	314,550	175,517	0.405.315		154,131	225,813 175,517
Indian corn	203,633	118,003	2,487,115	1,169,226	2,690,748	1,287,789
Oats	5,030,123	2,052,559	156,990	52,324	5,187,113	1,500 $2,104,883$
Pease, whole	1,805,430 196,349	1,582,764 $222,954$		8,822	1,817,454 196,349	1,591,586 222,954
Rye	399,280	240,290			804,013	484,073
Wheat	26,117,530 32,039	18,688,092 15,985	10,328,827		36,446,357 32,039	26,410,101 15,985
Other grain			13,389,689			32,751,400
BranCwt.	383,596	237,148	5	30	383,601	237,178
Flour of wheat Brls.	1,086,648	3,968,850	45	285	1,086,693	3,969,135
n rye n	2,906	9,821			2,906	9,821
Indian meal" Oatmeal"	1,451 $91,706$	4,369			1,451 91,706	4,369 344,332
Meal, all other	25,087	41,568			25,125	
Total flour and meal	1,207,798	4,368,940	83	841	1,207,881	4,369,781
Hay Tons	202,000	4,413,411 17,820	222	1,913		
Hops Lbs. Malt Bush	76,994 $6,125$	17,820 5,706	5,770	1,169	82,764 6,125	18,989 $5,706$
Maple sugar	1,206,628	91,024			1,206,628	91,024
Nuts. Lbs.	1,421 11,580	1,289 919	15,308	1,136	1,421 26,888	1,289 2,055
Seeds, viz. :—						
Clover Bush.	192,825	1,201,678	2,443	14,130	195,268	1,215,808
Flax " Grass "	868 107,765	963 88,193		1,013,004	676,201 107,851	1,013,967 88,240
All other \$	107,705	18,488		1,290	101,001	19,778
Total seeds		1,309,322		1,028,471		2,337,793
# 000 000 00 00 00 00 00 00 00 00 00 00						

No. 23—Summary Statement of Exports—Continued.

Articles.	THE PRO	DUCE OF	NOT THE	PRODUCE	TOTAL	Exports.
	Quantity.	Value.	Quantity.	Value.	Quantity.	Value.
AGRICULTURAL PRODUCTS—Con.		\$		\$		\$
Straw Tens. Tobacco, leaf Lbs. Trees, shrubs and plants	3,207 6,985	11,869 1,247 5,824	210,490	104,738		11,869 105,985 5,946
Vegetables, viz.:— Canned or preserved\$ PotatoesBush. Turnips" All other vegetables\$	1,330,452 1,145,278		3,102	6,479 1,579	1,333,554 1,145,278	116,513 689,860 113,707 83,471
Total vegetables		994,410		9,141		1,003,551
Vines, grape and other\$ Other articles		529 70,206		1,865		529 72,071
Total agricultural products		37,152,688		10,389,155		47,541,843
MANUFACTURES.						
Acid, sulphuric. Lbs. Agricultural implements. \$ Books, pamphlets, maps, &c. " Biscuits and bread. Cwt. Bricks M. Buttons. \$	3,356 669	1,044 1,814,730 130,416 29,213 5,581	37	6,070 49,461 934 3,211 202	3,393 773	1,044 $1,820,800$ $179,877$ $30,177$ $8,792$ 202
Candles Lbs. Carriages. No. parts of \$	240 214	60 17,332 27,003	25	91 7,165 473	1,005 269	151 24,497 27,476
Carts No. Waggons " Bicycles " parts of \$	306 112 9,784	9,022 9,085 312,835 85,768	38 133	6,893 2,479 3,297 9,460	150 9,917	15,915 11,564 316,132 95,228
Other vehicles No. Charcoal \$ Cement	213	19,694 7,347 1,359 75	59	17,220 1,238 13,165	272	36,914 8,585 14,524
Clay, manufactures of " Clothing and wearing apparel. " Coke Tons.	58,266	414 97,913 184,499	4	228 12,542 26	58,270	75 642 110,455 184,525
Cordage, ropes and twines. \$ Cotton fabrics Yds. Cottons, other \$ Cotton waste Lbs.	4,641,726 2,709,722	250,397 358,948 544,647 55,368	20,210	6,499 2,631 264,513 572	4,661,936	256,896 361,579 809,160 55,940
Drugs, chemicals and medicines, N.E.S. \$ Dye stuffs "		537,186 10,667		443,947 16,847		981,133 27,514
Extract of hemlock bark Brls. Explosives and fulminates of	6,059	72,240		10,537	6,059	11,758 72,240
all kinds Lbs. Felt, manufactures of \$ Fertilizers "	729,869	248,434 465 61,831	94,415	9,511 865 50	824,284	257,945 1,330 61,881
Fur, manufactures of		16,222 11,587 21,878		2,365 13,099		18,587 24,686 21,878
Gypsum or plaster, ground " Hats and caps " Household effects, N.E.S "	•••	10,150 $4,280$ $1,538,186$ $37,193$		8,989 54,659		10,150 13,269 1,592,845
India rubber, manufactures of.				5,038		37,193 327,610

No. 23.—Summary Statement of Exports—Continued.

Articles.	Goo THE PRO CANA	DUCE OF	Goo NOT THE I	PRODUCE	Total I	Exports.
	Quantity.	Value.	Quantity.	Value.	Quantity.	Value.
MANUFACTURESCon.		8		\$		\$
Iron and steel and manufac- tures of, viz.:—						
Stoves	694	7,707 109,558	11	$\frac{46}{6,955}$		7,753 116,513
Pig iron Tons.	113,388	1,118,437	50	850	113,438	1,119,287
Machinery, N.E.S \$ Sewing machines No.	962	379,887 20,642	112	180,562 3,278	1,074	560,449 23,920
Scrap iron or steel Cwt.	143,096	143,848	83,221	87,322	226,317	231,170
Hardware, N.E.S \$ Steel and manufactures of		79,248 601,454		17,740 $128,275$		96,988 729,729
Total iron and manufactures of		2,460,781				2,885,809
200011001110111111111111111111111111111						2,100,000
Jeweller's sweepings \$		39,066		973		40,039
Junk Cwt. Lamps and lanterns	13,417	26,625 3,185		900 1,457	13,717	27,525 4,642
				-,		-,
Leather, viz.:— Sole	8,371,564	1,617,332	100	33	8,371,664	1,617,365
Upper Boots and shoes \$	955,918	293,936 179,522	1,390	797 6,252		294,733
Harness and saddlery		119,128		3.204		185,774 122,332
Other manufactures of "				7,514		99,559
Total, leather, manufactures		2,301,963		17,800		2,319,763
Time		111 010		101		119.094
Lime		111,910		124		112,034
Ale and beer Galls.	4,519	2,357	7,362	8,953	11,881	11,310
Brandy			3,165	8,996	3,165	8,996
Gin	20	33	9,037 7,297	11,465 2,288		11,498 2,288
Whiskey	132,274	367,126	31,559	95,091	163,833	462,217
Wines Other spirits, N.E.S	4,157 33,613	4,338 24,382	9,297 3,606	40,091 6,671	13,454 37,219	44,429 31,053
Total liquors	174,583	398,236		173,555		
Zotał ilquois	111,000				210,000	
Metals, other than iron or steel. Cwt.	28,254	361,428		15,351	30,953	
Molasses Galls.			70,467	15,916	70,467	15,916
Musical instruments, viz.:-						201 200
Organs	7,683	394,189 68,832		$\frac{500}{10.082}$		394,689 78,914
Other \$		2,797		2,453		5,250
Total musical instruments		465,818		13,035		478,853
OakumCwt.	36			353		558
Oil cake "Galls	185,229 248,119	205,793 72,270	16,457	10,565	185,229 264,576	205,793 82,835
Photographs\$		3,742		627		4,369
RagsLbs.	5,687,175	1,561 85,968	803	38	5,687,978	1,561 86,006
Sails		25				25
Ships to other countries. No. and tons Soap. Lbs.	11—4,285 618,810	76,583 18,960		100,750 527	13 - 6,384 $625,328$	177,333 19,487

192

	GOO THE PRO CAN		GOO NOT THE OF CA		TOTAL	Exports.			
ARTICLES.									
	Quantity.	Value.	Quantity.	Value.	Quantity.	Value.			
MANUFACTURES— Con .		\$		\$		\$			
Stone, ornamental, viz.:— Granite, marble, &c		3.339		1 447		4,786			
Building, viz.:-Freestone,		20,408		.,					
limestone, &c				1 447		20,408			
Total stone and marble		23,747		1,447		25,194			
Sugar of all kinds, N.E.S. Lbs. Sugar-house syrup Galls.	279,306 46,760	7,947 $10,749$	78,281 45	2,260 22		10,207 $10,771$			
Tar		16,029 26,524		981 $71,723$		17,010 98,247			
Tobacco, viz— Cigars Lbs.	1,804	3,121	423	2,152	2,227	5,273			
Cigarettes	10,373	5,496		2,226	11,933	7,722			
Snuff Steins and cuttings	279,366	9,665	102,788	10,655	382,154	27 20,320			
All other, N.E.S	143,515			17,046		59,279			
Total tobacco	435,168	60,542	179,808	32,079	614,976	92,621			
Tow. Cwt. Vinegar Galls.	3,131 $2,410$	23,548 491	220	385	3,351 2,410	23,933 491			
Wall paper Rolls.	246,075	24,780	2,912	1,989	248,987	26,769			
Wood, viz.:									
Barrels, empty No. Household furniture \$	9,465	4,930 279 260	18,488	24,862 6.016	27,953	29,792 285,276			
Doors, sashes and blinds		303,649		38 37		303,687			
Matches and match splints Mouldings, trimmings and						51,704			
other house furnishings " Pails, tubs, churns and other				123		13,411			
Spool wood and spools		108,431				6,651 $108,529$			
Wood pulp						2,046,406 391,632			
Total manufactures of wood.		3,189,843		47,245		3,297,088			
Woollens \$ Other articles		59,930 1,526,564		21,559 441,360		81,489 1,967,924			
Total manufactures		18,462,970		2,372,438		20,835,408			
Total manufactures		10,102,0,0			*****				
MISCELLANEOUS ARTICLES.									
Coffee Lbs.	2,334	348		22,497 12,571	153,998	22,845			
Dried fruits, N.E.S	388	23	320,863 114,402	2,595	321,251 114,402	12,594 2,595			
Rice meal	2,278,220	20,546	1,532,716	280,351	2,278,220 1,532,716	20,546 280,351			
Other miscellaneous articles "		11,682		3,637		15,319			
Total miscellaneous		32,599		321,651	•••••	354,250			

No. 23.—Summary Statement of Exports—Continued.

Articles.	GOODS, GO THE PRODUCE OF NOT THE CANADA. OF C			TOTAL E	Exports.	
	Quantity.	Value.	Quantity.	Value.	Quantity.	Value.
BULLION AND COIN. Bullion, gold \$ " silver " Gold coin " Silver coin " Copper coin "			1	199 1,525,681 137,647		\$ 4,966 199 1,525,681 137,647 929
Total bullion and coin						1,669,422

RECAPITULATION.

Articles.	Goods, the Produce of Canada.	Goods, not the Produce of Canada.	Total.
•	\$	\$	\$
Produce of the mine " " fisheries " " forest Animals and their produce Agricultural products. Manufactures Miscellaneous articles.	59,161,209	143,654 43,776 11,484 668,943 10,389,155 2,372,438 321,651	35,091,228 14,187,070 32,130,913 59,830,152 47,541,843 20,835,408 354,250
Bullion and coin	196,019,763	13,951,101 1,669,422	209,970,864 1,669,422
Grand total, Exports	196,019,763	15,620,523	211,640,286

No. 24.—Comparative Statement showing the Quantity and Value of Goods exported from the Dominion of Canada, during the Fiscal Years ended June 30, 1901 and 1902, respectively.

Articles.		EAR ENDED 30, 1901.	Fiscal Yi June 3	EAR ENDED 0, 1902.
ZATIOZEO.	Quantity.	Value.	Quantity.	Value.
THE MINE.		\$		\$
Asbestus, first class	6,176 3,526 17,397	327,688 173,824 367,361	3,509 2,359 27,204	368,983 97,191 665,028
Total asbestus	27,099	868,873	33,072	1,131,202
Barytes, ground and unground Cwt. Coal Tons. Chromite (chromic iron) " Felspar Gold-bearing quartz, dust, nuggets, &c \$ Gypsum or plaster—crude Tons.	208 1,952,437 1,336 382 172,220	3,820 5,438,903 16,609 1,156 24,445,156 185,417	1,849,600 1,327 5,925 268,480	4,934,260 16,944 14,814 19,684,604 273,335
Metals, viz.:— Copper, fine, contained in ore, matte, regulus, &c Lbs. Copper, black or coarse, cement copper and copper in pigs " Lead, metallic, contained in ore, &c " " pig " Nickle, fine, contained in ore, matte or speiss Platinum, contained in concentrates, or other forms Ozs. Silver, metallic, contained in ore, concentrates, &c "	26,322,389 33,387 65,561,823 40,515 9,537,558 480 4,022,019	2,656,482 3,794 2,512,061 5,023 958,365 75 2,420,750	30,389,933 1,333 30,613,704 1,436 3,883,264 199 3,684,727	2,990,094 331 889,310 59 834,513 1,911 2,055,428
Mica, cut to sizes Lbs. Edges trimmed " Edges untrimmed " Ground "	376,144 112,625 405,771 84,718	60,522 19,491 66,835 2,740	540,228 111,385 345,323 229	124,855 42,268 75,167 20
Total mica	979,258	149,588	997,165	242,310
Mineral pigment, iron oxides, ochres, &c. Lbs. Mineral water Galls. Oil, mineral, coal and kerosene, crude refined refined "	754,277 7,717 26,965 8,854	7,732 3,769 1,286 1,801	647,545 9,897 14,332 3,915	5,706 3,408 972 580
Total oils	35,819	3,087	18,247	1,552
Ores, viz.:— Tons. Antimony Tons. Iron " Manganese " Other "	219 59,501 37 4,349	5,074 153,957 1,950 213,180	14 525,983 552, 3,212	$\begin{array}{c} 2,170 \\ 1,303,901 \\ 6,142 \\ 123,271 \end{array}$
Total ores	64,106	374,161	529,761	1,435,484
Phosphates . Tons. Plumbago, crude ore and concentrates . Cwt. Pyrites . Tons. Salt . Bush. Sand and gravel . '1ons.	6 27,463 22,146 156,122 197,065	120 40,109 54,347 30,362 108,509	70 17,254 26,545 203,235 169,754	1,880 25,789 57,623 37,765 119,421

No. 24.—Statement of Articles Exported from Canada, &c.—Continued.

Articles.		YEAR ENDING FISCAL YEAR ENDED JUNE 30, 1902.			
	Quantity.	Value.	Quantity.	Value.	
THE MINE—Con.		\$		\$	
Stone:— Ornamental, granite, marble, &c., unwrought Tons. Building, freestone, limestone, &c., unwrought For manufacture of grindstones, rough	1,799 198,571 571	4,967 119,136 3,936	2,287 251,238 814	2,607 127,293 7,260	
Total stone	200,941	128,039	254,339	137,160	
Other Articles		114,997	,	196,325	
Total products of the mine		40,331,314		35,091,228	
THE FISHERIES.				•	
Codfish, including haddock, ling and pollock, fresh Lbs. Codfish, dry salted Cwt. wet salted " pickled " tongues and sounds Brls.	327,551 733,566 4,939 123 2,077	8,357 2,763,360 19,694 1,090 16,732	705,042 768,371 2,697 985 1,025	16,238 3,199,868 8,434 2,842 12,339	
Total codfish		2,809,223		3,239,721	
Mackerel, fresh. Lbs. " canned " pickled. Brls.	380,336 3,513 40,530	18,134 249 283,157	1,916,029 40,436 45,706	66,438 2,143 356,092	
Total mackerel		301,531		424,673	
Halibut, fresh. Lbs. " pickled Brls. Herrings, fresh or frozen Lbs. " pickled Brls. " canned Lbs. " smoked "	719,250 10,755,420 71,215 22,025 2,146,751	34,099 106,579 259,731 823 51,627	1,352,455 1 30,460,256 79,557 261,160 3,560,334	55,580 22 149,881 294,024 9,941 75,410	
Total herrings		418,760		529,256	
Sea fish, other, fresh . Lbs. pickled . Brls. preserved . Lbs.	51,916 14,282 19,901	852 5 7 ,763 752	861 2,609 487,789	32 13,204 23,236	
Total, sea fish, other		59,367		36,472	
Oysters, fresh. Brls. Preserved in cans. Lbs.	559 42,360	1,723 2,653	458 39,162	1,533 2,585	
Total oysters	• • • • • • • • • • • • • • • • • • • •	4,376		4,118	
Lobsters, fresh	49,503 11,178,647	301,447 2,283,930	35,573 10,154,587	365,194 2,149,395	
Total lobsters	,	2,585,377		2,514,589	
Bait, fish Brls. Clams or other	116 6,659	345 19,116	20,993	26,646	
Total bait		19,461		26,646	
17 ' 101					

No. 24.—Statement of Articles Exported from Canada, &c.—Continued.

Articles.		L YEAR ENDED FISCAL YEAR ENDER JUNE 30, 1901. FISCAL YEAR ENDER JUNE 30, 1902.		
ANTAOMIS	Quantity.	Value.	Quantity.	Value.
THE FISHERIES—Continued.		\$	`	\$
Salmon, fresh. Lbs. Smoked " Canned " Pickled Brls.	1,569,678 370,156 35,343,469 8,068	141,628 41,327 2,889,482 78,661	2,100,351 4,468 49,302,654 41,521	196,896 511 5,012,738 187,556
Total salmon		3,151,098		5,397,701
Salmon or lake trout. Lbs.	925,898	43,222	663,653	41,585
Fish, all other, fresh\$ PickledBrls.	3,354	1,213,643 15,641	1,732	1,263,011 8,294
Total fish, all other		1,229,284		1,271,305
Total fish		10,655,808		13,541,668
Fish oil, cod. Galls. Seal. " Whale "	162,260 18,603 285	$\begin{array}{c} 42,370 \\ 5,817 \\ 120 \end{array}$	192,988 15,686	55,721 4,963
Other	1,502	1,371	58,826	20,714
Total fish oil	182,650	49,678	267,500	81,398
Furs or skins, the produce of fish or marine animals		552,906 24,931		538,530 25,474
Total produce of the fisheries		11,283,323		14,187,070
THE FOREST.				
Ashes, pot and pearl Brls. Leached \$ All other "	1,538	48,718 2,580 69,196	1,781	45,476 418 87,904
Total ashes	,	120,494		133,798
Bark for tanning. Cords. Firewood. " Ivory nuts, vegetable. \$	17,037 44,251	62,024 90,905 89	34,897 43,873	100,361 91,507 16
Knees and Futtocks. No. Lathwood	16,593	11,556	21,867 1,817	18,540 5,546
bolts"	5,699	15,926		
Elm. M. ft. Hemlock. " Oak. " Pine " Spruce "	26,818 20,217 7,657 31,381 32,362 77	193,749 95,616 122,396 285,798 235,826 663	6,978 5,805 145 15,242 8,275	54,245 32,604 2,733 175,684 63,555
Tamarack " All other "	19,278	121,563	39,311	237,009
Total logs	137,790	1,055,611	75,757	565,840
Lumber, viz.: \$ Battens \$ Basswood M. ft Bntternut "	3,036 11,715	135,693 56,899 345,324	3,522	116,944 79,924 346

No. 24.—Statement of Articles Exported from Canada, &c.—Continued.

			1		
Articles.	FISCAL YI JUNE 30				
	Quantity.	Value.	Quantity.	Value.	
THE FOREST—Continued.		\$		\$	
Lumber—Con. Deals, pine	70,992 338,593 26,108 22	2,857,822 8,174,304 681,384 . 946	66,247 242,636 15,273	3,167,383 7,451,148 472,015	
Laths M. Palings " Pickets " Planks and boards M. ft. Joists " Scantling. " Shingles. M.	$\begin{array}{c} 308,525 \\ 8,166 \\ 10,034 \\ 737,187 \\ 1,124 \\ 40,951 \\ 623,419 \end{array}$	504,514 33,799 67,380 9,400,469 10,679 378,574 1,146,150	420,147 849 59,976 934,197 236 37,931 781,160	$746,015 \\ 7,429 \\ 87,270 \\ 12,570,849 \\ 2,848 \\ 365,117 \\ 1,525,386$	
Shooks, box. No. s	1,680,350	137,645 238,753	3,839,933	97,430 272,975	
Total shooks		376,398		370,405	
Staves, standard M. " other and headings	7,030	38,706 401,377	492	3,111 297,936	
All other lumber, N.E.S \$		358,755		258,196	
Total, lumber		24,969,173		27,522,322	
Match blocks S Masts and spars No. Piling S	404	21,528 3,374 104,626	1,972	32,601 8,315 208,479	
Poles, hop " " " hoop. " " telegraph " " other. "		1,463 1,765 52,076 13,416		478 1,248 73,748 28,507	
Total, poles		68,720		103,981	
Posts, cedar, tamarac and other. \$ Shingle bolts, of pine or cedar Cords Sleepers and Railroad Tres. No. Stave bolts. Cords	931 839,275 3,223	38,065 1,931 152,946 7,217	38 868,800 5,034	32,556 88 182,198 11,671	
Timber, square, viz.:— Ash	4,383 25,538 15,688 1,030 15,787 8,433 50,645 11,994	58,759 223,380 273,579 13,219 317,286 143,530 916,452 175,769	10,817 13,119 266	43,934 107,861 248,296 3,000 356,913 30,922 923,795 56,884	
Total timber, square.	133,498	2,121,974	96,610	1,771,605	
Wood, blocks and other, for pulp\$ Other articles of the forest		1,397,019 33,608		1,315,038 26,451	
Total, products of the forest		30,276,180		32,130,913	

2-3 EDWARD VII., A. 1903

No. 24.—Statement of Articles Exported from Canada, &c.—Continued.

	1		}	
	FISCAL YI JUNE 3	EAR ENDED 0, 1901.	FISCAL YEAR ENDED June 30, 1902.	
ARTICLES.				
	Quantity.	Value.	Quantity.	Value.
ANIMALS AND THEIR PRODUCE.		\$		\$
Animals, viz.:-	40	4.080	00	~ 004
Horses, one year old or less	8,777	4,070 $1,071,831$	14,498	5,924 1,758,504
Cattle, one year old or less	21,524	287,474	10,328	125,299
Swine	147,613 944	8,781,386 8,301	174,364 5,786	10,574,331 84,079
Sheep, one year old or less	314,855	1,097,317	257,492	899,878
over one year old	80,093	531,414 67,913		596,893 39,068
Other		59,905		22,940
Total, animals		11,909,611		14,106,916
BonesCwt.	53,351	90 000	K9 977	90 541
ButterLbs.	16,656,279	38,868 $3,355,197$	53,377	29,541 5,667,150
Cheese. "Eggs Doz.	200,314,432 11,363,914	21,123,251 1,692,296	$\begin{bmatrix} 202,873,739 \\ 11,639,755 \end{bmatrix}$	19,870,072 1,736,141
Eggs		1,052,250	11,000,100	1,750,141
Furs, dressed\$		35,558		23,563
ıı undressed		1,077,005		1,792,859
Total, furs		1,112,563		1,816,422
Grease and grease scraps Lbs.	815,940	32,368	186,991	10,942
Glue stock \$		17,442		18,004
Hair		2,200,782		64,479 $1,693,241$
Horns and hoofs. Honey Lbs.	96 970	9,234	•	5,983 2,104
Lard "	26,276 847,211	2,748 58,643		28,560
Meats, viz.:—	100 044 470	11 407 400	107 045 000	10 100 505
Bacon	103,044,459 9,859,786	11,497,480 820,337	4,470,894	12,163,505 421,473
Hams.	2,537,508	285,784	2,142,582	241,485
Mutton	76,875 879,422	5,712 59,944		6,135 68,896
Poultry, dressed or undressed \$		141,522		238,175
Game, " Lbs.	866,228	1,562 89,096		1,939 1,791
Canned "	3,754,009	423,045	8,650,930	882,191
All other, N.E.S.	3,653,722	332,580	1,715,835	135,975
Total, meats		13,657,062		14,161,565
Oil:— Lard	5,774	713	44,929	4,492
Neat's foot and other animal, N.E.S	5,774	(15	177	118
Total, oils, lard, etc	5,774	713	45,106	4,610
Sheep, pelts	109,277	38,239	119,046	36,850
Tails \$		1,183		1,156
Tallow Lbs. Wool	1,828,580	95,186 197,581	$\begin{bmatrix} 224,003 \\ 1,973,772 \end{bmatrix}$	11,184 302,245
Other articles.	1,152,661	142,078		262,987
Total animals and their produce		56,299,282		59,830,152
Total allimais and meil produce				0,,000,100

No. 24.—Statement of Articles Exported from Canada, &c.—Continued.

Articles.	FISCAL YE. JUNE 30			
THITCHES	Quantity.	Value.	Quantity.	Value.
AGRICULTURAL PRODUCTS.		\$	1	\$
Balsam. \$ Cider. Galls. Flax. Cwt.	10,035 32,140	391 2,534 235,080	2,602	1,558 395 143,531
Fruit, viz.:— Apples, dried Lbs. Apples, dried Brls. Berries, of all kinds \$ Canned or preserved " All other, N.E.S. "	4,328,069 678,670	191,386 1,483,048 113,824 181,829 72,106	516,394	102,353 1,567,322 84,468 143,244 68,482
Total fruits		2,042,193		1,965,869
Grain and products of, viz.:— Barley. Bush. Beans. " Buckwheat. " Indian coru. " canned. \$	2,490,403 310,654 429,334 12,220,975	1,173,219 418,810 227,717 5,507,245	154,131 314,550	231,199 225,813 175,517 1,287,789 -1,500
canned	10,122,262 3,674,113 201,148 1,169,006 18,936,252 4,190	3,103,575 2,490,931 193,154 708,156 13,622,930 1,954	5,187,113 1,817,454 196,349 804,013 36,446,357 32,039	2,104,883 1,591,586 222,954 484,073 26,410,101 15,985
Total grain	49,558,337	27,477,691	48,099,871	32,751,400
Bran Cwt.	351,375	243,215	383,601	237,178
Flour of wheat. Brls. " rye. " Indian meal. " Oatmeal. " Meal, all other. "	1,121,901 8 676 151,851 18,854	4,030,746 45 1,719 467,807 31,402	2,906 1,451 91,706	3,969,135 9,821 4,369 344,332 42,124
Total flour and meal	1,293,290	4,531,719	1,207,881	4,369,781
Hay Tons. Hemp. Cwt. Hops. Lbs. Malt. bush. Maple sugar. Lbs. " syrup. Galls.	252,979 100 181,373 4,087 899,819 2,615	2,097,902 989 37,970 3,563 71,879 2,411	82,764 6,125	4,415,324 18,989 5,706 91,024 1,289
Nuts Lbs.	61,564	3,817	26,888	2,055
Seeds :— Bush. Clover Bush. Flax " Grass. " All other. \$	77,390 168,743 58,303	549,117 257,377 46,717 13,248	195,268 676,201 107,851	1,215,808 1,013,967 88,240 19,778
Total seeds		866,459		2,337,793
Straw Tobacco, leaf Lbs. Trees, shrubs and plants \$	11,293 321,780	39,150 240,319 6,460	217,475	11,869 105,985 5,946
			- 1	

2-3 EDWARD VII., A. 1903

No. 24.—Statement of Articles Exported from Canada, &c.—Continued.

Articles.		FISCAL YEAR ENDED June 30, 1901.		FISCAL YEAR ENDED June 30, 1902.	
	Quantity.	Value.	Quantity.	Value.	
AGRICULTURAL PRODUCTS—Con.		\$		\$	
Vegetables, canned or preserved \$ Potatoes. Bush Turnips. "	891,154 916,340	43,566 366,410 96,486	1,333,554	116,513 689,860 113,707	
All other vegetables \$ Total vegetables				83,471 1,003,551	
Vines, grape and other \$	1	153		529	
Other articles Total agricultural products				72,071	
MANUFACTURES.					
Acid, sulphuric	75,677	1,749,565		1,044 $1,820,800$	
Books, pamphlets, maps, &c	6,611 878	29,166 6,823	773	179,877 30,177 8,792	
Buttons. \$ Candles. Lbs. Carriages. No.	500 232	20,031	1,005 269	202 151 24,497	
r parts of. \$ Carts. No. Waggons. " Bicycles No.	242 87 10,621	6,814	427 150	27,476 $15,915$ $11,564$ $316,132$	
" parts of. \$ Other vehicles. No. Charcoal \$	445	58,271	272	95,228 36,914 8,585	
Cement		5,193 10 1,341		$ \begin{array}{r} 14,524 \\ 75 \\ 642 \end{array} $	
Clothing and wearing apparel. Coke	1	664,111 192,910 175,026	58,270	$110,455 \\ 184,525 \\ 256,896$	
Cotton fabrics. Yds. Cottons, other. \$ Cotton waste. Lbs		200,523	2,729,740	361,579 809,160 55,940	
Drugs, chemicals and medicines, N.E.S. \$ Dye stuffs. " Electrotypes"		685,410 8,436 9,872		981,133 27,514 11,758	
Extract of hemlock bark	978,169	244,715 11,670	824,284	$72,240 \\ 257,945 \\ 1,330$	
Fertilizers. Fur, manufactures of. Glass and glassware, N.E.S Grindstones, manufactured.		14,579 19,068		61,881 18,587 24,686 21,878	
Gypsum or plaster, ground. Hats and caps. Household effects, N.E.S.		38,304 25,476 12,596 1,212,728		$ \begin{array}{r} 21,878 \\ 10,150 \\ 13,269 \\ 1,592,845 \end{array} $	
Ice		32,667 156,439		37,193 327,610	
Iron and steel and manufactures of, viz.:— Stoves	957	8,908 106,579		7,753 116,513	
Pig iron. Toni Machinery, N.E.S. \$ Sewing machines. No.	834	131,131 659,299 19,005	113,438	$1,119,287 \\ 560,449 \\ 23,920$	
Scrap iron or steel	162,217	140,603	226,317	231,170	

No. 24.—Statement of Articles Exported from Canada, &c.—Continued.

Articles.		L YEAR ENDED FISCAL YEAR ENDED JUNE 30, 1901.			
	Quantity.	Value.	Quantity.	Value.	
MANUFACTURES—Continued.		\$		\$	
Iron and steel—Con.		124,455 607,426		96,988 729,729	
Total manufactures of iron and steel		1,797,406		2,885,809	
Jewellers' sweepings\$ JunkCwt. Lamps and lanterns\$	32,511	34,202 71,446 3,460	13,717	40,039 27,525 4,642	
Leather, viz.:— Sole. Lbs. Upper "Boots and shoes \$ Harness and saddlery " Other manufactures "	7,732,874	1,975,383 223,588 136,943 117,290		1,617,365 294,733 185,774 122,332 99,559	
Total manufactures of leather		2,453,204	•••••	2,319,763	
Lime \$. 83,514		112,034	
Liquors, viz.:— Ale and beer.	14,419 5,685 7,504 8,156 161,729 7,079 18,487	12,884 8,800 9,620 3,568 440,688 21,703 24,350	11,881 3,165 9,057 7,297 163,833 13,454 37,219	11,310 8,996 11,498 2,258 462,217 44,429 31,053	
Total liquors	223,059	521,613	245,906	571,791	
Metals, other than iron and steel. Cwt. Molasses	21,536 74,576	175,915 16,845	30,953 70,467	376,779 15,916	
Musical instruments, viz.:— Organs	8,144 527	458,506 90,695 6,319		394,689 78,914 5,250	
Total musical instruments		555,520		478,853	
Oakum. Cwt. Oil cake. " Oil, N.E.S. Galls. Photographs. \$ Plumbago, manufactures of. " Rags. Lbs. Sails \$ Ships sold to other countries. No. and Tons. Soap. Lbs. Starch	27 176,712 53,658 	173 183,347 20,772 4,640 7,754 47,597 105 66,468 28,628 24,476	98 185,229 264,576 	558 205,793 82,835 4,369 1,561 86,006 25 177,333 19,487 1,377	

2-3 EDWARD VII., A. 1903

No. 24.—Statement of Articles Exported from Canada, &c.—Continued.

	1			
Articles.		FISCAL YEAR ENDED JUNE 30, 1901. FISCAL YEAR ENDED JUNE 30, 1902.		
	Quantity.	Value.	Quantity.	Value.
MANUFACTURES—Continued.		\$		\$
Stone, ornamental, viz.: Granite, marble, &c		1,672		4,786
Stone, building, viz.: Freestone, limestone, &c		14,473		20,408
Total stone and marble		16,145		25,194
Sugar of all kinds, N.E.S. Lbs. Sugar house syrup. Galls Tar \$ Tin, manufactures of "		43,234 20,228 23,571 59,151	357,587 46,805	10,207 10,771 17,010 98,247
Tobacco, viz.: Cigars Lbs. Cigarettes " Snuff " Stems and cuttings " All other, N.E.S "	30,238 21,357 403,252 473,904	16,455 1,728 17,736 137,505	2,227 11,933 110 382,154 218,552	5,273 5,722 27 20,320 59,279
Total tobacco	. 928,751	173,424	614,976	92,621
Tow			2,410	23,933 491 26,769
Wood, viz.: Barrels, empty No. Household furniture \$ Doors, sashes and blinds. Matches and match splints. Mouldings, trimmings and other house fur-	35,520	241,826 194,168 89,130		29,792 285,276 303,687 51,704
Pails, tubs, churns and other hollow wooden-		12,205		13,411
waro Spool wood and spools Wood pulp Other manufactures of.		17,258 92,683 1,938,246 389,857		$\begin{array}{c} 6,651 \\ 108,529 \\ 2,046,406 \\ 391,632 \end{array}$
Total wood manufactures		3,005,671		3,237,088
Woollens		76,556 1,483,130		81,489 1,967,924
Total manufactures		17,751,350		20,835,408
MISCELLANEOUS ARTICLES.				
Coffee Lbs. Dried fruits, N.E.S. " Rice " Rice meal " Tea " Other miscellaneous articles \$	62,770 61,648 207,603 1,750,513 1,425,616	$\begin{array}{c} 3,413 \\ 5,692 \\ 25,541 \end{array}$	153,998 321,251 114,402 2,278,220 1,532,716	22,845 12,594 2,595 20,546 280,351 15,319
Total miscellaneous articles		351,966		354,250
Bullion and coin		1,978,489		1,669,422
Grand total		196,487,632		211,640,286

No. 24.—Statement of Articles Exported from Canada, &c.—Continued.

Articles.		EAR ENDED JUNE 30, 1902.		
	Quantity.	Value.	Quantity.	Value.
RECAPITULATION.		8		\$
Produce of the mine	1	10,730,999		35,091,228 14,187,070 32,130,913
Animal and other produce		56,299,282 38,568,052		59,830,152 47,541,843 20,835,408
Miscellaneous articles		351,966		354,250 209,970,864
Bullion and coin				1,669,422
Grand total				211,640,286

No. 25.—Statement of the Quantities and Value of the Principal Articles exported from Canada to Countries comprised within the British Empire, and also to all other Countries, during the Fiscal Year ended June 30, 1902.

	Fisca	AL YEAR END	ed June 30,	1902.
Articles.	British .	Empire.	All other C	Countries.
	Quantity.	Value.	Quantity.	Value.
THE MINE.		8		\$
Asbestus—first class . Tons. " second class . " third class . " Coal . " Chromite (chromic iron) . " Felspar . " Gold-bearing quartz, dust, nuggets, &c " **Second class . " **Gold-bearing quartz, dust, nuggets, &c	867 507 2,714 188,252 1,096 98	119,888 23,865 57,721 455,648 14,400 392 985	2,642 1,852 24,490 1,661,348 231 5,827	$249,095 \\ 73,326 \\ 607,307 \\ 4,478,612 \\ 2,544 \\ 14,422 \\ 19,683,619$
Gypsum or plaster, crude. Tons. Metals, viz. — Copper, fine, contained in ore, matte, regulus, &c	2,766,671	340,712	268,480 27,653,182	273,335 2,648,382
Copper, black or coarse, cement, copper and copper in pigs. Lead, metallic, contained in ore, &c	589,720 200 438,638	8	1,333 30,023,984 1,236 3,444,626	$ \begin{array}{r} 331 \\ 869,810 \\ 51 \\ 745,422 \end{array} $
Platinum, contained in concentrates, or other forms. ozs. Silver, metallic, contained in ore, concentrates, &c Mica—cut to sizes. Lbs.	49,998		199 3,684,727 490,230	1,911 2,055,428 101,541
medges trimined	45,230 20,160 40,320 459 13,882	5,070 567 180 922	66,155 325,143 229 607,225 9,438 450	17,651 70,097 20 5,139 3,228
Ores, viz.:— " Antimony. Tons. " Iron " " Manganese. " " Other. " Phosphates. " Plumbago, crude ore and concentrates. Cwt. Pyrites. Tons.	3,800 14 178	7,180	2,984 14 522,183 538 3,034 70 17,254 26,545	296 2,170 1,298,101 5,942 116,091 1,880 25,789 57,623
Salt	78,311 246 27	15,777 542 475	124,924 169,488 2,260	21,988 118,879 2,132
Granite, marble, &c., unwrought	12	35 23,845	251,226 814	127,258 7,260 172,480
Produce of the mine, Canadian		1,207,629 23,389		33,739,945 120,265
Total mine THE FISHERIES.		1,231,018		33,860,210
Codfish, including haddock, ling and pollock, fresh Lbs. Codfish, dry salted	275,655 15 753 56	85 2,055	232	16,238 2,077,231 8,349 787 12,052

No. 25.—Statement of Articles Exported from Canada, &c.—Continued.

	Fisca	AL YEAR END	ED JUNE 30,	1902.		
Articles.	British	Empire.	All other	All other Countries.		
	Quantity.	Value.	Quantity.	Value.		
THE FISHERIES—Con.		\$		\$		
Mackerel, fresh			1,916,029	66,438		
" canned " " " pickled Brls.	576 7,967	50 64,339	39,860 37,739	2,093 291,753		
Halibut, freshLbs.	2,407	144	1,350,048	55,436		
n pickled Brls. Herring, fresh or frezen Lbs.	5,285	140	30,454,971	$\frac{22}{149,741}$		
pickled. Brls. canned. Lbs.	41,149 10,696		38,408 250,464	124,287 9,731		
n smoked	717,318		2,843,016	60,550		
Sea fish, other, fresh	393	1,826	$861 \\ 2,314$	$\frac{32}{11,378}$		
preserved Lbs.	35,617	2,316	452,172	20,920		
Oysters, fresh	195	610	$ \begin{array}{r} 263 \\ 39,162 \end{array} $	923 2,585		
Lobsters, fresh. Brls. Lbs.	4,225,385	1,009 895,755	35,473 $5,929,202$	364,185 1,253,640		
Bait, clams or other Brls.			20,993	26,646		
Salmon, fresh	811,650 4,040	63,335 466	1,288,701 428	133,561 45		
" canned "	48,563,578	4,958,769	739,076	53,969		
Salmon, pickled	1,823	18,043	39,698 663,653	169,513 41,585		
Fish, all other:— Fresh	94	223 494	1,638	1,262,788 7,800		
Fish oil :— Cod	23,636	6,638	169,352	49,083		
Seal	11,111	3,530	4,575	1,433		
Other	57,848	20,441	978	273		
animals \$		532,928		5,602		
•				23,904		
Produce of the fisheries, Canadian Foreign		7,874,340 8,157		6,268,954 35,619		
Total fisheries		7,882,497		6,304,573		
THE FOREST.						
Ashes:—						
Pot and pearl Brls. Leached \$	1,598	41,577	183	3,899 418		
All other	1 000	54	00.00	87,850		
Bark for tanning	1,250	5,276	33,647 43,859	95,085 91,428		
Ivory nuts, vegetable\$			21,867	16 18,540		
Knees and futtocks No. Lathwood Cords.			1,817	5,546		
Logs:— Elm. M. ft.	309	2,827	6,669	51,418		
Hemlock	48	403	5,757	32,201		
Oak " Pine "	148	3,232	145 15,094	2,733 $172,452$		
Spruce	79	720 10	8,196	62,835		
Tamarack	851	9,508	38,460	227,501		
Lumber, viz. :— Battens		93,901		23,043		
Basswood. M. ft.	556	16,754	3,964	63,170		

2-3 EDWARD VII., A. 1903

No. 25.—Statement of Articles Exported from Canada, &c.—Continued.

	Fisc	AL YEAR END	DED JUNE 30,	1902		
Articles.	British	Empire.	All other Countries.			
	Quantity.	Value.	Quantity.	Value.		
THE FOREST—Con.		\$		\$		
Lumber—Con.						
Butternut			34	346		
Deals, pineSt. hund.	62,700	3,026,323	3,547	141,060		
" spruce and other " Deal ends "	$ \begin{array}{c c} 213,970 \\ 14,273 \end{array} $	6,559,973 449,021		891,175		
Laths	4,702	9,151	1,000 $415,445$	22,994 736,864		
Palings	126	1,236	723	6,193		
Pickets	1,332	20,371	58,644	66,899		
Planks and boards M. ft.	164,773	2,092,581	769,424	10,478,268		
Joists			236	2,848		
Scantling.	21,478		16,453	166,676		
Shingles. M. Shooks, box. No.	9,315 $2,551,678$		771,845 $1,288,255$	1,508,499		
other\$	2,001,010	163,797	1,200,200	109,178		
Staves, standard	140		352	2,399		
other and headings\$		70,660		227,276		
All other lumber, N.E.S		108,795		149,401		
Match blocks		2,509	1 200	30,092		
Masts and spars No. Piling	592	4,623 1,035	1,380	3,692 $207,444$		
Poles:		1,000	****	201,444		
Hop				478		
Hoop		463		785		
Telegraph		10.100		73,748		
Other		10,192		18,315		
Posts, cedar, tamarack and other			38	32,556 88		
Sleepers and railroad ties No.	33,343	13,853	835,457	168,345		
Stave boltsCords.			5,034	11,671		
Timber, square, viz. :-		40.04=	00	24.		
Ash Tons.	3,027	43,317	38	617		
Birch	10,701 13,016	106,677 246,068	116 103	1,184 2,228		
Maple	266			29220		
Oak	15,280		99	1,254		
Pine, red	2,105	27,689		3,233		
white	46,446		1,240	17,048		
All other	2,386	41,587 120,445	1,611	15,297		
Wood, blocks and other, for pulp		19,532		1,194,593 6,919		
		10,002				
The forest, Canadian		14,855,153	,	17,264,266		
in Foreign		6,952		4,532		
Total forest		14,862,115		17 969 709		
Total forest		14,002,110		17,268,798		
ANIMALS AND THEIR PRODUCE.						
Animals:—	1	200	50	F 077		
Horses, one year old or less	10,799	50 1,111,535	59 3,699	5,874 646,969		
Cattle, one year old	10,799	1,111,535	10,323	125,116		
over one year old	151,234	9, 825, 999	23,130	748,332		
Swine	75	325	5,711	83,754		
Sheep, one year old or less	22,773	96,177	234,719	$803,70_{1}$		
over one year old	75,145		16,258	141,072		
Poultry\$ Other.		3,548		35,520 $22,841$		
O MAROLE	(***********	33		22,01		

No. 25.—Statement of Articles Expoeted from Canada, &c.—Continued.

	1									
	Fisca	FISCAL YEAR ENDED JUNE 30, 1902.								
ARTICLES.	British Empire. All other Countr									
	Quantity.	Value.	Quantity.	Value.						
ANIMALS AND THEIR PRODUCE—Con.		\$		\$						
Bones Cwt. Butter Lbs. Cheese " Eggs Doz. Furs : Furs :	18 27,460,129 202,752,978 11,374,988	5,591,729 19,853,104	429,778 120,761	75,421 16,968						
Dressed. \$ Undressed. " Grease and grease scraps. Lbs. Glue stock. \$	105,798	2,425	81,193	15,579						
Hair Hides and skins, other than fur. Horns and hoofs. Honey Lbs.	6,317	15,664 34,726 59 614		48,815 1,658,515 5,924 1,490						
Meats, viz.:	171,061	12,780	207,069	15,780						
Bacon	$ \begin{array}{c} 105,491,567 \\ 4,416,376 \\ 2,115,619 \\ 71,162 \\ 735,413 \end{array} $	238,062 4,957	54,518	4,112 3,423 1,178						
Poultry, dressed or undressed. \$ Game " " " Tongues. Lbs.	19,294 8,632,498			8,667 856						
All other, N.E.S	1,446,713	111,187	18,432 269,122	1,872 24,788						
Neat's foot and other animal, N.E.S. Sheep pelts. No. Tails. \$	6	3	177 119,040	118 36,847 1,156						
Tallow Lbs. Wool " Other articles \$	195,584 87,005		28,419 1,886,767	1,100 288,670 145,261						
Animals and their produce, Canadian		53,841,858 214,870		5,319,351 454,073						
Total animals		54,056,728		5,773,424						
AGRICULTURAL PRODUCTS. Balsam				1,558						
Cider. Galls. Flax Cwt. Fruit, viz.:	2,562	385	14,645	143,531						
Apples, dried Lbs. " green or ripe Brls. Berries of all kinds \$ Canned or preserved "	125,114 498,582	1,516,250 105 125,631	1,563,846 17,812	94,103 51,072 84,363 17,613						
All other, N.E.S "Beans. Bush. Barley "Buckwheat. "Buc	12,954 347,668 147,620	18,062 15,917 173,878 79,094	141,177 109,449 166,930	50,420 209,896 57,321 96,423						
Indian corn	2,418,238 4,813,497 1,470,816	1,151,241 840 1,960,992 1,201,918	272,510 373,616 346,638	$ \begin{array}{r} 136,548 \\ 660 \\ 143,891 \\ 389,668 \end{array} $						
Rye	169,161 735,944 33,371,886	190,262 443,225 24,102,120	27,188 68,079 3,074,471	32,692 40,848 2,307,981						

2-3 EDWARD VII., A. 1903

No. 25.—Statement of Articles Exported from Canada, &c.—Continued.

	4			
	Fisc	AL YEAR END	DED JUNE 30,	1902.
Articles,	British	Empire.	All other	Countries.
	Quantity.	Value.	Quantity.	Value.
AGRICULTURAL PRODUCTS—Con.		\$		\$
Other grain. Bush Bran. Cwt Flour of wheat Brls	103,127 1,066,440 2,906	82,231 3,898,148 9,821	19,191 280,474 20,253	5,756 154,947 70,987
Indian meal " Oatmeal " Meal, all other " Hay Tons Hops Lbs	1,426 89,676 19,682 357,345 77,442	335,386 34,594 3,831,715	5,443 77,462	82 8,946 7,530 583,609 1,091
Malt. Busl Maple Sugar Lbs. " Syrup. Galls Nuts Lbs.	5,980 12,102 494 3,100	5,590 1,131 - 427 222	1,194,526 927 23,788	116 89,893 862 1,833
Seed—clover. Bush " flax " " grass. " " all other. \$ Straw Tons	115,146 3,232	172,721 2,993 1,009	96,523 561,055 104,619 2,740	542,949 841,246 85,247 18,769 10,136
Tobacco, leaf Lbs. Trees, shrubs and plants. \$ Vegetables, canned or preserved. " potatoes. Bush	. 180,697	1,226 35,587 112,709	207,318 	103,445 4,720 80,926 577,151 111,146
all other \$ Vines, grape and other !! Other articles !!		8,161 2,567		75,310 529 69,504
Agricultural products, Canadian Foreign		32,678,283 7,558,232		4,474,405 2,830,923
Total agricultural		40,236,515		7,305,328
Acid, sulphuric. Lbs. Agricultural implements \$	360	1,068,291	82,915	1,038 752,509
Books, pamphlets, maps, &c "Biscuits and bread Cwt. Bricks M. Buttons \$	2,606 43	44,839 21,589 525	787 730	135,038- 8,588 8,267 202
Candles Lbs. Carriages No. " parts of \$ Carts No.	126	15,017 24,012 7,213	1,005 143	151 9,480 3,464
Waggons "Bicycles No." parts of \$	8,622	5,959 273,452 70,463	183 113 1,295	8,702 5,605 42,680 24,765
Other vehicles No. Charcoal \$ Cement " Cinders "	37	7,828 2,710 1,863	235	29,086 5,875 12,661 75
Clay, manufactures of		$ \begin{array}{r} 125 \\ 52,164 \\ 453 \\ 59,022 \end{array} $	58,124	517 58,291 184,072 197,874
Cotton fabrics Yds. Cotton, other \$ Cotton waste Lbs. Drugs, chemicals and medicines, N.E.S \$	1,589,028	$ \begin{array}{r} 154,123 \\ 571,007 \\ 665 \\ 188,034 \end{array} $	3,072,908	207,456 238,153 55,275 793,099
Dye stuffs \$!	4,619		22,895

No. 25.—Statement of Articles Exported from Canada, &c.—Continued.

	1			
	Fisc	AL YEAR END	DED JUNE 30,	1902.
Articles.	British	Empire.	All other (Countries.
	Quantity.	Value.	Quantity.	Value.
MANUFACTURES—Con.	s mon ∈ €	\$		\$
Electrotypes\$ Extract of hemlock bark Brls. Explosives and fulminates of all kinds Lbs. Felt, manufactures of\$	5,573 278,117	381 67,502 45,143 1,065	486 546,167	11,377 4,738 212,802 265
Fertilizers. " Fur, manufactures of " Glass and glassware, N.E.S. "		8,154 7,898		61,880 10,433 16,788
Grindstones, manufactured. Gypsum or plaster, ground Hats and caps. Household effects, N.E.S.		2,017 731 3,105 79,883		19,861 9,419 10,164 1,512,962
Ice	533	128,615	••••	36,993 198,995
Stoves No. Castings, N E.S \$ Pig iron Tons. Machinery, N.E.S \$	100,561	5,196 24,231 974,584 271,096	12,877	2,557 92,282 144,703 289,353
Sewing machines. No. Scrap iron or steel. Cwt. Hardware, N.E.S. \$ Steel and manufactures of. "	2,765	2,400 3,118 49,379 180,617	943 223,552	21,520 $228,052$ $47,609$ $549,112$
Jeweller's sweepings. " Junk. Cwt. Lamps and lanterns. \$		1,770 2,888	13,717	38,269 27,525 1,754
Leather: — Lbs. Upper	8,264,408 924,457	1,595,812 279,850 154,505	107,256 32,851	21,553 14,883 31,269
Harness and saddlery, Other manufactures of, Lime, Liquors:—		114,664 79,177 108		7,668 20,382 111,926
Ale and beer Galls. Brandy " Gin " Rum "	1,272 847 338	782 1,141 243	10,609 2,318 8,719	10,528 7,855 11,255
Whiskey	3,016 27,908 6,242 7,474	845 76,879 14,697 4,645	$\begin{array}{r} 4,281 \\ 135,925 \\ 7,210 \\ 29,745 \end{array}$	1,443 $385,338$ $29,732$ $26,408$
Metals, other than iron and steel	7,207 64,082 7,056	29,896 14,919 361,552	23,746 6,355 632	346,883 997 33,137
Pianos " Other \$ Oakum Cwt. Oil cake. "	198 87 170,921	42,108 1,555 482	161	36,806 3,695 76
Oil, N.E.S. Galls. Photographs. \$ Plumbago, manufactures of "	64,010	$ \begin{array}{c} 187,911 \\ 26,133 \\ 1,101 \\ 960 \end{array} $	14,308 200,566	17,882 56,702 3,268 601
$\begin{array}{cccc} Rags & Lbs \\ Sails & & \$ \\ Ships sold to other countries & No. and Tons \\ Soap & & Lbs \\ \end{array}$	577,837 2 563 600,631	21,343 25 16,000 17,041	5,110,141 11 5,821 24,697	64,663 161,333 2,446
Starch " Stone:— Ornamental, viz.: Granite, marble, &c \$	40,899	1,107 504	4,120	270 4,282
Building, viz.: Freestone, limestone, &c	214,232	5,683	143,355	20,207 4,524

No. 25.—Statement of Articles Exported from Canada, &c.—Continued.

	FISCAL YEAR ENDED JUNE 30, 1902.								
Articles.	British I	Empire.	All other Countries.						
•	Quantity.	Value.	Quantity.	Value.					
MANUFACTURES—Con.		\$		\$					
Sugar house syrup	190	$\frac{97}{1,772}$	46,615	10,674 15,238					
Tin, manufactures of	1,842	13,839 3,205	385	84,408					
Cigars. Lbs. Cigarettes. " Snuff. "	5,784	5,149	6,149 110	2,068 2,573 27					
Stems and cuttings " All other, N.E.S. " Tow Cwt.	932 61,851	87 23,085	381,222 $156,701$ $3,351$	20,233 36,194 23,933					
Vinegar. Galls. Wall paper Rolls.	2,410 223,060	491 23,979	25,927	2,790					
Wood, viz.:— Barrels, empty No. Household furniture \$	6,552	2,958 $261,455$		26,834 23,821					
Doors, sashes and blinds		291,949 50,018		11,738 1,686					
nishings. " Palls, tubs, churns and other hollow woodenware. "		13,280 4,735		131 1,916					
Spool wood and spools		105,012 $820,674$		3,517 $1,225,732$					
Other manufactures of		$\begin{array}{r} 325,622 \\ 62,068 \\ 1,218,928 \end{array}$		66,610 19,421 748,996					
Manufactures, Canadian. Foreign	,	10,425,443 288,182		8,037,527 2,084,256					
Total manufactures		10,713,625		10,121,783					
MISCELLANEOUS ARTICLES.									
Coffee Lbs. Dried fruits, N.E.S "	2,022 19,009 22,102	392 1,175 437		22,453 11,419 2,158					
Rice "Rice meal" Tea	2,278,220 89,250	20,546 21,066	1,443,466	259,285					
Other miscellaneous articles		10,536 31,293		1,306					
" Total miscellaneous		22,859 54,152		298,792					
BULLION AND COIN.									
Bullion, gold \$		00 007		4,966 199					
Gold coin.		26,667 7,303		1,499,014 130,344 929					
Bullion and gold, Canadian. " Foreign "		33,970		1,635,452					
Total, bullion and coin		33,970		1,635,452					

No. 25.—Statement of Articles Exported from Canada, &c.—Concluded. RECAPITULATION.

· Articles.		Empire.	All other	
	Quantity.	Value.	Quantity.	Value.
Produce of the mine				\$ 33,860,210
fisheries. forest Animals and their produce. Agricultural products. Manufactures.		14,862,115 54,056,728 40,236,515 10,713,625		6,304,573 17,268,798 5,773,424 7,305,328 10,121,783
Miscellaneous articles. Bullion and coin. Total Canadian produce. Foreign produce.		33,970		300,098 1,635,452 75,105,754
Total		129,070,620		7,463,912 82,569,666

GRAND TOTAL.

British Empire All other countries.														
										8	211	.64	0,28	6

No. 26.—Statement showing the Value of Merchandise imported into and exported from Canada through the United States from and to Foreign Countries; distinguishing the countries whence imported and to which exported, during the Fiscal Year 1902.

Countries whence Imprrted or to which Exported.	Value of Merchandise Imported from Foreign Coun- tries through the United States.	Value of Merchandise * Exported to Foreign Coun- tries through the United States.
	\$	\$
Great Britain Australia British Africa. "E. Indies. "W. Indies. "Guiana. "Honduras. Gibraltar. Hong Kong.	14	42,576,582 1,053,990 457,509 21,143 322,145 88,355 975
Malta Newfoundland	61	58,614
New Zealand	800	278,311 3,130
Total, British Empire	13,415,052	44,860,785
Algeria	43,105	225
Arabia. Austria-Hungary. Belgium. Central American States. China. Cuba. Denmark. Danish W. Indies. Dutch W. Indies. Egypt. France. French W. Indies. Germany.	12,512 115,853 189,578 14,152 60,895 163,303 7,091 4,348 60,619 2,722,844 3,195,537 66,216	4,036 157,966 14,264 4,597 351,498 60,497 7,953 1,264 1,964 589,098 21,720 920,395 8,690
Greece. Hawaii Hayti Holland Italy Japan Mexico Norway and Sweden Persia. Phillipines	00,210 1,938 1,689 102,539 82,695 306,398 46,763 10,908 3,197 2,437	5,050 49,219 175,696 162,368 72,049 66,166 77,601
Porto Rico Portugal Roumania Russia South America St. Pierre Spain Switzerland Turkey	56,474 819,564 166,692 459,641 115,982	48,838 6,821 12,953 66,229 421,455 2,784 4,292 4,132 8,245
Total, Other Countriea	8,898,699	3,332,065
Grand Total	22,313,751	48,192,850

No. 27.—Comparative Statement of Goods remaining in Warehouse in 1900, 1901 and 1902.

	0					REMAINING IN WARE- HOUSE, JUNE 30, 1902.		
	Quantity.	Value.	Quantity.	Value.	Quantity.	Value.		
		s		\$		s		
Breadstuffs, viz.:— Wheat Bush	1,311,616	977,520	1,110,739	838,891	648,308	535,259		
Other breadstuffs \$	1,511,010	156,033			040,000	45,176		
Coal, bituminous Tons		317,418		339,069		323,990		
Cotton and manufactures of \$		124,314				97,921		
Orugs "		132,447	• • • • • • • • •			126,035		
Fancy goods		13,418 42,638				7,228 46,492		
Plax and manufactures of		42,169				20,411		
Truits and nuts		226,631				158,321		
Glass and manufactures of "		11,887				7,323		
ron and steel ""		346,239 15,028				312,610		
Leather " " Galls Galls	1,067,129	119,840	1,756,500	141,695	1,222,012	10,030 $105,259$		
Paper and manufactures of \$	1,00,,120	52,206			1,222,012	17,070		
Silk		55,295				57,564		
Spirits and wines, viz.:	1 10 00 1	0.40.000		0.18.000				
Brandy Galls	$\begin{array}{c c} & 149,294 \\ & 246,215 \end{array}$	243,880	164,356	245,296		264,524		
Rum	49,235	118,054 $29,149$	261,551 $55,607$	138,245 32,812	52,723	126,003 $29,238$		
Whiskey	180,648	273,747	1,147,344	315,895		329,029		
Wines of all kinds, except						,		
sparkling	243,570	187,182	238,256	193,040	249,588	200,283		
Wines, sparkling \$	350,336	105,450 $9,159$	9 611 510	121,479	0.100.070	124,244		
ugar above No. 16 D.S. Lbs. ugar not above No. 16 D.S	42,828,425	989,573	2,611,510 39,072,762	69,429 770,183	3,133,872 66,082,165	66,593 1,231,251		
Iolasses		212,756	1,031,710	198,480	1,262,483	187,912		
obacco, manufactures of, viz.:-								
Cigars Lbs.	12,972	28,271	19,378	50,598		47,048		
Cigarettes	1,638 27,241	3,428	2,659	5,134		6,571 $31,936$		
All other	21,241	15,514 $241,664$	34,857	24,589 101,885		101,952		
All others		1,210,534		1,155,930		1,133,840		
Grand total		6,301,444				5,751,113		

No. 28.—Statement of the Quantity and Value of Merchandise received from Foreign Countries for immediate transit through Canada and transhipped at the Port of Montreal for the United States and other countries during the Fiscal Year ended June 30, 1902.

Articles.	Countries.	RECEIVED	FROM	. Ѕніррею то			
ARTICLES.	COUNTRIES.	Quantity.	Value.	Quantity.	Value.		
THE MINE.			\$		8		
Ore and other produce of the mine	Great Britain United States Germany France Belgium		2,022 6,986 350		2,372 6,936 50		
	Total		9,358		9,358		
THE FISHERIES.				_			
Salmon and other articles for the fisheries \cdot	Great Britain United States Newfoundland		404 19,250 699		19,250 1,103		
	Total		20,353		20,353		
. THE FOREST.		M. ft.		M. ft.			
Planks and boards	Great Britain United States Germany	2,629	63,804	2,217	55,174 8,630		
	Total	2,629	63,804		63,804		
Lumber and timber, N.E.S	Great Britain United States		61,707		36,397		
	Newfoundland				23,250 2,060		
	Total		61,707		61,707		
Other articles of the forest	Great Britain United States Spain		350 3,077		350 3,077		
	Total		3,427		3,427		
Total produce of the forest			128,938		128,938		
ANIMALS AND THEIR PRODUCE.		No.		No.			
Horses	Great Britain United States	349	43,305	349	43,305		
	Total	349	43,305	349	43,305		
Horned cattle	Great Britain United States	5,282	268,757	5,282	268,757		
	Total	5,282	268,757	5,282	268,757		

No. 28.—Statement of the Quantity and Value of Merchandise received from Foreign Countries, &c.—Continued.

Articles.	Countries.	RECEIVED FROM		Sнірреі) то	
		Quantity.	Value.	Quantity.	Value.
Animals, etc.—Continued.		No.	\$	No.	\$
Sheep	Great Britain United States	5,501	27,465	5,501	27,465
	Total	5,501	27,465	5,501	27,465
Butter	Great Britain United States	Lbs. 895,421	160,247	Lbs. 895,421	160,247
	Total	895,421	160,247	895,421	160,247
Cheese	Great Britain United States Belgium Newfoundland	3,448 5,054,755 275,186	426,503	278,634	
	Total	5,333,389	466,797		
Furs	United States		29,000 56 29,056		29,000 56
	10002				
Lard	Great Britain United States Germany Belgium Holland Newfoundland	Lbs. 19,215,880	1,280,207	Lbs. 11,964,247 5,752,223 1,268,797 63,500 167,113	727,155 432,654 103,238 4,575 12,585
	Total	19,215,880	1,280,207	19,215,880	1,280,207
Meats— Bacon and hams	Great Britain United States Germany Belgium Newfoundland	26,826,680	2,769,537	25,211,517 428,254 190,113 996,796	2,602,960 43,825 20,300 102,452
	Total	26,826,680	2,769,537	26,826,680	2,769,537
Pork	Great Britain United States Newfoundland.	3,932,492	309,462	3,397,195	271,252 38,210
	Total	3,932,492	309,462	3,932,492	309,462
All other	Great Britain United States Germany Belgium Newfoundland	20,000 28,978,622 569	3,000 2,711,445 	26,319,751 20,569 109,014 86,497 2,463,360	2,483,363 3,087 10,601 7,949 209,532
	Total	28,999,191	2,714,532	28,999,191	2,714,532

No. 28.—Statement of the Quantity and Value of Merchandise received from Foreign Countries, &c.—Continued.

Countries, de.—Commune.							
Articles.	Countries.	RECEIVED FROM.		SHIPPED TO.			
ARTIVES.		Quantity.	Value.	Quantity.	Value.		
ANIMALS, ETC.—Con.		Lbs.	\$	Lbs.	\$		
Tallow	Great Britain United States Germany	251,210 54,630	12,090 2,838	251,210 54,630	12,090 2,838		
	Total	305,840	14,928	305,840	14,928		
Other articles	Great Britain United States France	• • • • • • • • • • • • • • • • • • • •			6,178 27,970 6,899		
	Newfoundland Total		44,613		3,566		
Totals, animals and their produce.					8,128,906		
AGRICULTURAL PRODUCTS.							
Fruits of all kinds	Great Britain United States Newfoundland				7,944 1,548 7,348		
	Total		16,840		16,840		
Grain— Wheat	Great Britain United States Newfoundland	Bush. 31,812	26,450	Bush. 31,810	26,448		
•	Total	31,812	26,450	31,812	26,450		
Other	United States France	983	952	983	952		
	Total	983	952	983	952		
Flour of wheat	Great Britain United States Germany Belgium Newfoundland	Brls. 402,687	1,573,693	Brls. 347,048 5,289 165 50,185	1,334,131 23,830 742 214,990		
	Total	402,687	1,573,693	402,687	1,573,693		
Flour and Meal, N.E.S	Great Britain United States France	5,086	20,868	1,293	4,578 16,290		
	Total	5,086	20,868	5,086	20,868		
Seeds	Great Britain United States		6,340		6,340		
	Total		6,340		6,340		

No. 28.—Statement of the Quantity and Value of Merchandise received from Foreign Countries, &c.—Continued.

	G	RECEIVE	D FROM.	SHIPPE	ED TO.
ARTICLES.	Countries.	Quantity.	Value.	Quantity.	Value.
AGRICULTURAL PRODUCTS—Con.			\$		\$
Other articles	Great Britain United States		8,841		522
	Germany Belgium				930 5,925
	Newfoundland				1,464
	Total		8,841		8,841
Total agricultural products			1,653,984		1,653,984
,					
MANUFACTURES.					
Cottons	Great Britain				1,700
	United States Newfoundland		1,915		10,934 215
	Total		12.849		12,849
Drugs, chemicals, &c	Great Britain		27,152		137
	United States Germany.		1,737 3,763		32,515
	Belgium Newfoundland		1,600		1,600
	Total	• • • • • • • • • • • • • • • • • • • •	34,232		34,252
Earthenware and china	Great Britain		19,323		
	United States		18 3,320		22,363
	Germany Belgium			• • • • • • • • • • • • • • • • • • • •	
	Newfoundland	• • • • • • • • • • • • • • • • • • • •		• • • • • • • • • • • • • • • • • • • •	2,093
	Total	•••••	24,456		24,456
Class	Correct Deliteries		ro.		
Glass	Great Britain United States		58 46		311,819
	Germany Belgium		1,540 $310,971$		
	Newfoundland				796
	Total		312,615		312,615
Iron and steel	Great Britain United States		35,006 32,481		9,462 73,751
	Germany		35,206		1,038
	Belgium France Newfoundland		19,089		50
	Newfoundland				37,481
	Total		121,782		121,782
Leather	Great Britain	9	8,526		3
	United States		8,526		8,526
	Total		8,529		8,529

No. 28.—Statement of the Quantity and Value of Merchandise received from Foreign Countries, &c.— 'Jontinued.

Articles.	Countries.	RECEIVE	FROM.	Shipped то.		
		Quantity.	Value.	Quantity.	Value.	
MANUFACTURES—Con.		Cwt.	\$	Cwt.	\$	
Oil cake	Great Britain United States France	223,707	223,148	34,476 17,462	34,786 17,369	
	Germany Belgium			23,460 148,309	23,480 147,513	
	Total	223,707	223,148	223,707	223,148	
Oils of all kinds	Great Britain United States Germany Belgium Newfoundland	Galls. 4 184,505 75,801 404	58,472 34,000 240	Galls. 142,264 76,209 18,341 18,510 5,390	40,969 34,245 7,170 7,778 2,555	
	Total	260,714	92,717	260,714	92,717	
Paper	Great Britain United States Germany Newfoundland		2,218 39,548 80		39,426 2,298 122	
	Total		41,846		41,846	
Spirits and wines	Great Britain United States France Germany Holland Belgium Newfoundland	Galls. 12,785 985 16,028 102 1,100 31,390	22,321 4,350 69,820 500 789 107,448	••••	4,350 200,758	
	Total	62,390	205,228	62,390	205,228	
Starch	Great Britain United States	Lbs. 73,362	2,183	Lbs. 73,362	2,183	
	Total	73,362	2,183	73,362	2,183	
Sugar	Great Britain United States Germany Belgium	2,652,750 2,899,687 304,000	71,759 54,845 7,000		67,571 61,845 4,188	
	Total	5,856,437	133,604	5,856,437	133,604	
Glucose	Great Britain United States Belgium	1,015,100	24,895	979,800	23,130	
	Total	1,015,100	24,895	1,015,100	24,895	

No. 28.—Statement of the Quantity and Value of Merchandise received from Foreign · Countries, &c.—Concluded.

` Articles.	COUNTRIES.	Receiver	FROM.	SHIPPEI	SHIPPED TO.	
ARTICLES.	COUNTRIES.	Quantity.	Value.	Quantity.	Value.	
MANUFACTURES—Concluded.		Lbs.	\$	Lbs.	\$	
l'obacco	Great Britain United States Germany Belgium Newfoundland	233,770	63,588	68,279 8,500 128,161 28,830	5,910 678 48,859 8,148	
	Total	233,770	63,588	233,770	63,588	
Wood	Great Britain United States France Belgium Newfoundland Total.		136 70,924 20 50		66,589 206 1,680 2,655 71,130	
	10001					
Vool	Great Britain United States Germany Belgium Newfoundland		8,226 4,046 63 20		3,743 8,309	
	Total		12,355		12,35	
Other articles	Great Britain United States Newfoundland Germany Belgium		698		2,960 38,350 14,52	
	Total		55,851		55,85	
Total manufactures	•		1,441,028		1,441,028	

No. 28.—Summary Statement of the Value of Merchandise received from Foreign Montreal for the United States and other Countries, during the Fiscal Year Montreal for Transhipment for

SUM

		Countries received from.						
	Great Britain.	United States.	France.	Ger- many.	Belgium	Holland	Spain.	New- foundland
	\$	\$	\$	\$	\$	\$	\$	8
Produce of the mine fisheries.	2,022 404	19,250						69
Animals and their produce	31,515 1,548	8,054,661		2,838	39,892			
Manufactures	153,056	616,535	69,840	134,015	466,793	789		
Grand totals	188,545	10,475,729	69,840	136,853	507,035	789	3,077	69

Total value of goods in transit through Montreal for transhipment for foreign countries:

Fiscal	year	ending	June	30, 1886	\$ 5,745,606
		· ·	11	1887	7,645,393
11			11		8,058,888
			11		
11			11		
11			11		
11			11		9,423,862
- 11			44	1893	9,313,904
11			11		8,186,145
			11		8,027,366
11			11		14,191,628
11			11	1897.	
11.4			"		9,378,657
11			11		10,485,519
- 11			"		13,160,009
"			11	1901.	10,707,369
11			11	1902	
- 11			11	14/02:	

Countries for immediate Transit through Canada and transhipped at the Port ended June 30, 1902; also Statement of Value of Goods in Transit through Foreign Countries, from 1886 to 1902.


MARY.


COUNTRIES SHIPPED TO.


Totals.	Great Britain.	United States.	France.	Germany.	Belgium	Holland.	New- foundland.	Totals.
\$	\$	\$	\$	\$	\$	\$	\$	\$
9,358 20,353 128,938		2,372 1,103 3,077					2,060	9,358 20,353 128,938
8,128,906 1,653,984 1,441,028	7,058,065 1,379,963 268,147	74,245 1,548 840,714	17,242	24,760			366,555 223,804 -70,609	8,128,906 1,653,984 1,441,028
11,382,567	8,817,346	923,059	43,290	587,207	344,062	4,575	663,028	11,382,567

No. 29.—Statement showing the Value of Goods Imported and Exported Seaward into and from Canada, via the St. Lawrence River; also, the Value of Goods Transhipped at Montreal for Foreign Countries, both Inwards and Outwards, during the Fiscal Year, ended June 30, 1902.

Total imports from sea via St. Lawrence\$ 40,776,68	50
" exports for " " 61,255,10" merchandise received at Montreal for transhipment for foreign countries. 11,382,50	64
merchandise received at Montreal for transhipment for foreign countries	67
	_
Total trade via St. Lawrence\$113,414,33	81







PART-II

GENERAL STATEMENTS

OF

IMPORTS, EXPORTS

AND

SHIPPING

OF THE

DOMINION OF CANADA

FOR THE

FISCAL YEAR ENDED JUNE 30, 1902

No. 1.—General Statement (by Countries) of the Total Quantities and Values of sumption and the Duties Collected thereon in the Dominion

(Abbreviations: B.E., British East; B.W., British West; F.W.,

		Тотал 1	MPORTS.	
ARTICLES IMPORTED.	Countries.	Quantity.	Value.	Quantity.
DUTIABLE GOODS.		Galls.	\$	Galls.
1 Ale, beer and porter, in bottles	Great Britain France Germany Holland United States.	130,864 1,489 240 99,076	1,383 210 55,709	$129,341 \\ 8 \\ 1,489 \\ 240 \\ 105,316$
	Total	231,669	166,962	236,394
2 " in casks	Great Britain United States	13,322 163,742	4,560 34,959	14,403 163,190
	Total	177,064	39,519	177,593
3 Ginger ale	Great Britain		8,617 1,051	
2 4 20	Total		9,668	
Animals, living, viz.: Hogs	United States	Lbs. 116,366	6,812	Lbs. 116,066
5 Horned cattle	Great BritainGermanyUnited States	No. 120 16 9,587	20,210 1,852 150,130	No. 9,524
	Total	9,723	172,192	9,524
6 Horses	Great Britain United States	18,059	58 570,593	17,822
	Total	18,060	570,651	17,822
7 Sheep	Great Britain Germany United States	70 398 139,227	$^{1,415}_{12,380}_{358,215}$	139,155
0	Total	139,695	372,010	139, 155
8 All other, not elsewhere specified 9 Anti-septic surgical dressings, such as ab-	United States		640 39,124	
sorbent cotton, cotton wool, lint, lamb's wool, tow, jute, gauzes and oakum, prepared for use as surgical dressings, plain	Total		39,764	
or medicated	Great Britain Belgium France Germany		53 59	
	United States		31,087	
	Total		38,049	

Merchandise imported; also of the Quantities and Values of the same entered for Conof Canada, during the Fiscal Year ended June 30, 1902.

French West; Dan. W., Danish West; N.E.S., not elsewhere specified.)

Farence	KOD	HONE	CONSUMPTION.
PALERED	ruk	LIUSIE	CONSCRIPTION.

General Tariff.			eferential T	ariff.	Total.			
Value.	Duty.	Quantity.	Value.	Duty.	Quantity.	Value.	Duty Collected.	
8	\$ cts.	Galls.	s	\$ ets.	Galls.	\$	8	cts.
106,069	31,041 84				129,341	106,069		84
1,383 210	1 92 357 36 57 60		· · · · · · · · · · · · · · · · · · ·		1,489 240	1,383 210	357	36
59,912	25,275 84	1			105,316	59,912	57 25,275	84
167,582	56,734 56				236,394	167,582	56,734	56
4,953 34,347	2,304 48 26,110 40				14,403 163,190	4,953 34,347	2,304 26,110	48
39,300	28,414 88				177,593	39,300	28,414	88
713 34 1,051	142 60 6 80 210 20		6,817 47	909 02 6 27		7,530 81 1,051	1,051 13 210	62 07 20
1,798	359 60		6,864	915 29		8,662	1,274	89
6,782	1,740 99	Lbs.			Lbs. 116,066	6,782	1,740	99
-		No.			No.			
133,717	26,743 40				9,524	133,717	26,743	40
133,717	26,743 40	••••			9,524	137,717	26,743	40
537,470	107,494 00	1	58	7 73	17,822	58 537,470	7 107,494	73 00
537,470	107,494 00	1	58	7 73	17,823	537,528	107,501	73
357.927	71,585 40				139,155	357,927	71,585	40
357,927	71,585 40				139,155	357,927	71,585	40
620 28,414	124 00 5,682 80					620 28,414	124 5,682	00 80
29,034	5,806 80					29,034	5,806	80
154 53 59	30 80 10 60 11 80		5,451	726 79		5,605 53 59	757 10 11	60 80
1,143 31,019	228 60 6,203 80					1,143 31,019	6,203	
32,428	6,485 60		5,451	726 79		37,879	7,212	39

4

2-3 EDWARD VII., A. 1903 No. 1.—General Statement

		TOTAL I	MPORTS.	
ARTICLES IMPORTED.	Countries.	Oventity	Value.	
		Quantity.	value.	Quantity.
DUTIABLE GOODS—Con.		No.	\$	No.
Bagatelle tables or boards	Great Britain United States	19 49	156 674	4
	Total	68	830	5
Baking powders	Great Britain United States	Lbs. 427 306,476	81 89,107	Lbs. 25 321,47
	Total	306,903	89,188	321,72
Balls, cues and racks and cue tips for bag- atelle boards and billiard tables	Great Britain France United States			
	Total		3,024	
Baskets of all kinds, N.E.S	Great Britain Austria-Hungary Belgium China France. Germany Japan United States		7481 5,126 23 739 11,315	
	Total		29,741	
Belting of all kinds, except rubber and leather	Great Britain France Germany United States		359 178	
Belts, surgical and trusses, electric belts,	Total		56,352	
pessaries and suspensory bandages of all kinds	Great Britain France Germany United States		342	
	Total		16,378	
Belts of all kinds, N.O.P	Great Britain Austria-Hungary China France		14 17	

Total....

50,321

OF IMPORTS-Continued.

ENTERED FOR HOME CONSUMPTION	ENTERED	FOR	HOME	CONSUMPTION.
------------------------------	---------	-----	------	--------------

neral Tariff	i.	Pre	eferential T	ariff.		Total.	
Value.	Duty.	Quantity.	Value.	Duty.	Quantity.	Value.	Duty Collected.
\$	\$ cts.	No.	\$	\$ cts.	No.	\$	\$ cts
40 674	14 00 235 90		116	27 07	19 49	156 674	$\frac{41}{235} \frac{0}{9}$
714	249 90	18	116	27 07	68	830	276 9
73 93,582	15 15 19,288 44	Lbs. 355	54	14 20	Lbs. 607 321,474	. 127 93,582	29 3 19,288 4
93,655	19,303 56	355	54	14 20	322,081	93,709	19,317 7
30 236 2,566 2,832	10 50 82 60 898 10 991 20)	192	44 79		222 236 2,566 3,024	55 2 82 6 898 10 1,035 9
484 868 5,126 23 739 11,315 2,061 7,423	145 20 260 40 1,537 80 6 90 221 70 3,394 50 618 30 2,226 90		2,136	427 20		2,620 868 5,126 23 739 11,315 2,061 7,423	572 4 260 4 1,537 8 6 9 221 7 3,394 5 618 3 2,226 9
28,039	8,411 70		2,136	427 20		30,175	8,838 9
833 359 178 26,256	166 60 71 80 35 60 5,251 20		31,156			31,989 359 178 26,256	4,320 8 71 8 35 6 5,251 2
27,626	5,525 20		31,156	4,154 25		58,782	9,679 4
127 342 346 14,634	25 40 68 40 69 20 2,926 80)	929	123 90		1,056 342 346 14,634	149 34 68 44 69 24 2,926 8
15,449	3,089 80),	929	123 90		16,378	3,213 7
3,589 14 17 980 5,113 29,923	1,256 18 4 90 5 98 343 00 1,789 58 10,473 08	0 5 	10,545	2,460 67		14,134 14 17 980 5,113 29,923	3,716 8 4 9 5 9 343 0 1,789 5 10,473 0
39,636	13,872 6		10,545	2,460 67		50,181	16,333 2

No. 1.—GENERAL STATEMENT

		TOTAL I	MPORTS.	
ARTICLES IMPORTED.	Countries.	Quantity.	Value.	Quantity.
DUTIABLE GOODS—Con.	,		s	
1 Bells and gongs, N.E.S	Great Britain. Austria-Hungary France. Germany. Japan. United States.		1,134 50 65 258 308 23,952	
	Total		25,767	
2 Billiard tables, without pockets	Great Britain United States	No. 8 188	901 6,408	No. 4 188
	Total	196	7,309	192
3 with pockets	Great Britain. France. United States.	4 1 16	1,181 28 640	1 1 16
	Total	21	1,849	18
4 Blacking, shoe and shoemakers' ink	Great Britain France United States		1,590 4,019 18,026	
	Total		23,635	
5 Blinds of wood, metal or other material, not textile or paper	United States		656	
		Lbs.		Lbs.
6 Blueing, laundry blueing of all kinds	Great Britain France Switzerland United States	153,695 25 11,902	16,082 19 2,724	198 800 25 11,727
	Total	165,622	18,825	12,750
		No.		No.
7 Boats, open pleasure sail boats, skiffs and canoes	Great Britain United States	2 275	430 15,322	271
	Total	277	15,752	271
S Bolsters and pillows	Great Britain China United States		245 8 2,525	
	Total		2,778	

OF IMPORTS—Continued.

ENTERED	FOR	HOME	Con	SUMPTION.
---------	-----	------	-----	-----------

neral Tarif	ff.	Pre	eferential T	ariff.		Total.	
Value.	Duty.	Quantity.	Value.	Duty.	Quantity.	Value.	Duty Collected.
\$	\$ cts.		s	\$ ets.		\$	\$ cts.
189	56 70		945	189 00		1,134	245 70
97 65	29 10 19 50					97 65	29 10 19 50
258	77 40					258	77 40
308 23,944	92 40 7,183 20					308 23,944	92 40 7,183 20
24,861	7,458 30		945	189 00		25,806	7,647 30
24,001	1,456 50		240	163 00		20,000	1,011 00
		No.			No.		
528 6,408	184 80 2,242 80	4	373	87 03	188	901 6,408	271 83 2,242 80
		4	070	07.09		7,309	2,514 63
6,936	2,427 60	4	373	87 03	196		2,514 05
400	101 80		m10	100 00		1 101	900 47
462 28	161 70 9 80	3	719	167 77	1	1,181 28	329 47 9 80
640	224 00				16	640	224 00
1,130	395 50	3	719	167 77	21	1,849	563 27
23	5 75 1,004 75		1,567	261 18		1,590	266 93
4,019 17,881	1,004 75 4,476 25					4,019 17,881	1,004 75 4,470 25
21,923	5,480 75		1,567	261 18		23,490	5,741 93
							*
656	196 80					656	196 80
		Lbs.		•	Lbs.		
30	7 50	142,485	15,263	2,543 86	142,683	15,293	2,551 36
37	9 25	142,400		2,345 00	800	37	9 25 4 75
19 2,692	4 75 673 00				$\frac{25}{11,727}$	2,692	$\frac{4}{673} \frac{75}{00}$
		140.40	15 000	0 = 10 00		18,041	3,238 36
2,778	694 50	142,485	15,263	2,543 86	155,235	10,041	9,400 00
		No.			No.		
		2	430	71 67	2	430	71 67
14,772	3,693 00				271	14,772	3,693 00
14,772	3,693 00	2	430	71 67	273		3,764 67
	2.50		000			245	49 90
9	$\begin{array}{cccccccccccccccccccccccccccccccccccc$		236	47 20		8	
2,525	757 50					2,525	$\begin{array}{c} 2 & 40 \\ 757 & 50 \end{array}$
						2,778	809 80

2-3 EDWARD VII., A. 1903

No. 1.—General Statement

			TOTAL I	MPORTS.	
Articles In	MPORTED.	Countries.	Quantity.	Value.	Quantity.
DVIII ADVE GO	one Com			\$	
DUTIABLE GO					
1 Bone, manufactures of		Great Britain Hong Kong		15 5	
		China		1,235 910	
		Japan United States		6,506	
2 Books, printed; perio	odicals and pamph-	Total			
lets, N.E.S		Great Britain		2,813	
Novels or works of of a similar cha	fiction, or literature racter, unbound or	France		42,666 $2,277$ 6	
paper bound, or freight rates for rai rates, bound in	in sheets, including ilways and telegraph book or pamphlet	United States			
or publications c	g Christmas annuals ommonly known as ooks	Great Britain		12,653	
4 Bank notes, bonds,	. bills of exchange.	China France Germany Japan		73	
cheques, promisso all similar work		United States		67,464	
steel or copper o	ed, or printed from r other plates, and ter, N.E.S.	Great Britain			
		France		70 ′433	
		Japan United States Total		56,173	
5 Posters, advertising	bills and folders	Great Britain	Lbs.	1,712	Lbs.
6 Labels for eigar box	es, fruits, vegetables,	Japan	57	16 37	57 70
goods; also ship tags, tickets or lal	ectionery and other ping, price or other bels; and railroad or	Total	102,128		
printed or partly	ther lithographed or printed, N.E.S	Great Britain China France	,	13	
		GermanyJapanUnited States		12,590 373	
		Total		80,100	

OF IMPORTS—Continued.

Entered for Home Consumption.

leneral Tariff.		Pre	eferential T	ariff.	Total.			
Value.	Duty.	Quantity.	Value.	Duty.	Quantity.	Value.	Duty Collected.	
\$	\$ cts		\$	\$ ets.		s	\$ cts	
430	86 00		1,198	159 82		1,628	245 85	
15	3 00					15	3 00	
5 2	1 00 0 40					5	1 00 0 40	
1 005	$\frac{1}{247} \frac{80}{00}$					1 925	1 80	
1,235 910	182 00					1,235 910	247 00 182 00	
39	7 80					39	182 00 7 80	
6,506	1,301 :0					6,506	1,301 20	
9,151	1,830 20		1,198	159 82		10,349	1,990 02	
13,194	1,319 40		126,219	8,415 29		139,413	9,734 69	
2,813	0 10 281 30					2,813	0 10 281 30	
6	0 60					6	0 60	
42,855 2,282	4,285 50 228 20		• • • • • • • • •			42,855 2,282	4,285 50 228 20	
6	0 60					6	0 60	
512,915	51,291 50		• • • • • • • • • • • • • • • • • • • •			512,915	51,291 50	
574,072	57,407 20		126,219	8,415 29		700,291	65,822 49	
817	163 40		11,836	1,578 33		12,653	1,741 78	
1 700	1 40					7 7	1 40 359 20	
1,796 73	359 20 14 60					1,796. 73	359 20 14 60	
33 67,227	6 60	• • • • • • • • • • • • • • • • • • • •	******			33	6 60	
	13,445 40	******			-	67,227	13,445 40	
69,953	13,990 60	•••••	11,836	1,578 33		81,789	15,568 98	
169	59 15		7,072	1,650 31		7,241	1,709 40	
133 70	46 55 24 50					133 70	46 55 24 50	
433	151 55					433	151 53	
50,558	2 10 17,695 30					$\frac{6}{50,558}$	2 10 17,695 30	
				4 050 01				
51,369	17,979 15	T1.	• 7,072	1,650 31	T1.	58,441	19,629 46	
215	117 75	Lbs. 6,356	1,497	635 58	Lbs. 7,141	1,712	753 33	
16 37	8 55				57	16	8 55 10 50	
22,489	10 50 14,134 50				70 94,230	37 22,489	14,134 50	
22,757	14,271 30	6,356	1,497	635 58	101,498	24,254	14,906 88	
890	311 50		9,917	2,314 19		10,807	2,625 69	
13	4 55		3,311	2,011 18		13	4 55	
593 12,558	207 55 4 395 30	• • • • • • • • • • • • • • • • • • • •	• • • • • • • • • • • • • • • • • • • •			593 12,558	207 55 4,395 30	
374	4,395 30 130 90					374	130 90	
55,735	19,507 25					55,735	19,507 25	
70,163	24,557 05		9,917	2,314 19		80,080	26,871 24	

No. 1.—General Statement

			TOTAL IN	IPORTS.	
	ARTICLES IMPORTED.	COUNTRIES.			
			Quantity.	Value.	
					Quantity
_				0	
D	DUTIABLE GOODS—Con.		•	\$	
	ooks—Con. Maps and charts, N.E.S	Great Britain		3,741	
	·	France United States			
	Advertising pamphlets, pictorial show				
	cards, illustrated advertising periodi- cals, illustrated price books, catalogues			13,240	*****
	and price lists; advertising calendars and almanaes; patent medicine or		Lbs.		Lbs.
	other advertising circulars, fly sheets or pamphlets	Great Britain	29,875	6,348	6,9
		Australia China	25 196	$\begin{array}{c} 10 \\ 24 \end{array}$	
		France	1,133	346	
		Germany	4,280	1,030	4,5
	Chromos, chromotypes, oleographs, or like work produced by any process	Holland	52 286	14 187	4
	other than hand painting or drawing,	Switzerland	115	57	1
	and having any advertisement or advertising matter printed, lithographed,	United States	282,205	68,503	
	or stamped thereon, or attached there- to, or other similar artistic work, litho-		318,167	76,519	298,7
	graphed, printed or stamped on paper or cardboard for business or advertise-				
	ment purposes, N.O.P	United States	8,374	2,877	8,8
	Printed music, bound or in sheets	Great Britain		12,865	
		France			
		Germany United States		886 33,414	
	Photographs, chromos, chromotypes,				
	artotypes, oleographs, paintings, drawings, pictures, engravings or	Total		47,082	
	prints, or proofs therefrom, and similar works of art, N.O.P.; blue prints and				
	building plans	Great Britain			
		Austria Hungary Belgium			
		China		10	
		France			
		Holland		16	
	,	Italy.		62	
		Japan		258	
				195,980	
		Total		270,759	
		·			
В	oot, shoe and stay laces of any material.			65,448	
		Belgium Denmark		56	
		France		160	
		Germany		21,661	
		United States		7,959	

SESSIONAL PAPER No. 11 of Imports—Continued.

Extered for Home Consumption.

eneral Tari	ff.	Pr	eferential T	ariff.	Total.		
Value.	Duty.	Quantity.	Value.	Duty.	Quantity.	Value.	Duty Collected.
\$	\$ cts.		s	\$ ets.		\$ cts.	\$ cts.
181	36 20		3,560	474 71		3,741	510 91
$\begin{array}{c} 235 \\ 9,222 \end{array}$	47 00 1,844 40					235 9,222	47 00 1,844 40
9,638	1,927 60		3,560	474 71		13,198	2,402 31
		Lbs.			Lbs.		
1,333	1,039 80	21,456	4,880	2,145 60	28,388	6,213	3,185 40
11 24	24 00 29 40				160	11 24	24 00 29 40
376	212 40				. 1,416	376	212 40
1,030 14	642 00 7 80				4,280 52	1,030 14	642 00 7 80
187	42 90				286	187	42 90
68,630	17 25 42,799 65				115 285,331	68,630	17 28 42,799 68
71,651	44,815 20	21,456	4,880	2,145 60	320,224	76,531	46,960 80
4 -							
2,877	1,256 10				8,374	2,877	1,256 10
2,377	237 70 51 70		10,488	699 28		12,865	936 98 51 70
517 886	51 70 88 60					517 886	88 60
33,404	3,340 40					33,404	3,340 40
37,184	3,718 40		10,488	699 28		47,672	4,417 68
10,237	2,047 40		32,185	1 901 50		42,422	6,338 92
45	9 00		52,180	4,291 52		42,422	9 00
683 10	136 60 2 00					683	136 60 2 00
4,329	865 80					4,329	865 80
26,346 11	5,269 20 2 20					26,346	5,269 20 2 20
62	12 40					11 62	12 40
68	13 60					68	13 60
258 14	51 60 2 80			• • • • • • • • • •		258 14	51 60 2 80
195,146	39,029 20					195,146	39,029 20
237,209	47,441 80		32,185	4,291 52		269,394	51,733 32
1,928	578 40		62,886	12,577 20		64,814	13,155 60
56	16 80		32,000			56	16 80
15 160	4 50 48 00					15 160	4 50 48 00
22,664	6,799 20					22,664	6,799 20 2,363 70
7,879	2,363 70					7,879	2,363 70
							22,387 80

2-3 EDWARD VII., A. 1903
No. 1.—GENERAL STATEMENT

		· TOTAL I	MPÓRTS.	•
ARTICLES IMPORTED.	Countries.	Quantity.	Value.	Quantity.
DUTIABLE GOODS—Con.			49	
1 Boots and shoes, and slippers of all kinds, except rubber and leather	Great Britain. Hong Kong. Austria Hungary		773	
	China	• • • • • • • • • • •	5,490 $4,063$ $12,222$	
	Japan Switzerland. United States.		331 181 17,471	
	Total	-	54,630	
2 Braces and suspenders, and metal parts of	China		2	• • • • • • • • • • • • • • • • • • • •
	France		480 25	
	Total		93,163	
Brass and manufactures of— Nails, tacks, rivets and burrs and washers			104	
	Total		9,862	
- "		No.	25	No.
4 Pumps	Germany. United States. Total.	$\begin{array}{ c c c c c c c c c c c c c c c c c c c$	-11,912	
		Lbs.		Lbs.
5 Wire, plain	Great Britain United States	9,653 162,826	2,083 23,697	
	Total	172,479	25,780	161,023
6 Wire cloth, &c., N.E.S	Great Britain France United States		2,420	
	Total		. 37,848	

OF IMPORTS—Continued.

General Tariff.		Pre	Preferential Tariff. Total.			Total.		
Value.	Duty.	Quantity.	Value.	· Duty.	Quantity.	Value.	Duty Collected.	
\$	\$ cts.		s	\$ ets.		\$	\$ ets.	
20 773	5 00 193 25		11,160	1,860 04		11,180 773	1,865 04 193 25	
5,490 4,063 11,719 331 181	1 25 1,372 50 1,015 75 2,929 75 82 75 45 25					5,490 4,063 11,719 331 181	1 25 1,372 50 1,015 75 2,929 75 82 75 45 25	
40,123	4,385 25 10,030 75		11,160	1,860 04		17,541 51,283	4,385 25	
3,455 2 3,017 480 25 54,866	1,209 25 0 70 1,055 95 168 00 8 75 19,203 10		31,568	7,366 16		35,023 2 3,017 480 25 54,866	8,575 41 0 70 1,055 95 168 00 8 75 19,203 10	
61,845	21,645 75		31,568	7,366 16		93,413	29,011 91	
3 104 1,864 7,395	0 90 31 20 559 20 2,218 50		496	99 20		499 104 1,864 7,395	100 10 31 20 559 20 2,218 50	
9,366	2,809 80		496	99 20		9,862	2,909 00	
85 11,361	25 50 3,408 30				No. 24 2,496	85 11,361	25 50 3,408 30	
11,446	3,433 80				2,520	11,446	3,433 80	
16 23,333	1 60 2,333 30	Lbs. 9,621	2,067	137 88	Lbs. 9,653 160,991	2,083 23,333	139 48 2,333 30	
.23,349	2,334 90	9,621	2,067	137 88	170,644	25,416	2,472 78	
2,420 20,812	605 00 5,203 00	0	14,616	2,436 13		14,616 2,420 20,812	2,436 13 605 00 5,203 00	
23,232	5,808 00		14,610	2,436 13		37,848	8,244 13	

2-3 EDWARD VII., A. 1903

No. 1.—General Statement

		TOTAL I	MPORTS.	
ARTICLES IMPORTED.	Countries.	Quantity.	Value.	
			v arue.	Quantity.
DUTIABLE GOODS—Con.			\$	
Brass-Con.	Great Britain		37.075	
Manufactures of, N.O.P	Austria-Hungary		121	
	China			
•	Germany			
	Italy		341	
	Switzerland		14	
	Turkey United States		20	
	United States		368,390	
	Total		425,723	
1				
Breadstuffs, &c., viz.:—	Cont Point	Lbs.	*05	Lbs.
2 Arrowroot	Great Britain	7,163 4,370	527 190	$\begin{array}{c} 223 \\ 2.240 \end{array}$
	B. W. Indies	8,065	361	7,925
	United States	1,507	128	1,507
	Total	21,105	1,206	11,895
	G + D '+ '	41 607	0.150	40
3 Biscuits of all kinds not sweetened	Great Britain Hong Kong	41,607 118	2,153 11	43 118
1	Newfoundland	4,157	137	4,157
	China France.	1,020	$\begin{array}{c} 33 \\ 43 \end{array}$	
	Germany	100	45	100
	Japan	6,065 192,711	$ \begin{array}{c} 200 \\ 10,876 \end{array} $	-,
	Total	246,094	13,498	202,263
4 Biscuits of all kinds sweetened	Great Britain	52,248	7,473	
	Hong Kong Newfoundland	800 354	$\begin{array}{c} 22 \\ 17 \end{array}$	
	China	4,809	178	4,809
	France	766 33	$\begin{array}{c} 172 \\ 8 \end{array}$	
	Japan	2,239	111	2,239
	Japan	61,691	6,238	61,691
	Total	122,940	14,219	70,753
5 Macaroni and vermicelli	Great Britain	8,188	511	4,420
	Hong Kong	610 16,245	$ \begin{array}{r} 15 \\ 522 \end{array} $	610
	France	338,238	16,827	334,666
•	Italy	149,851 6,520	8,238 238	149,450 6,520
	St. Pierre	22	2	22
	United States	420,277	18,318	427,029
	Total	939,951	44,671	938,962

SESSIONAL PAPER No. 11 of Imports—Continued.

ENTERED	MOR HO	ME CONS	UMPTION

General Tarif	f.	Pre	ferential T	ariff.		Total.	
Value.	Duty.	Quantity.	Value.	Duty.	Quantity.	Value.	Duty Collected.
\$	\$ ets.		\$	\$ cts.		8	\$ ets.
$\begin{array}{c} 2,553 \\ 121 \\ 96 \\ 10,266 \\ 9,050 \\ 4 \\ 341 \\ 14 \\ 20 \\ 365,975 \\ \end{array}$	765 90 36 30 28 80 3,079 80 2,715 00 1 20 102 30 4 20 6 00 109,792 50		34,513	6,902 60		$\begin{array}{c} 37,066\\ 121\\ 96\\ 10,266\\ 9,050\\ 4\\ 341\\ 14\\ 20\\ 365,975\\ \end{array}$	7,668 50 36 30 28 80 3,079 80 2,715 00 102 30 4 20 109,792 50
388, 140	116,532 00		34,513	6,902 60		422,953	123,434 60
20 105 350 128	4 00 21 00 70 00 25 60	Lbs. 9,993	686	91 50 10 54	Lbs. 10,216 2,240 9,534 1,507	706 105 429 128	95 50 21 00 80 54 25 60
603	120 60	11,602	765	102 04	23,497	1,368	222 64
6 11 137 33 43 45 200 10,840	1 50 2 75 34 25 8 25 10 75 11 25 50 00 2,710 00		2,183	363 89	41,837 118 4,157 1,020 316 100 6,065 190,444	2,189 11 137 33 43 45 200 10,840	365 39 2 75 34 25 8 25 10 75 11 25 50 00 2,710 00
11,315	2,828 75	41,794	2,183	363 89	244,057	13,498	3,192 64
10 22 17 178 172 8 111 6,238	2 75 6 04 4 67 48 95 47 30 2 20 30 52 1,716 19		7,740	1,419 20	53,416 800 354 4,809 766 33 2,239 61,691	7,750 22 17 178 172 8 111 6,238	1,421 95 6 04 4 67 48 95 47 30 2 20 30 52 1,716 19
6,756	1,858 62	53,355	7,740	1,419 20	124,108	14,496	3,277 82
311 15 522 17,540 8,054 238 2 18,454	77 75 3 75 130 50 4,385 00 2,013 50 59 50 0 50 4,613 50		21	3 51	4,648 610 16,245 334,666 149,450 6,520 22 427,029	332 15 522 17,540 8,054 238 2 18,454	31 26 3 75 130 50 4,385 00 2,013 50 59 50 0 50 4,613 50
45,136	11,284 00		21	3 51	939,190	45,157	11,287 51

2-3 EDWARD VII., A. 1903 No. 1.—GENERAL STATEMENT

			TOTAL I	MPORTS.	
	Articles Imported.	Countries.	Quantity.	Value.	Quantity.
	DUTIABLE GOODS—Con.		Lbs.	\$	Lbs.
6	Breadstuffs, &c.— <i>Con.</i> Rice, cleaned	Great Britain. B. E. Indies. Hong Kong. China Germany. Holland Japan. United States.	4,245,972 1,333,374 33,529 5,050,726 41,440 16,800 3,349,539 232,205	90,946 22,976 465 88,191 1,397 550 84,764 9,006	309,108 2,578 33,520 5,149,942 14,560 31,680 3,375,041 207,729
		Total,	14,303,576	298,295	9,124,158
7	Rice, uncleaned, unhulled or paddy	Great Britain. B. E. Indies Hong Kong. China Japan United States.	335,238 8,297,148 22,837 2,266,170 277,541 200	7,580 102,528 370 30,623 5,618	223,238 22,837 2,266,170 277,541 200
		Total	11,199,134	146,728	2,789,986
1	Rice and sago flour and sago	Great Britain. B. E. Indies Hong Kong. China Japan United States. Total.	465,796 365,121 855 33,883 1,615 117,502 984,772	7,104 5,353 10 721 70 2,569	32,906 145,640 855 33,683 1,615 118,352
2	Tapioca	Great Britain. B. E. Indies Hong Kong. China France. St. Pierre. United States.	1,321,957 1,494,497 829 2,640 61 11 120,085	28,857 34,307 35 80 9 2 3,793	45,857 144,989 829 2,640 86 11 120,085
		Total	2,940,080	67,083	314,497
3	Grain and products of, viz.:— Barley	United States	Bush. 588 8,041	268 3,423	Bush. 8,041
		Total	8,629	3,691	8,041
4	Beans	Great Britain. China Germany Japan Turkey United States.	9 851 10 981 2 9,388	23 489 22 947 3 19,849	$\begin{array}{c} 1\\851\\10\\981\\2\\9,757\end{array}$
		Total	11,241	21,333	11,602

OF IMPORTS—Continued.

ENTERED	FOR	HOME	CONSUMPTION.
---------	-----	------	--------------

eral Tarif	ř.	Pre	eferential T	ariff.		Total.	
Value.	Duty.	Quantity.	Value.	Duty.	Quantity.	Value.	Duty Collected.
\$	\$ cts.	Lbs.	\$	\$ ets.	Lbs.	. \$	\$ cts.
8,756	3,863 85	3,933,608	83,345	32,780 37	4,242,716	92,101	36,644 22
88	32 22	1,447,276	24,845	12,060 63	1,449,854	24,933	12,092 83
465	419 00				33,520 $5,149,942$	89,761	419 00
89,761 567	64,374 27 182 00				14,560	567	64,374 27 182 00
983	396 00				31,680	983	396 00
85,004	42,187 79				3,375,041 $207,729$	85,004	42,187 75
8,156	2,596 61	* 000 004	100 100	44.041.00		8,156	2,596 6
193,780	114,051 74	5,380,884	108,190	44,841 00	14,505,042	301,970	158,892 74
5,271	1,116 19	7 070 000	00.000	96 500 55	223,238	5,271	1,116 19
370	114 18	7,976,023	98,893	26,586 75	7,976,023 $22,837$	98,893 370	26,586 78 114 18
30,623	11,330 87				2,266,170	30,623	11,330 87
5,618	1,387 70				277,541	5,618	1,387 70
9	1 00	7.070.000		00 700 77	200	9	1 00
41,891	13,949 94	7,976,023	98,893	26,586 75	10,766,009	140,784	40,536 69
562	140 50	404,426	5,959	993 16	437,332	6,521	1,133 66
1,740	435 00	366,109	5,991	998 59	511,749	7,731	1,433 59
10	2 50				855	10	2 50
721	180 25		• • • • • •		33,883 1,615	721 70	180 28
70 2,599	17 50 649 75				118,352	2,599	17 50 649 78
5,702	1,425 50	770,535	11,950	1,991 75	1,103,786	17,652	3,417 23
400	940 50	1,198,644	25,641	4,273 50	1,244,501	26,603	4 514 00
962 3,012	240 50 753 00	1,411,469	32,405	5,400 97	1,556,458	35,417	4,514 00 6,153 97
35	8 75				829	35	8 7
80	20 00	• • • • • •			2,640	80	20 00
11 2	2 75 0 50				86	11 2	2 75 0 50
3,793	948 25				120,085	3,793	948 28
7,895	1,973 75	2,610,113	58,046	9,674 47	2,924,610	65,941	11,648 22
		Bush.			Bush.		
		588	268	53 60	588	268	53 60
3,423	1,026 90	•••			. 8,041.	3,423	1,026 90
3,423	1,026 90	588	268	53 60	8,629	3,691	1,080 50
7	0 15	8	16	0 80	9	23	0 95
489	127 65				851	489	127 65
22	1 50				10	22	1 50
947	147 15 0 30	• • • • • • • • •			981	947	147 15 0 30
20,455	1,463 55				9,757	20,455	1,463 55
21,923	1,740 30	8	16	0 80	11,610	21,939	1,741 10

2-3 EDWARD VII., A. 1903 No. 1.—GENERAL STATEMENT

	Approxima Typesympo	. Countries.	TOTAL I	MPORTS.	
	ARTICLES IMPORTED.	COUNTRIES.	Quantity.	Value.	Quantity.
	DUTIABLE GOODS-Con.	·	Bush.	\$	Bush.
1	Breadstuffs, &c Com. Grain and products of Con. Buckwheat	United States	35	29	35
2	Indian corn for purposes of distillation	United States	498,493	290,059	474,795
3	Oats	Great Britain New Zealand Norway & Sweden United States	5,785 309 53 316,307	4,091 142 44 127,541	53
		Total	322,454	131,818	129,917
4	Pease, N.E.S	China France Japan Turkey United States.	4 136 6 70 16,471	3 256 3 45 20,441	9,447
		Total	16,687	20,748	9,663
ā	Rye	United States	406,574	239,404	2,038
6	Wheat	United States	9,487,255	7,217,137	148,326
7	Bran, mill feed, &c	United States		104,519	
8	Buckwheat meal or flour	United States	Lbs. 56,922	1,928	Lbs. 56,922
9	Indian or cora meal	United States	Brls. 26,136	66,033	Brls. 26,136
10	Oatmeal	Great Britain United States	Lbs. 3,510 557,251	132 12,281	Lbs. 1,404 513,851
		Total	560,761	12,413	515,255
11	Rye flour	United States	Brls. 592	1,714	Brls. 617
12	Wheat flour	Great Britain Norway and Sweden United States	$\frac{22}{5}$ 49,961	116 20 155,408	10 5 47,116
		Total	49,988	155,544	47,131
13	Hominy eracked, evaporated or dried corn	United States		2,980	

OF IMPORTS—Continued.

ENTERED FOR	Home Cons	UMPTION.
-------------	-----------	----------

Duty.	Quantity.				Total.	
		Value.	Duty.	Quantity.	Value.	Duty Collected.
\$ cts.	Bush.	\$	\$ cts.	Bush.		\$ cts.
3 50		• • • • • • • •		35	29	3 50
35,609 62				474,795	286,993	35,609 62
259 00 30 90	3,195	2,363	213 00	5,785	4,091	472 00 30 90
5 30 12,696 50				53 126,965	44	5 30 12,696 50
12,991 70	3,195	2,363	213 00	133,112	71,500	13,204 70
0 40				4	3	0 40
0 60				6	3	13 60 0 60
$\begin{array}{c} 7 & 00 \\ 944 & 70 \end{array}$	• • • • • • • • • • • • • • • • • • • •			70 9,447	45 15,119	7 00 944 70
966 30				9,663	15,426	966 30
203 80				2,038	981	203 80
17,799 18	• • • • • • • • •			148,326	89,407	17,799 18
20,903 80			• • • • • • • • • • • • •		104,519	20,903 80
142 31	Lbs.			Lbs. 56,922	1,928	142 31
6,534 00	Brls.			Brls. 26,136	66,033	6,534 00
6 20 2,180 40	Lbs. 2,106	101	13 47	Lbs. 3,510 513,851	132 10,902	19 67 2,180 40
2,186 60	2,106	101	13 47	517,361	11,034	2,200 07
308 50	Brls.			Brls. 617	1,817	308 50
6 00 3 00 28,269 60	12	65	4 80	22 5 47,116	116 20 144,714	. 10 80 3 00 28,269 60
28,278 60	12	65	4 80	47,143	144,850	28,283 40
597 20					2,986	597 20
	35,609 62 259 00 30 90 5 30 12,696 50 12,991 70 0 40 13 60 0 60 7 00 944 70 966 30 203 80 17,799 18 20,903 80 142 31 6,534 00 6 20 2,180 40 2,186 60 308 50 6 00 3 00 28,269 60	35,609 62 259 00 30 90 5 30 12,696 50 12,991 70 3,195 0 40 13 60 0 60 7 00 944 70 966 30 203 80 17,799 18 20,903 80 Lbs. 142 31 Lbs. 6,534 00 Brls. 2,106 2,180 40 2,186 60 2,106 Brls. 308 50 6 00 12 3,00 28,269 60 28,278 60 12 597 29	35,609 62 259 00 30 90 12,696 50 12,991 70 3,195 2,363 0 40 13 60 0 60 7 00 944 70 966 30 17,799 18 20,903 80 142 31 Lbs. 142 31 Lbs. 2,106 2,180 40 2,186 60 2,106 101 308 50 Brls. 6 00 3 00 28,269 60 28,278 60 12 65 597 29	35,609 62	35,609 62 474,795 259 00 30 90 530 90 530 12,696 50 3,195 30 126,965 12,991 70 3,195 2,363 213 00 133,112 40 136,965 0 40 13 60 60 60 700 944 70 966 30 9,663 203 80 90 90 80 2,038 17,799 18 142 31 142 31 148,326 20,903 80 142 35 40 2,186 60 2,106 101 13 47 517,361 13 47 517,361 308 50 12 65 4 80 22 8,269 60 12 65 4 80 47,143 480 47,143 597 20 143 145 145 157,261 480 47,143 597 20 145 15 15 15 15 15 15 15 15 15 15 15 15 15	35,609 62

¹¹—ii— $2\frac{1}{2}$

2-3 EDWARD VII., A. 1903 No. 1.—General Statement

=			7		
			TOTAL 1	Imports.	
	ARTICLES IMPORTED.	Countries.	Quantity.	Value.	
					Quantity.
	DUTIABLE GOODS—Con.	-		\$	
	Breadstuffs, &c.— Grain and products of—				
1	All other breadstuffs, N.E.S	Great Britain China		793	
П		France			
		Japan		246	
		Turkey United States			• • • • • • • • • • • • • • • • • • • •
2	Grain, flour and meal, &c., of all	Total		300,314	•••••
_	kinds, when damaged by water in transitu	Great Britain		18	
	transua	B. E. Indies		4,550	
		Japan United States		1,297	
		Total		5,884	
3	Bricks and tiles: See Earthenware— Fire brick and stove linings, N.E.S	Great Britain		5,856	
	,	United States		39,752	
		Total		45,608	
4	Bath	Great Britain United States		460 12	
		Total		472	
		G . D .	М.	0.000	М.
, 5	Building brick	Great Britain United States	3,995	2,396 31,406	3,995
		Total	4,077	33,802	4,004
6	Paving brick	Great Britain United States	716 314		
		Total	1,030	16,788	319
7	Drain tiles, not glazed	United States		269	
8	Drain pipes, sewer pipes, chimney				
	linings or vents, chimney tops, and inverted blocks, glazed or unglazed.	Great Britain		5,009	
		United States Total		$\frac{50,229}{55,238}$	
		10001			
9	Manufactures of clay, N.O.P	Great Britain China		6,418 27	
		France Germany		83 550	
		United States		12,987	
		Total		20,065	
		t			

OF IMPORTS-Continued.

ENTERED	FOR	HOME	CONSUMPTION.	

General Tari	ff.	Pr	referential 7	Γariff.	·	Total.	
Value.	Duty.	Quantity.	Value.	Duty.	Quantity.	Value.	Duty Collected.
\$	\$ ets.		\$	\$ ets.		8	\$ ets.
2,570 793 163 50 246 205 283,277	514 00 158 60 32 60 10 00 49 20 41 00 56,655 40		15,392	2,052 33		17,962 793 163 50 246 205 283,277	2,566 33 158 60 32 60 10 00 49 20 41 00 56,655 40
287,304	57,460 80		15,392	2,652 33		302,696	59,513 13
19 1,297	3 80 259 40		18 4,550	2 40 606 67		18 4,550 19 1,297	2 40 606 67 3 80 259 40
1,316	263 20		4,568	609 07		5,884	872 27
824 39,752	164 80 7,950 40	• • • • • • • • • •	5,032	670 97		5,856 39,752	835 77 7,950 40
40,576	8,115 20		5,032	670 97		45,608	8,786 17
12	2 40		476	63 48		476 12	63 48 2 40
12	2 40		476	63 48		488	65 88
517 31,406	103 40 6,281 20	M. 83	1,879	250 54	M. 92 3,995	2,396 31,406	353 94 6,281 20
31,923	6,384 60	83	1,879	250 54	4,087	33,802	6,635 14
114 6,785	$\begin{array}{c} 22 \ 80 \\ 1,357 \ 00 \end{array}$	711	9,889	1,318 57	716 314	10,003 6,785	1,341 37 1,357 00
6,899	1,379 80	711	9,889	1,318 57	1,030	16,788	2,698 37
269	53 80					269	53 80
50,229	17,580 15		5,032	1,174 14		5,032 50,229	1,174 14 17,580 15
50,229	17,580 15		5,032	1,174 14		55,261	18,754 29
22 27 83 550 12,987	4 40 5 40 16 60 110 00 2,597 40		6,396	852 79		6,418 27 83 550 12,987	857 19 5 40 16 60 110 00 2,597 40
13,669	2,733 80		6,396	852 79		20,065	3,586 59

2-3 EDWARD VII., A. 1903

No. 1.—GENERAL STATEMENT

	1	TOTAL I	MPORTS.	
ARTICLES IMPORTED.	Countries.	Quantity.	Value.	Quantity
DUTIABLE GOODS—Con.		Lbs.	\$	Lbs.
British gum, dextrine, sizing cream and enamel sizing	Great Britain. Austria-Hungary France Germany United States	189,204 123 600 493,151 683,358	6,345 5 26 12,285 33,580	536,0 683,3
	Total	1,366,436	52,241	1,231,8
Brooms and whisks	Great Britain		106 3,533	
	Total		3,820	
Brushes	Great Britain Austria-Hungary Belgium China France Germany. Japan United States.		18	
	Total		218,475	•••••
Buttons, pantaloon wholly of metal	Great Britain. Austria-Hungary France. Germany. United States.	Gross. 4,685 55 68 33,150 60,521	950 10 34 5,061 18,087	33,1 60,4
	Total	98,479	24,142	94,0
Buttons, shoe, N.E.S	Great Britain United States	24 181	2 40]
	Total	205	42	1
Buttons, all kinds, N.O.P	Great Britain. Austria-Hungary China. France. Germany. Italy Japan Switzerland. United States.		35,776 27,177 21 30,443 32,273 212 20 390 68,539	
	Total		194,851	
Candles, tallow	Great Britain United States	Lbs. 33,080 196,203	2,978 20,390	Lbs. 4
,	Carron States	100,200	20,000	220,0

SESSIONAL PAPER No. 11
OF IMPORTS—Continued.

ENTERED FOR HOME CONSUMPTION.

		Total.		ariff.	ferential T	Pre	ff.	General Tari
	Duty Collected.	Value.	Quantity.	Duty.	Value.	Quantity.	Duty.	Value.
, .	\$ ets.	\$	Lbs.	\$ ets.	S	Lbs.	\$ cts.	\$
	434 55	6,345	189,204	399 89	5,998	177,525	34 70	347
	0 50	26	123 600				$\begin{array}{c} 0 & 50 \\ 2 & 60 \end{array}$	5 26
60	1,336 66 3,358 00	13,366 33,580	536,051 683,358				1,326 60 3,358 00	13,366 33,580
-	5,132 2	53,322	1,409,336	399 89	5,998	177,525	4,732 40	47,324
12	31 4	181		9 62	72		21 80	109
20	21 20	106					21 20	106
-	705 60	3,528					705 60	3,528
2	758 25	3,815		9 62	72		748 60	3,743
5	3,591 78	19,256		2,445 25	14,676		1,146 50	4,586
	536 25	2,145					536 25 4 50	2,145
	51 50	18 206					51 50	$\begin{array}{c} 18 \\ 206 \end{array}$
5	17,242 25	68,969					17,242 25	68,969
	8,153 00 1,739 28	82 ,612 6,957					$\begin{array}{c} 8,153 & 00 \\ 1,739 & 25 \end{array}$	32,612 6.957
Ю	23,337 00	93,348					23,337 00	93,348
0	54,655 50	223,511		2,445 25	14,670		52,210 25	208,841
			Gross.			Gross.		
1	163 51 2 56	957 10	4,720 55	151 76	910	4,436	11 75	47 10
0	8 50	34	68				2 50 8 50	34
	1,265 25 4,515 50	5,061 18,062	33,150 60,496				$\begin{array}{r} -1,265 \ 25 \\ 4,515 \ 50 \end{array}$	5,061 18,062
6	5,955 26	24,124	98,489	151 76	910	4,436	5,803 50	23,214
	0 39	2	24	0 32	. 2	24	***********	
-}	10 00	40	181				10 00	
-	10 32	42		0 32	2	24	10 00	40
3	9,736 93	35,992		5,721 73	24,520		4,015 20	11,472
5	9,511 98 7 38	27,177	,				9,511 95	27,177
5	10,655 08	30,443					7 35 $10,655 05$	30,443
	11,208 40	32,024					11,208 40	32,024
	74 20	$\frac{212}{20}$					$\begin{array}{ccc} 74 & 20 \\ 7 & 00 \end{array}$	$\frac{212}{20}$
0	136 56	390					136 50	390
-1	23,980 98 65,318 33	68,517		# got go	04 500	•••••	23,980 95	68,517
-	00,010 00		тъ	5,721 73	24,520	T.1	59,596 60	170,276
3	461 73	2,760	Lbs. 30,420	456/73	2,740	Lbs. 30,020	5 00	20
	5,945 2	23,781	226,828		2,, 10		5,945 25	23,781
18	6,406 98	26,541	257,248	456 73	2,740	30,020	5,950 25	23,801

No. 1.—GENERAL STATEMENT

			TOTAL I		
	Articlės Imported.	COUNTRIES,	Quantity.	Value.	Quantity.
	DUTIABLE GOODS—Con.		Lbs.	8	Lbs.
	Candles-Con,				
1	Paraffine wax	Great Britain	3,086	491	112
		France Germany	1,085	15 132	$\frac{80}{1,085}$
		United States	46,59	5,116	46,869
		Total	51,110	5,754	48,146
2	All other, N.E.S	Great Britain	94,051	8,567	1,090
		China	7,056	646	$\frac{6}{2,941}$
		Germany.	$\begin{array}{c} 7,056 \\ 2,211 \\ 27,982 \end{array}$	294 3,221	2,211 27,982
		Japan United States	511,412	55,196	
		Total	642,718	67,925	565,171
3	Cane, reed or rattan, split or otherwise	Corret Doite in			
	manufactured, N.O.P	Great Britain China		517 26	
		Germany. United States.		38,044	
					** *** *
	O	Total		38,591	
4	Canvas, to be used for boats' and ships' sails	Great Britain		2,085	
		United States		76	
		Total		2,161	
5	Carriages and vehicles:—		No.		No.
	Buggies and carriages	Great Britain France	$\frac{7}{2}$	4,265 216	$\frac{2}{2}$
		Holland	. 1	200	. 1
			1,245	66,511	1,235
		Total	1,255	71,192	1,240
6	Cutters	United States	18	635	18
7	Farm wagons	United States	2,140	95,512	9.140
	Tarin vagons	United States	2,140		2,140
8	Freight wagons, drays and similar vehicles	United States	485	29,934	481
		O Intel States	400	20,001	401
9	Pleasure carts and similar vehicles, N.E.S.	United States	60	3,2.0	55
10	Finished parts of buggies, carriages and similar vehicles, N.E.S., including parts of cutters, children's carriages,				
	parts of cutters, children's carriages,	C . P.:			
	and sleds, N.O.P	Great Britain United States		63,154	
		Total		. 63,870	

SESSIONAL PAPER No. 11 of Imports—Continued.

ENTERED FOR HOME CONSUMPTION.

General Tariff.		Pr	eferential 7	Tariff.	Total.				
Value.	Duty.	Quantity.	Value.	Duty.	Quantity.	Value.	Duty Collected.		
\$	\$ ets.	Lbs.	S	\$ ets.	Lbe	8	\$ cts.		
14 15 132 5,114	4 20 4 50 39 60 1,534 20	2,974	477	95 40	3,086 80 1,085 46,869	491 15 132 5,114	99 60 4 50 39 60 1,534 20		
5,275	1,582 50	2,974	477	95 40	51,120	5,752	1,677 90		
146 1 294 294 3,221 57,387	36 50 0 25 73 50 73 50 805 25 14,346 75	85,890	7,858	1,309 81	86,980 6 2,941 2,211 27,982 530,941	8,004 1 294 294 3,221 57,387	1,346 31 0 25 73 50 73 50 805 25 14,346 75		
61,343	15,335 75	85,890	7,858	1,309 81	651,061	69,201	16,645 56		
20 26 4 38,044	3 00 3 90 0 60 5,706 60		497	49 70		517 26 4 38,044	52 70 3 90 0 60 5.706 60		
38,094	5,714 10		497	49 70		38,591	5,763 80		
337 76	16 85 3 80		1,748	. 58 26		2,085 76	75 11 3 80	4	
413	20 65		1,748	58 26		2,161	78 91		
1,831 216 200 66,011	640 85 75 60 70 00 23,103 85	No. 5	2,434	567 94	No. 7 2 1 1,235	4,265 216 200 66,011	1,208 79 75 60 70 00 23,103 85		
68,258	23,890 30	5	2,434	567 94	1,245	70,692	24,458 24	The second second	
. 635	222 25				18	635	222 25	6	
95,512	23,878 00				2,140	95,512	23,878 00	7	
28,434	7,108 50		······		481	28,434	7,108 50		
1,845	645 75				55	1,845	645 75	9	
63,154	22,103 90		716	167 06		716 63,154	167 06 22,103 90	10	
63,154	22,103 90		716	167 06		63,870	22,270 96		

2-3 EDWARD VII. A. 1903

No. 1.—General Statement

		·	TOTAL I		
	ARTICLES IMPORTED.	Countries.	Quantity.	Value.	Quantity.
	DUTIABLE GOODS—Con.		No.	\$	No.
1	Carriages and vehicles—Con. Railway passenger cars, 1st class	United States	16	38,200	16
2	Railway passenger cars, 2nd class	United States	2	1,340	2
3	Railway passenger cars, tram or horse	United States	18	6,071	18
4	Railway box and flat cars	Great Britain United States	8 984	1,452 412,479	
		Total	992	443,931	992
5	Railway cars, parts of	BelgiumGermany		70 56,383	
		Total		371,346	
6	Railway or road scrapers	United States	1,433	**80,G17	4,350
7	Sleighs	United States	478	11,361	478
8	Wheelbarrows, and trucks and hand-carts	Great Britain United States	32 12,887	187 44,707	8 12,946
		Total	12,919	44,894	12,954
9	Bicycles and tricycles	Great Britain. France Germany United States.	11 1 1 5,849	377 15 76 81,246	$egin{pmatrix} 4 \\ 1 \\ 1 \\ 6,252 \end{pmatrix}$
		Total	5,862	81,714	6,258
10	Bicycles and tricycles, parts of	Great Britain United States		5,370 119,980	
				125,350	
11	Children's carriages and sleds	Great Britain Germany United States	1,002 1 8,305	934 3 $10,240$	1 8,305
		Total	9,308	11,177	8,306

SESSIONAL PAPER No. 11 OF IMPORTS—Continued.

ENTERED FOR HOME CONSUMPTION.

General Tarif	ff.	Pr	eferential T	ariff.	Total.			
Value.	Duty.	Quantity.	Value.	Duty.	Quantity.	Value.	Duty Collected.	
s	\$ cts.	No.	\$	\$ cts.	No.	\$	\$ cts.	
38,200	11,460 00				16	38,200	11,460 00	
1,340	402 00				2	1,340	402 00	
6,071	1,821 30				18	6,071	1,821 30	
1,452 442,479	435 60 132,743 70				8 984	1,452 442,479	435 60 132,743 70	
443,931	133,179 30			• • • • • • • • • • • • • • • • • • • •	992	443,931	133,179 30	
70 56,383 313,850	21 00 16,914 90 94,155 00		3,209	641 80		3,209 70 56,383 313,850	641 80 21 00 16,914 90 94,155 00	
370,303	111,090 90		3,209	641 80		373,512	111,732 70	
30,290	9,087 00	• • • • • • • • • • • • • • • • • • • •			4,359	30 290	9,087 00	
11,361	2,840 25				478	• 11,361	2,840 25	
65 45,002	19 50 13,500 60	24	122	24 40	32 12,946	187 45,002	43 90 13,500 60	
45,067	13,520 10	24	122	24 40	12,978	45,189	13,544 50	
56 15 76 87,696	16 80 4 50 22 80 26,308 80	7	321	64 20	11 1 1 6,252	377 15 76 87,696	81 00 4 50 22 80 26,308 80	
87,843	26,352 90	7	321	64 20	6,265	88,164	26,417 10	
395 105,672	118 50 31,701 60		4,975	995 00		5,370 105,672	1,113 50 31,701 60	
106,067	31,820 10		4,975	995 00		111,042	32,815 10	
3 10,240	1 05 3,584 00	1,002	934	217 94	1,002 1 8,305	934 3 10,240	217 94 1 05 3,584 00	
10,243	3,585 05	1,002	934	217 94	9,308	11,177	3,802 99	

2-3 EDWARD VII., A. 1903 No. 1.—GENERAL STATEMENT

·		TOTAL I		
ARTICLES IMPORTED.	Countries.	Quantity.	Value.	Quantity.
DUTIABLE GOODS—Con.		Yds.	8	Yds.
1 Carpets, N.E.S	Great Britain B. E. Indies Austria-Hungary France. Germany United States.	184,334 100 16 490 1,285 2,881	115,550 139 45 365 860 2,086	100 16 490 1,285
	Total	189,106	119,045	8,005
2 Carpet sweepers	United States	No. 2,860	9,067	No. 2,860
3 Cash registers	United States	813	109,921	813
4 Celluloid, moulded into sizes for handles of knives and forks, not bored nor otherwise manufactured, also moulded celluloid balls and cylinders, coated with tin-foil or not, but not finished or further manufactured, and celluloid lamp shade blanks.	Great Britain	:	43	············
5 Celluloid, manufactures of, N.E.S	Great Britain. France Germany. United States		3,710 3,060 1,754 14,084	
•	Total		22,608	
6 Cement, hydraulic or waterlime	United States	Cwt. 29,585	17,755	Cwt. 29,585
7 Portland	Great Britain. Belgium France. Germany United States. Total	357,679 382,365 165 98,949 1,183,408 2,022,566	145,315 119,119 50 33,626 563,641 861,751	$ \begin{array}{r} 9,170 \\ 365,505 \\ 165 \\ 108,597 \\ 1,183,425 \\ \hline 1,666,862 \end{array} $
8 N.E.S	a			
o N.B.S.	France		1,358 290	
	Total		10,801	
9 Manufactures of N.O.P	Great Britain United States		28 1,436	
	Total		1,464	

OF IMPORTS—Continued.

ENTERED FOR H	OME C	ONSUM	PTION.
---------------	-------	-------	--------

General Tariff.		Pre	Preferential Tariff. Total.					
Value.	Duty.	Quantity.	Value.	Duty.	Quantity.	Value.	Duty Collected.	
8	\$ cts.	Yds.	\$	\$ cts.	Yds.	\$	\$ cts.	
4,347 139 45 365 860 2,086	1,521 45 48 65 15 75 127 75 301 00 730 10	180,508	110,324	25,742 50	183,741 100 16 490 1,285 2,881	114,671 139 45 365 860 2,086	27,263 95 48 65 15 75 127 75 301 00 730 10	
7,842	2,744 70	180,508	110,324	25,742 50	188,513	118,166	28,487 20	
9,067	2,720 10	No.			No. 2,860	9,067	2,720 10	
109,921	32,976 30				813	109,921	32,976 30	
			43	2 87		43	2 87	
218 3,270 1,754 14,084	43 60 654 00 350 80 2,816 80		3,480	464 12		3,698 3,270 1,754 14,084	507 72 654 00 350 80 2,816 80	
19,326	3,865 20		3,480	464 12		22,806	4,329 32	
17,755	3,698 14	Cwt.			Cwt. 29,585	17,755	3,698 14	
3,194 113,603 50	1,146 25 45,688 12 20 82 13,574 62	304,754	120,005	25, 396 04	313,924 365,505 165	123,199 113,603 50	26,542 29 45,688 12 20 82 13,574 62	
33,148 563,657	13,574 62 147,928 07				108,597 1,183,425	33,148 563,657	13,574 62 147,928 07	
713,652	208,357 88	304,754	120,005	25,396 04	1,971,616	833,657	233,753 92	
71 1,358 290 5,677	14 20 271 60 58 00 1,135 40		3,374	449 89		3,445 1,358 290 5,677	464 09 271 60 58 00 1,135 40	
7,396	1,479 20		3,374	449 89		10,770	1,929 09	
1,436	287 20		28	/3 73		28 1,436	3 73 287 20	
1,436	287 20		28	3 73		1,464	290 93	

2-3 EDWARD VII., A. 1903 No. 1.—General Statement

_		\\			
			TOTAL I	MPORTS.	
	ARTICLES IMPORTED.	Countries.	Quantity.	Value.	Quantity.
	DUTIABLE GOODS—Con.			. 8	
-		IC . D :			
1	Chalk prepared	Belgium. France. Germany. United States.		933 26 498 799 9,081	
		Total		11,337	
. 2	Chicory, kiln-dried, roasted or ground	Great Britain Belgium Germany United States.	Lbs. 75,033 6,793 16,299 11,713	2,735 290 545 609	Lbs. 13,134 5,673 9,202 12,036
		Total	109,838	4,179	40,045
3	Church vestments of any material	Y3 1 1		604 68 11,259 56 9 1,156	
			Calla	1 -	Calla
			Galls.		Galls.
4	Cider, clarified or refined	Great Britain	150 6	$\begin{array}{c} 247 \\ 3 \end{array}$	$\frac{10}{6}$
		France United States	188 1,932	140 3,338	$172 \\ 1,742$
		Total			
		Total	2,276	3,728	
5	Cider, not clarified or refined	FranceUnited States	90 784	27 180	90 784
		Total	874	207	874
6	Clocks	Great Britain. Austria-Hungary. France Germany Russia Switzerland. United States.		45 5,781 16,377 166 339 195,819	
		Total		230,509	
7	Clock keys and clock movements	Great BritainFranceGermanyUnited States		943 185 24 2,129	
		Total		3,281	

SESSIONAL PAPER No. 11 OF IMPORTS—Continued.

eneral Tarif	f.	Pre	eferential T	ariff.		Total.	
Value.	Duty.	Quantity.	Value.	Duty.	Quantity.	Value.	Duty Collected.
\$	\$ cts.		\$	\$ cts.		\$	\$ ets.
363	72 60		570	76 03		933	148 63
$\frac{26}{498}$	5 20 99 60					26 498	5 20 99 60
799	159 80					799	159 80
9,081	1,816 20				••••	9,081	1,816 20
10,767	2,153 40		570	76 03		11,337	2,229 43
450 243 330 631	525 36 226 92 368 08 481 44		2,304	1,648 45	Lbs. 74,949 5,673 9,202 12,036	2,754 243 330 631	2,173 81 226 92 368 08 481 44
1,654	1,601 80	61,815	2,304	1,648 45	101,860	3,958	3,250 25
83 68 11,742 56 9 1,156	16 60 13 60 2,348 40 11 20 1 80 231 20		521	69 49		604 68 11,742 56 9 1,156	86 09 13 60 2,348 40 11 20 1 80 231 20
13,114	2,622 80		521	69 49		13,635	2,692 29
		Galls.			Galls.		
80	1 00		167	9 33	150	247	10 33
$\begin{array}{c} 3 \\ 120 \end{array}$	60 17 20				$\begin{array}{c} 6 \\ 172 \end{array}$	120	17 90
2,802	174 20				1,742	2,802	$\begin{array}{c} 17 & 20 \\ 174 & 20 \end{array}$
3,005	193 00	140	167	9 33	2,070	3,172	202 33
27 180	. 4 50 39 20				90 784	27 180	4 50 39 20
207	43 70				874	207	43 70
3,348 45 $5,781$ $16,955$ 166 339 $196,023$	837 00 11 25 1,445 25 4,238 75 41 50 84 75 49,005 75		8,057	1,342 90		11,405 45 5,781 16,955 166 339 196,023	2,179 90 11 25 1,445 25 4,238 75 41 50 84 75 49,005 75
222,657	55,664 25		8,057	1,342 90		230,714	57,007 15
107 185	26 75 46 25 6 00		836	139 35		943 185 24 2,129	166 10 46 25 6 00 532 25
2,129	532 25					2,120	002 20

2-3 EDWARD VII., A. 1903

No. 1.—General Statement

			TOTAL I	MPORTS.	
	ARTICLES IMPORTED.	Countries.	•		
			Quantity.	Value.	Quantity.
	DUTIABLE GOODS—Con.		No.	. \$	No.
1	Clothes wringers, and parts thereof, for domestic use	United States	9,918	16,796	9,958
2	Cloths, not rubbered or made waterproof, whether of wool, cotton, unions, silk or ramie, sixty inches or over in width and weighing not more than seven ounces to the square yard imported exclusively for the manufacture of mackintosh clothing.		Yds. 343,610	70,631	Yds.
3	Coal—Bituminous	Great Britain Norway & Sweden United States	Tons. 42,479 150 3,204,627	95,159 300 5,924,670	Tons. 280 150 3,009,135
		Total	3,247,256	6,020,129	3,009,565
4	Dust, N.E.S	Great Britain United States	23,287 469,568	31,211 $234,559$	466,261
		Total	492,855	265,770	466,261
5	Cocoa carpeting, mats, rugs and matting	Great Britain Germany Japan United States			
		· Total		4,783	
6	Cocoa nuts, imported from place of growth by vessel direct to a Canadian port	B. W. Indies Porto Rico	No. 2,227,931 2,030	37,087 43	No. 24,415 2,030
		Total	2,229,961	37,130	26,445
7	Cocoa nut, N.E.S	B. W. Indies U. States	57,700 100,799	932 3,437	57,700 100,299
		Total	159,499	4,369	157,999
8	Cocoa nuts, desiccated, sweetened or not.	G. Britain B. W. Indies U. States	Lbs. 6,791 1,300 11,246	487 81 1,435	Lbs.
		Total	19,337	2,007	11, 171
9	Cocoa paste, chocolate paste, cocoa and cocoa butter, N.O.P	G. Britain	469,011 712 84 941	75,154 155	11,325 200 712
	7'	Germany Holland Switzerland U. States.	84,941 19,252 1,100 311,899	17,937 5,292 212 67,178	87,041 19,252 311,011
		Total	886,915	165,928	429,541

SESSIONAL PAPER No. 11 of Imports—Continued.

	ENTERED	FOR	HOME	CONSUMPTION
--	---------	-----	------	-------------

General Tariff.		Pre	eferential T	ariff.	riff. Total.			
Value.	Duty.	Quantity.	Value.	Duty.	Quantity.	Value.	Duty Collected.	
\$	\$ cts.	No.	\$	\$ ets.	No.	\$	\$ eta	s.
16,916	5,920 60	a			9,958	16,916	5,920 6	60
	,			·				
		Yds. 347,171	70,371	7,037 10	Yds. 347,141	70,371	7,037 1	10
554 300 5,626,695	148 40 79 50 1,594,841 60	Tons. 37,827	84,509	13,366 42	Tons. 38,107 150 3,009,135	85,063 300 5,626,695	13,514 8 79 5 1,594,841 6	50
5,627,549		37,827	84,509	13,366 42	3,047,392	5,712,058	1,608,435 9	-
233,339	42,539 51	23,287	31,211	2,018 07	23,287 466,261	31,211 233,339	2,018 0 42,539 5	
233,339	42,539 51	23,287	31,211	2,018 07	489,548	264,550	44,557 5	58
632 19 1,985 530	158 00 4 75 496 25 132 50		2,055	342 52		2,687 19 1,985 530	500 5 4 7 496 2 132 5	75 25
3,166	791 50		2,055	342 52		5,221	1,134 0)2
401 43	122 08 10 15	No. 2,211,324	36,577	7,371 15	No. 2,235,739 2,030	36,978 43	7,493 2 10 1	23 L5
444	132 23	2,211,324	36,577	7,371 15	2,237,769	37,021	7,503 3	38
932 3,400	577 00 1,002 99			,	57,700 100,299	932 3,400	577 0 1,002 9	
4,332	1,579 99	• • • • • • • • • • • • • • • • • • • •			157,999	4,332	1,579 9	9
1,472	573 55	Lbs. 7,831 260	552 16	261 03 8 67	Lbs. 7,831 260 11,471	552 16 1,472	261 0 8 6 573 5	57
1,472	573 55	8,091	568	269 70	19,562	2,040	843 2	25
2,000 35 155 18,375 5,292	453 00 8 00 28 48 3,481 64 770 08	433,270	70,497	11,554 07	444,595 200 712 87,041 19,252	72,497 35 155 18,375 5,292	12,007 0° 8 00 28 4 3,481 6 770 0°	00 18 14
66,932	12,440 44				311,011	66,932	12,440 4	4
92,789	17,181 64	433,270	70,497	11,554 07	862,811	163,286	28,735 7	1

2-3 EDWARD VII., A. 1903

No. 1.—GENERAL STATEMEN	No.	. 1	GENERAL.	STATEMEN
-------------------------	-----	-----	----------	----------

		1		
		TOTAL I	MPORTS.	
ARTICLES IMPORTED.	Countries.			
		Quantity.	Value.	Quantity.
DUTIABLE GOODS—Con.		Lbs.	\$	Lbs.
Cocoa shells and nibs, chocolate and other preparations of cocoa, N.E.S	Great Britain B. W. Indies	352,245 150	76,417 15	10,555 150
	France. Germany. Holland. Switzerland. United States.	$\begin{array}{c} 2,478 \\ 7,326 \\ 31,731 \\ 6,000 \\ 219,157 \end{array}$	718 1,791 9,637 1,944 63,638	$\begin{array}{r} 4,282 \\ 5,597 \\ 32,787 \\ 6,376 \\ 217,161 \end{array}$
	Total	619,087	154,160	276,908
2 Coffee, green, N.E.S	France,	4,094 6,996 519,949	522 836 54,358	4,094 6,996 512,258
	Total	531,039	55,716	523,348
3 Coffee, extract of, N.E.S., or substitutes therefor of all kinds	Great Britain United States	9,717 50,480	$2,691 \\ 2,522$	28 52,595
4 " roasted or ground, when not imported	Total	60,197	5,213	52,623
direct from the country of growth		2,066 914 288,808	523 139 57,271	1,150 914 273,552
	Total	291,788	57,933	275,616
" roasted or ground, and imitations of and substitutes for, N.O.P	Great Britain United States	12 137,045	4 15,725	137,068
	Total	137,057	15,729	137,068
6 " condensed with milk	Great Britain	336	48	
7 Collars of cotton or linen, xylonite, xyolite and celluloid	Great Britain. Austria-Hungary Belgium France	Doz. 28,514 8,562 83 954	29,329 5,856 67 705	Doz. 3,010 8,562 83 954
	Switzerland	17,177 2,576 35,396	16,078 1,936 35,986	17,177 2,576 35,384
	Total	93,262	89,957	67,746
8 Combs for dress and toilet, of all kinds	Great Britain. Austria-Hungary. Belgium China		59,734 42 297 19	
	Germany		11,583 28,849 50,522	
	Total		151,046	

OF IMPORTS-Continued.

ENTERED	FOR	НомЕ	CONSUMPTION.
---------	-----	------	--------------

General Tariff.		Pre	eferential T	ariff.		Total.		
Value.	Duty.	Quantity.	Value.	Duty.	Quantity.	Value.	Duty Collected.	
s	\$ ets.	Lbs.	8	\$ cts.	Lbs.	8	\$ cts	3.
5,211	1,042 20	318,790	66,295	8,839 53	329,345	71,506	9,881 7	3
15 1,129	3 00 225 80				150 4,282 5,597 32,787	15 1,129	3 0 225 8	0
1,549	309 80 1,914 40				5,597	1,549	309 8	
9,572 1,901	380 20				6,376 217,161	9,572 1,901	1,914 4 380 2	0
1,901 63,369	12,673 80		•••		217,161	63,369	12,673 8	0
82,746	16,549 20	318,790	66,295	8,839 53	595,698	149,041	25,388 7	3
522	52 20				4,094	522	52 2	
836 53,578	83 60 5,357 80				6,996 512,258	836 53,578	\$3 60 5,357 80	
54,936	5,493 60				523,348	54,936	5,493 6	0
	0.04	0.050	2.000	100 80	0.504	0.000	101.0	
2,605	0 84 1,577 85	9,676	2,682	193 52	9,704 52,595	2,688 2,605	194 30 1,577 88	5
2,611	1,578 69	9,676	2,682	193 52	62,299	5,293	1,772 2	-{
311	54 10	916	212	26 34	2,066	523	80 4	
139 53,831	32 18 10,853 96				914 273,552	139 53,831	32 18 10,853 9	6
54,281	10,940 24	916	212	26 34	276,532	54,493	10,966 5	8
		12	4	0 16	12	4	0 10	6
15,728	2,741 36				137,068	15,728	2,741 30	6
15,728	2,741 36	12	4	0 16	137,080	15,732	2,741 5	2
		216	30	6 00	216	30	6 00	0
9.000	1.015.00	Doz.	00,400	0.100.00	Doz.	90, 930	F 101 0	0
2,900 5,856	1,015 00 2,049 60	25,524	26,429	6,166 96	28,534 8,562	29,329 5,856	7,181 90 2,049 60	0
67	23 45				83	67	23 43	õ
705 16,078	246 75 5,627 30				954 17,177	705 16,078	246 73 5,627 30	0
1,936	677 60				2,576	1,936	677 60	0
35,977	12,591 95	• • • • • • • • • • • • • • • • • • • •			35,384	35,977	12,591 93	5
63,519	22,231 65	25,524	26,429	6,166 96	93,270	89,948	28,398 6	1
2,098	734 30		57,653	13,452 84		59,751	14,187 1	4
42 297	14 70 103 95					42 297	14 70 103 98	อ
19	6 65					19	6 63	õ
11,583 28,849					• • • • • • • • • • • • • • • • • • • •	11,583 28,849	4,054 0	
28,849 50,522	10,097 15 17,682 70					50,522	10,097 18 17,682 70	0
93,410	32,693 50		57,653	13,452 84		151,063	46,146 3	-1
00,110	02,000 00		01,000	10, 102 01		202,000	20,110 0	1

^{11—}ii—3½

2-3 EDWARD VII., A. 1903 .

No. 1.—General Statement

		Total I	MPORTS.	
ARTICLES IMPORTED.	Countries.			
		Quantity.	Value.	Quantity.
DUTIABLE GOODS—Con.			\$	
Copper and manufactures of: Nails, tacks, rivets and burs or washers	Great Britain United States			
	Total		7,454	
2 Wire, plain, tinned or plated	Great Britain Newfoundland United Statas	Lbs. 70 45,700	11 4,044	Lbs.
	Total	557,498	89,836 93,891	557,498
3 Wire cloth, &c	Great Britain France United States		1,501 193 238	
	Total		1,932	
4 All other manufactures of, N.O.P	Germany		2,195 32 330 25	
	Total			
5 Cordage, cotton of all kinds	Great Britain United States	15,301 91,132	1,993 10,558	219 91,132
	Total	106,433	12,551	91,351
6 N.E.S. (See Twines)	Great Britain Newfoundland China Norway & Sweden Russia United States	763,902 450 73 402 5,460 469,612	27 4 35 592	28,384 450 73 402 5,460 455,276
	Total	1,239,899	133,558	490,045
7 Corks, and other manufactures of corkwood, or cork-bark, N.O.P	Great Britain. France. Germany Portugal. Spain. United States.		9,793 7,731 493 38,080 65,715 13,522	
- 1	Total		135,334	

SESSIONAL PAPER No. 11 DF IMPORTS—Continued.

General Tariff	i.	Pre	ferential T	ariff.		Total.	
Value.	Duty.	Quantity.	Value.	Duty.	Quantity.	Value.	Duty Collected.
\$	\$ ets.		\$	\$ ets.		\$	\$ cts
27 7,062	8 10 2,118 60		365	73 00		392 7,062	81 10 2,118 60
7,089	2,126 70	• • • • • • • • • • • • • • • • • • • •	365	73 00		7,454	2,199 70
4,044 89,836	606 60 13,475 40	Lbs. 70	11	1 10	45,700 557,498	11 4,044 89,836	1 10 606 60 13,475 40
93,880	14,082 00	70	11	1 10	603,268	93,891	14,083 10
193 238	48 25 59 50		1,501	250 18	••••	1,501 193 238	250 18 48 25 59 50
431	107 75		1,501	250 18		1,932	357 93
261 2,195 32 330 25 42,275	78 30 658 50 9 60 99 00 7 50 12,682 50		1,891	378 20		2,152 2,195 32 330 25 42,275	456 50 658 50 9 60 99 00 7 50 12,682 50
45,118	13,535 40		1,891	378 20		47,009	13,913 60
58 10,558	14 50 2,639 50	15,082	1,935	322 62	15,301 91,132	1,993 10,558	337 12 2,639 50
10,616	2,654 00	15,082	1,935	322 62	106,433	12,551	2,976 62
2,484 27 4 35 592 52,483	621 00 6 75 1 00 8 75 148 00 13,120 75	735,518	75,747	12,624 65	$763,902 \\ 450 \\ 73 \\ 402 \\ 5,460 \\ 455,276$	78,231 27 4 35 592 52,483	$13,245 65 \\ 6 75 \\ 1 00 \\ 8 75 \\ 148 00 \\ 13,120 75$
55,625	13,906 25	735,518	75,747	12,624 65	1,225,563	131,372	26,530 90
8,860 6,212 639 34,168 66,750 13,893	1,772 00 1,242 40 127 80 6,833 60 13,350 00 2,778 60		933	124 45		9,793 6,212 639 34,168 66,750 13,893	1,896 45 1,242 40 127 80 6,833 60 13,350 0) 2,778 60
130,522	26,104 40		933	124 45		131,455	26,228 85

2-3 EDWARD VII., A. 1903

No. 1.—General Statement

			-	
	·	TOTAL I	MPORTS.	
ARTICLES IMPORTED	Countries,	Quantity.	Value.	Quantity.
DUTIABLE GOODS—Con.			s	
1 Corsets	Great Britain Belgium France Germany United States		2,129 10,995 2,247	
	Total		101,807	
		Lbs.		Lbs.
2 Corset clasps, busks, blanks and steels, and corset wires, tipped or untipped	Great Britain Germany United States	788 1,797 14,741	270 959 2,864	788 1,797 14,741
	Total	17,326	4,093	17,326
3 Costumes and scenery, theatrical	United States		9,291	
4 Cotton, manufactures of:		Yds.		Yds.
Duck, gray or white, N.E.S	Great Britain United States	27,080 335,290	5,438 49,281	530 322,152
	Total	362,370	54,719	322,682
5 Embroideries, white	Great Britain Austria-Hungary France Germany Italy. Switzerland United States		$\begin{array}{c} 8,636 \\ 23,213 \\ 10,127 \\ 69 \\ 238,252 \end{array}$	
	Total		366,522	
6 Gray, unbleached cotton fabrics	Great Britain France United States	2,315,840 12,214 1,124,779	74,915 643 50,174	
	Total	3,452,833	125,732	1,483,571
4				
7 White or bleached cotton fabrics	Great Britain Belgium France Germany Switzerland United States	7,439,401 208 131,583 77,421 89,042 2,629,013	550,518 18 13,008 11,077 10,316 166,872	208 131,583 77,421 89,615
	Total	10,366,668	751,809	

SESSIONAL PAPER No. 11 OF IMPORTS—Continued.

neral Tariff	f.	Pr	referential T	lariff.		Total.		
Value.	Duty.	Quantity.	Value.	Duty.	Quantity.	Value.	Duty Collected.	
s	\$ cts.		s	\$ ets.		\$	\$ cts	
1,209 11,226 2,247 259 86,458	423 15 3,929 10 786 45 90 65 30,260 30		1,086	253 44		2,295 11,226 2,247 259 86,458	676 59 3,929 10 786 44 90 63 30,260 30	
101,399	35,489 65		1,086	253 44		102,485	35,743 09	
270	0.4 5.5	Lbs.			Lbs.	970	0.4 %4	
270 959 2,864	94 50 335 65 1,002 40		• • • • • • • •	• • • • • • • • • • •	788 1,797 14,741	270 959 2,864	94 50 335 63 1,002 40	
4,093	1,432 55				17,326	4,093	1,432 55	
8,975	1,795 00					8,975	1,795 00	
		Yds.			Yds.			
70 46,766	15 75 10,522 57	26,550	5,368	805 22	27,080 322,152	5,438 46,766	820 97 10,522 57	
46,836	10,538 32	26,550	5,368	805 22	349,232	52,204	11,343 54	
75,506 8,636 22,374 9,897 69 234,880 9,091	18,876 50 2,159 00 5,593 50 2,474 25 17 25 58,720 00 2,272 75		4,235	705 87		79,741 8,636 22,374 9,897 69 234,880 9,091	19,582 37 2,159 00 5,593 50 2,474 25 17 25 58,720 00 2,272 75	
360,453	90,113 25		4,235	705 87		364,688	90,819 12	
2,292 643 59,945	573 00 160 75 14,986 25	2,626,612	89,739	14,956 71	2,710,983 12,214 1,386,986	92,031 643 59,945	15,529 71 160 75 14,986 25	
62,880	15,720 00	2,626,612	89,739	14,956 71	4,110,183	152,619	30,676 71	
15,793 18 13,108 11,077 10,386 166,725	3,948 25 4 50 3,277 00 2,769 25 2,596 50 41,681 25	7,277,327	536,645	89,442 78	7,440,608 208 131,583 77,421 89,615 2,614,735	552,438 18 13,108 11,077 10,386 166,725	93,391 03 4 50 3,277 00 2,769 25 2,596 50 41,681 25	
217,107	54,276 75	7,277,327	536,645	89,442 78	10,354,170	753,752	143,719 53	

2-3 EDWARD VII., A. 1903 No. 1.—GENERAL STATEMENT

TOTAL IMPORTS. Countries. Quantity. Value. Value. Quantity. Quantity. Value. Quantity. Quantity. Value. Quantity. Quantity. Quantity. Quantity. Quantity. Quantity. Value. Quantity. Quantit
Quantity. Value. Quantity. Value. Quantity.
DUTIABLE GOODS—Con. Yds. \$ Yds.
Cotton, manufactures of—Con. Fabrics, printed, dyed or coloured, N.O.P. Great Britain Belgium
Fabrics, printed, dyed or coloured, N.O.P. Great Britain 27,383,821 2,727,579 649,50 649,50 610,5
Japan
2 Jeans, coutilles and sateens, imported by corset and dress stay-makers for use in their own factories. Great Britain. Great Britain. 22,745 4,111 4 Germany 504 159 50 United States. 936,002 84,268 936,00 Total. 959,251 88,538 936,55 3 Handkerchiefs Great Britain. China 45 France 5,577 Germany. 215,746 2262
Corset and dress stay-makers for use in their own factories. Great Britain. 22,745 4,111 4 Germany 504 159 50 United States. 936,002 84,268 936,002 Total. 959,251 88,538 936,55 936,002 Great Britain. 215,746 China 45 France 5,577 Germany 2,262 China 2,262 China 4,56 Chin
3 Handkerchiefs Great Britain 215,746 China 45 France 5,577 Germany 2,262
China 45 France 5,577 Germany 2,262
Japan
Switzerland. 7,796 United States. 1,559
Total
4 Batts, batting, and sheet wadding, not bleached, dyed or coloured
Total
5 Knitting yarn, hosiery yarn or other cotton yarn not bleached, dyed or coloured
Total
Wadding, batting, bleached, dyed or coloured
Total
7 Knitting yarn, hosiery yarn, &c., dyed or coloured
Total

SESSIONAL PAPER No. 11 of Imports—Continued.

General Tari	ff.	Pr	eferential T	ariff.		Total.		
Value.	Duty.	Quantity.	Value.	Duty.	Quantity.	Value.	Duty Collected.	
. \$	S cts.	Yds.	\$	\$ cts.	Yds.	\$	\$ c	ts.
75,301 2,115 32 108,300 23,699 73 82 16,284 599,410	26,355 35 740 25 11 20 37,905 00 8,294 65 25 55 28 70 5,699 40 209,793 50	26,744,239	2,663,716	621,537 60	27,393,747 8,325 594,093 143,502 151 935 82,779 7,944,635	2,739,017 2,115 32 108,300 23,699 73 82 16,284 599,410	647,892 740 11 37,905 8,294 25 28 5,609 209,793	25 20 00 65 55 70 40
\$25,296	288,853 60	26,744,239	2,663,716	621,537 60	36,168,662	3,489,012	910,391	20
16 159 84,268	3 20 31 80 16,853 60	22,699	4,095	545 98	22,745 504 936,002	4,111 159 84,268	549 31 16,853	80
84,443	16,888 60	22,699	4,095	545 98	959,251	88,538	17,434	58
8,166 45 5,547 2,262 424 7,796 1,559	2,858 10 15 75 1,941 45 791 70 148 40 2,728 60 545 65		206,963	48,291 95		215,129 45 5,547 2,262 424 7,796 1,559	51,150 15 1,941 791 148 2,728 545	75 45 70 40 60
25,799	9,029 65		206,963	48,291 95		232,762	57,321	60
8,497	2,124 25 2,124 25	Lbs. 110110	20	3 33	Lbs. 110 105,140 105,250	20 8,497 8,517	2,124 2,127	_
66 1,004 7,667	16 50 251 00 1,916 75	51,507	10,803	1,800 56	51,757 3,999 37,007	10,869 1,004 7,667	1,817 251 1,916	00
8,737	2,184 25	51,507	10,803	1,800 56	92,763	19,540	3,984	81
3 3,506	0 75 876 50				32,630	3,506	876	-
3,509	877 25		••••		32,635	3,509	877	25
295 11,002	$\begin{array}{c} 73 \ 75 \\ 2,750 \ 50 \end{array}$	56,268	10,767	1,794 57	57,310 59,940	11,062 11,002	1,868 2,750	
11,297	2,824 25	56,268	10,767	1,794 57	117,250	22,064	4,613	82

2-3 EDWARD VII., A. 1903 No. 1.—General Statement

-					
			TOTAL I	MPORTS.	
	ARTICLES IMPORTED.	Countries.	Quantity.	Value.	Quantity.
	DUTIABLE GOODS—Con.		Lbs.	\$	Lbs.
1	Cotton, manufactures of—Con. Cotton warps, N.E.S	Great Britain Newfoundland United States	2,838 40 12,401	581 8 1,892	591 40 12,401
		Total	15,279	2,481	13,032
2	Warp on beams	United States	Yds. 29,850	1,053	Yds. 29,850
-3	Seamless bags	Great Britain Argentina Germany United States	Lbs. 8,119 5,875 1,330 46,201	853 294 100 6,036	Lbs. 4,901 5,875 1,330 46,201
		Total	61,525	7,283	58,307
4	Sheets	Great Britain United States		3,503 1,496	
		Total		4,999	
5	Shirts of cotton	Great Britain Austria-Hungary China Germany Japan Switzerland United States	Doz. 5,664 422 43 1,009 9		Doz. 213 422 43 1,009 9 7 418
		Total	7,434	76,101	$\frac{7,418}{9,146}$
6	Sewing thread on spools	Great Britain Belgium. France. Germany		4,123 7,374	
		United States Total		101,794 254 858	
7	Sewing cotton thread in hanks, 3 and 6 cord		Lbs. '592,315 2,440		Lbs.
		Total	594,755	346,629	2,452
8	Crochet cotton thread, on spools or tubes or in balls	Great Britain Belgium France Germany		2,763 1,956 135 243	
		Spain United States		19,603	
		Total		24,707	

SESSIONAL PAPER No. 11 of Imports—Continued.

leneral Tariff.		Pr	eferential T	ariff.	,	Total.		
Value.	Duty.	Quantity.	Value.	Duty.	Quantity.	Value.	Duty Collected.	
\$	\$ ets.	Lbs.	\$	\$ cts.	Lbs.	s	\$ cts.	
90	22 50 2 00	2,247	491	81 84	2,838	581	104 34	
1,892	473 00				12,401	1,892	$\frac{2}{473} \frac{00}{00}$	
1,990	497 50	2,247	491	81 84	15,279	2,481	579 34	
1,053	263 25	Yds.			Yds. 29,850	1,053	263 25	
		Lbs.	010		Lbs.			
535 294	107 00 58 80	3,218	318	42 40	8,119 5,875	853 294	149 40 58 80	
6,036	$\begin{array}{cccc} 20 & 00 \\ 1,207 & 20 \end{array}$				5,875 1,330 46,201	100 6,036	20 00 1,207 20	
6,965	1,393 00	3,218	318	42 40	61,525	7,283	1,435 40	
145	43 50		3,358	671 60		3,503	715 10	
1,406	421 80					1,406	421 80	
1,551	465 30		3,358	671 60		4,909	1,136 90	
958	335 30	Doz. 5,196	27,208	6,348 59	Doz. 5,409	28,166	6,683 89	
1,235 179	432 25 62 65				422	1,235 179	432 25 62 65	
5,320	1,862 00				1,009	5,320	1,862 00	
42 73	14 70 25 55				9 32	42 73	14 70 25 55	
38,573	13,500 55				7,418	38,573	13,500 55	
46,380	16,233 00	5,196	27,208	6,348 59	14,342	73,588	22,581 59	
1,504	376 00		127,830	21,305 34		129,334	21,681 34	
12,322 4,011	3,080 50					129,334 12,322 4,011	21,681 34 3,080 50 1,002 75	
7,486 101,892	1,002 75 1,371 50 25,473 00					7,486	1,871 50 25,473 00	
101,892	25,473 00					101,892	25,473 00	
127,215	31,803 75		127,830	21,305 34		255,045	53,109 09	
6 1,236	90 185 40		345,387	34,538 70	Lbs. 592,315 2,440	345,393 1,236	34,539 60 185 40	
1,242	186 30	592,303	345,387	34,538 70	594,755	346,629	34,725 00	
			2,763	460 51		2.763	460 51	
1,956	489 00					2,763 1,956	489 00	
135 243	33 75 60 75					135 243	33 75 60 75	
7	1 75					7	1 75	
19,603	4,900 75					19,603	4,900 75	
21,944	_5,486 00		2,763	460 51		24,707	5,946 51	

2-3 EDWARD VII., A. 1903 No. 1.—General Statement

1		I .	1		1
			TOTAL :	Imports.	
	ARTICLES IMPORTED.	Countries.	Quantity.	Value.	
					Quantity.
	DUTIABLE GOODS—Con.	•	Lbs.	\$	Lbs.
1	Cotton, manufactures of—Con. All other cotton thread, N.E.S	Great Britain United States	600 3,057	166 470	
		Total		636	
			No.		No.
2	Bed quilts of cotton, N.O.P	Great BritainChinaFranceGermany	104,370 297 430 18	155	297
		United States: Total	12,805	10,003	12,830
3	Clothing	Great Britain	117,020		
	Clouding	Hong Kong. Austria-Hungary China France.		$ \begin{array}{r} 114,733 \\ 211 \\ 572 \\ 2,261 \\ 10,360 \end{array} $	
		Germany. Japan Switzerland United States.		27,394 352 2,294 213,646	
		Total	,	371,823	
4	Blouses and shirt waists	Great Britain Switzerland United States		$\begin{array}{c} 444 \\ 60 \\ 14,455 \end{array}$	
		Total		14,959	
5	Damask, &c., of cotton, N.O.P	Great Britain Switzerland United States		508	
		Total		11,824	
6	Cotton bags made up by the use of the needle, N.O.P	Great Britain		699	
		Austria-Hungary United States		22,510	• • • • • • • • • • • • • • • • • • • •
				23,254	
7	Hosiery, N.E.S	Great BritainBelgiumFrance		169 769	
		Germany Switzerland			
-		Total		110,549	

SESSIONAL PAPER No. 11 OF IMPORTS—Continued.

General Tariff	f.	Pre	ferential T	ariff.		Total.		
Value.	Duty.	Quantity.	Value.	Duty.	Quantity.	Value.	Duty Collected.	
S	\$ cts.	Lbs.	\$	\$ cts.	Lbs.	\$	\$ cts.	
470	117 50	600	166	27 67	600 3,057	166 470	27 67 117 50	1
470	117 50	600	166	27 67	3,657	636	145 17	
		No.			No.			
1,613 155 212 31 10,039	483 90 46 50 63 60 9 30 3,011 70	100,524	81,121	16,224 20	102,920 297 430 18 12,830	82.734 155 212 31 10,039	16,708 10 46 50 63 60 9 30 3,011 70	
12,050	3,615 00	100,524	81,121	16,224 20	116,495	93,171	19,839 20	
11,553 211 572 2,261 10,360 27,457 352 2,294 214,224	4,043 55 73 85 200 20 791 35 3,626 00 9,609 95 123 20 802 90 74,978 40		102,930	24,017 73		114,483 211 572 2,261 10,360 27,457 352 2,294 214,224	28,061 28 73 85 200 20 791 35 3,626 00 9,609 95 123 20 802 90 74,978 40	
269,284	94,249 40		102,936	24,017 73		372,214	118,267 13	
32 60 14,455	11 20 21 00 5,059 25		412	96 14		444 60 14,455	107 34 21 00 5,059 25	4
14,547	5,091 45		412	96 14		14,959	5,187 59	
1,425 508 1,758	427 50 152 40 527 40		8,133	1,626 60		9,558 568 1,758	2,054 10 152 40 527 40	5
3,691	1,107 30		8,133	1,626 60		11,824	2,733 90	
185 45 22,510	64 75 15 75 7,878 50		514	119 93		699 45 22,510	184 68 15 75 7,878 50	6
22,740	7,959 00		514	119 93		23,254	8,078 93	
7,885 169 769 59,305 544 20,154	2,759 75 59 15 269 15 20,756 75 190 40 7,053 90		21,879	5,105 31		29,764 169 769 59,305 544 20,154	7,865 06 59 15 269 15 20,756 75 190 40 7,053 90	7
88,826	31,089 10		21,879	5,105 31		110,705	36,194 41	

2-3 EDWARD VII., A. 1903 No. 1.—GENERAL STATEMENT

			TOTAL 3	Imports.	
	Articles Imported.	Countries.	Quantity.	Value.	Quantity.
	DUTIABLE GOODS—Con.		The state of the s	8	
1	Cotton, manufactures of—Con. Lampwicks	Great Britain France		2,061	
		Germany United States		7,618	
		Total		11,393	
2	Shawls	Great Britain United States	·····	1,183 42	
		Total		1,225	
			Doz. pairs.		Doz. pairs.
3	Socks and stockings	Great Britain Austria-Hungary France Germany	36,382 150 860 37,217	48,496 183 919 45,341	10,136 156 860 36,702
		Japan	30 79 13,384	14 77 11,188	36 79 13,264
		Total	88,102	106,218	61,221
`4	Tape not dyed or coloured	Great Britain France Germany United States		93 2,676	
		Total	•••••	32,141	
5	n dyed or coloured	Great Britain France Germany Switzerland		$10 \\ 1,656$	
		United States			
6	Towels	Great Britain Germany			
		Japan		11 221 1,505	
		Total		35,036	
7	Undershirts and drawers	Great Britain Germany Switzerland United States		1,863 893	
		Total		7,539	

OF IMPORTS—Continued.

ENTERED	FOR	HOME	CONSUMPTION.
---------	-----	------	--------------

eneral Tarif	f.	Pre	eferential T	Cariff.		Total.	
Value.	Duty.	Quantity.	Value.	Duty.	Quantity.	Value.	Duty Collected.
8	\$ ets.		\$	\$ cts.	Lbs.	s	\$ cts.
2,061 23 7,495	515 25 5 75 1,873 75		1,691	281 85		1,691 2,061 23 7,495	281 85 515 25 5 75 1,873 75
9,579	2,394 75		1,691	281 85		11,270	2,676 60
42 42 84	12 60 12 60 25 20		1,141	228 20		1,183 42 1,225	240 80 12 60 253 40
		D		220 20	7	1,220	200 40
11,475 183 919 41,964 14 77 11,073	4,016 25 64 05 321 65 15,737 40 4 90 26 95 3,875 55 24,046 75	Doz. pairs. 27,198	38,349	8,948 29	Doz. pairs. 37,334 , 150 , 860 36,702 30 79 13,264	49,824 183 919 44,964 14,77 11,073	12,964 54 64 05 321 65 15,737 40 4 90 26 95 3,875 55
					00,410		
618 93 2,676 4,166	154 50 23 25 669 00 1,041 50		24,726	4,121 31		25,344 93 2,676 4,166	4,275 81 23 25 669 00 1,041 50
7,553	1,888 25		24,726	4,121 31		32,279	6,009 56
6,243 10 1,656 56 2,191	2,185 05 3 50 579 60 19 60 766 85		15,439	3,602 44		21,682 10 1,656 56 2,191	5,787 49 3 50 579 60 19 60 766 85
10,156	3,554 60		15,439	3,602 44	• • • • • • • • • • • • • • • • • • • •	25,595	7,157 04
470 43 11 221 1,505	141 00 12 90 3 30 66 30 451 50		32,065	6,413 00		32,535 43 11 221 1,505	6,554 00 12 90 3 30 66 30 451 50
2,250	675 00		32,065	6,413 00		34,315	7,088 00
1,089 1,863 893 1,953	. 381 15 652 05 312 55 683 55		1,741	406 26		2,830 1,863 893 1,953	787 41 652 05 312 55 683 55
5,798	2,029 30		1,741	406 26		7,539	2,435 56

2-3 EDWARD VII., A. 1903 No. 1.—GENERAL STATEMENT

=					1
			TOTAL 1	IMPORTS.	
	Articles Imported.	Countries.	Quantity.	Value.	
					Quantity.
1	Cotton, manufactures of—Con. Uncoloured cotton fabrics, bleached, viz.:—Scrims and window scrims,		Yds.	\$	Yds.
	cambric cloths, muslin apron checks, brilliants, cords, piques, diapers, lenos, mosquito nettings; Swiss, jaconet and cambric nuslius, and plain,		0.045.004		
	str.ped or checked lawns	Great Britain France Germany. Switzerland. United States.	$\begin{array}{c} 2,047,984\\ 42,667\\ 11,430\\ 71,725\\ 50,794 \end{array}$	173,798 2,714 700 10,022 3,290	42,667
8,00		Total	2,224,600	190,524	234,536
2	Velvets, velveteens and plush fabrics, N.E.S	Great Britain	1,258,885 3,688 7,212 137,367	288,048 750 3,271 37,415 60	86,717 3,688 6,867 136,196
		United States Total	183,908	51,646 381,190	183,123
3	Other articles made by the seamstress from cotton fabrics, N.O.P	Great Britain Austria-Hungary China.		3	
		France. Germany Japan Switzerland.		1,945 4,309 29 86	
		Total		78,168	
4	Crapes, black	Great Britain France Germany United States		16,540 3,503 46 305	
		Total		20,394	
2	Cuffs of cotton, linen, xylonite, xyolite or		Pairs.		Pairs.
Э	celluloid	Great Britain	6,007 2,199 8,605	892 297 1,611	231 2,199 8,605
		Total	16,811	2,800	11,035

OF IMPORTS—Continued.

ENTERED	FOR	HOME	CONSUMPTION.
---------	-----	------	--------------

neral Tarif	f.	Pre	eferential T	Cariff.	Total.			
Value.	Duty.	Quantity.	Value.	Duty.	Quantity.	Value.	Duty Collected.	
\$	\$ cts.	Yds.	\$	\$ cts.	Yds.	s	\$ cts.	
The state of the s								
6,141	1,535 25	1,978,378	165,722	27,621 01	2,037,002	171,863	29,156 26	
$\begin{array}{c} 2,714 \\ 700 \\ 10,022 \end{array}$	678 50 175 00 2,505 50				42,667 11,430 71,725 50,090	2,714 700 10,022	678 50 175 00 2,505 50	
3,273	818 25	1,978,378	165,722	27,621 01	2,212,914	3,273	818 25	
22,850	5,712 50	1,910,910	100, , 22	27,021 01	2,212,314	100,012	33,333 51	
	0.500.50	1 100 (00	950 530	*1 010 00	1 055 005	00F 000		
28,435 750	8,530 50 225 00	1,168,490	259,563	51,912 60	1,255,207 3,688	287,998 750	60,443 10 225 00	
2,872	861 60 11,073 00				6,867 136,196	2,872 36,910	861 60	
36,910 60	18 00				172	60	11,073 00 18 00	
51,135	15,340 50				183,123	51,135	15,340 50	
120,162	36,048 60	1,168,490	259,563	51,912 60	1,585,253	379,725	87,961 20	
2 495	1,219 75		19,789	4,617 74		23,274	5,837 49	
3, 485	1 05			2,011 12		3	1 05	
1,945	15 75 680 75					45 1,945	15 75 680 75	
4,815	1,685 25					4,815	1,685 2 5 10 1 5	
29 86	10 15 30 10					29 86	10 15 30 10	
45,543	15,940 05					45,543	15,940 05	
55,951	19,582 85		19,789	4,617 74		75,740	24,200 59	
1								
838	167 60 714 20		15,501	2,066 94		16,339	2,234 54	
3,571	9 20					3,571	714 20 9 20	
305	61 00					305	61 00	
4,760	952 00	••••	15,501	2,066 94		20,261	3,018 94	
		Pairs.			Pairs.			
45	15 75	5,776	847	197 63	6,007	892	213 38	
297 1,611	103 95 563 85				2,199 8,605	297 1,611	103 95 563 85	
1,953	683 55	5,776	847	197 63	16,811	2,800	881 18	

2-3. EDWARD VII., A. 1903

No. 1.—General Statement

		Тотац І	MPORTS.	
ARTICLES IMPORTED.	Countries.	Quantity.	Value.	
	-			Quantity.
DUTIABLE GOODS—Con.			8	
1 Curtains and shams when made up, trimmed or untrimmed			332,352	
	Hong Kong Austria-Hungary China		$ \begin{array}{c} 15 \\ 202 \\ 74 \end{array} $	
	France		$31,043 \\ 3,726$	
	Japan			
	Total		476,378	
2 Cyclometers and pedometers	United States	-	504	
3 Dressing, harness, leather and shoe	Great Britain Belgium		1,807 427	
`.^	France United States		54,000	
Drugs, dyes, chemicals and medicines—	Total		56,393	
Acids— Acetic and pyroligneous, N.E.S., not exceeding proof strengths	United States	Galls.	3	Galls.
5 Acetic and pyroligneous, in excess of the strength of proof	Belgium	2,415	2,325	2 61 131
	Germany United States	18	4 14	131 4 18
	Total	2,437	2,343	216
6 Acid, acetic and pyroligenous, crude of any strength, not exceeding 30 p.c	Great Britain United States	400 5,978		5,978
	Total	6,378	730	5,978
7 Acid phosphate, N.O.P	Great Britain United States			Lbs. 200 263,526
	Total			
8 Acids, mixed, N.E.S	Great Britain United States		2 888	18,976
	Total		890	18,976
9 Muriatic and nitric	Great Britain	416		525
	United States	466,202	8,140	466,202
1	Total	467,143	8,200	466,727

OF IMPORTS—Continued.

ENTERED	FOR	HOME	CONSUMPTION.
---------	-----	------	--------------

eneral Tari	ff.	Preferential Tariff. Total.					
Value.	Duty.	Quantity.	Value.	Duty.	Quantity.	Value.	Duty Collected.
\$	\$ cts.		\$	\$ cts.		\$	\$ cts.
23,716 15 202 74	8,300 60 5 25 70 70 25 90		309,750	72,275 94		333,466 15 202 74	80,576 54 5 25 70 70
31,043 3,726 348 40,003	10,865 05 1,304 10 121 80 14,001 05					31,043 3,726 348 40,003	25 90 10,865 05 1,304 10 121 80 14,001 05
68,885	24,109 75 58,804 20		309,750	72,275 94		68,885 477,762	24,109 75 131,080 14
354	88 50					354	`88 50
20 427 159 53,738	5 00 106 75 39 75 13,434 50		1,787	297 90		1,807 427 159 53,738	302 90 106 75 39 75 13,434 50
51,344	13,586 00		1,787	297 90		56,131	13,883 90
3	1 80			• • • • • • • • • • • • • • • • • • • •	Galls.	3	1 80
9 34 46	4 90 55 42 71 13		2,733	3,011 11	3,016 61 131	2,742 34 46	3,016 01 55 42 71 13
4 14	6 23 22 36	• • • • • • •	• • • • • • • •		18	14	6 23 22 36
107	160 04	3,014	2,733	3,011 11	3,230	2,840	3,171 15
667	166 75	400	63	10 50	400 5,987	63 667	10 50 166 75
667	166 75	400	63	10 50	6,378	730	177 25
41 15,771	10 25 3,942 75		94	15 68	Lbs. 646 263,526	135 15,771	25 93 3,942 75
15,812	3,953 00	446	94	15 68	264,172	15,906	3,968 68
888	177 60	5	2	0 23	18,976	2 888	0 23 177 60
888	177 60	5	2	0 23	18,981	890	177 83
29 8,140	5 80 1,628 00	416	31	4 14	416 525 466,202	31 29 8,140	4 14 5 80 1,628 00
8,169	1,633 80	416	31	4 14	467,143	8,200	1,637 94

 $¹¹⁻ii-4\frac{1}{2}$

2-3 EDWARD VII., A. 1903 No. 1.—GENERAL STATEMENT

			TOTAL I	MPORTS.	
	Articles Imported.	Countries.	Quantity.	Value.	Quantity.
	DUTIABLE GOODS—Con.		Lbs.	\$	Lbs.
_	Drugs, dyes, &c.—Con.	Great Britain	2,247	492	504
1	Acid, sulphuric	France	720	53	
		United States	419,909	4,546	419,624
		Total	422,876	5,091	420,128
2	Other, N.E.S	Great Britain Germany United States	$142,272 \\ 20,610 \\ 270,137$	26,407 4,339 19,436	7,628 17,891 262,797
		Total	433,019	50,182	288,316
3	Aniline dyes, in packages of not less than 1 lb. weight	Great Britain United States	860 4,166	47	4,166
		Total	5,026	347	4,166
4	Gelatine and isinglass.	Great Britain Austria-Hungary	24,881 470	13,741 94	546 470
		Belgium	2,240	531	2,460
	,	FranceGermany	58,957 60,818	11,029 11,460	63,852 62,236
	,	Japan United States	35 49,205	20,206	35 48,929
		Total	196,606	57,071	178,528
5	Glue, powdered or sheet	Great Britain Austria Hungary	289,556 11,000	26,248 657	3,607 11,000
		BelgiumFrance	4,750 152,211	450 15,978	4,750 178,123
		Germany	881,247	56,876	826,029
		United States	1,993,212	165,363	655,249 1,678,758
		Total		100,000	
6	Glue, liquid	Great Britain		472	
		Austria-Hungary France United States		5 36 14,354	
		Total		<u></u>	
7	Glycerine, N.E.S	Great Britain	$836,044 \\ 2,240$	99,134 292	2,400 2,240
		France	24,368	3,424	24,418
	Clarify was and have recognificate money	Total	862,652	102,850	29,058
8	Glycerine, imported by manufacturers of explosives for use in the manufacture thereof in their own factories	Great Britain United. States	1,096,010 90,235	118,312 12,546	151,755 90,235
		Total	1,186,245	130,858	241,990
		Total	1,180,240	150,038	241,000

SESSIONAL PAPER No. 11 of Imports—Continued.

General Tari	General Tariff. Preferential Tariff. Total.			Total.			
Value.	Duty.	Quantity.	Value.	Duty.	Quantity.	Value.	Duty Collected.
\$	\$ cts.	Lbs.	\$	\$ ets.	Lbs.	\$	\$ cts.
58	14 50	603	43	7 17	1,107	101	21 67
4,525	1,131 25				419,624	4,525	1,131 25
4,583	1,145 75	603	43	7 17	420,731	4,626	1,152 92
2,025 4,155 18,824	405 00 831 00 3,764 80	128,015	22,153	2,953 77	135,643 17,891 262,797	24,178 4,155 18,824	3,358 77 831 00 3,764 80
25,004	5,000 80	128,015	22,153	2,953 77	416,331	47,157	7,954 57
300	60 00	860	47	6 24	860 4,166	47 300	6 24 60 00
300	60 00	860	47	6 24	5,026	347	66 24
231 94 571 11,458 11,229 10 20,165	57 75 23 50 142 75 2,864 50 2,807 25 2 50 5,041 25	22,355			22,901 470 2,460 63,852 62,236 35 48,929	12,937 94 571 11,458 11,229 10 20,165	2,175 45 23 50 142 75 2,864 50 2,807 25 2 50 5,041 25
468 657 450 17,448 51,133 65,232	10,939 50 117 00 164 25 112 50 4,362 00 13,533 25 16,308 00	22,355	25,885	4,314 27	289,242 11,000 4,750 178,123 826,029 655,249	26,353 657 450 17,448 54,133 65,232	13,057 20 4,431 27 164 25 112 50 4,362 00 13,533 25 16,308 00
138,388	34,597 00	285,635	25,885	4,314 27	1,964,393	164,273	38,911 27
134 5 36 14,408	33 50 1 25 9 00 3,602 00		338	56 34		472 5 36 14,408	89 84 1 25 9 00 3,602 00
14,583	3,645 75		338	56 34		14,921	3,702 09
876 292 3,430	175 20 58 40 686 00	839,256	97,694	13,025 94	841,656 2,240 24,418	98,570 292 3,430	13,201 14 58 40 686 00
4,598	919 60	839,256	97,694	13,025 94	868,314	102,292	13,945 54
15,069 12,546	1,506 90 1,254 60	623,511	68,011	4,534 08	775,266 90,235	83,080 12,546	6,040 98 1,254 60
27,615	2.761 50	623,511	68,011	4,534 08	865,501	95,626	7,295 58

2-3 EDWARD VII., A. 1903 No. 1.—General Statement

		TOTAL I	MPORTS.	
ARTICLES IMPORTED.	COUNTRIES.	Quantity.	Value.	Quantity.
				quantity.
DUTIABLE GOODS—Con.		Lbs.	\$	Lbs.
Drugs, dyes, &c.—Con. Camphor	Great Britain	45,444	8,456	895
	Germany	1,761 17,092	859 8,187	1,761 $16,172$
	United States	3,295	1,496	3,295
	Total	67,592	18,998	22,123
	100			
2 Opium (crude)	Great Britain	14,122	59,062	1,528
	B. E. Indies	54,876	192,112	
	Egypt Turkey	368 126	773 270	184 126
	Turkey United States	3,314	6,671	3,173
	Total	72,806	249,888	5,011
Other, N.E.S	United States	10,868	2,427	10,868
4 Liquorice, paste	Great Britain	32,451	2,799	41,608
Liquorice, paste	Italy	2,310	277	2,310
	Turkey United States	1,198,069 420,431	74,878 $28,836$	1,027,722 $420,431$
	Total	1,653,261	106,790	1,492,071
5 Liquorice, in rolls and sticks	Great Britain	23,057 1,814	2,467 356	9,271 1,814
	United States	274,170	22,947	273,930
3: =11	Total	299,041	25,770	285,015
6 Magnesia	Great Britain	11 019	1 026	
6 Magnesia	Germany	11,918 17,290	1,036 200	17,290
	United States	45,528	1,771	45,528
	Total	7 1,736	3,007	62,818
7 Milk Food, and other similar prepara- tions.	Great Britain		9,486	
	Newfoundland France		1,099	
	Switzerland United States		7,671 $20,509$	
32	Total		38,779	
8 Morphine.	Great Britain	Oz. 2,830	3,225	Oz.
	France	25	12	25
	United States	216	418	216
	Total	3,071	3,655	241

SESSIONAL PAPER No. 11 of Imports—Continued.

General Tariff.			eferential 1	Γariff.		Total.	
Value.	Duty.	Quantity.	Value.	Duty.	Quantity.	Value.	Duty Collected.
s	\$ cts.	Lbs.	\$	\$ cts.	Lbs.	8	\$ cts.
547 859 7,765 1,496	169 40 171 80 1,553 60 299 20	43,301	7,342	978 92	44,196 1,761 16,172 3,295	7,889 859 7,765 1,496	1,088 32 171 80 1,553 00 299 20
10,667	2,133 40	43,301	7,342	978 92		18,009	3,112 32
3,290 387 270 6,524	1,528 00 	5,836 61,218	21,011 218,523	3,886 66 40,812 00		24,301 218,523 387 270 6,524	5,414 66 40,812 00 184 00 126 00 3,173 00
10,471	5,011 00	67,648	239,534	44,693 66		250,005	49,709 66
2,427	485 40		****		10,868	2,427	485 40
3,424 277 65,456 28,836	684 80 55 40 13,091 20 5,767 20	1,506	*314	41 87	43,114 2,310 1,027,722 420,431	3,738 277 65,456 28,836	726 67 55 40 13,091 20 5,767 20
97,993	19,598 60	1,506	314	41 87	1,493,577	98,307	19,640 47
1,356 356 22,933	271 20 71 20 4,586 60	14,522	1,272	169 62	23,793 1,814 273,930	2,628 356 22,933	440 82 71 20 4,586 60
24,645	4,929 00	11,522	1,272	169 62	299,537	25,917	5,098 62
200	40 00 354 20	11,918	1,036	138 15	11,918 17,290 45,528	1,036 200 1,771	138 15 40 00 354 20
1,971	394 20	11,918	1,036	138 15	74,736	3,007	532 35
169 1,099 14 7,290 20,438	$\begin{array}{c} 50 & 70 \\ 329 & 70 \\ 4 & 20 \\ 2,187 & 00 \\ 6,131 & 40 \end{array}$		9,317	1,863 40		9,486 1,099 14 7,290 20,438	$\begin{array}{c} 1,914 \ 10 \\ 329 \ 70 \\ 4 \ 20 \\ 2,187 \ 00 \\ 6,131 \ 40 \end{array}$
29,010	8,703 00		9,317	1,863 40		38,327	10,566 40
12 418	2 40 83 60	Oz. 2,830	3,225	429 99	Oz. 2,830 25 216	3,225 12 418	429 99 2 40 83 60
430	86 00	2,830	3,225	429 99	3,071	3,655	515 99

2-3 EDWARD VII., A. 1903 No. 1.—General Statement

			,		
			TOTAL]	Imports.	
	ARTICLES IMPORTED.	COUNTRIES.	Quantity.	Value.	Qu ntity.
	DUTIABLE GOODS—Con.		Lbs.	\$	Lbs.
	Druge dyes, &c.—Con. Opium, powdered	Great Britain United States	208 12		15 12
		Total	220	602	27
2	Proprietary medicines, in liquid form, containing alcohol	China France Germany		7,414	
		Turkey United States		60,775	
		Total		75,086	
3	Proprietary medicines, not otherwise provided for	Belgium		321 2,714 22,815 4,047 1,103 222 216,993	
4	Potash or potassa, bicarbonate of	Great Britain United States	50,200 103,801	537 2,226	103,995
		Total	154,001	2,763	103,995
5	Soda, bicarbonate of	Great Britain France	2,465,437 205 9,620 2,220,211	5	93,084 205 9,620 2,219,461
	·	Total	4,695,473		2,322,370
6			10,135 353 23,193 35,983	6,093 101 4,732	1,495
7	Vaseline and all similar preparations of	Total	69,664	19,301	57,021
	petroleum, for toilet, medicinal and other purposes	Great BritainBelgium FranceUnited States	418 320 250 208,766	24	168 540 250 208,766
		Total	209,754	8,434	209,724

SESSIONAL PAPER No. 11

of Imports—Continued:

ENTERED	FOR	HOME	CONSUMPTION.
---------	-----	------	--------------

General Tariff.		Pre	eferential T	Cariff.		Total.			
Value.	Duty.	Quantity.	Value.	Duty.	Quantity.	Quantity. Value. Colle			
\$	\$ ets.	Lbs.	\$	\$ cts.	Lbs.	\$	\$ cts.		
37 69	20 25 16 20	193	496	173 • 70	208	533 69	193 95 16 20		
106	36 45	. 193	496	173 70	220	602	210 18		
4,311 11 5,499 2,615	2,155 50 5 50 2,749 50 1,307 50					4,311 11 5,499 2,615	2,155 50 5 50 2,749 50 1,307 50		
60,517	30,258 50	• • • • • • • • • • • • • • • • • • • •	• • • • • • •			60,517	30,258 50		
72,954	36,477 00		• • • • • • • • • • • • • • • • • • • •	• • • • • • • • • • • • • • • • • • • •		72,954	36,477 00		
2,688 43 2,636 22,037 3,482 905 222 217,642	672 00 10 75 659 00 5,509 25 870 50 226 25 55 50 54,410 50		65,953	10,992 54		68,641 43 2,636 22,037 3,482 905 222 217,642	11,664 54 10 75 659 00 5,509 25 870 50 226 25 55 50 54,410 50		
249,655	62,413 75		65,953	10,992 54	-	315,608	73,406 29		
2,204	440 80	50,200	537	71 61	50,200 103,995	587 2,204	71 61 440 80		
2,204	440 80	50,200	537	71 61	154,195	2,741	512 41		
1,194 5 147 38,955	238 80 1 00 29 40 7,791 00	2,377,307	26,063	3,475 17	2,470,391 205 9,620 2,219,461	27,257 5 147 38,955	3,713 97 1 00 29 40 7,791 00		
40,301	8,060 20	2,377,307	26,063	3,475 17	4,699,677	66,364	11,535 37		
363 101 4,527 8,247	90 75 25 25 1,131 75 2,061 75	8,840	5,746	957 76	10,335 353 19,094 36,079	6,109 101 4,527 8,247	1,048 51 25 25 1,131 75 2,061 75		
13,238	3,309 50	8,840	5,746	957 76	65,861	18,984	4,267 26		
17 39 24 8,341	5 95 13 65 8 40 2,919 35	250	29	6 77	418 540 250 208,766	46 39 24 8,341	12 72 13 65 8 40 2,919 35		
8,421	2,947 35	250	29	6 77	209,974	8,450	2,954 12		

2-3 EDWARD VII., A. 1903

No. 1.—General Statement

	·		TOTAL I	MPORTS.	
	ARTICLES IMPORTED.	- Countries.	Quantity.	Value.	
					Quantity.
	DUTIABLE GOODS—Con.		Lbs.	\$	Lbs.
1	Drugs, dyes, &c.—Con. Yeast cakes	United States	6,549	853	8,824
2	Yeast, compressed, in packages weighing less than 50 lbs	United States	915	166	915
3	Yeast, compressed, in bulk or mass of not less than 50 lbs	United States,	277,266	68,799	277,266
4	All other drugs, dyes and chemicals, &c., not otherwise provided for	Great Britain		198,877	
		Newfoun lland Austria-Hungary Belgiun			
		China		376 10,577	
		Italy. Japan. Switzerland.		17 1,983	
	Earthenware and chinaware (see bricks and	United States		248,831	
5	Baths, tubs and washstands of earthen- ware, stone, cement or clay, or of	Total			
	other material, N.O.P	Great Britain Germany United States		2,036 30 $76,266$	
		Total			
6	Brown or coloured earthen and stone- ware, and Rockingham ware	Great Britain Austria-Hungary		10,268 81	
		Germany		2,940	
		Total			
7	Decorated, printed or sponged, and all earthenware, N.E.S	Great Britain			
		Austria-Hungary China France		177	
		Germany Holland Italy.		664	
		Japan Turkey. United States.		2,419 2 $13,934$	
		Total		355,770	
8	Demijohns, churns and crocks	Great Britain			
		Germany Holland United States		1,082 23 5,978	
		Total		9,196	

OF IMPORTS—Continued.

General Tariff.		Preferential Tariff.			Total.				
Value.	Duty.	Quantity.	Value. Duty.		Quantity. Value.		Duty Collected.		
\$	\$ ets.	Lbs.	\$	\$ ets.	Lbs.	\$	\$ 0	ts.	
1,403	529 44				8,824	1,403	529	44	
166	54 90				915	166	54	90	
68,799	8,317 98				277,266	68,799	8,317	98	
26,660	5,332 00		151,871	20,250 01		178,531	25,582		
1 572	9 20 314 60					46 1,573	314	20	
1,573 3,164	632 80					3,164	632	80	
376	75 20					376	75	20	
10,449	75 20 2,089 80					10,449	75 2,089	80	
70,021	14,004 20					70,021	14.004	20	
17	3 40					17	3	40	
1,862	372 40					1,862	372 1,516	4(
7,580 $241,524$	1,516 00 48,304 80					7,580 241,524	48,304	80	
363,272	72,654 40		151,871	20,250 01		515,143	92,904	-	
303,212	72,004 40		131,6/1	20,250 01		010,140	32,304	7.1	
35	10 50		2,001	400 20		2,036	410	70	
30	9 00					30	9		
76,891	23,067 30					76,891	23,067	30	
76,956	23,086 80		2,001	400 20		78,957	23,487	00	
94	28 20		10,174	2,034 80		10,268	2,063	00	
81	24 30		10,114	2,001 00		81	24		
50	15 00					50	15	00	
2,940	882 00					2,940	882	00	
11,038	3,311 40					11,038	3,311	40	
14,203	4,260 90		10,174	2,034 80		24,377	6,295	70	
5,267 1,349	1,580 10		322,326	64,465 20		327,593	66,045	30	
1,349	404 70					1,349	404	70	
166	49 80				,	166	49 1,259	10	
4,197 18,486	1,259 10 5,545 80					4,197 18,486	5,545	80	
664	199 20				* * * * * * * * * * * * * * * * * * * *	664	199		
125	37 50					125	37	50	
2,430	729 00					2,430	729		
13,959	0 60 4,187 70					13,959	4,187	$\frac{60}{70}$	
46,645	13,993 50		322,326	64,465 20		368,971	78,458	70	
						;	450	00	
1,066	319 80		2,113	422 60		2,113 1,066	422 319		
1,000	$\frac{319}{2} \frac{80}{10}$	*** * * *				7		10	
5,978	1,793 40					5,978	1,793	40	
7,051	2,115 30		2,113	422 60		9,164	2,537	90	
(, U;) I	4,110 30		2,113	422 00		0,101	4,001	00	

2-3 EDWARD VII., A. 1903 No. 1.—General Statement

		TOTAL]	Imports.	
ARTICLES IMPORTED.	Countries.		1	
		Quantity.	Value.	
				Quantity.
DUTIABLE GOODS—Con.			\$	
Earthen and Chinaware—Con. White granite or ironstone ware, C.C.				
or cream coloured ware	Great Britain Austria-Hungary		122	
	France		1,150	
	United States		2,567	
	Total		153,548	
2 China and porcelain ware	Great Britain Hong Kong		75,166 93	
	Newfoundland Austria-Hungary		311	
	Belgium		428	
	Denmark		73	
	Germany.			
	Italy		$\frac{12}{22,214}$	
	Russia United States		15,708	
	Total		342,479	
	G . D :		77.070	
Earthenware tiles	Great Britain Belgium		166	
	Germany United States			
	Total		39,111	
4 Manufactures of earthenware, N.E.S	Great Britain		190 043	
indicates of carolinate, 11.13.5			877	
	France		5,450	
	Germany		835	
	Total		225,173	
5 Flavores	China	Doz.	517	Doz. 9,620
5 Eggs	Japan	9,272 150	42	150
	United States	767,140		762,802
	Total	776,562	170,260	772,572
6 Elastic round or flat, including garter	Great Britain		78,237	
	FranceGermany		612 758	
	United States		19,066	
	Total		98,673	

OF IMPORTS—Continued.

ENTERED FOR	HOME Co	NSUMPTION.
-------------	---------	------------

neral Tariff.		Pre	eferential T	ar:ff.	Total.			
Value.	Duty.	Quantity.	Value.	Duty.	Quantity.	Value.	Duty Collected.	
\$	\$ cts.		\$	S cts.		\$	\$ cts.	
685	205 50		171,456	34,291 20		172,141	34,496 70	
226	67 80		111,100	01,201 20		226	67 80	
1,206	361 80					1,206 1,523	361 80	
1,523 2,571	456 90 771 30					2,571	456 90 771 30	
6,211	1,863 30		171,456	34,291 20		177,667	36,154 50	
4,886	1,465 80		73,368	14,673 60		78, 254	16,139 40	
93	27 90					93	27 90	
311 9,192	93 30 2,757 60					9,192	93 30 2,757 60	
500	150 00					500	150 00	
1,298	389 40					1,298	389 40	
73 47,840	21 90 14,352 00			* * * * * * * * * * * * * * * * * * * *		47,840	21 90 14,352 00	
176,072	52,821 60					176,072	52,821 60	
12	3 60					12	3 60	
22,228	6,668 40 1 50					22,228	6,668 40 1 50	
15,452	4,635 60					15,452	4,635 60	
277,962	83,388 60		73,368	14,673 60		351,330	98,062 20	
					7		• • • • • • • • • • • • • • • • • • • •	
458	160 30		11,421	2,664 98		11,879	2,825 28	
166 32	58 10 11 20					166	58 10 11 20	
26,837	9,392 95		,			26,837	9,392 95	
27,493	9,622 55		11,421	2,664 98		38,914	12,287 53	
1,516	454 80 263 10		117,757	23,551 40		119,273 877	24,006 20	
877	3 90					13	263 10 3 90	
6,118	1,835 40					6,118	1,835 40	
9,268 835	$2,780 40 \\ 250 50$					9,268 835	2,780 40 250 50	
89,329	26,798 70					89,329	26,798-70	
107,956	32,386 80		117,757	23,551 40		225,713	55,938 20	
		Doz.			Doz.			
620	288 60				9,620	620	288 60	
168,795	4 50 22,884 06				762,802	168,795	4 50 22,884 06	
169,457	23,177 16				772,572	169,457	23,177 16	
				<u> </u>				
486	170 10		77,771	18,146 88		78,257	18,316 98	
612	214 20					612	214 20	
758 19,066	265 30 6,673 10					758 19,066	265 30 6,673 10	
				10.110.00				
20,922	7,322 70		77,771	18,146 88		98,693	25,469 58	

2-3 EDWARD VII., A. 1903

No. 1.—GENERAL STATEMENT

ARTICLES IMPORTED. COUNTRIES. Quantity. Value. Quantity. Value. Quantity. Quantity. Quantity. Quantity. Quantity.					
DUTIABLE GOODS Con. A. S M.			TOTAL	Imports.	
DUTIABLE GOODS—Con. 1 Electric light carbons and carbon points, of all kinds, N.E.S. 1 1 0 1 1 0 1 1 0 1 1	ARTICLES IMPORTED.	Countries.	Quantity.	Value.	0
Electric light carbons and carbon points, of all kinds, N.E.S. Great Britain 30 296 30 France 10 31 32 32 33 345 346					Quantity.
Electric light carbons and carbon points, of all kinds, N.E.S. France 1 10 1 10 1 10 1 10 1 1	DUTIABLE GOODS—Con.		M.	8	M
Germany			30	296	30
Electric light cerbons over 6 inches in circumference.		Germany,	360	3,456	360
France		Total	3,746	29,122	3,761
Selectric apparatus, N.E.S., insulators of all kinds, &c., electric and galvanic batteries. Careat Britain Careat Brita			1,597		1,597
batteries Newfoundland 15 Austria Hungary 49 Denmark 24 France 177 Germany 2,758 United States 918,637 Total 934,130			377,693	48,086	377,693
Denmark 24 France 177 2,758 2,758 1 2,758 2,		Great Britain Newfoundland		15	
United States. 918,637 Total		Denmark France		24 177	
## Electric motors, generators, dynamos and sockets ## Sockets ##		United States		918,637	
Sockets	4 Electric motors generators dynamos and	2000011111111111			
Embroideries, not otherwise provided for Austria-Hungary 23					
Austria-Hungary	1-1	Total	• • • • • • • • • • • • • • • • • • • •	332,914	
France 5,101 6 6 6 6 7 8 8 8 8 8 8 8 8 8	5 Embroideries, not otherwise provided for.	Austria-Hungary		23	
Japan 1,014 17,268 United States. 11,150 Total 62,760		France		5,101 5,378	
Total 62,760		Japan		1,014 17,268	
France		Total		62,760	
Total 23,946	6 Emery wheels and manufactures of emery	France		145	
B. W. Indies. 9 Newfoundland 944 China 933 France 6 Germany 7 St. Pierre 17 United States. 1,102,855					
China 933 France 6 Germany 7 St. Pierre 17 United States 1,102,855	7 Express parcels of small value	B. W. Indies		9	
St. Pierre		China		933 6	
Total		St. Pierre		17	
		Total	•••••	1,108,600	

OF IMPORTS-Continued.

ENTERED FOR HOME	E CONSUMPTION.	
------------------	----------------	--

General Tariff.		· Pr	eferential T	Cariff.		Total.			
Value.	Duty.	Quantity.	Value.	Duty.	Quantity.	Value.	Duty Collected.		
. \$	\$ cts.	М.	\$	\$ cts.	М.	\$	\$ ct	ts.	
295	103 25		1	0 23	30	296	103		
$\frac{10}{3,456}$	3 50 1,209 60				360	3,456	1,209	50 60	
25,488	8,920 80				3,370	25,488	8,920		
29,249	10.237 15		1	0 23	3,761	29,250	10,237	38	
150	00.05	No.			No. 1,597 376,096	150	00	O.E.	
153 47,933	22 95 7,189 95				376,096	153 47,933	$\frac{22}{7,189}$		
48,086	7,212 90				377,693	48,086	7,212	90	
F 010	1 904 00		7 157	1 100 00		12,373	2,496	00	
5,216 15	1,304 00 3 75		7,157	1,192 92		15	2,430	75	
49	12 25					49 24	3 12 6	25	
24 177	6 00 44 25					177	44	25	
3,460	865 00					3,460	865	00	
918,228	229,557 00	••••	• • • • • • • • • • • • • • • • • • • •			918,228	229,557	_	
927,169	231,792 25		7,157	1,192 92		934,326	232,985	17	
			0.400	400 (27		0 100	100	07	
330,062	82,515 50		2,422	403 67		$2,422 \\ 330,062$	403 82,515	50	
330,062	82,515 50		2,422	493 67		332,484	82,919	_	
14,648	5,126 80		8,169	1,906 13		22,817	7,032	93	
23 48	8 05 16 80					23 48	16	05 80	
4,333	1,516 55			,		4,333	1,516	55	
5,378	1,882 30					5,378 33	1,882		
33 1,014	11 55 354 90					1,014	354		
16,432	5,751 20					16,432	5,751	20	
9,150	3,202 50					9,150	3,202		
51,059	17,870 65		8,169	1,906 13		59,228	19,776	78	
2	E (1		494	82 35		496	82	95	
145	50 36 25		401	02 30		145	36	25	
23,251	5,812 75					23,251	5,812	75	
23,398	5,849 50		494	82 35		23,892	5,931	85	
OV.	050 05		0.004	C17 00		3,829	894	9.1	
965 9	276 95 1 96		2,924	617 29		9	1	96	
944	146 61					944	146	61	
933 6	358 22 1 96		• • • • • • • • • • • • • • • • • • • •			933	358 1	22 96	
7	2 28					7	2	28 25	
17	7 25					1 102 255			
1,102,855	283,159 41					1,102,855	283,159		
1,105,676	283,954 64		2,924	617 29		1,108,600	284,571	93	

2-3 EDWARD VII., A. 1903 No. 1.—GENERAL STATEMENT

=						
			Total 1	TOTAL IMPORTS.		
	ARTICLES IMPORTED.	COUNTRIES.	Quantity.	Value.	Quantity.	
	DUTIABLE GOODS—Con.		Yds.	s	Yds.	
1	Fancy goods, viz.— Alabaster, spar, amber, terra cotta, or	G , R.				
	composition ornaments	France		320		
		Germany		427 1,488		
		United States		1,545		
		Total		4,947		
2	Bead ornaments and statuettes, N.E.S.	Austria-Hungary		8,926 800		
		France		493 26,933		
		Germany Italy Japan		7,243		
		Japan				
				1,912		
	100	Total		56,961		
3	Boxes, fancy, ornamental cases and writing desks, &c	Great Britain				
	7			130		
		China		709		
		Germany Japan		14,266 $1,795$		
		Switzerland United States				
		Total		64,377		
4	Braids, bracelets, cords, fringes, tassels, &c	Great Britain		145,268		
		Austria-Hungary Belgium		91 1,816		
		China France				
		Germany		109,368		
				89		
	,	Switzerland		2,207		
		United States		404,892		
5	Cases for jewellery, watches, silver ware,					
J	plated ware and cutlery	Austria-Hungary		9		
				100 639		
	-	Switzerland		7		
	-2-3-	Total				
		1000		1,021		

eneral Tariff		Pre	eferential T	ariff.		Total.	
Value.	Duty.	Quantity.	Value.	Duty.	Quantity.	Value.	Duty Collected.
\$	\$ cts.		\$	\$ cts.	No.	8	\$ cts.
				47.04			
$\frac{420}{320}$	$147 00 \\ 112 00$	4	747	174 31		$\frac{1,167}{320}$	321 31 112 00
427 1,488	149 45 520 80					427 1,488	149 45 520 80
1,494						1,494	522 90
4,149	1,452 15		747	174 31		4,896	1,626 46
7,284	2,549 40		1,642	383 22		8,926	2,932 62
800	280 00					800	280 00
493 26,564	172 55 9,297 40					493 26,564	172 55 9,297 40
7,163 831	2,507 05 290 85					7,163 831	2,507 05 290 85
351	122 85					351	122 85
$\begin{array}{c} 50 \\ 1,912 \end{array}$	17 50 669 20					1,912	17 50 669 20
9,148	3,201 80					9,148	3,201 80
54,596	19,108 60		1,642	383 22		56,238	19,491 82
3,600	1,260 00		7,815	1,823 96		11,415	3,083 96
15 130	5 25 45 50					15 130	5 25 45 50
128	44 80					128	44 80
732 14,310	256 20 5,008 50					732 14,310	256 20 5,008 50
1,795	628 25					1,795	628 25
35,710	14 00 12,498 50					35,710	14 00 12,498 50
56,460	19,761 00		7,815	1,823 96		64,275	21,584 96
89,957	31,484 95		54,855	12,800 15		144,812	44,285 10
1,816	31 85 635 60					1,816	31 85 635 60
50	17 50					50	17 50
106.194	14,217 35 37,167 90					40,621 106,194	14,217 35 37,167 90
12	4 20					12	4 20
89 49	31 15 17 15					89 49	31 15 17 15
2,207 104.940	772 45 36,729 00					2,207 104,940	772 45 36,729 00
346,026	121,109 10		54,855	12,800 15		400,881	133,909 25
1 499	497.70		1,035	241 54		2.457	730. 94
1,422	497 70 3 15		1,035	241 04		9	739 24 3 15 35 00
100 639	35 00 223 65			· · · · · · · · · · · · · · · · · · ·		100 639	$\begin{array}{c} 35 & 00 \\ 223 & 65 \end{array}$
7	2 45					7	2 45
4,315	1,510 25		• • • • • • • • • • • • • • • • • • • •			4,315	1,510 25
	2,272 20	1	1,035	241 54		7,527	2,513 74

2-3 EDWARD VII., A. 1903 No. 1.—GENERAL STATEMENT

			Total I	MPORTS.	
	ARTICLES IMPORTED.	Countries.	Quantity.	Value.	Quantity.
	DUTIABLE GOODS—Con.			\$	
1	Fancy goods—Con. Fancy manufactures of bone, shell, horn and ivory, N.E.S	Great Britain United States		403 118	
		Total		521	
2	Fans	Japan		1,319 6 1,399 253 2,023 667 887 2,949	
		Total			•••••
3	Flowers, artificial	Austria-Hungary China France Germany		81,639 325 45 28,190 6,828 4 61,991	
	•	Total		179,022	
4	Feathers, fancy, undressed	Great Britain		87 47 170 395 1,454 2,153	
5	Feathers, fancy, N.E.S	Great Britain France. Germany United States.		58,711 19,086 4,974 23,682	
		Total		106,453	
6	Feathers, ostrich and vulture, dressed	Great Britain		90,641 15,308 2,432 21,554	
		Total		129,935	
7	Ivory or bone dice, draughts, chess-	France United States		14	
		Total		16	

ENTERED FOR HOME CONSUMPTION.

ene <mark>ral T</mark> ariff	i.	Pr	eferential T	ariff.	Total.		
Value.	Duty.	Quantity.	Value.	Duty.	Quantity.	Value.	Duty Collected.
\$	\$ cts.		\$	\$ cts.		\$	\$ cts.
6 118	2 10 41 30	•	397	92 63		403 118	94 73 41 30
124	43 40		397	92 63		521	136 03
1,051 6 1,399 253 2,023 667 942 2,949	367 85 2 10 489 65 88 55 708 05 233 45 329 70 1.032 15					1,051 6 1,399 253 2,023 667 942 2,949	367 85 2 10 489 65 88 55 708 05 233 45 329 70 1,032 15
9,290	3,251 50		****			9,290	3.251 50
23,869 325 45 28,174 6,828 4 62,574	5,967 25 81 25 11 25 7,043 50 1,707 00 1 00 15,643 50		57,770	9,628 70		81,639 325 45 28,174 6,828 4 62,574	15,595 95 81 25 11 25 7,043 50 1,707 00 1 00 15,643 50
121,819	30,454 75		57,770	9,628 70		179,589	40,083 45
76 47 170 395 1,454	15 20 9 40 34 00 79 00 290 80		_ 11	1 47		87 47 170 395 1,454	16 67 9 40 34 00 79 00 290 80
2,142	428 40		11	1 47		2,153	429 87
14,826 19,086 4,974 23,682	4,447 80 5,725 80 1,492 20 7,104 60		43,800	8,760 00		58,626 19,086 4,974 23,682	13,207 80 5,725 80 1,492 20 7,104 60
62,568	18,770 40		43,800	8,760 00		106,368	27,530 40
15,512 15,308 2,432 21,554	4,653 60 4,592 40 729 60 6,466 20		75,103	15,020 60		90,615 15,308 2,432 21,554	19,674 20 4,592 40 729 60 6,466 20
54,806	16,441 80		75,103	15,020 60		129,909	31,462 40
14 2	$\begin{array}{ccc} 2 & 80 \\ 40 \end{array}$					14 2	2 80 40
16	3 20					16	3 20

11—ii— $5\frac{1}{2}$

2-3 EDWARD VII., A. 1903 No. 1.—General Statement

		Total I	MPORTS.	
ARTICLES IMPORTED.	Countries.	Quantity.	Value.	
		ve detailed .	v aldo.	Quantity.
DUTIABLE GOODS—Con.			\$	
Fancy goods—Con. Laces, lace collars and similar goods, lace nets and nettings of cotton, linen, silk				
or other material	Great Britain		633,043	
	Austria-Hungary		1,036	
	Belgium			
	France			
	Germany			
	Holland		$\begin{array}{c} 15 \\ 120 \end{array}$	
	Spain		64	
	Switzerland		21,976	
	United States		35,078	
	Total		969,807	
2 Millinery not elsewhere provided for	Great Britain		1.301	
Z Training Hot one of the second	France		175	
	United States		238	
	'Total		1,714	
3 Toys and dolls of all kinds			15,180	
	Hong Kong		1 201	
	Austria-Hungary		1,384 125	
	France.,		11,775	
	Germany		160,828	
			287 2.250	
	Japan United States		81,373	
	Total		273,203	
4 All other, N.E.S	Great Britain			
	China		27	
0	Egypt			
	Germany		395	5
	Japan United States		207	
	United States		5,449	
	Total		13,915	5
	G . D ::			
5 Feathers, bed and other, undressed, N.O.P	Great Britain		2,367	
	Germany.		1,416	3
	United States		16,396	3
	Total		20,409	9

OF IMPORTS—Continued.

eneral Tarif		Preferential Tariff.			Total.		
Value.	Duty.	Quantity.	Value.	Duty.	Quantity.	Value.	Duty Collected.
\$	\$ cts.		\$	\$ cts.		\$	\$ cts.
217,853 1,036	76,248 55		413,029	96,375 65		630,882	172,624 20
9,971	362 60 3,489 85					1,036 9,971	362 60 3,489 85
37 181,668	12 95 63,583 80					181,668	12 95 63,583 80
84,390	29,536 50					84,390	29,536 50
15 120	5 25 42 00					15 120	5 25 42 00
22,918	22 40 8,021 30	• • • • • • • •	• • • • • • • • • • • • • • • • • • • •			22,918	22 40 8,021 30
35,073	12,275 55					35,073	12,275 55
553,145	193,600 75		413,029	96,375 65		966,174	289,976 40
937	320 65		364	81 48		1,301	402 13
175	61 25					175	61 25
238	83 30					238	83 30
1,350	465 20		364	81 48		1,714	546 68
7,201	2,520 35 35		7,614	1,776 81		14,815	4,297 16
1,384	484 40				, , , , , , , , , , , , , , , , , , , ,	1,384	35 484 40
125 11,775	43 75 4,121 25					125 11,775	43 75 4,121 25
163,210 287	57,123 50					163,210	57,123 50
2,195	100 45 768 25					287 2,195	100 45 768 25
81,450	28,507 50					81,450	28,507 50
267,628	93,669 80		7,614	1,776 81		275,242	95,446 61
-							
4,847 27	1,696 45 9 45		2,110	492 40		6,957 27	2,188 85 9 45
35	12 25					35	12 25
845 395	295 75 138 25					845 395	295 75 138 25
207 5,449	72 45 1,907 15					207 5,449	72 45 1,907 15
11,805	4,131 75		2,110	492 40		13,915	4,624 15
	3,101 70		2,110	402 40		10,010	1,021 10
2,367	473 40					2,367	473 40
230	46 00					230	46 00
1,415 16,396	283 00 3,279 20					1,415 16,396	$ \begin{array}{c ccccccccccccccccccccccccccccccccccc$
20,408	4,081 60					20,408	4,081 60

2-3 EDWARD VII., A. 1903 No. 1.—GENERAL STATEMENT

		TOTAL I	MPORTS.	
ARTICLES IMPORTED.	Countries.	Quantity.	Value.	Quantity.
DUTIABLE GOODS—Con.			\$	
Feathers, bed and other, dressed, N.O.P	Great Britain Denmark		70	
	France		1,458 36 $1,121$	
	Total		3,953	
Feathers, all other, N.E.S.	Great Britain		1,175 6	
	France United States			
	Total		1,915	******
Featherbone in coils	Great Britain United States		88 251	
	Total		339	
Fertilizers, compounded or manufactured.	Great Britain United States		6,253 78,743	
	Total		84,996	
5 Fibre, kartavert, indurated fibre, vulcanized fibre and like material and manufactures of N.E.S	Great Britain United States		58 33,031	
	Total		33,089	
Fireworks, firecrackers and torpedoes, all kinds	Great Britain China		7,943 23	
*	Japan United States		$ \begin{array}{c c} & 29 \\ & 11,689 \\ \hline & 19,729 \end{array} $	
Fish:	Total	Lbs.	10,120	Lbs.
Cod, haddock, ling and pollock—fresh, imported otherwise than in barrels, &c.	China United States	440 778,343	9 25,582	778,34
	Total	778,783	25,591	778,78
dry salted	Great Britain Hong Kong China Japan	100 300 9,141 270	7 6 220 9	30 9,14 27
	St. Pierre United States	2,065,940 42,465	78,921 1,542	35,74
	Total	2,118,216	80,705	45,48

SESSIONAL PAPER No. 11 of Imports—Continued.

General Tari	ff.	Pı	referential ?	Tariff.		Total.		
Value.	Duty.	Quantity.	Value.	Duty.	Quantity.	Value.	Duty Collected.	
\$	\$ cts.		\$	\$ cts.		\$	\$ cts.	
305 70 1,458 36 1,121	91 50 21 00 437 40 10 80 336 30		963	192 60		1,268 70 1,458 36 1,121	284 10 21 00 437 40 10 80 336 30	
2,990	897 00		963	192 60	•	3,953	1,089 60	
669 6 246 488	200 70 1 80 73 80 146 40		506	101 20		1,175 6 246 488	301 90 1 80 73 80 146 40	
1,409	422 70		506	101 20		1,915	523 90	
30 251	6 00 50 20		58	7 73		88 251	13 73 50 20	
281	56 20		58	7 73		339	63 93	
78,743 78,744	$ \begin{array}{r} 10 \\ 7,874 & 30 \\ \hline 7,874 & 40 \end{array} $		6,252	416 79		6,253 78,743 84,996	416 89 7,874 30 8,291 19	
33,031	8,257 75		58	9 67	• • • • • • • • • • • • • • • • • • • •	58 33,031	9 67 8,257 75	5
33,031	8,257 75		58	9 67		33,089	8,267 42	
82 7,943 23 29 11,658	20 50 1,985 75 5 75 7 25 2,914 50		45	7 50		127 7,943 23 29 11,658	28 00 1,985 75 5 75 7 25 2,914 50	
19,735	4,933 75		45	7 50		19,780	4,941 25	
9 25,582	2 20 3,891 78	Lbs.			Lbs. 440 778,343	9 25,582	2 20 3,891 78	7
25,591	3,893 98				778,783	25,591	3,893 98	-
6 220 9	1 50 45 71 1 35	100	7	0 33	100 300 9,141 270	7 6 220 9	0 33 1 50 45 71 1 35	
1,325	178 73				35,745	1,325	178 73	
1,560	227 29	100	7	0 33	45,556	1,567	227 62	

2-3 EDWARD VII., A. 1903 No. 1.—General Statement

			TOTAL I	MPORTS.	
	ARTICLES IMPORTED.	Countries.	Quantity.	Value.	Quantity.
	DUTIABLE GOODS—Con.		Lbs.	\$	Lbs.
1	Fish—Con. Cod, haddock, ling, &c.—wet salted	Great Britain United States	112 510	7 25	510
The second second		Total	622	32	510
2	" smoked	United States	24,974	1,750	25,370
3	" pickled in barrels	St. Pierre United States	100 3,211	2 238	100 3,211
		Total	3,311	240	3,311
4	Halibut, fresh, not in barrels	United States	377,410	19,782	377,410
5	" pickled, in barrels	United States	314		314
6	Herrings, fresh, not in barrels	United States	3,819	175	3,819
7	" pickled or salted	Great Britain. Hong Kong. China. Germany Holland Italy St. Pierre. United States.	48,308 748 1,410 13,378 27,750 25 480 90,822	2,495 33 75 515 1,048 2 2 25 4,600	748 1,410 13,378 27,750 25 480
		Total	182,921	8,793	139,941
8	" smoked	United States	50	1	50
9	Mackerel, fresh	United States	11,810	1,027	11,810
10	n pickled	United States,	11,139	1,143	10,925
11	Sea fish, other, fresh, not in barrels	Great Britain United States	196 95,971	48 6,879	196 95,971
	0	Total	96,167	6,927	96,167
12	" " pickled, in barrels	ChinaUnited States.	370 15,200	33 252	370 200
		Total	15,570	285	570

ENTERED FOR	HOME	CONSUMPTION.
-------------	------	--------------

General Tari	ff.	Pre	ferential T	ariff.		Total.		
Value.	Duty.	Quantity.	Value.	Duty.	Quantity.	Value.	Duty Collected.	
\$	\$ ets.	Lbs.	\$	\$ cts.	Lbs.	\$	\$ cts.	
25	2 55	112	7	0 37	112 510	7 25	0 37 2 55	
25	2 55	112	7	0 37	622	32	2 92	
1,798	253 70				25,370	1,798	253 70	
2 238	1 00 32 11				100 3,211	2 238	1 00 32 11	
240	33 11				3,311	240	33 11	
19,782	1,887 09		• • • • • • •		377,410	19,782	1,877 09	
31	3 14				314	31	3 14	
175	19 10				3,819	175	19 10	
294 33 75 515 1,048 2 25 4,576	27 89 3 74 7 05 66 89 138 75 0 13 2 40 452 89		2,191	142 14	48,212 748 1,410 13,378 27,750 25 480 90,572	2,485 33 75 515 1,048 2 25 4,576	170 03 3 74 7 05 66 89 138 75 0 13 2 40 452 89	
6,568	699 74	42,634	2,191	142 14	182,575	8,759	841 88	
1	0 50				50	1	0 50	
1,027	. 118 10				11,810	1,027	118 10	
1,154	109 25				10,925	1,154	109 25	10
48 6,879	0 98 479 85				196 95,971	6,879	0 98 479 85	11
6,927	480 83				96,167	6,927	480 83	
33 8	3 70 2 00				370 200	33	3 70 2 00	12
41	5 70				570	41	5 70	

2-3 EDWARD VII., A. 1903 No. 1.—GENERAL STATEMENT

_		I .			
			TOTAL 1	MPORTS.	
	ARTICLES IMPORTED.	Countries.	Quantity.	Value.	Quantity.
	DUTIABLE GOODS—Con.		Lbs.	\$	Lbs.
1	Fish—Con. Sea fish, other, preserved, N.E.S	Great Britain	3,903 4,360 1,871 6,762	429 175 82 500	620 4,360 1,871 7,422
		Total	16,896	1,186	14,273
2	Oysters, fresh, in shell.	United States	Brls. 1,801	11,024	Brls. 1,801
3	" shelled, in bulk	United States	Galls. 170,210	197,701	Galls. 170,210
4	" canned, in cans not over one pint	United States	Lbs. 79,765	9,316	Lbs. 79,461
5	in cans over one pint and not over one quart	United States	18,280	8,155	17,536
6	" in cans exceeding one quart	United States	44	12	44
7	" prepared or preserved, N.E.S	China United States	2,558 290,054	199 29,489	2,558 286,241
		Total	292,612	29,688	288,799
8	Lobsters, fresh (not alive)	United States	Brls. 120	1,981	Brls.
9	canned, N.E.S.	United States	Lbs. 390	39	Lbs. 390
10	Bait fish, fresh, not in barrels	United States	1,430	77	30
11	Salmon, fresh "	United States	6,389,200	101,688	6,389,200
12	ıı smoked	United States	9,180	785	10,280
13	canned, prepared or preserved, N.E.S	Newfoundland United States	48 3,265	6 324	48 3,265
		Total	3,313	330	3,313
14	" pickled or salted	Norway and Sweden. United States	7,000 725	560 46	725
		Total	7,725	606	725

SESSIONAL PAPER No. 11
of Imports—Continued.

ENTERED FOR HOME CONSUMPT	ON.
---------------------------	-----

neral Tariff	f.	Preferential Tariff. Total.					
Value.	Duty.	Quantity.	Value.	Duty.	Quantity.	Value.	Duty Collected.
\$	\$ cts.		\$	\$ cts.		\$	\$ cts
88 175 82 558	22 00 43 75 20 50 129 50	4,719	472	78 69	5,339 4,360 1,871 7,422	560 175 82 558	100 6 43 7 20 5 139 5
903	225 75	4,719	472	78 69	18,992	1,375	304 4
11,024	2,756 00	Brls.			Brls. 1,801	11,024	2,756 0
197,701	17,021 00	Galls.			Galls. 170,210	197,701	17,021 0
9,285	2,383 83	Lbs.			Lbs. 79,461	9,285	2,383 8
7,641	876 80		•••••		17,536	7,641	876 8
12	2 20			********	44	12	2 2
199 27,078	49 75 6,769 50				2,558 286,241	199 27,078	49 7 6,769 5
27,277	6,819 25				288,799	27,277	6,819 2
1,981	495 25	Brls.			Brls. 120	1,981	495 2
39	9 75	Lbs.			Lbs. 390	39	9 7
2	0 15		• • • • • • • • • • • • • • • • • • • •		30	2	0 1
101,688	31,946 03				6,389,200	101,688	31,946 0
852	162 80				10,280	852	102 8
6 324	1 50 81 00				48 3,265	6 324	1 5 81 0
330	82 50				3,313	330	82 5
46	7 25				725	46	7 2
46	7 25				725	46	7 2

2-3 EDWARD VII., A. 1903

No. 1.—General Statement

			TOTAL I	MPORTS.	
	ARTICLES IMPORTED.	Countries.	Quantity.	Value.	
_					Quantity
	DUTIABLE GOODS $-Con$.		Lbs.	\$	Lbs.
F	ish—Con. Fish smoked, and boneless fish, N.E.S	Great Britain	75	9	
	2.01.01.01.00, 0.10.0000 1.00, 2.1.21.00	China United States	316 45,680	4,151	3 43,7
	Anchories and saudines, peaked in ail on	Total	46,071	4,185	44,1
	Anchovies and sardines, packed in oil or otherwise, in tin boxes measuring not more than 5 inches long, 4 inches wide and 3½ inches deep	Norway and Sweden.	Boxes.	13	Boxes.
	and of menes deep	United States	104	18	i
		Total	204	31	2
	Anchovies and sardines in half boxes, measuring not more than 5 inches long, 4 inches wide and 1\hat{2} inches deep.	Great Britain France Norway and Sweden. United States	½ boxes. 19,592 16,870 396 6,766	2,939 3,461 27 845	½ boxes. 13,4 16,5 4,7
	Anchovies and sardines in quarter boxes, measuring not more than $4\frac{3}{4}$ inches long, $3\frac{1}{2}$ inches wide and $1\frac{1}{4}$ inches deep	Total Great Britain	43,624 1 boxes. 614,120	42,841	35,2 1 boxes 548,8
		France	497,891 1,000 128,100	38,213 54 6,095	497,0 1,0 118,3
		Norway and Sweden. St. Pierre United States	1,600 100 133,494	94 14 9,344	1,0 1 113,5
		Total	1,376,305	96,655	1,280,4
	Anchovies and sardines, imported in				
	any other form				
		Hong Kong			
		France			
		Italy.		9	
		Norway and Sweden. St. Pierre		3	
		United States		735	
		Total		3,167	
	Fish preserved in oil, except anchovies				
	and sardines	Great Britain Hong Kong China		4,789 11 914	
				20	
		Japan		12	
		Norway & Sweden United States		$\frac{5}{207}$	
		United States.			

General Tarif	f.	Pre	ferential I	Cariff.		Total.	Total.		
Value.	Duty.	Quantity.	Value.	Duty.	Quantity.	Value.	Duty Collected.	-	
\$	\$ cts.	Lbs.	\$	\$ cts.	Lbs.	\$	\$ cts	s.	
9 22 3,990	$\begin{array}{c} 0.75 \\ 3.16 \\ 437.13 \end{array}$				75 316 43,713	9 22 3,990	0 3 3 3 437	16	
4,021	441 01	• • • • • • • • • • • • • • • • • • • •			44,104	4,021	441 (04	
13 18 31	5 00 5 20 10 20	Boxes,			Boxes. 100 104 204	13 18 31	5 (5 :	20	
2,208 3,333 27 505 6,073	337 30 -414 44 9 90 119 16 880 80	½ hoxes.			½ boxes. 13,492 16,578 396 4,766	2,208 3,333 27 505	337 : 414 : 9 : 119 :	14 90 16	
38,225 36,230 54 5,657 94 14 7,893	10,976 42 9,940 80 20 00 2,366 00 32 00 2 00 2,271 36	‡ boxes. 7,200	527	96 01	\$\frac{1}{4} \text{ boxes.} \\ 556,021 \\ 497,040 \\ 1,000 \\ 118,300 \\ 1,600 \\ 100 \\ 113,568	38,752 36,230 54 5,657 94 14 7,893	11,072 4 9,940 8 20 0 2,366 0 32 0 2,271 3	80 00 00 00 00 86	
88,167 717 30 171 495 8 52 59 3 756	25,608 58 215 10 9 00 51 30 148 50 15 60 17 70 0 90 226 80	7,200	1,198		1,287,629	1,915 30 171 495 8 52 59 3 756	226 8	70 30 50 40 30 70 30	
2,291 12 11 914 32 156 12 5 207	3 60 3 30 274 20 9 60 46 80 3 60 1 50 62 10		3,434	686 80		3,489 3,446 11 914 32 156 12 5	926 9 690 4 3 5 274 5 9 6 46 8 3 6 1 5 62 7	40 30 20 30 30 30 30	
1,349	404 70		3,434	686 80		4,783	1,091 8	-	

2-3 EDWARD VII., A. 1903 No. 1.—General Statement

ARTICLES IMPORTED. COUNTRIES.			
	Quantity.	Value.	Quantity.
DUTIABLE GOODS—Con.	Lbs.	\$	Lbs.
Fish—Con. All other, not in barrels or half barrels, fresh	448 14,295 388 65,083	25 515 12 3,784	14,29 38 65,08
Total	80,214	4,336	79,70
All other, not in barrels or half barrels, pickled	450 25,159 20,674 7,723	26 812 780 275	$\begin{array}{c} 45\\25,15\\20,67\\7,72\end{array}$
Total	54,006	1,893	54,0
Fresh or dried, N.E.S., imported in barrels or half barrels	465 146,939	42 4,621	9,5
Total	147,404	4,663	10,0
All other, pickled or salted, in barrels China United States	215 2,469	14 113	2,2
Total	2,684	127	2,4
Prepared or preserved, N.E.S Great Britain Australia Hong Kong Newfoundland	233,191 236 78 8	21,815 39 3 1	6,5
China France Japan Japan Norway & Sweden United States.	23,162 170 10,708 1,512 154,694	1,340 44 653 424 17,292	$\begin{array}{c} 23,7 \\ 1 \\ 10,7 \\ 1,5 \\ 164,6 \end{array}$
Total	423,759	41,611	207,5
Oil, cod, N.E.S	Galls. 1,500 1,075 320	706 508 107	Galls. 1,5 1,2
Total	2,895	1,321	3,0
" Cod liver	2,351 4 500 13,177 307	1,357 9 385 6,715 187	2,0 5 12,3
Total	16,339	8,653	15,1
" Whale and spermaceti, N.E.S United States	2,531	1,816	2,5

of Imports-Continued.

ENTERED	FOR HO!	ME CONS	UMPTION.
---------	---------	---------	----------

General Tariff	f.	Pre	ferential T	ariff.		Total.	
Value.	Duty.	Quantity.	Value.	Duty.	Quantity.	Value.	Duty Collected.
\$	\$ ets.	Lbs.	8	\$ cts.	Lbs.	\$	\$ cts.
515 12 3,784	71 48 1 94 325 42	448	25	1 49	448 14,295 388 65,083	25 515 12 3,784	1 49 71 48 1 94 325 42
4,311	398 84	448	25	1 49	80,214	4,336	400 33
26 812 780 275	2 25 125 83 103 37 38 62				450 25,159 20,674 7,723	26 812 780 275	2 25 125 83 103 37 38 62
1,893	270 07				•54,006	1,893	270 07
42 770	4 65 95 69				465 9,569	42 770	4 65 95 69
812	100 34				10,034	812	100 34
14 89	2 15 22 19				215 2,219	14 89	2 15 22 19
103	24 34	• • • • • •			2,434	103	24 34
535 39 3 1	133 75 9 75 0 75 0 25	225,095	20,525	3,420 97	231,618 236 78 8	21,060 39 3 1	3,554 72 9 75 0 75 0 25
1,364 44 653 424 17,080	341 00 11 00 163 25 106 00 4,270 00				23,714 170 10,708 1,512 164,612	1,364 44 653 424 17,080	341 00 11 00 163 25 106 00 4,270 00
20,143	5,035 75	225,095	20,525	3,420 97	432,656	40,668	8,456 72
706 596 107	141 20 119 20 21 40				Galls. 1,500 1,255 320	706 596 107	141 20 119 20 21 40
1,409	281 80				3,075	1,409	281 80
1,147 9 231 7,180 187	229 40 1 80 46 20 1,436 00 37 40		87	11 60	2,164 4 500 12,327 307	1,234 9 231 7,180 187	241 00 1 80 46 20 1,436 00 37 40
8,754	1,750 80	115	87	11 60	15,302	8,841	1,762 40
1,816	363 20			,	2,531	1,816	363 20

2-3 EDWARD VII., A. 1903

No. 1.—GENERAL STATEMENT

			TOTAL I	MPORTS.	
	ARTICLES IMPORTED.	Countries.	Quantity.	Value.	Quantity.
	DUTIABLE GOODS—Con.		Galls.	\$	Galls.
Fish O	h—Con. bil, other, N.E.S	United States	22,342	7,411	22,342
2 . P		Holland Japan		185 50 2 65 271 6 11 1,490 9,486	
		Total			
3 0	Other articles, the produce of the fisheries, not specially provided for	Great BritainChinaUnited States		15 3 10,147 10,165	
	ex, hemp and jute, manufactures of, viz.: 3ags or sacks of hemp, linen or jute	Great BritainB. E. IndiesArgentinaFranceGermanyJapan		13,903 206 9 20 19	
		United States Total		62,017	
5 0	Carpeting, rugs, matting, and mats of hemp or jute	Great Britain Austria-Hungary China Germany Japan. United States			
		Total		99,839	
6	Carpet linings and stair pads	Great Britain United States		148 987	
		Total		1,135	
7 8	Sail twine of flax or hemp to be used for boats and ships' sails	Great Britain	Lbs. 8,280	2,024	Lbs.
		United States	8,355	$\frac{15}{2,039}$	75

SESSIONAL PAPER No. 11 OF IMPORTS—Continued.

eneral Tari	ff.	Pro	eferential T	Cariff.		Total.	
Value.	Duty.	Quantity.	Value.	Duty.	Quantity.	Value.	Duty Collected.
\$	\$ cts.	•	s	\$ cts.	Galls.	\$	\$ cts.
7,411	1,482 20	. /			22,342	7,411	1,482 20
1 50 2 65 271 6	0 25 12 50 0 50 16 25 67 75 1 50		184	30 69		185 50 2 65 271	30 94 12 50 0 50 16 25 67 75 1 50
9,204	2,301 00					9,204	2,301 00
9,599	2,399 75	•••••	184	30 69		9,783	2,430 44
10,147	0 60 2,029 40 2,030 00		15	2 01		15 3 10,147 10,165	2 01 0 60 2,029 40 2,032 01
142 1,415 206 9 20 19 11,869	28 40 283 00 41 20 1 80 4 00 3 80 2,373 80		37,423 12,973	4,989 77 1,729 74		37,565 14,388 206 9 20 19	5,018 17 2,012 74 41 20 1 80 4 00 3 80 2,373 80
13,680	2,736 00		50,396	6,719 51		64,076	9,455 51
940 1,911 1,664 852 7,622 2,364	235 00 477 75 416 00 213 00 1,905 50 591 00		84,436	14,073 12		85,376 1,911 1,664 852 7,622 2,364	14,308 12 477 75 416 00 213 00 1,905 50 591 00
15,353	3,838 25		84,436	14,073 12		99,789	17,911 37
987	246 75		148			148 987	24 67 246 75
987	246 75		148	24 67		1,135	271 42
202	10 10 0 75	Lbs. 7,580	1,822	60 76	Lbs. 8,280 75	2,024	70 86 0 75
15	10 85	7,580	1,822	60 76	8,355	2,039	71 61

2-3 EDWARD VII., A. 1903

No. 1.—GENERAL STATEMENT

		TOTAL I	MPORTS.	
ARTICLES IMPORTED.	Countries.	Quantity.	Value.	Quantity.
DUTIABLE GOODS—Con. Flax, henp and jute—Con.		•	\$	
Damask of linen, stair linen, diaper, napkins, doylies, tray cloths, quilts, and like articles of linen, N.O.P	Great Britain		429,551	
	Hong Kong Austria-Hungary Belgium		2,417 529	
`	China France		2,389	
	Spain Switzerland United States		57 781 14,339	
	Total	• • • • • • • • •	477,255	
Handkerchiefs	Great Britain Austria-Hungary Belgium		134,152 36 253	
	China		978	
	Japan		4,114 8,841 932	
Horse clothing, shaped or otherwise	Total		151,690	
manufactured	Great BritainUnited States		3,086	
manual.	Total		3,251	
Towels	Great Britain. Austria-Hungary Belgium China		138,758 381 613 2	
	France		753 9,991 2,003	
	Total		152,501	
Sheets and sheetings	Great Britain France United States	Yds. 1,628 300 715	497 64 114	Yds. 340 300 713
	Total	2,643	675	1,355
Linens, brown or bleached	Great Britain France Germany Switzerland	1,446,385 1,567 16,026 137	118,777 440 3,600 49	18,196 1,566 7,600 136
	United States	6,407	478	8,73

ENTERED FOR HO	ME CONSUMPTION.
----------------	-----------------

neral Tarif	ff.	Pre	eferential T	ariff.		Total.	
Value.	Duty.	Quantity.	Value.	Duty.	Quantity.	Value.	Duty Collected.
\$	\$ cts.		\$	\$ cts.		\$	\$ cts.
26,713	8,013 90		402,223	80,444 60		428,936	88,458 50
2,417 364	5 10 725 10 109 20					2,417 364	5 10 725 10 109 20
9,111	0 30 $2,733 30$					9,111	0 30 2,733 30
18,929 2,393 57	5,678 70 717 90 17 10					18,929 2,393 57	5,678 70 717 90 17 10
781 14,300	234 30 4,290 00					781 14,300	234 30 4,290 00
75,083	22,524 90		402,223	80,444 60		477,306	102,969 50
4,330 36	1,515 50 12 60	• • • • • • • • •	130,373	30,421 27		134,703	31,936 77 12 60
179 67	62 65 23 45					179 67	62 65 23 45
2,317 978 4,114	810 95 342 30 1,439 90		• • • • • • • • • •			2,317 978 4,114	810 95 342 30 1,439 90
8,825 932	3,088 75 326 20					8,825 932	3,088 75 326 20
21,778	7,622 30		130,373	30,421 27		152,151	38,043 57
62 3,086	18 60 . 925 80	••••	103	20 60		165 3,086	39 20 925 80
3,148	944 40		103	20 60	• • • • • • • • • • • • • • • • • • • •	3,251	965 00
4,857	1,457 10 114 30		134,659	26,931 80		139,516	28,388 90
381 387 2	116 10 0 60					387	114 30 116 10 0 60
753 9,991 2,003	225 90 2,997 30 600 90					753 9,991 2,003	225 90 2,997 30 600 90
18,374	5,512 20		134,659	26,931 80		153,033	32,444 00
26 64 114	7 80 19 20 34 20	Yds. 1,288	471	94 20	Yds. 1,628 300 715	497 64 114	102 00 19 20 34 20
204	61 20	1,288	471	94 20	2,643	675	155 40
1,592	398 00	1,428,244	116,131	19,355 59	1,446,434	117,723	19,753 59
1,941 40	$\begin{array}{c} 110 \ 00 \\ 485 \ 25 \\ 12 \ 25 \end{array}$				1,567 7,601 137	1,941 49	110 00 485 25 12 25
666	166 50				8,730	666	166 50
4,688	1,172 00	1,428,244	116,131	19,355 59	1,464,469	120,819	20,527 59

 $¹¹⁻ii-6\frac{1}{2}$

2-3 EDWARD VII., A. 1903

No. 1.—General Statement

			TOTAL I	MPORTS.	
	ARTICLES IMPORTED.	Countries.	Quantity.	Value.	Quantity.
	DUTIABLE GOODS—Con.			\$	
1	Flax, hemp and jute—Con. Linen duck, canvas, huckabacks, or other manufactures of flax, N.E.S	Great Britain. Belgium. France. Germany. Japan. Switzerland. United States.		8,012 2,600 3,869 299 432 14,429	
	•	Total		511,959	**** *****
2	Linen clothing	Great Britain France Germany United States			
		Total		12,463	******
3	Linen thread	Great Britain France United States	Lbs. 311,328 1,643 27,676	176,052 993 12,508	Lbs. 3,107 1,643 27,676
		Total	340,647	189,553	32,426
	,	G P:	Doz.		Doz.
4	Shirts of linen	Great Britain Austria-Hungary Germany United States	576 90 138 722	4,079 484 1,199 4,982	8 90 138 722
		Total	1,526	10,744	958
5	Yarn, singles, flax, hemp and jute N.E.S	Great Britain United States	Lbs. 690 14,864	111 1,017	Lbs.
		Total	15,554	1,128	14,864
6	Tapestry, jute	Great Britain United States		286	
	**	Total			
7	Jute cloth, not otherwise finished than bleached or calendered	Great Britain Germany United States	Yds. 420,087 440 14,303		Yds. 400 440 14,303
		Total	434,830	22,605	15,143

ENTERED	FOR	HOME	CONSUMPTION.
---------	-----	------	--------------

General Tarif	ř.	Pre	eferential T	ariff.	Total.			
Value.	Duty.	Quantity.	Value.	Duty.	Quantity.	Value.	Duty Collected.	
\$	\$ cts.		\$	\$ cts.		S	\$ ets.	
8,281 4,710 2,600 3,511 299 432 14,429	2,070 25 1,177 50 650 00 877 75 74 75 108 00 - 3,607 25		476,716			484,997 4,710 2,600 3,511 299 432 14,429	81,524 51 1,177 50 650 00 877 75 74 75 108 00 3,607 25	
34,262	8,565 50		476,716	79,454 26		510,978	88,019 76	
940 630 1,399 1,559	329 00 220 50 489 65 545 65	•••••	7,116	1,660 47		8,056 630 1,399 1,559	1,989 47 220 50 489 65 545 65	
4,528	1,584 80		7,116	1,660 47		11,644	3,245 27	
1,488 993 12,508	372 00 248 25 3,127 00	Lbs. 308,213	174,560	29,093 68	Lbs. 311,320 1,643 27,676	176,048 993 12,508	29,465 68 248 25 3,127 00	
14,989	3,747 25	308,213	174,560	29,093 68	340,639	189,549	32,840 93	
87 484 1,199 4,982	30 45 169 40 419 65 1,743 70	Doz. 568	3,992	931 49	Doz. 576 90 138 722	4,079 484 1,199 • 4,982	961 94 169 40 419 65 1,743 70	
6,752	2,363 20	568	3,992	931 49	1,526	10,744	3,294 69	
1,017	254 25	Lbs. 690	111	18 50	Lbs. 690 14,864	111 1,017	18 50 254 25	5
1,017	254 25	690	111	18 50	15,554	1,128	272 75	
46	11 50 1 50		240	40 01		286	51 51 1 50	6
52	13 00		240	40 01		292	53 01	
44 12 1,047	4 40 1 20 104 70	Yds. 460,372	23,518	1,572 19	Yds. 460,772 440 14,303	23,622 12 1,047	1,576 59 1 20 104 70	7
1,103	110 30	460,372	23,578	1,572 19	475,515	24,681	1,682 49	

2-3 EDWARD VII., A. 1903

No. 1.—General Statement

,		TOTAL I		
ARTICLES IMPORTED.	Countries.	Quantity.	Value.	
				Quantity.
PUTIABLE GOODS—Con. Flax, hemp and jute—Con.			\$	
Other articles made by the seamstress from linen fabrics, N.O.P	Great Britain Belgium			
	France		1,922 371	
	Switzerland United States			••••
	Total		15,999	••••••
Other manufactures of hemp or jute N.E.S., or of flax, hemp, and jute				
combined	Great Britain Belgium China		280	
	France		2,227 140	
1	Japan United States		6,215	
	Total		141,289	• • • • • • •
	Great Britain		577	
3 Foundry facings of all kinds	United States		7,986	
	Total		8,563	
Fruits-including Nuts, viz.:	United States	Lbs. 91,517	6,001	Lbs. 78,717
4 Dried—Apples	Officed States	31,317		70,111
5 Currants	Great Britain	99,595 32,089		
	Greece	5,523,002 16,290	206,830 539	5,288,662
	PortugalSpainTurkeyUnited States		19,697 1,267	551,815 17,766
	Total	7,501,397	294,883	7,294,228
6 u Dates	Great Britain	369,178 264,592	4,584	238,384
,	Portugal Turkey United States	33,069	493 9,473	33,069
	Total			

ENTERED FOR	HOME	CONSUMPTION.
-------------	------	--------------

General Tari	ff.	Pre	eferential T	ariff.	Total.			
Value.	Duty.	Quantity.	Value.	Duty.	Quantity.	Value.	Duty Collected.	
s	\$ cts.		\$	\$ cts.		\$	\$ ets.	
794	277 90		5,170	1,206 51		5,964	1,484 41	
1,922 371 1,157 6,090	672 70 129 85 404 95 2,131 50					1,922 371 1,157 6,090	672 70 129 85 404 95 2,131 50	
10,334	3,616 90		5,170	1,206 51		15,504	4,823 41	
1,347 280 194 2,227 140 31 6,215	336 75 70 00 48 50 556 75 35 00 7 75 1,553 75		130,482	21,747 29		131,829 280 194 2,227 140 31 6,215	22,084 04 70 00 48 50 556 75 35 00 7 75 1,553 75	
10,434	2,608 50		130,482	21,747 29		140,916	24,355 79	
7,988 8,010	5 50 1,997 00 2,002 50		555	92 50		577 7,988 8,565	98 00 1,997 00 2,095 00	
5,310	1,327 50	Lbs.			Lbs. 78,717	5,310	1,327 50	
8,038 3,022 206,984 539 467 19,253 616 59,294	1,477 70 320 89 52,886 62 162 90 132 28 5,518 15 177 66 12,266 08	588	65	3 91	1,148,358 32,089 5,288,662 16,290 13,228 551,815 17,766 1,226,608	8,103 3,022 206,984 539 467 19,253 616 59,294	1,481 61 320 89 52,886 62 162 90 132 28 5,518 15 177 66 12,266 08	
298,213	72,942 28	588	65	3 91	7,294,816	298,278	72,946 19	
8,515 3,996 493 9,473 9,295	2.128 75 999 00 123 25 2,368 25 2,323 75				363,764 238,384 33,069 585,774 242,029	8,515 3,996 493 9,473 9,295	2,128 75 999 00 123 25 2,368 25 2,323 75	
31,772	7,943 00	****			1,463,020	31,772	7,943 00	

2-3 EDWARD VII., A. 1903 No. 1.—General Statement

		TOTAL I	MPORTS.	
ARTICLES IMPORTED.	Countries.	Quantity.	Value.	Quantity.
DUTIABLE GOODS—Con.		Lbs.	\$	Lbs.
Fruits, including nuts—Con. Dried—Figs	Great Britain. France. Greece Portugal Spain Turkey United States	$\begin{array}{c} 255,654\\ 6,758\\ 3,263\\ 2,047,885\\ 54,019\\ 1,260,089\\ 140,752 \end{array}$	4,949 140 203 35,724 1,089 41,378 7,873	259,313 6,274 4,169 1,921,258 49,570 1,184,013 193,392
	Total	3,768,420	91,356	3,617,989
2 Prunes	Great Britain. Austria-Hungary. China France. Turkey. United States	3,502 27,500 100 24,329 5,085,677	186 1,034 1 2,195	702 27,500 100 187,582 1,831 5,082,084
1	Total	5,141,108	176,078	5,299,799
3 Raisins	Great Britain. Newfoundland France. Greece Spain. Turkey. United States	500,474 30 28,482 96,341 6,177,128 541,865 3,161,991	30,409 1 1,240 3,963 246,542 32,950 175,992	$\begin{array}{c} 602,576\\ 30\\ 907\\ 59,372\\ 7,176,785\\ 638,523\\ 3,166,464 \end{array}$
	Total	10,506,311	491,097	11,644,657
4 All other, N.E.S	B. W. Indies	25 39,957 200 106 1,696,877	5 1,346 10 28 125,018	$\begin{array}{c} 25\\ 39,957\\ 200\\ 106\\ 1,769,897\end{array}$
	Total	1,737,165	126,407	1,810,185
5 Nuts, Almonds, shelled	Great Britain China	3,434 436 137,701 192,629 50,271	509 19 24,426 32,745 9,545	3,159 436 135,615 197,090 51,707
6 " not shelled	Great Britain. China. France Germany. Spain. United States.	10,402 248 231,704 5,372 333,612 142,966	921 6 16,519 338 21,970 13,123	6,283 248 204,537 5,372 319,295 132,968
	Total	724,304	52,877	668,703

ENTERED FO	R HOME	CONSUM	PTION
------------	--------	--------	-------

neral Tari	ff.	Pr	eferential T	ariff.	Total.			
Value.	Duty.	Quantity.	Value.	Duty.	Quantity.	Value.	Duty Collected.	-
\$	\$ ets.	Lbs.	\$	S cts.	Lbs.	\$ cts.	\$ ct	s.
5,133 129 116	1,283 25 32 25 29 00	84	14	2 33	259,397 6,274 4,169	5,147 129 116	1,285 8 32 5 29 6	25
33,518 934 39,114	8,379 50 233 50 9,778 50				1,921,258 49,570 1,184,013	33,518 934 39,114	8,379 8 233 8 9,778 8	50 50 50
9,001	2,250 25 21,986 25	84	14	2 33	3,618,073	9,001	21,988	-
1,034 1	7 02 183 32 1 00				702 27,500 100	1,034 1	7 (183 :	32 00
5,742 152 174,022	1,262 55 18 31 50,810 84				187,582 1,831 5,082,081	5,742 152 174,022	1,262 8 18 3 50,810 8	31
181,006	52,283 04	• • • • • • • • • • • • • • • • • • • •	•••	• • • • • • • • • • • • • • • • • • • •	5,299,799	181,006	52,283	04
33,141	6,025 76 30		*** ' 1 . * * *		602,576 30	33,141	6,025	76 30
73 2,361 302,673 37,658	9 07 593 72 71,767 85 6,385 23				59,372 7,176,785	73 2,361 302,673 37,658	9 (593 (71 767)	$\frac{07}{72}$
37,658 175,969 551,876	31,664 64 116,446 57				3,166,464 11,644,657	175,969 551,876	6,385 31,664 116,446	
					-	501,010	1 :	_
$ \begin{array}{r} 5 \\ 1,346 \\ 10 \\ 28 \\ 130,749 \end{array} $	1 25 336 50 2 50 7 00 32,687 25				$ \begin{array}{r} 25 \\ 39,957 \\ 200 \\ 106 \\ 1,769,897 \end{array} $	1,346 10 28 130,749	336 2 7 32,687	50 50 00
132,138	33,034 50				1,810,185	132,138	33,034	-
428 19	123 83 21 80		81	9 17	3,434 436	509 19	. 133 (21 8 4,678 (00 80
24,018 34,013 9,860	4,678 02 6,599 13 2,092 21				135,615 197,090 51,707	24,018 34,013 9,860	6,599 2,092	13
68,338	13,514 99	275	81	9 17	388,282	68,419	13,524	16
$ \begin{array}{r} 454 \\ 6 \\ 15,099 \end{array} $	134 84 7 44 4,179 44		598	101 08	11,337 248 204,537	1,052 6 $15,099$	235 4 7 4,179	92 44 4.1
338 22,978 10,485	161 16 6,389 83 3,234 10				5,372 319,295 132,968	338 22,978 10,485	161 6,389 3,234	16 83
49,360	14,106 81		598	101 08	673,757	49,958	14,207	_

2-3 EDWARD VII., A. 1903 No. 1.—General Statement

		TOTAL I	MPORTS.	
ARTICLES IMPORTED.	Countries.	Quantity.	Value.	
		Quantity.	v arue.	Quantity.
DUTIABLE GOODS—Con.		Lbs.	\$	Lbs.
Fruits, including nuts—Con. Nuts, Brazil, not shelled.	Great Britain France United States	517 74,246	59 5,908	331 517 77,202
	Total	74,763	5,967	78,050
Pecans, not shelled and shelled peanuts, N.E.S	France	3,517 5,512 595,924	204 456 36,208	3,517 2,750 577,669
	Total	604,953	36,868	583,936
3 "Walnuts, not shelled	Great Britain. China. France Spain. Turkey. United States.	54 36 867,971 600 237,798	57,820 65 19,114	36 893,990 1,073 600 211,670
	Total	1,106,459	77,003	1,107,369
4 "All other nuts, N.O.P	Great Britain. Hong Kong. China Fr.nce Greece. Italy. Japan Spain. Turkey United States.	808 877 28,770 15,516 600 271,673 119,642 94,571 855 2,981,576	151 19 711 604 60 14,699 3,716 4,979 128 120,002	657 877 28,770 34,551 600 267,657 71,652 87,462 855 3,092,982
	Total	3,514,888	145,069	3,586,063
5 " shelled	Great Britain. China France Spain. Turkey. United States.	1,375 849 306,004 4,400 847 36,752	144 17 32,352 383 113 7,591	1,375 849 329,957 5,670 847 29,182
	Total	350,227	40,600	367,880
6 Green—Apples	Great BritainAustraliaUnited States	Brls. 3 112 23,250	25 995 89,287	Brls. 3 106 21,316
	Total	23,365	90,307	21,425
7 "Blackberries, gooseberries, raspberries and strawberries, N.E.S	Great Britain United States	Lbs. 302 1,064,644	32 94,192	Lbs. 302 1,063,949
	Total	1,064,946	94,224	1,064,251

SESSIONAL PAPER No. 11

ENTERED FOR	в Номе	CONSUMPTION.
-------------	--------	--------------

General Tari	ff.	Pre	eferential T	ariff.	Total.			
Value.	Duty.	Quantity.	Quantity. Value.		Quantity.	tity. Value.		
\$	\$ ets.	Lbs.	\$	\$ cts.	Lbs.	8	\$ 0	ets.
38 59 6,105	9 93 15 51 2,316 06				331 517 77,202	38 59 6,105	9 15 2,316	93 51 06
6,202	2,341 50				78,050	6,202	2,341	50
204 278 35,491	105 51 55 00 17,298 49				3,517 2,750 577,669	204 278 35,491	105 55 17,298	00
35,973	17,459 00				583,936	35,973	17,459	00
1 61,310 74 65 17,569	1 08 18,256 20 21 46 18 00 5,400 14	54	3	1 08	54 36 893,990 1,073 600 211,670	3 1 61,310 74 65 17,569	$1 \\ 18,256 \\ 21 \\ 18 \\ 5,400$	$\begin{array}{c} 46 \\ 00 \end{array}$
79,019	23,696 88	54	3	1 08	1,107,423	79,022	23,697	96
94 19 711 1,378 60 13,822 2,149 4,760 128 123,225	13 14 17 54 575 40 691 02 12 00 5,353 14 1,433 04 1,749 24 17 10 61,859 64	368	77	4 92	1,025 877 28,770 34,551 600 267,657 71,652 87,462 855 3,092,982	171 19 711 1,378 60 13,822 2,149 4,760 128 123,225	18 17 575 691 12 5,353 1,433 1,749 17 61,859	40 02 00 14 04 24 10
146,346	71,721 26	368	77	4 92	3,586,431	146,423	71,726	
144 17 36,283 572 113 6,628	68 75 42 45 6,707 07 113 40 43 35 1,087 85				1,375 849 329,957 5,670 847 29,182	144 47 36,283 572 113 6,628	68 42 6,707 113 43 1,087	45 07 40
43,757	8,062 87				367,880	43,757	8,062	87
25 * 946 84,281	1 20 42 40 8,526 40		Brls.		Brls. 3 106 21,316	25 946 84,281	$\begin{array}{c} 1 \\ 42 \\ 8,526 \end{array}$	20 40 40
85,252	8,570 00				21,425	85,252	8,570	00
32 94,107	6 04 21,278 98		Lbs.		Lbs. 302 1,063,949	32 94,107	6 21,278	04 98
94,139	21,285 02				1,064,251	94,139	21,285	02

2-3 EDWARD VII., A. 1903

No. 1.—GENERAL STATEMENT

=			Тотал І	MPORTS.	
	Articles Imported.	Countries.	Quantity.	Value.	Quantity.
	DUTIABLE GOODS—Con.		Lbs.	\$	Lbs.
1	Fruits, including nuts—Con. Green—Cherries	United States	118,024	11,334	117,574
			Bush.		Bush.
2	" Cranberries	United States	26,995	52,679	26,839
			Lbs.		Lbs.
3	" Currants	United States	1,138	58	238
4	,, Grapes	Great Britain	404,367 360 47,545 581,860	29,912 21 3,416 37,136	404,367 360 47,545 575,629
		Total	1,034,132	70,485	1,027,901
5	"Oranges, lemons and limes, in boxes of capacity not exceeding 2½ cu. ft.	Great Britain. B. W. Indies. China France Italy Mexico Spain United States.	Boxes. 8,617 11,950 23 334 183,233 10,149 797 264,945	14,396 13,172 17 366 386,714 14,088 870 608,788	Boxes. 8,617 861 23 334 169,322 10,149 797 260,945
		Total	480,048	1,038,412	451,048
6	Oranges, lemons and limes, in $\frac{1}{2}$ boxes of capacity not exceeding 1^1_4 cu. ft	Great BritainB. W. IndiesUnited States	½ boxes. 22 108 8,475 6,884 15,489	22 84 9,358 9,879 19,343	½ boxes. 22 108 44,078 6,844 51,052
7		Great Britain. B. W. Indies. China Italy Japan Mexico Spain United States.	Cu. ft. 172,667 2,227 247 17,345 15,605 1,010 23,847 7,879	105,506 1,341 58 9,139 10,238 963 10,986 5,735	Cu. ft. 172,667 1,875 247 17,345 15,605 1,010 23,904 7,879
	- 1	Total	240,827 No.	143,966	240,532 No.
8	" Oranges, lemons and limes, in bulk	United States	9,115	115	9,115

General Tariff		Pre	eferential T	ariff.		Total.		
Value.	Duty.	Quantity.	Value.	Duty.	Quantity.	Value.	Duty Collected.	
8	\$ cts.	Lbs.	8	\$ cts.	Lbs.	\$	\$ ct	s.
11,310	2,351 48				117,574	11,310	2,351	18
52,487	13,121 75		Bush.		Bush. 26,839	52,487	13,121	75
15	4 76	••••	Lbs.	• • • • • • • • • • • • • • • • • • • •	Lbs. 238	15	4 1	76
29,912 21 3,416 36,602	8,087 34 7 20 950 90 11,512 58				404,367 360 47,545 575,629	29,912 21 3,416 36,602	8,087 7 950 11,512	90
69,951	20,558 02				1,027,901	69,951	20,558	02
14,396 881 17 366 369,064 14,088 870 599,592	2,154 25 215 25 5 75 83 50 42,330 50 2,537 25 199 25 65,236 25	Boxes. 11,089	12,292	1,848 19	Boxes. 8,617 11,950 23 334 169,322 10,149 797 260,945	14,396 13,173 17 366 369,064 14,088 870 599,592	2,154 2,063 5 83 42,330 2,537 199 65,236	44 75 50 50 25 25
999,274	112,762 00	11,089	12,292	1,848 19	462,137	1,011,566	114,610	19
22 84 53,421 9,840	2 86 14 04 5,730 14 889 72	½ boxes.			½ boxes. 22 108 44,078 6,844	22 84 53,421 9,840	2 14 5,730 889	86 04 14 72
63,367	6,636 76				51,052	63,367	6,636	76
105,506 1,189 58 9,139 10,238 963 10,986 5,735	17,266 70 187 50 24 70 1,734 50 1,560 50 101 00 2,390 40 787 90	352	152	23 47	Cu. ft. 172,667 2,227 247 17,345 15,605 1,010 23,904 7,879	105,506 1,341 58 9,139 10,238 963 10,986 5,735	17,266 210 24 1,734 1,560 101 2,390 787	97 70 50 50 00 40
143,814	24,053 20	352	152	23 47	240,884	143,966	24,076	67
. 115	13 82	No.			No. 9,115	115	13	82

2-3 EDWARD VII., A. 1903

No. 1.—GENERAL STATEMENT

	1	1		
		TOTAL I		
ARTICLES IMPORTED.	Countries.	Quantity.	Value.	Quantity.
Fruits, including nuts—Con. Green—Oranges, lemons and limes, in		Brls.	\$	Brls.
barrels, not exceeding the capacity of flour barrels		136 13,529 4,326	592 29,053 16,821	136 811 4,326
	Total	17,991	46,466	5,273
2 " Peaches, N.O.P	United States	Lbs. 3,559,824	91,870	Lbs.
		Bush.		Bush.
3 "Plums	United States	33,812	40,368	32,200
4 " Quinces	United States	271	357	271
5 "All other, N.E.S	Great Britain. B. W. Indies China Porto Rico. Turkey. United States.		368 66	
-7	Total		60,903	
		Lbs.		Lbs.
6 Fruits in air-tight cans or other packages.	Australia B. E. Indies B. W. Indies China France Italy Japan Spain	429,338 204,114 1,080 25,467 54,863 972 404 5,500	20,570 7,572 80 876 6,308 138 7 219	10,236 600 9,640
	United States Total	878,755 1,600,493	53,131 88,901	907,559
7 Provite precented in boards as a second in		Galls.	•	Galls.
7 Fruits preserved in brandy or preserved in other spirits	Great Britain France United States	20 53 116	53 125 564	78 153 129
	Total	189	742	360 .

eneral Tariff.		. Pre	ferential T	ariff.	Total.			
Value.	Duty.	Quantity.	Value.	Duty.	Quantity.	Value.	Duty Collected.	
\$	\$ ets.	Brls.	8	\$ cts.	Brls.	\$	\$ cts.	
592 2,001 16,821	74 80 446 05 2,379 30	12,718	27,052	4,663 27	136 13,529 4,326	592 29,053 16,821	74 80 5,109 32 2,379 30	
19,414	2,900 15	12,718	27,052	4,663 27	17,991	46,466	7,563 42	
91,839	35,583 58	Lbs.			Lbs. 3,558,358	91,839	35,583 58	
39,057	9,764 25	Bush.			Bush.	39,057	9,764 25	
357	89 25				271	357	89 25	
19 50 66 66 2 60,051	3 80 10 00 13 20 13 20 0 40 12,010 20		30 184			49 234 66 66 2 60,051	7 80 34 54 13 20 13 20 0 40 12,010 20	
60,254	12,050 80		214	28 54		60,468	12,079 34	
940 54 378	230 32 13 50 216 90)			600	19,168 54 7,244	6,154 20 13 50 3,012 30	
885 6,719 138 7 219	574 76 1,424 49 21 87 9 09 123 78				25,545 . 63,311 . 972 404 5,500	885 6,719 138 7 219	574 76 1,424 49 21 87 9 09 123 75	
$\frac{53,470}{62,810}$	20,420 49		25,094	8,719 28	907,559	53,470 87,904	20,420 49 31,754 45	
179 342 584	156 00 306 00 258 00	0		,	Galls. 78 153 129	179 342 584	156 00 306 00 258 00	
1,105	720 0				. 360	1,105	720 00	

2-3 EDWARD VII., A. 1903

N	0 1	GENE	DAT. ST	ATENTA

TOTAL IMPORTS. COUNTRIES. Quantity. Value. Quantity. Value. Quantity. Value. Quantity. Quantity. Value. Quantity.					
DUTIABLE GOODS—Con. S Quantity. Value. Quantity.			TOTAL I	MPORTS.	
DUTIABLE GOODS—Con. S	ARTICLES IMPORTED.	Countries.	•		
Turniture			Quantity.	Value.	Quantity.
Turniture	DYSTIA DI E COODS—Con				
material, in parts or finished. Great Britain Hong Kong. 112 20 1,036 3 3 4,045 4,	1 Furniture—House, office, cabinet or store			\$	
Newfoundland	material, in parts or finished	Great Britain		18,354	
Austria-Hungary. 1,936 24 1,289 France. 18,493 Germany. 2,578 Haly. 801 Japan 2,202 United States. 43,308 Total 489,306 France. 18,493 Germany. 2,578 Haly. 801 Japan 2,202 United States. 433,308 Total 489,306 France. 1,531 Selgium 10,641 China 15,000 France. 121,919 Germany. 356,309 Russia. 2,8048 United States. 114,605 Total 945,824 Selgium 10,641 China 15,000 France. 121,919 Germany. 356,309 Russia. 2,8048 United States. 114,605 Total 945,824 Selgium 528 China					
China		Austria-Hungary		1,936	
France					
Total 489,306 Furs and manufactures of, viz.:		France		18,493	
Furs and manufactures of, viz.: Furs and manufactures of, viz.: Furs and manufactures of, viz.: Furs and manufactures of, viz.: Furs and manufactures of, viz.: Furs and manufactures of, viz.: Furs and manufactures of, viz.: Furs and manufactures of, viz.: Furs and manufactures of, viz.: Furs and manufactures of, viz.: Furs and manufactures of, viz.: Furs and manufactures of, viz.: R.E. Indies.				2,578 801	
Furs and manufactures of, viz.: Fur skins wholly or partially dressed, Signature S		Japan		2,202	
Furs and manufactures of, viz.: 2 Fur skins wholly or partially dressed, 3 3 4 4 4 4 4 4 4 4		United States	• • • • • • • • • • • • • • • • • • • •	443,308	
Fur skins wholly or partially dressed, N.E.S B. E. Indies S. S. S. S. S. B. E. Indies S. S. S. S. S. S. S. B. E. Indies S. S. S. S. S. S. S. S. S. S. S. S. S.	Furs and manufactures of, viz.:	Total		489,306	
B. E. Indies	2 Fur skins wholly or partially dressed,	Crost Buitain		907 698	
Austria-Hungary 1,531 15,000 10,641 15,000 France. 121,919 121,919 121,919 122,919 123,048 14,605 14	N.E.S	B. E. Indies			
China 15,000 France		Austria-Hungary			
Caps, hats, muffs, tippets, capes, coats, cloaks and other manufactures of fur, N.O.P. Total 945,824					
Russia 28,048 United States. 114,605		France		121,919	
United States. 114,605					
Caps, hats, muffs, tippets, capes, coats, cloaks and other manufactures of fur, N.O.P. Great Britain 38,870 17 17 17 18 17 18 17 18 17 18 17 18 17 18 17 18 17 18 17 18 17 18 18		United States			
Cloaks and other manufactures of fur, N.O.P. 38,870	2. Clara hata muffa tinnota ganas gasta	Total		945,824	
Australia 17 523 120					
Belgium	fur, N.O.P				
France Germany Company Compa					
Germany					
Norway & Sweden 120 United States 68,159 Total 111,042					
Glass and glassware, viz.:— Bulbs for electric lights. Glass carboys or demijohns, empty or filled, bottles, decanters, flasks and phials Bulbs for electric lights. Total. Doz. Austria-Hungary. 50 63 95 116,455 29,852 116,455 Total. 116,600 29,894 116,600 Great Britain B. W. Indies. B.		Norway & Sweden			
Glass and glassware, viz.:— Austria-Hungary. 50 65 95 36 95 95 116,455 29,852 116,455 29,852 116,455 29,852 116,455 116,600 29,894 116,600					
Bulbs for electric lights. Austria-Hungary 50 6 50 75 36 95 36 36 36 36 36 36 36 3					
France 95 36 95 116,455 29,852 116,455		Austria-Hungary		6	
Total. 116,600 29,894 116,600 Glass carboys or demijohns, empty or filled, bottles, decanters, flasks and phials B. W. Indies. 89 Newfoundland 267 Austria-Hungary 2,977 Belgium 124 Denmark 5 France. 9,314 Germany 155,579 Holland 9,270 St. Pierre. 84 Turkey 30 United States 131,872	9 Duilos for electric rights	France	95	36	95
5 Glass carboys or demijohns, empty or filled, bottles, decanters, flasks and phials B. W. Indies. B. W. Indi					
phials Great Britain 19,553 B. W. Indies. 89 Newfoundland 267 Austria-Hungary 2,977 Belgium 124 Denmark 5 France. 9,314 Germany 155,579 Holland 9,270 St. Pierre. 84 Turkey 30 United States 131,872			110,000		
Austria-Hungary 2,977 Belgium 124 Denmark 5 France 9,314 Germany 155,579 Holland 9,270 St. Pierre 84 Turkey 30 United States 131,872		Great Britain B. W. Indies		89	
Belgium. 124 Denmark 5 France. 9,314 Germany. 155,579 Holland 9,270 St. Pierre. 84 Turkey. 30 United States. 131,872					
Denmark 5 5 7 7 7 7 7 7 7 7				124	
Germany					
Holland 9,270 St. Pierre. 84 Turkey. 30 United States. 131,872		Germany		155,579	
Turkey		Holland		9,270	
United States				30	
Total 329,164		United States			
		Total		329,164	

ENTERED FOR HOME CONSUMPTION.

neral Tarif	f.	Preferential Tariff.			Total.		
Value.	Duty.	Quantity.	Value.	Duty.	Quantity.	Value.	Duty Collected.
\$	\$ ets.		\$	\$ ets.	•	\$	\$ ets.
	4 000 00		11.040	0.040.00		10.000	4 000 W
4,111	1,233 30 33 60		14,246	2,849 20		18,357	4,082 50 33 60
209	62 70					209	62 70
1,936	580 80 7 20		• • • • • • • • • • • •	1		1,936 24	580 80
1,289	386 70					1,289	7 20 386 70
18,352	5,505 60					18,352	5,505 60
2,578	773 40			• • • • • • • • • • • • • • • • • • • •		2,578	773 40
801 2,202	240 30 660 60					801 2,202	240 30 660 60
441,889	132,566 70					441,889	132,566 70
473,503	142,050 90		14,246	2,849 20		487,749	144,900 10
156,601	23,490 15		146,304	14,630 40		302,905	38,120 55
4 504	990 65		83	8 30		83	8 30
1,531 10,961 15,000	229 65 1,644 15					1,531 10,961	229 65 1,644 15
15,000	$\begin{array}{c} 2,250 \ 00 \\ 18,620 \ 25 \end{array}$					15,000 124,135	2,250 00 18,620 25
124,135 356,369	18,620 25					124,135	18,620 25
28,048	4 207 20	• • • • • • • • • • • • • • • • • • • •	****			356,369 28,048	53,455 35 4,207 20
110,507	53,455 35 4,207 20 16,576 05					110,507	16,576 05
803,152	120,472 80		146,387	14,638 70		949,539	135,111 50
1,452	435 60		37,445	7,489 00		38,897	7,924 60
17	5 10					17	5 10
523	156 90 2 40		* * . * * * *			523, 8,	156 90 2 40
695	208 50					695	208 59
2,650	795 00					2,650	795 00
120 68,072	36 00 20,421 60					120 68,072	36 00 20,421 60
73,537	22,061 10		37,445	7,489 00		110,982	29,550 10
10,001	22,001 10	Doz.			Doz.		20,000 10
6	0 60				50	6	0 60
$\frac{36}{29,852}$	3 60 2,985 20		* * *, * * * * * *		95 116,455	29,852	3 60 2,985 20
29,894	2,989 40				116,600	29,894	2,989 40
(, 000	1 000 00		13,283	2,656 60		19,579	4,545 40
6,296	1,888 80 26 70		10,200	2,000 00		89	26 70
267	80 10					267	80 10
2,977	893 10					2,977 124	893 10 37 20
124 5	$\begin{array}{cccccccccccccccccccccccccccccccccccc$					5	1 50
8,876	2,662 80					8,876 156,034	2,662 80
156,034	46,810 20					156,034 9,262	46,810 20
9,262	$\begin{array}{c} 2,778 & 60 \\ 25 & 20 \end{array}$					84	2,778 60 25 20
30	9 00					30	9 00
133,646	40,093 80					133,646	40,093 80
317,690	95,307 00		13,283	2 252 20		330,973	97,963 60

11—ii—7

2-3 EDWARD VII., A. 1903

No. 1.—General Statement

	,	TOTAL I		
ARTICLES IMPORTED.	COUNTRIES.	Quantity.	Value.	
				Quantity.
DUTIABLE GOODS—Con.			\$	
Glass and glassware—Con. Glass jars and glass balls, and cut, pressed or moulded, crystal or glass table				
ware, decorated or not	Newfoundland Austria-Hnngary		$ \begin{array}{r} 15,920 \\ 372 \\ 18,545 \end{array} $	
	Belgium China		6,893 15	
-	FranceGermanyItaly		7,939 15,865 589	
	United States		152,515	
	Total		218,653	
2 Lamp chimneys, glass shades or globes,				
and blown glass table ware	Great Britain Austria-Hungary Belgium		2,864 6,671 333	
	China		679	
	Holland United States		2,054	
	Total		127,891	• • • • • • • • • • • • • • • • • • • •
3 Ornamental, figured and enamelled coloured glass and memorial or other	Cuest Pritain		0.100	
ornamental window glass, N.O.P	Great Britain Belgium France		2,769	
	GermanyUnited States		738	
	Total		16,064	
4 Painted or vitrified, chipped, figured,		Sq. Ft.		Sq. Ft.
enamelled and obscured white glass	Belgium	51,466 5,750	3,622 381	5,750
	Germany United States	3,000 2,130	152 246	3,000 2,130
	Total	62,346	4,401	10,880
5 Common or colourless window glass, and plain, coloured, opaque, stained				
or tinted or muffled glass in sheets.	Great Britain Newfoundland	6,263,909 490,690	201,115 11,678	206,964 490,600
	Belgium France Germany	$ \begin{array}{r} 16,384,207 \\ 66,710 \\ 874,428 \end{array} $	464,618 2,066 24,903	16,439,682 66,710 874,428
	United States	275,790	14,258	275,790
	Total	24,355,644	718,638	18 354,174

General Tariff.		Pre	eferential T	ariff.	Total.			
Value.	Duty.	Quantity.	Value.	Duty.	Quantity.	Value.	Duty Collected.	
s	\$ cts.		\$	\$ cts.		\$	\$ ets	
					-			
7,504 372	2,251 20 111 60		8,167	1,633 40		15,671 372	5,884 60 111 60	
18,589 9,076	5,576 70 2,722 80					18,589 9,076	5,576 70 2,722 80	
7,253 16,168	4 50 2,175 90 4,850 40					$\begin{array}{c} 15\\ 7,253\\ 16,168 \end{array}$	2,175 90 4,850 40	
589 153,508	176 70 46,052 40	••••				589 153,508	176 70 46,052 40	
213,074	63,922 20		8,167	1,633 40		221,241	65,555 60	
560 6,787 333	168 00 2,036 10 99 90	* * * * * * * * * * * * * * * * * * * *	2,210	442 00		2,770 6,787 333	610 00 2,036 10 99 90	
9 679 8,848	2 70 203 70 2,654 40		• • • • • • • • •			679 8,848	2 70 203 70 2,654 40	
876 106,416	262 80 31,924 80					876 106,416	262 80 31,924 80	
. 124,508	37,352 40		2,210	442 00		126,718	37,794 40	
1,217	365 10		7,949	1,589 80		9,166	1,954 90	
1,217 2,769 238 738 3,135	830 70 71 40 221 40 940 50					2,769 238 738 3,135	830 70 71 40 221 40 940 50	
8,097	2,429 10		7,949	1,589 80		16,046	4,018 90	
		Sq. Ft.			Sq. Ft.			
381 152 246	114 30 45 60 73 80	51,466	3,622	724 40	51,466 5,750 3,000 2,130	3,622 381 152 246	724 40 114 30 45 60 73 80	
779	233 70	51,466	3,622	724 40	62,346	4,401	958 10	
			•					
8,014 11,678	1,602 80 2,335 60 93,373 60	6,056,945	193,101	25,747 31	6,263,909 490,600	201,115	27,350 11 2,335 60 93,373 60	
466,868 2,066 24,903 14,258	93,373 60 413 20 4,980 60 2,851 60		••••••		16,439,682 66,710 874,428 275,790	466,868 2,066 24,903 14,258	93,373 60 413 20 4,980 60 2,851 60	
527,787	105,557 40	6,056,945	193,101	25,747 31	24,411,119	720,888	131,304 71	

¹¹—ii— $7\frac{1}{2}$

2-3 EDWARD VII., A. 1903 No. 1.—General Statement

,	·	TOTAL I	MPORTS.	
ARTICLES IMPORTED.	Countries.	Quantity.	Value.	Quantity.
DUTIABLE GOODS—Con.		Sq. ft.	\$	Sq. ft.
Glass and glassware, viz.—Con. Plate glass, not bevelled, in sheets or panes, not exceeding 2 sq. ft. each. N.O.P.	Great Britain Newfoundland Belgium France Germany United States.	159,213 14,000 291,578 54,044 71,894 6,728	30,917 2,610 63,129 9,950 14,379 795	4,959 14,000 291,578 54,044 71,894 6,728
4 5. 11	Total	597,457	121,780	443,203
2 Plate glass, not bevelled, N.E.S	Great Britain. Belgium France Germany United States	267,591 233,576 18,454 27,285 857	64,909 58,197 4,332 6,799 290	233,576 18,454 27,285
	Total	547,763	134,527	281,205
3 bevelled, N.O.P	. Great Britain			
	United States	1,171	560	
	Total			
4 " rough rolled	Newfoundland Belgiun Germany United States.	310 9,485 4,425	$ \begin{array}{c} 18 \\ 724 \\ 167 \end{array} $	310 9,485 4,425
	Total	240,934	18,595	32,188
5 German looking glass (thin plate) was silvered or for silvering	Newfoundland Belgium Germany Norway and Sweden United States		11; 1,26 43,74 3,19 1,68 49,98	
6 Silvered glass, bevelled or not, frame or not framed	Great Britain. Austria-Hungary. Belgium France Germany. Italy. United States		6,410 12,79 22 14,91	7 5 0 6 8 8 6
	Total		. 35,85	3

SESSIONAL PAPER No. 11 OF IMPORTS—Continued.

neral Tarif	Ť.	Pr	eferential I	Cariff.	Total.		
Value.	Duty.	Quantity.	Value.	Duty.	Quantity.	Value.	Duty Collected.
\$	\$ cts.	Sq. ft.	\$	\$ cts.	Sq. ft.	\$	\$ ets.
1,131 2,610 63,129 9,950 14,379 795	282 75 652 50 15,782 25 2,487 50 3,594 75 198 75	154,254	29,786	4,964 45	159,213 14,000 291,578 54,044 71,894 6,728	30,917 2,610 63,129 9,950 14,379 795	5,247 20 652 50 15,782 25 2,487 50 3,594 75 198 75
91,994	22,998 50	154,254	29,786	4,964 45	597,457	121,780	27,962 95
367 58,197 4,332 6,799 290	128 45 20,368 95 1,516 20 2,379 65 101 50	266,558	64,542	15,059 99	267,591 233,576 18,454 27,285 857	64,909 58,197 4,332 6,799 290	15,188 44 20,368 95 1,516 20 2,379 65 101 50
69,985	24,494 75	266,558	64,542	15,059 99	547,763	134,527	39,554 74
560	196 00	1,005	274	63 94	1,005 1,171 2,176	274 560 834	63 94 196 00 259 94
18 724 167 1,631	5 40 217 20 50 10 489 30	208,746	16,055	3,211 00	208,746 310 9,485 4,425 17,968	16,055 18 724 167 1,631	3,211 00 5 40 217 20 50 10 489 30
2,540	762 00	208,746	16,055	3,211 00	240,934	18,595	3,973 00
112 1,260 43,746 3,190 1,680	22 40 252 00 8,749 20 638 00 336 00					112 1,260 43,746 3,190 1,680	$\begin{array}{r} 22\ 40\\ 252\ 00\\ 8,749\ 20\\ 638\ 00\\ 336\ 00\\ \end{array}$
49,988	9,997 60					49,998	9,997 60
647 37 15 6,604 13,221 228 14,885	226 45 12 95 5 25 2,311 40 4,627 35 79 80 5,209 75		950	221 70		1,597 37 15 6,604 13,221 228 14,885	448 15 12 95 5 25 2,311 40 4,627 35 79 80 5,209 75
11,000	12,472 95		950	221 70		36,587	12,694 65

2-3 EDWARD VII., A. 1903

,		TOTAL I	MPORTS.	
ARTICLES IMPORTED.	Countries.	Quantity.	Value.	Quantity.
				Quantity.
DUTIABLE GOODS—Con.				
Glass and glassware—Con.			\$	
Stained glass windows	Great Britain			
	Belgium		739	
			1.240	
	United States		1,739	
· ·	Total		*- 3,968	
All other glass and manufactures of				
glass, not otherwise provided for, including bent plate or other sheet glass.	Great Britain		22,428	
organia sens trans as sense sense demand	Hong Kong		, 2	
•	Newfoundland Austria-Hungary		9,198	
			2,086	
	France		5,591	
DO DO 1	Germany		15,236 3,889	
	United States		63,857	
	Total		122,289	
	10041		122,200	
	(T + T) '4 '		100 500	
Gloves and mitts of all kinds	Great Britain Austria-Hungary		199,590 $25,294$	
	Belgium		621	
,	France		204,666 165,848	
	Germany Italy.		308	
	Switzerland		790	
	United States		56,117	
	Total		653,234	
Gold, silver and aluminium leaf, Dutch or				
schlag metal leaf	Great Britain			
	Austria-Hungary France			
	Germany			
	United States		3,157	
	Total		37,994	
Manufactures of gold, N.E.S	Great Britain		675	
and the state of gold, 14,19,19,19,19,19,19,19,19,19,19,19,19,19,	France		68	
	Germany			
·	United States		9,334	
	Total		10,093	
Electro-plated ware and gilt ware of all				
kinds, N.E.S	Great Britain		32,936	
	Austria-Hungary		697	
	Belgium		140	
	France		4,716	
	Germany		8,605 371	
	United States		180,938	
	Total		228,404	

SESSIONAL PAPER No. 11 DF IMPORTS—Continued.

eneral Tarif	f.	Preferential Tariff.			Total.			
Value.	Duty.	Quantity.	Value.	Duty.	Quantity.	Value.	Duty Collected.	
\$	\$ ets.		\$	\$ cts.		. \$	\$ ets	
230	69 00		 			230	69 0	
20	6 00					20	6 0	
1.240	157 50 372 00					525 1,240	157 5 372 0	
525 1,240 1,739	521 70					1,739	521 7	
3,754	1,126 20					3,754	1,126 2	
4,355	871 00 40		17,623	2,350 03		21,978	3,221 0	
2	40					2	4	
10,115	2,023 00					10,115	2,023 0	
2,086 5,590	417 20 1,113 00					2,086 5,590	417 20 1,118 0	
15,427	3,085 40					15,427	3,085 4	
3,889	777 80					3,889	777 8	
63,493	12,698 60		• • • • • • • • • • • • • • • • • • • •			63,493	12,698 60	
104,959	20,991 80		17,623	2,350 03		122,582	23,341 8	
98,904	34,616 40		100,789	23,518 20		199,693	58,134 66	
25,294	8,852 90			20,010 20		25,294	8,852 9	
621	217 35					621	217 3	
203,169 165,934	71,109 15 58,076 90	• • • • • • • • • • • • • • • • • • • •	• • • • • • • • • • • • • • • • • • • •			203,169 165,934	71,109 15 58,076 90	
308	107 80					308	107 80	
790 55,500	$\begin{array}{c} 276 \ 50 \\ 19,425 \ 00 \end{array}$					790	276 50	
				************		55,500	19,425 00	
550,520	192,682 00		100,789	23,518 20		651,309	216,200 20	
			374	62 35		374	62 38	
802	200 50		****			802	200 50	
554 33,847	138 50 8,461 75					554 33,847	· 138 50 8,461 78	
3,157	789 25					3,157	789 25	
38,360	9,590 00		374	62 35		38,734	9,652 38	
39	11 70		636	127 20		675	138 90	
68	20 40					68	20 40	
9,334	4 80 2,800 20					9,334	2,800 20	
9,457	2,837 10		636	127 20		10,093	2,964 30	
2,063 697	618 90 209 10		30,458	6,091 60		32,521	6,710 50 209 10	
140	42 00					697 140	42 00	
1	30					1	30	
3,828	1,148 40					3,828	1,148 40	
8,605 371	2,581 50 111 3	•••••				8,605 371	2,581 50 111 30	
180,881	54,264 30					180,881	54,264 30	

2-3 EDWARD VII., A. 1903

		Total I	MPORTS.	
ARTICLES IMPORTED.	COUNTRIES.			
		Quantity.	Value.	Quantity.
DUTIABLE GOODS—Con.			Ş	
Gold, silver, &c.—Con. Sterling or other silverware	Great Britain		38 349 10	
	France. Germany Holland Turkey. United States.		$ \begin{array}{r} 1,621 \\ 499 \\ 132 \end{array} $	••••
Table 188	Total			
100 30 -		Lbs.		Lbs.
2 Grease, axle	Great Britain United States	20,684 788,240	895 27,252	5,376 785,908
	Total	808,924	28,147	791,284
Gunpowder and other explosives, &c— 3 Gun, rifle and sporting powder	Great Britain United States	22,748 98,375	14,626 29,854	700 98,375
	Total	121,123	44,480	99,075
4 Blasting and mining powder	Great Britain United States	10,000 259,287	1,338 15,366	259,287
	Total	269,287	16,704	259,287
5 Giant powder, nitro and other explosives	Great Britain Newfoundland United States	2,000 100 833,082	486 30 125,432	100 619,038
	Total	835,182	125,948	619,138
6 Nitro-glycerine. :		6	. 8	
7 Gun, rifle and pistol cartridges or other ammunitions, N.O.P	Great Britain Germany United States		85,841 1,037 112,799	
	Total		199,677	
8 Gun wads, percussion caps, primers and cartridge cases	Great Britain Germany United States		8,061 4,082 17,533	
	Total		29,676	

SESSIONAL PAPER No. 11 OF IMPORTS—Continued.

General Tari	ff.	Pre	ferential T	ariff.	Proposition of the Control of the Co	Total.		
Value.	Duty.	Quantity.	Value.	Duty.	Quantity.	Value.	Duty Collected.	_
s	\$ cts.		s	\$ cts.		\$	\$ cts.	
2,155 38 349 10	646 50 11 40 104 70 3 00		21,960	4,392 00		24,115 38 349 10	5,038 50 11 40 104 70 3 00	0
$ \begin{array}{c} 60 \\ 1,687 \\ 499 \\ 132 \end{array} $	18 00 536 10 149 70 39 60					1,687 499 132	18 00 506 10 149 70 39 60	0
48,575	3 00 14,572 50					48,575	3 00 14,572 50)
53,515	16,054 50		21,960	4,392 00		75,475	20,446 50)
		Lbs.	-		Lbs.			
185 27,206	46 25 6,801 50	10,305	493	82 17	15,681 785,908	678 27,206	128 42 6,801 50	2 -
27,391	6,847 75	10,305	493	82 17	801,589	27,884	6,929 92	
449 29,854	21 00 2,951 25	22,048	14,177	440 96	22,748 98,375	$14,626 \\ 29,854$	461 96 2,951 25	
30,303	2,972 25	22,048	14,177	440 96	121,123	44,480	3,413 21	
15,366	5,185 74	10,000	1,338	133 34	10,000 259,287	1,338 15,366	133 34 5,185 74	
15,366	5,185 74	10,000	1,338	133 34	269,287	16,704	5,319 08	3
97,706	3 00 18,571 14	2,00)	486	40 00	2,000 100 €19,038	486 30 97,706	40 00 3 00 18,571 14	
97,736	18,574 14	2,000	486	40 00	621,138	98,222	18,614 14	
		6	8	12	6	8		
199 1,037 112,473	59 70 311 10 33,741 90		85,642	17,128 40		85,841 1,037 112,473	17,188 10 311 10 33,741 90	ļ.
113,709	34,112 70		85,642	17,128 40		199,351	51,241 10	
16 4,082 17,478	4 80 1,224 60 5,243 40		8,045	1,609/00		8,061 4,082 17,478	1,613 80 1,224 60 5,243 40	8
21,576	6,472 80		8,045	1,609 00		29,621	8,081 80	

2-3 EDWARD VII., A. 1903 No. 1.—General Statement

		•	TOTAL I	MPORTS.	
	ARTICLES IMPORTED.	Countries.	Quantity.	Value.	Quantity
_	,				
	DUTIABLE GOODS—Con.	100	/	\$	
	un or pistol covers or case, game bags, loading tools and cartridge belts of any material	Great Britain		572	
		United States		6,917	
		Total		7,489	
	utta Percha and India-rubber, manufactures of— Boots and shoes	Great Britain		159	
		United States			
		Total	-	- 150,775	
	Belting	Great Britain United States			
		Total		30,289	
	Clothing and clothing made waterproof with India-rubber	Great Britain France. Germany United States		72 158	
		Total,		234,187	
	Hose, including cotton or linen, lined with rubber	Great Britain United States		967 50,903	
		Total		51,870	
	Packing, mats and matting	Great Britain Germany United States		565	
		Total		39,048	
	Sheeting	Great Britain Germany United States		507	
		Total		19,951	
	All other, not otherwise provided for.	Austria-Hungary Belgium		34,959 255 432	
		Prance Germany United States		1,224 $28,786$ $183,253$	
		United States		248,909	

OF IMPORTS-Continued.

ENTERED FO	OR HOME	CONSUMPTION.
------------	---------	--------------

eneral Tarif	F.	Pre	eferential T	ariff.	Total.			
Value.	Duty.	Quantity.	Value.	Duty.	Quantity.	. Value.	Duty Collected.	
\$	\$ cts.	•	\$	\$ cts.		8	\$ cts	
6,917		8	561	112 20		572 6,917	115 5 2,075 1	
6,928	2,078 40		561	112 20		7, 189	2,190 6	
17 147,496			142	23 67		159 147,496	27 9 36,874 0	
147,513	36,878 28	· · · · · · · · · · · · · · · · · · ·	142	23 67		147,655	36,901 9	
744 29,735	186 00 7,433 75)	146	24 34		\$90 29,735	210 3 7,433 7	
30,479	7,619 75		146	24 34		30,625	7,644 0	
2,091 55 158 53,948	731 83 19 23 55 30 18,881 80	5	177,362	41,384 98		179,453 55 158 53,948	42,116 8 19 2 55 3 18,881 8	
56,252	19,688 20		177,362	41,384 98		233,614	61,073 1	
110 50,412	17,644 20		732	170 85		842 50,412	209 3 17,644 2	
50,522	17,682 70	9	732	170 85		51,254	17,853 5	
195 565 37,741	68 25 197 75 13,209 35	5	564	131 63		759 565 37,741	199 8 197 7 13,209 3	
38,501	13,475 3	5	564	131 63		39,065	13,606 9	
507 19,388	126 78 4,847 00		56	9 33		56 507 19,388	9 3 126 7 4,847 0	
19,895	.4,973 7	5	56	9 33		19,931	4,983 0	
3,403 255 432 4 1,224	850 73 63 73 108 00 1 00 306 00	0	31,915	5,319 09		35,318 255 432 4 1,224	6,169 8 63 7 108 0 1 0 306 0	
1,224 28,786 183,243	7,196 50 45,810 7	0				1,224 28,786 183,243	7,196 5 45,810 7	
217,347	54,336 7	5	31,915	5,319 09		249,262	59,655 8	

2-3 EDWARD VII., A. 1903 No. 1.—General Statement

_					
			Total I	MPORTS.	
	ARTICLES IMPORTED.	Countries.	Quantity.	Value.	
	•	-			Quantity.
	DUTIABLE GOODS—Con.			\$	
1	Hair and manufactures of, not otherwise provided for— Braids, chains or cords	United States		192	
			Lbs.		Lbs.
2	Curled or dyed	Great Britain France	938 91 5	817 237	··· · 9i
		Germany United States	81,841	31 15,128	81,841
	,	Total	82,875	16,213	81,937
3	Hair cloth of all kinds	Great Britain Germany United States		6,528 7 279	
		Total			
4	Other manufactures of, N.E.S	Great Britain			
	Other maintacontes of, 141250	France Germany United States.		213 258	
	2.	Total		2,981 4,148	
5	Hats, caps and bonnets, N.E.S.— Beaver, silk or felt	Great Britain			
		BelgiumChinaFrance		59	
		Germany Italy		67	
		Mexico United States		15 532,749	
		Total		1,100,811	
6	Straw, grass, chip or other material, N.E.S	Great Britain		257,301	
-		Newfoundland Belgium China		166	
		France		757	
		Italy		5,656 172	
		Switzerland United States		327,658	
		Total		603,507	
7	Hat, cap and bonnet shapes	Great Britain		25,075 $1,462$	
		Germany United States		12,200	
		Total		38,739	

OF IMPORTS—Continued.

ENTERED B	OR	HOME	CONSUMPTION.
-----------	----	------	--------------

neral Tarif	f	Pr	eferential T	'ariff.	Total.			
Value.	Duty.	Quantity.	Value.	Duty.	Quantity.	Value.	Duty Collected.	
\$	\$ cts.		\$	\$ ets.		\$	\$ c	ts.
192	67 20				********	192	67	20
		Lbs.			Lbs.			
	45.40	938	817	108 97	938 91	817 237	108	97
237 31	47 40 6 20				5	31	47 6	20
15,128	3,025 60				81,841	15,128	3,025	60
15,396	3,079 20	938	817	108 97	82,875	16,213	3,188	17
125	37 50		6,403	1,280 60		6,528	1,318	10
7	2 10					7 279	2 83	10
279	83 70							
411	123 30		6,403	1,280 60		6,814	1,403	90
257	89 95		439	102 47		696	192	42
213	74 55 90 30	· · · · · · · · · · · · · · · · · · ·				213 258	74 90	55
258 2,981	1,043 35					2,981	1,043	35
3,709	1,298 15		439	102 47		4,148	1,400	62
4,218	1,265 40		555,465	111,093 00		559,683	112,358	40
3	0.30					3	0	90
59 7,102	17 70 2,130 60			• • • • • • • • • • • • • • • • • • • •		59 7,102	17 2,130	
67	20 10					67	20	10
233	69 90 4 50					233 15	69	90 50
530,019	159,005 70					530,019	159,005	70
541,716	162,514 80		555,465	111,093 00		1,097,181	273,607	80
16,061	4,818 30		243,471	48,694 20		259,532	53,512	50
50	15 (0					50	15	00
166 35	49 80 10 50					166 35	49	50
11,673	3,501 90					11,673	10 3,501	90
757	227 10 1,696 80					757 5,656	227 1,696	80
5,656 172	51 60					172	51	60
17 316,745	5 10 95,023 50					316,7 15	95,023	10 50
351,332	105,399 60		243,471	48,694 20		594,803	154,093	80
0				1			N 0	-
413	123 90 438 60		24,662	4,932 40		25,075 1,462	5,056 438	
$\begin{array}{c} 1,462 \\ 2 \end{array}$	455 60					2	0	60
12,200	3,660 00					12,200	3,660	00
14,077	4,223 10		24,662	4,932 40		38,739	9,155	50

2-3 EDWARD VII., A. 1903

3.7		a	
NO.	 GENERAL	STA	TEMENT

		TOTAL 1	Imports.	
ARTICLES IMPORTED.	COUNTRIES.	0 11	37.1	
	-	Quantity.	Value.	Quantity.
DUTIABLE GOODS—Con.		Tons.	\$	Tons.
1 Hay	United States	8,397	121,624	8,397
2 Honey, in the comb or otherwise, and		Lbs.	,	Lbs.
imitations of	Great Britain British West Indies. Austria-Hungary	31,856 18,754 6,571	674 278	
	Germany	320 3,559 74,895	156	320 3,559 85,451
	Total	135,955	9,019	99,653
3 Hops	Great Britain Austria-Hungary Germany United States	144,767 18,949 65,855 573,166	15,251	56,537
	Total	802,737	131,964	664,369
4 Ink, writing	United States		2 15 3,892 31	
5 Printing	Great BritainBelgium. China. France Germany		$\begin{array}{c} 64 \\ 7 \\ 250 \\ 15 \end{array}$	
Iron and manufactures of, steel and manufactures of, or both combined (wire				
and iron to be measured by Stubb's standard gauge)— 6 Agricultural implements, N.E.S., viz.:		No.	·	No.
Binding attachments	United States	103	9,991	103
7 Cultivators, weeders	Great Britain. United States	12 2,743	29 22,834	2,743
	Total	2,755	22,863	2,743
8 Drills, grain seed	France	2,012	151 50,092	2,012
	Total	2,014	50,243	2,012

SESSIONAL PAPER No. 11 of Imports—Continued.

General Tarif	F	Pre	eferential T	ariff.		Total.		
Value.	Duty.	Quantity.	Value.	Duty.	Quantity.	Value.	Duty Collected.	
\$	S ets.	Tons.	\$	\$ cts.	Tons.	\$	\$ cts.	of material control or an article of the control of
121,624	16,794 00				8,397	121,624	16,794 00	1
		Lbs.			Lbs.			
2 146 278 8 156 7,487	0 36 112 20 197 13 9 60 106 77 2,563 53	31,844 15,014	1,126 528	636.88 300 28	31,856 18,754 6,571 320 3,559 85,451	1,128 674 278 8 156 7,487	637 24 412 48 197 13 9 60 106 77 2,563 53	
8,077	2,989 59	46,858	1,654	937 16	146,511	9,731	3,926 75	
2,184 3,886 13,255 91,261	860 04 1,136 94 3,392 22 34,472 94	125,229	20,599	5,009 16	139,563 18,949 56,537 574,549	22,783 3,886 13,255 91,261	5,869 20 1,136 94 3,392 22 34,472 94	
110,586	39,862 14	125,229	20,599	5,009 16	789,598	131,185	44,871 30	
407 2 15 3,892 31 27.052	81 40 0 40 3 00 778 40 6 20 5,410 40		13,992	1,865 66		14,399 2 15 3,892 31 27,052	1,947 06 0 40 3 00 778 40 6 20 5,410 40	
31,399	6,279 80		13,992	1,865 66		45,391	8,145 46	
114 64 7 308 15 91,573	22 80 12 80 1 40 61 60 3 00 18,314 60		7,726	1,030 25		7,840 64 7 308 15 91,573	1,053 05 12 80 1 40 61 60 3 00 18,314 60	
92,081	18,416 20		7,726	1,030 25		99,807	19,446 45	
9,991	1,998 20	No.			No 103	9,991	1,998 20	6
22,834	4,566 80	12	29	3 87	12 2,743	29 22,834	3 87 4,566 80	
22,834	4,566 80	12	29	3 87	2,755	22,863	4,570 67	
50,092	10,018 40				2,012	50,092	10,018 40	
50,092	10,018 40				2,012	50,092	10,018 40	

2-3 EDWARD VII., A. 1903 No. 1.—GENERAL STATEMENT

=		1	=		
			Total I	MPORTS.	
	ARTICLES IMPORTED.	Countries.			
			Quantity.	Value.	Quantity.
	DUTIABLE GOODS—Con.	-	No.	\$	No.
1	Iron and steel— Con. Agricultural implements— Con. Farm, road or field rollers	Great Britain United States	1 215	70 3,057	1 215
		Total	216	3,127	216
2	Forks, pronged	Great Britain United States ·	381 13,549	116 7,700	13,549
		Total	13,930	7,816	13,549
3	Harrows	Great Britain United States	2,471	$\frac{12}{36,743}$	2,469
		Total	2,472	36,755	2,469
4	Harvesters, self-binding and without binders.	United States	9,230	894,474	9,288
5	Hay tedders	United States	115	3,028	115
6	Hoes	Great Britain United States	245 3,161	40 970	3,161
		Total	3,406	1,010	3,161
7	Horse rakes	United States	9,798	181,581	9,741
8	Knives, hay or straw	Great Britain United States	200 246	70 176	246
		Total	446	246	246
9	Lawn mowers	Great Britain United States	8 1,185	210 6,256	1,185
		Total	1,193	6,466	1,185
10	Manure spreaders	Great Britain United States	90	79 2,277	1 90
1		Total	91	2,356	91
11	Mowing machines	United States	17,658	600,743	17,643

SESSIONAL PAPER No. 11
of Imports—Continued.

General Tariff.			eferential I	Cariff.		Total.		
Value.	Duty.	Quantity.	Value.	Duty.	Quantity.	Value.	Duty Collected.	-
s	\$ cts.	No.	\$	\$ ets.	No.	\$	\$ ct	s.
70 3,057	17 50 764 25				1 215	70 3,057	17 5 764 5	50 25
3,127	781 75				216	3,127	781 7	- 75
7,700	1,925 00	381	116	19 33	381 13,549	116 7,700	19 3 1,925 (33
7,700	1,925 00	381	116	19 33	13,930	7,816	1,944 3	33
36,718	7,343 60	1	12	1 60	2,469	36,718	1 6 7,343 0	50 30
36,718	7,343 60	1	12	1 60	2,470	36,730	7,345 2	20
900,179	180,035 80				9,288	900,179	180,035 8	30
3,028	757 00		•••••		115	3,028	757 0	00
970	242 50	245	40	6 67	245 3,161	970	6 6 242 5	50
970	242 50	245	40	6 67	3,406	1,010	249 1	-
180,658	36,131 60				9,741	180,658	36,131 6	30
176	44 00	200	70	11 67	200 246	· 176	11 6 44 0	57
176	44 00	200	70	11 67	446	246	55 6	7
6,256	2,189 60	8	210	49 00	8 1,185	210 6,256	49 0 2,189 6	00
6,256	2,189 60	8	210	49 00	1,193	6,466	2,238 6	ō
2,277	15 80 455 40		• • • • • • •		1 90	2,277	15 8 455 4	0
2,356	471 20				91	2,356	471 2	0
599,050	119,810 00				17,643	599,050	119,810 0	0

2-3 EDWARD VII., A. 1903

			Total I	MPORTS.	
	Articles Imported.	Countries.	Quantity.	Value.	Quantity.
-	DUTIABLE GOODS—Con.		No.	\$	No.
I	ron and steel—Con. Agricultural implements—Con. Ploughs	Great Britain Australia Denmark United States Total	10,092 21 11 10,088 10,092	39 75 10 214,069 214,193	
2	Post hole diggers	United States	541	489	541
3	Potato diggers	United States	118	1,780	118
Ł	Rakes, N.E.S	United States	5,028	1,139	5,028
5	Reapers	United States	786	37,879	758
3	Scythes and snaths, sickles or reaping hooks	Great Britain United States	Doz. 1,380 1,569	5,211 6,738	Doz. 90 1,572
7	Spades and shovels and spade and	Total	2,949	11,949	1,662
	shovel blanks, and iron or steel cut to shape for the same	Great Britain United States	3,006 2,404	11,700 17,336	
		Total	5,410	29,036	2,400
3	Parts of agricultural implements	Great Britain United States		93 489,837	••••••
		Total		489,930	•••••
9	All other agricultural implements, N.E.S	Great Britain Germany United States		2,287 415 45,195	
1		Total		47,897	
0	Anvils and vises	Great Britain Germany United States		11,053 1,094 15,615	
-		Total		27,762	
1	Cart or wagon skeins or boxes	Great Britain United States	Lbs. 5,073 33,733	766 1,693	Lbs.
		Total	38,806	2,459	33,733

OF IMPORTS—Continued.

ENTERED	FOR	HOME	Consumption.

General Tariff.		ff. Preferential Tariff.			Total.			
Value.	Duty.	Quantity.	Value.	Duty.	Quantity.	Value.	Duty Collected.	
\$	\$ ets	No.	\$	\$ ets.	No.	\$	\$ ets.	
39 75 10 214,069	7 8 15 0 2 0 42,813 8	00			2 1 1 10,088	39 75 10 214,069	7 80 15 00 2 00 42,813 80	
214,193	42,838	30			10,092	214,193	42,838 60	
489	122 5	25			541	489	122 25	
1,780	445 (00			118	1,780	445 00	
1,139	284 7	5			5,028	1,139	284 75	
36,329	7,265 8	30			755	36,329	7,265 80	
$482 \\ 6,759$	120 5 1,689 7		4,729	788 19	Doz. 1,380 1,572	5,211 6,759	908 69 1,689 78	
7,241	1,810	1,290	4,729	788 19	2,952	11,970	2,598 4	
3 17,336	6,067	3,001	11,654	2,719 49	3,003 2,404	11,657 17,336	2,720 5- 6,067 60	
17,339	6,068	3,001	11,654	2,719 49	5,407	28,993	8,788 14	
489,734	97,946	80	93	12 41	\$	93 489,734	12 41 97,946 80	
489,734	97,946 8	80	93	12 41	• • • • •	489,827	97,959 21	
415 44,434	103 11,108	5	2,287	381 16		2,287 415 44,434	381 16 103 75 11,108 50	
44,849	11,212	25	2,287	381 16		47,136	11,593 41	
71 1,094 15,631	21 328 4,689	20	10,825	2,165 00		10,896 1,094 15,631	2,186 30 328 20 4,689 30	
16,796	5,038 8	30	10,825	2,165 00		27,621	7,203 80	
1,693	507	Lbs. 5,073	766	153 20	Lbs. 5,073 33,7%3	766 1,693	153 20 507 90	
1,693	507	5,073	766	153 20	38,806	2,459	661 10	

11—ii— $8\frac{1}{2}$

2-3 EDWARD VII., A. 1903

_					
			TOTAL I	MPORTS.	
	ARTICLES IMPORTED.	Countries.	Quantity.	Value.	
					Quantity.
	DUTIABLE GOODS—Con.		Cwt.	\$	Cwt.
1	Iron and steel—Con. Springs, axles, axle bars, N.E.S., and axle blanks and parts thereof, of iron or steel, for railway or tramway or other vehicles	Great Britain Belgium Germany United States	3,417 671 10,504 26,345	10,783 1,169 19,188 76,302	8 671 10,504 26,345
2	Bar iron or steel rolled, whether in coils,	Total	40,937	107,442	37,528
2	bundles, rods or bars, comprising rounds, ovals, squares and flats, and rolled shapes, N.E.P	Great Britain Belgium France Germany Norway and Sweden. United States	128,250 741 68 8,880 5,460 382,051	214,984 1,024 2,302 12,258 11,131 705,721	
		Total	525,450	947,420	414,418
3	Butts and hinges, N.E.S	Great Britain United States		295 28,928	
		Total		29,223	
4	Castings, iron or steel, in the rough,	Great BritainBelgiumUnited States		2,668 160 196,074	
ā	Canada plates; Russian iron; flat gal- vanized iron or steel sheets, terne plate, and rolled sheets of iron or steel coated with zinc, spelter or	Total		198,902	
	other metal, of all widths or thickness, N.O.P	Great Britain Germany United States	410,325 888 55,251	1,023,678 1,392 188,975	888
		Total	466,464	1,214,045	64,213
(Cast iron pipe of every description	Great Britain United States	7,617 21,734	9,524 35,167	1,132 21,734
		Total	29,351	44,691	22,866
	7 Cast scrap iron	Great Britain. Brit. Guiana. B. W. Indies Newfoundland Cape de Verde Isl'ds		75	32 6
		United States	2,823	25,158 36,139	
		1	2,020	50,138	1,002

OF IMPORTS—Continued.

ENTERED FOR	HOME	CONSUMPTION.
-------------	------	--------------

eneral Tari	ff.	Pre	ferential T	ariff.		Total.		
Value.	Duty.	Quantity.	Value.	Duty.	Quantity.	Value.	Duty Collected.	
\$	\$ cts.	Cwt.	\$	\$ ets.	Cwt.	\$	\$ 0	ets.
199 1,169 19,188 76,302 	69 65 409 05 6,715 70 26,705 40 	3,409	10,584	2,469 69 	3,417 671 10,504 26,345 40,937	10,783 1,169 19,188 76,302	2,539 409 6,715 26,705 36,369	05 70 40
26,201 1,024 2,302 12,258 11,131 705,137	6,129 20 259 35 23 80 3,108 00 1,911 00 133,614 94	110,696	188,783	25,829 01	128,208 741 68 8,880 5,460 381,757	214,984 1,024 2,302 12,258 11,131 705,137	31,958 259 23 3,108 1,911 133,614	35 80 00 00
758,053	145,046 29	110,696	188,783	25,829 01	525,114	946,836	170,875	30
28,925	8,677 50		295	59 00		295 28,925	59 8,677	
28,925	8,677 50	•••••	295	59 00		29,220	8,736	50
652 160 195,246	163 00 40 00 48,811 50		2,016	336 02		2,668 160 195,246	499 40 48,811	00
196,058	49,014 50		2,016	336 02		198,074	49,350	52
18,580 1,392 188,975	929 00 69 60 9,448 75	402,251	1,005,098	33,503 92	410,325 888 55,251	1,023,678 1,392 188,975	34,432 69 9,448	60
208,947	10,447 35	402,251	1,005,098	33,503 92	466,464	1,214,045	43,951	27
1,657 35,167	452 80 8,693 76	6,597	7,867	1,759 29	7,729 21,734	9,524 35,167	2,212 8,693	09 76
36,824	9,146 56	6,597	7,867	1,759 29	29,463	44,691	10,905	85
10 177 75 27,977	5 00 80 60 15 00 4,630 01	Tons. 831 97 228	9,164 505 1,050	1,385 04 161 67 380 00	Tons. 831 97 230 32 6 1,852	9,164 505 1,060 177 75 27,977	1,385 161 385 80 15 4,630	$67 \\ 00 \\ 00 \\ 00$
28,239	4,730 01	1,156	10,719	1,926 71	3,048	38,958	6,656	72

2-3 EDWARD VII., A. 1903

			TOTAL I	MPORTS.	
	ARTICLES IMPORTED.	Countries.	Quantity.	Value.	Quantity.
	DUTIABLE GOODS—Con.		Cwt.	\$	Cwt.
ı	ron and steel—Con. Chains, coil chain, chain links and chain shackles, of iron or steel, 50th of an inch in diam. and over	Great Britain Germany United States,	$12,463 \\ 13 \\ 25,450$	41,045 59 97,596	232 13 25,311
		Total	37,926	138,700	25,556
2	Chain, malleable sprocket or link belting, for binders	United States		14,462	
3	Chains, N.E.S	Great Britain Austria-Hungary France Germany United States		129 293 2,901	
		Total		62,806	
4	Tacks, shoe	Great Britain United States	Lbs. 10 51,805	3,880	Lbs. 51,805
5	Cut tacks, brads, sprigs or shoe nails,	Total	51,815	3,882	51,805
	double pointed, and other tacks of iron and steel, N.O.P.	Great Britain Germany United States	646 65 152,774	106 15 10,954	65
	•	Total	153,485	11,075	153,424
6	Engines, locomotives for railways,	United States	No. 90	748,129	No. 80
7	" Fire	United States	4	2,376	
8	Fire extinguishing machines	United States	25,968	19,327	25,968
9	Steam engines and boilers	Great Britain United States	76 775		· 1
		Total	851	383,681	774
.0	Fittings, iron or steel, for iron or steel pipe	Great Britain United States	Lbs. 13,745 3,865,754	968 232,088	Lbs. 564 3,884,623
		Total	3,879,499	233,056	3,885,187

SESSIONAL PAPER No. 11

OF IMPORTS—Continued.

ENTERED	FOR HOME	CONSUMPTION.

neral Tarif	ř.	Pr	eferential I	Cariff.	Total.		
Value.	Duty.	Quantity.	Value.	Duty.	Quantity.	Value.	Duty Collected.
S	\$ cts.	Cwt.	\$	\$ cts.	Cwt.	\$	\$ cts
667	33 35	11,931	40,378	1,346 36	12,163	41,045	1,379 7
97,245	$\begin{array}{cccccccccccccccccccccccccccccccccccc$				25,311	97,245	4,862 28
97,971	4,898 55	11,931	40,378	1,346 36	37,487	138,349	6,244 9
14,462	2,892 40					14,462	2,892 40
114 129 293 2,901 44,731	34 20 38 70 87 90 870 30 13,419 30		14,053	2,810 60		14,167 129 293 2,901 44,731	2,844 86 38 76 87 96 870 36 13,419 36
48,168	14,450 40		14,053	2,810 60		62,221	17,261 00
3,880	1,358 00	Lbs. 10	2	0 47	Lbs. 10 51,805	3,880	0 47 1,358 00
3,880	1,358 00	10	2	0 47	51,815	3,882	1,358 47
15 11,067	5 25 3,873 45	646	106	24 74	646 65 153,359	106 15 11,067	24 7- 5 26 3,873 46
11,082	3,878 70	646	106	24 74	154,070	11,188	3,903 44
611,925	214,173 75	No.			No. 80	611,925	214,173 75
2,376	831 80				4	2,376	831 60
19,327	6,764 45	••••			25,968	19,327	6,764 45
250 347,024	62 50 86,756 00	75	34,748	5,791 41	76 773	34,998 347,024	5,853 91 86,756 00
347,274	86,818 50	75	34,748	5,791 41	849	382,022	92,609 91
192 231,460	57 60 69,438 00	Lbs. 13,181	776	155 20	Lbs. 13,745 3,884,623	968 231,460	212 80 69,438 00
231,652	69,495 60		776	155 20	3,898,368	232,428	69,650 80

2-3 EDWARD VII., A. 1903

			TOTAL I	MPORTS.	
	ARTICLES IMPORTED.	Countries.	Quantity.	Value.	Quantity.
	DUTIABLE GOODS—Con.		Tons.	\$	Tons.
1	ron and steel—Con. Ferro-silicon, spiegeleisen and ferro-manganese	Great Britain Holland United States	5,156 250 1,107	123,207 9,282 18,488	250 1,107
2	Forgings of iron or steel, of whatever shape or size, or in whatever stage of manufacture, N.E.S., and steel shaft-	Total	6,513	150,977	1,357
	ing, turned, compressed or polished; and hammered iron or steel bars or shapes, N.O.P		Lbs. 89,510 2,710,163	2,891 90,186	Lbs. 13,520 2,712,263
3	Hardware, viz.: Builders', Cabinet- makers', Upholsterers', Harness- makers', Saddlers' and carriage hard-	Total	2,799,673	93,077	2,725,783
	makers', Saddlers' and carriage hard- ware, including curry combs, and horse boots, N.E.S	Great BritainFranceGermanyUnited States.			
4	Horse, mule and ox shoes	Great Britain United States			
5	Iron or steel ingots, cogged ingots,	Total			
	blooms, slabs, billets, puddled bars, and loops or other forms, N.O.P., less finished than iron or steel bars, but		Cwt.		Cwt.
	more advanced than pig iron, except castings	Great BritainBelgiumGermanyUnited states	189,609 12,255 173,161 26,281		12,255 $173,161$
6	Iron or steel bridges or parts thereof; iron or steel structual work, columns,		401,306	419,543	230,008
	shapes or sections, drilled, punched, or in any further stage of manufacture than as rolled or cast, N.E.S		108 62 000		
		Total	62,108	152,388	46,733
7	Iron in pigs	Great Britain United States	Tons. 11,197 41,003	153,600 596,694	Tons. 436 28,781
		Total	52,200	750,294	29,217
8	" Charcoal	Great Britain United States	20 38		38
		Total	58	1,086	38

OF IMPORTS—Continued.

ENTERED FOR	HOME	CONSUMPTION
ENTERED FUR	TIOME	CONSOMETION.

General Tariff.		Pre	ferential T	ariff.		Total.	
Value.	Duty.	Quantity.	Value.	Duty.	Quantity.	Value.	Duty Collected.
\$	\$ cts.	Tons.	\$	\$ cts.	Tons.	\$	\$ cts.
9,282 18,488	464 10 924 40	5,156	123.207	4,106 92	5,156 250 1,107	123,207 9,282 18,488	4,106 92 464 10 924 40
27,770	1,388 50	5,156	123,207	4,106 92	6,513	150,977	5.495 42
258 90,381	77 40 27,114 30	Lbs. 75,990	2,633	526 60	Lbs. 89,510 2,712,263	2,891 90,381	604 00 27,114 30
90,639	27,191 70	75,990	2,633	526 60	2,801,773	93,272	27,718 30
964 1,438 579 593,136	289 20 431 40 173 70 177,940 80		57,244	11,448 80		58,208 1,438 579 593,136	11,738 00 431 40 173 70 177,940 80
596,117	178,835 10		57,244	11,448 80		653,361	190,283 90
5,671 5,671	1,701 30 1,701 30		125 125	25 00		125 5,671 5,796	25 00 1,701 30 1,726 30
		Cwt.			Cwt.	4	
17,278 11,381 157,558 29,084	$\begin{array}{c} 1,831 \ 10 \\ 1,225 \ 50 \\ .17,316 \ 11 \\ 2,628 \ 11 \end{array}$	171,298	204,242	11,420 19	189,609 12,255 173,161 26,281	221,520 11,381 157,558 29,084	13,251 29 1,225 50 17,316 11 2,628 11
215,301	23,000 82	171,298	204,242	11,420 19	401,306	419,543	34,421 01
107,575	37,651 25	108	827	192 97	108 46,733	827 107,575	192 97 37,651 25
107,575	37,651 25	108	827	192 97	46,841	108,402	37,844 22
5,717 431,477	1,090 00 71,952 50	Tons. 10,761	147,883	17,935 13	Tons. 11,197 28,781	153,600 431,477	19,025 13 71,952 50
437,194	73.042 50	10,761	147,883	17,935 13	39,978	585,077	90,977 63
726	95 00				38	726	95 00
726	95 00				38	726	95 00

2-3 EDWARD VII., A. 1903 No. 1.—General Statement

=					
			TOTAL I	MPORTS.	
	ARTICLES IMPORTED.	Countries.	Quantity.	Value.	Quantity.
	DUTIABLE GOODS— Con . Iron and steel— Con .			\$	
1	Locks of all kinds	Great Britain France		650 1.272	
		Total		146,912	
2	Machines, machinery, &c.: Fanning mills	United States	No. 271	4,555	No. 271
3	Grain crushers	United States	43	1,619	43
4	Wind mills	United States	483	20,373	483
5	Ore crushers and rock crushers, stamp mills, Cornish and belted rolls, rock drills, air compressors, cranes, derricks, and percussion coal cutters	Great Britain Germany United States		48,500	
		Total		56,112	
6	Portable machines— Fodder or feed cutters	United States	No. 16	60	No. 16
7	Horse powers	United States	60	6,137	62
8	Portable engines	United States	270	260,336	271
9	Portable saw mills and planing mills	United States	7	5,163	7
10	Threshers and separators	United States	673	146,271	678
11	All other portable machines	Great Britain Norway & Sweden United States	14 30 850	2,698 212 $46,784$	24
		Total	894	49,694	888
12	Parts of above articles	Great Britain United States		52 122,898	
		Total		122,950	
13	Sewing machines, and parts of	Great Britain Newfoundland United States	157 1 12,640	3,476 10 242,693	1
		Total	12,798	246,179	12,672
-					

SESSIONAL PAPER No. 11 of Imports—Continued.

- Entered for Home Consumption.

neral Tari	ff.	Pre	eferential T	ariff.		Total.	Total.		
Value.	Duty.	Quantity.	Value.	Duty.	Quantity.	Value.	Duty Collected.		
\$	\$ ets.		\$	\$ ets.		s	\$ c	ets.	
117 650 1,272 136,984	35 10 195 00 381 60 41,095 20		7,866	1,573 20		7,983 650 1,272 136,984	1,608 195 381 41,095	60	
139,023	41,706 90		7,866	1,573 20		146,889	43,280	10	
4,555	1,138 75	No.			No. 271	4,555	1,138	78	
1,619	404 75	•••			43	1,619	404	75	
20,373	5,093 25		*** * * * *	••••	483	20,373	5,093	20	
81 48,500	20 25 12,125 00		3,946	657 67	• • • • • • • •	3,946 81 48,500	657 20 12,125	25	
48,581	12,145 25		3,946	657 67		52,527	12,802	9:	
60	15 00	No.		•••••	16	60	15		
6,590	1,647 50	• • • • • • • • • • • • • • • • • • • •		* * * * * * *		6,590	1,647	50	
261,188	65,297 00	• • • • • • • • • • • • • • • • • • • •			271	261,188	65,297	00	
5,163	1,290 75				7.	5,163	1,290	7 5	
147,634	36,908 50				678	147,634	36,908	50	
265 170 46,823	66 25 42 50 11,705 75	1	2,433	405 50	14 24 851	2,698 170 46,823	$471 \ 42 \ 311,705 \ 7$	50	
47,258	11,814 50	1	2,433	405 50	889	49,691	12,220 (00	
52 122,595	13 00 30,648 75			••••		52 122,595	13 (30,648 7		
122,647	30,661 75					122,647	30,661 7	75	
83 10 243,001	24 90 3 00 72,900 30	147	3,306	661 20	156 1 12,662	3,389 10 243,001	686 1 3 (72,900 8	00	
243,094	72,928 20	147	3,306	661 20	12,819	246,400	73,589 4	0	

2-3 EDWARD VII., A. 1903

=					
	-		TOTAL I	MPORTS.	
	Articles Imported	COUNTRIES.	Quantity.	Value.	
					Quantity.
	DUTIABLE GOODS—Con.		No.	\$	No.
1	Iron and steel—Con. Machines, machinery, &c.—Con. Slot machines	United States	448	8,030	448
2	Machines, type-writing	Great Britain Germany United States	$\begin{array}{c} 1 \\ 1 \\ 2,405 \end{array}$. 15 21 130,196	1
		Total	2,407	130,232	2,402
3	All other machinery composed wholly or in part of iron, or steel, N.O.P	Great Britain		284	
		China Denmark		$\frac{22}{120}$	
		Switzerland United States		1,726 $3,155,940$	
		Total		3,509,181	
4	Malleable iron castings and iron or steel castings, N.E.S	United States	Cwt. 1,411	5,511	Cwt. 1,411
5	Nails and spikes, composition and sheath-		Lbs.		Lbs.
	ing nails	Great Britain United States	32,449 11,824	5,280 1,829	424 11,824
6	Nails and spikes, wrought and pressed, trunk, clout, cooper, cigar box, Hun-		44,273	7,109	12,248
	garian, horse shoe and other nails, N.E.S	Great Britain Germany	38,689 75	2,064 8	993 75
		United States	136,896	7,701	131,546
		Total	175,660	9,773	132,614
7	Nails and spikes, cut, and railway spikes	Great Britain United States	6,984 1,450,291	233 32,492	1,450,291
	•	Total	1,457,275	32,725	1,450,291
8	Nails, wire, of all kinds, N.O.P	Great Britain France	100 132 372,359	10 23 12,829	132 372,359
9	Mould boards, or shaves or plough plates, land sides and other plates for agricul-		372,591	12,862	372,491
	tural implements, cut to shape from rolled plates of steel but not moulded,				
	punched, polished or otherwise manufactured	Germany	Cwt.	64	Cwt.
		United States	46,703	178,640	46,703
		Total	46,721	178,704	46,721

OF IMPORTS-Continued.

General Tarif	f.	P	referential'	Fariff.		Total.		
Value.	Duty.	Quantity.	Value.	Duty.	Quantity.	Value.	Duty Collected.	
\$	\$ cts.	No.	\$	\$ ets.	No.	\$	\$ cts	s.
8,030	2,007 50			•••••	448	8,030	2,007 5	50 1
15 21 129,913	3 75 5 25 32,478 25	••••			1 1 2,400	15 21 129,913	3 7 5 2 32,478 2	5 2
129,949	32,487 25				2,402	129,949	32,487 2	5
15,410 284 22 120 3,929 28,309 1,726 3,116,105	3,852 50 71 00 5 50 30 00 982 25 7,099 75 431 50 779,026 25		302,928	50,488 60		318,338 284 22 120 3,929 28,399 1,726 3,116,105	54,341 1 71 0 5 5 30 0 982 2 7,099 7 431 5 779,026 2	0 0 5 5 0
3,165,995	791,498 75		302,928	50,488 60		3,468,923	841,987 3	5
5,511	1,377 75	Cwt.			Cw t. 1,411	5,511	1,377 7	5 4
52 1,829	7 80 274 35	Lbs. 32,065	5,237	523 70	Lbs. 32,489 11,824	5,289 1,829	531 5 274 3	
1,881	282 15	32,065	5,237	523 70	44,313	7,113	805 8	5
79 8 7,444	23 70 2 40 2,233 20	37,696	1,985	397 00	38,689 75 131,546	2,064 8 7,444	420 70 2 40 2,233 20	0
7,531	2,259 30	37,696	1,985	397 00	170,310	9,516	2,656 36	0
32,492	7,251 48	6,984	233	23 29	6,984 1,450,291	233 32,492	23 29 7,251 48	
32,492	7,251 48	6,984	233	23 29	1,457,275	32,725	7,274 77	7
23 12,829	0 79 2,234 16	100	10	0 40	100 132 372,359	10 23 12,829	0 40 0 79 2,234 10	9
12,852	2,234 95	100	10	0 40	372,591	12,862	2,235 35	5
64 178,640	3 20 8,932 00	Cwt.			Cwt. 18 46,703	64 178,640	3 20 8,932 00	
178,704	8,935 20				46,721	178,704	8,935 20)

2-3 EDWARD VII., A. 1903

-					
		,	Total I	MPORTS.	
	ARTICLES IMPORTED.	Countries.	Quantity.	Value.	Outstitus
					Quantity.
	DUTIABLE GOODS—Con.			\$	
1	$ \begin{array}{cccccccccccccccccccccccccccccccccccc$	Great Britain			
2	Iron or steel railway bars or rails of any			$ \begin{array}{r} 272 \\ 186,424 \end{array} $	
	form, punched or not punched, N. E.S. for railways, which term for the pur-	Total		187,726	
	poses of this item shall include all kinds of railways, street railways and trainways, even although the same are used for private purposes only, and		1.		
	even although they are not used or in- tended to be used in connection with		Tons.	4	Tons.
	the business of common carrying of goods or passengers	Great Britain	4,993	135,543	3,820
		Germany United States	3,180	3,845 $67,520$	3,180
		Total	8,285	206,908	7,112
3	Railway fish-plates and tie plates	Great Britain United States	1,792 2,302	47,771 75,069	186 2,302
4	Rolled iron or steel angles, tees, beams, channels, joists, girders, zees. stars or rolled shapes, or trough, bridge, building or structural rolled sections, or shapes, not punched, drilled or further manufactured than rolled, N.E.S., and		4,094 Cwt.	122,840	2,488 Cwt.
	flat eye bar blanks not punched or drilled	Great Britain	145,333	190,277	45,853
		Belgium Germany. Norway and Sweden. United States.	$40,077 \\ 115,696 \\ 2,557 \\ 257,120$	43,670 119,515 2,756 433,687	40,077 115,696 2,096 257,031
24	Palled iron or steel been bond genell or	Total	560,783	789,905	460,753
5	Rolled iron or steel hoop, band, scroll or strip, 8 inches or less in width, No. 18 gauge and thicker, N.E.S		10,270 561 826	16,726 509	252 361
		United States.	24,843	1,342 49,974	826 24,839
6	Rolled iron or steel hoop, band, scroll or strip, thinner than No. 18 gauge, N.E.S.	Total	36,300	68,551	26,278
	N.E.S	Great Britain Belgium Germany	9,553 604 999	19,117 1,366 1,463	146 604 999
7	Rolled iron or steel angles, tees, beams, channels, girders and other rolled	United States	29,581	72,123	29,581
	shapes or sections, weighing less than 35 lbs. per lineal yard, not punched, drilled or further manufactured than	Total	40,737	94,069	31,330
	rolled, N.O.P.	Great BritainBelgiumGermanyUnited States	99,234 4,528 18,815 128,596	$ \begin{array}{c} 124,238 \\ 5,066 \\ 19,829 \\ 207,904 \end{array} $	3,230 $4,528$ $18,815$ $128,596$
		Total	251,173	357,037	155,169

OF IMPORTS—Continued.

ENTERED	FOR	HOME	Consu	MPTION.
---------	-----	------	-------	---------

General Tarif	Ŧ.	Pre	eferential T	ariff.	Total.		
Value.	Duty.	Quantity.	Value.	Duty.	Quantity.	Value.	Duty Collected.
\$	\$ ets.		\$	\$ cts.		\$	\$ cts.
272 185,983	68 00 46,495 75		1,030	171 67		1,030 272 185,983	171 67 68 00 46,495 75
186,255	46,563 75		1,030	171 67		187,285	46,735 42
		Tons.			Tons.		
106,198 3,845 67,520	31,859 40 1,153 50 20,256 00	1,173	29,345	5,869 00		135,543 3,845 67,520	37,728 40 1,153 50 20,256 00
177,563	53,268 90	1,173	29,345	5,869 00	8,285	206,908	59,137 90
5,573 75,069	1,488 00 18,416 00	1,606	42,198	8,565 39	1,792 2,302	47,771 75,069	10,053 39 18,416 00
80,642	19,904 00	1,606	42,198	8,565 39	4,094	122,840	28,469 39
		Cwt.			Cwt.		
47,737 43,670 119,515 2,648 433,534	4,773 70 4,367 00 11,951 50 264 80 43,353 40	99,480	142,540	9,502 69	145,333 40,077 115,696 2,096 257,031	190,277 43,670 119,515 2,648 433,534	14,276 39 4,367 00 11,951 50 264 80 43,353 40
647,104	64,710 40	99,480	142,540	9,502 69	560,233	789,644	74,213 09
411 509 1,342 49,964	88 20 126 35 289 29 8,693 85	10,018	16,315	2,337 72	10,270 361 826 24,839	16,726 509 1,342 49,964	2,425 92 -126 35 -289 29 8,693 85
52,226	9,197 69	10,018	16,315	2,337 72	36,296	68,541	11,535 41
526 1,366 1,463 72,123	26 30 68 30 73 15 3,606 15		18,636	621 20	9,598 604 999 29,581	19,162 1,366 1,463 72,123	647 50 68 30 73 15 3,606 15
75,478	3,773 90	9,452	18,636	621 20	40,782	94,114	4,395 10
3,913 5,066 19,829 207,904	1,130 50 1,584 80 6,585 27 45,008 64	95,371	119,525	22,253 46	98,601 4,528 18,815 128,596	123,438 5,066 19,829 207,904	23,383 96 1,584 80 6,585 27 45,008 64
236,712	54,309 21	95,371	119,525	22,253 46	250,540	356,237	76,562 67

2-3 EDWARD VII., A. 1903

				•	
			Total I	MPORTS.	
	ARTICLES IMPORTED.	Countries.	Quantity.	Value.	
			Quantity.	v arue.	Quantity.
	DUTIABLE GOODS—Con.		Cwt.	\$	Cwt.
1]	ron and steel—Con. Rolled iron or steel plates or sheets, sheared or unsheared, and skelp iron or steel, sheared or rolled in grooves,				
	N.E.S	Great Britain Belgium Germany United States	79,200 16,696 15,169 104,958	116,776 21,310 19,126 176,660	14,870 16,696 15,169 104,965
2	Rolled iron or steel plates, not less than 30 inches in width and not less than 1	Total	216,023	333,872	151,700
	inch in thickness, N.O.P	Great BritainBelgiumGermanyUnited States.	$\begin{array}{r} 166,749 \\ 6,736 \\ 21,660 \\ 194,863 \end{array}$	218,492 7,445 22,482 322,872	$\begin{array}{c} 13,520 \\ 6,736 \\ 21,660 \\ 194,863 \end{array}$
		Total	390,008	571,291	236,779
3	Rolled iron or steel sheets, No. 17 gauge and thinner, N.O.P	Great Britain Belgium France	181,381 889 590	418,420 2,633 2,031	8,964 889 590
		Germany United States	2,589 57,981	3,782 192,893	
		Total	243,430	619,759	
4	Rolls of chilled iron or steel	United States		7,591	2,126
5	Safes, doors for safes and vaults	Great Britain United States			
		Total		21,315	
6	Screws iron and steel, commonly called "wood screws," N.E.S	Great Britain	Lbs. 878	329	Lbs.
		United States Total	119,169	13,838 14,167	118,957 • 118,957
7	Scales, balances, weighing beams and strength testing machines			2,227	
	strength testing machines	China France.		3 102 246	
		Germany Holland United States		239 100,775	
		Total		103,592	
8	Sheet, iron or steel, corrugated, galvanized	Great Britain United States	Cwt. 1,463 220	4,940 756	Cwt.
		Total	1,683	5,696	220

SESSIONAL PAPER No. 11 of Imports—Continued.

eneral Tari	ff.	Pr	eferential 7	Fariff.		Total.		
Value.	Duty.	Quantity.	Value.	Duty.	Quantity.	Value.	Duty Collected.	_
\$	\$ ets.	Cwt.	\$	\$ cts.	Cwt.	\$	\$ cts	g.
			07.00.	47.44				
20,872 21,310 19,126	5,204 50 5,843 57 5,309 15	64,330	95,904	15,010 87	79,200 16,696 15,169	$ \begin{array}{c} 116,776 \\ 21,310 \\ 19,126 \end{array} $	20,215 3 5,843 5 5,309 1 36,737 6	37 57 5
176,680	36,737 69				104,965	176,680	36,737 6	39
237,988	53,094 91	64,330	95,904	15,010 87	216,030	333,892	68,105 7	8
18,333	1,833 30	153,229	200,159	13,344 09	166,749	218,492	15,177 3	
7,445 $22,482$	744 50 2,248 20				6,736 21,660	7,445 22,482	744 5 2,248 2	0
322,872	32,287 20	••••••	********		194,863	322,872	32,287 2	_
371,132	37,113 20	153,229	200,159	13,344 09	390,008	571,291	50,457 2	9
15,237	761 85	,172,417	403,183	13,439 69	181,381	418,420	14,201 5	
2,633 2,031 3,782	131 65 101 55				889 590	2,633 · 2,031 · 3,782	131 6 101 5	
3,782	189 10				2,589	3,782	189 1	0
192,893	9,644 65				57,981	192,893	9,644 6	5
216,576	10,828 80	172,417	403,183	13,439 69	243,430	619,759	24,268 4	9
7,591	2,277 30		••••		2,126	7,591	. 2,277 3	0
20,910	6,273 00		420	84 00		420 20,910	84 0 6,273 0	
20,910	6,273 00		420	84 00		21,330	6,357 0	-
		Lbs.			Lbs.			
		878	329	76 76	878	329	76 7	
13,795	4,828 25		• • • • • • •		118,957	13,795	4,828 2	5
13,795	4,828 25	878	329	76 76		14,124	4,905 0	1
1,122	336 60 0 90		1,105	221 00		2,227	557 60 90	0
102	30 60					102	30 6	0
246 239	.73 80 71 70					246 239	73 8 71 7	0
99,875	29,962 50					99,875	29,962 5	0
101,587	30,476 10		1,105	221 90		102,692	30,697 10	0
		Cwt.		- 0	Cwt.			
756	189 00	1,463	4,940	823 34	1,463 220	4,940 756	823 3	
756		*****	1.000	()00 61		756	189 0	- [
756	189 00	1,463	4,940	823 34	1,683	5,696	1,012 3	4

2-3 EDWARD VII., A. 1903

	•	Total I	MPORTS.	
ARTICLES IMPORTED.	Countries.	Quantity.	Value.	
				Quantity.
DUTIABLE GOODS—Con.		Cwt.	\$	Cwt.
Iron and steel—Con. Sheet iron or steel, corrugated, not gavanized	l- Great Britain United States	13 12,091	31 $17,022$	12,091
	Total	12,104	17,053	12,091
2 Skates, of all kinds and parts thereof.	Germany United States	Pairs. 41,858 7,470	14,601 3,532	Pairs. 41,858 9,038
3 Skelp iron or steel, sheared or rolled i grooves, imported by manufacture	s	49,328	18,133	50,896
of wrought iron or steel pipe for us only in the manufacture of wrough iron or steel pipe in their ow	nt	Cwt.		Cwt.
factories		2,493 12,919 156,432 152,071	3,484 17,503 241,283 233,860	12,919 156,432 152,071
·	Total	323,915	496,130	321,422
4 Stoves of all kinds, and parts thereo N.E.S	f, Great Britain Newfoundland France		334 70	
	Germany		2,746 8	
	United States		169,841	
5 Stove plates and sad or smoothing hatters and tailors' irons, plate wholly or in part or not	d _			
whony of in part of not	United States		10,073	
6 Sweedish rolled iron and Sweedish rolle	Total		10,225	
steel nail rods under half an inch diameter for the manufacture horse-shoe nails	of	667	1.344	0.05
noise-snoe nans	Norway and Sweden United States		23,790 2,166	667 11,472 1,761
	Total	13,900	27,300	13,900
Switches, frogs, crossings and interse sections for railways		7,037	20,221	7,037
Tubing: Boiler tubes of wrought iron or stee including flues and corrugate	1, ed	Lbs.		Lbs.
tubes for marine boilers		1,277,498 43,681 1,381,923 5,925,181	47,212 1,144 33,688 241,998	172,653 43,681 1,381,923 5,925,181
	Tetal	8,628,253	324,042	

SESSIONAL PAPER No. 11 of Imports—Continued.

neral Tari	ff.	Pr	eferential '	Tariff.		Total.	
Value.	Duty.	Quantity.	Value.	Duty.	Quantity.	Value.	Duty Collected.
\$	\$ cts.	Cwt.	\$	\$ cts.	Cwt.	\$	\$ cts
17,022	5,106 60	13	31	6 20	13 12,091	31 17,022	6 20 5,106 6
17,022	5,106 60	13	31	6 20	12,104	17,053	5,112 8
14,601 4,504	5,110 35 1,576 40	Pairs.		• • • • • • • • • • • • • • • • • • • •	Pairs. 41,858 9,038	14,601 4,504	5,110 3 1,576 40
19,105	6,686 75				50,896	19,105	6,686 7
		Cwt.			Cwt.		
17,503 241,283 233,860	875 15 12,064 15 11,693 00	2,493	3,484	116 14	2,493 12,919 156,432 152,071	3,484 17,503 241,283 233,860	116 14 875 18 12,064 18 11,693 00
492,646	24,632 30	2,493	3,484	116 14	323,915	496,130	24,748 4
33 2,746 8 169,670	8 25 686 50 2 00 42,417 50		334	55 68		334 2,746 8 169,670	55 68 8 25 686 50 2 00 42,417 50
172,457	43,114 25		334	55 68		172,791	43,169 93
10,063	0 50 2,515 75	• • • • • • • •	150	25 01		152 10,063	25 51 2,515 75
10,065	2,516 25		150	25 01		10,215	2,541 20
1,344 23,790 2,166	201 60 3,568 50 324 90				667 11,472 1,761	1,344 23,790 2,166	201 60 3,568 50 324 90
27,300	4,095 00				13,900	27,300	4,095 00
20,221	6,066 30				7,037	20,221	6,066 30
7,559 1,144 33,688 241,998	377 95 57 20 1,684 40 12,099 90	Lbs.	39,653	1,321 81	Lbs. 1,277,498 43,681 1,381,923 5,925,181	47,212 1,144 33,688 241,998	1,699 76 57 20 1,684 40 12,099 90
284,389	14,219 45	1,104,845	39,653	1,321 81	8,628,283	324,042	15,541 20

2-3 EDWARD VII., A. 1903 No. 1.—General Statement

_					
			TOTAL I	MPORTS.	
	ARTICLES IMPORTED.	Countries.	Quantity.	Value.	
					Quantity.
	DUTIABLE GOODS— Con . Iron and steel— Con .		Lbs.	\$	Lbs.
1	Tubing—Con. Tubes of rolled steel, seamless, not joined or welded, not more than				
	$1\frac{1}{2}$ inches in diameter	Great Britain United States	$ \begin{array}{c} 23,773 \\ 140,540 \end{array} $	629 7,846	1,465 140,540
	•	Total	164,313	8,475	142,005
2	Tubes, seamless steel, for bicycles	Great Britain United States	3,646 223,854	502 16, 22 0	1,950 223,629
3	Tubing, wrought iron or steel, plain or galvanized, threaded and coupled	Total	227,500	16,722	225,579
	or not, over 2 inches in diameter,	Great Britain Germany United States	$\substack{2,527,753\\266,227\\6,267,080}$	80,960 8,850 198,022	$67,718 \\ 246,430 \\ 6,111,907$
4	Tubing, wrought iron or steel, plain or galvenized, threaded and coupled		9,031,060	287,832	6,426,055
	or not, 2 inches or less in diameter, N.E.S	Great Britain. France Germany United States.	$\begin{array}{c} 2,240,571 \\ 128 \\ 25,301 \\ 1,063,762 \end{array}$	59,078 25 815 48,170	42,062 128 $25,301$
		Total	3,329,762	108,088	1,063,687
5	Other iron or steel tubes or pipes,	Great Britain United States	40,218 307,307	1,348 22,925	., ., ., ., .,
6	Ware-Galvanized sheet iron or gal-	Total	347,525	24,273	307,357
U	vanized sheet steel, manufactures, N.O.P	Great Britain France			
		United States			
-	TY7 A 1 11 11 11 11 11 11 11 11 11 11 11 11	Total		23,735	
7	Ware—Agate, granite or enamelled iron or steel hollow ware	Great Britain Austria-Hungary France		87 310	
		Germany			
8	N.E.S.; iron or steel hollow ware, plain black, tinned or coated; and	Total			
	niekel and aluminum kitchen or household hollow ware, N.E.S	Great Britain France Germany		116	
		Japan United States		52	
		Total		101,373	

SESSIONAL PAPER No. 11 of Imports—Continued.

leneral Tarif	f.	Pre	eferential T	ariff.		Total.	
Value.	Duty.	Quantity.	Value.	Duty.	Quantity.	Value.	Duty Collected.
\$	\$ cts.	Lbs.	\$	\$ ets.	Lbs.	\$.	\$ cts.
317 7,846	31 70 784 60	22,308	312	20 80	23,773 140,540	629 7,846	52 50 784 60
8,163	816 30	22,308	312	20 80	164,313	8,475	837 10
332 16,048	33 20 1,604 80	1,696	170	11 33	3,646 223,629	502 16,048	44 53 1,604 80
16,380	1,638 00	1,696	170	11 33	227,275	16,550	1,649 33
2,254 8,412 194,769	338 10 1,261 80 29,215 35	2,368,843	75,705	7,570 50	2,436,561 246,430 6,111,907	77,959 8,412 194,769	7,908 60 1,261 80 29,215 35
205,435	30,815 25	2,363,843	75,705	7,570 50	8,794,898	281,140	38,385 75
1,937 25 815 48,165	677 95 8 75 285 25 16,857 75	2,177,519	56,453	13,172 37	2,219,581 128 25,301 1,063,687	58,390 25 815 48,165	13,850 32 8 75 285 25 16,857 75
50,942	17.829 70	2,177,519	56,453	13,172 37	3,308,697	107,395	31,002 07
22,961	6,888 30	40,218	1,348	269 60	40,218 307,357	1,348 22,961	269 60 6,888 30
22,961	6,888 30	40,218	1,348	269 60	347,575	24,309	7,157 90
77 17 21,609	19 25 4 25 5,402 25		2,124	354 02		2,201 17 21,609	373 27 4 25 5,402 25
21,703	5,425 75		2,124	354 02		23,827	5,779 77
108 87 310 13,711 18 11,824	37 80 30 45 108 50 4,798 85 6 30 4,138 40		2,656	619 80		2,764 87 310 13,711 18 11,824	657 60 30 45 108 50 4,798 85 6 30 4,138 40
26,058	9,120 30		2,656	619 80		28,714	9,740 10
251 116 356 52 98,015	75 30 34 80 106 80 15 60 29,404 50		2.357	471 40		2,608 116 356· 52 98,015	546 70 34 80 106 80 15 60 29,404 50
98,790	29,637 00		2,357	471 40		101,147	30,108 40

2-3 EDWARD VII., A. 1903

No. 1.—GENERAL STATEMENT

			TOTAL I	MPORTS.	
	ARTICLES IMPORTED.	Countries.	Quantity.	Value.	Quantity.
	DUTIABLE GOODS—Con.		Lbs.	\$	Lbs.
1	Iron and steel—Con. Wire cloth or wove wire and netting of iron and steel	Great Britain France Germany United States	520,416 200 220 194,908	18,530 27 35 13,159	2,800 200 220 194,908
		Total	715,744	31,751	198,128
2	Wire screens, doors and windows	Great Britain. France. Japan United States.		864 22 23 9,751	
		Total		10,660	
3	Wire fencing, woven, buckthorn strip, and wire fercing of iron or steel, N.E.S	Great Britain Germany United States	136,911 8,000 240,759	4,766 165 8,894	8,000 240,759
		Total	385,670	13,825	248,759
4	Wire, single or several, covered with cotton, linen, silk, rubber or other material, &c., N.E.S		49,394 95 13,640 2,194,381	15,235 18 3,040 296,473	1,499 95 13,640 2,206,039
	,	Total	2,257,510	314,766	2,221,273
5	Wire of all kinds, N.O.P	Great BritainBelgiumFrance.GermanyUnited States	947,372 230,345 394 1,475,070 4,397,348	23,385 4,080 84 28,131 134,743	270,564 230,345 394 1,475,070 4,397,348
		Total	7,051,029	190,423	6,373,721
6	Wire rope, stranded or twisted wire, clothes lines, picture or other twisted wire and wire cables, N.E.S		1,056,696 700 400 2,324 587,009	72,651 67 28 62 59,143	17,125 700 400 2,324 559,426
7	Iron or steel nuts, washers, rivets and bolts with or without threads, and	Total	1,647,129	131,951	579,975
	nut, bolt and hinge blanks, and T and strap hinges of all kinds, N.E.S.	Great Britain United States Germany	35,574 2,256,023 307	1,188 90,962 4	2,522 2,254,049 307
	*,	Total	2,291,904	92,154	2,256,878

90,975

39,670 33

33,052

1,056

341 34

2,289,930

SESSIONAL PAPER No. 11

OF IMPORTS-Continued.

eneral Tari	ff.	Pre	eferential T	Cariff.		. Total.	
Value.	Duty.	Quantity.	Value.	Duty.	Quantity.	Value.	Duty Collected.
\$	\$ cts.	Lbs.	\$	\$ cts.	Lbs.	\$	\$ ct
57 27 35 13,159	17 10 8 10 10 50 3,947 70	512,816	18,435	3,687 00	515,616 200 220 194,908	18,492 27 35 13,159	3,704 1 8 1 10 5 3,947 7
13,278	3,983 40	512,816	18,435	3,687 00	710,944	31,713	7,670 4
22 23 9,751	6 60 6 90 2,925 30		864	172 80		864 22 23 9,751	$\begin{array}{c} 172 \ 8 \\ 6 \ 6 \\ 9 \\ 2,925 \ 3 \end{array}$
9,796	2,938 80		864	172 80		10,660	3,111 6
165 8,894	24 75 1,334 10	136,911	4,766	476 60	136 911 8,000 240,759	4,766 165 8,894	476 6 24 7 1,334 1
9,059	1,358 85	136,911	4,766	476 60	385,670	13,825	1,835 4
259 18 3,040 297,294	77 70 5 40 912 00 89,188 20	48,134	15,095	3,019 00	49,633 95 13,640 2,206,039	15,354 18 3,040 297,294	3,096 7 5 4 912 0 . 89,188 2
360,611	90,183 30	48,134	15,095	3,019 00	2,269,407	315,706	93,202 3
7,069 4,080 84 28,131 134,743	1,413 80 816 00 16 80 5,626 20 26,948 60	677,303	16,315	2,175 34	947,867 230,345 394 1,475,070 4,397,348	23,384 4,080 84 28,131 134,743	3,589 1 816 0 16 8 5,626 2 26,948 6
174,107	34,821 40	677,303	16,315	2,175 34	7,051,024	190,422	36,996 7
1,537 67 28 62 58,163	384 25 16 75 7 00 15 50 14,540 75	1,032,231	70,708	11,784 77	$1,049,356\\700\\400\\2,324\\559,426$	72,245 67 28 62 58,163	12,169 0 16 7 7 0 15 5 14,540 7
59,857	14,964 25	1,032,231	70,708	11,784 77	1,612,206	130,565	26,749 0

92,031

40,011 67

2-3 EDWARD VII., A. 1903 No. 1.—General Statement

			TOTAL I	MPORTS.	
	ARTICLES IMPORTED.	Countries.			
1	•		Quantity.	Value.	
	,	•			Quantity.
	DUTIABLE GOODS—Con.		Cwt.	\$	Cwt.
	on and steel—Con. Iron or steel scrap, wrought, being waste		`		
	or refuse, including punchings, cut- tings and clippings of iron or steel plates or sheets, having been in actual use; crop ends of tin plate	·			
	bars, blooms and rails, the same not having been in actual use	Great Britain	318,958	246,343	
		British Guiana British West Indies. Newfoundland	2,927 3,222 9,809	908 698 4,144	956 67 9,809
		Cape Verde Islands.	108 13,290	50 4,708	108
1		Germany St. Pierre	155,046	98,438 80	
		United States	217,405	164,029	
		Total	720,925	519,398	404,050
2	Pen knives, jack knives, and pocket	Great Britain		50.966	
	knives of all kinds	Belgium		75 3	
		Germany		52,764	
		United States			
		Total		107,106	
3	Table cutlery, all kinds, N.O.P	Great Britain			
	• •	Austria-Hungary China		10	
		France Germany		17.401	
		United States			
		Total		214,959	
4	All other cutlery, N.E.S	Great Britain			
		Australia		334	
		BelgiumFrance			
		Germany. Japan		71,307 4	
		Norway and Sweden United States		990 59,910	
		Total			
5	Guns, rifles, including air guns and air rifles (not being toys), muskets, can- nons, pistols, revolvers, or other fire-			201,110	
	arms	Great Britain Newfoundland			
		Belgium		54,940	
		France		8,735	
-		United States			
		Total		256,969	

SESSIONAL PAPER No. 11 OF IMPORTS—Continued.

General Tariff.		Pre	eferential I	Tariff.		Total.		[
Value.	Duty.	Quantity.	Value.	Duty.	Quantity.	Value.	Duty Collected.	_
8	\$ cts.	Cwt.	\$	\$ cts.	Cwt.	\$	\$ c	ts.
5,738	360 45	311,749	240,605		318,958	246,343	10,752	12
391	47 80	1,971	517	65 71	2,927 3,222	908	113	51
4,144	3 35 490 45	3,155	677	105 19	3,222 9,809	698 4,144	108 490	
50	5 40				108	50	5	40
4,708 98,438	664 50 7,752 30		***		13,290 155,046	. 4,708 98,438	7,752	30
80	8 00				160	80	8	00
164,029	10,870 25		• • • • • • • • • •		217,405	164,029	10,870	25
277,599	20,202 50	316,875	241,799	10,562 57	720,925	519,398	30,765	07
415	124 50		50,551	10,110 20		50,966	10,234	
75 6	22 50 1 80	• • • • • • • • • • • • • • • • • • • •				75 6	22	
52,764	15,829 20					52,764	15,829	20
3,298	989 40					3,298	989	40
56,558	16,967 40		50,551	10,110 20		107,109	27,077	60
1,535	460 50		168,989	33,797 80		170,524	34,258	30
334 10	100 20 3 00					334 10	100	00
914	274 20 5,074 50		* * * * * * * * * * * * * * * * * * * *			914	274	20
16,915 $25,379$	5,074 50 7,613 70			• • • • • • • • • • • • • • • • • • • •		16,915 $25,379$	274 5,074 7,613	50
45,087	13,526 10		168,989	33,797 80		214,076	47,323	
								-
988	296 40		71,702	14,340 40		72,690	14,636	80
12	3 60					12	3	60
334 503	100 20 150 90					334 503	100 150	
1,240	372 00					1,240	372	00
71,130	21,339 00 1 20			••••		71,130	21,339	
990	297 00					990	297	00
59,599	17,879 70					59,599	17,879	70
134,800	40,440 00		71,702	14,340 40		206,502	54,780	10
. 770	1 00* 40		0.1.1.1	4.000		97.740	F 515	00
4,118 395	1,235 40 118 50		21,401	4,280 20		25,519 395	5,515 118	
54.940	16,482 00					54,940	16 482 (noi
10,074 8,735	3,022 20 2,620 50			•••		10,074	3,022	20
157,472	47,241 60					10,074 8,735 157,472	3,022 : 2,620 : 47,241	60
235,734	70,720 20		21,401	4 000 00		257,135	75,000	-
200,101	10,120 20		21,401	4,280 20		201,100	10,000	10

2-3 EDWARD VII., A. 1903 No. 1.—General Statement

T				1	
			TOTAL I	MPORTS.	
	ARTICLES IMPORTED.	Countries.	Quantity.	Value.	Quantity.
-	DUTIABLE GOODS—Con.			\$	
1	Iron and steel—Con. Bayonets, swords, fencing foils and masks	Great Britain	•		
	masks,	Hong Kong France Germany		1 88 732	
		Japan United States		$\frac{26}{1,022}$	
		Total		2,716	
2	Needles, of any material or kind, N.O.P.			42	
		United States Switzerland	• • • • • • • • • •	27,376	
		Total	••••••	58,581	
3	Steel—chrome steel	United States	Cwt. 4,217	35,218	Cwt. 4,217
4	Steel plate, universal mill or rolled edge bridge plates imported by manufac- turers of bridges	Great Britain	7,057	9,005	6,162
	various of stragestreets that the	Belgium Germany United States	4,655 32,832 27,317	6,028 42,292 44,357	4,655 32,832 27,317
5	Steel in bars, bands, hoops, scroll or strips, sheets or plates, of any size,	Total	71,861	101,682	70,966
	thickness or width when of greater value than 2½ c. per lb., N.O.P	Great Britain Au-tria-Hungary	-22,160 7	96 645 23 8	675 7
		Belgium France	111 4,872 1,005	3,956 87,447 11,760	111 4,871 962
6	Tools and Implements— Adzes, cleavers, hatchets, wedges, sledges, hammers, crowbars, cant	United States Total	107,495	395,253 595,299	
	dogs and track tools; picks, mat- tocks and eyes, or poles for the same	Great Britain		1,671	
		France Germany Japan United States.		787 23 4	
	19 19	Total		26,511 28,996	
		a . P. t. t	Doz.		Doz.
7	Axes	Great Britain United States	10,374	50,121	10,378
		Total	10,375	50,135	10,378

ENTERED FOR HOME CONSUMPT

eral Tarifl	f.	Pr	eferential T	ariff.		Total.	
Value.	Duty.	Quantity.	Value.	Duty.	Quantity.	Value.	Duty Collected.
\$	\$ cts.		\$	\$ cts.		8	\$ cts.
195	58 50		652	130 40		847	188 90
88	30 26 40					1 88	30 26 40
732	219 60					732	219 60
$\frac{26}{1,022}$	7 80 306 60					1,022	7 80 306 60
2,064	619 20		652	130 40		2,716	749 60
165	49 50		30,245	6,049 00		30,410	6,098 50
42 701	12 60 210 30			••••		42 701	12 60 210 30
27,376	8,212 80					27,376	8,212 80
24	7 20	• • • • • • • • • • • • • • • • • • • •				24	7 20
28,308	8,492 40		30,245	6,049 00		58,553	14,541 40
		~					
35,218	5,282 70	Cwt.			Cwt. 4,217	35,218	5,282 70
							0,202 10
7.910	701 00	002	1 100	70.00	# 0*#	0.00*	0.00 0.0
6,028	781 90 602 80	895	1,186	79 08	7,057 4,655	9,005 $6,028$	860 98 602 80
7,819 6,028 42,292 44,357	4,229 20	*** ****			32,832 27,317	42,292 44,357	4,229 20 4,435 70
44,3.17	4,435 70				27,317	44,357	4,435 70
100,496	10,049 60	895	1,186	79 08	71,861	101,682	10,128 68
2,434	121 70	21,416	94,013	3,134 04	22,091	96,447	3,255 74
238 3,956	11 90 197 80				1111	238 3,956	11 90 197 80
87,411	4,370 55				4,871	87,411 11,619	4,370 55
11,619 395,095	580 95 19,754 75				962 107,454	11,619 395,095	580 95 19,754 75
500,753	25,037 65	21 416	94,013	3,134 04			28,171 69
	20,001 00	21 410	34,013		135,496	594,766	20,171 00
00	00 50		1 000	000 40			000 40
99 787	29 70 236 10		1,637	327 40		1,736 787	357 10 236 10
23	6 90					23	6 90
26,491	7,947 30		•••••	.,		26,491	1 20 7,947 30
27,404	8,221 20		1,637	327 40			
-1,101	0,221 20		1,007			29,041	8,548 60
		Doz.		- 11	Doz.	-	
50,134	12,533 50	1	14	2 34	10,378	50,134	$\begin{array}{c} 2 & 34 \\ 12,533 & 50 \end{array}$
50,134	12,533 50	1	14	2 34	10,379	50,148	12,535 84

2-3 EDWARD VII., A. 1903

No. 1.—GENERAL STATEMENT

		TOTAL	Imports.	
ARTICLES IMPORTED.	COUNTRIES.	Quantity.	Value,	
				Quantity.
DUTIABLE GOODS—Con.			\$	
Iron and steel—Con. Tools and implements—Con. Saws	Great Britain			
9	Germany		1,180	
	Total		120,338	
Files and rasps, N.E.S	Belgium France		10,617 426 3,738	
			549	
			98,708	
Tools, hand or machine, of all kinds.	Great Britain China France		2	
	Germany. Japan Switzerland		17,065 5 907	
	United States Total			
Knife blades or blanks, and forks of iron or steel in the rough, not handled, filed, ground or otherwise manufac- tured			406	
Manufactures, articles or wares not specially enumerated or provided	United States Total	• • • • • • • • • • • • • • • • • • • •	46	
for, composed wholly or in part of iron or steel, and whether partly or wholly manufactured	Great Britain B. E. Indies			
	Hong Kong. Newfoundland Austria-Hungary		1 8	
	China Denmark France		8,187	
	Germany Japan United States		42,776 153 1,326,987	
	Total			
Ivory manufactures of, N.O.P	Great BritainFranceGermanyUnited States		219 87	
	Total		569	

ENTERED FOR HOM	E CONSUMPTION.
-----------------	----------------

General Tariff	f.	Pre	eferential T	ariff.		Total.		
Value.	Duty.	Quantity.	Value.	Duty.	Quantity.	Value.	Duty Collected.	
\$	\$ cts.		\$	\$ cts.		\$	\$ cts.	
1,234 2,463 1,180 111,804	370 20 738 90 354 00 33,541 20		3,642	728 40		4,876 2,463 1,180 111,804	1,098 60 738 90 354 00 33,541 20	
116,681	35,004 30		3,642	728 40		120,323	35,732 70	
840 426 3,738 1,681 549 76,657	252 00 127 80 1,121 40 504 30 164 70 22,997 10		9,777	1,955 40		10,617 426 3,738 1,681 549 76,637	2,207 40 127 80 1,121 40 504 30 164 70 22,997 10	
83,891	25,167 30	•• ••••	9,777	1,955 40		93,668	27,122 70	
4,324 2 2,135 17,065 5 907 544,139	1,297 20 0 60 640 50 5,119 50 1 50 272 10 163,241 70 170,573 10		34,613	6,922 60		38,937 2 2,135 17,065 5 907 544,139 603,190	8,219 80 0 60 640 50 5,119 50 1 50 272 10 163,241 70 ————————————————————————————————————	
000,011	170,070 10			0,322 00				
5 46	0 50 4 60		401	26 78		406 46	27 28 4 60	4
51	5 10		401	26 78		452	31 88	
7,685 152 1	2,305 50 45 60 0 30		51,961	10,392 20		59,646 152 1	12,697 70 45 60 0 30	
165 61 71 8,099 42,834 153 1,322,880	49 50 18 30 21 30 2,429 70 12,850 20 45 90 396,864 00					165 61 71 8,099 42,834 153 1,322,880	49 50 18 30 21 30 2,429 70 12,850 20 45 90 396,864 00	
1,382,101	414,630 30		51,961	10,392 20		1,434,062	425,022 50	
11 219 87 194	2 20 43 80 17 40 38 80		58	7 75		69 219 87 194	9 95 43 80 17 40 38 80	1
511	102 20		. 58	7 75		569	109 95	

2-3 EDWARD VII., A. 1903 No. 1.—General Statement

¥		Total I	MPORTS.	
ARTICLES IMPORTED.	Countries.	Quantity.	Value.	
				Quantity.
DUTIABLE GOODS—Con.		Lbs.	\$	Lbs.
1 Jellies, jams and preserves, N.E.S	Great Britain. Australia B. W. Indies Hong Kong. Newfoundland Belgium China	723,860 4,860 195 345 28 1,262 1,466	52,334 391 35 4 4 136 54	5,629 3,265 195 345 28 1,262 1,466
	Cuba. France Spain Turkey. United States	1,160 3,220 47 62,154	233 651 4 8,324	24 2,538 47 62,972
	Total	798,597	62,170	77,791
2 Jewellery, N.O.P.	Great Britain. B. E. Indies. B. W. Indies Newfoundland Austria-Hungary China France. Germany Japan Switzerland. Turkey. United States. Total		69,413 377 25 16 5,279 64 15,690 37,660 47 599 17 519,403	
3 Knitted goods of every description, N. E.S.	Great Britain United States		407 113	
	Total		520	•• ••••
Lead and manufactures of— Old, scrap, pig and block	Great Britain	Cwt. 23,670	61,556	Cwt. 749
	B. W. Indies Newfoundland *United States	98 421	10 40,771	98,959
'	Total	122,098	102,351	99,715
Bars and in sheets	Great Britain United States	15,196 2,980	41,748 5,261	2,980
	Total	18,176	47,009	2,980
6 Pipe	Great Britain United States	Lbs. · 149,523 51,531	4,929 3,253	Lbs.
	Total	201,054	8,182	46,458

^{*(}Including Canadian lead ore sent to the United States for refining, imported at cost of refining only).

SESSIONAL PAPER No. 11

OF IMPORTS—Continued.

General Tarif	f.	Pro	eferential T	ar:ff.		Total.		
Value.	Duty.	Quantity.	Value.	Duty.	Quantity.	Value.	Duty Collected.	
\$. \$ cts.	Lbs.	\$	\$ ets.	Lbs.	\$	\$ 0	ts.
483 269 35	182 97 106 77 6 34	766,882 1,575	54,037 122	16,615 77 34 14	772,511 4,860 195	54,520 391 35	16,798 140	91
4 4	11 21 0 91				345 28	4 4	11 0	21 91
136 54 5 471	41 02 47 64 0 78 82 49			**********	1,262 $1,466$ 24 $2,538$	136 54 5 471	41 47 0 82	64 78
471 4 8,190	1 53 2,046 67				47 62,972	471 8,190		53
9,655	2,523 33	768,457	54,159	16,649 91	846,248	63,814	19,178	
25,393 377 25	7,617 90 113 10 7 50		43,633	8,726 60		69,026 377 25	16,344 113 7	50 10 50 80
16 5,279 64 15,457	4 80 1,583 70 19 20 4,637 10		* * * * * * * * * * * * * * * * * * * *			5,279 64 15,457	1,583 19 4,637	$\frac{70}{20}$
37,499 47 599	11,249 70 14 10 179 70					37,499 47 599	11,249 14 179	70 10 70
518,794	5 10 155,638 20					518,794	155,638	
603,567	181,070 10		43,633	8,726 60		647,200	189,796	70
113	39 55		407	94 97		407 113	94 39	
113	39 55		407	94 97		520	134	52
2,302	345 30	. 110	59,819 387	5,981 90 38 70	Cwt. 23,203 110 2	62,121 387	6,327 38	20 70
14 10 42,140	2 10 1 50 6,319 99				98,959	14 10 42,140	6,319	10 50 99
44,466	6,668 89	22,564	60,206	6,020 60	122,279	104,672	12,689	49
5,261	1,315 25	15,616	44,000	7,333 43	15,616 2,980	44,000 5,261	7,333 1,315	43 25
5,261	1,315 25	15,616	44,000	7,333 43	18,596	49,261	8,648	68
3,089	1,081 15	Lbs. 149,523	4,929	1,150 10	Lbs. 149,523 46,458	4,929 3,089	1,150 1,081	
3,089	1,081 15	149,523	4,929	1,150 10	195,981	8,018	2,231	25

2-3 EDWARD VII., A. 1903 No. 1.—General Statement

=					
			TOTAL I	MPORTS.	
	ARTICLES IMPORTED.	Countries.	Quantity.	Value.	Quantity.
	DUTIABLE GOODS—Con.		Lbs.	\$	Lbs.
1	Lead and manufactures of—Con. Shot and bullets.	Great Britain United States	82,756 5,456	3,462 298	5,456
		Total	88,212	3,760	5,456
2	Manufactures of, N.O.P	Great Britain Austria-Hungary Belgium China		8,500 1,518 40	
		Denmark France Germany Holland	:	131 6,999 9,018 2,842	
		Japan United States		19,134	
	Leather and manufactures of—	Total		4,450	
3	Sole leather, all kinds	Great Britain Belgium France Mexico United States.	63,381 15,965 13,061 15,837 126,952	16,028 3,359 3,840 3,193 37,844	12,457 15,965 13,962 15,837 126,952
		Total	235,196	64,264	185,173
4	Leather, belting leather of all kinds	Great Britain United States	161,249 7,187	51,967 3,189	2,400 7,187
		Total	168,436	55,156	9,587
5	Upper leather, not dressed, waxed or glazed	Great Britain United States	382 2,259	141 777	2,259
		Total	2,641	918	2,259
6	Calf, kid, or goat, lamb and sheep skins, tanned	Great Britain United States	Lbs. 4,316 2,092	\$ 1,128 814	Lbs. 4,050 2,092
	1- 11	Total	6,408	1,942	6,142
7	" " dressed, waxed or glazed.	Great Britain	$\begin{array}{c} 66,656\\ 1,050\\ 46,398\\ 790\\ 1,548\\ 178,295\\ \end{array}$	40,333 274 30,131 808 1,248 164,334	3,813 1,050 46,398 790 1,548 178,295
	•	Total	294,737	237,128	231,894

SESSIONAL PAPER No. 11

ENTERED FOR H	OME C	CONSUMI	PTION.
---------------	-------	---------	--------

eneral Tariff		Pre	eferential T	Tariff. Total.			
Value.	Duty.	Quantity.	Value.	Duty.	Quantity.	Value.	Duty Collected.
\$	\$ cts.	Lbs.	\$	\$ cts.	Lbs.	\$	\$ cts.
298	104 30	82,756	3,462	807 82	82,756 5,456	3,462 298	807 82 104 30
298	104 30	82,756	3,462	807 82	88,212	3,760	912 12
5,252 1,518 40	1,575 60 455 40 12 00 0 30		3,144	628 80		8,396 1,518 40	2,204 40 455 40 12 00
131 6,995 9,028	39 30 2,098 50 2,708 40					131 6,995 9,028	0 30 39 30 2,098 50 2,708 40
2,747 300 19,139	824 10 90 00 5,741 70					2,747 300 19,139	824 10 90 00 5,741 70
45,151	13,545 30		3,144	628 80		48,295	14,174 10
3,145 3,359 4,105 3,193 37,844	471 75 503 85 615 75 478 95 5,676 60		13,380	1,338 00	64,985 15,965 13,962 15,837 126,952	16,525 3,359 4,105 3,193 37,844	1,809 75 503 85 615 75 478 95 5,676 60
51,646	7,746 90	52,528	13,380	1,338 00	237,701	65,026	9,084 90
601 3,189	90 15 478 35	179,953	57,326	5,732 60	182,353 7,187	57,927 3,189	5,822 75 478 35
3,790	568 50	179,953	57,326	5,732 60	189,540	61,116	6,301 10
777	116 55	382	141	14 10	382 2,259	141 777	14 10 116 55
777	116 55	382	141	14 10	2,641	918	130 65
885 814	132 75 122 10	266	243	24 30	4,316 2,092	1,128 814	157 05 122 10
1,699	254 85	266	243	24 30	6,408	1,942	279 15
2,672 274 30,131 808 1,248 164,334	467 60 47 95 5,272 95 141 40 218 40 28,758 81		37,921	4,424 14	66,921 1,050 46,398 790 1,548 178,295	40,593 274 30,131 808 1,248 164,334	4,891 74 47 95 5,272 95 141 40 218 40 28,758 81
199,467	34,907 09		37,921	4,424 14	295,002	237,388	39,331 23

^{11—}ii—10

2-3 EDWARD VII., A. 1903 No. 1.—GENERAL STATEMENT

-					
			TOTAL I	MPORTS.	
	ARTICLES IMPORTED.	Countries.	Quantity.	Value.	
					Quantity.
	DUTIABLE GOODS—Con.		Lbs.	\$	Lbs.
	eather and manufactures of—Con. Glove leathers, tanned or dressed, coloured or uncoloured, imported by glove manufacturers for use in their own factories in the manufacture of				
	gloves	Great Britain Austria-Hungary France. Germany	8,114 $1,165$ 250 $5,486$	5,643 546 110 $4,272$	7,864 $1,165$ 250 $5,486$
	· ·	United States	318,936	163,676	318,936
		Total	333,951	174,247	333,701
2	Harness leather.	Great Britain	1,629	768	
4	narness leather	United States	4,607	1,760	4,607
		Total	6,236	2,528	4,607
	,				
3	Tanners' scrap leather	Great Britain United States	14,321 25,479	4,139 1,381	1,130 25,479
	Tr. Justin Colorado de Colorado	Total	39,800	5,520	26,609
4	Upper leather, including dongola, cordo- van, kangaroo, alligator and chamois				
	skins, or other upper leather, N.E.S., dressed, waxed or glazed	Great Britain	45,160	30,972	2,235
	-	Newfoundland Belgium	28,755 155	740 190	28,755 155
		France	20,701 84	10,914 165	20,701 84
		Russia United States	. 8	12	. 8
			162,170	138,076	165,573
		Total	257,033	181,069	217,511
5	Japanned, patent or enamelled leather				
	and Morocco leather	Great Britain	2,608 $1,060$	2,316 939	1,271 1,060
		Germany United States	8,157 26,368	12,854 27,388	8,157 26,368
		Total	38 193	43,497	36,856
6	Skins for Morocco leather, tanned, but not further manufactured	Great Britain United States	2,080 1,066	827 1,184	910 1,066
1		Total	3,146	2,011	1,976
					• 1
7	All other leather and skins N.O.P	Great Britain	$66,216 \\ 2,222$	26,410 92	$ \begin{array}{c} 890 \\ 2,222 \end{array} $
		United States	28,215	9,295	28,215
		Total	96,653	35,797	31,327

. H'WTEDED	FOD	HOME	CONSUMPTION.	

General Tariff.		Pre	eferential T	ariff.	Total.				
Value.	Duty.	Quantity.	Value.	Duty.	Quantity.	Value.	Duty Collected.	_	
\$	\$ cts.	Lbs.	\$	\$ cts.	Lbs.	\$	\$ (ets	
5,448 546 110 4,272 163,676	544 86 54 60 11 00 427 20 16,367 60		195	12 94	8,114 1,165 250 5,486 318,936	5,643 546 110 4,272 163,676	557 54 11 427 16,367	6 0 2	
174,052	17,405 20	250	195	12 94	333,951	174,247	17,418	1	
1,760	308 02		768		1,629 4,607	768 1,760	89 308	0:	
1,760	308 02	1,629	768	89 61	6,236		397	6	
63 1,381	9 45 207 15	13,191	4,076	407 60	14,321 25,479	4,139 1,381	417 207	0	
1,444	216 60	13,191	4,076	407 60	39,800	5,520	624	2	
1,805 740 190 10,914 165 12 140,969	315 88 129 50 33 25 1,909 95 28 87 2 10 24,669 91		28,880	3,369 40	44,891 28,755 155 20,701 84 8 165,573	30,685 740 190 10,914 165 12 140,969	3,685 129 33 1,909 28 2 24,669	50 20 81 10 91	
154,795	27,089 46	42,656	28,880	3,369 40	260,167	183,675	30,458	8	
1,314 939 12,854 27,388	328 50 234 75 3,213 50 6,847 00		1,002	167 02	2,608 1,060 8,157 26,368	2,316 939 12,854 27,388	495 234 3,213 6,847	55 74 50 00	
42,495	10,623 75	1,337	1,002	167 02	38,193	43,497	10,790	7	
337 1,184	50 55 177 60		490	49 00	2,080	827 1,184	99	60	
1,521	228 15	1,170	490	49 00	3,146	2,011	277	15	
456 92 9,295	68 40 13 80 1,394 26	54,075	22,660	2,266 00	54,965 2,222 28,215	23,116 92 9,295	2,334 13 1,294	80	
9,843	1,476 46	54,075	22,660	2,266 00	85,402	32,503	3,742	46	

¹¹—ii— $10\frac{1}{2}$

2-3 EDWARD VII., A. 1903 No. 1.—General Statement

	,		Total I	MPORTS.	
	. Articles Imported.	Countries.	Quantity.	Value.	Quantity.
	DUTIABLE GOODS—Con.	8.1	Lbs.	\$	Lbs.
1	Leather and manufactures of—Con. All other, dressed, waxed or glazed, &c., N.E.S	Great Britain France United States	11,236 1,958 58,930	5,624 834 34,559	58,930
2	Manufactures of, viz.: Boots and shoes	Total Great Britain Hong Kong Austria-Hungary			61,537
	•	Germany Norway & Sweden United States.		328 445 96 169	
		Total		701,383	
3	Harness and saddlery, N.E.S	Great Britain Norway and Sweden United States Total			
4	Leather belting.	Great Britain France Germany United States		11,166 1,218	
		Total		42,675	
5	All other manufactures of leather and raw hide, not otherwise provided for	Great Britain		17,410 742 12 675 1,132 113,502	
		Total		133,473	
6	Lime	Great Britain United States	Brls. 117 24,485	156 17,428	24,485
7	Lime juice, and fruit juices, fortified with or containing not more than twenty-five per cent of proof spirits	Great Britain United States	Galls. 13 133	20 294	Galls. 13 149
		Total	146	314	162

ENTERED I	FOR	HOME	Cons	UMPTION.
-----------	-----	------	------	----------

General Tariff.		\Pr	eferential T	ariff.		Total.	
Value.	Duty.	Quantity.	Value.	Duty.	Quantity.	Value.	Duty Collected.
\$	\$ cts.	Lbs.	\$	\$ cts.	Lbs.	\$	\$ cts.
1,369 569	239 57 99 58	9,686	4,255	496 44	11,236 1,057	5,624 569	736 01 99 58
34,559	6,048 09	••••			58,930	34,559	6,048 09
36,497	6,387 24	9,686	4,255	496 44	71,223	40,752	6,883 68
4,708 226 26 328 445 96 169 665,716	1,177 09 56 50 6 50 82 00 111 25 24 00 42 25 166,429 00		28,077	4,679 62		32,785 226 26 328 445 96 169 665,716	5,856 62 56 50 6 50 82 00 111 25 24 00 42 25 166,429 00
671,714	167,928 50		28,077	4,679 62		699,791	172,608 12
\$ 476 4 73,163 73,643	\$ cts. 142 80 1 20 21,948 90 22,092 90		\$ 8,393 8,393	\$ cts. 1,678 60		\$ 8,869 4 73,163 82,036	\$ cts. 1,821 40 1 20 21,948 90 23,771 50
1,218 554 29,247	243 60 110 80 5,849 40		12,976	1,730 16		12,976 1,218 554 29,247	1,730 16 243 60 110 80 5,849 40
31,019	6,203 80		12,976	1,730 16		43,995	7,933 96
962 742 12 675 1,132 113,586	240 50 185 50 3 00 168 75 283 00 28,396 50		16,207	2,701 48		17,169 742 12 675 1,132 113,586	2,941 98 185 50 3 00 168 75 283 00 28,396 50
117,109	29,277 25		16,207	2,701 48		133,316	31,978 73
17,428	3,485 60	Brls.	156	20 81	Brls. 117 24,485	156 17,428	20 81 3,485 60
17,428	3,485 60	117	156	20 81	24,602	17,584	3,506 41
20 319	7 80 89 40	Galls.			Galls. 13 149	20 319	7 80 89 40
339	97 20				162	339	97 20

2-3 EDWARD VII., A. 1903 No. 1.—GENERAL STATEMENT

	1	1		
		TOTAL 1	MPORTS.	
ARTICLES IMPORTED.	COUNTRIES.		77.1	
		Quantity.	Value.	Quantity.
DUTIABLE GOODS — Con.		Galls.	, \$	Galls.
Lime juice, and fruit juices containing more than twenty-five per cent of		4	12	4
proof spirits	United States	5	7	1 5
1	Total	9	19	
2 Line juice and other fruit syrups and fruit juices, N.O.P	Great Britain France United States	8,851 667 3,488	8,531 1,371 5,230	591 653 3,521
	Total	13,006	15,132	4,765
3 Lithographic presses and type making accessories therefor		-	4,537	
AT'.	Court Pritain		901	
4 Lithographic stones, not engraved	Great Britain Germany United States		891 3 11,378	
	Total		12,272	
5 Machine card clothing	Great Britain Germany United States		2,782	
	Total		35,150	
6 Magic lanterns and slides thereof	Great Britain		2,040 177 2,744	
	Germany United States		2,132	
	Total		7,093	••••
	G . D	Bush.		Bush.
7 Malt	Great Britain United States	520 98,401	540 67,581	100,278
	Total	98,921	68,121	100,278
8 Malt, extract of (non-alcoholic), for medicinal and baking purposes	Great Britain		\$ 851	
·	Germany		6,841	
-	Total		7,696	
9 Marble and manufactures of :— Marble, sawn only	Great Britain.			
	BelgiumGermany		$\frac{31}{308}$	
1	Total		85,659	

SESSIONAL PAPER No. 11 OF IMPORTS—Continued.

ENTERED FO	OR HOME	CONSUMPTION.
------------	---------	--------------

General Tari	iff.	Pr	eferential T	Cariff.		Total.		
Value.	Duty.	Quantity.	Value.	Duty.	Quantity.	Value.	Duty Collected.	
\$	\$ ets.	Galls.	s	\$ ets.	Galls.	\$	\$ ets.	
					į			
12 7	7 40 2 00				4 1	12 7	7 40 2 00	I
19	9 40				5	19	9 40	
492 1,357 5,667	98 40 271 40 1,133 40	9,876	9,279	1,237 41	10,467 653 3,521	9,771 1,357 5,667	1,335 81 271 40 1,133 40	
7,516	1,503 20	9,876	9,279	1,237 41	14,641	16,795	2,740 61	
4,537	453 70			• • • • • • • • • • • • • • • • • • • •		4,537	453 70	3
891 3 11,378	178 20 60 2,275 40					891 3 11,378	178 20 0 60 2,275 40	
12,272	2,454 20					12,272	2,454 20	1
783 2,782 10,465	195 75 695 50 2,616 25		21,940	5,656 7 9		22,723 2,782 10,465	3,852 54 695 50 2,616 25	5
14,030	3,507 50		21,940	3,656 79		35,970	7,164 29	
215 177 2,458 2,132	53 75 44 25 614 50 533 00		1,869	311 57		2,084 177 2,458 2,132	365 32 44 25 614 50 533 00	6
4,982	1,245 50		1,869	311 57		6,851	1,557 07	
68,901	15,041 70	Bush	175	16 00	Bush. 160 100,278	175 68,901	16 00 15,041 70	7
68,901	15,041 70	160	175	16 00	100,438	69,076	15,057 70	
\$4 6,857	\$ 1 00 1,714 25		\$ 851	141 83		851 4 6,857	141 83 1 00 1,714 25	8
6,861	1,715 25		851	141 83	• • • • • • • • •	7,712	1,857 08	
46 31 1,726 12,934 72,260	9 20 6 20 345 20 2,586 80 14,452 00		80	10 67		126 31 1,726 12,924 72,260	19 87 6 20 345 20 2,586 80 14,452 00	9
86,997	17,399 40		80	10 67		87,077	17,410 07	

2-3 EDWARD VII., A. 1903

No. 1.—GENERAL STATEMENT

		1		
		TOTAL]	IMPORTS.	
ARTICLES IMPORTED.	Countries.	0	37.1	
		Quantity.	Value.	Quantity.
DUTIABLE GOODS—Con.			\$	
Marble and manufactures of—Con. Finished or polished	Great Britain Belgium			
	Germany		720 245 8,684	
	Total		11,828	
2 Rough, not hammered or chiselled	Belgium		100	
	Germany Norway and Sweden United States		4,461	
	Total		9,537	
3 . Manufactures of, N.O.P	Great Britain			
	Italy		2,225 1,501 16,522	
	Total		21,757	• • • • • • • • • • • • • • • • • • • •
4 Mattresses, including hair, spring and other	Great Britain Germany			
	United States		8,822	
5 Mats and rugs, including door and car-		•	-,	
riage, N.E.S.	B. E. Indies Austria-Hungary		2,920	
	Germany. Italy.		8,189 148	
	Japan Persia. Russia		300 62	
	Turkey United States		17,973	
Metal, N.E.S., and manufactures of:—	Total	**********	133,400	
6 Aluminium, manufactures of, N.O.P	Great Britain France Germany.		491 2,464 691	
4 4			$\begin{array}{c} 31\\ 4\\ 5\\ 7,125 \end{array}$	
1 = 0 = 1	Total		10,780	

OF IMPORTS—Continued.

General Tariff.		Pı	referential ?	Fariff.	Total.				
Value.	Duty.	Quantity.	Value.	Duty.	Quantity.	Value.	Duty Collected.		
\$	\$ cts.	7	\$	\$ ets.		\$	\$ cts.		
107	37 45		862	201 13		969	238 58		
1,210	$\begin{array}{c} 423 \ 50 \\ 252 \ 00 \end{array}$					1,210 720	423 50 252 00		
720 245	85 75					245	85 75		
8,684	3,039 50					8,684	3,039 50		
10,966	3,838 20	• • • • • • • • • • • • • • • • • • • •	862	201 13		11,828	4,039 33		
100	15 00					100	15 00		
386 4,461	57 90 669 15			• • • • • • • • • • • • • • • • • • • •		386 4,461	57 90 669 15		
4,590	688 50					4,590	688 50		
9,537	1,430 55					9,537	1,430 55		
764	267 40		745	173 83		1,509	441 23		
2,225	778 75					2,225	778 75		
1,501 16,747	525 35 5,861 45					1,501 16,747	525 35 5,861 45		
21,237	7,432 95	••• ••••	745	173 83		21,982	7,606 78		
22	6 60					22	• 6 60		
6	1 80				• • • • • • • • • • • • • • • • • • • •	6	1 80		
8,633	2,589 90			• • • • • • • • • • • • • • • • • • • •		8,633	2,589 90		
8,661	2,598 30	••••	• • • • • • • • •	••••		8,661	2,598 30		
28,453	9,958 55		67,157	15,670 38		95,610	25,628 93		
1,938	678 30			10,010 00		1,938	678 30		
1,889	661 15 1,144 50					1,889 3,270	661 15 1,144 50		
3,270 7,850	2,747 50					7,850	2,747 50		
148	51 80					148	51 80		
1,258 300	440 30 105 00	******		• • • • • • • • • • • • • • • • • • • •		1,258 300	440 30 105 00		
62	21 70					62	21 70 227 50		
650 18,342	227 50 6,419 70					650 18,342	227 50 6,419 70		
64,160	22,456 00		67,157	15,670 38		131,317	38,126 38		
103	25 75		388	64 68		491	90 43		
2,406	601 50					2,406	601 50		
691	172 75					691	172 75		
4 5	$\begin{array}{cccc} 1 & 00 \\ 1 & 25 \end{array}$					5	1 00 1 25		
7,125	1,781 25					7,125	1,781 25		

2-3 EDWARD VII., A. 1903 No. 1.—General Statement

=					
			Total I	MPORTS.	
	ARTICLES IMPORTED.	Countries.	Quantity.	Value.	
		1.			Quantity.
	DUTIABLE GOODS—Con.			\$	
1	Metal, N.E.S.—Con. Babbit metal	Great Britain United States		4,193 35,033	
		Total			
2	Britannia metal, manufactures of, not plated	Great Britain France Germany United States		194 1,128	
		Total			
3	Bronze statuettes or ornaments	Great Britain. Austria-Hungary France. Germany. Japan. United States. Total		243 2,111 1,341 102 2,534	
4	Buckles of iron, steel, brass or copper, of all kinds, N.O.P. (not being jewellery)			7,562 185 241 1,694 5,563	
		Total			
5	Cages,—Bird, parrot, squirrel and rat, of wire, and metal parts thereof	United States		4,792	
6	Composition metal for the manufacture of jewellery and filled gold watch cases			4,705	
7	Frames, clasps and fasteners for purses and chatelaine bags or reticules, not more than seven inches in width, imported by the manufacturers of				
	purses and chatelaine bags or reti- cules for use in their factories	Great Britain		202 48 11,577	
		Total		11,827	
8	Furniture springs.	Great Britain United States		130 9,290	
		Total		9,420	••••

SESSIONAL PAPER No. 11 of Imports—Continued.

General Tariff.		Pr	eferential T	Cariff.	Total.			
Value.	Duty.	Quantity.	Value.	Duty.	Quantity.	Value.	Duty Collected.	
\$	\$ cts.		\$	\$ cts.		\$	\$ cts.	
35,033	3,503 30		4,193	279 54		4,193 35,033	279 54 3,503 30	
35,033	3,503 30		4,193	279 54		39,226	3,782 84	
21 194 974 22,774	5 25 48 50 243 50 5,693 50		3,280	546 76		3,301 194 974 22,774	552 01 48 50 243 50 5,693 50	
23,963	5,990 75		3,280	546 76		27,243	6,537 51	
490 243 1,709 1,341 102 2,534	171 50 85 05 598 15 469 35 35 70 887 90		106	24 73		596 243 1,709 1,341 102 2,534	196 23 85 05 598 15 469 35 35 70 887 90	
6,419	2,247 65	• • • • • • • • •	106	24 73		6,525	2,272 38	
3,592 185 241 1,593 5,563 21,489	1,077 60 55 50 72 30 477 90 1,668 90 6,446 70		3,987	797 40		7,579 185 241 1,593 5,563 21,489	1,875 00 55 50 72 30 477 90 1,668 90 6,146 70	
32,663	9,798 90		3,987	797 40		36,650	10,596 30	
4,792	1,677 20					4,792	1,677 20	
4,705	470 50					4,705	470 50	
202 48 11,577	40 40 9 60 2,315 40					202 48 11,577	40 40 9 60 2,315 40	
11,827	2,365 40			•••••		11,827	2,365 40	
9,290	2,787 00		130	26 00		130 9,290	26 00 2,787 00	
9,290	2,787 00		130	26 00		9,420	2,813 00	

2-3 EDWARD VII., A. 1903

No. 1.—GENERAL STATEMENT

	alue.	Quantity.
Quantity. V		Quantity.
	0	
DUTIABLE GOODS—Con. Metal, N.E.S.—Con. Phosphor tin and phosphor bronze, in	٩	
blocks, bars, plates, sheets and wire. Great Britain Germany United States.	1,478 11,820 13,784	
. Total	27,082	
2 Garden or lawn sprinkles Great Britain	16 958	
Gas, coal or other oil and electric light fixtures or parts thereof of metal, including lava or other tips, burners,	974	
collars, galleries, shades and shade holders. Great Britain Austria-Hungary France Germany Italy. United States.	55 3,784 1,852	
Total	152,819	
4 Gas meters	7,942	No.
United States 497	4,586	
Total	12,528	497
5 German, Nevada and nickel silver, manufactures of, not plated	8,046 391 645 30,351	
Total	39,433	
6 Lamp springs	1,583	
7 Lamps, side lights and lanterns and chandeliers	7,650 10	
China France. Germany Japan Norway & Sweden		
United States	253,027	
Total	282,497	

INTERED FOR HOME CONSUMPTION	ENTERED	FOR	HOME	CONSUMPTION
------------------------------	---------	-----	------	-------------

General Tariff.		Pre	Preferential Tariff.			Total.			
Value.	Duty.	Quantity.	Value.	Duty.	Quantity.	Value.	Duty Collected.		
\$	\$ ets.		8	\$ cts.		\$	\$ cts.		
11,820 13,784	1,182 00 1,378 40		1,478	98 54		1,478 11,820 13,784	98 54 1,182 00 1,378 40		
25,604	2,560 40		1,478	98 54		27,082	2,658 94		
958	287 40		16	3 20		16 958	3 20 287 40		
958	287 40		16	3 20		974	290 60		
233 55 3,784 1,852 58 141,799	69 90 16 50 1,135 20 555 60 17 40 42,539 70		4,849	969 80		5,082 55 3,784 1,852 58 141,799	1,039 70 16 50 1,135 20 555 60 17 40 42,539 70		
147,781	44,334 30		4,849	969 80		152,630	45,304 10		
	No.				No.				
4,586	1,605 10	1,080	7,942	1,853 15	1,080 497	7,942 4,586	1,853 15 1,605 10		
4,586	1,605 10	1,080	7,942	1,853 15	1,577	12,528	3,458 25		
79 391 645 30,351	19 75 97 75 161 25 7,587 75		7,967	1,327 90		8,046 391 645 30,351	1,347 65 97 75 161 25 7,587 75		
31,466	7,866 50		7,967	1,327 90		39,433	9,194 40		
1,583	158 30					1,583	158 30		
1,766 7,587 10 6	529 80 2,276 10 3 00 1 80		3,050	610 00		4,816 7,587 10 6	1,139 80 2,276 10 3 00 1 80		
9,625 7,457 226	2,887 50 2,237 10 67 80 30					9,625 7,457 226 1	2,887 50 2,237 10 67 80 30		
250,288 276,966	75,086 40 83,089 80		3,050	610 00		250,288	75,086 40 83,699 80		

2-3 EDWARD VII., A. 1903 No. 1.—General Statement

			TOTAL 1	IMPORTS.	
•	ARTICLES IMPORTED.	Countries.	Quantity.	Value.	Quantity.
	DUTIABLE GOODS—Con.			\$	
	etal, N.E.S.—Con. Nickel-plated ware, N.E.S	Great Britain			
	•	Austria-Hungary France		1,122	
		Germany		400	
		United States			
		Total		52,421	
	Nickel anodes	Great Britain United States			
		Totai		13,909	
]	Patterns of brass, iron, steel or other metal.	Great Britain		517	
	metal	Germany United States:		27	
	•				
		Total		2,053	
1	Pins, N.O.P	Great Britain			:
		Austria-Hungary Belgium		297	
		FranceGermany			
		Spain		28,800	
		Total		68,245	
	Screws, brass or other metal, except iron				
	or steel, N.O P	United States		5,904	
	Stancetures electrotypes and colluloide				
1	Stereotypes, electrotypes and celluloids for almanacs, calendars, illustrated				
	pamphlets, newspaper advertise- ments or engravings, and all other		~ .		~ .
	like work for commercial, trade or other purposes, N.E.S.; and mat-		Sq. in.		Sq. in.
	rices or copper shells for the same	Great Britain France	8,205 674	469 65	2,65 67
		GermanyHolland	210 175	$\begin{array}{c} 7 \\ 25 \end{array}$	21 17
	•	United States	234,978	7,991	234,21
5	Stereotypes, electrotypes, and celluloids of newspaper columns, and bases for	Total	244,242	8,557	237,93
	the same, composed wholly or partly	Great Britain	270	6	
	of metal or celluloid	United States	216,922	1,400	216,92
		Total	217,192	1,406	216,92
		TT '4 1 C4	2:0		
. 1	matrices or copper shells for the same	United States	249	10	24

SESSIONAL PAPER No. 11 of Imports—Continued.

General Tarif	f.	Pre	eferential T	`ariff.	Total.			
Value.	Duty.	Quantity.	Value.	Duty.	Quantity.	Value.	Duty Collected.	
\$	\$ ets.		\$	\$ ets.		\$	\$ cts.	
253 20 1,007 1,299 400	75 90 6 00 302 10 389 70 120 00		2,258	451 60		2,511 20 1,007 1,299 400	527 50 6 00 302 10 389 70 120 00	
46,935	14,080 50					46,935	14,080 50	
49,914	14,974 20	•••••	2,258	451 60		52,172	15,425 80	
13,864 13,909	4 50 1,386 40 1,390 90					45 13,864 13,909	1,386 40 1,390 90	
43 27 1,509	12 90 8 10 452 70		339	. 67 80		382 27 1,509	80 70 8 10 452 70	
1,579	473 70		339	67 80		1,918	541 50	
4,711 317 297 2,738 8,394 1 28,781	1,413 30 95 10 89 10 821 40 2,518 20 0 30 8,634 30		23,122	4,624 40		27,833 317 297 2,738 8,394 1 28,781	6,037 70 95 10 89 10 821 40 2,518 20 0 30 8,634 30	
45,239	13,571 70		23,122	4,624 40		68,361	18,196 10	
5,904	2,066 40			• • • • • • • • • • • • • • • • • • • •		5,904	2,066 40	
•								
		Sq. in.		212	Sq. in.			
170 65 7	39 85 10 11 3 15 2 63	5,596	285	55 96	8,253 674 210	455 65 7	95 81 10 11 3 15 2 63	
7,986	2 63 3,513 32				175 234,215	25 7,986	2 63 3,513 32	
8,253	3,569 06	5,596	285	55 96	243,527	8,538	3,625 02	
1,400	542 33				216,922	1,400	542 33	
1,400	542 33				216,922	1,400	542 33	
10	3 74				249	10	3 74	

2-3 EDWARD VII., A. 1903 No. 1.—General Statement

		Total I	MPORTS.	
ARTICLES IMPORTED.	Countries.	Quantity.	Value.	Quantity.
DUTIABLE GOODS—Con,			s	
Metal, N.E.S.—Con. Type for printing, including chases, quoins and slugs of all kinds	Great Britain			
quones and sings of an amais.	United States		40,396	
20	Total		67,598	
2 Type metal	Great Britain United States			• • • • • • • • • • • • • • • • • • • •
	Total		4,254	
Pewter, platina and metal composition, N.E.S	Great Britain France Germany United States		$\frac{35}{22}$	
	Total		2,048	
Wire of all kinds, except iron or steel, N.O.P	Great Britain France Germany United States Total	Lbs. 6,000 60 2,500 15,338 23,898	1,670 95 541 14,677 16,983	Lbs. 1 60 2,500 15,338 17,899
Wire, twisted, &c., except iron or steel, N.E.S	United States		120	
6 Milk, condensed	Great Britain Newfoundland Switzerland United States	13,897 208 19,976 640,564	1,306	7,122 208 15,296 644,346
	Total	674,645	52,158	666,972
7 Mineral substances, N.O.P.— Asbestus, in any form other than crude, and all manufactures of	Great Britain Germany United States		2,588 1,735 48,751	
	Total		53,074	
8 Blacklead	Great Britain Germany United States		5,387 238 14,987	
100-	Total		20,612	

		En	TERED FOR	Home Cons	UMPTION.			
General Tari	ff.	Pre	eferential T	Tariff.	,	Total.		
Value.	Duty.	Quantity.	Value.	Duty.	Quantity.	Value.	Duty Collected.	
8	\$ cts.		\$	\$ cts.		\$	\$ cts.	
306 40,396	61 20 8,079 20		24,942	3,325 68	3	25,248 40,396	3,386 88 8,079 20	
40,702	8,140 40		24,942	3,325 63		65,644	11,466 03	3
2,589	258 90		1,665	111 01		1,665 2,589	· 111 01 258 90	2
2,589	258 90		1,665	111 01		4,254	369 91	
35 22 1,930	10 50 6 60 579 00	••••	61	12 20		61 35 22 1,930	12 20 10 50 6 60 579 00	
1,987	596 10	••••	61	12 20	•••••	2,048	608 30	
42 95 541 14,677	8 40 19 00 108 20 2,935 40	Lbs. 5,999	1,628	217 07	Lbs. 6,000 60 2,500 15,338	1,670 95 541 14,677	225 47 19 00 108 20 2,935 40	4
15,355	3,071 00	5,999	1,628	217 07	23,898	16,983	3,288 07	
120	30 00		•••			120	30 00	5
	207 40	Lbs.	1 (148	FO1 F0	Lbs.			
558 29 1,002 52,433	231 46 6 76 497 12 20,941 33	24,069	1,647	521 50	31,191 208 15,296 644,346	2,205 29 1,002 52,433	752 96 6 76 497 12 20,941 33	6
54,022	21,676 67	24,069	1,647	521 50	691,041	55,669	22,198 17	
204 1,481 48,395	51 00 370 25 12,098 75		2,384	397 38		2,588 1,481 48,395	448 38 370 25 12,098 75	7
50,080	12,520 00		2,384	397 38	•••••	52,464	12,917 38	
238 14,770	25 59 50 3,692 50		5,458	909 71		5,459 238 14,770	909 96 59 50 3,692 50	8
15,009	3,752 25		5,458	909 71		20,467	4,661 96	

2-3 EDWARD VII., A. 1903 No. 1.—General Statement

		Total 1	MPORTS.	
ARTICLES IMPORTED.	Countries.	Quantity.	Value.	Quantity.
DUTIABLE GOODS—Con.			\$	
Mineral substances, N.O.P.—Con. Mineral and bituminous substances, N.O.P.—	Great Britain Belgium		3,768 453	
	China France Germany United States		$\begin{array}{c} 6\\74\\1,516\\58,420 \end{array}$	
•	Total		64,237	
Plumbago, not ground or otherwise manufactured	Germany		1,750 741	
	United States			
Plumbago, ground and manufactures of, N.E.S.	Great Britain United States		3,322 11,662	
	Total		14,984	
4 Mineral and aerated waters, N.E.S	Great Britain Austria-Hungary Belgium		2,887	• • • • • • • • • • • • • • • • • • • •
	France Germany Holland Japan		24,246 19,042	••••••
	Spain United States		253 32,164	••••••
	Total			
5 Mosaic flooring of any material	Great Britain Italy United States		1,269	
•	Total			
6 Mucilage	Great Britain France Germany Holland		308 47 1 5	
	United States		$\frac{12,301}{12,752}$	
Musical instruments, viz.— Brass band instruments	Great Britain France		3,847 7,210	•••••
8- 4	Germany United States		5,352 9,018	
	Total		25,427	

OF IMPORTS-Continued.

ENTERED	FOR	HOME	CONSUMPTION.

General Tariff.		Pre	eferential T	ariff.	Total.				
Value.	Duty.	Quantity.	Value.	Duty.	Quantity.	Value.	Duty Collected.		
8	\$ cts.		\$	\$ cts.		. \$	\$ cts		
392 453	78 40 90 60		3,406	454 14		3,798 453	532 54 90 60		
6 74 1,516 58,725	1 20 14 80 303 20 11,745 00					74 1,516 58,725	1 20 14 80 303 20 11,745 00		
61,166	12,233 20		3,406	454 14		64,572	12,687 34		
1,750 741 1,158	175 00 74 10 115 80			• • • • • • • • • • • • • • • • • • • •		1,750 741 1,158	175 00 74 10 115 80		
3,649	364 90					3,649	364 90		
11,699	2,924 75		3,322	553 72		3,322 11,699	553 72 2,924 75		
11,699	2,924 75		3,322	553 72		15,021	3,478 47		
5,113 3,862 121 24,561	1,022 60 772 40 24 20 4,912 20 3,906 20		5,937	791 94		11,050 3,862 121 24,561	1,814 54 772 40 24 20 4,912 20		
$ \begin{array}{r} 19,531 \\ 3 \\ 751 \\ 150 \\ 31,350 \end{array} $	3,500 20 0 60 150 20 30 00 6,270 00			••••		19,531 3 751 150 31,350	3,906 20 60 150 20 30 00 6,270 00		
85,442	17,088 40		5,937	791 94		91,379	17,880 34		
1,269 4,791	2 10 380 70 1,437 31		1,116	223 20		1,123 1,269 4,791	225 30 330 70 1,437 31		
6,067	1,820 11		1,116	223 20		7,183	2,043 31		
47 1 5 12,391	11 75 0 25 1 25 3,097 75		308	51 35		308 47 1 5 12,391	51 35 11 75 25 1 25 3,097 75		
12,444	3,111 00		308	51 35		12,752	3,162 35		
401 7,210 5,372 8,723	100 25 1,802 50 1,343 00 2,180 75		3,446	574 39		3,847 7,210 5,372 8,723	674 64 1,802 50 1,343 00 2,180 75		
21,706	5,426 50		3,446	574 39		25,152	6,000 89		

 $11-ii-11\frac{1}{2}$

2-3 EDWARD VII., A. 1903 No. 1.—GENERAL STATEMENT

			TOTAL I	MPORTS.	
	ARTICLES IMPORTED.	Countries.	Quantity.	Value.	Quantity.
	DUTIABLE GOODS:—Con.		No.	\$	No.
1	Musical instruments—Con. Cabinet organs	Great Britain United States	4 231	$\frac{260}{13,527}$	$\frac{2}{229}$
		Total	235	13,787	231
2	Parts of organs	Great Britain Germany United States		665 25 17,177	••••
		Total		17,867	
3	Pipe organs	Great Britain	1	730	•• •••
4	Pianofortes	Great Britain Italy United States	4 2 658	524 123 105,524	2 2 656
		Total	664	106,171	660
5	Pianos, parts of	Great Britain. France Germany. United States		401 16.679 2,960 134,209	
		Total		154,249	••••••
6	Other musical instruments, N.E.S	Austria-Hungary China		1,703 23 100 36	
		France. Germany Italy Spain		70,251 30 10	
		Switzerland. Turkey. United States.		281 1 40,893	
		Total		114,828	
7	Mustard— Cake	United States	Lbs. 2,274	135	Lbs. 2,274
8	Ground	Great Britain France United States	315,815 1,540 208,235	69,337 140 13,221	556 1,120 209,483
-	10.00.00	Total	525,590	82,698	211,159

SESSIONAL PAPER No. 11 of Imports—Continued.

General Tari	ff.	Pre	eferential T	ariff.		Total.		
Value.	Duty.	Quantity.	Value.	Duty.	Quantity.	Value.	Duty Collected.	
s	\$ ets.	No.	\$	\$ cts.	No.	\$	\$ cts.	
29 13,472	8 70 4,041 60	2	231	46 20	4 229	260 13,472	54 90 4,041 60	
13,501	4,050 30	2	231	46 20	233	13.732	4,096 50	
25 17,177	6 25 4,294 25		665	110 86		665 25 17,177	110 86 6 25 4,294 25	
17,202	4,300 50		665	110 86		17,867	4,411 36	
		1	730	146 00	1	730	146 00	3
342 123 104,775	102 60 36 90 31,432 50	1	107	21 40	3 2 656	449 123 104,775	124 00 36 90 31,432 50	
105,240	31,572 00	1	107	21 40	661	105,347	31,593 40	
366 16,679 2,960 133,459	91 50 4,169 75 740 00 33,364 75		35			401 16,679 2,960 133,459	97 33 4,169 75 740 00 33,364 75	5
153,464	38,366 00		35	5 83		153,499	38,371 83	
1,028, 23 100 36 1,500 72,720 30	308 40 6 90 30 00 10 80 450 00 21,816 00 9 00 3 00		597	119 40		1,625 23 100 36 1,500 72,720 30 10	427 80 .6 90 30 00 10 80 450 00 21,816 00 9 00 3 00	6
281 1 40,986	84 30 0 30 12,295 80	. ,				281 1 40,986	84 30 0 30 12,295 80	
116,715	35,014 50		597	119 40		117,312	35,133 90	
135	20 35	Lbs.		* * * * * * * * * * * * * * * * * * * *	Lbs. 2,274	135	20 35	7
55 81 13,301	13 75 20 25 3,325 25	296,725	64,403	10,733 94	297,281 1,120 209,483	64,458 81 13,301	10,747 69 20 25 3,325 25	8
13,437	3,359 25	296,725	64,403	10,733 94	507,884	77,840	14,093 19	

2-3 EDWARD VII., A. 1903 No. 1.—GENERAL STATEMENT

		•	TOTAL IN	IPORTS.	
	Articles Imported.	Countries.	Quantity.	Value.	Quantity.
	DUTIABLE GOODS—Con.		Galls.	\$	Galls.
1		Great Britain France United States	292 498 46,696	196 562 8,064	151 433 45,977
2	Oils— Mineral— Coal and kerosene, distilled, purified	Total	47,486	8,822	46,561
	or refined, naphtha, and petro- leum, N.E.S		1,925 11,809,158	334 930,457	1,925 10,914,471
		Total	11,811,083	930,791	10,916,396
3	Products of petroleum, N.E.S	Great Britain United States	1493,807	3 47,242	491,105
4	Crude petroleum, fuel and gas oils (other than naphtha, benzine or	Total	493,808	47,245	491,105
	gasoline) when imported by manufacturers (other than oil refiners) for use in their own factories, for fuel purposes or for the manufacture of gas		591,328	40,568	591,328
5	Illuminating oils composed wholly or in part of the products of petro- leum, coal, shale or lignite, costing more than thirty cents per gallon	Great Britain United States	4,203 4,309	1,193 1,930	3,053
	Animal—	Total	8,512	3,123	3,053
6	Lard oil	United Sates	36,694	18,891	36,674
7	Neatsfoot	United States	11,902	8,786	11,902
8	Other animal oil, N.E.S	Norway and Sweden. United States	250 1,324	152 743	250 1,324
		Total	1,574	895	1,574
9	Vegetable— Castor	Great BritainBelgiumFranceGermany	84,248 196 4,511	41,334 104 2,630	2,428 196 4,300 9
		ItalyUnited States	2,294 2,269	515 1,184	2,294 1,998
		Total	93,518	45,767	11,225
10	Cotton seed, crude	Great Britain United States	12,060 42,034	6,424 20,179	42,034
		Total	54,094	26,603	42,034

SESSIONAL PAPER No. 11 of Imports—Continued.

eneral Tari	ff.	Pre	ferential T	Cariff.		Total.	
Value.	Duty.	Quantity.	Value.	Duty.	Quantity.	Value.	Duty Collected.
\$	\$ cts.	Galls.	\$	\$ cts.	Galls.	\$	\$ cts.
161 421 8,136	56 35 147 35 2,847 60	149	43	10 04	300 433 45,977	204 421 8,136	66 39 147 35 2,847 60
8,718	3,051 30	149	43	10 04	46,710	8,761	3,061 34
334 877,753	96 25 545,723 55				1,925 10,914,471	334 877,753	96 25 545,723 55
878,087	545,819 80	••••			10,916,396	878,087	545,819 80
52,282	24,555 25	1	3	0 03	491,105	3 52,282	0 03 24,555 25
52,282	24,555 25	1	3	0 03	491,106	52,285	24,555 28
40,568	337 00	4,203	1,193	198 83	4,203 3,053	1,193 1,348	14,783 16 198 83 337 00
1,348	337 00	4,203	1,193	198 83	7,256	2,541	535 83
18,877	4,719 25				36,674	18,877	4,719 25
8,786	2,196 50				11,902	8,786	2,196 50
152 743	30 40 148 60				. 250 1,324	152 743	30 40 148 60
895	179 00				1,574	895	179 00
1,268 104 2,469 7 515	253 60 20 80 493 90 1 40 103 00	74,002	39,591	5,278 89	76,430 196 4,300 9 2,294	40,859 104 2,469 7 515	5,532 49 20 80 493 90 1 40 103 00
5,278	$\frac{183 \ 00}{1,055 \ 70}$	74,002	39,591	5,278 89	1,998 85,227	915 44,869	6,334 59
20,179	4,035 80	12,060	6,424	856 54	12,060 42,034	6,424 20,179	856 54 4,035 80
20,179	4,035 80	12,060	6,424	856 54	54,094	26,603	4,892 34

2-3 EDWARD VII., A. 1903

No. 1.—General Statement

			0,22,122	
		TOTAL I	MPORTS.	
ARTICLES IMPORTED.	Countries.	Quantity.	Value.	Quantity.
DUTIABLE GOODS—Con.		Galls.	• \$	Galls.
Oils—Con. Vegetable—Con. 1 Refined	Great Britain United States	$15,140 \\ 1,026,217$	7,870 340,865	1,023,640
	Total	1,041,357	348,735	1,023,640
2 Flaxseed or linseed, raw or boiled	Great Britain	650,943 41,946	387,255 19,846	11,004 41,921
	Total	692,889	407,101	52,925
3 Olive, N.E.S	Great Britain. Belgium China France. Italy. Portugal. Spain. St. Pierre. Turkey. United States. Total.	8,882 150 55 10,517 5,075 5 6 5 81 11,529 36,305	10,605 271 149 15,563 3,834 4 122 13 84 10,113	2,288 150 54 9,568 3,073 5 6 5 81 11,508
4 Sesame seed	Great BritainChinaTurkeyUnited States	80 9 13 363	57 4 12 315	80 9 13 363
	Total	465	388	465
5 Vegetable oil, not otherwise specified.	Great Britain. Hong Kong. Newfoundland. China France. Germany. Turkey. United States. Total.	8,170 2,236 174 19,249 4,752 2,581 17 9,702	4,428 1,592 120 14,443 2,702 1,591 21 8,099	409 2,236 19,254 4,729 2,581 17 9,891 39,117
6 Lubricating oils composed wholly or in part of petroleum and costing less than 25 cts. per gallon	Great Britain	344	58	264
	United States	1,215,756	$\frac{134,452}{134,510}$	1,213,575

SESSIONAL PAPER No. 11

ENTERED FOR HOM	E CONSUMPTION.
-----------------	----------------

General Tariff.		Preferential Tariff.			Total.				
Value.	Duty.	Quantity.	Value.	Duty.	Quantity.	Value.	Duty Collected.		
\$	\$ cts.	Galls.	\$	\$ cts.	Galls.	8	\$ ets		
339,746	67,949 20	14,140	7,272	969 59	14,140 1,023,640	7,272 339,746	969 59 67,949 20		
339,746	67,949 20	14,140	7,272	969 59	1,037,780	347,018	68,918 7		
7,525 19,827	1,881 25 4,956 75	639,965	377,614	62,935 77	650,969 41,921	385,139 19,827	64,817 0: 4,956 7:		
27,352	6,838 00	639,965	377,614	62,935 77	692,890	404,966	69,773 77		
2,118 271 144 14,318 3,212 4 12 13 84 10,578	423 60 54 20 28 80 2,863 60 642 40 0 80 2 40 2 60 16 80 2,115 60	5,366	7,520	1,002 82	7,604 150 54 9,568 3,073 5 6 5 81 11,508	9,638 271 144 14,318 3,212 4 12 13 84 10,578	1,426 4: 54 2: 28 8: 2,863 6: 642 4: 0 9: 2 4: 2 6: 16 8: 2,115 6:		
30,754	6,150 80	5,366	7,520	1,002 82	32,054	38,274	7,153 65		
57 4 12 315 388	14 25 1 00 3 00 78 75 97 00				80 9 13 363 465	57 4 12 315 388	14 22 1 00 3 00 78 73 97 00		
204 1,592	40 80 318 40	. 69 28	38 57	514 28	7,337 2,236	4,061 1,592	555 08 318 40		
14,446 2,654 1,591 21 8,161	2,889 20 530 80 318 20 4 20 1,632 20				19,254 4,729 2,581 17 9,891	14,446 2,654 1,591 21 8,161	2,889 20 530 80 318 20 4 20 1,632 20		
28,669	5,733 80	6,928	3,857	514 28	46,045	32,526	6,248 08		
48 133,668	13 20 60,678 75	80	. 10	2 67	344 1,213,,575	58 133,668	15 87 60,678 75		
133,716	60,691 95	80	10	2 67	1,213,919	133,726	60,694 62		

2-3 EDWARD VII., A. 1903 No. 1.—General Statement

		TOTAL I	MPORTS.	
ARTICLES IMPORTED.	Countries.	Quantity.	Value.	
		Quarrorey.	vanue.	Quantity.
DUTIABLE GOODS—Con.		Galls.	\$	Galls.
Oils—Con. All other lubricating oils N.E.S	Great Britain	35,010 38	14,165 74	597 38
	Germany	601 666 6	95 464 2	601 666 6
	United States	244,183	80,281 95,081	$\frac{208,852}{210,760}$
0 10	Total			
2 Essential	Great Britain B.W. Indies China	952 5 3		644 5 3
	Germany	266 180 590	1,664 4,274	290 180 617
	Spain	$\begin{array}{c} 7 \\ 12 \\ 11,738 \end{array}$	65 168 73,420	$\begin{array}{c} 7 \\ 12 \\ 11,740 \end{array}$
	Total	13,753	93,591	13,498
3 All other oils, not elsewhere specified.	Great Britain China France	14,708 2,514 2 2	1,382 17	$\begin{array}{c} 663 \\ 2,514 \\ 2 \end{array}$
25	Germany Holland United States	110 44,195	15 72 15,087	$\begin{array}{c} 2\\110\\43,092\end{array}$
4 07 1 77 1 1 1 1 1 1	Total	61,531	22,933	46,383
4 Oiled silk and cloth, and tape or other textile, india-rubbered, flocked or coated, N.O.P	Great Britain France Germany United States	Sq. Yds. 34,827 109 584 176,532	14,001 56 295 57,900	Sq. Yds. 2,165 109 584 176,307
5 Oil cloth, enamelled carriage, floor, shel	Total	212,052	72,252	179,165
and table oil cloth, cork matting of carpets and linoleum	Great Britain	982,092	352,931 90	13,978 100
	Germany	2,053 87,621	1,186 23,614	2,053 86,066
	Total	1,071,866	377,821	102,197
6 Optical, philosophical and mathematical instruments, N.E.S	Great Britain Austria-Hungary		-17,034 916	
	France		129	
	Norway & Sweden Switzerland United States		128 7 138,846	
	Total		184,118	

ENTERED	FOR	НомЕ	CONSUMPTION.
---------	-----	------	--------------

neral Tari	ff.	Pre	eferential T	ariff.		Total.	
Value.	Duty.	Quantity.	Value.	Duty.	Quantity.	Value.	Duty Collected.
\$	\$ cts.	Gails.	8	\$ cts.	Galls.	\$ cts.	\$ cts
289	72 25	11,654	5,069	844 83	12,251	5,358	917 08
74 95	18 50			• • • • • • • • • • • • • • • • • • • •	38 601	74 95	18 5
464	23 75 116 00				666	464	23 75 116 00
2	50			• • • • • • • • • • • •	208,852	71,116	0 50 17,779 00
71,116	17,779 00						
72,040	18,010 00	11,654	5,069	844 83	222,414	77,109	18,854 8
6,303	630 30	308	3,374	225 04	952	9,677	855 3
55 9	5 50 90				5 3	55	5 5 0 9
4,315	431 50				290	4,315	431 50
1,664 4,184	166 40 418 40				180 617	1,664 4,184	166 40 418 40
65	6 50				7	65	6 5
168	16 80				$\frac{12}{11,740}$	168	16 80
73,504	7,350 40					73,504	7,350 40
90,267	9,026 70	308	3,374	225 04	13,806	93,641	9,251 7
405	81 00	14,474	5,978	797 15	15,137	6,383	878 1
1,382	276 40				2,514	1,382	276 4
17 15	3 40 3 00			• • • • • • • • • • • • • • • • • • • •	2	17 15	3 40
72	14 40				110	72	14 4
14,479	2,895 80				43,092	14,479	2,895 8
16,370	3,274 00	14,474	5,978	797 15	60,857	22,348	4,071 1
		Sq. Yds.			Sq. Yds.		
850	255 00	32,445	13,228	2,645 13	34,610	14,078	2,900 13
56 295	16 80 88 50				109 584	56 295	16 80 88 50
57,765	17,329 50				176,307	57,765	17,329 5
58,966	17,689 80	32,445	13,228	2,645 13	211,610	72,194	20,334 9
5,439	1,631 70	969,988	347,528	69,505 60	983,966	352,967	71,137 30
90	27 00 355 80				100	90	27 00
1,186 $22,944$	6,883 20				2,053 86,066	1,186 22,944	355 80 6,883 20
29,659	8,897 70	969,988	347,528	69,505 60	1,072,185	377,187	78,403 30
9.700	0.45 50		10.610	2 201 22		15.000	0.140.00
3,790 916	947 50 229 00		13,210	2,201 88		17,000 916	3,149 38 229 00
15,299	3.824 75					15,299	3,824 7
11,305 91	2,826 25 22 75 32 00					11,305 91	2.826 2
128	32 00					128	22 73 32 00
138,838	1 75 34,709 50					138,838	1 78 34,709 50
170,374	42,593 50		13,210	2,201 88		183,584	44,795 38

2-3 EDWARD VII., A. 1903 No. 1.—General Statement

		Тотал І	MPORTS.	
ARTICLES IMPORTED.	Countries.			
•		Quantity.	Value.	Quantity.
DUTIABLE GOODS—Con.			s	
Optical instruments, &c.—Con.	Great Britain		1,033	
1 Spectacles and eye-glasses	France Germany		1,717 1,392	
	United Štates Total		5,088 9,230	
2 Spectacles and eye-glasses, frames and				
metal parts of	France			
	United States			
	Total		43,709	
3 Packages			71	
	British Guiana British West Indies.		2,879	
			58 5	
	Belgium		870 750 312	
	Cuba		9,893 -16	
	Denmark		13	
	France French Africa		103,812	
	Greece		18,120 9,462 126,336	
	Italy Japan		3,496 19	
	Norway and Sweden. Portugal Spain		32	
	St. Pierre Switzerland		98 133	
	Turkey United States			
Paints and colours: 4 Brocade and bronze powders and gold	Total			
liquid paint	Great Britain Austria-Hungary France		2,109	
	Germany United States		24.178	
	Total		42,964	

OF IMPORTS—Continued.

ENTERED FOR E	IOME C	ONSUMPTION.
---------------	--------	-------------

81 24 30 952 190 40 1,033 214 7 1,717 515 10 1,717 515 1 1,392 417 60 1,392 417 6 5,088 1,526 40 5,088 1,526 4 8,278 2,483 40 952 190 40 9,230 2,673 8 1,852 370 40 1,852 370 4 344 68 80 344 68 8 41,512 8,302 40 41,512 8,302 4 43,709 8,741 80 43,709 8,741 8 188,771 37,754 20 18,292 2,439 37 207,063 40,193 5 68 13 60 68 13 6 2,050 410 00 2,050 410 0 1,307 261 40 258 34 40 1,565 295 57 11 40 57 11 4 93 18 60 93 18 6	neral Tariff	•	Pre	eferential I	Cariff.		Total.		
S	Value.	Duty.	Quantity.	Value.	Duty.	Quantity.	Value.	Duty Collected.	
1,717	s	\$ cts.		\$	\$ cts.		8	\$ (cts
1,717	81	24 30		952	190 40		1 033	914	76
5,088 1,526 40 5,088 1,526 48 8,278 2,483 40 952 190 40 9,230 2,673 8 1 0 20 1 1 0 2 370 49 344 68 8 344 68 8 344 68 8 344 68 8 41,512 8,302 40 41,512 8,302 4 41,1512 8,302 4 41,1512 8,302 4 41,1512 8,302 4 41,1512 8,302 4 41,1512 8,302 4 41,1512 8,302 4 41,1512 8,302 4 41,1512 8,302 4 41,1512 8,302 4 41,1512 8,302 4 41,1512 8,302 4 41,1512 8,302 4 41,1512 8,302 4 41,1512 8,302 4 41,1512 8,302 4 41,1512 8,302 4 41,1512 8,302 4	1,717	515 10					1,717	515	10
8,278 2,483 40 952 190 40 9,230 2,673 8 1 0 29 1,852 370 40 1,852 370 40 344 68 80 344 68 8 41,512 8,302 40 41,512 8,302 40 41,512 8,302 40 41,512 8,302 40 43,709 8,741 80 43,709 8,741 80 43,709 8,741 80 68 13 60 68 13 60 68 13 60 68 13 60 68 13 60 68 13 60 68 13 60 68 13 60 68 13 60 4,181 557 47 4,187 558 6 68 13 60 1,307 261 40 258 34 40 1,565 258 5 157 11 40 1,565 258 8 18 60 93 18 60 93 18 60 1,565 258 8 18 60 1,565 258 8 18 60 1,565 25 8 18 60 1,565 25 8 18 60 1,565 25 8 18 60 1,565 18 8 18 60 1,565 18 8 18 60 1,565 18 8 18 60 1,565 18 8 18 60 1,565 18 8							1,392		
1, 1 0 20					100.40				_
1,852 370 40 1,852 370 44 68 80 344 68 80 344 68 80 41,512 8,302 40 43,709 8,741 80 43,709 8,741 80 43,709 8,741 80 188,771 37,754 20 18,292 2,439 37 207,063 40,103 56 68 13 66 68 13 66 68 13 66 13 68 13 68 13 68 14 181 557 47 4,187 558 6 68 13 60 2,050 410 0 1,565 295 8 41 0 1,565 295 8 41 0 1,565 295 8 41 0 1,565 295 8 11 0 1,565 295 8 18 60 57 11 4 1,565 295 8 18 60 57 11 4 1,565 295 8 18 60 57 11 4 1,565 295 8 18 60 57 11 4 11 43 20 766 57 11 4 18 60 57 11 4 18 60 57 11 4 18 32 60 785 157 60 765 15 70 785 157 60 785 157 60 785 157 60 785	8,278	2,483 40	*****	9.02	190 40		9,230	2,673	80
1,852 370 40 1,852 370 44 68 80 344 68 80 344 68 80 41,512 8,302 40 43,709 8,741 80 43,709 8,741 80 43,709 8,741 80 188,771 37,754 20 18,292 2,439 37 207,063 40,103 58 68 13 60 68 13 60 68 13 66 68 13 60 2,050 410 00 2,050 410 00 2,050 410 00 2,050 410 00 1,565 295 8 57 11 40 2,050 410 00 1,565 295 8 18 60 93 18 60 93 18 60 18 60									
344 68 80 41,512 8,302 40 41,512 8,302 4 43,709 8,741 80 43,709 8,741 8 188,771 37,754 20 18,292 2,439 37 207,063 40,193 5 68 13 60 68 13 60 68 13 60 2,050 410 0c 4,181 557 47 4,187 558 6 2,050 440 258 34 40 1,565 295 8 57 11 40 57 11 4 57 11 4 93 18 60 93 18 6 57 11 4 93 18 60 75 11 4 143 20 716 143 20 716 143 20 716 143 20 716 143 20 716 143 20 716 143 20 716 143 20 72 20 20 10,160 2,032 00 10,160 2,032 00 10,160 2,032 00 10,160 2,032 00 10,160 2,032 00 10,160 2,032 00 10,160 2,032 00 10,160 2,032 00 10,190 2,032 00 10,190 2,032 00 10,190	1 859					• • • • • • • •	1 852		
188,771	344							68	80
188,771 37,754 20 18,292 2,439 37 207,063 40,193 5 68 13 60 68 13 6 2,050 410 0 2,050 410 0 1,307 261 40 258 34 40 1,565 295 8 57 11 40 57 11 40 57 11 40 93 18 60 93 18 60 716 143 20 716 143 2 785 157 0c 765 157 17 46 312 62 40 716 143 2 10,160 2,032 00 10,160 2,032 0 11,2 24 0 12 24 10,160 2,032 00 10,160 2,032 0 12 2 40 12 2 4 3 0 60 3 0 6 13 2 60 13 2 6 2 0 40 2 2 4 97,125 19,425 00 31 6 2 31 6 20 31 6 2 16,715 3,313 00 9 9,197 1,839 40 137,540 27,508 00 36,40 72,608 0 360 120 0	41,512	8,302 40					41,512	8,302	4(
68 13 60 4,181 557 47 4,187 558 6 2,050 410 06 2,050 410 0 1,307 261 40 258 34 40 1,565 295 8 57 11 40 57 11 40 57 11 40 93 18 60 93 18 60 57 11 40 93 18 60 93 18 60 51 10 60 51 10 716 143 20 716 143 20 716 143 20 785 157 60 312 62 40 312 62 4 312 62 4 110,160 2,032 00 10,160 2,032 0 16 32 2 12 22 40 12 22 40 12 22 2 40 12 22 2 40 12 22 2 40 12 22 2 40 40 97,125 19,425 00 31 62 0 31 62 0 31 62 0 31 62 0 31 62 0 31 62 0 31 62 0 31 62 0 40 497,125 19,425 00 9,197 135 19,425 00 31 62 0 31 62 0 31 62 0 40 497,125 19,425 00 31 62 0 31 62 0 40 497,125 19,425 00 31 62 0 31 62 0 31 62 0 31 62 0 31 62 0 31 62 0 31 62 0 31 62 0 31 62 0 31 62 0 31	43,709	8,741 80					43,709	8,741	80
68 13 60 4,181 557 47 4,187 558 6 2,050 410 06 2,050 410 0 1,307 261 40 258 34 40 1,565 295 8 57 11 40 57 11 40 57 11 40 93 18 60 93 18 60 57 11 40 93 18 60 93 18 60 51 10 60 51 10 716 143 20 716 143 20 716 143 20 785 157 60 312 62 40 312 62 4 312 62 4 110,160 2,032 00 10,160 2,032 0 16 32 2 12 22 40 12 22 40 12 22 2 40 12 22 2 40 12 22 2 40 12 22 2 40 40 97,125 19,425 00 31 62 0 31 62 0 31 62 0 31 62 0 31 62 0 31 62 0 31 62 0 31 62 0 40 497,125 19,425 00 9,197 135 19,425 00 31 62 0 31 62 0 31 62 0 40 497,125 19,425 00 31 62 0 31 62 0 40 497,125 19,425 00 31 62 0 31 62 0 31 62 0 31 62 0 31 62 0 31 62 0 31 62 0 31 62 0 31 62 0 31 62 0 31	100 771	97 754 90		10 900	9 490 97		10" OC9	40 102	5'
6				10,202	2, 10.7 01		207,003		
$ \begin{array}{c ccccccccccccccccccccccccccccccccccc$		1 20		4,181	557 47			558	67
$\begin{array}{c ccccccccccccccccccccccccccccccccccc$				950	31.40		2,050		
$\begin{array}{c ccccccccccccccccccccccccccccccccccc$							57		
$ \begin{array}{c ccccccccccccccccccccccccccccccccccc$	93	18 60						18	60
$\begin{array}{cccccccccccccccccccccccccccccccccccc$		1 00							
$ \begin{array}{c ccccccccccccccccccccccccccccccccccc$		143 20 157 00	****						
$\begin{array}{c ccccccccccccccccccccccccccccccccccc$									
$ \begin{array}{c ccccccccccccccccccccccccccccccccccc$								2,032	00
$ \begin{array}{c ccccccccccccccccccccccccccccccccccc$		3 20				*** ******		3	20
$ \begin{array}{c ccccccccccccccccccccccccccccccccccc$		0 60		*****				0	60
$\begin{array}{c ccccccccccccccccccccccccccccccccccc$							13	2	60
$\begin{array}{c ccccccccccccccccccccccccccccccccccc$			• • • • • • • • • • •						
$\begin{array}{c ccccccccccccccccccccccccccccccccccc$	31,123						37,125		
$\begin{array}{c ccccccccccccccccccccccccccccccccccc$	16,715	3,343 00					16,715	3,343	00
$ \begin{array}{c ccccccccccccccccccccccccccccccccccc$		1,839 40	• • • • • • • • •				9,197	1,839	40
$\begin{array}{c ccccccccccccccccccccccccccccccccccc$	137,340						600		
$\begin{array}{cccccccccccccccccccccccccccccccccccc$	3,640	728 00					3,640	728	00
$\begin{array}{cccccccccccccccccccccccccccccccccccc$		3 80			• • • • • • • • • • • • • • • • • • • •				
$\begin{array}{c ccccccccccccccccccccccccccccccccccc$		4 60							
81 16 20 81 16 21 133 26 60 133 26 60 1,190 238 00 1,190 238 0 178,176 35,635 20 178,176 35,635 2 674,503 134,900 60 22,731 3,031 24 697,234 137,931 8 1,019 254 75 1,521 303 51 2,840 558 2 2,109 527 25 2,109 527 2 361 90 25 361 90 25 24,178 6,044 50 24,178 6,044 50	25,645	5,129 00					25,645	5,129	00
$\begin{array}{c ccccccccccccccccccccccccccccccccccc$		16 20 26 Co							
$\begin{array}{c ccccccccccccccccccccccccccccccccccc$		238 00						238	00
$\begin{array}{cccccccccccccccccccccccccccccccccccc$							178,176	35,635	20
2,109 527 25 2,109 527 25 361 90 25 361 90 25 24,178 6,044 50 24,178 6,044 50	674,503	134,900 60		22,731	3,031 24		697,234	137,931	84
2,109 527 25 2,109 527 25 361 90 25 361 90 25 24,178 6,044 50 24,178 6,044 50	1,019	254 75		1,521	303 51		2,840	558	26
24,178	2,109	527 25					2,109	527	25
13,476 3,369 00 13,476 3,369 00	361	6.044.50					361		
	13,476						13,476		
41,143 10,285 75 1,821 303 51 42,964 10,589 20	11 149	10 995 75		1 001	202 51		49.064	10 500	20

2-3 EDWARD VII., A. 1903 No. 1.—GENERAL STATEMENT

		TOTAL I	MPORTS.	
Articles Imported.	Countries.	Quantity.	Value.	Quantity.
DUTIABLE GOODS—Con.			\$	
Paints and colours—Con. Colours, dry, N.E.S	Great Britain Belgium	Lbs. 166,216 132	14,070	Lbs. 934 132
	China France. Germany. Switzerland. United States.	20 35,284 96,524 53 925,629	$ \begin{array}{r} 1\\416\\5,567\\65\\53,047 \end{array} $	20 35,284 96,524 53
	Total	1,223,858	73,173	$\frac{929,440}{1,062,387}$
2 Colours and paints pulped or ground in oil or other liquids, and all liquid, prepared or ready-mixed paints, N.				
E.S	Great Britain. Belgium France Germany Holland United States.	498,206 180 3,067 11,423 340 1,919,754	32,567 186 559 1,290 40 110,766	13,942 180 3,067 11,423 340 1,817,479
	Total	2,422,970	145,408	1,846,431
3 Dry white and red lead, orange mineral and zinc white	Great Britain. Newfoundland Belgium France. Germany Holland. United States.	3,552,848 212,001 532,006 1,360 5,148,368 270,274 5,895,174	124,059 4,979 19,311 30 190,086 8,618 256,538	233,701 212,001 532,006 1,360 5,158,368 270,274 5,917,174
	Total	15,612,031	603,621	12,324,884
4 Ochres, ochrey earths and raw siennas.	Great Britain France Germany Italy United States	146,632 331,248 52,542 1,394 446,279	1,533 2,763 695 25 3,966	59,976 331,248 52,542 1,394 446,279
	Total	978,095	8,982	891,439
Oxides, fire proofs, umbers and burnt siennas, N.E.S.	Great Britain China Germany Italy United States	798,242 200 76,215 10,032 665,159	12,793 18 1,712 143 10,232	188,390 200 76,215 10,032 665,159
6 Paints, ground or mixed in, or with,	Total	1,549,848	24,898	939,996
either japan, varnish, lacquers, liquid dryers, collodion, oil finish or oil varnish		672 800 65,971	32 175 5,017	800 65,971
	Total	67,443	5,224	66,771

of Imports—Continued.

ENTERED FOR H	HOME (Consu	MPTION.
---------------	--------	-------	---------

eneral Tariff		Pre	eferential T	ariff.		Total.		
Value.	Duty.	Quantity.	Value.	Duty.	Quantity.	Value.	Duty Collected.	-
\$	\$ cts.	Lbs.	8	\$ cts.	Lbs.	\$	\$ cts	s.
183	36 60	162,242	13,816	1,842 23	163,176	13,999	1,878 8	
7	1 40 0 20	• • • • • • • •			132	7	$\begin{array}{c} 1 & 4 \\ 0 & 2 \end{array}$	50 fo
416	83 20				35,284	416	83 2	20
5,567 65	1,113 40 13 00				96,524	5,567 65	1,113 4 13 0	
53,375	10,675 00				929,440	53,375	10,675 0	
59,614	11,922 80	162,242	13,816	1,842 23	1,224,629	73,430	13,765 0)3
1,277 186	319 25 46 50	461,411	30,448	5,074 94	475,853 180	31,725 186	5,394 1 46 5	
559	139 75				3,067	559	139 7	Ö
1,250	322 50 10 00				11,423 340	1,290	322 5 10 0	00
110,731	27,682 75				1,817,479	110,731	27,682 7	Ö
114,083	28,520 75	461,411	30,448	5,074,94	2,307,842	144,531	33,595 6	39
8,538 4,979 19,311	426 90 248 95 965 55	3,259,280	114,351	3,811 82	3,492,981 212,001 532,006 1,360 5,158,368	122,889 4,979 19,311	4,238 7 248 9 965 5)5 55
30	1 50 9,504 30				1,360	190,086	9,504 3	0
190,086 8,618	430 90				270,274 5,917,174	8,618	430 9	90
257,669	12,883 45				5,917,174	257,689	12,883 4	5
489,231	24,461 55	3,259,280	114,351	3,811 82	15,584,164	603,582	28,273 3	57
584 2,763 695 25	116 80 552 60 139 00 5 00	86,656	949	126 54	146,632 331,248 52,542 1,394	1,533 2,763 695 25	243 3 552 6 139 0 5 0	00 00 00
3,966	793 20		•••		446,279	3,966	793 2	20
8,033	1,606 60	86,656	949	126 54	978,095	8,982	1,733 1	4
2,230	557 50	612,652	10,592	1,765 44	801,042	12,822	2,322 9	
18 1,712	4 50 428 00	****			200 76,215	18 1,712	$\begin{array}{c} 4 \ 5 \\ 428 \ 0 \end{array}$	
143	35 75				10,032	143	35 7	5
10,232	2,558 00			**********	665,159	10,232	2,558 0	0
14,335	3,583 75	612,652	10,592	1,765 44	1,552,648	24,927	5,349 1	9
	43 75	672	32	5 33	672	32	5 3	33
175 5,017	$\frac{43}{1,254}$ $\frac{75}{25}$				800 65,971	175 5,017	$\begin{array}{c} 43\ 7 \\ 1,254\ 2 \end{array}$	
								_
5,192	1,298 00	672	32	5 33	67,443	5,224	1,303 3	N

2-3 EDWARD VII., A. 1903 No. 1.—GENERAL STATEMENT

		•	TOTAL I	MPORTS.	•
	ARTICLES IMPORTED.	Countries.	Quantity.	Value.	
					Quantity.
	DUTIABLE GOODS—Con. Paints and colours—Con.		Lbs.	\$	Lbs.
1	Paints and colours, and rough stuff and fillers, anti-corrosive and anti-fouling paints commonly used for ships' hulls, N.E.S.	Great Britain.	84,057	6,644	760
		United States	309,371	12,370	313,734
		Total	393,428	19,014	314,494
2	Paris green, dry	Great Britain United States.	400,917 253,268	50,310 30,508	60,710 254,168
		Total	654,185	80,818	314,878
3	Paints and colours ground in spirits, and all spirit varnishes and lacquers	Great Britain. France. Germany. United States.	Galls. 31 4 3 669	86 40 12 1,996	Galls. 1 4 1 672
		Total	707	2,134	678
			Lbs.		Lbs.
4		Great Britain Italy United States	5,610 50 $149,678$	69 4 2,542	56 149,678
5	Paper, and manufactures of, not otherwise specified, viz.: Albumenized and other papers and films chemically prepared for photographers'	Total	155,338	2,615	149,728
	use	Germany		4,695 560 100,084	
		Total		105,339	
6	Bags or sacks, printed or not			2,009	
		Germany United States		92: 27,301	
		Total		30,245	
7	Cards for playing	Great Britain	Packs. 23,100	3,489	Packs. 2,640 144
		Japan. United States	1,200 364,054	29 35,192	1,200
		Total	388,498	38,711	376,298
2	Calendered, including writing and note paper, ruled	Great Britain China		2,912 44 230	
		United States		5,385	
		Total		8,571	

SESSIONAL PAPER No. 11
of Imports—Continued.

neral Tariff		Pr	eferential I	Tariff.	Total.		
Value.	Duty.	Quantity.	Value.	Duty.	Quantity.	Value.	Duty Collected.
8	\$ cts.	Lbs.	\$	\$ cts.	Lbs.	\$	\$ cts.
		-					
53 12,868	15 25 3,217 00	78,951	5,717	952 86	79,711 313,734	5,770 12,868	966 11 3,217 00
12,921	3,230 25	78,951	5,717	952 86	393,445	18,638	4,183 11
6,847 30,508	084 70 3,050 80	340,207	43,463	2,897 53	400,917 254,168	50,310 30,508	3,582 23 3,050 80
37,355	3,735 50	340,207	43,463	2,897 53	655,085	80,818	6,633 03
4 40 16 2,006	1 12 4 50 1 12 756 00	Galls.	82	22 50	Galls. 31 4 1 672	86 40 16 2,006	23 62 4 50 1 12 756 00
2,066	762 74	30	82	22 50	708	2,148	785 24
2,542	0 80 508 40	Lbs. 5,610	69	9 20	Lbs. 5,610 50 149,678	69 4 2,542	9 20 0 80 508 40
2,546	509 20	5,610	69	9 20	155,338	2,615	518 40
487 560 100,084	146 10 168 00 30,025 20		4,202	840 40		4,689 560 100,084	986 50 168 00 30,025 20
101,131	30,339 30		4,202	840 40		105,333	31,179 70
1,918 61 923 27,303	479 50 15 25 230 75 6,825 75		91	15 19		2,009 61 923 27,303	494 69 15 25 230 75 6,825 75
30,205	7,551 25		91	15 19		30,296	7,566 44
233 1 29 35,771	158 40 8 64 72 00 22,338 84	Packs. 18,120	3,065	724 62	Packs. 20,760 144 1,200 372,314	3,298 1 29 35,771	883 02 8 64 72 00 22,338 84
36,034	22,577 88	18,120	3,065	724 62	394,418	39,099	23,302 50
116 44 230 5,385	40 60 15 40 80 50 1,884 75		2,796	652 43		2,912 44 230 5,385	693 03 15 40 80 50 1,884 75
5,775	2,021 25		2,796	652 43		8,571	2,673 68

2-3 EDWARD VI., A. 1903 No. 1.—GENERAL STATEMENT

			TOTAL I	MPORTS.	
A Company of the Comp	ARTICLES IMPORTED	Countries.	Quantity.	Value.	Quantity.
	DUTIABLE GOODS—Con.			\$	
P		Great BritainBelgiumFrance: GermanyUnited States		17	
		Total			
2	Envelopes	Great Britain	M. 5,732 20 218 666 4 6 23,539	8,314 4 404 897 16 12 21,767	M. 153 20 218 666 4 6 23,541
		Total	30,185	31,414	24,608
3	Paper, felt or straw board, tarred	Great Britain		$ \begin{array}{r} 2,477 \\ 2 \\ 41,017 \\ \hline 43,496 \end{array} $	
4	,, not tarred	United States		3,393	
5	Hangings or wall paper	Great Britain France. Germany Japan United States	Rolls 8 yds. 55,971 3,348 4,438 838 2,589,117	894	4,438
	,	Total	2,653,707	191,721	2,581,052
6	Borders and bordering	United States	25,860	2,509	25,860
7	Leather board, leatheroid and manufac- tures of	Great Britain United States		15 19,844	
W 71 1 100		Total		19,859	
8	Mill board, not straw board	Great Britain. France. United States		2,778 2,084 17,480	
	20 101	Total		22,342	
9	Union collar cloth paper, in rolls or sheets, not glossed or finished			4 2,717	
.0	Union collar cloth paper, in rolls or sheets, glossed or finished			154	

SESSIONAL PAPER No. 11

of Imports—Continued.

ENTERED FOR	HOME	CONSUMPTION.
-------------	------	--------------

Duty. \$ cts. 339 50 5 95 10 15 667 80 13,163 50	Quantity.	Value. \$	Duty.	Quantity.	Value.	Duty Collected.	
339 50 5 95 10 15 667 80 13,163 50			\$ cts.		\$		
5 95 10 15 667 80 13,163 50		1,897				- \$ e	ts.
667 80 13,163 50			442 73		2,867 17		95
14 100 00					1,908 37,610	10 667 13,163	
14,186 90		1,897	442 73		42,431	14,629	63
52 50 1 40	M. 5,579	8,164	1,905 13	M. 5,732 20	8,314	1,957	63 40
141 40 313 95 5 60				218 666 4	404 897 16	141 313	40
4 20 7,619 15				23,541	21,769	4	20
8,138 20	5,579	8,164	1,905 13	30,187	31,416	10,043	33
590 25 50 10 254 25		76	12 67		2,437	0	50
		76	12 67		43,456		
848 25					3,393	848	25
292 95 647 50	Rolls 8 yds 51,570	11,006	2,568 10	Rolls 8 yds. 57,791 3,348	11,843 1,850		
312 90 499 45 61,764 15				4,438 868 2,569,177	894 1,427 176,469	312 499	90 45
63,516 95	54,570	11,006	2,568 10	2,635,622	192,483	66,085	05
878 15				25,860	2,509	878	15
3 75 4,961 00					15 19,844		75 00
4,964 75					19,859	4,964	75
134 70 208 40 1,748 00	• • • • • • • • •	1,431	95 41		2,778 2,084 17,480	208	40
2,091 10		1,431	95 41		22,342	2,186	51
407 55			t		2,717	. 407	55
30 80			•		154	30	80
	1 40 141 40 141 40 313 95 5 60 4 20 7,619 15 8,138 20 590 25 50 10,254 25 10,845 00 848 25 292 95 647 50 312 90 499 45 61,764 15 63,516 95 878 15 4,961 00 4,964 75 134 70 208 40 1,748 00 2,091 10 407 55	1 40 141 40 141 40 313 95 5 60 4 20 7,619 15 8,138 20 5,579 590 25 50 10,254 25 10,845 00 848 25 292 95 647 50 312 90 499 45 61,764 15 63,516 95 54,570 878 15 3 75 4,961 00 4,964 75 134 70 208 40 1,748 00 2,091 10 407 55 30 80	1 40 141 40 313 95 5 60 4 20 7,619 15 8,138 20 5,579 8,164 590 25 50 10,254 25 10,845 00 76 848 25 Rolls 8 yds 54,570 11,006 312 90 499 45 61,764 15 63,516 95 54,570 11,006 878 15 3 75 4,961 00 4,964 75 134 70 208 40 1,748 00 2,091 10 1,431 407 55 30 80	1 40 141 40 313 95 5 60 4 20 7,619 15 8,138 20 5,579 8,164 1,905 13 590 25 50 10,254 25 10,845 00 76 12 67 848 25 Rolls 8 yds 51,570 11,006 2,568 10 312 90 499 45 61,764 15 63,516 95 54,570 11,006 2,568 10 878 15 878 15 134 70 208 40 1,748 00 2,091 10 1,431 95 41 407 55 30 80	1 40 141 40 1313 95 218 313 95 5 60 4 20 7,619 15 23,541 8,138 20 5,579 8,164 1,905 13 30,187 590 25 50 10,254 25 76 12 67 10,845 00 76 12 67 848 25 292 95 51,570 11,006 2,568 10 3,348 3,132 90 3,499 45 61,764 15 868 2,569,177 63,516 95 54,570 11,006 2,568 10 2,635,622 878 15 878 15 25,860 134 70 3,48 40 40 1,748 00 1,431 95 41 2,091 10 1,431 95 41 407 55 407 55 30 80	1 40 141 40 20 4 40 313 95 666 897 4 16 404 406 12 666 897 4 16 404 406 12 666 897 16 420 23,541 21,769 23,541 21,769 8,188 20 5,579 8,164 1,905 13 30,187 31,416 30,187 31,416 30,187 31,416 30,187 31,416 31,416 30,187 31,416 3	1 40 141 40 20 4 141 313 95 666 897 313 5 60 4 20 6 12 7 7,619 15 23,541 21,769 7,619 8,138 20 5,579 8,164 1,905 13 30,187 31,416 10,043 590 25 76 12 67 2,437 602 0 10,254 25 41,017 10,254 10,857 848 25 3,393 848 292 95 54,570 11,006 2,568 10 57,791 11,433 2,861 647 50 3,348 1,850 4,438 894 312 49 45

2-3 EDWARD VII., A. 1903 No. 1.—General Statement

	1		1	
		TOTAL I	MPORTS.	
ARTICLES IMPORTED.	Countries.	Quantity.	Value.	
		Quantity.	v totaes	Quantity.
DUTIABLE GOODS—Con.			\$	
Paper and manufactures of—Con. Papeteries, pads not printed, papier maché ware, and manufactures of				
paper, N.E.S	Great Britain Hong Kong Austria-Hungary		64	
	BelgiumChinaFrance		4,625 814	
	GermanyHollandItaly		33,385 3	
	Japan Spain St. Pierre		1,992 7	
	United States		337,885	
2 Printing paper, costing not more 2½ cts.	Great Britain United States	Lbs. 1,671	93	Lbs.
	Total	186,655	3,856	186,655
3 Printing paper, N.E.S	Great Britain	1,470,261 801	87,049 37	10,447 801
	France GermanyJapan	350 24,637 2,110	30 1,567 361	350 46,087 2,110
	United States	4,462,766 5,960,925	$\frac{210,526}{299,570}$	4,497,528
4 Ruled, border and coated and boxed papers	Great Britain			
	Belgium France Germany Holland		627	
•			29,443	
5 Straw boards, in sheets or rolls,	Great Britain Germany United States	11,557 300 412,369	191 17 7,571	11,200 300 412,369
V = - 62-	Total	424,226	7,779	423,869
6 Wrapping	Great Britain China France	31,274 1,809 350	1,880 70 11	
	Germany United States	13,493 772,475	882 31,566	13,493
	Total	819,401	34,409	793,888

OF IMPORTS—Continued.

ENTERED FO	R HOME	CONSUMPTION.
------------	--------	--------------

General Tarif	ff.	Pre	eferential T	ariff.		Total.		
Value.	Duty.	Quantity.	Value.	Duty.	Quantity.	Value.	Duty Collected.	-
s	\$ cts.		\$	\$ cts.		\$	\$ cts	S.
a more constitution of the					•			
4,335 64	1,517 25 22 40		83,035	19,375 69		87,370 64	20,892 9 22 4	
845 4,625	295 75 1,618 75					845 4,625	295 7 1,618 7	5
837 4,714	292 95 1,649 90					837 4,714	292 9 1,649 9	05
33,925	11,873 75					33,925	11,873 7	75
3 14	1 05 4 90					3 14	1 0	00
2,126	744 10 2 45					2,126	744 1 2 4 2 4	15
333,931	2 45 116,875 85					333,931	116,875 8	15 35
385,433	134,901 55		83,035	19,375 69		468,468	154,277 2	-
		Lbs.			Lbs.			
3,856	578 40	1,671	93	9 30	1,671 186,655	93 3,856	9 3 578 4	
3,856	578 40	1,671	93	9 30	188,326	3,949	587 7	0
898	224 50	1,470,178	86,077	14,346 46	1,480,625	86,975	14,570 9	96
37 30	9 25 7 50				801 350	37 30	9 2	25
2,669	667 25				46,087	2,669	667 2	25
361 211,480	90 25 52,870 00				2,110 4,497,528	361 211,480	90 2 52,870 0	00
215,475	53,868 75	1,470,178	86,077	14,346 46	6,027,501	301,552	68,215 2	21
134	46 90		13,458	3,140 35		13,592	3,187 2	5
6,759	2,365 65 219 45					6.759	2,365 6	5
627 2,986	1,045 10					627 2,986	219 4 1,045 1	0
122 29,443	42 70 10,305 05					122 29,443	42 7 10,305 0	5
40,071	14,024 85		13,458	3,140 35		53,529	17,165 2	20
158	39 50	357	33	5 50	11,557	191	45 0	0
7,571	1,892 75				300 412,369	7,571	1,892 7	5
7,746	1,936 50	357	33	5 50	424,226	7,779	1,942 0	-
412	103 00	23,013	1,468	244 70	31,274	1,880	347 7	0
70 11	17 50				1,809	70	17 5	0
882	2 75 220 50				350 13,493	882	2 7 220 5	0
31,455	7,863 75			,	769,975	31,455	7,863 7	-
32,830	8,207 50	23,013	1,468	244 70	816,901	34,298	8,452 2	20

2-3 EDWARD VII., A. 1903 No. 1.—General Statement

		TOTAL I	MPORTS.	AND DESCRIPTION OF THE PERSON
ARTICLES IMPORTED.	COUNTRIES.	Quantity.	Value.	Quantity.
DUTIABLE GOODS—Con.			\$.	
Paper and manufactures of—Con. All kinds, N.E.S	Great Britain		129,561	
	Austria-Hungary Belgium			
	China		47	
1 5	France Germany			
	Holland		1,053	
- 1	Italy Japan		$\frac{277}{2,505}$	
	Switzerland		12	
	United States		361,731	• • • • • • • • • • • • • • • • • • • •
	Total		528,994	
		Lbs.		Lbs.
2 Paraffine wax	Great Britain China	23,830	1,569 14	
	United States	202,026	11,167	202,026
	Total	225,885	12,750	202,055
	200021111111111111111111111111111111111			
3 Pencils, lead, in wood or otherwise	Great Britain		14,859	
•	France		876	
	Germany		26,762	
	United States		63 162	
	Total		105,662	
4 Pens, penholders and rulers, of all kinds.	Great Britain		22.036	• • • • • • • • • • •
, ,	Austria-Hungary		78	
	China France		1,025	
	Japan			
Perfumery, non-alcoholic, viz.: 5 Hair oil, tooth and other powders and washes, pomatums, pastes, and all		•••••	85,944	
other perfumed preparations N.O.P., used for the hair, mouth or skin	Great Britain Hong Kong		9,023	• • • • • • • • • • • • • • • • • • • •
'	China		6	
-	France			
	Japan		- 2	
	United States	••••••	34,483	
	.Total		57,028	
e Di Li i i i i	C . P. L	Sq. ft.	2.00	Sq. ft.
6 Photographic dryplates	Great Britain France	36,485	8,881	100· 1,657
	Germany	1,300	• 134	
	United States	166,784	35,351	166,784

OF IMPORTS—Continued.

eneral Tari	ff.	Pre	ferential Ta	ariff.		Total.		
Value.	Duty.	Quantity.	Value.	Duty.	Quantity.	Value.	Duty Collected.	
\$	\$ ets.		\$	\$ ets.	•	\$	\$ c	ts.
9,380 176 7,537	2,345 00 44 00 1,884 25		121,049	20,175 58		130,429 176 7,537	22,520 44 1.884	00
66 5,264 22,295 1,053	16 50 1,316 00 5,573 75 263 25					66 5,264 -22,295 1,053	1,884 16 1,316 5,573 263	60
2,505 2,505 12 362,538	69 25 626 25 3 00 90,634 50	• • • • • • • • •				277 2,505 12 362,538	69 626	$\frac{25}{25}$
411,103	102,775 75		121,049	20,175 58		532,152	122,951	
14 11,167	4 20 3,350 10	Lbs. 23,830	1,569	313 80	Lbs. 23,830 29 202,026	1,569 14 11,167	313 4 3,350	20
11,181	3,354 30	23,830	1,569	313 80	225,885	12,750	-3,668	10
11,981 1,142 26,705	2,995 25 285 50 6,676 25		2,858	476 47		. 14,839 1,142 26,705	3,471 285 6,676	50
63,077	0 75 15,769 25					63,077	15,769	25
102,908	25,727 00		2,858	476 47		105,766	26,203	47
1,268 78 11 1,025 2,784	317 00 19 50 2 75 256 25 696 00		20,770	3,461 93		22,038 78 11 1,025 2,784	256 696	50 75 25 00
59,898	0 25 14,974 50					59,898	$0 \\ 14,974$	25
65,065	16,266 25		20,770	3,461 93		85,835	19,728	18
900 1 6	0 30		8,068	1,613 60		· 8,968		60 30 80
13,703 142	4,110 90					13,703 142	4,110 42	90
34,007	10,202 10					34,007	10,202	10
48,761	14,628 30		8,068	1,613 60		56,829	16,241	90
44 576		Sq. ft. 36,385	8,837	1,767 40	Sq. ft. 36,485 1,657	8,881 576	1,780 172	60 80
35,351	10,605 30				166,784	35,351	10,605	30
35,971	10,791 30	36,385	8,837	1,767 40	204,926	44,808	12,558	70

2-3 EDWARD VII., A. 1903 No. 1.—GENERAL STATEMENT

		TOTAL I	MPORTS.	
ARTICLES IMPORTED.	COUNTRIES.	Quantity.	Value.	
			1	Quantity.
DUTIABLE GOODS—Con.			. \$	
1 Picture and photograph frames of any	Crost Pritain		0 005	6
material	B. E. Indies Austria-Hungary			
	Belgium		21	
	Germany		9,471	• • • • • • • • • • • • • • • • • • • •
	Holland		28 30 11	
	Switzerland United States		1	
	Total		74,947	
		G 11		O 22
2 Pickles, in bottles, jars or similar vessels.	. Great Britain B. E. Indies	Galls. 93,481 25	91,618 23	Galls. 931 25
٠	Hong Kong.	5 410	1 137	5 410
1	France	3,036 120	4,753 88	2,269 135
	Norway and Sweden. Spain	12 456	$\begin{array}{c} 6 \\ 435 \end{array}$	$\frac{12}{456}$
	Switzerland United States	48,912	38,772	42,610
	Total	146,465	135,838	46,861
19				
3 Pickles, in bulk	Great Britain	1,286 541	1,645 78	116 541
	France	901 330	135 550	1,111
	Japan Spain Turkey	3,362 669 8	373 437	3,362 669 8
	Turkey United States	38,565	15,985	40,620
	Total	45,662	19,207	46,427
Plants and trees, viz.:4 Apple trees	France	No 36	18	No. 36
Apple trees	United States	94,576	8,485	94,576
	Total	94,612	8,503	94,612
5 Cherry trees	Great Britain United States	102 6,435	18 1,039	102 6,435
	Total	6,537	1,057	6,537
6 Currant bushes	. United States	593	19	593

SESSIONAL PAPER No. 11 of Imports—Continued.

eneral Tarii	ff.	Pr	eferential T	Cariff. •		Total.	
Value.	Duty.	Quantity.	Value.	Duty.	Quantity.	Value.	Duty Collected.
S	\$ cts.		\$	\$ ets.		\$	\$ cts.
2,839	851 70		5,955	1,191 00		8,794	2,042 70
100 268	30 00 80 40					100 268	30 00 80 40
$\frac{39}{21}$	11 70 6 30					39 21	11 70 6 30
2,866 9,729	859 80					2,866	- 859 80
9,729 28	2,918 70 8 40					9,729 28	2,918 70 8 40
30	9 00					30	9 00
11 1	3 30 0 30					11	3 30 0 30
53,214	15,964 20		• • • • • • • • • • • • • • • • • • • •			53,214	15,964 20
69,146	20,743 80		5,955	1,191 00		75,101	21,934 80
1.007	909.0*	Galls.	00.045	01 007 00	Galls.	04.044	00.000
1,097 23	383 95 8 05 0 35	93,83	92,947	21,687 93	94,766	94,044	22,071 88 8 05
1 137	0 35 47 95				5	1	0 35
3,407	1,192 45				$\frac{410}{2,269}$	137 3,407	47 95 1,192 45
101	35 35 2 10				135	101	35 35 2 10
435	152 25				456	435	152 25
38,541	1 75 13,524 35				42,610	38,641	1 75 13,524 35
43,853	15,348 55	93,835	92,947	21,687 93	140,696	136,800	37,036 48
							*
172	60 20	- 1,330	1,555	362 86	1,446	1,727	423 06
78 289	27 30 101 15				541 1,111	78 289	27 30 101 15
373	130 55						
437	152 95				3,362 669	373 437	130 55 152 95
16,373	$\begin{array}{c} 1 & 40 \\ 5,730 & 55 \end{array}$				40,620	16,373	1 40 5,730 55
17,726	6,204 10	1,330	1,555	362 86	47,757	19,281	6,566 96
		NT-			27		
18	1 08	No.			No. 36	18	1 08
8,485	2,837 28		• • • • • • • • • • • • • • • • • • • •		94,576	8,485	2,837 28
8,503	2,838 36				94,612	8,503	2,838 36
10	9.00						1
18 1,039	$\begin{array}{c} 3 & 06 \\ 193 & 05 \end{array}$				102 6,435	18 1,039	3 06 193 05
1,057	196 11				6,537	1,057	196 11
• 19	3 80				593	19	3 80

2-3 EDWARD VII.. A. 1903 No. 1.—General Statement

		•	TOTAL I	MPORTS.	
	ARTICLES IMPORTED.	Countries.	Quantity.	Value.	Quantity.
-	DUTIABLE GOODS—Con.			\$	
E	Plants and trees—Con. Fruit, shade, lawn and ornamental trees, shrubs and plants, N.E.S	Great Britain		2,000	
		Hong Kong. Belgium Chiua		2,249 5	
		France			
		Mexico United States			
		Total		33,470	
	Gooseberry bushes	Great Britain United States	No. 10,290 12,338	360 191	
	•	Total	22,628	551	
	Grape vines	United States	44,176	1,220	44,1
	Peach trees	Great Britain United States	293 18,729	57 1,300	
	*	Total	19,022	1,357	19,0
	Pear trees	United States	3,999	405	3,9
	Plum trees	Great Britain United States	115 26,089	26 2,479	
		Total	26,204	2,505	26,1
	Raspberry bushes	United States	44,445	593	44,4
	Rose bushes	Great Britain	1,644 2,492	233 104	2,4
		Holland	2,562 3,323	153 267	
	•	Total	10,021	757	8,3
	Quince trees	United States	418	55	4
I	Plaster of Paris, or gypsum, ground, not calcined	United States	Brls.	249	Brls.

SESSIONAL PAPER No. 11 of Imports—Continued.

eneral Tariff	l Tariff. Preferential Tariff. Total.				Total.		
Value.	Duty.	Quantity.	Value.	Duty.	Quantity.	Value.	Duty Collected.
\$	\$ ets.		\$	\$ cts.		\$	\$ cts.
885	177 00		1,115	148 71		2,000	325 71
2,249	0 80 449 80			• • • • • • • • • • •		2,249	0 80 449 80
1,932	1 00 386 40 82 00			• • • • • • • • • • • • • • • • • • • •		1,932 410	1 00 386 40 82 00
$410 \\ 4,270 \\ 22$	854 00					4,270	854 00
22,553 22,553	4 40 5 00 4,510 60					22 25 22,553	4 40 5 00 4,510 60
32,355	6,471 00		1,115	148 71		33,470	6,619 7
		No.			No.		
100 191	20 00 38 20	8,350	260	34 67	10,290 12,338	- 360 191	54 67 38 20
291	58 20	8,350	260	34 67	22,628	551	92 83
1,220	244 00		• • • • • • • • •	* * * * * * * * * * * * * * * * * * * *	44,176	1,220	241 0
1,300	8 79 561 87				18,729	1,300	8 79 561 8
1,357	570 66				19,022	1,357	570 60
405	119 97		• • • • • • • • • • • • • • • • • • • •	••••	3,999	, 405	119 9
7 2,479	0 36 782 66		19	2 06	115 26,089	26 · 2,479	2 4: 782 6
2,486	783 02		19	2 06	26,204	2,505	785 0
593	118 60				44,445	593	118 6
		1,644	233	31 07	1,644	233	31 0
104 153	20 80 30 60				2,492 2,562	104 153	20 80 30 60
267	53 40		• • • • • • • • • • • • • • • • • • • •		3,323	267	53 4
524	104 80	1,644	233	31 07	10,021	757	135 8
55	12 54				418	55	12 5
249	37 35	Brls.		,	Brls.	249	37 3

2-3 EDWARD VII., A. 1903 No. 1.—GENERAL STATEMENT

				•
		TOTAL I	MPORTS.	
ARTICLES IMPORTED.	COUNTRIES.			
		Quantity.	Value.	Quantity.
DUTIABLE GOODS—Con.		Cwt.	8	Cwt.
Plaster of Paris, or gypsum, calcined or manufactured	Great Britain	122 4,631	111 2,530	4,631
2 Plates, engraved on wood, steel or on other metal and transfers taken from the same,	Total	4,753	2,641	4,631
including engravers' plates, of steel polished, engraved or for engraving thereon	Great Britain			
	Germany United States		6,078	
	Total	•,	6,888	
3 Pocket books and purses, reticules and musical instrument cases	Great Britain Austria-Hungary		567	
	France		20,162 35	
	Switzerland United States		81,069	********
ADDILL and the last of the second second	Total			
4 Polish or composition, knife and other, N.O.P	Great Britain France Germany		196	
	United Štates Total			
5 Pomades, French or flower odours, &c., imported in tins of not less than ten		Lbs.		Lbs.
pounds each	Great Britain France United States	2,125 2,111	2,642 2,657	50 2,125 2,111
	Total	4,286	5,363	4,286
Pomades, French or flour odours, &c., all other	United States	28	24	28
7 Post office parcels and packages	Great Britain British Africa		122,827 1	
tai -	B. E. Indies China Egypt		20 30	
	France Germany Italy		832 10	
	Spain United States		2	
	Total		588,765	

SESSIONAL PAPER No. 11
of Imports—Continued.

ENTERED FOR	HOME	CONSUMPTION.
-------------	------	--------------

eneral Tarif	f	Pre	ferential T	ariff.	Total.			
Value.	Duty.	Quantity.	Value.	Duty.	Quantity.	Value.	Duty Collected.	
\$	\$ cts.	Cwt.	\$	\$ cts.	Cwt.	\$	\$ ets	
2,530	578 97	122	111	10 17	122 4,631	111 2,530	10 17 578 97	
2,530	578 97	122	111	10 17	4,753	2,641	589 14	
190 32 6,055	38 00 6 40 1,211 00	••••••	588	78 42		778 32 6,055	116 42 6 40 1,211 00	
6,277	1,255 40		588	78 42		6,865	1,333 82	
11,061 567 8,407 20,217 35 15 81,136	3,318 30 170 10 2,522 10 6,065 10 10 50 4 50 24,340 80	••••••	15,303	3,060 60		26,364 567 8,407 20,217 35 15 81,136	6,378 90 170 10 2,522 10 6,065 10 10 50 4 50 24,340 80	
121,438	36,431 40	• • • • • • • •	15,303	3,060 60		136,741	39,492 00	
422 196 2,323 47,309	105 50 49 00 580 75 11,827 25		2,452	408 82		2,874 196 2,323 47,309	514 32 49 00 580 75 11,827 25	
50,250	12,562 50		2,452	408 82	•••••	52,702	12,971 32	
64 2,642 2,657	9 60 396 30 398 55	Lbs.			Lbs. 50 2,125 2,111	64 2,642 2,657	9 60 396 30 398 55	
5,363	804 45				4,286	5,363	804 45	
24	7 20				28	24	7 20	
32,518 1 13 20	8,361 53 0 35 4 80 5 00		90,309	19,180 70		122,827 1 13 20	27,542 23 0 35 4 80 5 00	
30 6 832 10	43 50 0 60 93 65 3 00					30 6 832 10	43 50 0 60 93 65 3 00 7 14	
23 2 465,001	7 14 0 55 109,117 91					465,001	7 14 0 55 109,117 91	
498,456	117,638 03		90,309	19,180 70		588,765	136,818 73	

2-3 EDWARD VII., A. 1953 No. 1.—GENERAL STATEMENT

		Total]	MPORTS.	
ARTICLES IMPORTED.	COUNTRIES.	Quantity.	Value.	
				Quantity.
DUTIABLE GOODS—Con.			\$	
1 Precious stones, N.E.S., polished, but not set, pierced or otherwise manufactured, and imitations thereof	Great Britain			
	Australia. Austria-Hungary Belgium. France.		1,318 19	
	Germany. Italy. Switzerland.		19,537 87 71	
	United States Total			
2 Printing presses, printing machines, fold- ing machines book-binders', bookbind- ing, ruling, embossing and paper cutting		No.		No.
machines	Great Britain Germany United States	34 54 671	6,135 2,899 191,861	18 54 671
	Total	759	200,895	. 743
3 Parts of preceding item	Great Britain Germany United States	• • • • • • • • • • • • • • • • • • • •	265 7 55,919	
	Total		56,191	• • • • • • • •
4 Provisions, not otherwise specified : Butter	Great Britain	Lbs. 2,749 7,120 134 772,207	635 1,411 28 177,405	Lbs. 250 7,120 134 648,993
	Total	782,210	179,479	656,497
5 Cheese	Great Britain	13,489 18,447 2,618 425 2,724 26,060	2,899 3,489 436 25 506 4,138	6,240 19,729 2,618 425 6,158 23,877
	St. Pierre. Turkey. United States.	232 29 2,356,991	62 3 233,931	232 29 203,515
No. of the last of	Total	2,421,015	245,489	262,823
6 Lard	United States	1,442,402	156,648	1,435,989
7 Lard compound and similar substances, cottolene and animal stearine of all kinds N.F.S.	Great Britain	2, 342	234	
kinds, N.E.S	United States	72,813	7,181	72,813
	Total.,,	75,155	7,415	72,813

OF IMPORTS—Continued.

eneral Tariff	f	Pref	erential Ta	riff.		Total.	
Value.	Duty.	Quantity.	Value.	Duty.	Quantity.	Value.	Duty Collected.
\$	\$ ets.		8	\$ ets.		\$	\$ cts
5,469 468 1,318 19 16,166 19,537 87	546 90 46 80 131 80 1 90 1,616 69 1,953 70 8 70 7 10		7,294	486 30		12,763 468 1,318 19 16,166 19,537 87	1,033 20 46 80 131 80 1 90 1,616 60 1,953 70 8 70 7 10
$\frac{14,122}{57,257}$	1,412 20 5,725 70		7,294	486 30		64,551	1,412 20 6,212 00
5,070 2,899 191,736	507 00 289 90 19,173 60	No. 22	1,388	92 56	No. 40 54 671	6,458 2,899 191,736	599 56 289 90 19,173 60
199,705	19,970 50	22	1,388	92 56	765	201,093	20,063 06
64 7 56,219	6 40 0 70 5,624 90	• • • • • • • • • • • • • • • • • • • •	201	13 41		265 7 56,249	19 81 0 70 5,624 90
56,320	5,632 00		201	13 41		56,521	5,645 41
80 1,411 28 160,459	10 00 284 80 5 36 25,959 72	Lbs. 2,499	555	66 64	Lbs. 2,749 7,120 134 648,993	635 1,411 28 160,459	76 64 284 80 5 36 25,959 72
161,978	26,259 88	2,499	555	66 64	658,996	162,533	26,326 52
1,058 3,729 436 25 837 3,788 62	187 20 591 87 78 54 12 75 184 74 716 31 6 96		1,680	130 83	12,782 19,729 2,618 425 6,158 23,877 232	2,738 3,729 436 25 837 3,788 62	318 03 591 87 78 54 12 75 184 74 716 31 6 96
31,368	0 87 6,105 44				203,515	31,368	0 87 6,105 44
41,306	7,884 68	6,542	1,680	130 83	269,365	42,986	8,015 51
155,638	28,719 78				1,435,989	155,638	28,719 78
7,181	1,456 26	2,342	234	31 24	2,342 72,813	234 7,181	31 24 1,456 26
7,181	1,456 26	2,342	234	31 24	75,155	7,415	1,487 50

2-3 EDWARD VII, A. 1903 No. 1.—GENERAL STATEMENT

=		1	1		
		_	TOTAL	Imports.	
	ARTICLES IMPORTED.	Countries.			
			Quantity.	Value.	
					Quantity.
	DUTIABLE GOODS—Con.		Lbs.	\$	Lbs.
}	Provisions—Con.				
1	Meats, viz.: Bacon and hams, shoulders and sides.	Great Britain Hong Kong.	1,990 131		
		China United States.	217	18	217
		Total.	5,491,935		
2	Beef, salted, in barrels	United States	2,388,866	123,242	1,542,282
3	Conned weeks and someod moulton and				
9	Canned meats and canned poultry and game	Great Britain	47,603 157,096		
		Hong Kong Newfoundland	204	19	204
		Belgium	1,012 1,260	456	1,012
		Denmark France	72 9,752		72
		Germany St. Pierre	190 25		
		United States	962,081	119,139	
		Total	1,181,179	146,253	1,090,082
4	Extracts of meats and fluid beef not medicated, and soups	Great Britain		19,809	
	medicated, and soups	Australia Belgium		467	
		France		155 583	
		United States		35,306	
		Total		56,320	
2	Moston and lamb fresh	Anstrolio	090 104		
5	Mutton and lamb, fresh	Australia United States	232,164 31,987	9,792 2,879	31,987
		Total	264,151	12,671	31,987
	- 4				
6	Pork, barrelled, in brine	United States	7,064,653	587,784	6,946,813
7				117	
		Hong Kong		$\begin{array}{c} 16 \\ 200 \\ 427 \end{array}$	• • • • • • • • • •
		United States		60,313	
		Total		61,073	

OF IMPORTS—Continued.

ENTERED FOR HO	ME CONSUMPTION.
----------------	-----------------

eneral Tarif	ff.	Pre	ferential T	ariff.	Total.		
Value.	Duty.	Quantity.	Value.	Duty.	Quantity.	Value.	Duty Collected.
. \$	\$ cts.	Lbs.	\$	S cts.	Lbs.	\$	\$ cts.
197	28 32	574	124	7 65	1,990	321	35 97
9	2 62 4 34				131 217	9	2 62 4 34
635,483	106,412 10				5,320,605	635,483	106,412 10
635,707	106,447 38	574	124	7 65	5,322,943	€35,831	106,455 03
77,554	30,845 64			****	1,542,282	77,554	30,845 64
548	137 00	41,996	5,439	906 61	43,751	5,987	1,043 61
480 19	120 00 4 75	146,376		2,704 00	150,852 204	16,704 19	2,824 00 4 75
97	24 25				1,884	97	24 25
456 64	114 00 16 00				1,012 1,260	456 64	114 00 16 00
35	8 75				72 8,331	35 3,136	8 75 784 00
3,136 28	784 00 7 00				190	28	7 00 1 25
128,005	$\begin{array}{c} 1 & 25 \\ 32,001 & 25 \end{array}$				1,070,873	128,005	$\begin{array}{c} 1 & 25 \\ 32,001 & 25 \end{array}$
132,873	33,218 25	188,372	21,663	3,610 61	1,278,454	154,536	36,828 86
6,657	1,664 25		12,896	2,149 45		19,553	3,813 70
11 135	2 75 33 75					11 135	2 75 33 75
263	65 75					263 260	65 75 65 00
260 34,787	65 00 8,696 75					34,787	8,696 75
42,113	10,528 25		12,896	2,149 45		55,009	12,677 70
		232,137	9,790	2,284 44	232,137	0.700	2,284 44
2,879	1,007 65				31,987	9,790 2,879	1,007 65
2,879	1,007 65	232,137	9,790	2,284 44	264,124	12,669	3,292 09
561,414	138,936 26				6,946,813	561,414	138,936 26
•							
117	23 40					117	23 40
200	40 00		16	2 13		16 200	2 13 40 00
438 68,447	87 60 13,689 40					438 68,447	87 60 13,689 40
69,202	13,840 40		16	2 13		69,218	13,842 53
	:: 19						

^{11—}ii—13

2-3 EDWARD VII., A. 1903 No. 1.—General Statement

		•	Total I	MPORTS.	
ARTICLES IMPORTE	D.	Countries.	Quantity.	Value.	
					Quantity.
Provisions—Con.	Yon.		Lbs.	\$	Lbs.
Dried or smoked meats, an served in any other wa or pickled, N.E.S	y than salted	Hong Kong	133 30,579	8 2, 308	133 30,579
,		FranceGermanyUnited States	121 824 384,528	73 193 44,493	275 824 419,139
		Total	416,285	47,075	450,950
2 Other meats, fresh		AnstraliaUnited States	158,679 322,593	8,314 38,198	322,593
		Total	481,272	46,512	322,593
3 Other meats, salted, N.E.S	S	China	67	. 6	. 67
		United States	527,363	50,969	529,549 529,616
			321,430		
4 Quills, N.E.S		Great Britain France United States		156 294 43	
	•	Total		493	
5 Regalia and badges		Great Britain China France		5,380 10 904	
		Germany United States		455 5,665	
		Total		12,414	
6 Ribbons, N.E.S. (except silk))	Great Britain France		31,851 2,852	•
1		Switzerland United States		4,251 428 $6,856$	
		Total		46,238	
7 Railway or travelling rugs an of all kinds	d lap dusters	Great Britain		37,329 112	
7		Austria-Hungary Belgium France		322	
		Germany Italy		1,343 343	
		United States Total		17,151 56,961	
		Loual			

OF IMPORTS-Continued.

EXTERED	FOR	HOME	CONSUMPTI	ON.

General Tariff.		Pr	eferential I	Cariff.	Total.			
Value.	Duty.	Quantity.	Value.	Duty.	Quantity.	Value.	Duty Collected.	
\$	\$ cts.	Lbs.	\$	\$ cts.	Lbs.	\$	S cts	
8	2 66				133	8	2 6	
2,308 127	611 58 5 50			** *****	30,579 275	2,308 127	611 58	
193	16 48				824	193	5 50 16 48	
49,102	8,382 78				419,139	49,102	8,382 78	
51,738	9,019 00		• • • • • • • • • • • • • • • • • • • •		450,950	51,738	9,019 00	
		158,679	8,314	3,173 58	158,679	8,314	3,173 58	
38,198	9,677 79				322,593	38,198	9,677 79	
38,198	9,677 79	158,679	8,314	3,173 58	481,272	46,512	12,851 37	
51,527	1 34 10,590 98				529,549	51,527	1 34 10,590 98	
51,533	10,592 32				529,616	51,533	10,592 32	
18	3 60		138	18 40		156	22 00	
294	58 S0 S 60					294 43	58 80 8 60	
355	71 00		138	18 40		493	89 40	
0.171	1 100 05		2,209	515 48		5,380	1 00~ 00	
3,171	1,109 85 3 50		2,200	313 43		10	1,625 33 3 50	
904	316 40					904	316 40	
455 5,665	$\begin{array}{c} 159 \ 25 \\ 1,982 \ 75 \end{array}$					455 5,665	159 25 1,982 75	
10,205	3,571 75		2,209	515 48		12,414	4,087 23	
20.011	10 505 10		1.00	001 05		21 021	11 007 07	
30,644 $2,852$	10,725 40 998 20		1,207	281 65		31,851 2,852	11,007 05 998 20	
4,251	998 20 1,487 85					4,251	1,487 85	
6,856	149 80 2,399 60	• • • • • • • • • • • • • • • • • • • •		• • • • • • • • • • • • • • • • • • • •		428 6,856	149 80 2,399 60	
45,031	15 500 05		1,207	281 65		46,238	16,042 50	
6,608	1,982 40 33 60		30,556	6,111 19		37,164 112	8,093 59 33 60	
220	66 00					220	66 00	
322	96 60					322	96 60	
141 1,343	42 30 402 90					141 1,343	42 30 402 90	
343	102 90					343	102 90	
17,151	5,145 30					17,151	5,145 30	
26,240	7,872 00		30,556	6,111 19		56,796	13,983 19	

¹¹—ii— $13\frac{1}{2}$

2-3 EDWARD VII., A. 1903

No. 1.—General Statement

•		TOTAL I	MPORTS.	
ARTICLES IMPORTED.	Countries.	Quantity.	Value.	
				Quantity.
DUTIABLE GOODS—Con.			\$	
1 Sails for boats and ships	Great Britain Norway and Sweden United States		282 50 4,121	
	Total		4,453	
2 Salt, coarse, N.E.S	Peru	Lbs.		Lbs. 311,200
	United States	10,475,085	24,873	10,475,085
	Total	10,475,085	24,873	10,786,285
3 Salt, fine, in bulk	United States	644,372	1,014	644,372
4 Salt, N.E.S., in bags, barrels or other packages	*Great Britain United States	25,000 2,437,931	63 13,129	25,000 2,437,192
	Total	2,462,931	13,192	2,462,192
5 Sand paper, glass, flint and emery paper and emery cloth	Great Britain		1,841 31 33 62,126 64,031	
6 Sauces and catsups, in bottles	Great Britain B. E. Indies B. W. Indies Hong Kong China France Italy United States	Galls, 27,261 48 5 20 1,207 129	42,380 42 4 10 422 249	Galls. 414 48 5 20 1,207 223 20
	Total	26,673 55,343	69,191	26,130
7 " " in bulk	Great Britain China	299 2,404 995 8,799	582 456 117 2,913	2,404 995 9,154
	Total	12,497	4,068	12,553
8 " Soy	Great Britain Hong Kong China Japan United States	50 106 10,368 20,789 512	17 16 1,917 3,525 150	50 106 10,368 20,789 512
*Duty refunded.	Total	31,825	5,625	31,825

OF IMPORTS—Continued.

General Tariff.		Pr	eferential I	lariff.	Total.			
Value.	Duty.	Quantity.	Value.	Duty.	Quantity.	Value.	Duty Collected.	
8	\$ cts.		. 8	S ets.		\$	\$ cts.	
50 3,601	12 50 900 25		282	47 01		282 50 3,601	47 01 12 50 900 25	
3,651	912 75		282	47 01		3,933	959 76	
554 24,873	155 60 5,237 52	Lbs.			Lbs. 311,200 10,475,085	554 24,873	155 60 5,237 52	
25,427	5,393 12				10,786,285	25,427	5,393 12	
1,014	322 20		•••		644,372	1,014	322 20	
63 13,101	18 75 1,828 08				25,000 2,437,192	63 13,101	18 75 1,828 08	
13,164	1,846 83				2,462,192	13,164	1,846 83	
299 31 33, 62,126 62,489	74 75 7 75 8 25 15,531 50 15,622 25		1,560	260 00	3	1,859 31 33 62,126 64,049	334 75 7 75 8 25 15,531 50 15,882 25	
558 42 4 100 422 246 43 25,032	. 195 30 14 70 1 40 3 50 147 70 86 10 15 05 8,761 20	Galls. 27,094	42,521	9,921 80	Galls. 27,508 48 5 20 1,207 223 20 26,130	43,079 42 4 10 422 246 43 25,032	10,117 10 14 70 1 40 3 50 147 70 86 10 15 05 8,761 20	
26,357	9,224 95	27,094	42,521	9,921 80	55,161	68,878	19,146 75	
456 117 3,289	159 60 40 95 1,151 15	506	1,153	269 06	506 2,404 995 9,154	1,153 456 117 3,289	269 06 159 60 40 95 1,151 15	
3,862	1,351 70	506	1,153	269 06	13,059	5,015	1,620 76	
17 16 1,917 3,525 150	5 95 5 60 670 95 1,233 75 52 50				50 106 10,368 20,789 512	17 16 1,917 3,525 150	5 95 5 60 670 95 1,233 75 52 50	
5,625	1,968 75				31,825	5,625	1,968 75	

2-3 EDWARD VII., A. 1903 No. 1.—General Statement

			•	
		TOTAL I	MPORTS.	
ARTICLES IMPORTED.	COUNTRIES.	Quantity.	Value.	Quantity.
NAME OF THE COOK OF THE PARTY O			s	
DUTIABLE GOODS—Con.	Great Britain			
1 Sausage casings, N.E.S	United States			************
Seeds, viz.:-	Total		59,533	
2 Garden, field and other seeds for agricultural or other purposes N.O.P.				
when in bulk or in large parcels	Great Britain		4,338 29	
	China		73	
	France		7,383	
	Holland		2,198	
	Japan		4	
	Total		443,244	
3 Garden, field and other seeds for agricultural or other purposes N.O.P.				
when in small papers or parcels	Great Britain		33	
	United States			•••••
	Total		6,602	
4 Bulbous roots, N.O.P			707	
5 Ships and other vessels, built in any foreign country, hull, rigging and al				
appurtenances, except machinery	B. W. Indies Norway & Sweden		9	
	United States			
	Total		82,491	
6 "Boilers, steam engines and other	Curat Buitain		CT.1	
machinery	France		1,448	
	United States	•	37,951	
7 Signs of any material, framed or not, and				
letters of any material for signs or similar use.			4 436	
nul usc	Newfoundland		17	
	FranceGermany		454	
	Spain. Switzerland		9	
	United States		21,978	
	Total		26,945	

SESSIONAL PAPER No. 11 of Imports—Continued.

General Tarif	ff.	Pr	eferential T	Cariff.		Total.		
Value.	Duty.	Quantity.	Value.	Duty.	Quantity.	Value.	Duty Collected.	-
\$	\$ ets.		\$	\$ cts.		\$	\$ ets.	
47,281	9,456 20		12,252	1,633 65		12,252 47,281	1,633 68 9,456 20	5 1
47,281	9,456 20		12,252	1,633 65		59,533	4,089 85	5
. 2,971 29 73 386 7,383 7,294 2,198	297 10 2 90 7 30 38 60 738 30 729 40 219 80		1,591	106 11		4,562 29 73 386 7,383 7,294 2,198	403 21 2 96 7 36 38 66 738 36 729 46 219 86	0 0 0 0 0
59 4 3,883 373,205	5 90 0 40 388 30 37,320 50			1 * * * * * * * * * * * * * * * * * * *		59 4 3,883 373,205	5 90 0 40 388 30 37,320 50	0 0
397,485	39,748 50	• • • • • • • • • • • • • • • • • • • •	1,591	106 11		399,076	39,854 61	1
52 33 6,100 6,185	13 00 8 25 1,525 00 1,546 25		389	65 36		. 441 33 6,100 6,574	78 36 8 29 1,525 00 1,611 61	0
707	141 40			• • • • • • • • • • • • • • • • • • • •		707	141 40	0 4
$ \begin{array}{r} 225 \\ 9 \\ 82,257 \\ \hline 82,491 \end{array} $	22 50 0 90 8,225 70 8,249 10					225 9 82,257 82,491	22 50 0 90 8,225 70 8,249 10	0
1,448 35,829	, 362 00 8,957 25		674	112 34		674 1,448 35,829	112 34 362 00 8,957 25	0
37,277	9,319 25		674	112 34		37,951	9,431 59)
1,004 17	301 20 5 10		3,582	716 40		4,586 17	1,017 60 5 10	
247 44 9 6 21,953	74 10 13 20 2 70 1 80 6,585 90					247 44 9 6 21,953	74 10 13 20 2 70 1 80 6,585 90	
23,280	6,984 00		3,582	716 40		26,862	7,700 40	5

2-3 EDWARD VII., A. 1903

No. 1.—GENERAL STATEMENT

		TOTAL 1	Imports.	
ARTICLES IMPORTED.	Countries.	0	37-1	
		Quantity.	Value.	Quantity.
DUTIABLE GOODS—Con.			8	
Silk, and manufactures of: 1 Fabrics	Great Britain		1,480,332	
	Hong Kong Newfoundland Austria-Hungary			
	BelgiumChina		148 2,565	
-	France		437,924 248,282	
•	Holland		1,234 38,948 164,123	
	Russia Spain		104,125	
	Switzerland United States	,	161,115 96,917	
,	Total		2,642,626	
2 Handkerchiefs	Great Britain		38,201	
	Hong Kong China		158 1,746 23	
-	Germany		647	
	Switzerland United States		677	
	Total		108,894	
Hosiery, N.E.S.	Great Britain			
	France		2,729	
	United States			
4 79				
4 Blouses and shirt waists	Great Britain France Germany			
	Japan Switzerland		1,082 35	
	United States		9,392	
	Total		3,332	
5 Clothing	Greet Britain Hong Kong		263	•••••
	Austria-Hungary Belgium China		62 69 2,466	
	France Germany		7,344 7,045	
	Japan		22,581 1,911	
	Total		224 824	
	10001			

OF IMPORTS—Continued.

	ENTERED	FOR	НомЕ	CONSUMP	TION.
--	---------	-----	------	---------	-------

neral Tarif	ff.	Pr	eferential I	Cariff.	Total.		
Value.	Duty.	Quantity.	Value.	Duty.	Quantity.	Value.	Duty Collected.
\$	\$ ets.		8	\$ ets.		\$	\$ cts.
1,143,796	343,138 80		354,550	70,909 99		1,498,346	414,048-79
105	31 50 60					105	31 50 60
10,087	3,026 10					10,987	3,026 10
148 2,565	44 40			,		148	769 50
446,148	769 50 133,844 40					2,565 446,148	133,844 40
239,9641	71,989 20					239,964 1,234	71,989 20
1,234 38,948	370 20 11,684 40					1,234 38,948	370 20 11,684 40
172,904	51,871 20					172,904	51,871 20
14 416	4 20 124 80					14 416	4 20 124 80
153,078	45,923 40					153,078	45,923 40
97,718	29,315 40			• • • • • • • • • • • • • • • • • • • •		97,718	29,315 40
2,307,127	692,138 10		354,550	70,909 99		2,661,677	763,048 09
8,363	2,927 0		30,038	7,005 29		38,396	9,935 34
158	55 30					158	55 30
1,746	611 10 8 0f					1,746 - 23	611 10 8 05
. 647	226 4					647	226 45
62,433 677	21,851 50 236 90	• • • • • • • • • • • • • • • • • • • •				62,433 677	21,851 55 235 95
1,232	431 20					1,232	431 20
75,279	26,347 65		30,033	7,008 29		105,312	33,355 94
187	65 45		4,513	1,053 15	,	4,700	1,118 60
116	40 60		7,010	1,055 15		116	40 60
2,729	955 15 180 25					2,729	955 15
3,547	1,241 45	- • • • • •	4,513	1.053 15		8,060	180 25 2,294 60
	1,541 40	* * * * * * * * * * * * * * * * * * * *	4,515	1,000 10		0,000	2,2,14 00
251	87 85		1,626	379 45		1,877	467 30
91	31 85	* * * * * * *				-91	31 85
209 1,119	73 15 391 65	• • • • • • • • •				209 1,119	73 15 391 65
35	12 25					35	12 25
5,968	2,088 80		•••	• • • • • • • • • • • • • • • • • • • •		5,968	2,088 80
7,673	2,685 55		1,626	379 45		9,299	3,065 00
23,996	8,398 60		102,759	23,977 55		126,755	32,376 15
263	$ \begin{array}{c c} 92 & 05 \\ 21 & 70 \end{array} $		• • • • • •			263 62	92 05 21 70
69	24 15					69	24 15
2,479	867 65		***/****			2,479	867 65
7,420 6,362	2,597 00 2,226 70					7.420 6,362	2,597 00 2,226 70
23,155	8,104 25					23,155	8,104 25
1,911 55,259	668 85 19,340 65					1,911 55,259	668 85 19,340 65
			100.510	00 655 55			
120,976	42,341 69		102,759	23,977 55		223,735	66,319 15

2-3 EDWARD VII., A. 1903 No. 1.—General Statement

			Total I	MPORTS.	
	ARTICLES IMPORTED.	Countries.	Quantity.	Value.	Quantity.
	DUTIABLE GOODS—Con.			\$	
	Silk and manufactures of—Con.	Court Points		40% 01C	
1	Ribbons	Great BritainAustria-HungaryBelgiumCuba		336 106 39	
		France. Germany. Switzerland. United States.	 	130,330 45,300 49,240 41,925	
		Total			
2	Silk in the gum or spun, not more advanced than single, tram and thrown		Lbs.		Lbs.
	organzine, not coloured	Great Britain Newfoundland United States	5,192 40 448	. 10,712 49 905	40
		Total	5,680	11,666	488
3	Sewing and embroidery silk and silk	•			
	twist	Great Britain Hong Kong China		104 23	
		France		·2 4	
		Total		31,608	
4	Shawls	Great Britain		700	
	, Silanio	China France Germany		77 1,391 27	
		Japan Switzerland United States		68 407 185	
		Total		2,855	
į.	m: ,	G P. i. i.	Doz.	905	Doz.
5	Shirts	Great Britain Germany United States	1	40	13
		Total	10	435	. 17

OF IMPORTS—Continued.

Entered for Home Consumption.

eneral Tarif	ř. ·	Preferential Tariff.				Total.				
Value.	Duty.	Quantity.	Value.	Duty.	Quantity.	Value.	Duty Collected.			
\$	\$ cts.		\$	\$ cts.		\$	\$ cts.			
437,164 336 106	153,007 40 117 60 37 10		46,792	10,918 20		483,956 336 106	163,925 60 117 60 37 10			
39 132,620 45,300 49,020 42,361	13 65 46,417 00 15,855 00 17,157 00 14,826 35					39 132,620 45,300 49,020 42,361	13 65 46,417 00 15,855 00 17,157 00 14,826 35			
706,946	247,431 10		46,792	10,918 20		753,738	258,349 30			
49 905 954	7 35 135 75 143 10		10,712	1,071 20	Lbs. 5,192 40 448 5,680	10,712 49 905 11,666	1,071 20 7 35 135 75 1,214 30			
331	145 10	0,102	10,712	1,0/1 20	3,000	11,000	1,214 30			
226 104 23 51 2 4 9,546	56 50 26 00 5 75 12 75 0 50 1 00 2,386 50		21,652	3,608 83		21,878 104 23 51 2 4 9,546	3,665 33 26 00 5 75 12 75 0 50 1 00 2,386 50			
9,956	2,489 00		21,652	3,608 83		31,608	6,097 83			
314 77 1,391 27 68 407 185	94 20 23 10 417 30 8 10 20 40 122 10 55 50		386	77 20		700 77 1,391 27 68 407 185	171 40 23 10 417 30 8 10 20 40 122 10 55 50			
2,469	740 70		386	77 20		2,855	817 9.0			
		Doz.			Doz.					
249 130 40	87 15 45 50 14 00	6	146	34, 07	9 13 1	395 130 40	121 22 45 50 14 00			
419	146 65	6	146	34 07	23	565	180 72			

2-3 EDWARD VII., A. 1903

No. 1.—GENERAL STATEMENT

Germany. 129 789 129 148 15 15 148 15 15 148 15 15 148 15 15 148 15 15 148 15 162 170	=			1		
DUTIABLE GOODS—Con. Silk and manufactures of —Con. Silk and manufactures of not otherwise provided for, or of which silk is the component part of chief value, N. E.S Great Britain, 45,201 102 103 104 104 104 104 105				TOTAL 1	Imports.	
Silk and manufactures of — Con. Silk and manufactures of — Con.		ARTICLES IMPORTED.	COUNTRIES.	Quantity.	Value.	0
Silk and manufactures of - Con. Silk and manufactures of, not other wise provided for, or of which silk is the component part of chief value, N. E.S.						Quantity.
1 Silk and all nanufactures of, not otherwise provided for, or of which silk is the component part of chief value, N. Great Britain. Hong Kong. 20 Austria. Hungary 77 78 Belgium 102 China 724 France 4,101 Cermany. 7,944 Haly 50 20 20 20 20 20 20 20		DUTIABLE GOODS—Con.			\$	
E.S. Great Britain 45,201 Hong Kong. 29 Austria-Hungary 73 Belgium 102 China 724 France 4,101 Germany 7,944 Italy 56 Japan 16,932 Switzerland 35 Turkey 136 United States 20,375 Total 95,702 2 Socks and stockings. Great Britain 236 Germany 129 Total 95,702 2 Socks and stockings. Great Britain 236 Germany 129 Total 380 2,224 178 3 Undershirts and drawers Great Britain 243 United States 64 Total 380 2,224 178 3 Undershirts and drawers Great Britain 400,609 Total 307 4 Velvets, velveteens, plush fabrics, N.E.S. Great Britain 400,609 France 35,750 Germany 96,743 Ger	1	Silk and all manufactures of, not otherwise provided for, or of which silk is				
Belgium					29	
France					73 102	
Italy			France		4,101	
Switzerland			Italy			
United States. 20,375			Switzerland		35	
2 Socks and stockings. Great Britain Doz. Pairs. 3 1,2-7 789 129 789 129 15 148 15 15 148 15 15 148 15 15 148 15 15 148 15 15 148 15 15 148 15 15 148 15 15 148 15 15 148 15 15 15 148 15 15 15 15 15 15 15 1			Turkey United States			
Socks and stockings			Total		95,702	
Socks and stockings			i	Dog Pains	Q	Don Pains
United States	2	Socks and stockings	Germany	236 129	1,2,7 789	34 129 15
United States. 64		v	Total	380	2,224	178
4 Velvets, velveteens, plush fabrics, N.E.S. Great Britain. 450,669 196,993 169,219 France. 35,750 18,877 Germany. 96,743 50,022 97,048 It uly. 404 63 449 113 United States. 28,977 13,743 28,977 Total. 622,992 279,811 327,565 Slate, and manufactures of: Mantels. Belgium. 9 United States. 162 Total. 171 Roofing slate. United States. 11,319 37,390 11,319 Roofing slate. Great Britain. 1,596 59 France. 57,830 716 57,730 Germany. 64,287 373 64,287 United States. 425,658 12,613 424,958	3	Undershirts and drawers				,
4 Velvets, velveteens, plush fabrics, N.E.S. Great Britain. 450,669 196,993 169,219 France. 35,750 18,877 31,468 Germany. 96,743 50,022 97,048 It uly. 404 63 449 113 449 449 113 449 449 113 449			Total		307	
Germany 96,743 50,022 97,048 It uly 404 63 404 405 113 449 449 113 449 449 113 449 4	4	Velvets, velveteens, plush fabrics, N.E.S.		450,669	196,993	169,219
Switzerland			Germany	96,743	50,022	97,048
Total 622,992 279,811 327,565 Slate, and manufactures of : Belgium 9 United States. 162 Total Squares. 171 Roofing slate United States 11,319 37,390 11,319 School writing slates Great Britain 1,596 59 1,380 11,319 France 57,830 716 57,730 64,287 373 64,287 1,613 424,958 12,613 424,958 12,613 424,958			Switzerland	449	113	449
Slate, and manufactures of : Belgium 9						
5 Mantels Belgium 9 United States 162 Total 171 Squares 11,319 37,390 11,319 No. No. France 57,830 716 57,730 Germany 64,287 373 64,287 United States 425,658 12,613 424,958		Slate and manufactures of	10ta1	022,992	210,011	327,000
Koncomment Squares No. No. Squares <	5		Belgium United States			
6 Roofing slate United States. 11,319 37,390 11,319 7 School writing slates. Great Britain No. No. No. France 57,830 716 57,730 Germany. 64,287 373 64,287 United States. 425,658 12,613 424,958			Total		171	
7 School writing slates	6	Roofing slate	United States		37,390	Squares. 11,319
Germany. 64,287 373 64,287 United States. 425,658 12,613 424,958	7	School writing slates		No. 1,596 57,830		No. 1,380 57,730
Total 549,371 13,761 548,355			Germany	64,287	373	64,287
		V- : 1	Total	549,371	13,761	548,355

SESSIONAL PAPER No. 11 of Imports—Continued.

\$ 14,759 29 73 102 724 4,101 8,230 50 15,934 35 136 21,007	Duty. \$ cts. 5,165 65 10 15 25 55 35 70 253 40 1,435 35 2,880 50 17 50 5,576 90 12 25 47 60 7,352 45 22,813 00	Quantity.	Value. \$ 30,159	Duty. \$ cts.	Quantity.	Value. \$ 44,918 29 73 102 724	Duty Collected. \$ cts. 12,203 41 10 15 25 55 35 70
14,759 29 73 102 724 4,101 8,230 50 15,934 35 136 21,007 65,180 \$ 205 789 148	5,165 65 10 15 25 55 35 70 253 40 1,435 35 2,880 50 17 50 12 25 47 60 7,352 45					44,918 29 73 102 724	12,203 41 10 15 25 55 35 70
29 73 102 724 4,101 8,230 50 15,934 35 136 21,007 65,180 \$ 205 789 148	10 15 25 55 35 70 253 40 1,435 35 2,880 50 17 50 5,576 90 12 25 47 60 7,352 45		30,159	7,037 76		29 73 102 724	10 15 25 55 35 70
29 73 102 724 4,101 8,230 50 15,934 35 136 21,007 65,180 \$ 205 789 148	10 15 25 55 35 70 253 40 1,435 35 2,880 50 17 50 5,576 90 12 25 47 60 7,352 45		30,159	7,037 76		29 73 102 724	10 15 25 55 35 70
102 724 4,101 8,230 50 15,934 35 136 21,007 65,180 \$ 205 789 148	25 55 35 70 253 40 1,435 35 2,880 50 17 50 5,576 90 12 25 47 60 7,352 45					$\begin{array}{c} 102 \\ 724 \end{array}$	25 55 35 70
102 724 4,101 8,230 50 15,934 35 136 21,007 65,180 8 205 789 148	35 70 253 40 1,435 35 2,880 50 17 50 5,576 90 12 25 47 60 7,352 45					$\begin{array}{c} 102 \\ 724 \end{array}$	35 70
724 4,101 8,230 50 15,934 35 186 21,007 65,180 8 205 789 148	253 40 1,435 35 2,880 50 17 50 5,576 90 12 25 47 60 7,352 45						000 101
8,230 50 15,934 35 136 21,007 65,180 \$ 205 789 148	2,880 50 17 50 5,576 90 12 25 47 60 7,352 45						253 40
50 15,934 35 136 21,007 65,180 \$ 205 789 148	17 50 5,576 90 12 25 47 60 7,352 45				********	4,101 8,230	1,435 35 2,880 50
35 136 21,007 65,180 8 205 789 148	12 25 47 60 7,352 45					50	17 50
136 21,007 65,180 8 205 789 148	47 60 7,352 45					15,934 35	5,576 90 12 25
\$ 205 789 148						136	47 60
\$ 205 789 148	22,813 00					21,007	7,352 45
205 789 148			30,159	7,037 76		95,339	29,850 76
205 789 148	\$ c.	Doz. Pairs.	s	\$ c.	Doz. Pairs.	s	\$ c.
	71 75	202	1,082		236	1,287 789	324 20
	276 15 51 80			• • • • • • • • • • • •	129 15	789 148	276 15 51 80
1 1/19							
1,142	399 70	202	1,082	252 45	380	2,224	652 15
123 64	43 05 22 40		120	27 99		243 64	71 04 22 40
187	65 45		120	27 99		307	93 44
101	00 40						
99 501	24,834 30	Yds. 290,175	113,720	22,744 00	Yds. 459,394	196,501	47,578 30
82,781 16,872	5,061 60	430,173	110,120	22,744 00	31,468	16,872	5,061 60
50,249	15,074 70				97,048	16,872 50,249	15,074 70
63 113	18 90 33 90				404 449	63	18 90 33 90
13,743	4,122 90				28,977	13,743	4,122 90
163,821	49,146 30	290,175	113,720	22,744 00	617,740	277,541	71,890 30
9	2 70					9	2 70
162	48 60					162	48 60
171	51 30					171	51 30
37,390	8,439 13	Squares.			Squares. 11,319	37,390	8,439 13
		No.			No.		
54	13 50	216	5	0 84	1,596 57,730 64,287	59	14 34 177 75 93 25
$\begin{bmatrix} 711 \\ 373 \end{bmatrix}$	177 75 93 25			7	64.287	711 373	93 25
12,591	3,147 75				424,958	12,591	3,147 75
13,729						, , , ,	0,111

2-3 EDWARD VII., A. 1903 No. 1.—General Statement

=					
			Total I	MPORTS.	
	ARTICLES IMPORTED.	Countries.	Quantity.	Value.	Quantity.
	DUTIABLE GOODS—Con.			8	
	Slate and manufactures of—Con.				
	· Slate pencils	Great Britain France		21	
		Germany		3,167	
		United States		229	
		Total		3,481	
2	Slate, and manufactures of, N.E.S	Great Britain United States		148 17,677	
		Total		17,825	
	Soap:		Lbs.		Lbs.
3		Great Britain France	80,755 4,865	3,487 214	4,399
		Italy United States	2,475	124	4,865 2,475
			914,735	45,101	956,936
		Total	1,002,830	48,926	968,675
4	Castile, mottled or white	Great Britain France	9,952 911,332	445 43,507	9,089 900,393
		Germany	10,874	412	10,874
		Spain	25,415 1,843	1,443 150	25,415 1,843
		United States	57,865	2,518	29,109
-		Total	1,017,281	48,475	976,723
5	Common soft and liquid	Great Britain United States	34,501 108,930	1,071 $2,154$	4,498 114,180
		Total	143,431	3,225	118,678
6	Harness	Great Britain United States	4,311 10,608	480 1,116	10,558
		Total	14,919	1,596	10,558
7	Toilet	Great Britain	84,012	24,784	. 839
		Austria-Hungary China	270 26	62 25	270 26
		France	$20,918 \ 3,262$	5,181 850	$20,975 \\ 3,262$
		St. Pierre United States	425 352,883	73,009	425 360,094
		Total	461,796	103,933	385,891

OF IMPORTS-Continued.

ENTERED	FOR	HOME	CONSUMPTION.	
---------	-----	------	--------------	--

General Tariff.		Pre	ferential T	ariff.		Total.	
Value.	Duty.	Quantity.	Value.	Duty.	Quantity.	Value.	Duty Collected.
\$	\$ cts.		\$	\$ cts.		8	\$ cts.
21 64 3,167 229	5 25 16 00 791 75 57 25					21 64 3,167 229	5 25 16 00 791 75 57 25
3,481	870 25					3,481	870 25
17,677	5,303 10		148	29 60		148 17,677	29 60 5,303 10
17,677	5,303 10		148	29 60		17,825	5,332 70
		Lbs.			Lbs.		L
235 214 124 47,756	43 99 48 65 24 75 9,569 72		3,268	503 49	79,911 4,865 2,475 956,936	3,503 214 124 47,756	547 48 48 65 24 75 9,569 72
48,329	9,687 11	75,512	3,268	503 49	1,044,187	51,597	10,190 60
404 40,318 412 1,443 150 2,553	135 77 9,199 72 217 48 508 30 36 80 582 18		2	27	9,109 900,393 10,874 25,415 1,843 29,109	40,318 412 1,443 150 2,553	136 04 9,199 72 217 48 508 30 36 86 582 18
45,280	10,680 31	20	2	27	976,743	45,282	10,680 58
111 2,559	38 88 895 65		973	227 02	34,837 114,180	1,084 2,559	265 87 895 65
2,670	934 50	30,339	973	227 02	149,017	3,643	1,161 52
1,116	279 00	4,311	480	80 03	4,311 10,558	480 1,116	80 03 279 00
1,116	279 00	4,311	480	80 03	14,869	1,596	359 03
130 62 25 5,192 850 22	45 50 21 70 8 73 1,817 2 297 5 7 70	000000000000000000000000000000000000000	3 24,857	5,800 18	270 26 20,975 3,262 425	24,987 62 25 5,192 850 22	5,845 68 21 70 8 75 1,817 20 297 50 7 70 26,048 40
80,705	28,246 7	_	04.05	5,800 18	360,094	74,424 105,562	34,046 93
80,700	28, 240 7	01,00	24,857	3,800 18	407,049	100,002	34,040 95

2-3 EDWARD VII., A. 1903 No. 1.—GENERAL STATEMENT

=			-		
			Total I	MPORTS.	
	ARTICLES IMPORTED.	Countries.			
			Quantity.	Value.	Opentitor
					Quantity.
	DUTIABLE GOODS—Con.	1	Lbs.	\$	Lbs.
1	Soap—Con. Soap, N.E.S., including pumice, silver and mineral soaps, sapolio and like				
	articles	Great Britain	13,313 97	1,670 41	30 97
		Germany United States	1,072 684,613	41 42,884	1,072 670,964
	•	Total	699,095	44,636	672,163
2	Pearline and other soap powders	Great Britain	139,305	6,030	703
		France United States	1,232,824	61,568	1,220,518
	G	Total	1,372,130	67,599	1,221,222
3	Spices: Ginger and spices of all kinds (N.E.S.) unground	Great Britain	1,171,314	124,422	117,782
	unstand	B. E. Indies B. W. Indies	124,244 114,814	11,538 8,413	453 19,311
		China France	29,525 3,235	1,620 291	29,525 3,235
		Japan United States	70,062 513,018	4,372 46,207	70,062 506,667
		Total	2,026,212	196,863	747,035
4	" " ground	Great Britain	48,993	7,959	7,026
		B. E. Indies B. W. Indies	60,079 550	1,593 104	18
		China	330 30	8	330 30
		TurkeyUnited States	334,062	19,461	343,889
		Total	444,052	29,134	351,301
5	Ginger, preserved	Great Britain	17,155	1,684	13,067
		B. W. Indies	5,920	324	5,920
	•	China Japan	47,773 26,100	2,799 1,266	47,773 26,100
		United States	8,945	6,929	10,828
		10tai	105,943		103,738
6	Nutmegs and mace	Great BritainB. W. Indies United States	83,779 2,058 31,998	$ \begin{array}{r} 19,085 \\ 730 \\ 6,161 \end{array} $	$\begin{array}{c} 1,171 \\ 10 \\ 32,102 \end{array}$
	Spirits and wines, viz. :	Total	117,835	25,976	33,283
7	Amyl alcohol or fusel oil, or any sub- stance known as potato spirit or	a	Gals.		Gals.
	potato oil	Germany United States	3 241	215	3 241
		Total	244	220	244

SESSIONAL PAPER No. 11
OF IMPORTS—Continued.

General Tariff	f.	Pre	eferential T	ar:ff.		Total.		
Value.	Duty.	Quantity.	Value.	Duty.	Quantity.	Value.	Duty Collected.	
\$	\$ cts.	Lbs.	\$	\$ cts.	Lbs.	8	\$ cts.	
8	2 80 14 35	13,283	1,662	387 82	13,313 97	1,670	390 62 14 35	1
42,013	14 35 14,704 55				1,072 $670,964$	42,013	14 35 14,704 55	
42,103	14,776 05	13,283	1,662	387 82	685,446	43,765	15,123 87	
51	15 30	133,179	5,733	1,146 60	133,882	5,784	1,161 90	
61,133	18,339 90				1,220,518	61,133	18,339 90	
61,185	18,355 50	133,179	5,733	1,146 60	1,354,401	66,918	19,502 10	
12,041 60 1,616 1,620	1,505 33 7 50 202 00 202 50	87,943 81,587	114,612 10,332 4,870	9,552 21 861 00 405 84	1,177,905 88,396 100,898 29,525	126,653 10,392 6,486 1,620	11,057 54 868 50 607 84 202 50	
291 4,322 45,712	36 35 546 50 5,714 40				3,235 70,062 506,667	291 4,372 45,712	36 35 546 50 5,714 40	
65,712	8,214 58	1,229,653	129,814	10,819 05	1,976,688	195,526	19,033 63	
586 5	146 50 1 25	37,509 550	7,815 1,322 104	1,302 65 220 34 17 33	69,223 37,527 550 330	8,401 1,327 104 8	1,449 15 221 59 17 33 2 00 2 00	
1 19,984	2 00 25 4,996 00				30 8 343,889	8 1 19,984	2 00 25 4,996 00	
20,592	5,148 00	100,256	9,241	1,540 32	451,557	29,833	6,688 32	
938 5 324 2,799	281 40 1 50 97 20 839 70		563	112 60	16,508 50 5,920 47,773	1,501 5 324 2,799	394 00 1 50 97 20 839 70	
1,266 1,028	379 80 308 40				26,100 10,828	1,266 1,028	379 8 ₀ 308 40	
6,360	1,908 00		563	112 60	107,179	6,923	2,020 60	
251 2 6,186	62 78 0 50 1,546 50	2,323		3,198 95 128 50	85,269 2,333 32,102	19,444 773 6,186	3,261 70 129 00 1,546 50	
6,439	1,609 75	86,421	19,964	3,327 45	119,704	26,403	4,937 20	
5 215	7 20 578 40				Gals. 3 241	215	7 20 578 40	7
220	585 60				244	220	585 60	

^{11—}ii—14

2-3 EDWARD VII., A. 1903

No. 1.—General Statement

TOTAL IMPORTS.	· · ·
ARTICLES IMPORTED. COUNTRIES.	
Quantity. Value.	Quantity.
DUTIABLE GOODS—Con. Galls. \$	Galls.
Spirits and wines -Con. Ethyl alcohol, or the substance known as alcohol, hydrated oxide of ethyl, or spirits of wine	139 151 270 8
Mothyl elechol wood elechol wood	568
Methyl alcohol, wood alcohol, wood naphtha, pyroxylic spirits, wood spirits, or methylated spirits Germany	17 51
Total	68
3 Absinthe	449 1,172 21
Switzerland. 577 763 United States. 577	635 16
Total	2,293
4 Arrack or palm spirit	153 15
Total	168
Brandy, including artificial brandy and imitations of brandy	21,326
Austria-Hungary	223,275 8 6
St. Pierre. 87 229 Spain. 3,731 4,597 Turkey. 63 126 United States. 1,153 2,831	$\begin{array}{c} 66 \\ 2,916 \\ 26 \\ 961 \end{array}$
Cordials and liqueurs of all kinds, N.E.S.; mescal, pulque, rum shrub, schiedam and other schnapps; tafia, angostura and similar alcohol bitters	248,616
or beverages	2,660 173
Belgium 9,551 6,178	9,633
Denmark	7,591 135
Holland	302 14 8
St. Pierre	1,007
Total	21,565

ENTERED FOR HOME CONSUMPTION.

eneral Tariff		Pr	eferential I	Cariff.		Total.		1
Value.	Duty.	Quantity.	Value.	Duty.	Quantity.	Value.	Duty Collected.	-
\$	\$ ets.	Galls.	\$	\$ cts.	Galls.	\$	\$ cts.	-
								1
72 72 58 53	333 60 362 40 648 00 19 20				139 151 270 8	72 72 58 53	333 60 362 40 648 00 19 20	0
255	1,363 20				568	255	1,363 20	0
15 86	40 80 122 40				17 51	15 86	40 80 122 40	0
101	163 20				68	101	163 20	0
951 1,591 24 806 39	1,077 60 2,812 80 50 40 1,524 00 38 40				1,172 21 635 16	951 1,591 24 806 39	1,077 60 2,812 80 50 40 1,524 00 38 40	0
3,411	5,503 20				2.293	3,411	5,503 20)
130 35	367 20 36 00		• • • • • • • • • • • • • • • • • • • •		153 15	130 35	. 367 20 36 00	0
165	403 20		••••••	• • • • • • • • • • • • • • • • • • • •	168	165	403 20)
45,126 35	51,182 40 72 00				21,326	45,126 35	51,182 40 72 00	
347,537 33 17 174	4 80 535,860 00 19 20 14 40 158 40 6,998 40				223,275 8 6 66 2,916	347,537 33 17 174 4,050	4 80 535,860 00 19 20 14 40 158 40	
4,050 29 2,405	62 40 2,306 40				2,316 26 961	29 2,405	6,998 40 62 40 2,306 40	
399,413	596,678 40	••••			248,616	399,413	596,678 40	
9,042 92 26 6,357	6,384 00 415 20 14 40 23,119 20		••••		2,660 173 6 9,633	9,042 92 26 6,357	6,384 00 415 20 14 40 23,119 20	
22 25,930 431 695	16 80 18,218 40 324 00 724 80 33 60				7,591 135 302 14	22 25,930 431 695	16 80 18,218 40 324 00 724 80	
36 19 97 6,257	19 20 69 60 2,416 80	••••			14 8 29 1,007	36 19 97 6,257	33 60 19 20 69 60 2,416 80	
49,004	51,756 00				21,565	49,004	51,756 00	

11—ii— $14\frac{1}{2}$

2-3 EDWARD VII., A. 1903 No. 1.—GENERAL STATEMENT

=					
			., TOTAL I	MPORTS.	
	ARTICLES IMPORTED.	Countries.	Quantity.	Value.	Quantity.
-					
	DUTIABLE GOODS—Con.		Galls.	\$	Galls.
1	Spirits and wines—Con. Gin of all kinds, N.E.S	Great Britain Newfoundland	62,464 307	66,648 192	54,883 391
		France Germany Holland	12 1 531,835	9 2 204,051	25 70 509,883
		St. Pierre United States	41 31	37 43	40 110
		Total	594,691	270,982	565,402
2	Rum	Great Britain British Guiana British West Indies.	Galls. 23,233 58,571 22,897	15,857 12,462 9,535	Galls 30,558 39,584 23,379
		Danish West Indies. France. French West Indies. Holland.	10,016 233	11,737 228	78 9,214 98 8
		St. Pierre United States	4,145	10 $1,951$	4,336
		Total	119,099	51,780	107,259
3	Whiskey	Great Britain British West Indies. France.	470,565 127 16	662,048 108 60	431,786 30 32
		Germany United States	6,902	19,289	28 4,413
		Total	477,638	681,550	436,289
4	All spirituous or alcoholic liquors, N.O.P	Great Britain China France Germany.	164 6,666 70 4	148 4,513 185 4	247 6,682 74 4
5	Spirits and strong waters of any kind,	Japan	41 2	28 9	44 2
	mixed with any ingredient or in- gredients, as being or known or de-	Turkey United States	19 68	19 329	19 46
	signated as anodynes, elixirs, es- sences, extracts, lotions, tinctures or medicines, or medicinal wines (so		7,037	5,235	7,118
	called), or ethereal and spirituous fruit essences, N.E.S	Great Britain France Germany United States	303 248 384 1,178	3,306 2,908 593 7,752	300 194 385 1,178
6	Medicinal or medicated wines containing	Total	2,113	14,559	2,057
0	not more than 40 per cent of proof spirit		2 168 13 1,819 13	20 467 5 5,612 70	. 2 83 13 1,952 13
	-1 -1 -1	Total	2,015	6,174	2,063

SESSIONAL PAPER No. 11

OF IMPORTS—Continued.

	ENTERED	FOR	HOME	CONSUMPTION.
--	---------	-----	------	--------------

eneral Tari	ff.	Pr	eferential I	l'ariff.		Total.	
Value.	Duty.	Quantity.	Value.	Duty.	Quantity.	Value.	Duty Collected.
s	\$ cts.	Galls.	\$	\$ ets.	Galls.	\$	\$ ets.
60,113					54,883	60,113	131,719 20
225 17	938 40 60 00				391 25	225 17	938 40 60 00
21	168 00				70	21	168 00
219,960 37	$\begin{bmatrix} 1,223,719 & 40 \\ 96 & 00 \end{bmatrix}$				509,883	219,960 37	1,223,719 40 96 00
85	264 00				110	85	264 00
280,458	1,356,965 00				565,402	280,458	1,356,965 00
		Galls.		-	Galls.		
19,192	73,339 20				Galls. 30,558 39,584	19,192	73,339 20
8,880 10,018	95,001 60 56,109 60				23,379	8,880 10,018	95,001 60 56,109 60
31	187 20				78	31	187 20
11,230 174	22,113 60 235 20				9,214	11,230 174	22,113 60 235 20
22	19 20				8	22	19 20
2,113	9 60 10,406 40				4,336	2,113	9 60 10,406 40
51,670	257,421 60			••••	107,259	51,670	257,421 60
697 699	1 096 005 40	•			121 700	097 000	1 090 007 40
19	1,036,285 40 72 00				431,786	637,682	1,036,285 40 72 00
106	76 80			• • • • • • • • • • • • • • • • • • • •	32	106	72 00 76 80
45 12,411	67 20 10,591 20		• • • • • • • • • •	• • • • • • • • • • • • • • • • • • • •	28 4,413	45 12,411	67 20 10,591 20
650,263	1,047,092 60		• • • • • • • •		436,289	650,263	1,047,092 60
233	592 80				247	233	592 80
4,542	16,036 80				6,682	4,542	16,036 80
205	177 60 9 60	• • • • • • • • • • • • • • • • • • • •			74	205	177 60 9 60
28	105 60				44	28	105 60
9 19	4 80 45 60		• • • • • • • • • • • • • • • • • • • •		. 2	. 19	4 80 45 60
252	110 40				46	252	110 40
5,292	17,083 20		•••••	• • • • • • • • • • • • • • • • • • • •	7,118	5,292	17,083 20
3,253	1,695 90				300	3,253	1,695 90
2,026	1,073,49				194	2,026	1,073 40
585 7,752	1,099 50 5,156 15				385 1,178	585 7,752	1,099 50 5,156 15
13,616	9,024 95				2,057	13,616	9,024 95
20	3 00				2 83	20	3 00
220 5	124 50 19 50				83	220	124 50 19 50
5,503 70	2,928 00 19 50				1,952 13	5,503 70	2,928 00 19 50
5,818							
5,818	3,094 50				2,063	5,818	3,091 50

2-3 EDWARD VII., A. 1903

No.	1	GENERA	L ST.	ATEMENT	

		TOTAL I	MPORTS.	,
ARTICLES IMPORTED.	Countries.	Quantity.	Value.	Quantity.
DUTIABLE GOODS—Con.		Galls.	\$	Galls.
Spirits and wines—Con. Alcoholic perfumes and perfumed spirits, bay rum, cologne and lavender waters, hair, tooth and skin washes, and other toilet preparations containing spirits of any kind, in bottles or flasks containing not more				
than 4 ounces each	Great Britain British West Indies.	677 14	$7,246 \\ 64$	677 14
	Austria Hungary France	1,411	161 21,192	$\frac{2}{1,254}$
	Germany	483	5,454	444 38
10 0 0	Japan United States	710	8,909	732
	Total	3,297	43,026	3,161
2 " " in bottles, flasker or other packages containing more than 4 ounces each	Great Britain British West Indies Austria Hungary France. Germany. United States. Total.	2,230 7,526 11 1,203 20 12	2,576 26 3 25,197 488 9,464 37,754 2,762 8,345 13 1,222 45	145 63 1 1,515 44 521 2,289
	Total.	11,008	12,406	10,633
4 containing more than 36 per cent				10,035
of proof spirits	France			21
5 Nitrous ether, sweet spirits of nitre and aromatic spirits of ammonia	Great Britain	39 2 1,019 35 46	106 21 1,866 31 305	39 2 1,003 35 58
	Total	1,141	2,329	1,137
6 Wines, ginger, containing not more than 26 per cent of proof spirits	Great Britain	1,608	1,260	1,677

SESSIONAL PAPER No. 11 OF IMPORTS—Continued.

neral Tari	ff.	Pre	eferential T	ariff.		Total.	
Value.	Duty.	Quantity.	Value.	Duty.	Quantity.	Value.	Duty Collected.
\$	\$ cts.	Galls.	s	S cts.	Galls.	S	\$ cts
			•				
7,251 64	3,625 50 32 00				677 14	7,251 64	3,625 50 32 00
161	80 50				2	161	80 50
20,266 5,239 78	10,133 00 2,619 50	,			1,254 444	20,266 5,239	10,133 00 2,619 50
9,081	39 00 4,540 50				38 732	78 9,081	39 00 4,540 50
42,140	21,070 00				3,161	42,140	21,070 00
2,541 82	1,364 40 184 00				145 63	2,541 82	1,364 40 184 00
3	3 60 13,122 90				1,515	23,717	3 66 13,122 90
23,717	257 60				44	380	257 60
9,452	5,031 20				521	9,452	5,031 20
36,175	19,963 70			*** *****	2,289	36,175	19,963 70
2,235 7,728	1.489 40				1,656	2,235 7,728	1,489 40
13	6,353 15 10 80				7,058	13	6,353 15 10 80
1,796 45	1,625 40 18 00				1,806	1,796 45	1,625 40 18 00
79	72 90				81	79	18 00 72 90
11,896	9,569 65				10,633	11,896	9,569 68
26	50 40				21	26	50 40
106 21	125 40 11 10				39	106 21	125 40 11 10
1,809	2,949 90				1,003	1,809	2,949 90
31 330	93 30 238 20				35 58	31 330	93 30 238 20
2,297	3,417 90				1,137	2,297	3,417 90
1,303	1,509 30				1,677	1,303	1,509 30

2-3 EDWARD VII., A. 1903 No. 1.—General Statement

		TOTAL I	MPORTS.	
ARTICLES INFORTED.	Countries.	Quantity.	Value.	0
				Quantity.
DUTIABLE GOODS— Con . [Spirits and wines— Con .		Galls.	\$	Galls.
Wines, containing more than 26 per cent of proof spirits	China	12	12	24
Wines of all kinds, except sparkling wines, including orange, lemon, strawberry, raspberry, elder and currant wines:—				
2 Containing 26 p.c. or less of spirits	Newfoundland Austria-Hungary	2,101 29 31	2,106 112 41	2,425 29 31
	Belgium. China. France.	241 183 128,291	543 223 105,669	59 183 113,197
	Fr. Poss. in Africa Germany Holland	9,268 577	·11,040 323	340 10,362 95
	JapanPortugal	4,686 978 991	3,596 493 817	3,903 978 257
	St. Pierre	455 119,397 458	385 42,265 270	645 115,811
	United States Total	22,357	$\frac{13,730}{181,613}$	22,490
3 Containing over 26 p.c. and not over				
3 "Containing over 26 p.c. and not over 27 p.c.	Great Britain China France	150 932	169 329	599 932 55
	Germany Italy	2,300 8,882	831 4,043	793 9,383
	Japan Spain United States	140 993 120	53 726 107	$\begin{array}{c} 140 \\ 3,040 \\ 120 \end{array}$
	Total	13,517	6,258	15,062
4 "Containing over 27 p.c. and not over 28 p.c.	Great Britain Hong Kong	230 165	247 40	178 165
200 200	China France	2,046 404	690 677 198	1,877 1,234 458
	Germany Italy Japan	490 2,128 1,730	1,180 757	256 1,730
	SpainTurkey	2,965 14	1,878 14	6,811 14
	United States	10,379	$\frac{146}{5,827}$	13,135
	100001	10,010	0,021	10,100

ENTERED	FOR	HOME	CONSUMPTION.	ı
---------	-----	------	--------------	---

General Tarif	f.	Pr	eferential	lariff.		Total.	
Value.	Duty.	Quantity.	Value.	Duty.	Quantity.	Value.	Duty Collected.
\$	\$ cts.	Galls.	S	S cts.	Galls.	8	\$ ets.
16	57 60				24	16	57 60
2,167 112	1,186 45 40 85				2,425 29 31	2,167 112	1,186 45 40 85
41 72 223 95,121	10 45 35 35 112 65 29,789 75		, , , , , , , , , , , , , , , , , , , ,		59 183 113,197	41 72 223 95,121	10 45 35 35 112 65 29,789 75
125 10,340 171	98 20 5,679 00 75 05				10,362 95	125 10,340 171	98 20 5,679 00 75 05
3,698 493 107	2,085 15 392 40 96 35				3,903 978 257 645	3,698 493 107	2,085 15 392 40 96 35
459 40,141 12,439	18 50 29,982 75 9,266 68				115,811	40,141	18 50 29,982 75 9,266 68
165,709	78,869 58				270,805	165,709	78,869 58
887 329	433 82 359 66				599 932	887 329	433 82 359 66
302 3,811 53	22 60 312 60 3,770 56 55 10				55 793 9,383 140	302 3,811 53	$\begin{array}{c} 22 \ 60 \\ 312 \ 60 \\ 3,770 \ 56 \\ 55 \ 10 \end{array}$
1,676 107	1,354 00 65 70				3,040 120	1,676 107	1,354 00 65 70
7,189	6,374 04				15,062	7,189	6,374 04
157	102 28				170	157	102 28
40 621 987	63 15 768 17 678 64				178 165 1,877 1,234	157 40 621 987	63 15 768 17 678 64
182 146 757 9	196 58 123 16 763 40 3 32				458 256 1,730 2	182 146 757 9	196 58 123 16 763 40 3 32
3,985 14 345	3,306 93 8 54 230 60				6,811 14 410	3,985 14 345	$ \begin{array}{r} 3,306 & 93 \\ 8 & 54 \\ 230 & 60 \end{array} $
7,243	6,244 77	•••••			13,135	7,243	6,244 77

2-3 EDWARD VII., A. 1903

No. 1.—GENERAL STATEMENT

		TOTAL I		
ARTICLES IMPORTED.	Countries.	Quantity.	Value.	Quantity.
DUTIABLE GOODS—Con.		Galls.	\$	Galls.
Spirits and wines—Con. Wines of all kinds, except sparkling wines, &c.—Con.				
Containing over 28 p.c. and not over 29 p.c	Great Britain China France Germany	324 3,188 205	710 684 202	62 3,18 30 18
ŧ	Italy Japan Portugal St. Pierre	214 1,346 1 15	161 582 15	1,37 1,37 18
	Spain United States	8,539	6,397	6,51
	Total	14,233	8,952	13,28
Containing over 29 p.c. and not over 30 p.c.	Great Britain	Galls. 341 8,778	$\frac{486}{2,026}$	Galls. 8 8,8
	France	334 600 1,056	526 384 436	1,0
	Portugal	840 6,205 741	1,143 5,435 364	$9.1 \\ 1,0$
Containing over 20 p. a. and not	Total	18,895	10,800	22,0
Containing over 30 p.c. and not over 31 p.c	Great Britain Newfoundland China France	$ \begin{array}{r} 1,306 \\ 54 \\ 19,213 \\ 355 \end{array} $	1,850 279 4,474 313	1,2 19,0
5	Germany. Italy. Japan. Madeira. Portugal.	204 667 48 225	235 296 146 305	1 6
	St. Pierre. Spain. United States.	8,528 1,047	9,378 1,723	7,1
Containing over 31 p.c. and not	Total	31,651	19,007	30,4
over 32 p.c.	Great Britain	1,705 1 8,098 289	2,539 2 1,740 446	2,3 8,2 2
	Germany. Italy. Japan. Madeira.	206 960 1	202 399	19
	Portugal. Spain. United States.	3,332 $13,543$ $1,762$	3,730 15,190 1,832	3,9 13,9 1,7
	Total	29,897	26,081	31,0

T2		TTone	0	
ENTERED	FOR	HOME	CONSU	MPTION.

General Tari	ff.	Pr	eferential !	Cariff.		Total.		
Value.	Duty.	Quantity.	Value.	Duty.	Quantity.	Value.	Duty Collected.	
\$	\$ cts.	Galis.	\$	\$ cts.	Galls.	s	\$ ets	3.
1,012 684 235 ,54 318 616 224 15 5,808	516 78 1,289 08 174 20 60 40 258 26 651 02 128 40 9 60 3,954 80 228 52				627 3,188 305 130 479 1,373 180 15 6,519 448	1,612 684 235 54 318 616 224 15 5,808 254	516 7 1,289 0 174 2 60 4 258 2 651 0 128 4 9 6 3,954 8 228 5	08 00 10 06 02 10 60 60 60 60
9,220	7,271 06	• • • • • • • • • • • • • • • • • • • •	••••		13,255	9,220	7,271 0	6
1,069 2,041 430	634 46 3,869 65 253 69				Galls. 848 8,801 337	1,069 2,044 430	634 4 3,869 6 253 6	55
436 914 8,798 606	521 52 559 84 6,042 66 561 42				1,056 772 9,198 1,026	436 914 8,798 606	521 5 559 8 6,042 6 561 4	66
14,297	12,443 24				22,038	14,297	12,443 2	4
2,024 279 4,448 422 20 95 296 146 940	1,106 40 105 39 8,972 80 337 80 16 80 71 30 355 60 63 00 556 80				1,248 54 19,096 528 27 107 667 48 687	2,024 279 4,448 422 20 95 296 146 940	1,106 4 105 3 8,972 8 337 8 16 8 71 3 355 6 63 0 556 8	30 30 30 30 30 30
8,153	5,297 50				7,129	8,153	5,297 5	00
$\frac{1,036}{17,867}$	662 00				878	1,036	17,549 3	00
3,053 2 1,780 • 325 4	1,930 70 1,930 70 1 03 4,079 35 204 14 2 06				2,360 1 8,245 248 2*	3,053 2 1,780 325 4	1,930 7 1 0 4,079 3 204 1 2 0	0 4 03 35 4
173 390 1 4,769 15,047 1,663	136 61 514 75 0 73 3,134 36 10,512 71 1,267 31				197 925 1 3,962 13,950 1,787	173 390 1 4,769 15,047 1,663	136 6 514 7 0 7 3,134 3 10,512 7 1,267 3	5 3 6 1
27,207	21,783 75				31,678	27,207	21,783 7	-

2-3 EDWARD VII., A. 1903 No. 1.—GENERAL STATEMENT

		TOTAL IN	IPORTS.	
ARTICLES IMPORTED.	Countries.	Quantity.	Value.	Quantity.
. DUTIABLE GOODS—Con.		Galls.	\$	Galls.
Spirits and wines—Con. Wines of all kinds, except sparkling wines, &c.—Con. Containing over 32 p.c. and not over 33 p.c.		1,867 270 3,393 197 348 4 4,156 11,809	3,085 55 688 196 518 9 4,309 14,015	1,153 270 3,333 69 12 56 3,544 9;591
		1,418	1,074	1,547
2 Containing over 33 p.c. and not over 34 p.c	Great Britain. Newfoundland. China France. Italy. Japan. Portugal. Spain. United States. Total	22,503 2,130 2 785 38 598 178 4.992 8,201 2,034 18,958	3,998 13 220 83 1,061 97 6,832 9,884 1,391	2,120 2 693 246 106 178 4,959 6,736 1,808
over 35 p.c	Great Britain. Newfoundland. France. Portugal. Spain. United States. Total	3,011 2 87 6,145 6,385 1.145 ————————————————————————————————————	4,423 13 88 8,147 8,563 867 22,101	2,777 2 815 4,927 5,606 1,080
4 "Containing over 35 p.c. and not over 36 p.c.	Great Britain Newfoundland France Portugal	3,780 82 14 6,255	6,909 280 65 8,060	2,493 89 55 5,238
	Spain. United States	2,376 397	4,137 235	2,250 401
	Total	12,904	19,686	10,526
5 u 36 u 37 u	Great Britain	2,072 12 154 3,429 141 20	2,715 3 88 5,303 321 35	930 12 154 2,995 375 214
	Total	5,828	8,465	4,680

SESSIONAL PAPER No. 11

OF IMPORTS—Continued.

ENTERED FOR	HOME	CONSUMPTION.
-------------	------	--------------

General Tariff	î.	Pr	eferential I	Cariff.	Total.			
Value.	Duty.	Quantity.	Value.	Duty.	Quantity.	Value.	Duty Collected.	
s	\$ cts.	Galls.	s	\$ cts.	Galls.	\$	\$ cts.	
2,198 55 675 52 10 105 4,107 11,056	1,189 78 140 70 1,735 68 47 34 8 52 57 26 2,862 30 7,728 66				1,153 270 3,333 69 12 56 3,544 9,591	2,198 55 675 52 10 105 4,107 11,056	1,189 78 140 70 1,735 68 47 34 8 52 57 26 2,862 30 7,728 66	
1,088	1,038 02				1,547	1,088	1,038 02	
3,626 13 158 319 107 97 6,753 8,241 1,279	2,126 60 4 88 386 97 216 24 84 04 116 32 4,453 84 5,771 94 1,269 60				2,120 2 693 246 106 178 4,959 6,736 1,808	3,626 13 158 319 107 97 6,753 8,241 1,279	2,126 60 4 88 386 97 216 24 84 04 116 32 4,453 84 5,771 94 1,269 60	
20,593	14,430 43				16,848	20,593	14,430 43	
4,654 13 1,039 6,832 7,944 825	2,840 24 4 94 735 50 4,611 63 5,298 32 809 10				2,777 2 815 4,927 5,606 1,080	4,654 13 1,039 6,832 7,944 825	2,840 24 4 94 735 50 4,611 63 5,298 32 809 10	3
21,307	14,299 73				15,207	21,307	14,299 73	
5,006 305 50 7,032 3,249 241	2,872 95 140 45 45 25 4,990 52 2,212 20 292 85				2,493 89 55, 5,238' 2,250 401	5,006 305 50 7,032 3,249 241	2,872 95 140 45 45 25 4,990 52 2,212 20 292 85	4
15,883	10,554 22		• • • • • • • • •		10,526	15,883	10,554 22	
1,401 3 88 4,485 711 225	959 70 7 86 115 72 3,082 37 430 80 191 82				930 12 154 2,995 375 214	1,401 3 88 4,485 711 225	959 70 7 86 115 72 3,082 37 430 80 191 82	5
6,913	4,788 27	•••••			4,680	6,913	4,788 27	

2-3 EDWARD VII., A. 1903 No. 1.—General Statement

_					
				MPORTS.	
	ARTICLES IMPORTED.	Countries.	Quantity.	Value.	
					Quantity.
9 1	DUTIABLE GOODS—Con.		Galls.	8	Galls.
	Spirits and wines—Con. Wines of all kinds, except sparkling wines, &c.—Con.				
1	Containing over 37 p.c. and not over 38 p.c.	Great Britain	548	979	456
	0ver 50 p.c	China	9	2	9
		Portugal	201	628 175	209 87
	•	Spain United States	39	81	39
		Total	837	1,865	800
2	n 38 n 39 n	Great Britain	41 28	84	102
	·	Hong Kong	36	10	28 36
		France	2	7	2
		Total	107	108	168
3	20 40	China	331	0.4	991
3	" 39 " 40 "	FranceSpain	72	84 160	331 72 56
		Total	403	244	459
	Champagne and all other sparkling				
4	wines:— In bottles containing each not more		Doz.		Doz.
	than a quart but more than a pint, old wine measure		316	5,483	276
	old wine measure	Great Dittaill	910	0,400	210

Newfoundland.....

Belgium....

France..... Germany....

St. Pierre....

Spain.... United States.....

Great Britain

Newfoundland....

Belgium....

France....

Germany.....

Spain.... United States.....

Total....

"In bottles containing not more than a pint but more than half a pint, old

" In bottles containing one half pint

each or less......France.....

wine measure.....

5

6

Total....

1,223

1,223 13 5,952 176

13

29

7,723

358

34

10 78

 $20,720 \\ 240$

21,441

911

1,064

219 78,671 1,324

97

406

87,271

2,477

143,816

147,919

2,632

281

906

12

418

2

137

34

5,917

254

18,186

18,733

222

10

56

912

neral Tariff.		Pre	eferential T	ariff.		Total.	
Value.	Duty.	Quantity.	Value.	Duty.	Quantity.	Value.	Duty Collected.
\$	\$ cts.	Galls.	\$	\$ cts.	Galls.	85	\$ ets.
854	534 06 6 09				456 9	854 2	534 06 6 09
784	362 60				209	784	362 60
270 81	134 47 48 09				87 39	270 81	134 47 48 09
1,991	1,085 31				800	1,991	1,085 31
157	112 46				102	157	112 46
10	20 92 25 14				28 36	10	20 92 25 14
77	3 30				2	77	3 30
181	161 82				168	181	161 82
					-		
84	246 98				331	84	246 98
160 56	96 24 54 32				72 56	160 56	96 24 54 32
300	397 54				459	300	397 54
		Doz.			Doz.		
4,566	1,576 80				276	4,566	1,576 80
17 23	11 70 13 50				2	17 23	11 70 13 50
72,595	18,417 60				5,456	72,595	18,417 60
1,100	782 10 39 90				137	1,100 34	782 10 39 90
481	3 30 131 70				1 34	6 481	3 30 131 70
78,822	20,976 60	-			5,917	78,822	20,976 60
1,923	854 10 4 38				254	1,923	854 10 4 35
24	13 86 30,006 00)			10.100	24	13 80
119,867 921	420 60)			18,186	119,867 921	30,006 00 420 60
32 356	9 90 199 20)			10 56	32 356	9 90 199 20
123,132	31,507 98				18,733	123,132	31,507 95
-							
9.900	754 4	1			912	2,268	751 4
2,268	191 4				312	4,208	754 4

2-3 EDWARD VII., A. 1903

No. 1.—General Statement

		TOTAL I	MPORTS.	
ARTICLES IMPORTED.	Countries.	Quantity.	Value.	Quantity.
DUTIABLE GOODS—Con.			\$	
Spirits and wines—Con. Champagne and all other sparkling wines—Con. In bottles containing more than one quart each	France	Galls. 4 Doz. 8 Galls. 2 Doz. 2 Galls. 2	118 20	11 30 2 2 4
-	United States Total	Galls. 8 Doz. 13	179	20 17 52
2 Sponges	Great Britain			
		Lbs.		Lbs.
3 Starch, including farina, corn starch, &c	Great Britain	286,554 400 4,560 101,037	16,013 8 199 1,392	7,141 400 4,760 101,037 22,112
	GermanyJapanUnited States	5,500 42 892,799	106 6 38,176	37,790 42 895,086
	Total	1,290,892	55,900	1,068,368
4 Stearic acid. 5 Stockinettes for the manufacture of rubber boots and shoes, imported by manufacturers of rubber boots and shoes, for use	United States	31,033	2,681	31,033
exclusively in the manufacture thereof in their own factories	Great Britain United States		39,968	
6 Stone and manufactures of—	Total	Tons.	46,931	Tons.
Flagstones, granite, rough freestone, sandstone and all building stone, not hammered or chiselled	Great Britain France Norway & Sweden United States.	77 86 5 15,291	641 431 35 68,865	86 5 15,291
	Total	15,459	69,972	15,382

SESSIONAL PAPER No. 11

OF IMPORTS—Continued.

	_	_	-	
ENTERED	FOD	OME	CONS	TIMEDITION

eneral Tariff		Pı	referential	Tariff.		Total.	
Value.	Duty.	Quantity.	Value.	Duty.	Quantity.	Value.	Duty Collected.
\$	\$ cts.		\$	\$ cts.		. 8	\$ cts
458	85 80				Galls. 11 Doz. 30	} 458	85 86
20	15 90				Galls. 2 Doz. 2	20	15 90
202	47 60				Galls. 4 Doz. 20	202	47 60
680	149 30				Galls. 17 Doz. 52	680	149 30
1,695 737 2,733 81 348 30 30,960	339 00 147 40 546 60 16 20 69 60 6 00 6,192 00		13,565 178			15,260 915 2,733 81 348 30 30,960	2,147 65 171 18 546 60 16 20 69 60 6 00 6,192 00
36.584	7,316 80		13,743	1,832 36		50,327	9,149 10
453 8 197 1,392 436 828 6 38,345 41,665	107 12 6 00 71 40 1,515 59 331 68 566 85 0 63 13,426 69 16,025 96	294,766	16,570	2,948 26	301,907 400 4,760 101,037 22,112 37,790 42 895,086 1,363,134	17,023 8 197 1,392 436 828 6 38,345 58,235	3,055 38 6 00 71 40 1,515 59 331 68 566 85 0 63 13,426 69
2,681	536 20	• • • • • • • • •	•••••		31,033	2,681	536 20
36 39,968 40,004	5 40 5,995 20 6,000 60		6,927	692 70		6,963 39,968 46,931	698 10 5,995 20 6,693 30
431 35 68,865	64 65 5 25 10,329 75	Tons. 77	641	64 10	Tons	641 431 35 68,865	64 10 64 65 5 25 10,329 75
69,331	10,399 65	77	641	64 10	15,459	69,972	10,463 75

2-3 EDWARD VII., A. 1903 No. 1.—General Statement

_	All the second s		•		
			Total 1	MPORTS.	
	ARTICLES IMPORTED.	Countries.	Quantity.	Value.	Quantity.
					Quantity.
	DUTIABLE GOODS—Con.		Tons.	\$	Tons.
1	Stone and manufactures of—Con. Granite and freestones, dressed; all other building stone dressed, except				
	marble	Great Britain United States	463 2,323		2,323
		Total	2,786	29,102	2,323
,2	Granite, sawn only	United States	15	247	15
3	Granite finished and polished	Great Britain United States	592 49	19,593 1,817	49
		Total	641	21,410	49
4	Manufacture of, N.O.P	Great Britain France.			
		United States			
		Total		27,056	
5	Flagstones, dressed	United Stated	232	1,231	232
6	Grindstones, not mounted and not less than 36 inches in diam	Great Britain		5,289	
		France United States		15	
		Total		34,496	
7	Grindstones, N.E.S	United States		6,342	
8	Paving blocks	United States		8,512	
9	Manufactures of stone, N.O.P	Great Britain		1,016	
		China		6 44 684	
		United States			
		Total		15,422	
10	Straw	United States	15	133	15
		, 54			
11	Carpeting, rugs, mats and matting	Great Britain China		168 1,759	
		Germany Japan		47,232 6,066	
		United States	*******	6,066	
		Lotal		55,254	

ENTERED FOR HOME CONSUMPTION.

General Tari	ff.	Pr	eferential T	Cariff.		Total.	
Value.	Duty.	Quantity.	Value.	Duty.	Quantity.	Value.	Duty Collected.
\$	\$ cts	Tons.	8	\$ cts.	Tons.	s	\$ ets.
27,877	5,525 4	463	1,225	163 34	463 2,323	1,225 27,877	163 34 5,525 40
27,877	5,525 4	0 463	1,225	163 34	2,786	29,102	5,688 74
247	49 4	0		• • • • • • • • • • • • • • • • • • • •	15	247	49 40
1,817	635 9	592	19,593	4,572 14	592 49	19,593 1,817	4,572 14 635 95
1,817	635 9	592	19,593	4,572 14	6,41	21,410	5,208 09
464 102 2,698	162 40 35 70 944 30	0	23,792	5,551 85		24,256 102 2,698	5,714 25 35 70 944 30
3,264	1,142 40	0	23,792	5,551 85	• • • • • • • • • • • • • • • • • • • •	27,056	6,694 25
1,231	246 20)			232	1,231	246 20
15 29,192	2 25 4,378 80	5	5,289	528 90		5,289 15 29,192	528 90 2 25 4,378 80
29,207	4,381 08	5	5,289	528 90		34,496	4,909 95
6,342	1,585 50)				6,342	1,585 50
8,512	1,702 40		* * * * * * * * * *	• • • • • • • • • • • • • • • • • • • •		8,512	1,702 40
6 6 44 684 13,422	1 80 1 80 13 20 205 20 4,026 60		1,010	202 00		1,016 6 44 684 13,422	203 80 1 80 13 20 205 20 4,026 60
14,162	4,248 60		1,010	202 00		15,172	4,450 60
133	26 60				15	133	26 60
1,759 29 36,203 6,066	439 75 7 25 9,050 75 1,516 50		168	28 01		168 1,759 29 36,203 6,066	28 01 439 75 7 25 9,050 75 1,516 50
44,057	11,014 25		168	28 01		44,225	11,042 26

11—ii— $15\frac{1}{2}$

2-3 EDWARD VII., A. 1903

No. 1.—General Statement

			Total I	MPORTS.	
	ARTICLES IMPORTED.	Countries.	Quantity.	Value.	
			Quantity.	v arue.	Quantity.
	DUTIABLE GOODS—Con.			\$	
1	Straw—Con. Manufactures of, N.O.P	Great Britain. China France. Germany Holland ! United States.		40 151 13,543 1,953	
		Total		19,073	
2	Sugars, syrups and molasses— Sugar, above No. 16 D. S. in colour, and		Lbs.		Lbs.
	all refined sugars of whatever kinds, grades or standards	Great Britain	8,167,431 6,628 93,155 1,620 790,404 875,697 1,220,412 21,056,404 3,657,272 100,235 220 17,488,769	178,928 182 2,552 28 17,378 21,677 37,316 483,172 92,358 2,815 11 492,415	7,908,530 6,628 1,315 151,109 592,784 911,027 1,182,414 19,260,160 3,553,551 100,235 220 17,673,356
	·	Total	53,458,247	1,328,832	51,341,329
3	Sugar, N.E.S., not above No. 16 D. S. in colour, sugar drainings, or pumpings drained in transit, melado or concentrated melado, tank bottoms and sugar concrete	Great Britain. British Guiana. B. W. Indies Hong Kong Belgium China Cuba. Dutch East Indies France Germany Peru. Porto Rico. United States.	6,008,537 7,401,458 39,059,750 1,078 14,950,899 8,563 69,088,151 163,127,561 1,121,815 3,578 3,856,779	127,377 154,135 723,859 21 303,121 153 42 699,853 1,297,066 3,169,975 19,498 1002 81,010	415,826 1,078 17,138,861 8,563 600 18,752,610 58,926,290 164,245,501 9,253,922 3,578 4,548,304
		Total	337,900,702	6,576,212	275,482,867
4	Syrups and molasses of all kinds, N.O.P., the product of the sugar cane or beet, N.E.S., and all imitations thereof or substitutes therefor		41,945 5,712 58 1,262,710 1,810,425	1,571 257 1 24,184 26,013	1 000 710

SESSIONAL PAPER No. 11 OF IMPORTS—Continued.

General Tari	iff.	Pr	eferential I	Cariff.		Total.		
Value.	Duty.	Quantity.	Value.	Duty.	Quantity.	Value.	Duty Collected.	
8	\$ ets.		\$	\$ ets.		8	\$ cts	
1,239 40 151 13,543 1,953 2,082	247 80 \$ 00 30 20 2,708 60 390 60 416 40		65	8 66		1,304 40 151 13,543 1,953 2,082	256 46 8 00 30 20 2,708 60 390 60 416 40	0 0 0
19,008	3,801 60		65			19,073	3,810 26	6
	-	Lbs.			Lbs.			
177,539 182 33 4,636 13,180 22,752 35,994 446,678 91,511 2,815 11 497,789	88,769 50 91 00 16 50 2,318 00 6,540 40 11,376 00 16,854 00 222,959 00 42,757 50 1,407 50 248,894 54	32,414 5,685			7,940,944 6,628 7,000 151,109 592,784 911,027 1,182,414 19,260,160 3,553,551 100,235 220 17,673,356	178,209 182 177 4,636 13,180 22,752 35,994 446,678 91,511 2,815 11 497,789	89,006 73 91 00 68 34 2,318 06 6,540 40 11,376 00 16,854 00 222,959 00 42,757 50 1,407 50 5 50 248,894 54	0
1,293,120	641,989 44	38,099	814	289 09	51,379,428	1,293,934	642,278 53	-
48,387 74 11,886 21 350,341 153 42 419,196 1,137,404 3,127,269 234,760 102 105,628 5,435,263	16,934 45 26 30 4,175 00 4,175 00 7 35 122,650 35 55 08 14 70 146,115 92 398,020 74 1,114,438 22 78,366 00 36,966 56 1,917,806 67	697,652 6,195,010 36,320,490 	16,078 126,628 780,905	3,215 60 25,325 60 160,801 77	2,883,160 6,197,236 36,736,316 1,078 17,138,861 8,563 600 18,752,610 58,926,290 164,245,501 9,253,922 3,578 4,548,304 318,696,019	64,465 126,702 792,791 21 350,341 153 42 419,196 1,137,404 3,127,269 234,760 102 105,628 6,358,874	20,150 05 25,351 90 164,976 77 7 7 35 122,650 35 55 08 14 70 146,115 92 398,020 74 1,114,438 22 78,366 00 36,966 56	
93 257 1 24,538	27 69 42 84 0 42 9,907 97	25,034	1,148	125 17	28,726 5,712 58 1,321,056	1,241 257 1 24,538	152 86 42 84 0 42 9,907 97	4
24,889	9,978 92	25,034	1,148	125 17	1,355,552	26,037	10,104 09	

2-3 EDWARD VII., A. 1903 No. 1.—General Statement

	•		Total 1	Imports.	
	ARTICLES IMPORTED.	Countries.	Quantity.	Value.	Quantity.
	DUTIABLE GOODS—Con.		Galls.	\$	Galls.
1	Sugars, syrups and molasses—Con. Molasses produced in the process of the nanufacture of cane sugar from the juice of the cane without any admixture with any other ingredients, when imported in the original package in which it was placed at the point of production and not afterwards subjected to any process of treating or mixing. Testing by po-				
	lariscope, 40 degrees or over	Great Britain British Guiana	148,055	24,588	
		B. W. Indies Danish W. Indies Porto Rico United States	2,997,634 55,717 1,234,480 586,701	463,217 8,901 260,403 137,209	118,588 21,732 1,208,644 587,463
		Total	5,022,587	894,318	1,936,427
	0				
2	" " 39	B. W. Indies			
3	n n 38	B. W. Indies United States	1,055 1,668		1,266
	•	Total	2,723	540	1,266
	07	TT '4 1 C4 4	015	05	017
4	" " 37	United States	217	65	217
5	ıı ıı 36	B. W. Indies	172	19	
6	,, ,, 35	United States	1,364	273	1,364
7	Sugar candy, brown or white, and confectionery, including sweetened gums, candied peel and pop corn	Great Britain. Hong Kong. Belgium China France. Germany Italy Japan Switzerland Turkey United States.	Lbs. 839,954 297 2,974 33,315 36,394 15 19,042 2,996	10 84 1,057 7,549 3 957 252	Lbs. 45,755 297 33,435 36,995 1,024 19,042 2,996 200 2,238 484,440
		Total	1,419,049	163,633	626,422
8	Glucose or grape sugar, glucose syrup and corn syrup or any syrups containing any admixture thereof		100 4,894,158	8	100 5,090,259
1		Total	4,894,258	101,744	5,090,359

General Tari	ff.	Pre	eferential T	ariff.		Total.		
Value.	Duty.	Quantity.	Value.	Duty.	Quantity.	Value.	Duty Collected.	
\$	\$ cts.	Galls.	\$	\$ cts.	Galls.	\$	\$ cts.	
25,399 3,574 279,235 138,365	2,075 29 380 31 21,151 43 10,280 60	12,470 314 2,565,667	1,996 79 450,708	3 66	12,470 314 2,684,255 21,732 1,208,644 587,463	1,996 79 476,107 3,574 279,235 138,365	145 48 3 66 32,008 19 380 31 21,151 43 10,280 60	
446,573	33,887 63	2,578,451	452,783	30,082 04	4,514,878	899,356	63,969 67	
		5,074	1,049	93 02	5,074	1,049	93 02	2
238	47 45	5,058	1,081	126 45	5,058 1,266	1,081 238	126 45 47 45	
238	47 45	5,058	1,081	126 45	6,324	1,319	173 90	
65	10 31				217	65	10 31	4
		2,214	417	84 87	2,214	417	84 87	5
273	92 07				1,364	273	92 07	6
4,275 10	1,725 11 4 98	Lbs. 804,231	80,131	21,379 30	Lbs. 849,986 297	84,406 10	23,104 41 4 98	
1,042 7,665 37 957 252 100 138 70,383	2,873 72 18 07 430 26 103 18 36 00 59 49				33,435 36,995 1,024 19,042 2,996 200 2,238 484,440	1,042 7,665 37 957 252 100 138 70,383	531 87 2,873 72 18 07 430 26 103 18 36 00 59 49 27,086 25	
84,859	32,868 93	804,231	80,131	21,379 30	1,430,653	164,990	54,248 23	3
103,429	0 75 38,177 01			!	100 5,090,259	8 103,429	0 75 38,177 01	8
103,437	38,177 78				5,090,359	103,437	38,177 70	3

2-3 EDWARD VII., A. 1903

No. 1.—GENERAL STATEMENT

				-
		TOTAL 1	MPORTS.	
ARTICLES IMPORTED.	COUNTRIES.			
		Quantity.	Value.	
				Quantity.
DUTIABLE GOODS—Con.		Lbs.	\$	Lbs.
Sugars, syrups and molasses—Con.	***			
Saccharine or any product containing over one-half per cent thereof	Belgium	200	350	200
	Germany	1,864 70	2,420 99	1,864 70
	Total	2,134	2,869	
2 Sugar, maple, and maple syrup	United States	72,605	7,380	84,715
		. 1		
Table cloths, all kinds	Great Britain			
1	Austria Hungary France			
	Germany		269	
*	United States			***************************************
	Total		35,751	*****
4 Tallow.	. Great Britain	43,753	2,563	
	B. W. Indies Germany	3,422 3,917	103 247	$3,422 \\ 3,917$
1	United States	25,212	1,722	
	Total	76,304	4,635	28,876
5 Tape lines of any material	Great Britain		5,243	
	France		35	
	United States			• • • • • • • • • •
COMP. House	Total		11,675	
6 Tea of Ceylon, black	Great Britain	5,537	980	5,517
	B. E. Indies United States	1,053 9,636	299 1,616	1,053 9,636
	Total	16,226	2,895	16,206
7 anon	Crost Pritain	CO	41	CO
7 " green	Great Britain United States	20,471	3,797	20,471
	Total	20,531	3,838	20,531
8 India, black	Great Britain	30	8	30
	United States	54,458	8,463	54,458
	Total	54,488	8,471	54,488
9 11 11, green	Great Britain	20	10	20

SESSIONAL PAPER No. 11

OF IMPORTS—Continued.

350	neral Tari	ff.	Pı	referential '	Fariff.		Total.	
350	Value.	Duty.	Quantity.	Value.	Duty.	Quantity.	Value.	Duty Collected.
2,420 484 00 1,864 2,420 484 00 2,869 573 80 2,134 2,869 573 80 9,551 1,910 20 84,715 9,551 1,910 20 3,174 952 20 26,895 5,379 00 30,069 6,331 20 3,174 1952 20 26,895 5,379 00 30,069 6,331 20 421 192 60 442 192 60 422 192 60 2,740 822 00 2,740 822 00 20 2,740 82 20 2,740 80 70 269 80 70 269 80 70 30,069 80 70 1,012 303 60 30,069 35,071 7,831 80 80 70 30,069 80 70 30,069 80 70 30,069 80 70 30,069 80 70 30,069 80 70 30,069 80 70 30,069 80 70 30,069 80 70 30,069 80 70 30,069 80 70 30,069 80 70 30,069 80 70 30,069 80 70 80 80 80 70 30,069 80 70 30,069 80 70 30,069	s	\$ ets.	Lbs.	\$	S cts.	Lbs.	\$.	\$ cts.
2,420 484 00 1,864 2,420 484 02 199 19 86 2,869 573 80 2,134 2,869 573 80 9,551 1,910 20 84,715 9,551 1,910 20 3,174 952 20 26,895 5,379 00 30,069 6,331 20 339 101 70 442 192 60 442 192 60 2,740 822 00 2,740 822 00 22,740 822 00 2,740 822 00 2,740 822 00 80 70 209 80 70 1,012 303 60 30,069 80 70 30,009 80 70 80 70 1,012 303 60 30 30,009 80 70 2009 80 70 80 70 80 70 2009 80 70 80 70 80 70 80 70 80 70 80 70 80 70 80 70 80 70 80 70 80 70 80 70 80 70 80 70 80 80 80 70 80 70 80 70 80 70 80 70 80 70 80 70 80 70 80 70 80 70 80 70 80 80 80 70 80 80 80 80	1			1				
9,551 1,910 20 84,715 9,551 1,910 20 3,174 952 20 26,895 5,379 00 30,069 6,331 20 339 101 70 339 101 70 42 192 60 42 192 60 2740 822 00 26,895 269 80 70 269 80 70 1,012 803 60 269 80 70 1,012 803 60 1,012 803 60 80 70 1,012 803 60 1,012 803 60 1,012 803 60 1,012 803 60 1,012 803 60 1,012 803 60 1,012 803 60 1,012 803 60 1,012 803 60 1,012 803 60 1,012 803 60 1,012 803 60 1,012 803 60 <td< td=""><td>2,420</td><td>484 00</td><td></td><td></td><td></td><td>1,864</td><td>2,420</td><td>70 00 484 00 19 80</td></td<>	2,420	484 00				1,864	2,420	70 00 484 00 19 80
3,174 952 20 26,895 5,379 00 30,069 6,331 20 339 101 70 339 101 70 642 192 60 642 192 60 2,740 822 00 2,740 822 00 269 80 70 269 80 70 1,012 303 60 1,012 303 60 8,176 2,452 80 26,895 5,379 00 35,071 7,831 80 103 20 60 3,422 103 20 60 247 49 40 3,917 247 49 40 1,488 297 60 21,537 1,488 297 60 1,888 367 60 43,753 2,563 341 74 72,629 4,401 709 34 515 128 75 4,728 788 03 5,243 916 78 87 1,101 275 25 3,34 1,674 72,629 4,401 709 34 515 1,28 75 4,728 788 03 5,243 916 78 87 5,296 1,324 00 5,266 1,534 00 5,266 1,524 00 90<	2,869	573 80				2,134	2,869	573 80
3,174 952 20 26,895 5,379 00 30,069 6,331 20 339 101 70 339 101 70 642 132 60 642 192 60 2,740 822 00 2,740 822 00 269 80 70 269 80 70 1,012 303 60 8,176 2,452 80 26,895 5,379 00 35,071 7,831 80 103 20 60 3,422 103 20 60 247 49 40 3,917 247 49 40 1,488 297 60 21,537 1,488 297 60 1,888 367 60 43,753 2,563 341 74 72,629 4,401 709 34 515 128 75 4,728 788 03 5,243 916 78 87 1,101 275 25 33 33 8 75 1,101 275 25 1,241 1,242 1,242 1,242 1,242 1,242 1,242 1,242 1,242 1,242 1,242 1,242 1,242 1,242 1,242 1,242 1,242 1,242 1,242 1,242								
339 101 70 339 101 70 642 192 60 642 192 60 2,740 822 00 2,740 822 00 269 80 70 269 80 70 1,012 303 60 1,012 308 60 8,176 2,452 80 26,895 5,379 00 35,071 7,831 80 103 20 60 33,917 247 49 40 3,422 103 20 60 247 49 40 3,917 247 49 40 21,537 1,488 297 60 1,838 367 60 43,753 2,563 341 74 72,629 4,401 709 34 515 128 75 4,728 788 03 5,243 916 78 35 8 75 35 8 75 35 8 75 1,101 275 25 1,101 275 25 5,296 1,324 00 6,947 1,736 75 4,728 788 03 11,675 2,524 78 968 96 80 20 12<	9,551	1,91020				84,715	9,551	1,910 20
339 101 70 339 101 70 642 192 60 642 192 60 2,740 822 00 2,740 822 00 269 80 70 269 80 70 1,012 303 60 1,012 308 60 8,176 2,452 80 26,895 5,379 00 35,071 7,831 80 103 20 60 33,917 247 49 40 3,422 103 20 60 247 49 40 3,917 247 49 40 21,537 1,488 297 60 1,838 367 60 43,753 2,563 341 74 72,629 4,401 709 34 515 128 75 4,728 788 03 5,243 916 78 35 8 75 35 8 75 35 8 75 1,101 275 25 1,101 275 25 5,296 1,324 00 6,947 1,736 75 4,728 788 03 11,675 2,524 78 968 96 80 20 12<								
$\begin{array}{c ccccccccccccccccccccccccccccccccccc$	3,174			26,895	5,379 00			
269 80 70 1,012 303 60 1,012 308 60 8,176 2,452 80 26,895 5,379 00 35,071 7,831 80							642	192 60
1,012 303 60 1,012 308 60 8,176 2,452 80 26,895 5,379 00 35,071 7,831 80 103 20 60 3,422 103 20 60 247 49 40 3,917 247 49 49 247 49 40 21,537 1,488 297 60 21,537 1,488 297 60 21,537 1,488 297 60 1,838 367 60 43,753 2,563 341 74 72,629 4,401 709 34 515 128 75 4,728 788 03 5,243 916 78 8 75 35 8 75 1,101 275 25 35 1,24 00 5,296 1,324 00 5,296 1,324 00 6,947 1,736 75 4,728 788 03 11,675 2,524 78 968 96 80 20 12 0 80 5,537 980 97 60 29 90 1,616 161 60 9,636 1,616 161 60 2,895 289 10 41 4 10 60 41,053 2,99 29 90 1,616 161 60 20,471 3,797 379 70 3,838 383 80 20 12 0 80 16,226 2,89	2,740						2,740	822 00
103		80 70 303 60						80 70 303 60
103 20 60 3,422 103 20 60 247 49 40 3,917 247 49 40 1,488 297 60 21,537 1,488 297 60 1,838 367 60 43,753 2,563 341 74 72,629 4,401 709 34 515 128 75 4,728 788 03 5,243 916 78 8 75 1,101 275 25 1,101 275 25 1,101 275 25 1,324 00 6,947 1,736 75 4,728 788 03 11,675 2,524 78 968 96 80 20 12 0 80 5,537 980 97 60 299 29 90 1,616 161 60 9,636 1,616 161 60 2,883 288 30 20 12 0 80 16,226 2,895 289 10 41 4 10 60 41 4 10 3,797 379 70 20,471 3,797 379 70 3,838 383 80 20,531 3,838 8 0 80 8,463 846 30 54,488	8,176	2,452 80		26,895	5,379 00		35,071	7,831 80
103 20 60 3,422 103 20 60 247 49 40 3,917 247 49 40 1,488 297 60 21,537 1,488 297 60 1,838 367 60 43,753 2,563 341 74 72,629 4,401 709 34 515 128 75 4,728 788 03 5,243 916 78 8 75 1,101 275 25 1,101 275 25 1,101 275 25 1,324 00 6,947 1,736 75 4,728 788 03 11,675 2,524 78 968 96 80 20 12 0 80 5,537 980 97 60 299 29 90 1,616 161 60 9,636 1,616 161 60 2,883 288 30 20 12 0 80 16,226 2,895 289 10 41 4 10 60 41 4 10 3,797 379 70 20,471 3,797 379 70 3,838 383 80 20,531 3,838 8 0 80 8,463 846 30 54,488								
247 49 40 3,917 247 49 40 1,488 297 60 21,537 1,488 297 60 1,838 367 60 43,753 2,563 341 74 72,629 4,401 709 34 515 128 75 4,728 788 03 5,243 916 78 8 75 35 8 75 1,101 275 25 1,101 275 25 1,275 25 1,324 00 6,947 1,736 75 4,728 788 03 11,675 2,524 78 968 96 80 20 12 0 80 5,537 980 97 60 299 29 90 1,053 299 29 90 29 90 1,053 299 29 90 1,616 161 60 9,636 1,616 161 60 2,883 288 30 20 12 0 80 16,226 2,895 289 10 41 4 10 60 41 4 10 3,797 379 70 3,797 379 70 3,838 383 80 8 0 80 54,458 8,463 846 30 846 30 846 30 846 30 <td></td> <td></td> <td>43,753</td> <td>2,563</td> <td>341 74</td> <td>43,753</td> <td>2,563</td> <td>341 74</td>			43,753	2,563	341 74	43,753	2,563	341 74
1,488 297 60 21,537 1,488 297 60 1,838 367 60 43,753 2,563 341 74 72,629 4,401 709 34 515 128 75 4,728 788 03 5,243 916 78 8 75 1,101 275 25 1,101 275 25 1,101 275 25 1,324 00 6,947 1,736 75 4,728 788 03 11,675 2,524 78 968 96 80 20 12 0 80 5,537 980 97 60 299 29 90 1,053 299 29 90 29 90 1,616 161 60 9,636 1,616 161 60 2,883 288 30 20 12 0 80 16,226 2,895 289 10 41 4 10 60 41 4 10 3,797 379 70 3,797 3,797 3,797 3,797 3,797 3,797 3,797 3,797 3,797 3,797 3,797 3,797 3,797 3,797 3,4458 8,463 8,463 8,463 8,463 8,463 8,463 8,463 <t< td=""><td></td><td></td><td></td><td></td><td>• • • • • • • • • • • • • • • • • • • •</td><td>3,422</td><td></td><td>20 60</td></t<>					• • • • • • • • • • • • • • • • • • • •	3,422		20 60
515 128 75 4,728 788 03 5,243 916 78 35 8 75 1,101 275 25 1,101 275 25 5,296 1,324 00 5,296 1,324 00 6,947 1,736 75 4,728 788 03 11,675 2,524 78 968 96 80 20 12 0 80 5,537 980 97 60 299 29 90 10 1,053 299 299 29 90 1,616 161 60 9,636 1,616 161 60 2,883 288 30 20 12 0 80 16,226 2,895 289 10 41 4 10 60 41 4 10 3,797 379 70 20,471 3,797 379 70 3,838 383 80 20,531 3,838 383 80 8 0 80 54,458 8,463 846 30 8,463 846 30 54,458 8,463 846 30 8,471 847 10 54,488 8,471 847 10						21,537		297 60
35 8 75 1,101 275 25 5,296 1,324 00 6,947 1,736 75 4,728 968 96 80 20 299 29 90 1,616 161 60 2,883 288 30 20 12 0 80 1,053 299 29 90 1,616 161 60 2,883 288 30 20 12 0 80 16,226 2,895 289 10 41 4 10 3,797 379 70 3,838 383 80 8 0 80 8 0 80 8 30 8 8,463 846 30 8,471 847 10	1,838	367 60	43,753	2,563	341 74	72,629	4,401	709 34
35 8 75 1,101 275 25 5,296 1,324 00 6,947 1,736 75 4,728 968 96 80 20 299 29 90 1,616 161 60 2,883 288 30 20 12 0 80 1,053 299 29 90 1,616 161 60 2,883 288 30 20 12 0 80 16,226 2,895 289 10 41 4 10 3,797 379 70 3,838 383 80 8 0 80 8 0 80 8,463 846 30 8,463 846 30 8,471 847 10	515	198 75		4 798	788 03		5 243	916.78
5,296 1,324 00 5,296 1,324 00 6,947 1,736 75 4,728 788 03 11,675 2,524 78 968 96 80 299 29 90 29 90 1,616 20 12 0 80 5,537 980 299 29 90 29 90 1,616 161 60 299 299 299 29 90 20 20 20 20 20 20 20 20 20 20 20 20 20		8 75		3,820	100 00		35	8 75
6,947 1,736 75 4,728 788 03 11,675 2,524 78 968 96 80 20 12 0 80 5,537 980 97 60 299 29 90 1,616 161 60 9,636 1,616 161 60 2,883 288 30 20 12 0 80 16,226 2,895 289 10 41 4 10 60 41 4 10 3,797 379 70 20,471 3,797 379 70 3,838 383 80 20,531 3,838 383 80 8 0 80 54,458 8,463 846 30 8,463 846 30 54,458 8,463 846 30 8,471 847 10 54,488 8,471 847 10		275 25 1 394 00		• • • • • • • • • • • • • • • • • • • •				275 25
968 96 80 20 12 0 80 5,537 980 97 60 299 1,616 161 60 9,636 1,616 161 60 29 90 2,883 288 30 20 12 0 80 16,226 2,895 289 10 41 4 10 60 41 4 10 3,797 379 70 20,471 3,797 379 70 3,838 383 80 20,531 3,838 383 80 8 0 80 0 80 54,458 8,463 846 30 8,471 847 10 54,488 8,471 847 10				4,728	788 03			
290 1,616 161 60 1,053 299 29 90 1,616 161 60 9,636 1,616 161 60 2,883 288 30 20 12 0 80 16,226 2,895 289 10 41 4 10 60 41 4 10 3,797 379 70 20,471 3,797 379 70 3,838 383 80 20,531 3,838 383 80 8 0 80 0 80 8,463 8,463 846 30 8,463 846 30 30 8,463 846 30 8,471 847 10 54,488 8,471 847 10								
1,616 161 60 2,883 288 30 20 12 0 80 16,226 2,895 289 10 41 4 10 60 3,797 379 70 20,471 3,797 3,838 383 80 8 0 80 8,463 846 30 8,471 847 10 54,488 8,471 847 10		96 80	20	12	0 80	5,537		97 60
2,883 288 30 20 12 0 80 16,226 2,895 289 10 41						1,053 9,636		
3,797 379 70 20,471 3,797 379 70 3,838 383 80 20,531 3,838 383 80 8 0 80 30 8 0 80 8,463 846 30 54,458 8,463 846 30 8,471 847 10 54,488 8,471 847 10	2,883	288 30	20	12	0 80	16,226	2,895	289 10
3,797 379 70 20,471 3,797 379 70 3,838 383 80 20,531 3,838 383 80 8 0 80 30 8 0 80 8,463 846 30 54,458 8,463 846 30 8,471 847 10 54,488 8,471 847 10	. 41	4.10				CO	41	4.10
8 0 80		379 70		• • • • • • • • • • • • • • • • • • • •	• • • • • • • • • • • • •	20,471		379 70
8,463 846 30	3,838	383 80				20,531	3,838	383 80
8,463 846 30	8	0 80	`			30	8	0 80
					·····			
	8,471	847 10				54,488	8,471	847 10
10 1 00 20 10 1 00	10	1 00				20	10	1.00

2-3 EDWARD VII., A. 1903

No. 1.—General Stat	TEMENT	ł
---------------------	--------	---

		Total I	MPORTS.	
ARTICLES IMPORTED.	COUNTRIES.	Quantity.	Value.	Quantity.
DUTIABLE GOODS—Con.		Lbs.	\$	Lbs.
1 Tea of China, black	China United States	55 24,110	5,006	55 24,110
	Total	24,165	5,018	24,165
2 " green	United States	40,688	10,224	4,270
3 "Japan, green	Great Britain Japan United States	207,155	5 44,300	$\begin{array}{c} 20 \\ 1,400 \\ 86,823 \end{array}$
	Total	207,175	44,305	88,243
4 " other countries, black	Great Britain France United States	60 1 1,707	35 1 397	60 1 1,707
	Total	1,768	433	1,768
5 " " green	United States	11,725	1,517	15,676
6 Telephones and telegraph instruments	Great Britain France United States		557 130 28,083	
	Total		28,770	
7 Tin and manufactures of: Tin plate in sheets, decorated	United States	9,193	581	9,193
8 Tinware, plain, japanned, or lithographed, and all manufactures of tin, N.E.S.	Great Britain Belgium		3	-
	Egypt. France Germany Japan Portugal. Jwitzerland		696 6,046	
	United States		98,001	

105,212

26,303 00

SESSIONAL PAPER No. 11

OF IMPORTS—Continued.

General Tariff. Preferential Tariff.			Total.				
Value.	Duty.	Quantity.	Value.	Duty.	Quantity.	Value.	Duty Collected.
\$	\$ cts.	Lbs.	\$	\$ cts.	Lbs.	\$	\$ cts.
5,006	1 20 500 60				24,110	5,006	$\begin{array}{c} 1 & 20 \\ 500 & 60 \end{array}$
5,018	501 80		• • • • • • • • • • • • • • • • • • • •		24,165	5,018	501 80
1,279	127 90	****			4,270	1,279	127 90
5 194 15,812	0 50 19 40 1,581 20				20 1,400 86,823	5 194 15,812	0 50 19 40 1,581 20
16,011	1,601 10		•••••		88,243	16,011	1,601 10
35 1 397	3 50 0 10 39 70				60 1 1,707	35 1 397	3 50 0 10 39 70
433	43 30	• • • • • • • • • • • • • • • • • • • •			1,768	433	43 30
2,024	202 40	•••••			15,676	2,024	202 40
547 130 28,083	136 75 32 50 7,020 75		10	1 67	,	557 130 28,083	138 42 32 50 7,020 75
28,760	7,190 00	• • • • • • • • • • • • • • • • • • • •	10	1 67		28,770	7,191 67
581	145_25				9,193	581	145 25
669 3 12	· 167 25 0 75 3 00		9,903	1,650 65		10,572 3 12	1,817 90 0 75 3 00
6 696 6,088 67 2	$\begin{array}{c} 1 & 50 \\ 174 & 00 \\ 1,522 & 00 \\ 16 & 75 \\ 0 & 50 \end{array}$					6 696 6,088 67 2	1 50 174 00 1,522 00 16 75 0 50

9,903

1,650 65 ...

115,115

27,953 65

2-3 EDWARD VII., A. 1903 No. 1:—GENERAL STATEMENT

	• -	TOTAL I	MPORTS.	
ARTICLES IMPORTED.	Countries.			
		Quantity.	Value.	Quantity
DUTIABLE GOODS—Con.			s	
obacco and manufactures of:			\$	
Cigarettes	Great BritainNo Lbs.	$\begin{array}{c} 4,901,000 \\ 12,387 \end{array}$	22,124	3,889,
	Malta No.	351,000	1,262	311,
	CubaNo.	947 24,000	500	32,
	Lhs	142	502	32,
	EgyptNo.	1,861,722	13,279	1,835,
	FranceNo.	5,409 23,000	127	5, 23.
	Germany Lbs.	63		
	Germany No.	64,000 109	552	60,
	HollandNo.	5,500	27	5,
	MexicoNo.	100,000	319	75,
	Lbs.	230		
	Philippine Is'dsNo. Lbs.	7,224		11,
	St. PierreNo.	6,000	30	6,
	SwitzerlandNo.	2,500	7	2,
	Lbs.	6		
	United StatesNo. Lbs.	339,720 903	2,958	330,
	TotalNo. Lbs.	7,685,666 20,233	41,195	6,581, 17,
Cigars	Great Britain No. Lbs.	76,950 773	4,762	81,
	Brit. E. Indies. No.	10,000	122	10,
	Brit. W. Indies. No.	$\frac{142}{32,000}$	1,271	36,
• • • • • • • • • • • • • • • • • • • •	Lbs.	427		
	Hong Kong. No.	11,350 147	134	11,
	BelgiumNo.	8,000	65	8,
	China Lbs.	$\frac{79}{4,000}$	42	4,
	Lbs.	23		Í
	Cuba	5,452,900 61,060	227,423	5,856, 64,
	GermanyNo.	65,300	1,379	65,
	Lbs.	809	65	1
	HollandNo.	4,500 52	09	4,
	JapanNo.			13,
	Lbs. MexicoNo.	421,950	7,839	449,
	Lbs.	4,550	9,669	4,
	Philippine Is'ds. No. Lbs.	$828,500 \\ 9,126$		865, 9,
	Porto RicoNo.	500	7	8,0
	Switzerland No.	8,000	74	4,0
	Lbs.	59		
	Uniten StatesNo. Lbs.	367,200 3,781	19,496	417,5
		, , ,		,

General Tari	iff.	Pre	ferential 7	Pariff.		Total.	Duty Collected. \$ cts. 33,737 25 2,741 50 655 00 18,778 50 220 75 619 25 12 75 619 00 194 25		
Value.	Duty.	Quantity.	Value.	Duty.	Quantity.	Value.	Duty Collected.		
\$	\$ cts.		\$	\$ cts.		\$	\$ cts.		
18,129	33,737 25				3,889,000	18,129	33,737 25		
1,114	2,741 50				9,735 311,000	1,114			
556	655 00				821 32,000	556			
12,690	18,778 50				172 1,835,722	12,690			
127	220 75				5,202 23,000	127			
521	619 25				63 60,000	521			
27	12 75				163 5,500	27			
244	619 00				75,000	244			
21	194 25		• • • • • • • • • • • • • • • • • • • •		186	244			
			• • • • • • • • • • • • • • • • • • • •	• • • • • • • • • • •	11,224 63				
30	52 50		• • • • • • • • • • • • • • • • • • • •		6,000 15	30	52 50		
7	19 75		• • • • • • • • • • • • • • • • • • • •		2,500 6	7	19 75		
2,762	3,291 50				330,720 867	2,762	3,291 50		
36,228	60,942 00				6,581,666	36,228	60,942 00		
					17,295				
4,900	3,694 00			,	81,950	4,900	3,694 00		
122	456 50				823 10,000	122	456 50		
1,410	1,771 50				142 36,000	1,410	1,771 50		
134	474 50			*****	473				
65	253 25			• • • • • • • • • • •	11,350 147	134	474 50		
					8,000 79	65	253 25		
42	79 50				4,000 23	42	79 50		
232,824	250,878 00				5,856,800 64,224	232,824	250,878 00		
1,379	2,771 75				65,300 809	1,379	2,771 75		
65	172 25		• • • • • • • • • •		$4,500 \\ 52$	65	172 25		
113	517 25				13,000 163	113	517 25		
10,609	17,298 25		• • • • • • • • • • • • • • • • • • • •	• • • • • • • • • • • • • • • • • • • •	449,950	10,609	17,298 25		
9,811	29,977 75				4,882 865,000	9,811	29,977 75		
28	49 00				9,175 8,600	28	49 00		
45	104 25				4,000	45	104 25		
21,306	18.661 50				417,200	21,306	18,661 50		
	••••••	••••	* * * * * 7 % * * *		4,445				
282,853	327,159 25				7,835,650 85,482	282,850	327,159 25		

2-3 EDWARD VII., A. 1903
No. 1.—General Statement

		TOTAL I		
ARTICLES IMPORTED.	Countries.	Quantity.	Value.	Quantity.
DUTIABLE GOODS—Con.		Lbs.	\$	Lbs.
Tobacco and manufactures of—Con.]		
1 Tobacco, cut	Great Britain Hong Kong	84,401	74,875 25	81,250 288
	Malta China	35 13,537	$\frac{28}{1,954}$	35 13,196
	Egypt France	130 1,342	72 535	135 1,442
	Germany	60 108	83 85	60 108
	TurkeyUnited States	62,674	29,493	102
	Total			
	Total	162,577	107,152	154,962
2 Snuff	Great Britain	26	20	26
	Belgium France.	66 167	19 69	66 167
·	Germany United States	300 8,376	$\frac{75}{3,349}$	300 8,955
	Total	8,935	3,532	9,514
2 All other was suffertunes of telescopy N E S	Cuant Puitain	711	505	200
3 All other manufactures of tobacco, N. E. S	China	711 840	242	809 840
	France United States	176 143,083	74 45;297	176 106,615
	Total	144,810	46,118	108,440
4 Foreign raw leaf tobacco, samples, un-				
stemmed	Cuba	42	32	15 69
5 Tobacco pipes of all kinds, pipe mounts, cigar and cigarette holders and cases		42	32	84
for same, smokers' sets and cases therefor and tobacco pouches	Great Britain		129,212	
1	Austria-Hungary Belgium		25,771	
	ChinaFrance		35	
	Germany		35,951	
· ·	Switzerland Turkey		63	
	United States			
6 Trawls, trawling spoons, fly hooks,	Total		303,683	••••
sinkers, swivels, and sportman's fishing bait, and fish hooks, N.E.S	Great Britain United States		23,997 18,146	
	Total		42,143	
		Galls,		Galls.
Turpentine, spirits of	Great Britain United States	729,031	311,767	729,031
		729,035	311,773	729,034

SESSIONAL PAPER No. 11 of Imports—Continued.

neral Tarif	f.	Preferential Tariff.			Total.				
Value.	Duty.	Quantity.	Value.	Duty.	Quantity.	Value.	Duty Collected.		
s	\$ ets.	Lbs.	\$	\$ ets.	Lbs.	\$	\$ cts.		
71,627 25 28	44,687 50 158 40 19 25				81,250 288 35	71,627 25 28	44,687 50 158 40 19 25		
1,789 82 577	7,257 80 74 25 793 10				13,196 135 1,442	1,789 82 577	7,257 80 74 25 793 10		
83 85 67 29,281	33 00 59 40 56 10 32,090 30				60 108 102 58,346	83 85 67 29,281	33 00 59 40 56 10 32,090 30		
103,644	85,229 10				154,962	103,644	85,229 10		
20 19 69 75 3,497	13 00 33 00 83 50 150 00 4,477 50				26 66 167 300 8,955	20 19 69 75 3,497	13 00 33 00 83 50 150 00 4,477 50		
3,680	4,757 00				9,514	3,680	4,757 00		
552 242 74 37,729	404 50 420 00 88 00 53,307 50	• • • • • • • • • • • • • • • • • • • •			809 840 176 106,615	552 242 74 37,729	404 50 420 00 88 00 53,307 50		
38,597	54,220 00				108,440	38,597	54,220 00		
6 38	6 00 27 60		• • • • • • • • • • • • • • • • • • • •		15 69	6 38	6 00 27 60		
44	33 60				84	4.1	33 60		
71,674 26,408 703 35 81,002 39,947 164 63 27,410	25,085 90 9,242 80 246 05 12 25 28,350 70 13,981 40 22 05 9,593 50		56,005	13,067 95		127,679 26,408 703 35 81,002 39,947 164 63 27,410	38,153 85 9,242 80 246 05 12 25 28,350 70 13,981 45 57 40 22 05 9,593 50		
247,406	86,592 10		56,005	13,067 95		303,411	99,660 05		
250 18,146	75 00 5,443 80		23,147	4,629 40		23,397 18,146	4,704 40 5,443 80		
18,396	5,518 80		23,147	4,629 40		41,543	10,148 20		
5 311,767	0 25 15,588 35	Galls.	1	0 03	Galls. 4 729,031	311,767	0 28 15,588 35		
311,772	15,588 60	1	- 1	0 03	729,035	311,773	15,588 63		

2-3 EDWARD VII., A. 1903

No. 1.—GENERAL STATEMENT

		/II		
ARTICLES IMPORTED.	Countries.	TOTAL	MPORTS.	
ARTICLES IMPORTED.	COUNTRIES.	Quantity.	Value.	
				Quantity.
DUTIABLE GOODS—Con. 1 Trunks, valises, hat-boxes, carpet bags, satchels, tool bags or baskets, port-			\$	
manteaus, flybooks and parts thereof, N.O.P.	Great Britain		14 660 1,803 3	••••••
	Total			
2 Twines of all kinds, N.E.S	Great Britain Austria-Hungary China	- Lbs. 200,210 830 1,190	170 48	Lbs. 9,353 830 1,190
-	France United States	240,374	28,002	510 239,143
	Total	443,114	54,604	251,026
3 Twines, manufactures of, viz.: ham- mocks and lawn tennis nets, sport- mans' fish nets and other articles, N.O.P	Great BritainFranceGermanyUnited States		207 35 18,104	
4 Umbrellas, parasols und sunshades, of all kinds and materials	Great Britain		14 76 2,402 110 8,837	
5 Unenumerated articles	Great Britain. B. E. Indies. Austria-Hungary. Belgium China France. Germany Italy Japan United States.		879 21 14 43 372 432 59	
	Total			•••••

SESSIONAL PAPER No. 11 OF IMPORTS—Continued.

neral Tariff	f	Pre	eferential T	Cariff.	Total.			
Value.	Duty.	Quantity.	Value.	Duty.	Quantity.	Value.	Duty Collected.	
\$	\$ cts.		\$	\$ ets.		8	\$ cts	
						-		
1,688	506 40		7,272	1,454 40		8,960	1,960 86	
14 660	4 20 198 00					14 660	4 20 198 00	
1,655	496 50					1,655	496 50 0 90	
48,968	0 90 14,690 40					48,968	14,690 40	
52,988	15,896 40		7,272	1,454 40		60,260	17,350 80	
		Lbs.			Lbs.			
1,949	487 25	190,321	24,291	4,048 57	199,674	26,240	4,535 83	
170 48	42 50 12 00				830 1,190	170 48	42 50 12 00	
53 27,894	13 25 6,973 50				510 239,143	53 27,894	13 23 6,973 50	
30,114	7,528 £0	190,321	24,291	4,048 57	441,347	54,405	11,577 07	
572	171 60 62 10		716	143 20		1,288 207	314 80 62 10	
207 35	10 50					35	10 50	
	5,433 00		F10	149.00		18,110	5,433 00	
18,924	5,677 20		716	143 20		19,640	5,820 40	
	and the state of t							
1,771	619 85 4 90		58,816	13,723 99		60,587	14,343 84 4 90	
76 2,402	26 60 840 70					$\begin{bmatrix} 76 \\ 2,402 \end{bmatrix}$	26 60 840 70	
110 8,837	38 50 3,092 95					110 8,837	38 50 3,092 95	
13,210	4,623 50		58,816	13,723 99		72,026	18,347 49	
	1,020 00			,,,,,,,,,,,,,,,,,,,,,,,,,,,,,,,,,,,,,,,			20,017 10	
2,396	479 20		55,273	7,369 89		57,669	7,849 09	
879	175 80					879 21	175 80	
21 14	4 20 2 80					14	4 20 2 80 8 60	
43 333	8 60 66 60					43 333	66 60	
432 59	86 40 11 80	• • • • • • • • • • • • • • • • • • • •				432 59	86 40 11 80	
117,885	23,577 00					117,885	23,577 00	
122,065	24,413 00		55,273	7,369 89		177,338	31,782 89	
122,000							01,102 00	

2-3 EDWARD VII., A. 1903 No. 1.—GENERAL STATEMENT

-					
CONTRACTOR DE		٨.	TOTAL I		
2000	ARTICLES IMPORTED.	Countries.	Quantity.	Value.	Quantity.
					- Charles
	DUTIABLE GOODS—Con.		Gals.	\$	Gals.
1	Varnish, lacquers, japans, japan dryers, liquid dryers, and oil finish, N.O.S	Great Britain. Belgium. China. France. United States.	13,727 8 47 86 68,695	34,753 67 19 276 102,547	597 8 47 218 68,945
		Total	82,563	137,662	69,815
2	Vegetables, viz.: Melons	United States	No. 189,394	12,247	No. 189,394
3	Potatoes	B.W.Indies	- Bush. 3 15 6 21 81,771	3 25 10 9 87,970	Bush. 3 15 6 21 81,152
		Total	81,816	88,017	81,197
4	ıı sweet and yams	B.W.Indies China United States	72 320 16,860	59 133 14,911	
		Fotal	17,252	15,103	17,384
5	Tomatoes, fresh	United States	19,373	54,047	19,343
	ing corn and baked beans in cans or other packages, N.E.S	Great Britain. Belgium China France. Germany Holland	Lbs. 52,310 19,259 79,960 308,260 600	1,324 4,027 29,413	18,924 54,968 275,087
		Italy Japan St. Pierre United States	2,136 10,959 162 544,176	533 21	3,136 11,259 162
		'Total	1,017,822	73,684	935,248
7	Fresh or dry salted, N.O.P	Great Britain Australia Hong Kong. Belgium		28,115 510 37	
		China Egypt France Germany Italy Japan Spain.		7,439 1,197 185 2,618 120 1,543 5,662	
		Turkey United States		139,853	
		Total		187,299	

SESSIONAL PAPER No. 11

OF IMPORTS—Continued.

ENTERED	FOR	HOME	CONSUMPTION.
---------	-----	------	--------------

neral Tarif	f.	Pr	eferential T	Cariff.	Total.			
Value.	Duty.	Quantity.	Value.	Duty.	Quantity.	Value.	Duty Collected.	
\$	\$ cts.	Gals.	\$	\$ cts.	Gals.	\$	\$ eta	
$1,315 \\ 67 \\ 19 \\ 531 \\ 102,252$	382 40 15 00 13 30 149 80 34,239 30		33,356	6,176 00	13,560 8 47 218 68,945	34,671 67 19 531 102,252	6,558 4 15 0 13 3 149 8 34,239 3	
104,184	34,799 80	12,963	33,356	6,176 00	82,778	137,540	40,975 8	
12,247	3,061 75	No.	• • • • • • • • • •		No. 189,394	12,247	3,061 7	
3 25 10 9 87,212	45 2 25 90 3 15 12,172 80				Bush. 3 15 6 21 81,152	3 25 10 9 87,212	4 2 2 9 3 1 12,172 8	
87,259	12,179 55				81,197	87,259	12,179 5	
59 133 15,105	7 20 32 00 1,699 20				72 320 16,992	59 133 15,105	7 2 32 0 1,699 2	
15,297	1,738 40				17,384	15,297	1,738 4	
53,906	9,259 20				19,343	53,906	9,259 2	
2,435 1,841 1,662 25,648 91 23 291 567 21 31,449	349 38 283 86 824 52 4,126 30 9 00 3 36 47 04 168 89 2 43 8,213 94		2,377	316 89	Lbs. 54,981 18,924 54,968 275,087 600 224 3,136 11,259 162 547,596	4,812 1,841 1,662 25,648 91 23 291 567 21 31,449	666 2 283 8 824 5 4,126 3 9 0 3 3 47 0 168 8 2 4 8,213 9	
64,028	14,028 72	31,689	2,377	316 89	966,937	66,405	14,345 6	
27,973 417 37 9 7,439 1,197 599 3,446 120 1,543 4,911 20 133,577	6,993 25 104 25 9 25 2 25 1,859 75 299 25 149 75 861 50 30 00 385 75 1,227 75 5 00 33,394 25		1,005	167 51		28,978 417 37 9 7,439 1,197 599 3,446 120 1,543 4,911 20 133,577	7,160 7 104 2 9 2 2 2 1,859 7 299 2 149 7 861 5 30 0 385 7 1,227 7 5 0 33,394 2	
181,288	45,322 00		1,005	167 51		182,293	45,489 5	

11—ii—16½

2-3 EDWARD VII., A. 1903

No. 1.—General Statement

		Total I		
Articles Imported.	Countries.	Quantity.	Value.	Quantity.
DUTIABLE GOODS—Con.		Galls.	s	Galls.
1 Vinegar, of any strength not exceeding		Gans.	ψ	Gails.
strength of proof	Great Britain China France Germany Japan	33,771 245 7,713 10,611 84	10,902 28 1,834 1,042 10	
	St. Pierre United States	13,680	5,280	48
·	Total	66,152	19,106	27,820
2 " above strength of proof	Great Britain France	5,017 12	3,140 38	
	United States	5,311	4,145	
	Total	10,340	7,323	8,237
3 Watches	Great Britain. France. Germany. Switzerland. United States.		3,476 1,861 1,055 23,429 16,323	
	Total		46,144	
4 Watch cases	Great Britain		996 1,169 252 7,489 97,510	
	10000		167,416	
5 Watch actions and movements	Great Britain France Germany Switzerland United States.		4,598 9,072 9,385 97,587 456,371	
	Total		577,013	
6 Watch glasses and watch keys	Great Britain. France. Germany Switzerland. United States.		3,548 937 1,999 51 5,450	
	Total		11,985	
7 Wax, bees	Great Britain British West Indies. United States	Lbs. 30 445 26,231	15 144 7,764	Lbs. 26,231
11-	Total	26,706	7,923	26,231

SESSIONAL PAPER No. 11 of Imports—Continued.

ENTERED FOR HOME CONSUMPTION.

General Tari	ff.	Pr	eferential T	ariff.		Total.	Total.		
Value.	Duty.	Quantity.	Value.	Duty.	Quantity.	Value.	Duty Collected.		
\$	\$ cts.	Galls.	s	\$ cts.	Galls.	\$	\$ cts.		
191 54 573 1,033 10 10 5,106	131 10 51 00 555 05 1,391 35 12 60 7 20 2,024 70	32,375	10,383	3,237 50	33,249 340 2,367 10,609 84 48 13,498	10,574 54 573 1,033 10 10 5,106	3,368 60 51 00 555 05 1,391 33 12 60 7 20 2,024 70		
6,977	4,173 00	32,375	10,383	3,237 50	60,195	17,360	7,410 50		
125 300 24 5,000	65 50 299 20 8 00 1,648 07	3,024	1,946	1,824 47	3,328 1,188 22 6,723	2,071 300 24 5,000	1,889 97 299 20 8 00 1,648 07		
5,449	2,020 77	3,024	1,946	1,824 47	11,261	7,395	3,845 24		
3,121 1,861 1,055 23,429 16,333	780 25 465 25 263 75 5,857 25 4,083 25		355	59 22		3,476 1,861 1,055 23,429 16,333	839 47 465 25 263 75 5,857 25 4,083 25		
45,799	11,449 75		355	59 22		46,154	11,508 97		
951 1,169 252 7,489 97,711 ——————————————————————————————————	285 30 350 70 75 60 2,246 70 29,313 30 32,271 60		45	9 00		996 1,169 252 7,489 97,711 107,617	294 30 350 70 75 60 2,246 70 29,313 30 32,280 60		
4,454 9,072 9,385 97,587 456,358	445 40 907 20 938 50 9,758 70 45,635 80 57.685 60		144	9 60		4,598 9,072 9,385 97,587 456,358	455 00 907 20 938 50 9,758 70 45,635 80 57,695 20		
2,865 937 1,999 51 5,450	716 25 234 25 499 75 12 75 1,362 50		683	113 85		3,548 937 1,999 51 5,450	830 10 234 25 499 75 12 75 1,362 50		
11,302	2,825 50		683	113 85		11,985	2,939 35		
7,764	776 40	Lbs. 30 445	15 144	1 00 9 60	Lbs. 30 445 26,231	15 144 7,764	1 00 9 60 776 40		
7,764	776 40	475	159	10 60	26,706	7,923	787 00		

2-3 EDWARD VII., A. 1903

No. 1.—General Statement

			TOTAL I	MPORTS.	
	ARTICLES IMPORTED.	Countries.	Quantity.	Value.	Quantity.
	DUTIABLE GOODS—Con.			\$	
1 V	Wax and manufactures of, N.E.S				
	•				
		France			
		Germany		36	
		Japan United States		$ \begin{array}{c} 169 \\ 22.474 \end{array} $	
		Total			
Z	Webbing, elastic and non-elastic	Great Britain France			
		Germany		2,301 1,386	
		United Štates			
		Total		156,738	
1	Whips of all kinds, including thongs and lashes	Great Britain		2,199	
		France		61	
		Germany United States		63 3,941	
		Total		6,264	
1 7	Window cornices and cornice poles of all				
	kinds	Great Britain United States		189 3,037	
		Total	,	3,226	
5 7	Window shade or blind rollers	Great Britain		435	
		United States		21,479	
		Total		21,914	
			Sq. yds.		Sq. yds.
	Window shades in the piece or cut and hemmed or mounted on rollers, N.E.S.	Great Britain United States	13,937 7,939	2,040 971	33 7,93
7	Wood and manufactures of:	Total	21,876	3,011	8,26
7	Barrels containing petroleum or its pro- ducts, or any mixture of which petro- leum forms a part, when such contents		No.		No.
	are chargeable with a specific duty	Great Britain United States	· 63 22,723	63 22,856	22,14
	•	Total	22,786	22,919	22,20
8	Fishing rods	Great Britain		1,362	
		France. United States		39 6,235	
		Total		7,636	

SESSIONAL PAPER No. 11 OF IMPORTS—Continued.

Entered for Home Consumption.

neral Tarif	f.	Preferential Tariff.			Total.			
Value.	Duty.	Quantity.	Value.	Duty.	Quantity.	Value.	Duty Collected.	
S	\$ ets.		\$	\$ cts.		\$	\$ et	s.
87 14 88 484 36 169 22,474	17 40 2 80 17 60 96 80 7 20 33 80 4,494 80		6,917	922 34		7,004 14 88 484 36 169 22,474	939 7 2 8 17 6 96 7 33 8 4,494 8	80 80 80 80
23,352	4,670 40	-	6,917	922 34		30,269	5,592 7	
2,217 2,301 1,386 106,881	443 40 460 20 277 20 21,376 20		43,463	5,795 25		45,680 2,301 1,386 106,881	6,238 6 460 5 277 5 21,376 2	20 20
112,785	22,557 00		43,463	5,795 25		156,248	28,352 2	25
12 61 63 3,941	4 20 21 35 22 05 1,379 35		2,194	511 98		2,206 61 63 3,941	516 1 21 3 22 0 1,379 3	35 05
4,077	1,426 95		2,194	511 98		6,271	1,938 9	93
28 3,037 3,065	8 40 911 10 919 50		161	32 20		189 3,037 3,226	40 6 911 1 951 7	10
79 21,479	27 65 7,517 65		356	83 07		435 21,479	110 7 7,517 6	
21,558	7,545 30		356	83 07		21,914	7,628 3	37
54 971 1,025	18 90 339 85 358 78		1,986	463 42	13,937 7,939 21,876	2,040 971 3,011	482 3 339 8 822 1	85
22,292	12 20 4,428 20				65 22,141	63 22,292	4,428 5	20
22,353	4,440 40	2	2	0 26	22,206	22,355	4,440 (36
19 39 6,235	5 70 . 11 70 1,870 50		1,441	288 20		1,460 39 $6,235$	293 9 11 7 1,870 8	90 70 50
6,293	1,887 9	0	1,441	288 20		7,734	2,176	10

2-3 EDWARD VII., A. 1903 No. 1.—General Statement

_					
			* Total]	MPORTS.	
	ARTICLES IMPORTED.	Countries.	Quantity.	Value.	Quantity.
	DUTIABLE GOODS—Con. Wood and manufacture of—Con,			\$	•
1	Caskets and coffins and metal parts thereof	Germany		10,709	
		Total		10,749	
2	Mouldings, plain, gilded or otherwise further manufactured	Great Britain Germany		189 10 45,670	
		Total		45,869	
3	Rakes, hay	United States	No. 8,836	991	No. 8,836
4	Show cases and metal parts thereof	Great Britain Austria-Hungary United States	. 52 2 448	148 16 4,610	4 2 448
		Total	502	4,774	454
5	Woodenware, pails, tubs, churns, wash- boards, pounders and rolling-pins	France		12	
•		United States Total		69,814	
6	Manufactures of wood, N.O.P	Great BritainB. W. IndiesNewfoundlandAustria-HungaryBelgium		128 79 146	
		China Denmark, France. Germany. Japan		359 237 1, 540 9,486 933	
		Norway & Sweden Switzerland United States		430	
		Total		568,948	
7	Sawed boards, planks, deals, planed or dressed on one or both sides, when the edges thereof are jointed or	•	M. ft.	45 500	M. ft.
	tongued and grooved	United States	4,070	47,722	4,064
8	Lumber and timber manufactured, N.E.S	Great Britain Germany	1 13 526	. 34	13
		United States	536	10,007	536
		Total	550	10,236	549

SESSIONAL PAPER No. 11 of Imports—Continued.

ENTERED FOR HOME CONSUMPTION.

eneral Tarif	ff.	Pr	eferential T	rential Tariff. Total.				
Value.	Duty.	Quantity.	Value.	Duty.	Quantity.	Value.	Duty Collected.	
\$	\$ cts.		\$	\$ cts.		\$	\$ (ets
40 10,709	10 00 2,677 25					40 10,709	10 2,677	
10,749	2,687 25					10,749	2,687	2
189 10 45,473	47 25 2 50 11,368 25		,			189 10 45,473	47 2 11,368	50
45,672	11,418.00					45,672	11,418	00
991	247 75	No.	*****		No. 8,836	991	247	78
10 16 4,610	. 3 50 5 60 1,613 50	55	170	39 70	59 2 448	180 16 4,610	43 5 1,613	60
4,636	1,622 60	55	170	39 70	509	4,806	1,662	30
556 4 12 69,192	111 20 0 80 2 40 13,838 40	· · · · · · · · · · · · · · · · · · ·	25	3 34		581 4 12 69,192	114 0 2 13,838	80
69,764	13,952 80		25	3 34		69,789	13,956	14
3,094 128 79 146 612 364 237 1,503 9,548 942 196 430 530,499	773 50 32 00 19 75 36 50 153 00 91 00 59 25 375 75 2,387 00 235 50 49 00 107 50 132,624 75		20,428	3,404 67		23,522 128 79 146 612 364 237 1,503 9,548 942 196 430 530,499	4,178 32 19 36 153 91 59 375 2,387 235 49 107 132,624	00 75 50 00 25 75 00 50 50
547,778	136,944 50	••••	20,428	3,404 67		568,206	140,349	17
47,280	11,820 00	M. ft.			M. ft.	47,280	11,820	00
195 10,007	39 00 2,001 40	1	34	4 53	1 13 536	34 195 10,007	$^{4}_{39}_{2,001}$	53 00 40
10,202	2,040 40	1	34	4 53	550	10,236	2,044	93

2-3 EDWARD VII., A. 1903

No. 1.—GENERAL STATEMENT

_					
			TOTAL I	MPORTS.	
	ARTICLES IMPORTED.	COUNTRIES.	Quantity.	Value.	
	Y				Quantity.
	DUTIABLE GOODS—Con.			\$	
1	Wood and manufactures of—Con. Umbrella, parasol and sunshade sticks or handles, N.E.S	Great Britain			
		Germany. United States		789 10,878	
		Total		15,712	
2	Veneers of wood, not over $\frac{3}{32}$ of an inch in thickness	Great Britain			
		United States			
		Total		114,377	
3	Walking sticks and canes of all kinds, N.E.S	Great Britain		510 79 140 12	
		Total		14,806	
1	Wood pulp.	Germany United States		81 27,366	
		Total		27,447	
	Week manufactures of	•	Lbs.		Lbs.
5	Wool, manufactures of :— Blankets	Great Britain Germany United States	71,012 571 8,772	25,098 363 3,245	1,03 57 8,87
	1	Total	80,355	28,706	10,48
*			Yds.		Yds.
3	Cassimeres	Great Britain France United States	1,999 17,259 37	1,083 3,111 16	12 $17,25$
		Total	19,295	4,210	17,41
7	Cloths	Great Britain. Austria-Hungary Belgium France Germany United States.	3,549,531 25 4,602 138,512 96,883 14,895	1,838,802 35 3,778 40,071 46,202 6,574	137,65 2 4,60 134,14 101,88 14,88
		Total	3,804,448	1,935,462	393,20
J					

SESSIONAL PAPER No. 11 OF IMPORTS—Continued.

ENTERED FOR HOME CONSUMPTION.

eneral Tari	ff.	Pr	Preferential Tariff. Total.				
Value.	Duty.	Quantity.	Value.	Duty.	Quantity.	Value.	Duty Collected.
\$	\$ cts.		\$	\$ cts.		\$ cts.	\$ cts.
124 789 10,878	24 80 157 80 2,175 60		3,121	416 17		3,245 789 10,878	440 97 157 80 2,175 60
11,791	2,358 20		3,121	416 17		14,912	2,774 37
756 113,204	56 70 8,490 30		417	20 85		417 756 113,204	20 85 56 70 8,490 30
113,960	8,547 00		417	20 85		114,377	8,567 85
· 264 510 79 149 12 12,385	79 20 153 00 23 70 42 00 3 60 3,715 50		1,416	283 20		1,680 510 79 140 12 12,385	362 40 153 00 23 70 42 00 3 60 3,715 50
13,390	4,017 00		1,416	283 20		14,806	4,300 20
27,366	20 25 6,841 50					81 27,366	20 25 6,841 50
27,447	6,861 75					27,447	6,861 75
460 363 3,372	161 00 127 05 1,180 20		28,022		Lbs. 81,738 571 8,877	28,482 363 3,372	6,699 51 127 05 1,180 20
4,195	1,468 25	80,701	28,022	6,538 51	91,186	32,217	8,006 76
3,111 16	14 00 1,088 85 5 60		866	202 07	Yds. 1,849 17,259 37	906 3,111 16	216 07 1,088 85 5 60
3,167	1,108 45			202 07	19,145	4,033	1,310 52
61,930 35 3,778 37,893 48,533 6,569	21,675 50 12 25 1,322 30 13,262 55 16,986 55 2,299 15		1,765,774	412,013 93		1,827,704 35 3,778 37,893 48,533 6,569	433,689 43 12 25 1,322 30 13,262 55 16,986 55 2,299 15
158,738	55,558 30	3,396,002	1,765,774	412,013 93	3,789,207	1,924,512	467,572 23

2-3 EDWARD VII., A. 1903 No. 1.—General Statement

=					
			TOTAL	IMPORTS.	
	ARTICLES IMPORTED.	Countries.	Quantity.	Value.	Quantity.
	DUTIABLE GOODS—Con.		Yds.	\$	Yds.
1 W	Vool, manufactures of— Con. Coatings	Great Britain France. Germany United States.	1,099,942 12,271 7,507 129	2,403 6,627	12,271 7,386
		Total	1,119,849	637,569	32,390
2	Overcoatings	Great Britain	8,347 309	4,225 248	
		Total	8,656	4,473	309
3	Tweeds	Great Britain. Austria-Hungary Belgium France. Germany. United States.	1,775,695 836 4,170 39,273 53,772 1,041	573 3,824 9,677	836 4,603 39,019 52,551
		Total	1,874,787	1,028,400	146,164
4	Felt cloth, N.E.S	Great Britain. France Germany United States	9,749 1,635 2,929 23,009	2,604 1,599	1,635 2,929
		Total	37,322	31,661	28,343
5	Flannels	Great Britain Newfoundland Belgium France Germany Switzerland United States	448,929 20 4,403 277,160 22,189 310 71,259	79,611 10 1,465 59,725 4,822 11 7,754	86,440 20 4,403 277,362 22,189 310 71,389
		Total	824,270	153,398	462,113
6	Knitted goods, including knitted underwear, N.E.S;	Great Britain France Germany Switzerland United States		51,087 1,505 20,427 974 8,472	
		Total		82,465	
7	Bed comforters and counterpanes	Great Britain	No. 304	775	No. 28
		United States	1,029	981	987
		Total	1,333	1,756	1,015

OF IMPORTS—Continued.

ENTERED	FOR	HOME	CONSUMPTION.
---------	-----	------	--------------

General Tari	ff.	Pre	eferential T	ariff.	Total.			
Value.	Duty.	Quantity.	Value.	Duty.	Quantity.	Value.	Duty Collected.	
\$	\$ cts	Yds.	\$	\$ cts.	Yds.	\$	\$ cts	•
9,473	3,315 5 841 0		625,733	146,004 40	1,105,241 12,271 7,386	635,206	149,319 93 841 03	
2,403 6,449 80	2,257 13 28 00	5			7,386 129	2,403 6,449 80	2,257 18 28 00	5
18,405	6,441 7	1,092,637	625,733	146,004 40	1,125,027	644,138	152,446 13	5
248	86 8	7,283	3,898	909 53	7,283 309	3,898 248	909 53 86 86	
248	83 86	7,283	3,898	909 53	7,592	4,146	996 33	3
29,406 573 4,223 9,463 28,003 662	10,292 10 200 5 1,478 0 3,312 0 9,801 0 231 7	5	945,446	220,604 07	1,743,342 836 4,603 39,019 52,551 1,042	974,852 573 4,223 9,463 28,003 662	230,896 17 200 56 1,478 06 3,312 06 9,801 06 231 70	5
72,330	25,315 5	1,695,229	945,446	220,604 07	1,841,393	1,017,776	245,919 57	7
736 2,604 1,599 20,383	257 60 911 40 559 60 7,134 00	5	6,364	1,485 01	9,838 1,635 2,929 23,009	7,100 2,604 1,599 20,383	1,742 63 911 46 559 63 7,134 03	5
25,322	8,862 70	9,068	6,364	1,485 01	37,411	31,686	10,347 71	-
20,247 10 1,465 59,725 4,822 11 7,789	512 73 20,903 7) 5 6 	59,286	13,833 40	447,602 20 4,403 277,362 22,189 310 71,389	79,533 10 1,465 59,725 4,822 11 7,789	20,919 83 3 50 512 76 20,903 76 1,687 70 3 88 2,726 18	5
94,069	32,924 1	361,162	59,286	13,833 40	823,275	153,355	46,757 55	5
3,236 1,532 20,394 974 8,472	536 20 7,137 90 340 90 2,965 20		47,659			50,895 1,532 20,394 974 8,472	12,253 03 536 20 7,137 90 340 90 2,965 20	
34,608	12,112 8		47,659	11,120 43		82,267	23,233 23	-
19 926	6 6 324 1		756	176 43	No. 304 987	775 926	183 08 324 10	
945	330 7	276	756	176 43	1,291	1,701	507 18	3

2-3 EDWARD VII., A. 1903 No. 1.—General Statement

=			TOTAL I	MPORTS.	
	Articles Imported.	Countries.	Quantity.	Value.	Quantity.
	DUTIABLE GOODS—Con.			\$	
1	Wool, manufactures of—Con. Shawls	Great Britain			
		France			
		Germany			
		Russia United States		$\begin{array}{c} 2\\672\end{array}$	
		Total		87,444	
	7				
	,		Doz.		Doz.
2	Shirts of wool	Great Britain Germany	3,805 341	27,106 1,893	81 341
		United States	365	2,075	345
		Total	4,511	31,074	767
			Doz. pairs.		Doz. pairs.
3	Socks and stockings of wool, worsted, the hair of the alpaca goat, &c., &c.	Great Britain	310,067	511,518	10,355
		FranceGermany	1,206 33,456	1,507 $45,091$	1,206 $33,556$
		Switzerland United States	37 13,636	59 14,008	37 13,416
		Total	358,402	572,183	58,570
4	Undershirts and drawers	Great Britain			
		Germany		8,483	
		Switzerland United States		453 5,876	• • • • • • • • • • • • • • • • • • • •
		Total		72,254	
5	Yarns costing 30c. per lb. and over, im-		Lbs.		T h-
	ported on the cop, tube or in the hank by manufacturers of woollen	Casat Daitain		010 000	Lbs.
	goods for use in their products	Great Britain Belgium	529,931 36,471	216,968 18,827	2,718 41,646
	'	France	529 76,114	383 43,152	529 76,114
		United States	7,722	4,208	7,722
		Total	650,767	283,538	128,729
6	Yarns, N.E.S.	Great Britain	308,502	126,694	13,478
J	2 conditing 11: 22:00	Belgium	546 12,586	120,094 161 2,990	546 10,086
		Germany United States	72,960	31,978	74,478
	-	Total	52,375	4,251	52,405
		10001	446,969	166,074	150,993

OF IMPORTS-Continued.

ENTERED	FOR	HOME	CONSUMPTION.
---------	-----	------	--------------

General Tarif	Ť.	Pre	ferential T	Cariff.	Total.			
Value.	Duty.	Quantity.	Value.	Duty.	Quantity.	Value.	Duty Collected	
\$	\$ cts.		\$	\$ cts.		\$	\$ c	ts.
8,036	2,410 80		56,285	11,257 00		64,321	13,667	80
$\frac{23}{1,713}$	6 90 513 90					23 1,713	6	90
20,545	6,163 50					20,545	513 6,163	
25	7 50					25	7	50
672	0 60 201 60					672	201	60 60
31,016	9,304 80		56,285	11,257 00		87,301	20,561	80
		Doz.			Doz.			
646	226 10	3,730	26,497	6,182 70	3,811	27,143	6,408	80
1,893	662 55				341	1,893	662	55
1,855	649 25		• • • • • • • • • • • • • • • • • • • •		345	1,855	649	25
4,394	1,537 90	3,730	26,497	6,182 70	4,497	30,891	7,720	60
		Doz. pairs.			Doz. pairs.			
14,281	4,998 35	300,404	499,070	116,449 67	310,759	513,351	121,448	02
1,507	527 45				1,206	1,507	527	45
45,390 59	15,886 50 20 65				33,556 37	45,390 59	15,886 20	
14,008	4,902 80				13,416	14,008	4,902	
75,245	26,335 75	300,404	499,070	116,449 67	358,974	574,315	142,785	42
2,927	1,024 45		55,440	12,936 13		58,367	13,960	58
576	201 60					576	201	60
8,483 453	2,969 05 158 55					8,483 453	2,969 158	
6,096	2,133 60					6,096	2,133	
18,535	6,487 25		55,440	12,936 13		73,975	19,423	38
		Lbs.			Lbs.			
1,276	255 20	529,086	216,459	28,861 20	531,804	217,735	29,116	40
21,363	4,272 60				41,646	21,363	4,272	60
383 43,152	76 60 8,630 40	•••••			529 76,114	383 43,152	76 8,630	
4,208	841 60				7,722	4,208	841	
70,382	14,076 40	529,086	216,459	28,861 20	657,815	286,841	42,937	60
0.610	1 014 50	001 000	440.610	00.040.00	905 400	105 000	OF 62	20
6,049	1,814 70 48 30	291,990	119,248	23,849 60	305,468 546	125,297 161	25,664 48	30
2,759 32,732	827 70				10,086	2,759 32,732	827 9,819	70
32,732 4,272	9,819 60 1,281 60				74,478 52,405	32,732 4,272	9,819 1,281	60
45,973	13,791 90	291,990	119,248	23,849 60	442,983	165,221	37,641	

2-3 EDWARD VII., A. 1903

No. 1.—General Statement

_					
			TOTAL	Imports.	
1	ARTICLES IMPORTED.	COUNTRIES.		[
			Quantity.	Value.	
- }			wantity.	value.	0
					Quantity.
-	Þ				
	PUTIABLE GOODS—Con.			\$	•
	Wool, manufactures of—Con.				}
1	All fabrics and manufactures composed				
-	wholly or in part of wool, worsted,			0 506 001	
	&c., N.E.S	British East Indies		2,506,831	
-		Newfoundland		125	
		Austria Hungary Belgium		151	
		China		38	
	*	France			
		Germany Spain		169,546 40	
1		Switzerland			
2	Women's and children's dress goods, coat linings, Italian cloths, alpacas,			€3,281	
-	orleans, cashmeres, henriettas,			3,386,593	
	serges, buntings, nun's cloth, benga-			,,,,,,,,,,,,,,,,,,,,,,,,,,,,,,,,,,,,,,,	
	lines, whip cords, twills plains or jasquards of similar fabrics, com-				
	posed wholly or in part of wool,				
	worsted, the hair of the camel,				
	alpaca, goat or like animal, not ex- ceeding in weight six ounces to the				
	square yard, imported in the gray		~ .		
	or unfinished state for the purpose of being dyed or finished in Canada.	Great Britain	Sq. yds. 208,348	40,552	Sq. yds. 25,938
	of boiling dyed of missiled in Contact.	France	78,092	15,612	69,002
		Germany United States	44,970 1,700	11,126 342	
		Officed States	1,700	3+2	1,700
	CI 11:	Total	333,110	67,632	139,921
3	Clothing, ready-made, and wearing ap- parel, composed wholly or in part of				
	wool, worsted, &c., N.E.S	Great Britain		500,728	
		Hong Kong. Belgium.		57 30	
		China		851	
		France		11,316	
		Germany Switzerland		302,946 654	
		United States			
		Total		075 587	
		10001		313,001	
	Hosiana N E S	Great Britain		110.155	
4	Hosiery, N.E.S	France			
	70	Germany		11,258	
		Switzerland United States		$437 \\ 3,022$	
				5,022	
	~	Total		132,270	
		_			
_	Commenter Processed	Cwest Duitein	Yds.	414 170	Yds.
5	Carpets, Brussels	Great Britain France	657,577 107	414,118 119	5,864 107
1		Germany	1,560	811	1,560
		United States	4,747	4,607	4,747
		Total	663,991	419,655	12,278

OF IMPORTS-Continued.

ENTERED FOR I	HOME (CONSUMPTION.
---------------	--------	--------------

neral Tarif	f.	Pre	eferential T	Cariff.	Total.		
Value.	Duty.	Quantity.	Value.	Duty.	Quantity.	Value.	Duty Collected.
\$	\$ cts.		\$	\$ cts.		\$	\$ ets.
515,173 78	180,310 55 27 30		1,978,685	461,693 17		2,493,858	642,003 72 27 30
125	43 75					125	43 73
151 1,530	52 85 535 50					151 1,530	52 85 535 50
38	$\begin{array}{c} 13 \ 30 \\ 225,747 \ 55 \end{array}$					38	13 30 225,747 58
644,993 168,647	59,026 45					644,993 168,647	59,026 45
40 1,180	14 00 413 00		••••			1,180	14 00 413 00
63,422	22,197 70	• • • • • • • • •				63,422	22,197 70
1,395,377	488,381 95	• • • • • • • • • • • • • • • • • • • •	1,978,685	461,693 17		3,374,062	950,075 12
5,807	1,451 75	Sq. yds. 174,496	33,315	5,552 54	Sq. yds. 200,434	39,122	7,004 29
14,198	3,549 50				69,002	14,198	3,549 50
10,774 342	2,693 50 85 50				69,002 43,281 1,700	10,774 342	2,693 50 85 50
31,121	7,780 25	174,496	33,315	5,552 54	314,417	64,436	13,332 79
92,562	32,396 70		405,737	94,672 00		498,299	127,068 70
57 30	19 95 10 50					57 30	19 95 10 50
851	297 85					851	297 85
10,865 306,981	3,802 75 107,443 35					10,865 306,981	3,802 75 107,443 35
654 158,716	228 90 55,550 60			• • • • • • • • • • • • • • • • • • • •	•••••	654 158,716	228 90 55,550 60
570,716	199,750 60		405,737	94,672 00		976,453	294,422 60
4,235	1,482 25		111,989	26,130 77		116,224	27,613 02
1,396 11,258	488 60 3,940 30					116,224 1,396 11,258	488 60 3,940 30
437	152 95					437	152 95
3,022	7,101,00		111 000	00 190 77		3,022	1,057 70
20,348	7,121 80		111,989	26,130 77		132,337	33,252 57
		Yds.			Yds.		
3,659 119	1,280 65 41 65	663,329	417,314	97,373 27	669,193 107	420,973 119	98,653 92 41 65
811	283 85				1.560	811	283 85
4,607	1,612 45				4,747	4,607	1,612 45
9,196	3,218 60	663,329	417,314	97,373 27	675,607	426,510	100,591 87

2-3 EDWARD VII., A. 1903 No. 1.—GENERAL STATEMENT

10,353

116,385

54,140

					DIAILMENT
The state of the s			TOTAL IM	IPORTS.	
CONTRACTOR OF THE PROPERTY OF	ARTICLES IMPORTED.	Countries.	Quantity.	Value.	Quantity.
	DUTIABLE GOODS—Con.		Yds.	\$	Yds.
1	Vool, manufactures of—Con. Carpets, Dutch	Great Britain	2,811	1,262	
2	" tapestry	Great Britain Austria Hungary Germany United States	1,564,080 35 4,931 7,793	550,757 6 4,799 4,560	$ \begin{array}{r} 17,106 \\ 35 \\ 5,188 \\ 7,793 \end{array} $
		Total	1,576,839	561,122	30,122
3	" druggets	United States	133	53	133
4	í felts, printed	Great Britain	92 48	78 29	60 48
		Total	140	107	108
5	" Turkish and imitation Turkish	Great Britain Germany Turkey United States	5,859 144 294 103	5,985 170 1,129 90	803 144 294 103
		Total	6,400	7,374	1,344
6	Carpets, two-ply and three-ply, treble ingrain, composed wholly of wool	Great Britain	147,176 2,191 157 466	85,521 1,261 327 416	2,935 2,191 157 466
7	Carpets, two-ply and three-ply, ingrain, of which the warpis composed wholly		149,990	87,525	5,749
	of cotton or other material than wool, worsted, &c		1,457 494 36	673 129 14	494 36
		Total	1,987	816	530
8	Felt, pressed, of all kinds, not filled or covered by or with any woven fabric.	Great Britain	Lbs. 68,004 603 12,590 289,994 194,211	25,897 186 6,490 121,609 38,410	Lbs. 10,186 603 14,305 289,994 194,211
		Total	565,402	192,592	509,299
98	Shoddy	Great Britain United States	71,743 44,642	8,816 1,537	9,498 44,642

Total.....

OF IMPORTS—Continued.

ENTERED FOR	Номе	CONSUMPTION.
-------------	------	--------------

neral Tarif	f.	Pref	erential Ta	riff.	Total.				
Value.	Duty.	Quantity.	Value.	Duty.	Quantity.	Value.	Duty Collected.		
\$	\$ cts.	Yds.	\$	\$ ets.	Yds.	\$	\$ c	ts.	
		2,811	1,262	294 45	2,811	1,262	294	45	
9,507	3,327 45 2 10	1,544,364	536,898	125,276 20	1,561,470	546,405	128,603	10	
4,935 4,560	$\begin{array}{c} 1,727 & 25 \\ 1,596 & 00 \end{array}$				5,188 7,793	4,935 4,560	1,727 1,596	00	
19,008	6,652 80	1,544,364	536,898	125,276 20	1,574,486	555,906	131,929	00	
53	18 55				133	53	18	55	
32 29	11 20 10 15	32	46	10 73	92 48	78 29	21 10		
61	21 35	32	46	10 73	140	107	32	08	
2,533 170 1,129 90	886 55 59 50 395 15 31 50		3,138	732 20	5,549 144 294 103	5,671 170 1,129 90	1,618 59 395	50 15	
3,922	1,372 70	4,746	3,138	732 20	6,090	7,060	2,104	90	
2,160 1,261 327 416	756 00 441 35 114 45 145 60		85,503	19,950 75	149,471 2,191 157 466	87,663 1,261 327 416	20,706 441 114 145	35 45	
4,164	1,457 40	146,536	85,503	19,950 75	152,285	89,667	21,408	15	
129	45 15 4 90		673	157 07	1,457 494 36	673 129 14	157 45 4	07 15 90	
143	50 05	1,457	673	157 07	1,987	816	207	12	
3,143 186 7,470 121,609 38,410	628 60 37 20 1,494 00 24,321 80 7,682 00		22,641	3,018 90	Lbs. 67,839 603 14,305 289,994 194,211	25,784 186 7,470 121,609 38,410	3,647 37 1,494 24,321 7,682	20 00 80	
170,818	34,163 60	57,653	22,641	3,018 90	566,952	193,459	37,182	50	
1,888 1,537	377 60 307 40		6,928	923 79	71,743 44,642	8,816 1,537	1,301 307	39	
3,425	685 00	62,245	6,928	923 79	116,385	10,353	1,608	79	

¹¹—ii— $17\frac{1}{2}$

2-3 EDWARD VII., A. 1903 No. 1.—General Statement

		Total I	MPORTS.	
ARTICLES IMPORTED.	Countries.	Quantity.	Value.	Quantity.
DUTIABLE GOODS—Con.			\$	
1 Zinc, manufactures of, N.O.P	Great Britain. Austria Hungary. Belguim. Germany. United States.		. 757 26 404 122 5,381	
	Total		6,690	
2 Damaged Goods, under Sections 49 to 53 of Rev. Stat., Cap. 32	Great Britain		3,012 76	
	Spain United States		1,506	
	Total			
3 Additional duties, post entries, over collections, &c				
	Total dutiable goods.		127,955,281	

OF IMPORTS—Continued.

ENTERED FOR HOME CONSUMPTION.

deneral Tari	ff.	Pr	eferential T	ariff.	Total.			
Value.	Duty.	Quantity.	Value.	Duty.	Quantity.	Value.	Duty Collected	•
\$	\$ cts.		s	\$ cts.		\$	\$ (cts.
143 26 404 122 5,327	6 50 101 00		614	102 32		757 26 404 122 5,327	101	50 00 50
6,022	1,505 50		614	102 32		6,636	1,607	82
40 715 76 373 446 1,506 4,019	143 00 14 20 74 40 82 20		3,660 2,671			3,700 3,386 76 373 446 1,506 4,019	74	43 20 40 20 20
7,175	1,417 16		6,331	1,096 66		13,506	2,513	82
	72,713 89			280 44			72,994	33
88,021,607	26,696,301 33		30,635,889	5,729,230 98		118,657,496	32,425,532	31

ARTICLES IMPORTED.	Countries.	Імрог	RTED.	Entere Hot Consum	ME
ARTICLES INTORIED.	·	Quantity.	Value.	Quantity.	Value.
FREE GOODS.		No.	\$	No.	\$
PRODUCE OF THE MINE.					
Burrstones in blocks, rough or unmanu- factured, not bound up or prepared for binding into mill stones	France United States	1,853 1	2,553 6	1,853 1	2,553 6
	Tatal	1,854	2,559	1,854	2,559
Chalk stone, china or cornwall stone, cliff stone and felspar, ground or unground	Great Britain France United States		146		536 146 8,069
	Total		8,751		8,751
Clays, viz.:— China clay	Great Britain United States	Cwt. 121,274 15,335	45,252 9,079		45,252 9,079
	Total	136,609	54,331	136,609	54,331
Fire clay	Great Britain Germany United States		9,491 159 54,891		9,491 159 54,891
	Total		64,541		• 64,541
Pipe clay	Great Britain United States		253 84		253 84
	Total		337		337
Clays, all other, N.E.S	Great Britain United States				4,922 16,390
	Total		21,312		21,312
Coal, anthracite, and anthracite coal dust.	United States	Tons. 1,652,451	7,021,939	Tons. 1,652,451	7,021,939
Emery, in bulk, crushed or ground	Great Britain United States		2,741 11,735		2,741 11,735
	Total		14,476		14,476
Flint, flints and ground flint stones	Great Britain United States	Cwt. 245 3,868	182 3,465		182 3,465
	Total	4,113	3,647	4,113	3,647
Fossils.	United States		132		132

Articles Imported.	Countries,	Імес	ORTED.	Entered for Home Consumption.		
		Quantity.	Value,	Quantity.	Value.	
FREE GOODS—THE MINE—Con.			\$		\$	
Fuller's earth in bulk only, not prepared for toilet or other purposes	Great Britain United States		672 3,237		672 3,237	
	Total		3,909		3,909	
Gannister	Great Britain United States	Cwt. 8,673 2,153	2,006 243	Cwt. 8,673 2,153	2,006 243	
	Total	10,826	2,249	10,826	2,249	
Gravels and sand	Great Britain Belgium France United States	Tons. 5 900 1,283 45,193	10 1,805 3,452 53,401	Tons. 5 900 1,283 45,193	10 1,805 3,452 53,401	
	Total	47,381	58,668	47,381	58,668	
Gypsum, crude (sulphate of lime)	United States	541	1,697	541	1,697	
Lava, unmanufactured	United States	Cwt.	246	Cwt. 61	246	
Pumice and pumice stone, ground or unground	Italy		377 4 74		377 4 74	
	United States				6,799	
	Total		7,254		7,254	
Cryolite or kryolite	United States	Cwt. 1,484	8,842	Cwt. 1,484	8,842	
	Great Britain	8,619 71 360 1,945 2,607	28,913 178 1,172 6,458 10,300	8,619 71 360 1,945 2,007	28,913 178 1,172 6,458 10,300	
	Total	13,002	47,021	13,002	47,021	
Nickel	Great Britain United States	26 10	883 656	26 10	883 656	
	Total	36	1,539	36	1,539	
	France	Gals. 25 3,056	54 438	Gals. 25 3,056	54 438	
	Total	3,081	492	3,081	492	

ARTICLES IMPORTED.	Countries.	Імро	RTED.	Enteri Ho Consum	ME
•		Quantity.	Value.	Quantity.	Value.
FREE GOODS—THE MINE—Con.			\$		\$
Mineralogical specimens	Great Britain Germany United States		24 87 983		24 87 983
	Total		1,094		1,094
Meerschaum, crude or raw	Belgium	Lbs. 2,232	30	Lbs. 2,232	30
Ores of metal, all kinds, including cobalt ore	Great Britain Newfoundland Cuba Spain United States	Cwt. 98,560 6,508,751 66,120 91,100 1,370,473	467,478 21,000	6,508,751 66,120 91,100	19,496 467,478 21,000 10,601 208,524
		8,135,004	727,099	8,135,004	727,099
Phosphate rock (fertilizer)	United States		15,370		15,370
Precious stones, in the rough	Great Britain. B. E. Indies. Belgium France Germany. Holland United States.		26,535 2,799 1,444		9,893 896 5,276 26,535 2,799 1,444 8,848
	Total		55,691		55,691
Diamonds, unset, diamond dust or bort, and black diamonds for borers	Great Britain. Belgium France. Holland Italy. United States.		51,582 32,915 279,745 1,502		307,357 51,582 32,915 279,745 1,502 55,388
Salt, imported from the United Kingdom,	Total		728,489		728,489
or any British Possession; or imported for the use of the sea or gulf fisheries	Great Britain B. W. Indies. Newfoundland Cape de Verde French Africa Italy Porto Rico. Portugal Spain St. Pierre. United States.	Lbs. 146,124,326 21,835,591 2,491,060 292,960 1,164,800 34,772,520 182,400 13,835,120 12,024,360 40,000 5,885,600	26,487 4,866 1,239 632 32,463 243	2,491,060 292,960 1,164,800 34,772,520 182,400 13,835,120	285,025 26,487 4,866 1,239 632 32,463 9,389 11,591 76 13,618
	Total	238,648.737	385,629	238,648,737	385,629
Sylex or crystallized quartz	Great Britain United States	Cwt. 200 4,188	200 3,658	Cwt. 200 4,188	200 3,6 58
	Total	4,388	3,858	4,388	3,858

ARTICLES IMPORTED.	Countries.	IMPORTED.		ENTERED FOR HOME CONSUMPTION.	
		Quantity.	Value.	Quantity.	Value.
FREE GOODS—THE MINE—Con.		Cwt.	\$	Cwt.	8
Whiting or whitening, gilders' whiting and Paris white	Great Britain United States	146,566 7,416	37,572 4,564	146,566 7,416	37,572 4,564
	Total	153,982	42,136	153,982	42,136
THE FISHERIES, Ambergris	United States		1,088		1,088
Fish offal or refuse and fish skins	Newfoundland United States		672 490		672 490
	Total		1,162		1,162
Fur skins, undressed, the produce of marine animals	Newfoundland United States		$\frac{12}{2,794}$		12 2,794
	Total		2,806		2,806
Pearl, mother of, unmanufactured	France United States		210 15,967		210 15,967
	Total	•••••	16,177		16,177
Tortoise and other shells.	Great Britain British Africa United States				136 2 8,819
	Total		8,957	••••	8,957
Turtles	United States	No. 977	932	No. 977	932
Whalebone, unmanufactured	United States	Cwt. 8	1,265	Cwt. 8	1,265
Seed and breeding oysters, imported for the purpose of being planted in Cana- dian waters	United States		25		25
Special from Newfoundland.		Lbs.		Lbs.	
Fish:— Cod, haddock, ling and pollock, fresh	Newfoundland	40,244	1,134	40,244	1,134
" " dry salted or smoked	Newfoundland	Cwt. 49,966	182,644	Cwt. 49,966	182,644
n n wet n	Newfoundland	120	334	120	334
" " " pickled	Newfoundland	61	279	61	279

Akticles Imported.	Countries.	Імро	RTED.	ENTERE Ho Consum	ME
ARTICLES IMPORTED.	COUNTRIES.	Quantity.	Value.	Quantity	Value.
FREE GOODS—THE FISHERIES—Con.		Lbs.	ş	Lbs.	\$
Fish—Con. Halibut, fresh	Newfoundland	19,126	1,231	19,126	1,231
Herring, fresh	Newfoundland	2,869,568	29,015	2,869,568	29,015
" piekled	Newfoundland	8,103,356	138,169	8,103,356	138,169
" smoked	Newfoundland	1,485	40	1,485	40
Sea fish, other, pickled	Newfoundland	3,589	116	3,589	116
Lotster, fresh, in can's	Newfoundland	4,330	464	4,330	464
preserved, in cans	Newfoundland	248,253	57,126	248,253	57,126
Salmon, fresh	Newfoundland	134,066	14,904	134,066	14,904
" eanned	Newfoundland	320	15	320	15
, pickled	Newfoundland	509,795	22,590	509,795	22,590
All other, fresh	Newfoundland		3,756		3,756
,, pickled	Newfoundland	Lbs. 800	18	Lbs. 800	18
Fish oil, N.E.S., viz.:—	Newfoundland	Galls. 52,751	18,984	Galls. 52,751	18,984
Seal	Newfoundland	48,635	17,342	48,635	17,342
Other	Newfoundland	10,468	4,038	10,468	4,038
Other articles, produce of the fisheries, N.E.S	Newfoundland		848		848
THE FOREST.					
Cork-wood	Great Britain Portugal Spain		5,778 1,533		18 5,778 1,533 46,552
	United States Total		46,552 53,881		53,881
Barks, viz.:— Cork-wood	Portugal Spain United States		2,156 24 24,294		2,156 24 24,294
	Total		26,474		26,474

No. 1.—GENERAL STATEMENT OF IMPORTS—Continued.

Articles Imported.	Countries.	Imported.		ENTERED FOR HOME CONSUMPTION.		
ZERICHES LAUCKEN.	COONTAIN	Quantity.	Value.	Quantity.	Value.	
FREE GOODS—THE FOREST—Con.			8		\$	
(D) Shovel handles wholly of wood	United States		23,180		23,180	
Felloes of hickory wood, rough sawn to shape only, or rough sawn and bent to shape, not planed, smoothed or other- wise manufactured			24.869		24,809	
Handle, heading, stave and shingle bolts.	United States		10,926		10,926	
Hickory billets	United States		10,475		10,475	
Hickory sawn to shape for spokes of wheels	United States		10,467		10,467	
Hickory spokes rough turned, not tenoned, mitred, throated, faced, sized, cut to length, round tenoned or polished	United States	• • • •	122,307		122,307	
Hop poles	United States		822		822	
Hubs for wheels, posts, last blocks, waggon, oar, gun, heading and all like blocks or sticks, rough hewn or sawed only			15,937		15,937	
Ivory nuts (vegetable).	United States		14,495		14,495	
Fence posts and railroad ties,	United States		245,374		245,374	
Logs, and round unmanufactured timber.	Great Britain United States				1,039 664,778	
Lumber and timber, planks and boards, when not otherwise manufactured than rough sawn or split or creosoted, vul-			665,817		665,817	
canized, or treated by any other preserving process:—		M. ft.	68	M. ft.	68	
Cherry, chestnut, gumwood and hickory and whitewood	United States	5,543	186,872	5,543	186,872	
Mahogany	Great Britain United States	13 940	1,913 111,784		1,913 111,784	
	Total	953	113,697	953	113,697	
Oak	United States	34,037	941,004	34,037	941,004	
Pitch pine	Great Britain United States	15,882	32 344,535	2 15,882	32 344,535	
	Total	15,884	344,567	15,884	344,567	

Articles Imported.	Countries.	Imported.		Enteri Ho Consum	ME
		Quantity.	Value.	Quantity.	Value.
FREE GOODS—THE FOREST—Con.		M. ft.	\$	M. ft.	\$
Lumber and timber— Co^{γ} . Red wood	United States	941	23,253	941	23,253
Rose wood	United States		163		163
Spanish cedar	United States	116	5,547	116	5,547
Sycamore	United States	51	1,984	51	1,984
Walnut	United States	1,317	49,286	1,317	49,286
White ash	United States	812	29,953	812	29,953
African teak, black heart ebony, lignum vitæ, red cedar and satin-wood	Great Britain B. W. Indies Hayti United States	1 1 1 1 1 1 1 1 1 1 1 1 1 1 1 1 1 1 1 1	222 99 92 5,654	1 1 1 168	222 99 92 5,654
	Total	168	6,067	171	6,067
Ship timber and ship planking, N.O.P.	United States		385		385
Timber or lumber hewn or sawed, squared or sided, or creosoted	Great Britain Newfoundland United States		22 2,970 469,975		22 2,970 469,975
Sawed or split boards, planks, deals, and other lumber, when not further			472,967		472,967
manufactured than dressed on one side only or creosoted, vulcanized or treated by any preserving process		28 51,684	951 674,959	28 51,684	951 674,959
•	Total	51,712	675,910	51,712	675,910
Pine clapboards	United States	28	615	28	615
Spruce clapboards	United States	1,035	9,181	1,035	9,181
Laths	Newfoundland United States	M. 702 3,120	834 5,761	M. 702 3,120	83 4 5,761
	Total	3,822	6,595	3,822	6,595
Pickets and palings.	United States		1,212		1,212
Shingles	United States	17,374	30,752	17,374	30,752

. Articles Imported.	Countries.	Імрог	RTED.	Entere Ho Consum	ME
ANIQUES INIONED.		Quantity.	Value.	Quantity.	Value.
FREE GOODS—THE FOREST—Con.			\$		\$
Lumber and timber—Con. Staves, not listed or jointed, of wood of all kinds	United States	M. 3,613	82,360	M. 3,613	82,360
Sawdust of the following woods:— Amaranth, cocoboral, boxwood, cherry, chestnut, walnut, gumwood, mahogany, pitch pine, rose wood, sandal wood, scycamore, spanish cedar, oak, hickory, whitewood, African teak, black heart ebony, lignum vite,					
red cedar, redwood, satin-wood, white ash, persimmon and dogwood	Great Britain United States				20 4,975
	Total		4,995		4,995
Wood for fuel	United States	Cords. 13,366	29,961	Cords. 13,366	29,961
ANIMALS AND THEIR PRODUCE.		No.	٠	No.	
Animals for improvement of Stock, viz.: Horses.	Great Britain United States	77 380	38,625 189,238	77 380	38,625 189,238
	Total	457	227,863	457	227,863
Cattle	Great Britaiu United States	273 1,331	59,885 54,690	273 1,331	59,885 54,690
	Total	1,604	114,575	1,604	114,575
Sheep	Great Britain Germany United States	536 67 56	11,464 1,340 1,519	536 67 56	11,464 1,340 1,519
	Total	659	14,323	659	14,323
Swine	Great Britain United States	101 83	3,176 1,785	101 83	3,176 1,785
	Total	184	4,961	184	4,961
Dogs	Great Britain United States	47 205	1,505 4,930	47 205	1,505 4,930
	Total	252	6,435	252	6,435
Fowls, domestic, pure bred	Great Britain United States	28 1,225	260 5,098	28 1,225	260 5,098
	Total	1,253	5,358	1,253	5,358

ARTICLES IMPORTED.	Countries.	IMPORTED.		Entere Ho Consum	ME
ARTICLES ISLORIED.		Quantity.	Value.	Quantity.	Value.
FREE GOODS—ANIMALS, ETC.—Con.		No.	\$	No.	\$
Animals brought into Canada, temporarily, and for a period not exceeding three months, for the purpose of exhibition or competition for prizes offered by any agricultural or other association, viz.:					
" Horses	United States	2,392	436,180		
" Cattle	United States	68	6,980		
" All others, N.E.S	United States		7,382		
Bees	United States		159		159
Bones, crude, not manufactured, burned, calcined, ground or steamed	Great Britain B. W. Indies Newfoundland	Cwt. 5 431 138	59 287 96	431	59 287 96
•	China	4,797	7,769	1	5 7,769
	Total	5,372	8,216	5,372	8,216
Bone dust black or charred bone and bone ash	Great Britain Australia	Cwt. 7 4,120 45 65,711	95 9,894 156 77,193	4,120 45	95 9,894 156 77,193
	Total	69,883	87,338		87,338
		Lbs.		Lbs.	,
Bristles	Great Britain France Germany United States	33,033 4,306 9,797 60,714	26,340 4,216 9,675 38,689	4,306 9,797	26,340 4,216 9,675 38,689
	Total	107,850	78,920	107,850	78,920
Cat-gut or worm gut unmanufactured, for whip and other cord	Great Britain Germany Italy. Japan United States		64		102 64 18 11 816
	Total		1,011		1,011
77	g		P.O.		50
Egg yolk.	Germany United States		76 3,416		3,416
	Total		3,492		3,492

Articles Imported.	Countries.	Імрог	ETED.	Enter How Consum	1 E
		Quantity.	Value.	Quantity	Value.
FREE GOODS—ANIMALS, ETC.—Con.	of the cost quantum particles and the cost of the cost		8		. \$
Fur skins, of all kinds, nct dressed in any manner, N.E.S.	Great Britain Australia British Africa B. E. Indies Newfoundland		324,266 1,972 100 22 12,878		324,266 1,972 100 22 12,878
	China		5,977 15,363 441,373 75,201 45 965,660		5,977 15,363 441,373 75,201 45 965,660
	Total		1,842,857		1,842,857
Grease, degras and oleostearine ,	Great Britain. Newfoundland Belgium Germany United States	Lbs. 509,449 26,500 9,534 207,733 1,054,737	25,105 667 271 12,363 71,026	Lbs. 509,449 26,500 9,534 207,733 1,054,737	25,105 667 271 12,363 71,026
Grease, rough, the refuse of animal fat,	Total	1,807,953	109,432	1,807,953	109,432
for the manufacture of soap and oils only	Great Britain B. W. Indies United States	31,699 1,100 5,946,396	1,521 33 290,672	31,699 1,100 5,046,396	1,521 33 290,672
	Total	5,079,195	292,226	5,079,195	292,226
Guano and other animal manures	Great Britain Germany. United States	Cwt. 50 45 5,305	47 117 6,385	Cwt. 50 45 5,305	.47 117 6,385
	Total	5,400	6,549	5,400	6,549
Hair, cleaned or uncleaned, but not curled, dyed or otherwise manufactured	Great Britain B. W. Indies Newfoundland France Germany Italy	Lbs. 16,130 73 216 64 358 300	745 9 32 84 1,187 144	358	745 9 32 84 1,187
	United States	405,430	30,304		30,304
Homing or messenger pigeons and pheasants and quails	Total	422,571	32,505	422,571	32,505
	United States		754 101		754 101
Horse hair, not further manufactured than simply cleaned and dipped or dyed, for use in the manufacture of horse heir	Total	The	855	T.1	855
use in the manufacture of horse hair cloth	Great Britain Argentina Russia United States	Lbs. 16,520 1,103 2,160 18,344	10,357 298 328 8,085	Lbs. 16,520 1,103 2,160 18,344	10,357 298 328 8,085
	Total	38,127	19,068	38,127	

ARTICLES IMPORTED.	Impor		RTED.	Enter Ho Consum	DME
·	·	Quantity.	Value.	Quantity.	Value.
FREE GOODS—ANIMALS, ETC.—Con.			\$		\$
Hatters' furs not on the skin	Great Britain Belgium		27,921 1,116		27,921 1,116
	France Germany		4,735 4,830		4,735 4,830
	United States		33,274		33,274
Hides and shine your whethen days solted	Total		71,876		71,876
Hides and skins, raw, whether dry salted or pickled, and tails undressed	Great Britain		1,122,569 22,802		1,122,569 22,802
	British Africa B. E. Indies		10,556		10,556
	B. W. Indies		72,624		75,615 72,624
	Newfoundland Argentina				22,885 279,964
	BelgiumBrazil				14,583
	Cape de Verde I'ds		400		270,926 400
	China Denmark		28,655 3,058		28,655 3,058
	France		400,238		400,238
	French Africa Germany				168,497 27,445
	Holland		4,944		4,944
	Italy		4,904 8,171		4,904 8,171
	Mexico Norway & Sweden.		192		192
	Spain St. Pierre		49,201 449		49,201
	Turkev		29,734		29,734
	United States Uruguay		2,168,127 292,804		2,168,127 292,804
Hoofs, horn strips, horn and horn tips, in	Total		5,079,343		5,079,343
the rough, not polished or otherwise manufactured than cleaned			72	-	72
manufactured than elemed	United States		6,627		6,627
	Total		6,699		6,699
Ivory, unmanufactured	Great Britain		331	,	331
	United States		1,341		1,341
	Total		1,672		1,672
Leeches	United States		56		56
		Oz.		Oz.	
Musk in pods or grains	Great Britain Germany	14 10	$\frac{62}{109}$	14 10	62 109
	United States	207	2,236		2,236
	'Total	231	2,407	231	2,407
Pelts, raw	United States		10		10

No. 1.—GENERAL STATEMENT OF IMPORTS—Continued.

Articles Imported.	Countries.	Імро	RTED.	ENTERED FOR HOME CONSUMPTION.		
	OCCATALES.	Quantity.	Value.	Quantity.	Valure.	
FREE GOODS—ANIMALS, ETC.— Con.			\$		s	
Quills in their natural state or unplumed.	Great Britain United States		2,347		2,347	
	Total		2,351	• • • • • • • • •	2,351	
Rennet, raw and prepared	Great Britain Denmark Germany. Norway & Sweden. Switzerland. United States.		54 4,190 12,202 2,471 2,027 47,482		54 4,190 12,202 2,471 2,027 47,482	
	Total		68,426		68,426	
Silk, raw or as reeled from the cocoon, not being doubled, twisted or advanced in manufacture in any way		Lbs. 6,000 100,637	21,600 330,534	Lbs. 6,000 100,637	21,600 330,534	
om	Total	106,637	352,134	106,637	352,134	
Silk in the gum or spun, imported by manufacturers of silk underwear for such manufactures in their own factories	United States	895	2,430	895	2,430	
Sausage skins or casings, not cleaned	United States		71		71	
Wool not further prepared than washed, N.E.S	Great Britain Australia British Africa. B W. Indies Newfoundland Argentina Belgium France. Germany United States	5,223,045 295,402 37,345 145 720 1,060,176 17,318 1,721,448 7,046 1,998,093	650,275 46,807 5,067 12 178 120,499 2,850 326,459 382 221,525	5,223,045 295,402 37,345 145 720 1,060,176 17,318 1,721,448 7,046 1,998,093	650,275 46,807 5,067 12 178 120,499 2,850 326,459 382 221,525	
AGRICULTURAL PRODUCTS.	Total	10,360,738	1,374,054		1,374,054	
Bamboo-reeds, not further manufactured than cut into suitable lengths for walking sticks or canes, or for sticks for umbrellas, parasols or sunshades,	•					
and bamboos unmanufactured			43 35 5 490		43 35	
	United States		5,428		5,428	
Broom corn	United States		202,487		202,487	
Cane and rattans not manufactured	Great Britain Belgium Japan		3,206 1,907 174		3,206 1,907 174	
	United States		12,283		12,283	

	1				
Articles.	Countries.	Імро	RTED.	ENTERED FOR HOME CONSUMPTION.	
- 1	COCKTALLO	Quantity.	Value.	Quantity.	Value.
FREE GOODS— AGRICULTURAL PRODUCTS—Con.		Lbs.	\$	Lbs.	\$
Cocoa beans, not roasted, crushed or	G . P .	FO F 40	10 101	20 240	40.444
ground	B. W. Indies B. E. Indies	70,548 384,434 1,064	13,161 43,568 163	1,064	13,161 43,568 163
	Germany Holland	13,182 16,493	1,750 $3,026$	16,493	1,750 3,026
	Portugal United States	1,015 207,020	590 32,005		590 32,005
Esparto, or Spanish grass, and other	Total	693,756	94,263	693,756	94,263
grasses and pulp of, including fancy grasses dried but not coloured or other- wise manufactured	Japan	Cwt.	197	Cwt.	197
	United States	93	358		358
	Total	98	555	98	555
Fibre, Mexican, Istle, or Tampico	Great Britain	45	557	45	557
	BelgiumUnited States	4,642	159 16,856	4,642	159 16,856
	Total	4,691	17,572	4,691	17,572
Flax fibre and flax tow	United States	227	1,071	227	1,071
Florist Stock, viz.: Palms, bulbs, corms, tubers, rhizomes, arucaria, spiræa and lilies of the					
valley	Great Britain B. W. Indies		4,225 51		4,225 51
	Hong Kong Belgium		6,144		82 6,144
	China France		351 $3,472$		351 3,472
	Germany Holland		2,799		2,799 28,150
	Italy				65 1,068
·	United States		24,392		24,392
	Total		70,799		70,799
Fruit, Green, viz.: Bananas	B. W. Indies	Bunches.	23,355	Bunches. 40,985	23,355
	HawaiiUnited States	5 724,777	714,897	5 724,777	5 714,807
	Total	765,767	738,168	765,767	738,168
Pine-apples	B. W. Indies	No. 18,413	1,940	No. 18,413	1,940
	HawaiiUnited States	2,012 $1,075,524$	228 85,761	2,012 $1,075,524$	228 85,761
	Total	1,095,949	87,929	1,095,949	87,929

No. 3.—General Statement of Exports—Continued.

Articles.	Countries.		RTED.	Entered for Home Consumption.	
£EAVE A CLEDISTO		Quantity.	Value.	Quautity.	Value.
FREE GOODS— AGRICULTURAL PRODUCTS—Con.			\$		\$
Fruits - Con. Guavas, mangoes, plantins, pomegranates, and shaddocks	B. W. Indies	4	2,665		2,665
	Hawaii		200 8 3,825		200 8 3,825
	Total	••••	6,698	•••••	6,698
Berries, viz.: Wild blueberries, wild strawberries and wild raspberries			812	• • • • • • • • • • • • • • • • • • • •	812
Foot grease, the refuse of the cotton seed after the oil has been pressed out, but		Cwt.		Cwt.	
not when treated with alkalies	United States	25	37	25	37
Hemp, undressed	Great Britain New Zealand United States	79,945 644 80,206	623,104 4,038 669,657	79,945 644 80,206	623,104 4,038 669,657
	Total	160,795	1,296,799	160,795	1,296,799
Indian corn, N.E.S	United States	Bush. 4,485,072	2,480,397	Bush. 4,485,072	2,480,397
Jute butts and jute	Great Britain United States	Cwt. 2,438 417	6,932 973	Cwt. 2,438 417	6,932 973
	Total	2,855	7,905	2,855	7,905
Locust beans and locust bean meal	Great Britain Turkey United States	Lbs. 2,100 121 59,904	36 30 1,281	Lbs. 2,100 121 59,904	36 30 1,281
	Total	62,125	1,347	62,125	1,347
Manilla grass	Great Britain United States	Cwt. 3,457 2,766	31,968 23,693	Cwt. 3,457 2,766	31,968 23,693
	Total	6,223	55,661	6,223	55,661
Manures, vegetable	United States	40	10	40	10
Osiers or willows, unmanufactured	United States	1	139		139
Palm leaf, unmanufactured	United States		543		543

11—ii— $18\frac{1}{2}$

ARTICLES IMPORTED.	Countries.	Імрон	Imported.		ED FOR ME IPTION.		
		Quantity.	Value.	Quantity.	Value.		
FREE GOODS— AGRICULTURAL PRODUCTS—Con.		•	\$. \$		
Seedling stock for grafting, viz.: Pluin, pear, peach and other fruit trees	France		3,379 1,472		3,379 1,472		
	Total		4,851		4,851		
Seeds, viz.:— Annato	United States	Lbs. 5,296	214	Lbs. 5,296	214		
Beet and mangold	Great Britain. France Germany Holland United States	117,049 154,476 267,128 410 228,182	6,762 10,797 18,118 43 21,782	117,049 154,476 267,128 410 228,182	6,762 10,797 18,118 '43 21,782		
	Total	767,245	57,502	767,245	57,502		
Carrot	Great Britain France	6,718 19,492 1,411 17,353	1,084 3,535 234 3,118	6,718 19,492 1,411 17,353	1,084 3,535 234 3,118		
	Total	44,974	7,971	44,974	7,971		
Flax	Great Britain Argentina Holland., United States	3,724,838 1,546,403 6,000 48,772,067	108,946 47,349 265 1,714,773	3,724,838 1,546,403 6,000 48,772,067	108,946 47,349 265 1,714,773		
	Total	54,049,308	1,871,333	54,049,308	1,871,333		
Turnip	Great Britain France Germany. United States	273,779 81,454 168 5,615	24,935 6,013 29 729	273,779 81,454 168 5,615	24,935 6,013 29 729		
2 9 2 9	Total	361,016	31,706	361,016	31,706		
Mustard	Great Britain United States	61 16,249	4 781	61 16,249	781		
	Total	16,310	785	16,310	785		
Beans (seed) from Britain	Great Britain	4,335	183	4,335	183		
Pease " "	Great Britain	238,088	7,700	238,088	7,700		
Rape seed, sowing	Great Britain France Holland United States,	104,543 36,000 33,600 139,264	3,096 1,793 1,259 4,919	104,543 36,000 33,600 139,264	3,096 1,793 1,259 4,919		
	Total	313,407	11,067	313,407	11,067		
			1	(-			

Articles Imported.	Countries.	IMPORTED.		ENTERED FOR HOME CONSUMPTION.	
		Quantity.	Value.	Quantity.	Value.
FREE GOODS— AGRICULTURAL PRODUCTS—Con.			8		\$
Seed—Con.					
Mushroom spawn	Great Britain		$\frac{427}{3}$		427
	United States		83		83
	Total		513	****	513
Tobacco, unmanufactured, for excise pur- poses, under conditions of the Inland		Lbs.		Lbs.	1 000
Revenue Act	Cuba	35,912	7,262	1,472 27,368	1,263 10,594
	Germany	182 19,485	42 6,535	357 63,573	73 16,363
	Mexico Turkey United States	2,184	1,107	954	149
	Total			11,329,674	1,948,358
	2.0002			11,020,011	
Trees, N.E.S	France		350 1,227		350 1,227
	Total				1,577
					•
Vegetable fibres, N.E.S	Great Britain	Cwt. 785	2,592	Cwt. 785	2,592
	B. E. Indies Germany	3 22	366	$\begin{array}{cc} \cdot & 3 \\ 22 \end{array}$	366
	Japan	50 5	995 51	50 5	995 51
		10,101	21,631	10,101	21,631
	Total	10,966	25,639	10,966	25,639
MANUFACTURED AND PARTIALLY MANU- FACTURED ARTICLES.	1.9				
Admiralty charts	Great Britain				666
	United States				409
	Total		1,075		1,075
Album insides, made of paper	United States		340		340
Artificial limbs	Great Britain		15		15
	United States		13,301		13,301
	Total		13,316		13,316
Ash, pot and pearl, in packages of not less		Lbs.		Lbs.	
than 25 lbs.	Great Britain B. W. Indies	322 63	17 4	322 63	17 4
	United States	126,029	18,577	126,029	18,577
	Total	126,414	18,598	126,414	18,598

2-3 EDWARD VII., A. 1903

Articles Imported.	Countries.	Imported.		Entered for Home Consumption.	
ARIULES IMPORTED.	COUNTRIES.	Quantity.	Value.	Quantity.	Value.
FREE GOODS— MANUFACTURED ARTICLES—Con.		Cwt.	\$	Cwt.	\$
Asphaltum or asphalt	B. W. Indies United States	10,540 64,982	10,901 91,416	10,540 64,982	10,901 91,416
Astrachan or Russian hair skins and China	Total	75,522	102,317	75,522	102,317
goat plates or rugs, wholly or partially dressed but not dyed	Great Britain China		1,191		34,987 1,191 292
	United States		28,100		28,100
	Total		64,570		64,570
Bells, imported for the use of churches	Great Britain Belgium France		110		13,572 110 21,632
	United States	• • • • • • • • •	24,436		24,436
•	Total		59,750		59,750
Binder twine of hemp, jute, manilla, or sisal, and of manilla and sisal mixed.	United States	Lbs. 14,927,302	1,507,344	Lbs. 14,927,302	1,507,344
Binder twine, articles for the manufacture of	Great Britain Mexico				19,441 49,646
	United States Total		176,428 245,515		176,428 245,515
Blanc fixe and satin white	Great Britain Germany United States	35,134 58,986 246,744	496 720 2,617	58,986	496 720 2,617
Blanketing and lapping and discs or mills for engraving copper rollers, imported by cotton manufacturers, calico printers,	Total	340,864	3,833	340,864	3,833
and wall paper manufacturers for use in their own factories only					4,848 8,344
	Total		13,192		13,192
Blast furnace slag	United States		1,606		1,606
Bolting cloth, not made up	Great Britain Belgium Switzerland United States		143 644 410 13,282		143 644 410 13,282
	Total		14,479		14,479
Bone pitch, crude only	United States		624		624,

Articles Imported.	Countries.	IMPORTED.		Entered for Home Consumption.	
	OUSTRIES.	Quantity.	Value.	Quantity.	Value.
			\$		\$
FREE GOODS— MANUFACTURED ARTICLES—Con.					
Books, viz.:	The second secon				
Bibles, prayer books, psalm and hymn books and religious tracts, &c	Great Britain Belgium		69,285 9,504		69,285 9,50 <u>4</u>
	China		26,732		26,732
	Germany		2,889 64 59,355		2,889 64 59,355
Printed by or for any government or by any association for the promotion of					167,834
science or letters and official annual reports of religious or benevolent asso- ciations and issued in the course of the proceedings of said associations, to					
their members, and not for the purpose of sale or trade.	Great Britain		262		262
	B. W. Indies France.		3 60		3 60
	Norway & Sweden. United States		1,584		40 1,584
	Total	••••	1,949		1,949
For the instruction of the deaf and dumb	France	*	69		69
and sind	United States		317		317
•	Total		. 386		386
Not printed or reprinted in Canada, which are included and used as text books in the curriculum of any university, incorporated college or normal school in Canada; books specially imported for the bona fide use of incorporated college.					
porated mechanics' institutes, public libraries, libraries or universities, col- leges and schools, or for the library of any incorporated medical, law, liter- ary, scientific or art association or society, and being the property of the					
organized authorities of such library, and not in any case the property of	Const Poits		41 107		41 10
individuals , ,	Great Britain Australia Belgium		41,197 50 69		41,197 50 69
			$70 \\ 7,562$		70 7,562
	Germany		2,357 30		2,357 30
	Norway & Sweden. United States		5 123,545		123,545
	Total		174,885		174,885

ARTICLES IMPORTED.	Countries,	IMPORTED.		Entered for Home Consumption.	
ZIMIOMO IMPONED.	OUNTRIES.	Quantity.	Value.	Quantity.	Value.
FREE GOODS— MANUFACTURED ARTICLES—Con. Books—Con.	e		\$ cts.	\$ cts.	\$ ets.
"Bound or unbound, which have been printed and manufactured more than twelve years	Great Britain		4,990		4,990
"On the application of science to industries of all kinds, including books on agriculture, horticulture, forestry,	Newfoundland Belgium		69 377		69 377 5,833
fish and fishing, mining, metallurgy, architecture, electric and other engin- eering, carpentry, ship-building, mech-	Germany United States		180		180 3,533
anism, dyeing, bleaching, tanning, weaving and other mechanic arts, and similar industrial books; also books	Total		14,982		14,982
printed in any language other than the English and French languages, or in any two languages not being English and French, or in any three					
or more languages	Great Britain Hong Kong. Austria-Hungary		20		4,561 20 5
	BelgiumChinaFrance		15 458 4,989		15 458 4,989
	Italy		860		860 489 27
	Japan Norway & Sweden. Spain				151 5 100
	United States Total		$\frac{52,346}{64,026}$		$\frac{52,346}{64,026}$
Bookbinders' cloth	Great Britain		18,847		18,847
	Germany United States		1,389		1,389 14,167
	Total				34,406
Brick, fire, for use in process of manufactures.	Great Britain United States	M. 5,603 15,137	52,702 276,414	M. 5,603 15,137	52,702 276,414
	Total	20,740	329,116	20,740	329,116
Buckram, for the manufacture of hat and bonnet shapes	Great Britain France United States	Yds. 17,967 575 8,197	3,304 84 932	Yds. 17,967 575 8,197	3,304 84 932
	Total	26,739	4,320	26,739	4,320
Bullion or gold fringe	Great Britain France United States		135 3,913 267		135 3,913 267
	Total		4,315		4,315

No. 1.—General Statement of Imports—Continued.

Articles Imported.	Countries.	Імро	RTED.	Enteri Ho Consum	ME
ANICES ENIONES.		Quantity.	Value."	Quantity.	Value.
FREE GOODS— MANUFACTURED ARTICLES—Con.		Gross.	\$	Gross.	\$
Buttons, shoe, papier maché	Great Britain United States	2,621 75,353	521 2,702	2,621 75,353	521 2,702
	Total	77,974	3,223	77,974	3,223
Canvas or fabric, not frictionized, for the manufacture of bicycle tires, imported by the manufacturers of bicycles for use exclusively in the manufacture of bicycle tires, in their own factories.	Great Britain		209		209
	United States				4,456
	Total	******	4,000	• • • • • • •	4,665
Caplins, unfinished leghorn hats	T T A A C.		5 547	• • • • • • • • •	5 547
•	Total		552		552
Cat-gut or gut cord for musical instruments	Great Britain France Germany United States				336 135 5,926 1,525
	Total		7,922		7,922
Celluloid, xylonite, or xyolite, in sheets and in lumps, blocks or balls in the rough.	Great Britain France				20,995
	Germany United States		1,190		1,100 13,173
	Total		35,273		35,273
Chronometers and compasses for slaips	Great Britain. Newfoundland China.		3,703 120 2		3,703 120 2
	Holland United States		157 3,135		157 3,135
	Total		7,117		7,117
Coal-tar and coal pitch	Great Britain Newfoundland United States	Galls. 652,377 30 1,119,614	26,873 5 71,673	Galls. 652,377 30 1,119,614	26,873 5 71,673
	Total	1,772,021	98,551	1,772,021	98,551
Coke	Great Britain United States	Tons. 22,167 244,975	67,041 775,774	Tons. 22,167 244,975	67,041 775,774
	Total	267,142	842,815	267,142	842,815

Articles Imported.	Countries.	Імро	RTED.	Entered for Home Consumption.	
		Quantity.	Value.	Quantity.	Value.
FREE GOODS— MANUFACTURED ARTICLES—Con.			\$		\$
Communion plate, imported for the use of churches	Great Britain Belgium France Italy. United States		358 411 8,679 58 1,777		358 411 8,679 58 1,777
	Total	• • • • • • • • • • • • • • • • • • • •	11,283		11,283
Coir and coir yarns	Great Britain United States	Lbs. 362 160,935	31 8,249	Lbs. 362 160,935	31 8,249
•	Total	161,297	8,280	161,297	8,280
Cotton waste, not dyed, &c	Great Britain France United States	555,970 2,127 4,573,987	$26,175 \\ 117 \\ 238,766$	2,127	26,175 117 238,766
	Total	5,132,084	265,058	5,132,084	265,058
Cotton wool or raw cotton	Great Britain China United States	235,690 29,833 63,960,241	23,177 3,132 5,572,722	235,690 29,833 63,960,241	23,177 $3,132$ $5,572,722$
	Total	64,225,764	5,599,031	64,225,764	5,599,031
Cotton yarns, No. 40 and finer	Great Britain France Germany United States	623,564 4,766 1,713 711,939	161,228 1,954 724 80,465	623,564 4,766 1,713 711,939	161,228 1,954 724 80,465
Cotton yarn, polished or glazed, when imported by manufacturers of shoe laces,	Total	1,341,982	244,371	1,341,982	244,371
for the manufacture of such goods in their own factories	Germany United States	8,796 5,211	2,265 2,437	8,796 5,211	2,265 2,437
	Total	14,007	4,702	14,007	4,702
Colours, metallic, viz.: Oxides of cobalt, tin and copper, N.E.S	Great Britain France United States	5,779 3,736 33,026	667 1,948 10,786	5,779 3,736, 33,026	667 1,948 10,786
- 1 1	Total	42,541	13,401	42,541	13,401
Crucibles, clay or plumbago	Great Britain United States		7,863 20,772		7,863 20,772
	Total		28,635		28,635

No. 1.—GENERAL STATEMENT OF IMPORTS—Continued.

Articles Imported.	Countries.	IMPORTED.		ENTERED FOR HOME CONSUMPTION.	
ZANTONIO ZANTONIZA	Coontinua	Quantity.	Value.	Quantity.	Value.
FREE GOODS— MANUFACTURED ARTICLES—Con.		No.	\$ ets.	No.	\$ cts.
Curling stones	Great Britain United States	510 268	3,062 1,450	510 268	3,062 1,450
	Total	778	4,512	778	4,512
Diamond drills for prospecting for miner als, not to include motive power			15,130		15,130
Drugs, dyes, chemicals and medicines: Acid, boracic	Great Britain France Germany United States	Lbs. 83,752 1,100 1,419 2,464	4,517 71 92 258	Lbs. 83,752 1,100 1,419 2,464	4,517 71 92 258
-	Total	88,735	4,938	88,735	4,938
Acid, oxalic	Great Britain Belgium	3,738 32,677 26,295 400 73,664	210 1,601 1,223 26 4,485	3,738 32,677 26,295 400 73,664	210 1,601 1,223 26 4,485
	Total	136,774	7,545	136,774	7,545
Acid, tannic and blood albumen	Great Britain France Germany. Switzerland United States Total		3,232 32 847 382 8,818 13,311		3,232 32 847 382 8,818 13,311
Alazarıne and artifical alazarine	Great Britain Germany United States	6,277 1,205 99,963	2,183 861 8,849	6,277 1,205 99,963	2,183 861 8,849
	Total	107,445	11,893	107,445	11,893
Alum, in bulk only, ground or unground, and alum cake	Great Britain Belgium. Germany. United States	814,823 96,533 116,030 3,814,571 4,841,957	8,879 869 2,195 42,149 54,092	814,823 96,533 116,030 3,814,571 4,841,957	8,879 869 2,195 42,149 54,092
Alumina, sulphate of	Great Britain Belgium Germany United States	506,586 648,675 881,193 1,423,726	18,001 22,552 42,867 31,890	506,586 648,675 881,193 1,423,726	18,001 22,552 42,867 31,890
		3,460,180		3,460,180	

Articles Imported.	Countries.	Імро	RTED.	Entere Ho Consum	ME
		Quantity.	Value.	Quantity.	Value.
FREE GOODS— MANUFACTURED ARTICLES—Con.		Lbs.	\$	Lbs.	\$
Drugs, dyes, chemicals and medicines—Ammonia, nitrate of	Great Britain Germany United States	536 20,324 8,392	127 1,038 911	536 20,324 8,392	127 1,038 911
	Total	29,252	2,076	29,252	2,076
Ammonia, sulphate of	Great Britain United States	309,911 285,734	7,521 6,237	309,911 285,734	7,521 6,237
	Total	595,645	13,758	595,645	13,758
Aniline dyes and coal tar dyes, in bulk or packages of not less than 1 lb		81,805 250 23,912 51,782 432,341 6,015 31,461 379,154	20,112 100 8,288 12,036 140,949 2,117 11,791 136,451	81,805 250 23,912 51,782 432,341 6,015 31,461 379,154	20,112 100 8,288 12,036 140,949 2,117 11,791 136,451
	Total	1,006,720	331,844	1,006,720	331,844
Aniline salts and arseniate of aniline	Great Britain Germany United States	180,826 11,378 39,714	15,176 939 4,215	11,378	15,176 939 4,215
	Total	231,918	20,330	231,918	20,330
Aniline oil, crude	Great Britain United States	8,612 2,452	715 295	8,012 2,452	715 295
	Total	10,464	1,010	10,464	1,010
Annatto, liquid or solid	Great Britain Denmark Germany. United States	628 3,111 50 64,410	152 431 2 11,204	628 3,111 50 64,410	$ \begin{array}{r} 152 \\ 431 \\ 2 \\ 11,204 \end{array} $
Antimony, or regulus of, not ground,	Total	68,199	11,789	68,199	11,789
pulverized or otherwise manufac- tured	Great Britain Germany United States	200,185 13,425 34,763	13,254 868 2,699	200,185 13,425 34,763	13,254 868 2,699
	Total	248,373	16,821	248,373	16,821
Antimony salts	Great Britain. Belgium Germany. Switzerland. United States.	198,195 2,204 6,658 20,000 29,392	17,565 253 459 1,667 2,511	198,195 2,204 6,658 20,600 29,392	17,565 253 459 1,667 2,511
	Total	256,449	22,455	256,449	22,455

ARTICLES IMPORTED.	Countries,	Імров	TED.	Entere Ho. Consum	ME
, 		Quantity.	Value.	Quantity.	Value.
FREE GOODS. MANUFACTURED ARTICLES—Con.		Lbs.	\$	Lbs.	8
Drugs, dyes, chemicals and medicines— Argols or argal	Great Britain United States	5,326 6,321	871 1,116	5,326 6,321	871 1,116
	Total	11,647	1,987	11,647	1,987
Arsenic	Great Britain Germany United States	7,010 17,968 81,879	359 1,172 4,473	7,010 17,968 81,879	359 1,172 4,473
	Total	106,857	6,004	106,857	6,004
Beans, viz.:— Nux vomica, crude only	United States	2,596	126	2,596	126
" Tonquin, crude only	Great Britain United States	195 2,503	147 1,674	195 2,503	147 1,674
	Total	2,698	1,821	2,698	1,821
" Vanilla, crude only	Great Britain France Mexico United States	130 158 - 59 5,699	552 716 406 21,320	59	552 716 406 21,320
	Total	6,046	22,994	6,046	22,994
Berries for dyeing, or used for composing dyes	Holland United States	3,300 690	125 74	3,300 690	125 74
	Total	3,990	199	3,990	199
Borax, ground or unground, in bulk of not less than 25 lbs	Great Britain France Germany Italy.	2,121,892 355 2,966 450	70,994 18 92 37	2,121,892 355 2,966 450	70,994 18 92 37
	United States Total	2,186,787	2,584 73,725		73,725
Brimstone, crude, or in roll or flour, and sulphur, crude in roll or flour	Great Britain Germany Italy Japan Spain United States	12,522,044 43,185 7,640,406 1,042,342 30,800 3,361,958	140,409 521 130,875 11,665 307 41,530	43,185	140,409 521 130,875 11,665 307 41,530
	Total	24,640,735	325,307	24,640,735	325,307
Bromine	Great Britain United States	7 4,651	1,948	7 4,651	1,948
	Total	4,658	1,952	4,658	1,952

Articles Imported.	Countries.	Імро	PRTS.	ENTERI Ho Consum	ME
		Quantity.	Value.	Quantity.	Value.
FREE GOODS— MANUFACTURED ARTICLES—Con.		Lbs.	\$	Lbs.	\$
Drugs, dyes, chemicals and medicines— Burgundy pitch	United States	1,043	36	1,043	36
Camwood and sumac and extract thereof \cdot	Great Britain Italy Spain United States	111,447 252,822 20,000 297,443	4,120 5,527 402 5,767	111,447 252,822 20,000 297,443	4,120 5,527 402 5,767
	Total	681,712	15,816	681,712	15,816
Chloralum or chloride of aluminium	United States	2,056	45	2,056	45
Chloride of lime in packages of not less than 25 lbs	Great Britain Belgium Germany. United States	2,054,995 333,413 152,806 1,438,104	29,343 4,479 1,872 21,388	2,054,995 333,413 152,806 1,438,104	29,343 4,479 1,872 21,388
	Total	3,979,318	57,082	3,979,318	57,082
Cochineal	Great Britain United States	4,803 1,855	1,459 364	4,803 1,855	1,459 364
	Total	6,658	1,823	6,658	1,823
Copper, precipitate of, crude	Great Britain France United States	1,094 4,960 1,973	128 771 336	1,094 4,960 1,973	128 771 336
	Total	8,027	1,235	8,027	1,235
Cream of Tartar in crystals	Great Britain France United States	107,949 697,375 274,792	16,963 101,719 44,832	107,949 697,375 274,792	16,963 101,719 44,832
	Total	1,080,116	163,514	1,080,116	163,514
Cyanide of potassium	Great Britain Germany United States	60,981 6,810 37,248	11,876 329 8,009	60,981 6,810 37,248	11,876 329 8,009
Caynogen or compound of bromine and	Total	105,039	20,214	105,039	20,214
potassium for reducing metals in mining operations	Great Britain	1,125	821	1,125	821
Dragon's blood	United States	162	124	162	124
Dyes, patent prepared	Great Britain United States	1,896 10,999	94 1,578	1,896 10,999	. 1,578
	Total	12,895	1,672	12,895	1,672

ARTICLES IMPORTED.	Countries.	Імро	RTS.	ENTERI Ho Consum	ME
2		Quantity.	Value.	Quantity.	Value.
FREE GOODS— MANUFACTURED ARTICLES—Con.		Lbs.	\$	Lbs.	\$
Drugs, dyes, chemicals and medicines— Dying or tanning articles in a crude state		*			
used in dyeing or tanning, N.E.S	Great Britain France United States	167,481 6,564 1,409,884	6,065 599 .45,438	$ \begin{array}{r} 167,481 \\ 6,564 \\ 1,409,884 \end{array} $	6,065 599 45,4 3 8
	Total	1,583,929	52,102	1,583,929	52,102
Extract of logwood, fustic, oak, and of oak bark and quebracho	B. W. Indies	693,302 23,225	36,436 1,703	693,302 23,225	36,436 1,703
Flowers, Leaves and Roots:— Roots, medicinal, viz.: Alkanet, crude, crushed or ground, aconite,		34,595 63,579 432,266 8,221,056	1,656 1,636 7,598 283,079	34,595 63,579 432,266 8,221,056	$ \begin{array}{r} 1,656 \\ 1,636 \\ 7,598 \\ 283,079 \end{array} $
calumba, foliæ digitalis, gentian, ginseng, jalap, ipecacuanha, iris, orris root, liquorice, sarsaparilla, squills, taraxacum, rhubarb and	Total	9,468,023	332,108	9,468,023	332,108
valerian, unground	Great Britain Hong Kong China				472 36 19
	Germany		24		19 24
Gums, viz.:— Amber, Arabic, Australian, copal, damar, elemy, kaurie, mastic, san-	United States Total				6,000
shellac in gum or flake, for manufac- turing purposes; and gum traga-		97 (100	m 204	05.000	7.00 0
canth, gum gedda and gum barberry	Great Britain B. E. Indies France. Germany. United States.	37,602 33,299 10,940 1,126 2,735,088	7,236 5,453 785 253 461,631	37,602 33,299 10,940 1,126 2,735,088	7,236 5,453 785 253 461,631
	Total	2,818,055	475,358	2,818,055	475,358
" Chicle or Sappato gum, crude	United States	1,893,704	406,443	1,893,704	406,443
Indigo	Great Britain United States	680 49,892	311 32,341	680 49,892	311 32,341
	Total	50,572	32,652	50,572	32,652
Indigo auxiliary or zinc dust	United States	154,935	2,536	154,935	2,536
Indigo, paste and extract of	Great Britain Belgium Germany United States	3,807 18,519 1,852 30,676	282 4,630 169 6,120	3,807 18,519 1,852 30,676	282 4,630 169 6,120
,	Total	54,854	11,201	54,854	11,201

288

2-3 EDWARD VII., A. 1903

ARTICLES IMPORTED.	Countries.	Імро	RTS.	ENTERE Ho Consum	ME
TARTOLLI, LATORILL		Quantity.	Value.	Quantity.	Value.
FREE GOODS— MANUFACTURED ARTICLES—Con.		Lbs.	\$	Lbs.	\$
Drugs, dyes chemicals and medicines— Iodine, crude	Great Britain Germany United States	2,286 . 34 . 55	4,281 , 36 128	2,286 34 55	4,281 36 128
	Total	2,375	4,445	2,375	4,445
Kainite, or German potash salts for fertilizers	United States	187,360	2,650	187,360	2,650
Lac, crude, seed, button, stick and shell.		100	17	100	17
Logwood and fustic, ground, and ground oak bark	Great Britain United States	112,092 409,536	2,016 10,305	112,092 409,536	2,016 10,305
	Total	521,628	12,321	521,628	12,321
Madder and munjeet, or Indian madder, ground or prepared and all extracts of	Great Britain United States		847 648		847 648
	Total		1,495		1,495
Manganese, oxide of	Great Britain Belgium Germany United States	9,248 2,396 11,137 453,550	478 29 232 4,621	9,248 2,396 11,137 453,550	478 29 232 4,621
	Total	476,331	5,360	476,331	5,360
Moss, Iceland, and other mosses	Great Britain B. W. Indies. Germany Japan United States.	517 3,600 2,537 241 1,101,007	$\begin{array}{c} 23 \\ 150 \\ 109 \\ 11 \\ 46,721 \end{array}$	517 3,600 2,537 241 1,101,007	23 150 109 11 46,721
	Total	1,107,902	47,014	1,107,902	47,014
Nut galls and extracts thereof	Great Britain United States	96 4,352	14 913	96 4,352	14 913
	Total	4,448	927	4,448	927
Ottar or attar of roses, and oil of roses	Great Britain Germany United States	Oz. 60 60 1,482	220 340 6,145	Oz. 60 60 1,482	220 340 6,145
	Total	1,602	6,705	1,602	6,705
Persis, or extract of archill and cudbear.	Great Britain United States	Lbs. 112 175	11 6	Lbs. 112 175	11 6
	Total	287	17	287	17

ARTICLES IMPORTED.	Countries.	IMPORTED.		Entered for Home Consumption.	
TIMILORD ZATONIAL		Quantity.	Value.	Quantity.	Value.
FREE GOODS— MANUFACTURED ARTICLES—Con.		Lbs.	\$	Lbs.	\$
Drugs, dyes, chemicals and medicines—Phosphorus	Great Britain United States	105 5,443	38 482	105 5,443	38 482
	Total	5,548	520	5,548	520
Quicksilver	Great Britain United States	4,039 93,244	2,252 54,363	4,039 93,244	2,252 54,363
	Total	97,283	56,615	97,283	56,615
Quinine, salts of	Great Britain. France. Germany. United States	Oz. 38,843 20 10,420 38,803	11,580 17 3,197 11,355	Oz. 38,843 20 10,420 38,803	11,580 17 3,197
	Total	88,086	26,149	88,086	11,355 26,149
Saffron and safflower and extracts of, and saffron cake	Great Britain France United States	Lbs. 111 75 63 249	6 31 79	Lbs. 111 75 63	6 31 79 116
Sal ammoniac	Great Britain Germany United States	113,356 26,172 32,449	6,009 1,349 2,102	113,356 26,172 32,449	6,009 1,349 2,102
	Total	171,977	9,460	171,977	9,460
Saltpetre	Great Britain. Belgium. Germany. Holland United States.	304,098 15,376 445,906 2,800 753,636	10,026 531 23,381 128 27,493	304,098 15,376 445,906 2,800 753,636	10,026 531 23,381 128 27,493
	Total	1,521,816	61,559	1,521,816	61,559
Soda ash	Great Britain United States	9,528,833 2,119,548	66,624 23,554	9,528,833 2,119,548	66,624 23,554
	Total	11,648,381		11,648,381	90,178
" Bichromate of	Great BritainBelgiumGermany SwitzerlandUnited States	413,296 913 24,547 11,684 29,328	8,981 44 1,023 510 676	413,296 913 24,547 11,684 29,328	8,981 44 1,023 510 676
	Total	479,768	11,234	479,768	11,234

ARTICLES IMPORTED.	Countries.	IMPORTED.		Entered for Home Consumption.	
	COCHTINES.	Quantity.	Value.	Quantity.	Value.
FREE GOODS— MANUFACTURED ARTICLES—Con.		Lbs.	\$	Lbs.	S
Drugs, dyes, chemicals and medicines—Soda, bisulphite of	Great Britain Germany United States	109,075 6,782 243,258	1,475 419 3,780	109,075 6,782 243,258	1,475 419 3,780
	Total	359,115	5,674	359,115	5,674
n Caustic	Great Britain Newfoundland Germany United States	5,503,115 $5,600$ $1,526$ $1,495,462$	$108,658 \\ 141 \\ 54 \\ 36,264$	5,503,115 $5,600$ $1,526$ $1,495,462$	108,658 141 54 36,264
	Total	7,005,703	145,117	7,005,703	145,117
" Chlorate	Great Britain United States	42,767 49,810	2,555 3,544	42,767 49,810	2,555 3,544
	Total	92,577	6,099	92,577	6,099
" Nitrate	Great Britain Belgium. Chili Germany. United States	22,940 38,173 786,826 214,078 5,417,866	1,374 1,132 13,494 6,823 110,840	22,940 38,173 786,826 214,078 5,417,866	1,374 1,132 13,494 6,823 110,840
	Total	6,479,883	133,663	6,479,883	133,663
n Nitrite	Great Britain Germany United States	6,786 25,182 1,395,414	399 1,291 27,957	6,786 25,182 1,395,414	399 1,291 27,957
	Total	1,427,382	29,647	1,427,382	29,647
Soda, silicate of in crystals or in solution	Great Britain United States	1,415,220 936,631	7,324 11,313	1,415,220 936,631	7,324 11,313
	Total	2,351,851	18,637	2,351,851	18,637
Sal soda	Great Britain Germany United States	2,448,354 115 5,467,875	13,223 19 35,202	2,448,354 115 5,467,875	13,223 19 35,202
Sodium, sulphide of, arseniate, binar-	Total	7,916,344	48,444	7,916,344	48,444
seniate, chloride and stannate of soda	Great Britain Germany United States	18,783 34,210 249,705	790 309 5,291	18,783 34,210 249,705	, 790 309 5,291
,	Total	302,698	6,390	302,698	6,390
Sulphate of iron (copperas)	Great Britain United States	11,050 1,267,310	78 4,259	$11,050 \\ 1,267,310$	78 4,259
	Total	1,278,360	4,337	1,278,360	4,337

Articles Imported.	Countries.	' Імроі	RTED.	Enteri Ho Consun	ME
		Quantity.	Value.	Quantity.	Value.
FREE GOODS— MANUFACTURED ARTICLES—Con.		Lbs.	\$	Lbs.	\$
Drugs, dyes, chemicals and medicines— Sulphate of copper (blue vitriol)	Great Britain Germany United States	211,154 27 1,355,333	9,043 6 58,661	27	9,043 6 58,661
	Total	1,566,514	67,710	1,566,514	67,710
Tartar emetic and gray tartar	Great Britain France Germany United States	5,776 2,000 7,176 16,992	517 949 1,509 3,636	5,776 2,000 7,176 16,992	517 949 1,509 3,636
	Total	31,944	6,611	31,944	6,611
Tartario acid crystals	Great Britain. B. W. Indies. France. Germany. United States.	29,113 1,118 5,320 17,449 43,690	6,562 243 1,200 4,426 9,881	29,113 1,118 5,320 17,449 43,690	6,562 243 1,200 4,426 9,881
	Total	96,690	22,312	96,690	22,312
Terra japonica, gambier or cutch	Great Britain United States	41,341 367,511	1,985 19,708	41,341 367,511	1,985 19,708
	Total	408,852	21,693	408,852	21,693
Tin crystals	Great Britain United States		1,797 2,075		1,797 2,075
•	Total		3,872		3,872
Turmeric	Great Britain United States	7,407 24,281	383 1,672	7,407 24,281	383 1,672
	Total	31,688	2,055	31,688	2,055
Ultramarine blue, dry or in pulp	Great Britain Germany United States	2,123 15,971 290,388	182 1,036 12,394	2,123 15,971 290,388	182 1,036 12,394
	Total	308,482	13,612	308,482	13,612
Verdigris, or sub-acetate of copper, dry	Great Britain France United States	66 125 250	13 14 51	66 125 250	13 14 51
	Total	441	78	441	78
Zinc, salts of	Great Britain Germany United States	63,033 448 71,517	1,046 82 3,339	63,033 448 71,517	1,046 82 3,339
	Total	134,998	4,467	134,998	4,467

- ARTICLES IMPORTED.	Countries.	Імрог	RTED.	Entere Hor Consum	ME
- ANTICLES INFONED.	OCCATRILIS.	Quantity.	Value.	Quantity.	Value.
FREE GOODS—- MANUFACTURED ARTICLES—Con.			\$		s
Drugs, dyes, chemicals and medicines— Drugs, crude, such as barks, flowers, roots, beans, berries, balsams, bulbs, fruits, insects, grains, gums and gum resins, herbs, leaves, nuts, fruit and stem seeds—which are not edible and which are in a crude state and not advanced in value by refining or grinding or any other process of manufacture and not otherwise pro-					
vided for	Great Britain Hong Kong Austria-Hungary Belgium		662 144		8,403 14 662 144
			1,697 916 112		$\begin{array}{c} 4\\1,697\\916\\112\\26\end{array}$
	Japan		8		66,422
Duck for belting and hose, imported by manufacturers of such articles for	Total		78,408		78,408
use in the manufacture thereof in their own factories	Great Britain United States		1,248 136,253		1,248 136,253
	Total		137,501		137,501
Fashion plates, tailors', milliners' and mantle-makers'	Great Britain France Germany United States		45 36		212 45 36 3,572
	Total				3,865
Felt, adhesive, for sheathing vessels	Great Britain United States		432 273		432 273
Fertilizers uncompounded or unmanu-	Total		705		705
factured, N.E.S	Great Britain Germany United States		2,081		166 2,081 9,290
Fillets of cotton and rubber, not exceeding 7 inches wide, imported by and	Total		11,537		11,537
for the use of manufacturers of card clothing	United States		308	••••	308
Fisheries, for the use of viz:—Fish hooks for deep sea or lake fishing, not smaller in size than No. 2.0, not in cluding hooks commonly used for sportsman's purposes	Great Britain Norway & Sweden.		11,491 261		11,491 261 733
A section of the sect	United States Total		$\frac{733}{12,485}$		12,485

ARTICLES IMPORTED.	IMPOI COUNTRIES.		MPORTED.		RED FOR OME MPTION.
		Quantity.	Value.	Quantity.	Value.
FREE GOODS— MANUFACTURED ARTICLES—Con.			\$		s
Bank cod, pollock and mackerel fish lines and mackerel, herring, salmon, seal, seine, mullet, net and trawl twine in hanks or coil, barked or not,—in variety of sizes and threads,—including gilling thread in balls, and head ropes, barked marline, and net morsels of cotton, hempor flax, and deep sea fishing nets or seines, when used exclusively for the fisheries, and not including lines or nets					-
commonly used for sportman's purposes.	Newfoundland		344,628		344,628
	Germany		315		315
	Japan United States		1,193		1,193
	United States		332,948		332,948
	Total		682,772		682,772
Glove fasteners, metal, eyelet hooks and eyelets, and shoe lace wire fasteners	Great Britain France United States		3,766		9,379 3,766 84,986
	Total		08 131		98,131
	10001				30,101
Globes, geographical, topographical and astronomical	Great Britain France United States		113	••••••	12 113 2,200
	Total		2,325		2,325
Gold beaters' moulds and gold beaters' skins	Great Britain United States		2 596		2 596
	Total		598		598
Gold and silver sweepings	United States		114	• • • • • • • • • • • • • • • • • • • •	114
Cl		Lbs.	40	Lbs.	
Gutta percha	Germany United States	$\frac{10}{7,348}$	2,119	$\frac{10}{.7,348}$	2,119
	Total	7,358	2,125	7,358	2,125
Hair brush pads			116		116
Hatters' bands (not cords,) bindings, tips and sides, hat sweats and linings, both tips and sides, imported by hat and cap manufacturers, for use in the manufacture of these articles only in their own					
factories	Great Britain		33,307		33,307
			2,446		2,446
	Germany		1,099		17,609 1,099
	Switzerland		614		614
	United States		54,830		54,830
1	Total		109,905		109,905

Articles Imported.	Countries.		RTED.	Entered for Home Consumption.	
		Quantity.	Value.	Quantity.	Value.
FREE GOODS— MANUFACTURED ARTICLES—Con.			\$		\$
Hatters' plush of silk or cotton	Great Britain United States		332 2,206		332 2,206
Hemp paper, made on four cylinder machines and calendered to between '006 and '008 inch thickness, for the manufacture of shot shells; primers for shot shells and cartridges, and felt board sized and hydraulic pressed and covered with paper or uncovered, for the manufacture of gunwads, imported by manufacturers of shot shells, cartridges and	Total		2,538		2,538
gun wads, to be used for these purposes only in their own factories.,	Germany United States		490 3,898		490 3,898
	Total		4,388		4,388
Ingot moulds	Great Britain United States		8,168 18,911		8,168 18,911
	Total		27,079		27,079
Iron liquor, solutions of acetate or nitrate of iron for dyeing and calico printing	Great Britain United States		275 1,655		275 1,655
	Totai		1,930		1,930
Iron sand or globules or iron shot and dry putty for polishing glass or granite	Great Britain Belgium United States		1,156 6 $4,465$	Cwt. 616 9,670	1,156 6 4,465
	Total	10,286	5,627	10,286	5,627
Ivories, piano key	Great Britain Germany United States		13,237 9,165 37,039		13,237 9,165 37,039
	Total		59,441		59,441
Junk, old, and oakum	Great Britain British Guiana B. W. Indies Newfoundland Norway & Sweden. St. Pierre United States	6,036 38 192 774 1 201 14,646	26,573 70 222 1,511 4 355 31,629	6,036 38 192 774 1 201 14,646	26,573 70 222 1,511 4 355 31,629
Inte cloth as taken from the loam not	Total	21,888	60,364	21,888	60,364
Jute cloth as taken from the loom, not coloured, cropped, mangled, pressed, calendered, nor finished, in any way	Great Britain B. E. Indies United States	Yds. 19,955,077 1,548,943 813,955	838,233 61,338 30,771	Yds. 19,955,077 1,548,943 813,955	838,233 61,338 30,771
	Total	22,317,975	930,342	22,317,975	930,342

No. 1.—GENERAL STATEMENT OF IMPORTS—Continued.

ARTICLES IMPORTED.	Countries.	Імро	RTED.	ENTERED FO HOME CONSUMPTIO	
,		Quantity.	Value.	Quantity.	Value.
FREE GOODS— MANUFACTURED ARTICLES—Con.		Lbs.	\$	Lbs.	\$
Jute, flax or hemp yarn, plain, dyed or coloured, jute canvas, not pressed or calendered, imported by manufacturers of carpets, rugs and mats, jute webbing or jute cloth, hammocks, twines and floor oil cloth, for use in the manufacture of any of these articles only, in their own factories.		1 151 600	00 550	1 121 200	00 250
lactories	United States	1,151,688 586,281	98,559 38,550	1,151,688 586,281	98,559 38,550
	Total	1,737,969	137,109	1,737,969	137,109
		Cwt.		Cwt.	
Kelp, sea grass and sea weed, N.E.S	China	8 10 49 96	24 373 715 647	8 10 49 96	24 373 715 647
	Total	163	1,759	163	1,759
Lampblack and ivory black	Great Britain Belgium Germany Norway & Sweden. United States	Lbs. 76,490 1,300 36,931 14,100	1,361 79 1,580 317	Lbs. 76,490 1,300 36,931 14,100	1,361 79 1,580 317
	Total	355,924	19,342	355,924	19,342
Life boats and life saving apparatus speci- ally imported by societies estab ished to encourage the saving of human life		484,745	22,679	484,745	22,679 72
	Great Britain	Galls.	000	Galls.	600
Lime juice, crude only	B. W. Indies United States	728 32,289 1,064	693 8,547 339	728 32,289 1,064	693 8,547 339
Lastings, mohair cloth, or other manufac- tures of cloth, imported by manufactur- ers of buttons for use in their own fac-	Total	34,081	9,579	34,081	9,579
tories, and woven or made in pattern of such size, shape or form, or cut in such manner as to be fit for covering buttons					
exclusively	Germany United States		883 113		883 113
	Total		996		996
Manilla hoods	United States		182		182
Manuscripts and insurance maps	Great Britain United States		10 3,216		10 3,216
	Total		3,226		3,226

ARTICLES INPORTED.	Countries.	Імрог	Imported.		ED FOR OME MPTION.
	(Quantity.	Value.	Quantity.	Value.
FREE GOODS— MANUFACTURED ARTICLES— Con .			\$		\$
Maps and charts for the use of schools for the blind	Austria-Hungary United States		8 29		8 29
Medals of gold, silver or copper, and other metallic articles, actually bestowed as trophies or prizes and received and accepted as honorary distinctions, and	Total		37		37
cups or other prizes won in bona fide competitions.		****	329 2,942		329 2,942
•	Total		3,271		3,271
Mexican saddle trees and stirrups of wood.	Great Britain United States				109 15,105
	Total		15,214		15,214
Metals, viz.:— Aluminum in ingots, blocks or bars,		Lbs.		Lbs.	
strips, sheets or plates	Great Britain Germany United States	11,110 4,838 287,055	2,612 814 27,070	11,110 4,838 287,055	2,612 814 27,070
	Total	303,003	30,496	303,003	30,496
		Cwt.	-	Cwt.	
Anchors	Great Britain United States	3,570 1,802	11,130 8,636	3,570 1,802	11,130 8,636
	Total	5,372	19,766	5,372	19,766
		Lbs.	,	Lbs.	
Bismuth, metallic, in its natural state	United States	697	814	697	814
Brass cups, being rough blanks, for the manufacture of paper shells or car- tridges when imported by manufac- turers of brass and paper shells and					
cartridges, for use in their own fac-	Great Britain United States		29,487 36,554		29,487 36,554
	Total		66,041		66,041
Brass, old and scrap or in blocks	Great Britain B. W. Indies Newfoundland	Cwt. 489 134 316 1,389	5,285 718 2,532 15,141	Cwt. 489 134 316 1,389	5,285 718 2,532 15,141
7 -	Holland	125 4 $15,571$	1,176 30 85,418	125 4 15,571	1,176 30 85,418
	Total	18,028	110,300	18,028	110,300

Articles Imported.	Countries.	Імрон	IMPORTED.		ED FOR ME IPTION.
THIOLDS THEORIDA	Gottinis.	Quantity.	Value.	Quantity.	Value.
FREE GOODS— MANUFACTURED ARTICLES—Con.		Cwt.	8	Cwt.	\$
Metals—Con. Brass in bolts, bars and rods in coils or otherwise, in lengths not less than 6 feet, unmanufactured	Great Britain	338 4,700	5,335 70,575	338 4,700	5, 335 70, 575
	Total	5,038	75,910	5,038	75,910
Brass in strips, sheets or plates, not polished, planished or coated	Great Britain United States	1,111 10,416	6,5°6 145,319	1,111 10,416	6,536 145,319
	Total	11,527	151,855	11,527	151,855
Brass, tubing, not bent or otherwise manufactured, in lengths not less than 6 feet	Great Britain United States	Lbs. 67,088 422,791	12,984 88,994	Lbs. 67,088 422,791	12,984 88,994
	Total	489,879	101.978	489,879	101,978
Britannia metal, in pigs, blocks or bars.	United States	Cwt. 696	9,879	Cwt. 696	9,879
Copper, old and scrap or in blocks	Great Britain B W. Indies Newfoundland Germany St. Pierre United States	71 13 106 113 15 778	692 109 1,069 1,655 79 8,274	71 13 106 113 15 778	692 109 1,069 1,655 79 8,274
	Total	1,096	11,878	1,096	11,878
Copper in pigs or ingots	Great Britain B. W. Indies United States	2,125 2 14,449	28,621 27 185,306	2,125 2 14,449	28,621 27 185,306
Conner in holts have and mode in cails or	Total	16,576	213,954	16,576	213,954
Copper in bolts, bars and rods in coils or otherwise in lengths not less than 6 feet, unmanufactured	Great Britain B. W. Indies Newfoundland United States Total	382 1 15 54,697 55,095	7,086 5 281 759,943 767,315	382 1 15 54,697 55,095	7,086 5 281 759,943 767,315
Copper, in strips, sheets or plates, not planished or coated, &c		4,331 1 6 12 18,175	60,946 15 105 222 246,141	4,331 1 6 12 18,175	60,946 15 105 222 246,141
	Total	22,525	307,429	22,525	307.429

ARTICLES IMPORTED.	Countries.	Імро	RTED.	ENTERI Ho Consul	ME
		Quantity.	Value.	Quantity.	Value.
FREE GOODS— MANUFACTURED ARTICLES—Con.		Cwt.	\$	Cwt.	s
Metals—Con. Copper tubing in lengths not less than 6 feet, and not polished, bent or otherwise manufactured	Great Britain Newfoundland United States	Lbs. 1,624 9 196,579	223 3 43,133	Lbs. 1,624 9 196,579	223 3 43,133
	Total	198,212	43,359	198,212	43,359
Copper rollers, for use in calico printing imported by calico printers for use in their own factories			200		516 200 12,417
	Total		13,133		13,133
Hoop iron, not exceeding three-eighths of an inch in width and being No. 25 gauge and thinner, used for the manufacture of tubular rivets		Cwt. 90 20	248 60	Cwt. 90 . 20	248 60
Iron or steel, rolled round wire rods in	Total	110	308	110	308
the coil, not over sinch in diameter, imported by wire manufacturers for use in making wire in the coil in their factories		93,193 7,063 116,231 3,051 225 883,878	131,966 9,547 161,425 8,136 513 1,212,205	93,193 7,063 116,231 3,051 225 883,878	131,966 9,547 161,425 8,136 513 1,212,205
	Total	1,103,641	1,523,792	1,103,641	1,523,792
Iron or steel masts, or parts of	United States	29	380	29	380
Rolled iron tubes not welded, or joined, under 1½-inch in diameter, angle iron 9 and 10 gauge, not over 1½-inch wide, iron tubing lacquered or brass covered, not over 1½-inch diameter, all of which are to be cut to lengths for the manufacture of bedsteads, and to be used for no other purpose, and brass trim-					
mings for bedsteads, imported for the manufacture of iron or brass bedsteads.		6,344 $22,679$	26,871 $69,438$	6,344 $22,679$	26,871 69,438
	Total	29,023	96,309	29,023	96,309
Scrap iron and scrap steel, old, and fit only to be re-manufactured, being part of, or recovered from, any vessel wrecked in waters subject to the juris-	-				
diction of Canada	United States	2,088	1,511	2,088	1,511

ARTICLES IMPORTED.	Countries.	Імрон	TED.	Enter Ho Consum	ME
TRITODO TATORION		Quantity.	Value.	Quantity.	Value.
FREE GOODS— MANUFACTURED ARTICLES—Con.			\$		s
Metals—Con. Steel bowls for cream separators, and cream separators	Great Britain Newfoundland Denmark Norway & Sweden. United States Total		301 67 592		130,864 301 67 592 356,010 -487,834
Iron or steel beams, sheets, plates, angles, knees and cable chains for wooden, iron, steel or composite ships or vessels.		Cwt. 6,990 111 28,634	14,442 109 56,156	Cwt. 6,990 111 28,634	14,442 109 56,156
	Total	35,735	70,707	35,735	70,707
Locomotive and car wheel tires of steel in the rough.	Great Britain Newfoundland Germany United States	103 1,951 20,855 13,479	319 2,502 45,458 30,766	103 1,951 20,855 13,479	319 2,502 45,458 30,766
Manufactured articles of iron or steel or brass which at the time of their impor- tation are of a class or kind not manu- factured in Canada, imported for use in the construction or equipment of		36,388	79,045	36,388	79,045
ships or vessels			575		27,646 575 140,656
	Total		167,953		168,877
		Lbs.		Lbs.	
Lead, nitrate and acetate of, not ground.	Great Britain France Germany United States	252,390 18,556 22,131 18,754	10,759 860 1,054 1,092	252,390 18,556 22,131 18,754	$ \begin{array}{r} 10,759 \\ 860 \\ 1,054 \\ 1,092 \end{array} $
	Total	311,831	13,765	311,831	13,765
Lead, tea	Great Britain Japan United States	1,110,487 1,512 170,593	51,703 315 7,929	1,110,487 1,512 170,593	51,703 315 7,929
	Total	1,282,592	59,947	1,282,592	59,947

Articles Imported.	Countries.	Імрог	RTED.	Enteri Hod Consud	1E
	COUNTRIES.	Quantity.	Value.	Quantity.	Value.
FREE GOODS— MANUFACTURED ARTICLES—Con.			\$		\$
Metals—Con. Machinery and structural iron for beet root sugar factories	Germany		222		222
	United States Total		655,559 655,781		655,559 655,781
Mining, smelting and reducing machinery, viz.: Coal cutting machines except percussion coal cutters, coal heading machines, coal augers and rotary coal drills, core drills, miners' safety lamps, coal washing machinery, cokemaking machinery, ore drying machinery, ore roasting machinery, electric or magnetic machines for separating or concentrating iron ores, blast furnace water jackets, converters for metallurgical processes in iron or copper, briquette making machines, ball and rock emery grinding machines, copper plates, plated or not, machinery for extraction of precious metals by the chlorination or cyanide processes, monitors, giants and elevators for hydraulic mining, amalgam safes, automatic ore samplers, automatic feeders, jigs, classifiers, separators, retorts, buddles, vanners, mercury pumps, pyrometers, bullion furnaces, amalgam cleaners, gold mining slime tables, blast furnace blowing engines, wrought iron tubing, butt or lap-welded, threaded or coupled or not, not less than 2½ inches diameter, imported for use eximals.					
	Great Britain Austria Germany United States		41,959 50 10,163 791,733		44,061 50 10,163 793,881
	Total				848,155
Platinum wire and platinum in bars, strips, sheets or plates: platinum retorts, paus, condensers, tubing and pipe, imported by manufacturers of sulphuric acid for use in their works.	Great Britain Germany United States Total		62 10 19,285 19,357		62 10 19,285 19,357
Platinum and black oxide of copper for use in the manufacture of chlorate	United States	Lbs.	10	Lbs. 7	10

Articles Imported.	Countries.	Імрон	RTED.	Entered for Home Consumption.	
ZIRITORIS ERLOREDA		Quantity.	Value.	Quantity.	Value.
FREE GOODS— MANUFACTURED ARTICLES—Con.			s		s
Metals—Con. Ribs of brass, iron or steel, runners, rings, caps, notches, ferrules, mounts, and sticks or canes in the rough, or not further manufactured than cut into lengths suitable for umbrella, parasol or sunshade or walking sticks, imported by manufacturers of umbrellas parasols and sunshades for use in their factories in the manufacture of umbrellas, parasols, sunshades or walk-					
ing sticks	Great Britain Austria France Germany Japan		5,310 7 6,860 390		29,049 5,310 7 6,860 390
-	United States Total			••••••	53,863 95,479
Sewing machine attachments	Great Britain United States		$\frac{41,960}{41,969}$		41,960 41,969
Silver, German silver, and nickel silver, in ingots, blocks, bars, strips, sheets or plates, unmanufactured		Lbs. 20 15 35,743	10 14 13,914	Lbs. 20 15 35,743	10 14 13,914
Steel rails weighing not less than 45 lbs. per lineal yard, for use only in the tracks of railways which are employed	Total	35,778	13,938	35,778	13,938
in the common carrying of goods and passengers and are operated by steam motive power only	Great Britain Belgium Germany United Štates	Cwt. 891,665 25,130 350,648 1,179,913	955,422' 27,539 386,024 1,377,237	Cwt. 891,665 25,130 350,648 1,179,913	955,422 27,539 386,024 1,377,237
	Total	2,447,356	2,746,222	2,447,356	2,746,222
Steel for saws and straw cutters, cut to shape but not further manufactured		3,858 9,507	25,771 3 85,487	3,858 9,507	25,771 3 85,487
Steel strip and flat steel wire imported by manufacturers of buckthorn and		13,365	111,261	13,365	111,261
plain strip fencing, for use in their own factories in the manufacture thereof	•	7,331 569	9,275 1,279	7,331 569	9,275 1,279
	Total	7,900	10,554	7,900	10,554

Articles Imported.	Countries.	Імров	TED.	Entere Hox Consum	IE
ARTICLES IMPORTED.	Qt	Quantity.	Value.	Quantity.	Value.
FREE GOODS— MANUFACTURED ARTICLES—Con.		Cwt.	\$	Cwt.	\$
Metals—Con. Steel wire, Bessemer soft drawn spring, of Nos. 10, 12 and 13 gauge, respectively, and homo steel spring wire of 11 and 12 gauge, respectively, imported by manufacturers of wire matrasses to be used in their own factories in the manufacture of such				-	•
articles	Great Britain Germany	607 80	1,674 162	607 80	1,674 162
Crucible sheet steel, 11 to 16 gauge, 2½	United States	3,328	9,725	3,328	9,725
to 18 inches wide, imported by manufacture of mower and reaper knives for manufactures of such knives in	Total	4,015	11,561	4,015	11,561
their own factories	Great Britain United States	6,101 785	26,392 3,968	6,101 785	26,392 3,968
Steel of No. 20 gauge and thinner, but not thinner than No. 30 gauge, for the manufacturers of corset steels, clock	Total	м 1и 6,886	30,360	6,886	30,360
springs and shoe shanks, imported by the manufacturers of such articles for exclusive use in the manufacture thereof in their own factories		1,744 44	6,455 188	1,744 44	6,455 188
Flat steel wire, of No. 16 gauge or thin-	Total	1,788	6,643	1,788	6,643
ner, imported by the manufacturers of crinoline or corset wire and dress stays, for use in the manufacture of such articles in their own factories		5,351	19,138	5,351	19,138
Steel valued at 2½ cents per pound and upwards, imported by the manufacturers of skates, for use exclusively in the manufacture thereof in their own factories.	Great Britain	835.	3,890	835	3,890
lactories	United States	1,223	6,031	1,223	6,031
Steel, under ½ inch in diameter, or under ½ inch square, imported by the manufacturers of cutlery, or of knobs, or of locks, for use exclusively in the manu-		2,058	9,921	2,058	9,921
facture of such articles in their own factories	Great Britain United States	672 3,348	2,500 6,283	672 3,348	2,500 6,283
G. 1 (37 10 1 1)	Total	4,020	8,783	4,020	8,783
Steel of No. 12 gauge and thinner, but not thinner than No. 30 gauge, for the manufacture of buckle clasps, bed fasts, furniture casters and ice creapers, imported by the manufacturers of such articles, for use exclusively in the manufacture thereof in their own factories	Great Britain	345	1,122	345	1,122
	Germany United States	157 323	467 1,025	157 323	$^{467}_{1,025}$

No. 1.—GENERAL STATEMENT OF IMPORTS—Continued.

ARTICLES IMPORTED.	Countries.	Імрок	TED.	ENTERE HOI CONSUM	ME
ARTICLES EST-ONIDA		Quantity.	Value.	Quantity:	Value.
FREE GOODS— MANUFACTURED ARTICLES—Con.		Cwt.	8	Cwt.	\$
Metals—Con- Steel of No. 24 and 17 gauge, in sheets 63 inches long, and from 18 inches to 32 inches wide, imported by the manu- facturers of tubular bow sockets for use in the manufacture of such articles in their own factories	United States	2,258	7,483	2,258	7,483
Steel for the manufacture of bicycle chain, imported by the manufacturers of bicycle chain for use in the manufacture thereof in their own factories.	United States	267	1,060	267	1,060
Steel for the manufacture of files, augers, auger bits, hammers, axes, hatchets, scythes, reaping hooks, hoes, handrakes, hay or straw knives, wind mills and agricultural or harvesting forks imported by the manufacturers of such or any of such articles for use exclusively in the manufacture thereof in			-		
their own factories	Great Britain United States	7,765 58,349	24,010 129,104	7,765 58,349	24,010 129,104
Steel springs for the manufacture of surgical trusses imported by the manu- facturers for use exclusively in the manufacture thereof in their own fac-		66,114	153,114	66,114	153,114
tories	Great Britain United States	. 21 224	584 3,339		584 3,339
Flat spring steel, steel billets and steel axle bars, imported by mauufacturers of carriage springs and carriage axles for use exclusively in the manufacture of springs and axles for carriage axis and axles for carriage axis and axles for carriage axis.		245	3,923	245	3,923
riages or vehicles other than railway or tramway, in their own factories	Great Britain Germany United States	9,638 1,438 62,548	18,471 2,059 98,779	1,438	18,471 2,059 98,779
Spiral spring steel for spiral springs for railways, imported by the manufac- turers of railway springs for use ex-	Total	73,624	119,309	73,624	119,309
clusively in the manufacture of railway spiral springs in their own factories	Great Britain Germany United States	1,277 7,916 24,854		7,916	2,630 11,597 47,444
Stereotypes, electrotypes and celluloids of newspaper columns in any language other than French and English, and of books and bases and matrices and copper shells for the same, whether		34,047 Sq. In.	61,671	34,047 Sq. In.	61,671
composed wholly or in part of metal or celluloid	Great Britain France Germany	18,239 800 350	428 150 9	18,239 800 350	428 150 9
	United States	778,707	24,573 25,160		$\frac{24,573}{25,160}$
,					

ARTICLES IMPORTED.	Countries.	Імрог	Imported.		TO FOR ME
	Q	Quantity.	Value.	Quantity.	Value.
FREE GOODS— MANUFACTURED ARTICLES—Con.		Cwt.	\$	Cwt.	s
Metals—Con. Spelter, zinc, in blocks and pigs	Great BritainBelgium France Germany United States	2,867 888 672 6,691 7,238	16,139 3,883 2,920 28,704 29,111	2,867 888 672 6,691 7,238	16,139 3,883 2,920 28,704 29,111
Tagging metal, plain, japanned or coated, in coils, not over 1½ inches wide, im-	Total	18,356	80,757	18,356	80,757
ories, not over 13 inches wide, in- ported by manufacturers of shoe and corset laces for use in their factories	Great Britain United States	249 40	1,290 316	249 40	1,290 316
	Total	289	1,606	289	1,606
Tin in blocks, pigs and bars	Great Britain	10,999 1,205 1,283 786 233 426 16,815	189,747 29,422 30,560 6,357 6,611 9,702 326,559	10,999 1,205 1,283 786 233 426 16,815	189,747 29,422 30,560 6,357 6,611 9,702 326,559
	Total	31,747	598,958	31,747	598,958
Tin plates and sheets, Nos. 9, 12 and 13 gauge	Great Britain United States	505,514 38,635	1,400,783 127,872	505,514 38,635	1,400,783 127,872
	Total	544,149	1,528,655	544,149	1,528,655
Tin-foil	Great Britain Belgium. Germany. Holland. United States	14,232 1,879 17,388 500 365,909	1,143 609 6,598 191 38,174	14,232 1,879 17,388 500 365,909	1,143 609 6,598 191 38,174
•	Total	399,908	46,715	399,908	46,715
Tin strip waste	United States	226	62	226	62
Barbed fencing wire of iron and steel	Great Britain Belgium Germany United States	16,036 3,649 12,214 297,492	40,741 6,629 27,939 751,537	16,036 3,649 12,214 297,492	40,741 6,629 27,939 751,537
	Total	329,391	826,846	329,391	826,846
Wire, crucible cast steel	Great Britain Germany United States	Lbs. 1,023,036 22,755 120,631	70,106 7,916 10,355	Lbs. 1,023,036 22,755 120,631	70,106 7,916 10,355
	Total	1.166,422	88,377	1,166,422	88,377

Articles Imported.	Countries.	Імрог	RTED.	Entere Hor Consum	IE.
ZARIODIO ESCONEDO		Quantity.	Value.	Quantity.	Value.
FREE GOODS— MANUFACTURED ARTICLES—Con.		Lbs.	8	Lbs.	\$
Metals—Con. Wire of brass, zinc, iron or steel, screwed or twisted, or flattened and corrugated, for use in connection with nailing machines for the manufacture of				*	
boots and shoes	Great Britain United States	96,041	31,148		192 31,148
•	Total	96,641	31,340	96,641	.31,340
Galvanized iron or steel wire, Nos. 9, 12 and 13 gauge	Great Britain Newfoundland Belgium France Germany United States	Cwt. 9,980 374 3,928 9 22,135 2:0,658	21,386 1,509 9,165 134 41,266 474,725	374 3,928 9 22,135	21,386 1,509 9,165 134 41,266 474,725
	Total	297,084	548,185	297,084	548,185
Wire rigging for ships and vessels	Great Britain France United States	10,103 5 1,044	26,443 39 6,467	5	26,443 39 6,467
	Total	11,152	32,949	11,152	32,949
Yellow metal, in bars, bolts and for sheathing	Great Britain B. W. Iudies Newfoundland Belgium United States.	4,214 38 37 226 904	52,376 367 325 1,099 13,079	4,214 38 37 226 904	52,376 367 325 1,099 13,079
	Total	5,419	67,246	5,419	67,246
Zinc in blocks, pigs, sheets and plates	Newfoundland Belgium Germany	13,467 1 8,889 6,741	40,853 5 42,578 35,334	8,889 6,741	40,853 5 42,578 35,334
	St. Pierre United States	139 5,634	541 22,249	139 5,634	541 22,249
	Total	34,871	141,560	34,871	141,560
Zine, seamless drawn tubing	United States	Lbs. 80	47	Lbs. 80	47
Molasses, second process, or molasses derived from the manufacture of 'molasses sugar' testing by polariscope less than 35 degrees, imported by manufacturers of blacking for use in their factories in the manufacture of blacking		2,876	69	2,876	69
Molasses for manufacture of horse food, testing 35 degrees	United States		291		291
Mohair yarns	Great Britain	118	99	118	99

Articles Imported.	Countries.	Імрон	RTED.	Entere Hor Consum	ME
		Quantity.	Value.	Quantity.	Value.
FREE GOODS— MANUFACTURED ARTICLES—Con.			\$		\$
Newspapers, and quarterly, monthly and semi-monthly magazines, and weekly	Great Britain	. •	25 594		25 504
literary papers, unbound	France				35,524 1,191 25
`	United States		109,069		$\frac{109,069}{145,809}$
Noils, being the short wool which falls,			140,000		
from the combs in worsted factories; and worsted tops, N.E.S	Great Britain Belgium France United States	· · · · · · · · · · · · · · · · · · ·	8,661 7,387		171,530 8,661 7,387 17,417
	Total		204,995		204,995
Oil cake and oil cake meal, cotton seed cake and meal, palm nut cake and meal.	Great Britain United States	Cwt. 300 68,300	652 34,531	Cwt. 300 68,300	652 34,531
	Total	68,600	35,183	63,600	35,183
Oils, viz.: Cocoa nut and palm, in their natural		Galls.		Galls.	
state	Great Britain France Germany United States	87,028 552 2,826 196,509	41,114 980 1,691 72,696	87,028 552 2,826 196,509	41,114 980 1,691 72,696
	Total	286,915	116,481	286,915	116,481
Carbolic or heavy oil	Great Britain United States	44,843 17,496	5,007 3,159	44,843 17,496	5,007 3,159
	Total	62,339	8,166	62,339	8,166
Olive oil, for manufacturing soap or tobacco or for canning fish	France	398 40 14,643	179 57 5,717	398 40 14,643	179 57 5,717
	Total	15,081	5,953	15,081	5,953
Cotton seed oil, when imported by manufacturers of liquid annatto, to be used in their factories exclusively in the manufacture of liquid annatto, O.C., Jany. 15, 1898		13,381	6,487	13,381	6,487
Packages	Great Britain France Germany United States		60 71 15 136		60 771 15 136
	Total		282		282

No. 1.—General Statement of Imports—Continued.

Articles Imported.	Countries.	Імров	TED.	ENTERH Ho Consum	ME
		Quantity.	Value.	Quantity.	Value.
FREE GOODS— MANUFACTURED ARTICLES—Con.			8		
Philosophical instruments and apparatus, such as are not manufactured in Canada, imported for use in universities, colleges, schools, scientific societies, and public					
hospitals	Great Britain		3,946		3,946
	France				1,478 7,580
			67		67
					44,631
	Total		57,697		57,697
Photographs, not exceeding three, sent by friends and not for purpose of sale	Great Britain		9		2
mends and not for purpose of sale	United States		93		93
	Total		95	• • • • • • • •	95
bridle wires, damper wires, back check wires, dowel wires, German centre pins, brass pins, rail hooks, brass brackets, plates, damper rod nuts, damper sockets and screws, shell, brass sapstan screws, brass flange plates and screws, hammer wires, fly felt, butt felt, damper felt, hammer rail cloth, back check felt, catch felt, thin damper felt, whip cloth, bushing cloth, hammer felt, back hanner felt, bridle leather and buck-skin, when imported by manufacturers of piano keys, actions, hammers, base dampers and organ keys, to be used exclusively for the manufacture of such articles in their own factories, O.C., June 6, 1901.			868		868
	Germany		1,609		1,609
	United States		12,875 $23,792$		12,878 23,792
	Total		39,144		39,144
Pictorial illustrations of insects, &c., when					
imported for the use of colleges and schools, scientific and literary societies	Germany		6		(
	United States Total		95		
		Galls.		Galls.	
Pitch and tar (pine) in packages of not less than 15 gallons	Great Britain United States	29,835 302,692	1,849 $24,805$	29,835 302,692	1,849 24,803

2-3 EDWARD VII., A. 1903

Articles Imported.	Countries.	Imported.		Entere Ho Consum	ME
		Quantity.	Value.	Quantity.	Value.
FREE GOODS— MANUFACTURED ARTICLES—Con.		Lbs.	\$	Lbs.	\$
Plaits, plain, chip, Manilla, cotton, mohair, straw, Tuscan and grass	Great Britain France Italy Japan United States	15,054 5,508 540 14,584 511,929	11,996 3,237 128 4,994 77,572	15,054 5,508 540 14,584 511,929	11,996 3,237 128 4,994 77,572
	Total	547,615	97,927	547,615	97,927
Potash, caustic	Great Britain Belgium Germany United States	346 59,665 64,964 112,557	43 2,473 2,693 5,375	346 59,665 64,964 112,557	43 2,473 2,693 5,375
" Chlorate of, not further prepared than	Total	237,532	10,584	237,532	10,584
ground, and free from admixture with any other substance		65,246 92 35,240	4,133 13 2,411	65,246 92 35,240	4,133 13 2,411
•	Total	100,578	6,557	100,578	6,557
" German mineral	Germany United States	44,101 1,319	1,374 150	44,101 1,319	1,374 150
	Total	45,420	1,524	45,420	1,524
" Muriate and bichromate of, crude	Great Britain. Belgium. Germany. United States	372,792 16,538 165,116 621,575	21,878 991 9,042 13,003	372,792 16,538 165,116 621,575	21,878 991 9,042 13,003
	Total	1,176,021	44,914	1,176,021	44,914
" Red and yellow prussiate of	Great Britain United States	139,158 217	13,402 65	139,158	13,402 65
	Total	139,375	13,467	139,375	13,467
Prunella	Great Britain United States		824 2,720		824 2,720
	Total		3,544	**********	3,544
Rags of cotton, linen, jute, hemp, and woollen; paper waste clippings, and waste of any kind, except mineral		Cwt. 56,424 14 562 94 123,556 186,723	44,750 43 3,169 1,112 27,069 91,759	Cwt. 56,424 14 562 94 123,556 186,723	44,750 43 3,169 1,112 27,069 91,759
	Total	367,373	167,902	367,373	167,902

No. 1.—General Statement of Imports—Continued.

Articles Imported.	Countries.	Imported		Ho	ED FOR OME MPTION.
		Quantity.	Value.	Quantity.	Value.
FREE GOODS— MANUFACTURED ARTICLES—Con.			\$		\$
Red liquor, a crude acetate of aluminum prepared from pyroligneous acid for dyeing and calico printing.			434		434
Resin or rosin in packages of not less than		Cwt.		Cwt.	
100 lbs	B. W. Indies Germany United States	9 1 132,465	6 4 147,603	1	$\frac{6}{4}$ 147,603
	Total	132,415	147,613		147,613
Rosin oil	Great Britain United States		112 15,694		112 15,694
	Total		15,806		15,806
		Lbs.		Lbs.	
Rubber, crude caoutchouc or India rubber unmanufactured	Great Britain Belgium Germany United States	5,412 12,593 5,400 2,879,675	2,363 12,413 2,800 1,386,681	5,412 12,593 5,400 2,879,675	2,363 12,413 2,800 1,386,681
	Total	2,903,080	1,404,257	2,903,080	1,404,257
n recovered, and rubber substitute and hard rubber in sheets	Great Britain	5,260 600 33,542 24,250 801,400	376 40 2,335 4,165 129,060	5,260 600 33,542 24,250 801,400	376 40 2,335 4,165 129,060
	Total	865,052	135,976	865,052	135,976
" powdered and rubber waste	Great Britain Newfoundland Germany St. Pierre United States	56,890 1,048 4,000 252 954,408	3,227 70 260 15 $107,774$	56,890 1,048 4,000 252 954,408	3,227 70 260 15 $107,774$
	Total	1,016,598	111,346	1,016,598	111,346
" thread, elastic	United States	1,693	2,263	1,693	2,263
Seeds, aromatic, crude, not edible, viz.:— Anise, anise-star, caraway, coriander, cardamom, cummin, fenugreek and fennel	Great Britain France Germany Holland United States	4,874 441 5,940 18,290 46,180	241 59 309 976 2,181	4,874 441 5,940 18,290 46,180	241 59 309 976 2,181
	Total	75,725	3,766	75,725	3,766

Articles Imported.	Countries.	IMPORTED.		ENTERRID FOR HOME CONSUMPTION.		
	Countain	Quantity.	Value.	Quantity.	Valeur.	
The second secon						
FREE GOODS— MANUFACTURED ARTICLES—Con.		Lbs.	S.	Lbs.	\$	
Soda, sulphate of, crude, known as salt cake	Great Britain United States	22,638 54,646	88 704	22,638 54,646	88 704	
	Total	77,284	792	77,284	792	
Spurs and stilts used in the manufacture of earthenware	United States		372		372	
Square or round reeds and raw hide centres, textile leather or rubber heads, thumbs and tips, and steel, iron or nickel caps for whip ends, imported by whip manu- facturers for use in the manufacture of						
whips in their own factories	Great Britain United States		3,231 30,278		3,231 30,278	
	Total		33,509		33,509	
Surgical and dental instruments and surgical needles	Great Britain		15,888		15,888	
	Belgium		2,138		54 2,138	
	Germany Switzerland		9,485 19		9,485 19	
	United States		96,015		96,015	
	Total		123,599		123,599	
Teasels.	United States		1,243		1,243	
		M.		м.		
Treenails	United States	10	358	10	358	
		Lbs.		Lbs.		
Turpentine, raw or crude	United States	7,938	295	7,938	295	
Type-writers, tablets with movable figures, and musical instruments, imported by and for use of schools for the						
blind	Great Britain United States		75 150		75 150	
	Total		225		225	
		Galls.		Galls.		
Varnish, black and bright, for ships use	Great Britain United States	77 · 645	93 570	77 645	93 . 570	
	Total	722	663	722	663	
	10001	122	000			
Veneers of ivory, unmanufactured	Great Britain Germany United States		462 584 2,584		462 584 2,584	
	Total	-	3,630		3,630	

Articles Imported.	Countries.	Імро	RTED.	Enters Ho Consum	ME
ZRIIODES LALONIDA	Joe Militas.	Quantity.	Value.	Quantity.	Value.
FREE GOODS. MANUFACTURED ARTICLES—Con.		Lbs.	\$	Lbs.	\$
Yain, spun from the hair of the alpace of of the angora goat, imported by manufacturers of braid for use exclusively in their factories in the manufacture of such braids only.		16,071	4,621	16,071	4,621
Yarns, wool or worsted, genapped, dyed or finished, imported by manufacturers of braids, cords, tassels and fringes		20,463 201,888	8,395 13,181	20,463 201,888	8,395 13,181
Yaru, botany yarn, in numbers 30 and finer, on mule cops, dry spun on what is known as the French or Belgian system, not doubled or twisted, in white only, when imported by manufacturers of cashmere socks and stockings, to be		222,351	21,576	222,351	21,576
used exclusively for the manufacture of such articles in their own factories	Great Britain United States	145,166 100	55,106 48	145,166 100	55,106 48
Cream Separators—articles for the con- struction or manufacture of, when im- ported by manufacturers of cream sepa- rators to be used in theirown factories	Total	145,266	55,154	145,266	55,154
for the manufacture of cream separators, O.C.	Great Britain United States		796 19,583		796 19,583
Silver tubing, when imported by manufacturers of silverware to be used in their own factories in the manufacture of silverware, O.C.	Total United States				20,379
Hemp bleaching compound when imported by manufacturers of rope to be used in their own factories for the manufacture of rope, O.C.			127		127
Malleable iron or steel castings, in the rough, for the manufacture of seissors and hand shears when imported by manufacturers of seissors and hand shears to be used in making such articles in their own factories, O.C.					2,394
Steel for the manufacture of cutlery when imported by manufacturers of cutlery to be used in their own factories in the manufacture of such articles, O.C	United States	Cwt. 757	2,030	Cwt. 757	2,030
Yarn of jute, flax or hemp for the manufacture of jute, linen or union towels, to be used in their own factories in the manufacture of such articles.—O. C.,	H	Lbs.		Lbs.	
Feb. 13, 1902	Great Britain United States	289 90	55 22	289 90	55 22
	Total	379	77	379	77

Articles Imported,	Countries.	Імрог	RTED.	ENTERI Ho Consum	ME
		Quantity.	Value.	Quantity.	Value.
FREE GOODS— MISCELLANEOUS ARTICLES.			\$		\$
Anatomical preparations and skeletons or parts thereof	Great Britain France				25 951 80
	United States		5,417		5,417
Apparel, wearing and other personal and household effects, not merchandise, of British subjects dying abroad, but domiciled in Canada; books, pictures, family	Total		6,473		6,473
plate or furniture, personal effects and heirlooms left by request	Great Britain France Germany.,		94		1,845 94 10
Articles the growth, produce or manufac-	United States Total		6,972		6,972
ture of Canada, returned after having been exported	Great Britain Australia B. W. Indies		127 54		17,666 127 54
	Newfoundland Belgium France Germany. United States		1,901 100 899 130 235,099		1,901 100 899 130 235,099
	Total		255,976		255,976
Articles for the use of the Governor General	Great Britain France United States		9,358 250 1,281		9,203 375 1,281
Articles for the personal or official use of Consuls General who are natives or citi- zens of the country they represent, and who are not engaged in any other busi-	Total		10,889		10,859
ness or profession	Great Britain Austria-Hungary. Belgium		290 545 16		290 545 16
	Cuba		941 284 365 296		1,273 702 471 296
, 1	Russia		20 2,943		$\begin{array}{c} 22\\ 20\\ 3,095 \end{array}$
Articles imported by, or for the use of, the Dominion Government, of any of the Departments thereof, or by and for			5,700		6,730
the Senate and House of Commons, &c	Great Britain Newfoundland Belgium France		710,671 50 $1,027$ $4,050$		710,823 50 1,027 4,050
	Germany		20,853 16 1,870,997		20,853 16 1,871,781
- AMP	Total		2,607,664		2,608,600

Articles Imported.	Countries.	Імро	RTED.	ENTERI Ho Consum	ME
		Quantity.	Value.	Quantity.	Value.
FREE GOODS— MISCELLANEOUS ARTICLES—Con.			s		8
Articles for the use of the Army and					
Navy, viz.:— Arms, military or naval clothing, musical instruments for bands, mili- tary stores, and munitions of war;					
also articles consigned direct to officers and men on board vessels of His Majesty's navy, for their own					
personal use	Great Britain Australia		466,401 515		466,392 515
	B. W. Indies		313		515
	France		563		563
	Germany		276		276
	Philippines United States				57,707
	Total		523,954		525,591
Articles ex-warehoused for ships' stores	Great Britain				42,323
21 tions ex-warehoused for ships stores	Australia				580
	B. Guiana				16
	B. W. Indies				128
	Hong Kong Austria-Hungary.				1,118 185
	China				1,490
	Cuba				37
	Egypt				26
	France				1,204
	Greece				30
	Holland				102
	Japan				509
	Porto Rico				362
	Portugal				133
	Spain				$\frac{226}{12}$
	United States				316,982
Articles ex-warehoused for excise purposes	Total		•••		365,526
to be manufactured in bond, not else-	United States				9.440
where specified	Onited States				2,440
Bacteriological products or serums for sub- cutaneous injections	Great Britain		118		118
citaneous injections	France		2,584		2,584
D 1 10 11	United States		28,709		28,709
Barrels or packages of Canadian manufac- ture which have been exported filled with Canadian products, when returned,	Total				31,411
or exported empty and returned filled with foreign products	Great Britain		105		165
with foleign products	B. W. Indies				100
•	Newfoundland		320		320
	Brazil				$2,046 \\ 138$
	France United States		5,957		5,957
	Total		8,636		8,636

Articles Imported.	Countries.	Імроі	RTED.	Entern Ho: Consum	ME
ARTICLES IMPORTED.	COUNTAIRS.	Quantity.	Value.	Quantity.	Value.
FREE GOODS— MISCELLANEOUS ARTICLES—Con.			s		\$
Bird skins and skins of animals not native to Canada, for taxidermic purposes, not further manufactured than prepared for			,	The second secon	20
preservation	Newfoundland United States				53
	Total		73		73
Botanical specimens	United States		225		225.
Cabinets of coins, collections of medals					
and of other antiquities, including collections of postage stamps	Great Britain Newfoundland				4,521 20
	Belgium		599		233 599
•	Germany Holland Italy		180		538 180 103
	Japan		16		16 450
	United States		11,302		11,302
	Total		17,762		17,762
Casts as models for the use of schools of design	United States		72	. ,	72
Clothing and books, donations of, for	Great Britain		7 791		7,791
charitable purposes	France		232		232
	United States				9,111
	Total		17,164		17,164
Coffee, green, imported direct from the country of growth and production	Great Britain	Lbs. 427,879	59,598		59,598
	Aden	22,240 8,288 161,529	3,438 $1,116$ $17,599$	22,240 8,288 161,529	3,438 1,116 17,599
	B. W. Indies Arabia	433,749 96,620	31,674 13,127	433,749 96,620	31,674 13,127
	Argentina Brazil	260 2,801,176	13 193,186	260 2,801,176	13 193,186
	C. Am. States Dutch E. Indies	197,387 49,747	26,100 6,928	51,621	26,100 7,351 14,207
	Hawaii Hayti Holland	129,616 15,361 14,199	$\begin{array}{r} 14,207 \\ 2,100 \\ 3,050 \end{array}$	129,616 15,361 14,199	2,100 3,050
	Mexico Porto Rico	164,610 20	17,052 8	164,610 20	17,052 8
9	Turkey Venezuela	821,081	62,803		62,803
	Total	5,343,817	452,011	5,345,691	452,434

No. 1.—GENERAL STATEMENT OF IMPORTS—Continued.

Articles Imported.	Countries.	IMPORTED.		H	RED FOR OME MPTION.
		Quantity.	Value.	Quantity.	Value.
FREE GOODS— MISCELLANEOUS ARTICLES—Con.			\$		\$
Entomological specimens	United States	•••••	111		111
Ice	United States		672		672
Models of inventions and of other improve- ments in the arts, but no article shall be deemed a model which can be fitted for					
use			5		278 5 50
	France				160 25
	United States			•••••	3,496
	Total	***	4,014		4,014
Paintings in oil, or water colours by artists of well-known merit, or copies of the					
Old Masters by such artists	Great Britain Belgium				331,816 300
	France		615		15,724 615 2,999
	Italy United States		1,643		1,643 182,978
	Total				536,075
Paintings in oil or water colours, the pro-					
duction of Canadian artists	France		1,004 810		1,004 810
	Total		1,814		1,814
Passover bread, O. C	United States		4,328		4,328
Settlers' effects	Great Britain		802,313 754		802,313 754
	B. E. Indies B. W. Indies		1,204 1,050		1,204 1,050
	Newfoundland Austria-Hungary. Belgium		4,092 1,343 750		4,092 1,343 750
	China				470 12,377
	Germany		3,419 606		3,419 606
	Italy		240 500 3 751 262	• • • • • • • • • • • • • • • • • • • •	240 500 2.751 269
	United States		3,751,363 		3,751,363 4,580,481

No. 1.—General Statement of Imports—Continued.

Articles Imported.	COUNTRIES		PORTED. H		ED FOR ME PTION.
ZIRIOLES ISTORED.		Quantity.	Value.	Quantity.	Value.
FREE GOODS— MISCELLANEOUS ARTICLES—Con.			\$		8
Specimens, models and wall diagrams for illustrations of natural history for universities and public museums	Great Britain France United States				188 116 910
·	Total		1,214		1,214
		Lbs.		Lbs.	
Tea of India, black, imported direct, or purchased in bond in United Kingdom.	Great Britain B. E. Indies	1,322,998 2,059,616	212,043 294,827	1,322,998 2,059,616	212,043 294,827
	Total	3,382,614	506,870	3,382,614	506,870
Tea of India, green, imported direct, &c	Great Britain B. E. Indies	3,285 68,161	658 9,594	3,285 68,161	658 9,594
	Total	71,446	10,252	71,446	10,252
Tea of Ceylon, black, imported direct, &c.	Great Britain B. E. Indies	3,167,959 3,932,180	511,538 627,544		511,538 627,544
	Total	7,100,139	1,139,082	7,100,139	1,139,082
Tea of Ceylon, green, imported direct, &c.	Great Britain	85,575	13,975	85,575	13,975
Tea or Deylon, green, imported direct, etc.	B. E. Indies	434,905	60,858		60,858
	Total	520,480	74,833	520,480	74,833
Tea of China, black, imported direct, &c.	Great Britain Hong Kong China	249,826 31,575 751,655	43,539 4,041 101,960	31,575	43,539, 4,041 101,960
	Total	1,033,056	149,540	1,033,056	149,540
Tea of China, green, imported direct, &c	Great Britain Hong Kong. China	72,833 1,345 393,338	12,527 195 48,842		12,527 195 48,842
	Total	467,516	61,564	467,516	61,564

No. 1.—General Statement of Imports—Continued.

ARTICLES IMPORTED.	Countries.	Імро	PRTED.	Ho	ED FOR OME
		Quantity.	Value.	Quantity.	Value.
FREE GOODS— MISCELLANEOUS ARTICLES—Con.		Lbs.	S	Lbs.	s
Tea of Japan, green, imported direct, &c.	Great Britain Japan	30,369 6,429,584	4,834 909,806		4,834 909,806
	Total	6,459,953	914,640	6,459,953	914,640
Tea of other countries, black, imported direct, &c	Great Britain B. E. Indies	259,553 720	41,847 110		41,647 110
	Total	260,273	41,957	260,273	41,957
Tea of other countries, green, imported direct, &c	Great Britain	9,790	1,680	9,790	1,680
Vaccine and ivory vaccine points	Great Britain France United States		$ \begin{array}{r} 72 \\ 16 \\ 27,089 \\ \hline 27,177 \end{array} $		$ \begin{array}{r} 72 \\ 16 \\ \hline 27,089 \\ \hline 27,177 \end{array} $
Coins, gold and silver, except U.S. silver coin	Great Britain British Africa. B. W. Indies., Newfoundland Hawaii United States.		191,036 8 1,982 54,990 237 5,060,379		191,036 8 1,982 54,990 237 5,060,379
	Total		5,308,632		ē,308,632
Gold bullion, in bars, blocks, ingots, drops, sheets or plates, unmanufactured			21 745,138		21 745,138
•	Total		745,159		745,159
Silver bullion, in bars, blocks, ingots, drops, sheets or plates, unmanufactured	Newfoundland France United States		750 27 256,837		750 27 256,837
	Total		257,614		257,614

. Articles Imported.	Countries.	Імро	RTED.	Enter: Ho Consu	ME
		Quantity.	Value.	Quantity.	Value.
FREE GOODS— MISCELLANEOUS ARTICLES—Con.			8		8
Other miscellaneous articles	Great Britain United States		3,430 63,140		$3,430 \\ 27,509$
	Total		30,725		30,939
Total free goods			84,314,877		84,134,099

RECAPITULATION

		TWPORTED			ENTERED FOR CONSUMPTION	CONSUMPTION.		
TOTALS.	Provinces.	TWEOMIED.	General Tariff	Tariff.	Preferential Tariff	al Tariff.	Total.	Dury
		Value.	Value.	Duty.	Value.	Duty.	Value.	COLLECTED.
		Se.	es.	\$ cts.	S.	& cts.	G.	& cts.
Total dutiable goods	Ontario	49,815,871	38,155,183	10,425,900 11	10,896,907	2,151,442 52	49,052,090	12,577,342 63
	Quebec	50,248,367	28,135,712	9,216,440 62		2,458,673 78	41,926,476	11,675,114 40
	New Brunswick.	3,833,236	2,679,619	1,060,549 34	1,079,590	195,239 13	3,759,299	1,255,788
	Manitoba	5,928,685	5,023,252	1,365,427 58			5,982,682	1,563,740
	B. Columbia		6,457,820	1,102,236 58	_		7,767,084	2,354,404
	N. W. Transferred		249,516	123,961 44	_,		391,998	150,266
	Yukon	1,024,630	2,000,673	524,761 60	30, 937	1,980 18	2,020,805	526,741 78
		7 20 220 200	100 000	00 100 100				
		127,955,254	88,021,607	25,696,301 33	30,635,889	8,729,239 98	118,657,496	32,425,532 31
•								
Free goods.	Ontario	36,416,689	:	:		:	36,183,328	
	Nove Sortis	51,766,076					31,707,525	
	New Brunswick.	3,474,035					3.486.618	
	Manitoba		. :				2,720,806	
	B. Columbia					:	2,508,464	
	N. W. Territories	1 396 401		:			1 206 401	
	Yukon						47,370	
		84,314,904					84,134,099	
Grand total	Ontario	86,232,560	38,155,183		10,896,907	2,151,442 52	85,235,418	12,577,342 63
	Onebec	82,014,443	28,135,712		13,790,764		73,634,001	11,675,114
	Now Bennemials	7 207,010,7	9 670 610	1,031,010 37	2,410,383		12,480,161	2,009,988
	Manitoba	8.659.028	5,023,252		959,430	198,312,74	8,703,488	1,503,740
	B. Columbia	10,	6,457,820		1,309,264		10,275,548	2,354,404
	P. E. Island		249,516		142,482		648,714	150,266
	Yukon	2,019,782	2,009,673	524,761 60	30,937	6,635 59 1,980 18	2,500,260	526,741 78
		010 070 150	00 001 600		000 200 00	00 000 000 1	200 000 000	20 004 404 00
		212,270,158	88,021,607	25,696,301 33	30,635,889	5,729,230 98	202,791,595	32,425,532 31
			~		-	,		

No. 2.—ABSTRACT OF THE VALUE OF GOODS IMPORTED AND ENTERED FOR CONSUMPTION.

DOMINION OF CANADA, 1902.

									2	2-3 EDW	ARD VII	., A. 1903
	Grand Total.	Duty.	\$ cts.	8,424,693 04	9,187 77	96,184 30 273,996 97 121,205 34	5,390 94	7,023 17 30 90	8,940,473 53	1 00 100 00 73,468 74	387,008 06 94 58 20 40	192,483 03 252,783 03 272 50 569 91
	Grand	Value.	· %	49,206,062	152,883	1,619,383 1,611,114 139,427	1,116	1,117,400 $4,180$	53,888,121	13,132 448,623 240,613	1,711,599 466,609 1,764	273,836 8,952 8,952 3,617
	Total. Free.	Value.	Se.	14,143,498	112,923	1,185,787 229,096 86	1,116	1,083,265	16,784,558	13,127 448,123 9,717		13,494 192,705 32,904 7,746
Consumption,	Total Dutiable.	Value.	so.	35,062,564	39,960	433,596 1,382,018 139,341	10,664	34,135	37,103,563	500 500 230,896	1,436,842 451 125	236,405 240,932 1,206 3,617
Const	Preferential Tariff.	Duty.	& cts.	28,730,389 5,395,599 80	8,243 26	92,646 53 206,904 31 25,556 64			5,728,950 54			
	Prefere	Value.	Se	28,730,389	34,900	420,980 1,321,891 127,729			30,635,889			
	General Tariff.	Duty.	& cts.	3,029,093 24	944 51		5,390 94	7,023 17	3,211,522 99	1 100 73,468	387,008 06 94 58 20 40	192,483 03 252,783 03 272 50 569 91
	Gene	Value.	SP.	6,332,175	5,060	12,616 60,127 11,612	10,664	34,135	6,467,674	5 500 230,896	1,436,842 451 125	296,405 240,932 1,206 3,617
	Total.	Value.	so.	49,427,688		T, T,	1,116 10,450 1,290	1,118,567	54,031,390	13,13 448,65 241,38	1,665,675 466,609 1,764	7.64
Imports.	Free,	Value.	S.	14,097,809	112,343	1,185,787 228,910 70	1,116	1,083,265 4,038	16,736,969	13,127 448,123 9,532	274,757 466,158 1,639	13,494 • 191,215 29,203 7,746
	Dutiable.	Value.	€G:	35,329,879	40,714	407,718 1,302,242 171,071	6,062	35,302	37,294,421	500 231,850	1,390,918 451 125	298, 226 235, 486 1, 091 8, 901
	COUNTRIES.			Great Britain	Australia British Africa.	" East Indies " West Indies." Guiana.	Hong Kong	Newfoundland	Total British Empire	Arabia Argentina Austria-Hungary	Belgium Brazil Cape De Verde Islands. Central American States	Chili China Cuba Demmark Danish West Indies

		PER	

SESSIONAL PAPER No. 11		
25 25 25 25 25 25 25 25 25 25 25 25 25 2	33	2 31
146,118 19.333 2,163,016 104 23,016 104 2,741,263 55,360 1,306,967 1,306,967 1,104 78,483 19,448 22,667 42,700 4,428 39,172 20,5803 190,5803 190,5803 190,5803 190,5803 190,5803 190,5803 190,5803 190,5803 190,5803 190,5803	23,412,064	125,532
2, 1, 2, 2, 1, 1, 30	23,41	32, 42
్ కార్మాత్మత్యులోలో లో చేస్తులు చేస్తులు ట్లం లే మెత్కుల . : .	1	1
196,560 14,456 103,385 103,385 104,385 10,485,766 10,478 112,778 112,738 112,738 113,7	148, 903, 474	01,595
20 01 1. 20 02 1. 20 20 1. 20 20 1. 20 20 1. 20 20 1. 20 20 1. 20 20 1. 20 20 1. 20 20 1. 20 20 20 1. 20 20 20 20 20 20 20 20 20 20 20 20 20	48,9	202,791
	<u> </u>	1
26, 200 27, 26, 27, 27, 27, 27, 27, 27, 27, 27, 27, 27	,349,541	H,09
30,000 mm mm mm mm mm mm mm mm mm mm mm mm	67,34	84,13
888 883 888 888 888 888 888 888 888 888		118,657,496 84,134,099
419,200 14,429 15,546,876 156,876 178,402 28,1230 28,1	81,553,933	657,
<u>1</u> 6 6	81,	118.
	1 . #	86
	280	,230
		5,729,
		30,635,889
	1 : :	30,6
<u>26646884</u>	50.00	83
146,118 19,393 103,016 104,205 104,205 105,360 1100 1100 1100 1100 1100 1100 1100 1	,412,064	301
146, 11, 306, 12, 1163, 13, 14, 14, 14, 14, 14, 14, 14, 14, 14, 14	23,415	26,696,
14,429 14,429 1566 1567 1567 1567 157 157 157 157 157 157 157 157 157 15	,553,933	88,021,607
289 282 283 283 283 283 283 283 283 283 283	81,55	38,05
23.25.25.25.25.25.25.25.25.25.25.25.25.25.	,	1
706,734 115,383 116,1538 128,593 22,993 21,192 21,192 21,192 22,192 23,193 23,1	238,768	270,158
6, 1139,	158,	212,
32432222238:: 83: 4288223: 1: 62: 8	180:1	77
6,928 169,129 174,611 15,222 2,192 2,192 3,52,406 82,873 4,400 80 80 17,591 17,591 17,591 17,591 17,593 17,	67,577,908	84,314,877
9	67,5	84,3
15,395 17,395 17,395 17,395 17,383 220,518 28,639 26,631 26,221 26,621 26,221 26,621 26,221 26,621 27,989 26,461 28,999 26,461 28,999 26,461 28,999 26,704 26,221 27,080 27,080 28,999 2	9860	281
699,8(6) 15,335 5,791,812 220,518 220,518 220,518 220,518 220,518 220,519 220,519 220,519 220,510 220,510 220,510	90,660,86	127,955,28
89 :	6 :	127
Dutch East Indies. Egyrk. France French West Indies. Germany Germany Germece Germece Germany Gerece Gerece Gerece Gerece Grava Hayti Hayti Hayti Hayti Hayti Hayti Hayti Hayti Holland Hayti Helland Helland Helland Helland Helland Helland Helland Fresta Madeira Madeira Madeira Madeira Madeira Materia Peril Persia Peril Persia Peril Persia Peril Persia Peril Persia Maxico Perugal Russia Peril Pulippines Peril Persia Maxico Norway and Sweden Persia Maxico Norway and Sweden Fersia Maxico United States. United States.	Total other CountriesAdditional duties	Grand total
India Swe	Total other Countri Additional duties.	-i
Tric Vest In In In In In In In In In In In In In	ther	tota
th H H the H H H H H H H H H H H H H H H H H H H	tal o	and
Dutch East Indies. Egypt. France French Mest Indies. Germany Greece Greece Hayti. Feeland Hayti. Hayti. Holland Feeland Feel	To Ad	Gr
11—ii—21		

No. 3.—General Statement by Countries of the Total Quantities and Values of Merchandise exported from the Dominion of Canada, distinguishing Canadian Produce and Manufactures from those of other Countries, during the Fiscal Year ended June 30, 1902.

(Abbreviations: B. W., British West; F. W., French West; Dan. W., Danish West.)

ARTICLES EXPORTED.	Countries.	GOO THE PRO CANA	DUCE OF	GOO NOT THE	PRODUCE	TOTAL E	XPORTS.
		Quantity.	Value.	Q'ty.	Value.	Quantity.	Value.
THE MINE.		Tons.	8	Tons.	\$	Tons	\$
Asbestus, 1st class	Great Britain Belgium France Germany Italy United States	867 315 239 285 173 1,630	119,888 29,600 25,490 33,605 15,540 144,860			867 315 239 285 173 1,630	119,888 29,600 25,490 33,605 15,540 144,860
	Total	3,509	368,983			3,509	368,983
" 2nd class	Great Britain Belgium France Germany Italy United States	507 112 56 367 33 1,284	23,865 4,062 3,330 14,836 2,150 48,948			507 112 56 367 33 1,284	23,865 4,062 3,330 14,836 2,150 48,948
	Total	2,359	97,191			2,359	97,191
" 3rd class	Great Britain Belgium France Germany Italy United States	2,714 400 70 1,618 263 22,139	57,721 8,250 1,425 41,427 6,250 549,955			2,714 400 70 1,618 263 22,139	57,721 8,250 1,425 41.427 6,250 549,955
	Total	27,204	665,028			27,204	665,028
Coal	Great Britain. British Africa British Guiana B. W. Indies Newfoundland. Cuba Denmark France Germany Italy Noway & Swe-	23,056 17,822 9,937 6,862 129,497 3,559 11,585 300 412 3,478	46,911 51,677 37,379 25,167 287,908 10,235 28,372 1,245 1,032 6,956	1,401 177 256	5,604 1,002 1,152	23,056 17,822 9,937 7,763 129,674 3,815 11,585 300 412 3,478	46,911 51,677 37,379 30,771 288,910 11,387 28,372 1,245 1,032 6,956
	den	11,905 660 9,342	27,256 2,310 21,509		845	11,905 660 9,492	27,256 2,310 22,354
•	Spain United States	1,589,469	4,318,681			1,619,551	450 4,377,250
	Total	1,817,534	4,867,088	32,066	67,172	1,849,600	4,934,260
Chromite (chromic iron).	Great Britain United States	1,096 231	14,400 2,544			1,096 231	14,400 2,544
	Total	1,327	16,944			1,327	16,944

	1					i	
Articles Exported.	Countries.	THE PRO	ODS, ODUCE OF ADA.	NOT THE	ODS, PRODUCE ANADA.	TOTAL	Exports.
		Quantity.	. Value.	Q'ty.	Value.	Quantity.	Value.
THE MINE—Con.		Tons.	s ·	Tons.	\$	Tons.	\$
Felspar	Great Britain United States	98 5,772			191	98 5,827	392 14,422
	Total	5,870	14,623	55	191	5,925	14,814
Gold-bearing quartz, dust, nuggets, &c	Great Britain Hong Kong China United States	1	55 930 6,545 19,660,485				55 930 6,545 19,677,074
	Total		19,668,015	,	16,589		19,684,604
Gypsum or plaster (crude)	France	1,230 267,250	1,230 272,105			1,230 267,250	1,230 272,105
	Total	268,480	273,335			268,480	273,335
Metals, viz.:— Copper, fine, contained in		Lbs.				Lbs.	
ore, matte, regulus, &c.	Great Britain United States	2,766,671 27,623,262	340,712 2,649,382			2'766,671 27,623,262	340,712 $2,649,382$
Cappan black on soons	Total	30,389,933	2,990,094			30,389,933	2,990,094
Copper, black or coarse, cement copper and copper in pigs	United States St. Pierre	683	268	650	63	683 650	268 63
	Total	683	268	650	63	1,333	331
Lead, metallic, contained in ore, &c	Great Britain Belgium United States	589,720 5,301,485 24,722,499				589,720 5,301,485 24,722,499	19,500 161,745 708,065
	Total	30,613,704	889,310			30,613,704	889,310
Lead, pig	Newfoundland St. Pierre United States	200	8	236	8	236 200 1,000	8 8 43
	Total	200	8	1,236	51	1,436	59
Nickle, fine, contained in ore, matte or speiss	Great Britain United States	438,638 3,444,626	89,091 745,422			438,638 3,444,626	89,091 745,422
	Total	3,883,264	834,513			3,883,264	834,513
Platinum, contained in concentrates or other forms	United States	Oz.	631	160	1,280	199	. 1,911
Silver, metallic contained in ore, concentrates, &c.		3,684,727	2,055,428			3,684,727	2,055,428

Articles Exported.	Countries.	Goo THE PRO CAN.	DUCE OF	NOT THE	ODS, PRODUCE NADA.	TOTAL E	XPORTS.
ARTICLES EXTORIES		Quantity.	Value.	Q'ty.	Value.	Quantity.	Value.
THE MINE—Con.		Lbs.	s	Lbs.	\$	Lbs.	s
Mica, cut to sizes	Great Britain France Germany United States	49,998 6,615 2,000 481,615	$23,314 \\ 1,826 \\ 200 \\ 99,515$			49,998 6,615 2,000 481,615	$\begin{array}{c} 23,314 \\ 1,826 \\ 200 \\ 99,515 \end{array}$
	Total	540,228	124,855			540,228	124,855
" edges trimmed	Great Britain France Mexico United States	$\begin{array}{c} 45,230 \\ 100 \\ 100 \\ 65,955 \end{array}$	24,617 30 125 17,496			$\begin{array}{c} 45,230 \\ 100 \\ 100 \\ 65,955 \end{array}$	24,617 30 125 17,496
	Total	111,385	42,268			111,385	42,268
n edges untrimmed	Great Britain France Germany United States	20,160 $4,285$ 32 $320,846$	5,070 721 7 69,369			20,160 4,285 32 320,846	$\begin{array}{c} 5,070 \\ 721 \\ 769,369 \end{array}$
	Total	345,323	75,167			345,323	75,167
" ground	United States	229	20			229	20
Mineral pigment, iron oxides, ochres, &c	Great Britain United States	40,320 607,225	567 5,139			40,320 607,225	567 5,139
	Total	647,545	5,706			647,545	5,706
		Gals.		Gals.		Gals.	
Mineral water	Great Britain Newfoundland B. W. Indies United States	190 97 172 8,890	95 23 62 2,576	548	652	190 97 172 9,438	95 23 62 3,228
	Total	9,349	2,756	548	652	9,897	3,408
Oil, mineral, coal and kerosene, crude	Newfoundland United States	1,075 450	75 50	12,807	847	13,882	922 50
	Total	1,525	125	12,807	847	14,332	972
" " refined	Great Britain B W. Indies Newfoundland St. Pierre United States	40 280 258 44 331	6 72 62 11 55	353	144	40 280 611 44 2,940	$\begin{array}{c} 6 \\ 72 \\ 206 \\ 11 \\ 285 \end{array}$
	Total	953	206	2,962	374	3,915	580
		_Tons.		Tons.		Tons.	
Ores, viz.: Antimony	United States			14	2,170	14	2,170

ARTICLES EXPORTED.	COUNTRIES.	THE PRO	ODS, DUCE OF ADA.	NOT THE	DDS, PRODUCE NADA.	TOTAL E	EXPORTS.
ZIRICHIO III ONIZO		Quantity.	Value.	Q'ty.	Value.	Quantity.	Value.
THE MINECon.		Tons.	s	Tons.	\$	Tons.	s
Ores—Con. Iron	Great Britain United States	3,800 522,183	5,800 1,298,101			3,800 5 22 ,183	5,800 1,298,101
	Total	525,983				525,983	1,303,901
Manganese	Great Britain United States	14 537	200 5,912		30	14 538	200 5,942
	Total	551	6,112	1	30	552	6,142
Other	Great Britain Belgium United States	177 1,407 1.626	7,170 96,333 19,750			178 1,407 1,627	7,180 96,333 19,758
	Total	3,210	123,253	2	18	3,212	123,271
Phosphates	United States	70	1,880			70	1,880
		Cwt.		Cwt.		Cwt.	
Plumbago, crude ore and concentrates		12 17,242				12 17,242	15 25,774
	Total	17,254	25,789			17,254	25,789
		Tons.		Tons.		Tons.	
Pyrites	United States	26,545	57,623			26,545	57,623
		Bush		Bush.		Bush.	
Salt	B. W. Indies Newfoundland St. Pierre	9	3	78,292 16	5 15,769 5	78,301	15,772 5
	United States	21,769		103,139	17,021	124,908	21,983
	Total	21,778	4,965	181,457	32,800	203,235	37,765
		Tors.		Tons.		Tons.	
Sand and gravel	Great Britain Australia B. Africa Newfoundland United States	40 50 53 103 169,488				40 50 53 103 169,488	120 100 165 157 118,879
	Total	169,734	119,421			169,734	119,421
Stone, ornamental, granite, marble, &c., unwrought.	Newfoundland United States	27 2,260	475 2,132			27 2,260	475 2,132
	Total	2,287	2,607			2,287	2,607

ARTICLES EXPORTED.	Countries.	GOO THE PRO CANA	DUCE OF	GOO NOT THE	PRODUCE	TOTAL F	EXPORTS.
		Quantity.	Value.	Q'ty.	Value.	Quantity.	Value.
THE MINE—Con.		Tons.	\$	Tons.	\$	Tons.	\$
Stone, building, freestone,							
limestone, &c., un- wrought	Newfoundland United States	12 251,226	35 127,258			12 251,226	35 127,258
	Total	251,238				251,238	127,293
Stone for the manufacture							
of grindstones, rough		814	7,260			814	7,260
Other articles	Great Britain		23,348				23,348
	Australia Newfoundland		420				420
	Belgium		25,201				77 25,201
	France		85 14,549				85 14,549
0	Germany Norway and						
	Sweden St. Pierre		128		32		$\frac{128}{32}$
	United States		111,100		21,385		132,485
THE FISHERIES.	Total		174,908		21,417		196,325
Codfish, including had-							
dock, ling and pollock, fresh	United States	Lbs. 705,042	16,238	Lbs.		Lbs. 705,042	16,238
,							
Codfish, dry salted	Great Britain	Cwt. 30,500	122,119	Cwt.		Cwt. 30,500	122,119
	B. Africa	338	1,508		7.700	338	1,508
	B. W. Indies B. Guiana	171,639 61,999	729,353 $230,185$			173,810 61,999	737,116 $230,185$
	Newfoundland Belgium	9,008	31,709			9,008	31,709 109
	Brazil	31 88,392	109 435,037			88,392	435,037
	Cent. Am. States	620 58,525	3,065 $222,628$		497	620 58,653	3,065 $223,125$
	Denmark	274	785			274	785
	Dan. W. Indies. Dutch Guiana	304 3,815	1,097 13,521			304 3,815	1,097 13,521
	Dutch W. Indies	380	1,444			380	1,444
	France F. W. Indies	224 78	408 350			224 78	408 350
	Germany Hawaii	2,048	85 8,720			31 2,048	85 8,720
	Hayti	12,027	51,724	220	916	12,247	52,640
	Italy	19,018 103				19,018 103	84,681 592
	Madeira	386	2,011			386	2,011
	Porto Rico	92,794 18,409	390,581 79,739		15,575	18,409	406,156 79,739
	Portugese Africa		5,424 264			1,261 107	5,424 264
	San Domingo St. Pierre	134	589			134	589
	Spain	2,527 2,012	10,085 9,377			2,527 2,012	10,085 9,377
	United States	182,184	724,484	3,297	13,443	185,481	737,927
	Total	759,168	3,161,674	9,203	38,194	768,371	3,199,868

No. 3.—GENERAL STATEMENT OF EXPORTS—Continued.

ARTICLES EXPORTED.	Countries.	THE PROCES		NOT THE	PRODUCE	TOTAL E	XPORTS.
		Quantity.	Value.	Q'ty.	Value.	Quantity.	Value.
THE FISHERIES—Con.		Cwt.	\$		\$	Cwt.	\$
Codfish—Con. Wet salted	B. W. Indies United States	15 2,682	85 8,349			15 2,682	85 8, 34 9
	Total	2,697	8,434			2,697	8,434
Pickled	Great Britain B. W. Indies United States	4 749 232	10 2,045 787			749 232	10 2,045 787
	Total	985	2,842			985	2,842
		Brls.				Brls.	
" Tongues and sounds.	British Guiana. B. W. Indies United States	28 28 969	136 151 12,052			28 28 969	136 151 12,052
	Total	1,025	12,339			1,025	12,339
Mackerel, fresh	Hawaii United States	Lbs. 300 1,915,729	28 66,410		,	Lbs. 300 1,915,729	28 66,410
	Total	1,916,029	66,438	• • • • • • •		1,916,029	66,438
n n canned	B. W. Indies United States	576 39,860	50 2,093			576 39,860	50 2,093
	Total	40,436	2,143			40,436	2,143
" " pickled	Great Britain B. Guiana B. W. Indies Newfoundland Belgium	Brls. 382 1,690 5,894	3,848 13,552 46,925 14	Brls.		Brls. 382 1,690 5,894 1	3,848 13,552 46,925 14 4
	Cen. Am. States. Cuba Dan. W. Indies. Dutch W. Indies. Dutch Guiana	39 93 2 6 70	294 845 18 51 500			39 93 2 6 70	. 294 845 18 51 500
	Porto Rico Portug. Africa. Germany. U. S. Colombia. United States	174 3 13 215 36,993	1,180 25 173 1,349 286,074	130	1,240	174 3 13 215 37,123	1,180 25 173 1,349 287,314
	Total	15,576	354,852	130	1,240	45,706	356,092
Halibut, fresh	Australia United States	Lbs. 2,407 1,350,048	144 55,436			Lbs. 2,407 1,350,048	144 55,436
	Total	1,352,455	55,580			1,352,455	55,580

ARTICLES EXPORTED.	Countries.	THE PRO		GOO NOT THE OF CA	PRODUCE	TOTAL E	XPORTS.
		Quantity.	Value.	Q'ty.	Value.	Quantity.	Value.
THE FISHERIES—Con.		Brls.	\$		\$	Brls.	s
Halibut, pickled	United States	1	22			1	2:
		Lbs.				Lbs.	
Herring, fresh or frozen	Newfoundland United States	5,285 30,454,971	140 149,741			5,285 30,454,971	149,74
	Total	30,460,256	149,881			30,460,256	149,88
		Brls.		Brls.		Brls.	
" pickled	Great Britain B. Africa	1,559 5	6,747 25			1,559	$\substack{6,74\\2}$
	B. Guiana	2,531	10,161	12 100	22		10,18
	B. W. Indies	36,591 350	150,519 1,914		345	36,691 350	150,86 1,91
	Newfoundland	18	4			1 18	7
	Cen. Am. States.	50	73 175			50	17
	Cuba Dan. W. Indies.	206				206	81
	Dutch W. Indies Dutch Guiana.	170 70				170	$\frac{70}{34}$
	France	10				10	4
	Hawaii	20				20	12
	Porto Rice	5,248				5,248	1 ⁷ ,51
	St. Pierre	1,604				1,604	3,18
	U. S. Colombia United States	30,965	99,174		5	30,966	$ \begin{array}{c} 12 \\ 99,17 \end{array} $
	Total	79,444		113			294,02
		Lbs.				Lbs.	
" canned	Great Britain	2,884	64			2,884	6
	B. Guiana B. W. Indies	98 7,714	137			98 7,714	13
	United States	250,464				250,464	9,73
	Total	261,160	9,941			261,160	9,94
Herring—smoked	Great Britain	64,350	1,560			64,350	1,56
· ·	Australia	980	56			980	1.00
	B. Guiana B. W. Indies	114,885	1,991			114,885 517,253	1,99 10,87
	Newfoundland	19,850	375			19,850	37
	Cuba Dan. W. Indies.	11,152	218			11,152	21
	Dan. W. Indies. Dutch Guiana	900 15,400				900 15,400	1 28
	French W. I	1,500	35			1,500	3
	Hayti	9,000			·	9,000	20
	Madeira	45,860			, , , , , ,	45,860	99
	St. Pierre	2,480	22			2,430	2
	United States	2,756,224	58,769			2,756,224	58,70
The party	Total	3,560,334	75,410			3,560,334	75,41
		861	32			861	3

No. 3.—General Statement of Exports—Continued.

ARTICLES EXPORTED.	Countries.	THE PRO	DDS, DDUCE OF ADA.	NOT THE	DDS, PRODUCE	TOTAL I	Exports.
·		Quantity.	Value.	Q'ty.	Value.	Quantity.	Value.
THE FISHERIES—Con.		Brls.	s	Brls.	s	Brls.	8
Sea fish, pickled	Great Britain	281	1,533			2	24
	B. W. Indies Newfoundland	12	269			281 12	1,533 269
	United States	2,312	11,364	2	14	2,314	11,378
	Total	2,607	13,190	2	14	2,609	13,204
		Lbs.	000			Lbs.	
" preserved	Great Britain British Africa	16,490 1,000	880 100			16,490 1,000	880 100
	British Guiana.	3,553	162			3,553 11,876	162
	B. W. Indies	11,876	910 264			11,876	910
	Newfoundland Germany	2,698 1,200	96			2,698 1,200	264 96
	Hawaii	1,000	154			1,000	154
-	Holland St. Pierre	1,200 1,278	96 131			1,200 1,278	96 131
	United States	444,994	20,235	2,500	208	447,494	20,443
	·Total	485,289	23,028	2,500	208	487,789	23,236
0 4 6 1	Court D 'to 'e	Brls.	001			Brls.	001
Oysters, fresh	Great Britain B. W. Indies	63 11	261 45			63 11	$ \begin{array}{r} 261 \\ 45 \end{array} $
	Newfoundland St. Pierre	121	304			121	304
	St. Pierre United States	154 109	399 524			154 109	399 524
	Total	458				458	1,533
		The	<u> </u>	The		The	
n preserved in cans	United States	Lbs. 26,002	1,388	Lbs. 13,160	1,197	Lbs. 39,162	2,585
	~ ~	Brls.	1 000	Brls.		Brls.	
Lobsters, fresh	Great Britain United States	100 35,473	1,009 $364,185$			$ \begin{array}{r} 100 \\ 35,473 \end{array} $	1,009 364,185
	Total	35,573	365,194			35,573	365,194
		The					
" canned	Great Britain	Lbs. 4,156,057	882,480			Lbs. 4,156,057	882,480
	British Africa	2,750	663			2,750	663
	B. Guiana B. W. Indies	19,995 42,167	3,402 8,290			$\begin{array}{c} 19,995 \\ 42,167 \end{array}$	3,402 8,290
	Newfoundland	4,416	920			4,416	920
	Belgium Denmark	130,010 37,350	29,351			$130,010 \\ 37,350$	29,351
	France	2,073,455	8,810 435,097			2,073,455	8,810 435,097
	Germany	178,014	41,274			178,014	41.274
	Holland	16,550 149,614				$16,550 \\ 149,614$	3,740 35,846
		4,400	1,070			4,400	1,070
	Spain St. Pierre. United States	4,103 $3,335,706$	617 697,835			4,103 3,335,706	617 697,835
	Total	10,154,587	2,149,395			10,154,587	2,149,395
		Brls.		Brls.		Brls.	
Clams or other	St. Pierre United States	30 20,963	140 26,506			30 20,963	26,506
	Total	20,993	26,646			20,993	26,646

ARTICLES EXPORTED.	Countries.	THE PRO		Goo NOT THE OF CA	PRODUCE	TOTAL E	XPORTS.
TANTONIA TANTONIA.		Quantity.	Value.	Q'ty.	Value.	Quantity.	Value.
THE FISHERIES—Con.		Lbs.	\$	Lbs.	\$	Lbs.	\$
Salmon, fresh	Great Britain	774,048				774,048	60,545
	Australia British Guiana	35,761 101	2,494			35,761 101	2,494
	B. W. Indies	1,740	288			1.740	288
	Belgium Germany	8,250 8,839	900 715			8,250 8,839	900 715
	Hawaii	570	41			570	41
	United States	1,271,042	131,905			1,271,042	131,905
	Total	2,100,351	196,896			2,100,351	196,896
" smoked.,	Great Britain	4,020	2 464			20	$\begin{array}{c} 2\\464\end{array}$
	United States	428	45			4,020 428	45
	Total	4,468	511			4,468	511
u canned	Great Britain	45,867,581	4,735,613			45,867,581	4,735,613
	Australia B. Africa	2,024,598 115,660	176,671 7,694			2,024,598	176,671
	B. E. Indies	174,856	10,510			115,660 174,856	7,694 10,510
	B. W. Indies B. Guiana	5,694 240	584 30			5,694 240	584 30
	British pos. other	100,416	4,943			100,416	4,943
	Fiji Islands Hong Kong	121,481 5,280	7,126 330			$ \begin{array}{c c} 121,481 \\ 5,280 \end{array} $	7,126 330
	Newfoundland	- 1,056	100			1,056	100
	New Zealand	146 716 28,752	15,168 1,318			146,716 28,752	15,168 1,318
	China	1,200	75			1,200	75
	Dan. W. Indies. Dutch W. Indies	96 1,200	120			$\frac{96}{1,200}$	120
	France	99,106	6,801			99,106	6,801
	Germany Hawaii	69,064 1,050	5,422 96			$\begin{array}{c} 69,064 \\ 1,050 \end{array}$	5,422
	Japan	237,026	15,561			237,026	15,561
	St. Pierre United States	96 301,486	24,556			96 301,486	24,556
	Total	49,302,654	5,012,738			49,302,654	5,012,738
n pickled		Brls.		Brls.		Brls.	
	Great Britain	176				176	2,675
	Australia B. W. Indies	266 769	1,246 8,921			$\begin{bmatrix} 266 \\ 769 \end{bmatrix}$	$1,246 \\ 8,921$
	B. Guiana	183	2,073	. 3	27	186	2,100
	Hong Kong Newfoundland	318 108	1.917 1,184			318 108	1,917 1,184
	Brazil	20	200			20	200
	Cen. Am. States. Cuba	11 33	$107 \\ 462$			11 33	$\begin{array}{c} 107 \\ 462 \end{array}$
	Cuba Dan. W. Indies.	33 7	68			33 7	68
	Dutch W. Islands Dutch Guiana	4 3	43 30			3	43 30
	France	2 218	26 2,224			2	26
	Germany Hawaii.	15	112			218 15	2,224 112
	Japan Porto Rico	36,018 11	132,818 110			36,018 11	132,818 110
	U.S. Colombia	16	133			16	133
	United States	3,305	32,765	35	415	3,340	33,180
	Total	41,483	187,114	38	442	41,521	187,556

ARTICLES EXPORTED.	: Countries.	GOO THE PRO CANA	DUCE OF		ods, Produce Nada.	TOTAL F	Exports.
		Quantity.	Value.	Q'ty.	Value.	Quantity.	Value.
THE FISHERIES—Con.		Lbs.	\$.	Lbs.	\$	Lbs.	\$
Salmon or lake trout	United States	663,653	41,585	•••••		663,653	41,585
Fish, all other, fresh	Great Britain B. W. Indies		125 91 7 325 500 42				125 91 7 325 500 42 24
	St. Pierre United States		1,261,897				1,261,897
	Total		1,263,011				1,263,011
ս pickled	Australia B. Guiana B. W. Indies United States	Brls. 30 9 55 1,535	179 61 254 7,483		317	Brls. 30 9 55 1,638	179 61 254 7,800
	Total	1,629	7,977	103	317	1,782	8,294
Fish oil, cod	Great Britain B. W. Indies Newfoundland U.S. Colombia. United States	Galls. 16,690 871 6,075 533 165,797	302 1,510		810	Galls. 16,690 871 6,075 533 168,819	4,826 302 1,510 160 48,923
	Total	189,966	54,911	3,022	810	192,988	55,721
" seal	Great Britain United States	11,111 4,575				11,111 4,575	3,530 1,433
	Total	15,686	4,963			15,686	4,963
other	Great Britain United States	57,848 978	20,441 273			57,848 978	20,441
	Total	58,826	20,714			58,826	20,714
Furs or skins, the produce of fish or marine animals.	Great Britain Newfoundland		527,788 5,140 5,602				527,788 5,140 5,602
	Total		538,530				538,530
Other articles	Great Britain Australia. B. W. Indies Fiji Islands. France. Germany Japan.		1,000 161 79 254 5,305				330 1,000 161 79 254 5,305 46
-	United States		17,317		982		18,299
	Total		24,492		982		25,474

	1	1		1		1	
ARTICLES EXPORTED.	Countries.		ODS, ODUCE OF ADA.	NOT THE	ODS, PRODUCE NADA.	TOTAL E	EXPORTS.
		Quantity.	Value.	Qty.	Value.	Quantity.	Value.
THE FOREST.	1	· Brls.	\$	Brls.	\$	Brls.	\$
Ashes, pot and pearl	Great Britain Australia Belgium	1,578 20 24	40,927 650 730			1,578 20 24	40,927 650 730
	France United States	12 147	350 2,819			12 147	350 2,819
	Total	1,781	45,476			1,781	45,476
" leached	United States		418	•••••			418
" all other	B. Guiana St. Pierre United States		54 8 87,842				54 8 87,842
	Total		87,904				87,904
Bark for tanning	Great Britain United States	Cords. 1,250 33,647	5,276 95,085	Cords.		Cords. 1,250 33,647	5,276 95,085
	Total	34,897	100,361			34,897	100,361
Firewood	B. W. Indies St. Pierre United States	14 9 43,850	79 21 91,407			14 9 43,850	79 21 91,407
	Total	43,873	91,507			43,873	91,507
Ivory nuts, vegetable	United States		16				16
Knees and futtocks	St. Pierre United States	No. 311 21,556	138 18,402	No.		No. 311 21,556	138 18.402
	Total	21,867	18,540			21,867	18,540
Lathwood	United States	Cords. 1,817	5,546	Cords.		Cords. 1,817	5,546
Logs, viz.:— Elm	Great Britain United States	M. ft. 309 6,669	2,827 51,418	M ft.		M. ft. 309 6,669	2,827 51,418
	Total	6,978	54,245			6,978	54,245
Hemlock	Newfoundland United States	5,757	403 32,201			48 5,757	403 32,201
	Total	5,805	32,604			5,805	32,604
Oak	United States	145	2,733			145	2,733

ARTICLES EXPORTED.	Countries.	GOO THE PRO CAN.	DUCE OF	NOT THE	ODS, PRODUCE NADA.	TOTAL E	XPORTS.
		Quantity.	Value.	Qty.	Value.	Quantity.	Value.
THE FOREST—Con.		M. ft.	\$	M. ft.	\$	M. ft.	\$
Logs— Pine	Great Britain United States	148 15,094	3,232 172,452			148 15,094	3,232 $172,452$
	Total	15,242	175,684			15,242	175,684
Spruce	Great Britain United States	79 8,196	720 62,835			79 8,196	720 62,835
	Total	8,275	63,555			8,275	63,555
Tamarac.	Great Britain	1	10	• . • • • •		1	10
All other	Great Britain St. Pierre United States	851 3 38,457	9,508 21 227,480			851 3 38,457	9,508 21 227,480
	Total	39,311	237,009			39,311	237,009
Lumber, viz.:—Battens	Great Britain St. Pierre United States	••••	93,901 72 22,971				93,901 72 22,971
	Total		116,944				116,944
Basswood	Great Britain France Germany United States	558 103 184 2,677	16,754 - 2,850 5,050 55,270			558 103 184 2,677	16,754 2,850 5,050 55,270
	Total	3,522	79,924			3,522	79,924
1.	United States	34	346			34	346
Butternut		Std. Hd.		Std.Hd.		Std. Hd.	
Deals—Pine	Great Britain B. Africa Belgium Brazil.	62,518 146 320 6	3,015,694 8,570 15,849 240		2,059	62,554 146 320 6	3,017,753 8,570 15,849 240
	France	27 69 9 3,096	1,418 4,072 500 118,209		772	27 69 9 3,116	1,418 4,072 500 118,981
	Total	66,191	3,164,552	56	2,831	66,247	3,167,383

•							
		Goo	ous.	God	ons,		
		THE PRO	DUCE OF	NOT THE	PRODUCE	TOTAL E	XPORTS.
ARTICLES EXPORTED.	Countries.	CAN	ADA.	of Ca	NADA.		
ARTICLES DATORIES.	COUNTRIES.				1		
		Quantity.	Value.	Qty.	Value.	Quantity.	Value.
myym monymam (1		Std. Hd.	s ·	Std. Hd.	\$	C43 TT4	0
THE FOREST—Con.		Stu. Hu.	9	Sw. Hu.	9	Std. Hd.	\$
Spruce and other		208,845	6,399,763			208,845	6,399,763
	Australia B. Africa	4,009 687	130,878 17,647			4,009 687	130,878 $17,647$
	Gibraltar	429	11,685			429	11,685
	Belgium	322 615	9,731			$\frac{322}{615}$	9,731 $24,850$
	France	6,547				6,547	196,611
	French Africa	815 26				815	26,666
	Peru Portugal	724				$\begin{bmatrix} 26 \\ 724 \end{bmatrix}$	1,100 $24,871$
	St. Pierre	54	1,419			54	1,419
	Spanish Africa	1 28 3,995				3,995	780 136,714
	Uruguay	12				12	397
	U. S. Colombia United States	15 990	7,979			290	7,979
	United States	15,238	460,057			15,238	460,057
	Total	242,636	7,451,148			242,636	7,451,148
Deal ends	Great Britain	14,074 115	444,863 2,194			14,074	444,863 2.194
	B. Africa	51				51	1,202
	Gibraltar	33	762			33	762
	Belgium	43 206	1,631 3,983			43 206	$1,631 \\ 3,983$
	French Africa	28	604			28	604
	Portugal	26 112	$\begin{array}{c} 713 \\ 2,633 \end{array}$			26 112	$713 \\ 2,633$
	Spanish Africa	97	2,870			97	2,870
	U. S. Colombia	22	496			22	496
	United States	466	10,064			466	10,064
	Total	15,273	472,015			15,273	472,015
Lumber—		M.		M.		M.	
Laths	B. W. Indies Australia	255 3,673	594 7 009		•••	$\frac{255}{3,673}$	594 $7,009$
	B. Africa	29				29	58
	Newfoundland	745	1,490			745	1,490
	Argentina Cape Verde Isl'd	50 20	50 30			50 20	50 30
	Chili	88	126			88	126
	China Philippines	471 100	545 150			471 100	545 150
	St. Pierre	2	4			2	4
	Spanish Africa United States	890 413,824	1,537 $734,422$		• • • • • • •	890 413,824	1,537
	United States	110,024	134,422			410,024	734,422
	Total	420,147	746,015			420,147	746,015
							-
Palings	Great Britain	123	1,176			123	1,176
	B. W. Indies	3	60			3	60
	United States	723	6,193			723	6,193
	Total	.849	7,429			849	7,429
	1	(

No. 3.—GENERAL STATEMENT OF EXPORTS—Continued.

ARTICLES EXPORTED.	Countries.	GOO THE PRO CAN.			DDS, PRODUCE NADA.	TOTAL F	Exports.
Initially Birtonial		Quantity.	Value.	Q'ty.	Value.	Quantity.	Value.
THE FOREST—Con.		M.	8	M.	\$	M.	\$
Lumber-	Great Britain	1,088	19 506			1,088	18,506
Pickets	Australia	183	1,337			183	1,337
	B. Africa	61	528			61	528
	Chili	69	10 622			69	$\begin{array}{c} 10 \\ 622 \end{array}$
	Spanish Africa United States	58,574	66,267			58,574	66,267
	(D) ()						
	Total	59,976	87,270			59,976	87,270
		M. ft.		M. ft.		M. ft.	
Planks and boards		114,622	1,623,292	24	596		1,623,888
	Australia B. Africa	28,025 5,347	231,673 51,134			28,025 5,347	231,673 51,134
	B. E. Indies	3,036	25,803			3,036	25,803
	B. W. Indies	10,384	125,467			10,384	125,467
	B. Guiana	2,627	24,047			2,627	24,047
	Fiji Islands Hong Kong	39 83				39 83	$\frac{770}{1,262}$
	Newfoundland	288				288	3,935
	New Zealand	298	4,602			298	4,602
	Argentina	36,135				36,135	472,718
	Belgium	3,614 1,608				3,614 1,608	55,712 $19,002$
	Cape Verde Isl'd	223				223	2,613
	Chili	3,650	40,532			3,650	40,532
	China	8,596				8,596	91,089
	Cuba France	9,067 477	5.310			9,067 477	117,453 $5,310$
	F. W. Indies	72				72	1,200
	Germany	2,419				2,419	37,383
	Italy	1,889				424 1,889	8,290 $25,080$
	Japan Madeira	1,421	24,996			1,421	24,996
	Mexico	256	2,063			256	2,063
	Peru	1,086				1,086	9,715
	Philippines Porto Rico	1,593 3,329				1,593 3,329	15,258 38,971
	St. Pierre	1,291	15,12			1,291	15,126
	Spain	33	43:			33	439
	Spanish Africa	3,311	54,484 74,270			3,311 5,416	54,484 74,270
	Uruguay United States	5,416 683,423	9,365,302	91	1,262	683,514	9,366,564
	Total	934,082		115		934,197	12,570,849
Joists	United States	236	2,848			236	2,848
Scantling	Great Britain	21,167	195,013			21,167	195,013
0.1111	Australia	30	354			30	354
	B. Africa	5	64			5	64
	B. Guiana B. W. Indies	20 43	267 530			20 43	267 530
	Newfoundland	213	2,213			213	2,213
	Argentina	324	3,215			324	3,215
	Porto Rico	30	473			30	473
	Spanish Africa Uruguay	207 420	2,956 6,394			207 420	2,956 6,394
	United States	15,472	153,638			15,472	153,638
	Total	37,931	365,11.			37,931	365,117

ARTICLES EXPORTED.	Countries,	THE PRO		NOT THE	ods, Produce Nada.	TOTAL E	Exports.
		Quantity.	Value.	Qty.	Value.	Quantity.	Value.
THE FOREST—Con.		М.	s		\$	M.	\$
Lumber—Con. Shingles	Australia	30	60			30	60
buildies	British Guiana	: 12	19			12	19
	B. W. Indies Newfoundland	8,681 592	15,533 $1,275$			8,681 592	15,533 $1,275$
	CapeVerde Isl'ds	350	475			350	475
	ChinaCuba	60	102			60	$\frac{102}{5}$
	Cuba Dan. W. Indies.	2	5			$\hat{2}$	5
	Porto Rico, St. Pierre	359 1,575	$\frac{360}{1,702}$			$ \begin{array}{c} 359 \\ 1,575 \end{array} $	$\frac{360}{1,702}$
	United States	769,495	1,505,850			769,495	1,505,850
	Total	781,160	1,525,386	,		781,160	1,525,386
,	G . D	No	aw mad			No.	25 50
Shooks, box	Great Britain B. W. Indies	2,540,723 10,955	65,768 662			$\begin{array}{c} 2,540,723 \\ 10,955 \end{array}$	65,768 662
	Mexico	173,585	4,046			173,585	4,046
	Spanish Africa United States	975,470 139,200	24,824 2,130			975,470 $139,200$	$24,824 \\ 2,130$
	Total	3,839,933	97,430			3,839,933	97,430
Shooks, other	Great Britain		155,634				155,634
	British Africa B. W. Indies		862 $7,106$				862 7,106
	Newfoundland		195				195
			5,288 218			• • • • • • • • • •	5,288 218
	F. W. Indies		3,762				3,762
	Mexico		22,596 3,600		• • • • • • • • • • • • • • • • • • • •		22,596 $3,600$
	Porto Rico		660				660
			5,920		••••		5,920 9
	Uruguay		6,599				6,599
	United States		60,526				60,526
	Total		272,975				272,975
		M.				M.	
Staves, standard	Great Britain	140	712			140	712
	United States	352	2,399		• • • • • • •	352	2,399
	Total	492	3,111			492	3,111
Staves, other, and head-	C		07 470				07 410
ings	Great Britain British Guiana						67,412 96
	Newfoundland		3,152				3,152
	Cuba						1,066 140
	Greece		248				248
	St. Pierre United States		4,129 $221,693$				4,129 $221,693$
	Total		297,936				297,936

No. 3.—General Statement of Exports—Continued.

ARTICLES EXPORTED.	Countries.	THE PR	oods, oduce of NADA.	NOT THE	ods, Produce	TOTAL	Exports.
		Quantity.	Value.	Qty.	Value.	Quantity.	Value.
THE FOREST—Con.			\$		\$		\$
Lumber— All other lumber, N. E. S.	Great Britain British Africa B. W. Indies. British Guiana Newfoundland France. Germany. Mexico. Philippines		1,076 3,682 25 1,411 1,350				102,601 1,076 3,682 25 1,411 1,350 1,070 6,140
	Spain. St. Pierre. United States		225 2,358			• • • • • • • • • • • • • • • • • • • •	225 2,358 137,688
	Total		256,705		1,491		258,196
Match blocks	Great Britain British Africa Belgium Peru United States		1,419 920 27,395				1,090 1,419 920 27,395 1,777
	Total		32,601				32,601
Masts and spars	Anstralia B. W. Indies B. Guiana Newfoundland Cape Verde Islds. China Cuba Madeira Porto Rico. St. Pierre.	No. 6 330 94 159 40 5 52 30 2 133	$\begin{array}{c} 1,180 \\ 1,165 \\ 1,982 \\ 131 \\ 200 \\ 266 \\ 150 \end{array}$	No. 3	150	No. 6 330 94 162 40 5 52 30 2 135	146 1,180 1,165 2,132 31 200 266 150 3 1,165
	United States	1,116	1,777			1,116	1,777
Piling	B. W. Indies Newfoundland		165			1,972	8,315 600 270 165 207,444
	Total	• • • • • • • • • • • • • • • • • • • •	208,479				208,479
Poles, hop	United States		478				478
*	Great Britain Newfoundland St. Pierre United States		348 115 373 412				348 ·115 373 412
7	Total		1,248				1,248
telegraph	United States		73,748			•••••	73,748

11—ii—22

ARTICLES EXPORTED.	Countries.	GOO THE PRO CANA	DUCE OF	Goo NOT THE I OF CA	PRODUCE	TOTAL E	EXPORTS.
		Quantity.	Value.	Q'ty.	Value.	Quantity.	Value.
THE FOREST—Con.			\$		\$		\$
Poles, other	Great Britain B. E. Indies B. W. Indies		300 467				9,425 300 467
•	Germany Porto Rico Russia St. Pierre,		30 59 30 14				30 59 30 14
	United States Total		18,026 28,351		156 156		18,182
Posts, cedar, tamarac and other	St. Pierre		400				400
Outer				<i></i>			32,156
Shingle bolts of pine or cedar	United States	Cords.		Cords.		Cords.	88
Sleepers and railroad ties.	Great Britain B. W. Indies United States	No. 31,366 1,977 835,457	I3,408 445 168,345			No. 31,366 1,977 835,457	13,408 445 168,345
•	Total	868,800	182,198			868,800	182,198
Stave bolts	United States	Cords. 5,034	11,671	Cords.		Cords. 5,034	11,671
Timber square, viz.:— Ash	Great Britain France Spain	Tons. 3,027 13 25	·43,317 137 480			Tons. 3,027 13 25	43,317 137 480
	Total	3,065	43,934			3,065	43,934
Birch	Great Britain France United States	10,481 75 41	103,683 754 430		2,994	10,701 75 41	106,677 754 430
	Total	10,597	104,867	220	2,994	10,817	107,861
Elm	Great Britain France United States	13,014 79 24	246,025 1,780 448		43	13,016 79 24	246,068 1,780 448
	Total	13,117	248,253	2	43	13,119	248,296
Maple	Great Britain	266	3,000			266	3,000
Oak	Great Britain United States	15,221 89	354,759 1,193			15,280 99	$355,659 \\ 1,254$
	Total	15,310	355,952	69	961	15,379	356,913

A new cray, Evnoneur	Countries.	Goo FHE PRO CANA	DUCE OF		ods, Produce Nada.	TOTAL E	XPORTS.
ARTICLES EXPORTED.	OUTHIES.	Quantity.	Value.	Q'ty.	Value.	Quantity.	Value.
THE FOREST—Con.		Tons.	8	Tons.	\$	Tons.	\$
Pine. red	Great Britain	2,105 18	27,689 330			2,105 18	27,689
	Germany St. Pierre United States	144 13	2,700 175		28	144	330 2,700 203
	Total	2,280	30,894	1	28	2,281	30,922
Pine, white	Great Britain Belginn United States	46,446 252 988	906,747 6,750 10,298			46,446 252 988	906,747 6,750 10,298
	Total	47,686	923,795			47,686	923,795
All other	Great Britain Newfoundland France St. Pierre	2,344 42 24 132	41,156 431 247 1,184			2,344 42 24 132	41,156 431 247 1,184
	United States	$\frac{1,455}{3,997}$				3,997	13,866 56,884
Wood, blocks and other,							
for pulp	Great Britain United States		120,445 1,194,593				120,445 1,194,593
	Total		1,315,038				1,315,038
Other articles of the forest.	Great Britain Brit. W. Indies. Newfoundland		19,396 111 25				19,396 111 25
	Belgium Spanish Africa United States		640 150 5,357		772		640 150 6,129
	Total		25,679		772		26,451
ANIMALS AND THEIR PRODUCE.		No.		No.		No.	
Animals— Horses, one year old or less	Newfoundland	1	50			1	50
	United States Total	45	3,124				5,874
Orion one		40			2,100		0,024
oldover one year	Great Britain British Africa British Guiana	4,508 5,988 4	435,155 651,300 450			4,508 5,988 4	435,155 651,300 450
	B. W. Indies Newfoundland Belgium	150 149 7	13,745 10,885 490			150 149 7	13,745 10,885 490
	St. Pierre United States	1,834	341,924		304,505	1	50 646,429
	Total	12,641	1,453,999	-	304,505	14,498	1,758,504

ARTICLES EXPORTED.	COUNTRIES.	GOO THE PRO CAN		GOO NOT THE OF CA	PRODUCE	TOTAL F	Exports.
		Quantity.	Value.	Q'ty.	Value.	Quantity.	Value.
ANIMALS, ETC.—Con.		No.	\$	No.	\$	No.	\$
Animal— Cattle, one year old or less	Newfoundland St. Pierre United States	3 2 199 10,124	150 33 619 124,497		,	3 2 199 10,124	150 33 619 124,497
	Total	10,328	125,299			10,328	125,299
n over one year	Great Britain B. W. Indies Newfoundland Belgium China France. St. Pierre United States	148,924 45 2,265 402 6 36 848 21,619	9,742,588 2,677 80,734 28,140 382 2,520 18,112 663,367		35,811	148,924 45 2,265 402 6 36 848 21,838	9,742,588 2,677 80,734 28,140 382 2,529 18,112 699,178
	Total	174,145	10,538,520	219	35,811	174,364	10,574,331
Swine	British Guiana B. W. Indies Newfoundland St. Pierre United States	1 10 64 313 5,390 	20 67 238 2,238 81,456 84,019	8	60	1 10 64 313 5,398	20 67 238 2,238 81,516 84,079
Sheep, one year old or less	Great Britain Newfoundland United States	22,468 305 234,719	95,281 896 803,701			22,468 305 234,719	95,281 896 803,701
	Total	257,492	899,878			257,492	899,878
Sheep, over one year old	Great Britain B. Guiana B. W. Indies Newfoundland Belgium France St. Pierre United States	70,266 13 1,649 3,217 750 1,525 2,818 10,713	82 13,657 12,027 4,500 10,450 7,686		13,245	70,266 13 1,649 3,217 750 1,525 2,818 11,165	430,055 82 13,657 12,027 4,500 10,450 7,686 118,436
	Total	90,951	583,648	452	13,245	91,403	596,893
Poultry	Great Britain B. W. Indies Newfoundland St. Pierre United States		2,046 1,433 69 2,499 32,639		382		2,046 1,433 69 2,499 33,021
	Total		38,686		382		39,068
	•	1					

ARTICLES EXPORTED.	Countries.	THE PRO	ODS, DUCE OF ADA.	NOT THE	ODS, PRODUCE	TOTAL F	Exports.
		Quantity.	Value.	Q'ty.	Value.	Quantity.	Value.
ANIMALS, ETC.—Con.			\$		\$		\$
Other	Australia Newfoun lland United States		79 20 11,791		11,050		79 20 22,841
	Total		11,890		11,050		22,940
	٠	Cwt.		Cwt.		Cwt.	
Bones	Great Britain United States	18 53,359	58 29,483			18 53,359	58 29,483
	Total	53,377	29,541			53,377	29,541
		Lbs.		Lbs.		Lbs.	
Butter	Great Britain	26,846,205 1,000				1,000	5,465,495 260
	B. Africa B. Guiana B. W. Indies Brit. poss. other.	48 25,800 303,468 996	6,796 71,816			25,800 303,468 996	6,796 71,816 284
	Newfoundland Brazil China	250,280 5,538 304	47,066 1,608 78			250,280 5,538 304	47,066 1,608 78
	Cuba	865 7,657 10,256	2,040			865 7,657 10,256	243 1,581 2,040
	Germany Japan St. Pierre U. S. of Col	350 4,606 149,085 340	1,013 27,102 92	45	9	350 4.606 149,130 340	101 1,013 27,111 92
	United States	249,180 27,855,978	41,149 5,660.541	$\frac{1,552}{33,929}$	6,609	250,732	41,554
Cheese	Great Britain	200 392,350				202,318,879	19,803,877
	Australia. B. Africa B. E. Indies	24,873 8,627 194	868 60			24,873 8,627 194	6,862 868 60
	B. W. Indies B. Guiana Brit. poss, other. Newfoundland	160,752 14,744 7,023 217,276	1,833 746			160,752 14,744 7,023 217,276	18,542 1,833 746 20,100
	New Zealand China	5,793 2,976	216 1,409 350			5,793 2,976	216 1,409 350
	Dan. W. Indies. Dutch W. Indies Germany	2,854 4,851 12,216	332 538 1,179			2,854 4,851 12,216	332 538 1,179
	St. Pierre United States	3,527 1,233 86,502	821 158 12,038	809	143	3,527 1,233 87,311	821 158 12.181
	Total	200,946,401	19,686,291	1,927,338	183,781	202873,739	19,870,072

				1	1		
ARTICLES EXPORTED.	Countries.	GOO THE PRO CANA	DUCE OF	GOO NOT THE I	PRODUCE	Total E	XPORTS.
		Quantity.	Value.	Q'ty.	Value.	Quantity.	Value.
ANIMALS, ETC.—Con.		Doz.	8	Doz.		Doz,	\$
Eggs	Great Britain B. W. Iudies Newfoundland St. Pierre United States	11,353,825 7,828 13,335 22,685 237,435	1,691,024 1,289 2,092 3,073 35,764		2,899	11,353,825 7,828 13,335 22,685 242,082	1,691,024 1,289 2,092 3,073 38,663
	Total	11,635,108	1,733,242	4,647	2,899	11,639,755	1,736,141
Furs—Dressed	Great Britain Germany United States		15,996 174 5,270		109		16,996 283 6,284
	Total		21,440		2,123		23,563
" Undressed	Great Britain Newfoundland Belgium France Germany Russia United States		1,114,533 2,882 5,297 3,636 1,062 648,028				1,116,775 2,882 150 5,297 3,636 1,062 663,057
•	Total		1,775,438		17,421		1,792,859
Grease and grease scraps	Great Britain B. W. Indies Newfoundland United States	Lbs. 104,348 950 450 80,393	4,804 45 34 6,036	50	2 21	Lbs. 104,348 950 500 81,193	4,804 45 36 6,057
	Total	186,141	10,919	850	23	186,991	10,942
Glue stock	Great Britain United States		2,425 15,274		305	, , , , , , , , , , , , , , , , , , , ,	2,425 15,579
	Total		17,699		305		18,004
Hair	Great Britain Germany United States		15,664 317 44,420		4,078		15,664 317 48,498
	Total		60,401		4,078		64,479
Hides and skins, other than fur	Great Britain Newfoundland Germany United States		32,541 2,185 1,000 1,623,469		34,046		$\begin{array}{c} 32,541 \\ 2,185 \\ 1,000 \\ 1,657,515 \end{array}$
-	Total		1,659,195		34,046		1,693,241
Horns and hoofs	Great Britain United States		5,924				59 5,924
	Total		5,983				5,983

No. 3.—General Statement of Exports—Continued.

	1					1	
ARTICLES EXPORTED.	Countries.	THE PRO	ODS, DDUCE OF ADA.	NOT THE	ODS, PRODUCE	TOTAL]	Exports.
		Quantity.	Value.	Q'ty.	Value.	Quantity.	Value.
ANIMALS, ETC.—Con.		Lbs.	ş	Lbs.	\$	Lbs.	\$
Honey	Great Britain Newfoundland United States	6,192 125 9,386	13		560	6,192 125 14,786	601 13 1,490
	Total	15,703	1,544	5,400	560	21,103	2,104
Lard	Great Britain B. W. Indies	167,980 116 60				167,980 116	12,531 13
	British Guiana Newfoundland Belgium United States	652 150,168 100	9,550 10	2,253	154 6,220	2,905 150,168 56,901	8 228 9,550 6,230
	Total	319,076	22,186				28,560
Meats, viz.: Bacon	Great Britain B. W. Indies British Guiana Newfoundland Cuba United States		12,119,342 1,273 18 240 33 42,047			105,484,006 5,427 124 2,010 210 353,522	12,119,342 1,273 18 240 33 42,599
	Total	105,841,366	12,162,953			105,845,299	
Beef	Great Britain B. W. Indies British Guiana Newfoundland St. Pierre United States	4,047,657 6,850 312 219,270 33,529 19,795	395,294 373 22 14,406 2,103 1,897	19,700 1,567 121,020 999 195	6,195	8,417 312	396,279 459 22 20,601 2,184 1,928
	Total	4,327,413	414,095	143,481	7,378	4,470,894	421,473
Hams	Great Britain B. W. Indies British Guiana Hong Kong Newfoundland United States	2,109,076 1,924 298 770 3,306 23,309	237,306 262 43 115 308 2,806	245		2,109,076 1,924 298 770 3,551 26,963	237,306 262 43 115 336 3,423
	Total	2,138,683	240,840	3,899	645	2,142,582	241,485
" Mutton	Great Britain Newfoundland St. Pierre United States	29,900 41,262 2,554 9,107	2,460 2,497 173 1,005			29,900 41,262 2,554 9,107	2,460 2,497 173 1,005
	Total	82,823	6,135			82,823	6,135
п Pork	Great Britain B. W. Indies B. Guiana Newfoundland Denmark St. Pierre United States	101,517 67,346 10,100 405,850 1,470 30,531 6,101	8,503 3,625 671 38,111 144 2,352 664	1,400 200 149,000 6,300 1,000	116 16 14,126 493 75	101,517 68,746 10,300 554,850 1,470 36,831 7,101	8,503 3,741 687 52,237 144 2,845 739
	Total	622,915	54,070	157,900	14,826	780,815	68,896

ARTICLES EXPORTED.	Countries.	THE PRO	DDS, DDUCE OF ADA.	NOT THE	ods, Produce	TOTAL H	Exports.
		Quantity.	Value.	Q'ty.	Value.	Quantity.	Value.
ANIMALS, ETC.—Con.			\$		\$		\$
Meats, poultry, dressed or undressed	Great Britain		216,503				216,503
tillulesseu	B. Africa		525				525
	B. W. Indies Newfoundland		642 11,838			•••••	642 $11,838$
	St. Pierre		1,053				1,053
	United States		7,486		128		7,614
	Total		238,047		128		238,175
Game, dressed or undressed	Great Britain Newfoundland United States	* * * * * * * * * * * * * * * * * * * *	1,068 15 856				1,068 15 856
	Total		1,939				1,939
		Lbs.		Lbs.		The	
Tongues	Great Britain	18,391	1,702	1408.		Lbs. 18,391	1,702
	B. W. Indies B. Guiana	625 40	58 4	40		625	58
	Newfoundland	198	22	40	5	80 198	$\frac{9}{22}$
	Total	19,254	1,786	40	5	19,294	1,791
" Canned	Great Britain B. Africa	8,466,293 $148,253$	855,895 22,450			8,466,293	855,895
	B. W. Indies	15,575	1,759	70	7	148,253 15,645	22,450 1,766
	B. Guiana Newfoundland	250	12		6	250	12
	Cuba	$2,013 \\ 240$	190 40	44	0	$2,057 \ 240$	196 40
	Germany	715	151			715	151
	St. Pierre United States	250 11,327	1,071	5,950	600	$\frac{250}{17,227}$	$10 \\ 1,671$
	Total	8,644,916	881,578	6,014	613	8,650,930	.882,191
1							
All other, N.E.S	Great Britain	1,403,736 $10,463$	103,971			1,403,736	103,971
	B. Africa	8,463	1,492			10,463 8,463	$3,400 \\ 1,492$
	B. W. Indies B. Guiana	11,625 50	914 5	180	9	11,805 50	923
	Newfoundland	11,836	1,336	360	60	12,196	1,396
	Cent. Am. States Cuba	300 600	30 45			300 600	30 45
	Germany	3,895	500			3,895	500
	Japan St. Pierre	$\frac{437}{3,220}$	70 252			437 3,220	$\frac{70}{252}$
	U.S. of Colombia	1,200	36			1,200	36
	United States	138,545	8,577	120,925	15,278	259,470	23,855
	Total	1,594,370	120,628	121,465	15,347	1,715,835	135.975
		Calla		Galla		Calla	
Oil—Lard	Newfoundland	Galls. 44,929	4,492	Galls.	,	Galls. 44,929	4,492
Neat's foot and other animal, N.E.S	United States			177	118	177	, 118

No. 3.—General Statement of Exports—Continued.

ARTICLES EXPORTED.	COUNTRIES.	THE PRO	ODS, ODUCE OF ADA.	NOT THE	ods, Produce anada.	TOTAL 1	Exports.
		Quantity.	Value.	Q'ty.	Value.	Quantity.	Value.
ANIMALS, ETC.—Con.		No.	s	No.	8	No.	\$
Sheep pelts	Newfoundland United States	119,040				119,040	36,847
	Total	119,046	36,850			119,046	36,850
Tails	United States		1,156				1,156
Tallow	Great Britain B. Guiana Newfoundland St. Pierre United States	Lbs. 169,346 12,008 14,230 17,657 10,637	8,597 551 636 972 408		20	Lbs. 169,346 12,008 14,230 17,657 10,762	8,597 551 636 972 428
	Total	223,878	11,164	125	20	224,003	11,184
Wool	Great Britain Newfoundland St. Pierre United States	81,963 5,042 400 1,885,367	12,575 1,000 68 288,406		196	81,963 5,042 400 1,886,367	12,575 1,000 68 288,602
	Total	1,972,772	302,049	1,000	196	1,973,772	302,245
Other articles	Great Britain Australia B. Africa B. W. Indies		34,811				49,732 14,159 34,811 263
	Hong Kong Newfoundland Belgium China						18,413 348 275 10,924
•	Cuba	• • • • • • • • •	2,001 4 300 8,761				2,001 4 300 8,761
			2,422 225 6,705				2,422 225 6,705 113,644
AGRICULTURAL PRODUCTS.	Total				3,093		262,987
Balsam	United States		1,558				1,558
		Galls.				Galls.	
Cider	Great Britain B. W. Indies United States	2,550 12 40	382 3 10			2,550 12 40	382 3 10
	. Total	2,602	395			2,602	395
		Cwt.				Cwt.	
Flax	United States	14,645	143,531			14,645	143,531

No. 3.—General Statement of Exports—Continued.

ARTICLES EXPORTED.	Countries.	Goo THE PRO CAN.	DUCE OF		DDS, PRODUCE NADA.	TOTAL E	Exports.
INTONO DATONIO		Quantity.	Value.	Q'ty.	Value.	Quantity.	Value.
AGRICULTURAL PRO-		Lbs.	\$	Lbs.	s	Lbs.	\$
Fruit, viz.— Apples, dried	Great Britain	120,390	8,009			120,390	8,009
	B. Africa B. W. Indies	510 500 850	35 39 66			510 500 850	35 39 66
	Newfoundland Belgium Bolivia	2,864 61,500 880	101 3,342 44			2,864 61,500 880	101 3,342 44
	France Germany Holland	24,000 787,224 635,462	1,700 62,382 23,615			$24,000 \\ 787,224$	$\begin{array}{c} 1,700 \\ 62,382 \\ 23,615 \end{array}$
	United States	51,780	2,870	3,000		635,462 54,780	3,020
	Total	1,685,960 Brls.	102,203	3,000 Brls.		1,688,960 Brls.	102,353
Green or ripe	Great Britain B. Guiana	490,338 56	1,495,107 245	160	400	490,498 56	1,495,507 245
	B. W. Indies Newfoundland Belgium	1,163 6,865 34	3,697 $16,801$ 107			1,163 6,865 34	3,697 $16,801$ 107
	China Cuba Germany	2 245 23	11 590 116			2 245 23	11 590 116
	Japan Porto Rico	10	6 35			1 10	6 35
	St. Pierre United States	316 17,162	745 49,348	19	114	316 17,181	745 49,462
D ' () ()	Total	516,215	1,566,808	179	514	516,394	1,567,322
Berries of all kinds	Great Britain B. W. Indies Newfoundland		17 23 65				$\begin{array}{c} 17 \\ 23 \\ 65 \end{array}$
	St. Pierre United States		83,893		458		84,351
	Total		84,010		458		84,468
Canned or preserved	Great Britain B. Africa		120,608 286				120,608 286
	B. W. Indies Newfoundland		80 1,567 3,090				80 1,567 3,090
	Germany St. Pierre United States		2,582 13		272		2,582 13 15,018
	Total		$-\frac{14,746}{142,972}$		272		143,244
All other, N.E.S	Great Britain		9,612		1,583		11,195
	B. W. Indies Newfoundland		66 6,014		. 22 765		88 6,779 1,150
	Holland St. Pierre		1,150 1,501 196		467		1,501 663
	United States		7,772		39,334		47,106
	Total		26,311		42,171		68,482

ARTICLES EXPORTED.	Countries.	Goo THE PRO CAN.	DUCE OF	NOT THE	DDS, Produce NADA.	TOTAL E	XPORTS.
		Quantity.	Value.	Q'ty.	Value.	Quantity.	Value.
AGRICULTURAL PRO- DUCTS—Con.		Bush.	\$	Bush.	\$	Bush.	\$
Grain and products of, viz. Barley	Great Britain B. Africa B. W. Indies Newfoundland Belgium Italy United States Total	345,936 1,695 25 12 78,961 13,027 17,461 457,117	10 41,648 6,174			345,986 1,695 25 12 78,961 13,027 17,461 457,117	172,028 1,817 23 10 41,648 6,174 9,499 231,199
Beans,	Great Britain Australia B. W. Indies Newfoundland Belgium Cuba Dan. W. Indies. Dutch W. Indies. France French W. Indies Germany St. Pierre United States	7,690 2,729 1,200 1,335 1,573 1,283 42 36 10,779 3,359 522 9	2,814 1,639 1,987 1,985 2,059 72 68 13,774 5,326 678			7,690 2,729 1,200 1,335 1,573 1,283 42 36 10,779 3,359 522 9	9,477 2,814 1,639 1,987 1,985 2,059 72 68 13,774 5,326 678 13
	Total	154,131	225,813			154,131	225,813
Buckwheat	Great Britain. Belgium. Germany. Holland Italy. United States Total	147,620 47,727 101,190 7,146 6,734 4,133 314,550	28,328 58,463 4,037 3,454			147,620 47,727 101,190 7,146 6,734 4,133 314,550	79,094 28,328 58,463 4,037 3,454 2,141 175,517
Indian corn	Great Britain B. Africa B. W. Indies Newfoundland Belgium France Germany St. Pierre United States	193,376 1,616 1,203 1,494 2,987	1,352 895 829 1,742 45 1,730	90 52,982 16,853 196,531	60 45 26,491 8,427 97,963	1,616 1,301 1,584 55,969 16,853 196,531 85 3,072	1,148,060 1,352 955 874 28,233 8,427 97,963 1,880
	Total	203,633	118,563	2,487,115	1,169,226	2,690,748	1,287,789
canned	Great Britain B. Africa United States		822 18 660				822 18 660
	Total		1,500				1,500

ARTICLES EXPORTED.	Countries.	THE PRO			DDS, PRODUCE NADA.	TOTAL E	XPORTS.
•		Quantity.	Value.	Q'ty.	Value.	Quantity.	Value.
AGRICULTURAL PRO- DUCTS—Con.		Bush.	\$	Bush.	\$	Bush.	\$
Oats	Great Britain B. Africa B. W. Indies British Guiana Newfoundland Belgium Danish W. Indies Dutch W. Indies France. Germany Italy St. Pierre. United States	3,544,674 642,810 371,254 53,233 103,370 113,746 6 20 60,569 3,360 137,081	297,988 164,287 24,958 42,580 42,799 3 10	9,441 18,741 29,926	2,832 7,896 10,175	642,810 371,254 53,233 103,370 123,187 6 20 18,741 29,926 60,569 3,360	1,431,179 297,988 164,287 24,953 42,580 45,631 10 7,896 10,175 16,316 1,538 62,322
	Total	5,030,123	2,052,559	156,990	52,324	5,187,113	2,104,883
Pease, whole	Great Britain	1,366,292 972 32,141 38,855 20,532 107,859 1,335 28 27 28,417 107,024 1,000 100,948	732 31,613 36,581 18,356 94,829 1,232 33 32 53,292 94,448	2,024	1,822	972 32,141 38,855	1,112,814 732 31,613 36,581 20,178 94,829 1,232 22 53,292 94,448 700 145,102
	Total	1,805,430	1,582,764	12,024	8,822	1,817,454	1,591,586
u split	Great Britain Australia. B. W. Indies B. Africa. B. Guiana Newfoundland Belgium Danish W. Indies Dutch W. Indies Germany U.S. of Colombia United States	48 5,420	669 46,637 10,624 27,462 94 1,387 67 52 6,120			92,527 560 40,299 9,273 26,423 79 1,636 60 48 5,420 96 19,928	104,776 669 46,637 10,624 27,462 94 1,387 67 52 6,120 142 24,924
- 2 1	Total	196,349	222,954			196,349	222,954
Rye	Great Britain Belgium Germany Holland United States.	377,913 12,984 8,375	7,790 5,025	8,500 38,212	5,100	21,484	443,225 12,890 22,927 5,025 6
	Total	399,280	240,290	404,733	243,783	804,013	484,073

ARTICLES EXPORTED.	Countries.	THE PRO	DUCE OF	NOT THE	ods Produce Nada.	TOTAL E	Exports.
		Quantity.	Value.	Q'ty.	Value.	Quantity.	Value.
AGRICULTURAL PRODUCTS—Con.		Bush.	s	Bush.	\$	Bush.	\$
Wheat	Great Britain B. W. Indies	25,244,489 6	18,024,257 6	8,127,387	6,077,853	33,371,876 6	24,102,110
	Newfoundland Belgium France Germany Holland Italy.	586,861 195,280 8,000 6,603 61,199 15,088	153,586 6,800 4,425 41,456	1,024,533		1,737,376 221,672 1,032,533 6,603 61,199 15,088	1,324,197 174,700 754,042 4,425 41,456 9,161
	Total	26,117,530	18,688,092	10,328,827	7,722,009	36,446,357	26,410,101
Other grain	Great Britain B. Africa Newfoundland United States	10,888 1,860 100 19,191	1,315			10,888 1,860 100 19,191	8,854 1,315 60 5,756
	Total	32,039	15,985			32,039	15,985
		Cwt.		Cwt.		Cwt.	
Bran	Great Britain British Africa B. W. Indies British Guiana Newfoundland Denmark St. Pierre United States	80,074 6,514 11,450 390 4,699 13,120 20 267,329	5,669 9,380 607 4,655 7,684 24		30	80,074 6,514 11,450 390 4,699 13,120 20 267,334	61,920 5,669 9,380 607; 4,635 7,684 24 147,239
	Total	383,596	237,148	5	30	383,601	237,178.
		Brls.		Brls.		Brls.	
Flour of wheat	Great Britain Australia British Africa B. W. Indies British Guiana Fiji Islands Newfoundland	648,199 69,118 85,913 36,775 7,918 39 218,458	231,636 375,636 123,315 25,008 95	20		648,199 69,118 85,913 36,775 7,918	2,290,056: 231,636: 375,636: 123,315: 25,008: 182: 252:215
	Brazil	550 1,015 204 1,201	1,887 3,288 525			218,458 550 1,015 204 1,201	\$52,315 1,887 3,288 525 3,855
	French W. I Holland. St. Pierre. United States	4,132 182 2,459 10,485	14,707 599 8,473		198	4,132 182 2,459 10,510	14,707 599 8,473 37,653
	'Total	1,086,648	3,968,850	45	285	1,086,693	3,969,135
Flour of rye	Great Britain	2,906	9,821			2,906	9,821

ARTICLES EXPORTED.	Countries.	Goo THE PRO CANA	DUCE OF	Goo NOT THE OF CA		TOTAL E	XPORTS.
•		Quantity.	Value.	Q'ty.	Value.	Quantity.	Value.
AGRICULTURAL PRODUCTS—Con.		Brls.	\$	Brls.	S	Brls.	\$
Indian meal	British Guiana B. W. Indies Newfoundland St. Pierre	134 955 337 25	499 2,802 986 82			134 955 337 25	499 2,802 986 82
	Total	1,451	4,369			1,451	4,369
Oatmeal	Great Britain Australia. British Africa British Guiana	87,936 20 150 3	329,042 80 725 15			87,936 20 150 3	329,042 80 725 15
	B. W. Indies Newfoundland Denmark Germany. St. Pierre United States	58 1,509 1,179 430 2 419	288 $5,236$ $4,776$ $1,720$ 8 $2,442$			58 1,509 1,179 430 2 419	288 5,236 4,776 1,720 8 2,442
	Total	91,706	344,332			91,706	344,332
Meal, all other	Great Britain British Africa British Guiana B. W. Indies Newfoundland. Belgium St. Pierre United States Total	150 213 777 126 31 5,253	29,496 2,044 405 494 2,140 296 100 6,593 41,568	33	15 541	126 31 5,286	29,496 2,044 405 494 2,155 296 100 7,134 42,124
Hay		Tons. 212,145 141,712 2,384 75 978 1,956	1,702,538 2,095,201 22,390 1,083 10,137 18,386	Tons.	366	Tons. 212,196 141,712 2,384 75 978 1,956	1,702,904 2,095,201 22,390 1,083 10,137 18,3%6 100
	France Germany St. Pierre. United States. Total.	1,274	13,290 13,641		1,547		26,136 13,290 13,641 7,809 504,247 4,415,324
Hops:	. Great Britain Newfoundland United States	Lbs. 75,035 1,957 2	17,613 206 1		79 1,090		17,613 285 1,091
	Total	76,994	17,820	5,770	1,169	82,764	18,989

No. 3.—General Statement of Exports—Continued.

ARTICLES EXPORTED.	Countries.	THE PRO	DUCE OF	GOO NOT THE	PRODUCE	TOTAL E	XPORTS.
TIMIONE THE ON A		Quantity.	Value.	Q'ty.	Value.	Quantity.	Value.
AGRICULTURAL PRO-		Bush.	8	Bush.	\$	Bush.	\$
Malt	Newfoundland United States	5,980 145	5,590 116			5,980 145	5,590 116
	Total	6,125	5,706			6,125	5,706
		Lbs.		Lbs.		Lbs.	
Maple sugar	Great Britain B. W. Indies	11,820 10	1			11,820 10	1,108
	Newfoundland France United States	272 8 1,194,518	$ \begin{array}{c} 22 \\ 1 \\ 89,892 \end{array} $			272 8 1,194,518	22 1 89,892
	Total	1,206,628				1,206,628	91,024
		Galls.		Galls-		Galls.	
п Syrup	. Great Britain Newfoundland	492 2 1				492	425 2
	France United States	926	861			926	861
	Total	1,421	1,289		******	1,421	1,289
Nuts	Newfoundland	Lbs. 200	10	Lbs. 2,900	212	Lbs. 3,100	222
111105	United States	11,380	909	12,408	924	23,788	1,833
	Total		919		1,136		2,655
Seeds-Clover		Bush. 90,614			9,394	Bush. 92,222	629,850
	Australia Newfoundland. New Zealand	400 2 5,936	16		1,217	400 2 6,121	2,288 16 $40,705$
	Belgium Denmark France	2,181 4,029 530	31,257			2,181 4,029 530	15,211 31,257 3,843
	Germany Holland United States	31,772 270 57,091	209,974 2,183	650	3,519	32,422 270	213,493 2,183 276,962
	Total	192,825			14,130	57,091 195,268	1,215,808
121	Court Builtai			115.1.0	150 50		150.50
Flax	Great Britain Belgium France. Germany.			115,146 113,379 25,129 337,687	170,069 37,694 506,532	113,379 25,129 337,687	172,721 170,069 37,694 506,532
	Holland United States	868	963	83,992	125,988	83,992	125,988 963
	Total	868	963	675,333	1,013,004	676,201	1,013,967

ARTICLES EXPORTED.	Countries.	Goods THE PRODUCE OF CANADA.		GOODS NOT THE PRODUCE OF CANADA.		Total Exports.	
		Quantity.	Value.	Q'ty.	Value.	Quantity.	Value.
AGRICULTURAL PRODUCTS—Con.		Bush.	\$	Bush.	\$	Bush.	\$
Seeds— Grass	Great Britain Newfoundland New Zealand Belgium France Germany Holland United States	2,814 98 320 520 480 7,091 958 95,484	313 350	86	47	2,814 98 320 520 480 7,091 958 95,570	2,601 79 313 350 319 9,849 1,097 73,632
	Total	107,765	88,193	86	47	107,851	88,240
All other			956 37 15 1 17,479		16 4 1,270		956 53 15 5 18,749
	Total		18,488		1,290		19,778
Straw	Great Britain B. W. Indies Newfoundland Cuba United States	Tons. 240 218 9 24 2,716	923 719 91 120 10,016	Tons.		Tons. 240 218 9 24 2,716	923 719 91 120 10,016
	Total	3,207	11,869			3,207	11,869
Tobacco, Leaf	Great Britain Belgium Germany Holland United States	2,480 2,880 1,625	100 288 859	Lbs. 10,157 283 200,050	2,540 16 102,182	Lbs. 10,157 2,480 283 2,880 201,675	2,540 100 16 288 103,041
	Total	6,985	1,247	210,490	104,738	217,475	105,985
Trees, shrubs and plants	Great Britain Newfoundland Hawaii St. Pierre United States		729 497 32 7 4,559		122		729 497 32 7 4,681
	Total		5,824		122		5,946
Vegetables, canned or preserved			23,829 111 9,295 2,074 49 229 7 176 301 73,963				23,829 111 9,295 2,074 49 229 7 176 301 80,442
	Total		110,034		6,479		116,513

No. 3.—General Statement of Exports—Continued.

ARTICLES IMPORTED.	Countries.	THE PRO	DDS, DDUCE OF ADA.	NOT THE	ODS, PRODUCE	TOTAL E	Exports.
ARTICLES INICALED.	OUNTIME	Quantity.	Value.	Q'ty.	Value.	Quantity.	Value.
AGRICULTURAL PRODUCTS—Con.		Bush.	s	Bush.	\$	Bush.	\$
Vegetables— Potatoes	B. W. Indies British Guiana Hong Kong Newfoundland Cuba Dan. W. Indies Dutch W. Indies. Nor'y & Sweden. Porto Rico Portug'se Africa.	104,601 49,907 284 25,905 307,986 30 50 10 12,074 2,807	231,106 20 39 4			104,601 49,907 284 25,905 307,986 30 50 112,074 2,807	70,643 34,328 154 7,584 231,106 20 39 4 8,761 2,412
	St. Pierre U.S. of Colombia United States	18,074 683 808,041	5,716		1,579	18,074 683 811,143	5,716 468 328,625
	Total	1,330,452	688,281	3,102	1,579	1,333,554	689,860
Turnips	B. W. Indies British Guiana Newfoundland St. Pierre United States	3,223 1,386 3,205 3,496 1,133,968	1,615 450 496 631 110,515			3,223 1,386 3,205 3,496 1,133,968	1,615 450 496 631 110,515
	Total	1,145,278	113,707	• • • • • • • •		1,145,278	113,707
All other vegetables	Great Britain British Africa British Guiana B. W. Indies Hong Kong Newfoundland Dan. W. Indies St. Pierre United States		203 310 63 2,650 100 4,772 6 920 73,454		5 91 839		203 310 63 2,798 10 4,777 6 1,011 74,293
	Total		82,388		1,083		83,471
Vines, grape and other	United States		529		••••		529
Other articles	Great Britain Australia B. W. Indies Newfoundland Belgium France Germany Holland St. Pierre United States		2,341 67 61 · 91 · 1,112 3,205 11,293 4,486 · · · · · · · · · · · · · · · · · · ·		7		2,341 67 61 98 1,112 3,205 11,293 4,486 14 49,394
	Total		70,206		1,865		72,071

ARTICLES EXPORTED.	Countries.	GOO THE PRO CAN.		NOT THE	DDS, PRODUCE NADA.	TOTAL E	Exports.
		Quantity.	Value.	Q'ty.	Value.	Quantity.	Value.
MANUFACTURES.		Lbs.	\$		\$	Lbs.	\$
Acid, sulphuric	Newfoundland United States	360 82,915	1,038			360 82,915	1,038
	Total	83,275	1,044			83,275	1,044
Agricultural implements.	Great Britain. Australia British Africa. B. W. Indies Newfoundland. New Zealand. Argentina Austria Hungary Chili Cuba Denmark France. French Africa Germany Hawaii. Holland Italy. Japan Norway and Sweden. Roumania Russia. Spain. Turkey. Uruguay. United States.		6,265 25 1,222 46,949 38,731 760 764 12,545 237,729 225 340,953 30,360 7,961 10 6,310 12,952 32,955 32,44 350				378, 229 635,601 6, 265 2,5 1, 222 46, 949 38, 731 760 764 125 12, 545 237, 729 340, 953 30, 360 7, 961 10 6, 310 12, 952 32, 955 324 350 5, 708 23, 742
Books, pamphlets, maps,	Total		1,814,730		6,070		1,820,800
&c	Great Britain Australia British Africa B. E. Indies B. W. Indies British Guiana Hong Kong Newfoundland New Zealand Austria Hungary Belgium Chili China Cuba		4,893 499 411 3,552 233 454 6,606 655 23 540 233		644 492		26,400 4,893 499 411 4,196 233 454 7,998 655 23 615 233 1,312 685 208

No. 3.—General Statement of Exports—Continued.

ARTICLES EXPORTED.	Countries.	GOO THE PRO CANA	DUCE OF	GOO NOT THE OF CA	PRODUCE	TOTAL E	XPORTS.
ARTICLES HATCHED.		Quantity.	Value.	Q'ty.	Value.	Quantity.	Value.
MANUFACTURES—Con.		Cwt.	\$	Cwt.	. \$	Cwt.	\$
Biscuits and bread	Great Britain British Africa British Guiana B. W. Indies Newfoundland Cuba Dan. W. Indies. Dutch W. Indies.	19 63 171 1,480 873 1 1	127 571 1,082 11,200 8,609 20			19 63 171 1,480 873 1	127 571 1,082 11,200 8,609 20
	Dutch W. Indies Dutch Guiana St. Pierre United States	6 107 633	18 59 758 6,793		934	2 6 107 670	18 59 758 7,727
	Total	3,356	29,243	37	934	3,393	30,177
		M.		M.		М.	
Bricks	Great Britain B. W. Indies Newfoundland United States	9 5 27 628	178 30 272 5,101		45 3,166	9 5 29 730	178 30 317 8,267
	Total	669	5,581	104	3,211	773	8,792
Buttons	United States				202		202
Candles	United States	Lbs. 240	60	Lbs. 765	91	Lbs. 1,005	151
		No.		No.		No.	
Carriages	Great Britain Australia British Africa	17 4 32	2,010 350 3,487		5,000	19 4 32	7,010 350 3,487
	B. E. Indies B. W. Indies Newfoundland New Zealand France	1 10 52 8 4	100 980 2,340 750			1 10 52 8 4	100 980 2,340 750
	United States	116	600 6,715	23	2,165	139	8,880
	Total	244	17,332	25	7,165	269	24,497
parts of	Great Britain Australia British Africa B. E. Indies B. W. Indies Newfoundland New Zealand United States		4,993 1,910 75 617 2,270 207				13,770 5,163 1,910 75 617 2,270 207
	United States		3,228		236	* * * * * / * * * * *	3,464

ARTICLES EXPORTED.	Countries.	THE PRO	DUCE OF		DDS, PRODUCE NADA.	Total E	XPORTS.
ANTONIA DATONIADA		Quantity.	Value.	Q'ty.	Value.	Quantity.	Value.
MANUFACTURES—Con.		No.	\$	No.	S	No.	\$
Carts	Great Britain	47				47	2,009
	British Africa B. W. Indies	$\begin{bmatrix} 8 \\ 2 \end{bmatrix}$	374 60			8 2	374 60
	Newfoundland	2	60			2	60
	New Zealand Argentina	185 24	4,710 456			$ \begin{array}{c c} 185 \\ 24 \end{array} $	4,710 456
	St. Pierre	6	240			6	240
	United States	32	1,113	121	6,893	153	8,006
	Total	306	9,022	121	6,893	. 427	15,915
Wagong	Great Britain	20	4,950			20	1.050
Wagons	British Africa	4	278			4	4,950 278
	B. W. Indies Newfoundland	8 5	490 241			8	490
	Cuba	1	35			5 1	$\frac{241}{35}$
	Hawaii	$\frac{2}{1}$	185			2	185
	Iceland United States	71	$\frac{140}{2,766}$	38	2,479	109	$ \begin{array}{r} 140 \\ 5,245 \end{array} $
	Total	112	9,085			150	11,564
Bicycles	Great Britain	1,202	38,415	4	149	1,206	38,564
Diej Glebittititititititititi	Australia	5,859	187,474			5,859	187,474
	British Africa B. E. Indies	$\begin{array}{c} 2\\31 \end{array}$	80 1,130			2 31	1 120
•	B. W. Indies	7	245			7	1,130 245
	Newfoundland	1 514	18 45 09c	1	15	3	33
	France	1,514 719	45,926 26,040			1,514 719	45,926 26,040
	Japan	274	9,555			274	9,555
•	St. Pierre Switzerland	$\frac{1}{35}$	10 1,165			$\frac{1}{35}$	10 1,165
•	United States	138	2,777	128	3,133	266	5,910
	Total	9,784	312,835	133	3,297	9,917	316,132
parts of,	Great Britain Australia		359		7.71		359
	New Zealand		56,083 5,456		7,715 850		63,798 $6,306$
	France		4,357				4,357
	Germany Japan		175 4,657				175 4,657
	Spain		897				897
	United States		13,784		895	•••	14,679
	Total		85,768		9,460		95,228
Other vehicles	Great Britain Australia	13 2 12	1,260 450	1	10	14 2	1,270
	British Africa	12	901			12	450 901
	B. W. Indies Newfoundland	$\begin{bmatrix} 7\\2\\1 \end{bmatrix}$	3,650			. 7	3,650
	China	1	1,557 10			$\begin{array}{c c} 2\\1 \end{array}$	1,557 10
	Cuba	2	64			2	64
	France St. Pierre	1	25	1	9	1 1	$\frac{25}{9}$
	United States	173	11,777	57	17,201	230	28,978
					-		

No. 3.—GENERAL STATEMENT OF EXPORTS—Continued.

ARTICLES EXPORTED.	Countries.	GOO THE PRO CAN.		NOT THE	ods. Produce nada.	TOTAL E	Exports.
ARTICLES EXPORTED.	OUNTRIES.	Quantity.	Value.	Q'ty.	Value.	Quantity.	Value.
MANUFACTURES—Con.			\$		\$		\$
Charcoal	Great Britain Germany United States		2,710 2,834 1,803		1,238		2,710 2,834 3,041
	Total		7,347		1,238		8,585
Cement	B. W. Indies Newfoundland St. Pierre		927 53		932		1,859 53
	United States		1,359		$\begin{array}{ c c c c c c c c c c c c c c c c c c c$		$\frac{12,608}{14,524}$
Cinders	United States		75				75
Clay, manufactures of	Newfoundland United States		75 339		50 178		125 517
Clothing and wearing ap-	Total		414		228	• • • • • • •	642
parel	Great Britain Australia British Africa		13,573 4,379 1,523		1,170		14,743 4,379 1,523
	B. E. Indies B. W. Indies Hong Kong		15 2,086				2,086 88
	Newfoundland New Zealand Belgium		23,918 4,334 175		1,078		24,996 4,334 175
	Chili		47 660 308				47 660 308
	Japan Nor'y & Sweden, St. Pierre		35 60 39				35 60 39
	United States Total		$\frac{46,673}{97,913}$		10,294		$\frac{56,967}{110,455}$
		Tons.		Tons.		Tons.	423
Coke	British Africa. B. W. Indies Japan	141 5 1	$ \begin{array}{r} 423 \\ 30 \\ 5 \end{array} $			141 5 1	30 5
	United States	58,119	184,041 ———— 184,499		26 26	58,123	184,067 184,525
Cordage, ropes and twine.	Great Britain		29,010		154		29,164
	B. W. Indies British Guiana Hong Kong		3,749				18,168 3,749 88
b	Newfoundland Belgium Greece		4,307 1,781 9,270		3,546		7,853 1,781 9,270
	Mexico Peru St. Pierre		8,988				8,988 49 235
	Turkey United States		18,986 155,823		2,742		18,986 158,565
	Total		250,397		6,499	• • • • • • • • • • • • • • • • • • • •	256,896

2-3 EDWARD VII., A. 1903

No. 3.—General Statement of Exports—Continued.

Articles Exported.	Countries.	THE PROCE		NOT THE	PRODUCE	TOTAL E	XPORTS.
		Quantity.	Value.	Q'ty.	Value.	Quantity.	Value.
		Yds.	\$	Yds.	\$	Yds.	\$
Cotton fabrics	Great Britain Australia British Africa British Guiana B. Honduras	221,356 1,007,930 62,955 1,090 640				225,041 1,007,930 62,955 1,090 640	24,959 82,706 12,992 240 150
	Newfoundland New Zealand Brazil Cen. Am. States Chili	49,852 241,520 18,996 4,990 20,040	10,170 $22,906$ $4,015$ $1,280$ $4,106$			49,852 241,520 18,996 4,990 20,040	10,170 22,900 4,015 1,280 4,100
	China Cuba Dutch Guiana Ecuador Germany.	2,646,202 5,730 274 2,130 25,156	1,370 60 440 $4,398$			2,646,202 5,730 274 2,130 25,156	121,926 1,376 66 446 4,398
	Hayti Holland Japan Mexico San Domingo	63 2,163 86,992 8,173 160	749 14,701			63 2,163 86,992 8,173 160	20 749 14,701 1,911
	St. Pierre Switzerland Spain Uruguay U.S. Colombia	12,613 11,234 1,480 2,988	2,417	1,852	335	12,613 1,852 11,234 1,480 2,988	2,417 335 2,011 300 765
	United States Venezuela	198,399	42,015 2,868			213,072 8,600	43,734 2,868
	Total	4,641,726	358,948	20,210	2.631	4,661,936	361,579
Cottons other	Great Britain Australia British Africa B. W. Indies		354,131 1,649				141,313 354,131 1,649 401
	Newfoundland New Zealand Bolivia Brazil		39,200 33,252 244 4,468		1,061		40,261 33,252 244 4,468
	Cen. Am. States. Chili China Cuba Denmark.		756 26,819 685				450 756 26,819 685 158
	France						20 1,847 271 835
	Spain. Spanish Africa. St. Pierre.		147 411 336 2,814		79		406 147 411 336 2,893
	Switzerland U.S. Colombia United States Venezuela		66 17,804 511		1,984	• • • • • • • • • • • • • • • • • • • •	1,984 66 194,846 511
	Total		.544,647		264,513		809,160

ARTICLES EXPORTED.	Countries.		DDS, DDUCE OF, ADA.	NOT THE	ODS, PRODUCE NADA.	TOTAL E	Exports.
		Quantity.	Value.	Q'ty.	Value.	Quantity.	Value.
MANUFACTURES—Con.		Lbs.	\$	Lbs.	\$	Lbs.	8
Cotton waste	Great Britain	34,858 50 2,505 220,428 249,677 150 2,202,054 2,709,722	540 4 121 2,996 6,872 11 44,824 55,368	15,857	452 120 572	34,858 50 2,505 220,428 265,534 150 2,206,215 2,729,740	540 4 121 2,996 7,324 11 44,944 55,940
	B. Guiana. Newfoundland. New Zealand. Belgium. C. Am. States. Chili. China Cuba. D. W. India. France Germany. Hayti Italy. Japan Mexico. Portug'se Africa		114,122 12,348 384 90 17,121 1,029 28,693 28,236 190 651 509 142 655 34,692 47 2 2,639 1,317 154 255 2 71 293,878		2,059 289 281		125,328 12,348 402 90 17,536 1,029 30,752 549 28,236 289 190 651 790 142 369 34,692 47 2 2 639 1,317 154 535 2 71 722,973
Dye stuffs	B. W. Indies Newfoundland Belgium Germany		800		99		3,468 26 1,125 800 99 21,996
Electrotypes	Great Britain B. Africa France United States Total		151 230 100 740 1,221		150 10,387 10,537		151 230 250 11,127 11,758

ARTICLES EXPORTED.	Countries.	THE PRO	ODS, ODUCE OF ADA.	NOT THE	DDS, PRODUCE NADA.	TOTAL E	Exports.
		Quantity.	Value.	Q'ty.	Value.	Quantity.	Value.
MANUFACTURES—Con.		Brls.	8	Brls.	8	Brls.	\$
Extract of hemlock bark	Great Britain	5,514				5,514	
	Newfoundland. France United States	59 310 176	3,330			59 310 176	688 3,330 1,408
	Total	6,059	72,240			6,059	72,240
		Lbs.		Lbs.		The	
Explosives and fulminates	Great Britain	54,980	10.159		9.051	Lbs.	15 004
of all kinds	Australia	54,305	13,989		3,051	54,305	15,204 13,989
	B. W. Indies Newfoundland	2,524 79,308				2,524 88,108	208 15,742
	Brazil	1,290 1,850	258			1,290	258
	Cuba Mexico	650	136			1,850 650	539 136
	Porto Rico St. Pierre	45				45 44	11 10
	United States	534,873			5,460		211,848
	Total	729,869	248,434	94,415	9,511	824,284	257,945
Felt, manufactures of	Great Britain Newfoundland				600		750 215
	United States		919		265		315 265
	Total		465		865		1,330
Fertilizers	Newfoundland		1	••••	***		1 000
	United States		61,830		50		61,880
	Total		61,831		50		61,881
Fur, manufactures of	Great Britain		7,978		131		8,109
	B. Guiana Belgium				359		45 359
	France Germany		162 1,575			·	162 1,575
	St. Pierre		39				39
	United States		6,423		1,875		8,298
	Total		16,222		2,365		18,587
Glass & glassware, N.E.S.	Great Britain		1,273		188		1,461
	Australia B. W. Indies		968 58		26		968 84
	Newfoundland		4,372		407		4,779
	New Zealand Belgium		606		·····ii		606
	China		8		264		8 264
	St. Pierre		42		5		47
1111	United States		4,260		12,198		16,458
	Total		11,587		13,099		24,686
			-				

ARTICLES EXPORTED.	Countries.	THE PRO	ODS, ODUCE OF ADA.	NOT THE	PRODUCE	TOTAL]	Exports.
		Quantity.	Value.	Q'ty.	Value.	Quantity.	Value.
MANUFACTURES—Con.			\$		8		8
Grindstones, manufact'rd	Great Britain Newfoundland Cuba Portuguese A'fca St. Pierre United States		1,600 417 968 90 16 18,787				1,660 417 968 90 16 18,787
	Total		21,878				21,878
Gypsum or plaster, ground	Great Britain Newfoundland Cuba United States Total		450 281 160 9,319 10,150				450 281 100 9,319 10,150
Hats and caps	Great Britain B. W. Indies Newfoundland France Hawaii St. Pierre United States		2,434 2 3 97		3		531 8 2,506 2 3 1000
	Total		4,280		8,989		$\frac{10,059}{13,269}$
Household effects, N.E.S.	B. Africa B. E. Indies B. Guiana B. W. Indies Hong Kong Newfoundland Belgium Cape V+rde Isds.		1,400 355 170 2,562 3,505 2,773 5,900 10		900		68,218 1,400 355 170 2,562 3,505 3,673 5,900
	China Cuba. France Germany. Hawaii. Japan Norway & Swed. United States.		1,640 920 1,120 61 95 506 95 1,450,533		50		1,640 920 1,120 111 95 806 95 1,502,265
Ice	Total		1,538,186		54,659		1,592,845
	United States Total		36,993 37,193				36,993 37,193

ARTICLES EXPORTED.	Countries.	Goo THE PRO CAN.		NOT THE	ods, Produce Nada.	TOTAL E	Exports.
		Quantity.	Value.	Q'ty.	Value.	Quantity.	Value.
MANUFACTURES—Con.			\$		\$		\$
India rubber, manufactures of	Great Britain. Australia. B. Africa. B. E. Indies. B. W. Indies. Hong Kong. Newfoundland. New Zealand. Austria Hungary Belgium Chili. Dutch W. Indies Germany. Italy N'way & Sweden St. Pierre. Switzerland. Turkey.		36,824 42,635 421 219 8 13 26,424 21,540 4 579 192 117 3,019 213 343 25 27 305 189,664 322,572		3 4,504 5,038		37,355 42,635 421 219 8 8 11 26,424 21,540 4 579 192 117 3,019 213 343 28 27 305 194,168
Iron and steel and manufactures of, viz.: Stoves	Great Britain B. Africa. B. E. Indies B. W. Indies B. Guiana Newfoundland Brazil Cuba St. Pierre. United States Total	No. 115 7 2 4 10 392 1 1 56 106 694	1,428 196 14 75 140 3,333 2 6 708 1,805	3	10 36 46	No. 115 7 2 4 10 395 1 1 56 114	1,428 196 14 75 140 3,343 2 6 708 1,841 7,753
Castings, N.E.S	Great Britain Australia B. Africa B. W. Indies Newfoundland New Zealand Argentina Belgium Denmark Holland Italy Germany N'way & Sweden Mexico St. Pierre Turkey United States Total		16,503 2,933 1,776 54 1,780 1,050 28 1,220 250 4,960 49,863 8,656 100 72 1,600 17,793		2,280		16,503 2,933 1,776 54 1,915 1,050 28 1,220 920 250 4,960 52,143 8,656 100 72 1,600 22,333

No. 3.—General Statement of Exports—Continued.

ARTICLES EXPORTED.	Countries.	GOC THE PRO CAN.	DUCE OF		ods, Produce Nada.	TOTAL E	XPORTS.
INTIONIO DALOMINI.	000111111111111111111111111111111111111	Quantity.	Value.	Q'ty.	Value.	Quantity.	Value.
MANUFACTURES—Con.		Tons.	\$	Tons.	\$	Tons.	\$
Iron and steel— Pig-iron	Great Britain Newfoundland Belgium France United States	100,519 42 84 329 12,414	973,955 629 2,250 8,850 132,753		850	100,519 42 84 329 12,464	973,955 629 2,250 8,850 133,603
	Total	113,388	1,118,437	50	850	113,438	1,119,287
Machinery, N.E.S	Great Britain Australia B. Africa B. E. Indies B. W. Indies		2,480 397		224		71,831 80,960 15,543 2,480 621 517
	B. Guiana B. Pos., all other Newfoundland New Zealand Hong Kong Argentina Austria-Hung'ry		325 49,339 47,220 112 125		2,148		325 51,487 47,220 112 125 114
	Belgium Brazil Chili China Cuba France		1,229 340 14,028 70 8,295 2,685		29		1,229 340 14,028 70 8,295 2,714
	Germany Japan. Mexico Russia. Spain St. Pierre		435 3,964 4,644 63 5	:			4,993 435 3,964 4,644 63 5 11,417
	Switzerland United Stated		11,417 60,333				236,917
	Total	•••	379,887		180,562	• • • • • •	560,449
		No.		No.		No.	252
Sewing Machines	Great Britain Australia Newfoundland Belgium Mexico United States	17 95 18 101 301 430	356 1,718 307 1,383 5,014 11,864	i	19 3,259	17 95 19 101 301 541	356 1,718 326 1,383 5,014 15,123
	Total	962	20,642	112	3,278	1,074	23,920
		Cwt.		Cwt.		Cwt.	
Scrap-iron or steel	Great Britain United States.:.	2,765 140,331	3,118 140,730	83,221	87,322	2,765 223,552	3,118 $228,052$
	Total	143,096	143,848	83,221	87,322	226,317	231,170

2-3 EDWARD VII., A. 1903

Australia	ARTICLES EXPORTED.	Countries.	THE PRO	DDS, DDUCE OF ADA.	NOT THE	ods, Produce Nada.	TOTAL I	Exports.
Tron and steel			Quantity.	Value.	Q'ty.	Value.	Quantity.	Value.
Hardware, N.E.S. Great Britain 20,408 392 20,84 Australia 7,384 100 7,44 B. Africa 2,113 10 2,11 B. Guiana 68 10 10 Newfoundland 15,403 726 16,11 Argentina 90 2,361 China 1,285 1,28 Dutch W. Indies 20 France 75 2900 2 Germany 50 43 Mexico 4,273 4,27 Nor'y & Sweden 4,566 4,56 Porto Rico 14 Russia 45 St. Pierre 688 38 37 Uruguay 389 38 Uruguay 389 33 Uruted States 16,911 16,231 33,11 Total 79,248 17,740 96,98 Steel and manufac 1,562 42 1,60 B. W. Indies 2,540 32 2,55 B. W. Indies 2,540 32 2,55 Australia 18,563 800 19,38 B. Africa 6,744 6,77 B. E. Indes 1,562 42 1,60 B. W. Indies 2,540 32 2,55 New Zealand 915 4,905 56,44 Austria-Hung'ry 437 447 447 Belgium 4,785 108 4,90 China 1,375 1,375 Cuba 2,385 2,385 Demmark 3,834 3,88 Dutch W. Indies 2,299 2,28 France 1,29 1,11 Germany 43,091 443,001 Hayti 5 Holland 1,140 Mexico 2,839 2,889 Norway & Swed. 10,622 10,664 St. Pierre 3,149 1,161 4,31	MANUFACTURES—Con.	•		\$		\$		\$
Steel and manufactures of. Great Britain. 87,521 4,528 92,04 Australia. 18,563 800 19,38 B. Africa. 6,744 6,77 B. E. Indes. 1,562 42 1,66 B. W. Indies 2,540 32 2,57 B. Guiana 263 263 B. Poss., other. 595 56 Newfoundland 54,586 1,906 56,44 New Zealand 915 91 Argentina 692 66 Austria-Hung'ry 437 437 Belgium 4,795 108 4,90 China 1,375 1,37 Cuba 2,355 2,33 Denmark 3,85 3,85 Dutch W. Indies 259 22 France 1,129 1,12 Germany 43,091 43,091 Hayti 5 Holland 1,140 1,141 Italy 460 46 Mexico 2,839 2,83 Norway & Swed 10,622 10,62 Russia 6,441 6,644 St. Piere. 3,149 1,161 4,31		Australia B. Africa B. Guiana B. W. Indies Newfoundland New Zealand Argentina Chili China Cuba Dutch W. Indies France Germany Holland Japan Mexico Nor'y. & Sweden Porto Rico Russia St. Pierre Uruguay United States		7,384 2,113 68 414 15,403 2,361 1,285 1,822 20 75 50 220 340 4,273 4,568 14 45 688 389 16,911		100 726 200 43 38 16,231		20,800 7,484 2,113 68 424 16,129 2,361 90 307 1,285 1,822 20 275 93 220 340 4,273 4,568 45 726 389 33,142
		Australia. B. Africa B. E. Indes. B. Guiana. B. Poss., other. Newfoundland. New Zealand. Argentina. Austria-Hung'ry Belgium China. Cuba. Denmark. Dutch W. Indies France Germany. Hayti. Holland. Italy Mexico. Norway & Swed. Russia St. Pierre. Turkey		18,583 6,744 1,562 2,540 263 595 54,586 915 692 437 4,795 2,355 3,854 2,599 1,129 43,091 1,140 460 2,839 10,622 6,441 3,149 70		1,161		92,049 19,383 6,744 1,604 2,572 263 595 56,492 915 692 437 4,903 1,375 2,355 3,854 2599 1,129 43,091 5 1,140 2,839 10,622 6,441 4,310 70 465,130

		Goo	DUCE OF	NOT THE	ods, Produce	TOTAL E	XPORTS.
ARTICLES EXPORTED.	Countries.	CAN	ADA.	OF CA	NADA.		
		Quantity.	Value.	Q'ty.	Value.	Quantity.	Value.
MANUFACTURES—Con.			\$		S		8
Jewellers sweepings	Great Britain United States		1,770 37,296		973	••••	1,770 $38,269$
	Total		39,066		973		40,039
Junk	United States	Cwt. 13,417	26,625	Cwt. 300	900	Cwt. 13,717	27,525
Lamps and lanterns	Great Britain B. Africa		2,459		50		2,459 50
	B. W. Indies Newfoundland St. Pierre		30 276 39		67		97 282 39
			3,185		1,334		1,715
	Total	Lbs.	5,105	Lbs.	1,407	Lbs.	4,642
Leather, sole:	Great Britain B. Africa B. W. Indies Newfoundland Belgium Germany	8,005,633 4,185 4,124 250,466 17,791 63,860	1,539,216 879 963 54,754 3,707 12,782			8,005,633 4,185 4,124 250,466 17,791 63,860	1,539,216 879 963 54,754 3,707 12,782
	United States Total	$\frac{25,505}{8,371,564}$	5,031 1,617,332	100			5,064 1,617,365
Leather, upper	Great Britain Australia. B. Africa Newfoundland. France Germany United States.	874,720 565 4,302 44,870 1,060 2,560 27,841	264,643 309 899 13,999 1,616 1,037 11,433			874,720 565 4,302 44,870 1,060 2,560 29,231	264,643 309 899 13,999 1,616 1,037 12,230
	Total	955,918	293,936	1,390	797	957,308	294,733
Boots and shoes	Great Britam Australia B. Africa B. E. Indies B. W. Indies		53,875 3,820 8,014 184 17,724		163		54,038 3,820 8,014 184 17,724
	B. Guiana Newfoundland New Zealand Chili Corea D. W. Indies		489 62,215 7,915 499 53 183		106		489 62,321 7,915 499 53 183
	France Germany Japan St. Pierre Turkey United States		8 102 7 9,019 323		F 000		8 102 7 9,019 323
	Total		15,092 179,522		5,983 6,252		21,075

ARTICLES EXPORTED.	Countries.	THE PRO	ODS, ODUCE OF	NOT THE	ods, Produce Nada.	TOTAL I	Exports.
		Quantity.	Value.	Q'ty.	Value.	Quantity.	Value.
MANUFACTURES—Con.			\$		\$		\$
Leather—	Great Britain		108,218		1 000		100.010
Harness and saddlery	Australia		1,299				109,218 1,299
	B. Africa B. W. Indies		1,366 105				1,366
	Newfoundland		825				$105 \\ 825$
	New Zealand St. Pierre		1,851 44				1,851
,	United States		5,420		2,204		$\frac{44}{7,624}$
	Total		119,128		3,204		122,332
	20111						122,002
Other manufactures.	Great Britain		67,980		4,877	. , , . ,	72,857
	Australia		2,151				2,151
	B. Africa B. W. Indies		731 106				731 106
•	Newfoundland						2,277
	New Zealand Australia						1,055 494
	Cen. Am. States						87
	Germany United States						1,000 18,801
	Total		92,045		7 514		
	,		32,040				99,559
Lime	Newfoundland						108
	Belgium						16,636
	Hawaii		7,107				2,052 7,107
	St. Pierre United States		50 85,957		40 84		90 86,041
	Total	•••••	111,910		124		112,034
		Galls.		Galls.		Galls.	
Liquors-	Court D. 't. '		~0				
Ale and beer	Great Britain	270 260	50 269			270 260	50 269
	B. E. Indies B. W. Indies			10	11	10	11
	Newfoundland	505 227	333 114			505 227	338 114
	Mexico	32	16			32	16
*	St. Pierre United States	31 3,194	16 1,554	7,352	8,942	31 10,546	16 10,496
	Total	4,519	2.357	7,362	8,953	11,881	11,310
	1000		2,001				11,010
Brandy	Great Britain			800	800	800	800
	B. E. Indies Hong Kong			$\frac{1}{43}$	331	1 43	331
	Newfoundland			3 758	2	3	2
	France United States.			1,560	1,544 6,311	758 1,560	1,544 6,311
	Total			3,165	8,996	3,165	8,996
	100dl		********	0,100	0,000	3,103	0,000

No. 3.—General Statement of Exports—Continued.

Articles.	Countries.	GOO THE PRO CAN.	DUCE OF	Goo NOT THE I OF CAL	PRODUCE	TOTAL E	XPORTS.	
11111111111		Quantity.	Value.	Q'ty.	Value.	Quantity.	Value.	
MANUFACTURERS—Con.		Galls.	s	Galls.	\$	Galls.	\$	
Liquors—Con. Gin	China	17	28	320 3 12 3 24 8,675	223 3 12 3 25 11,199	8,692	228 3 12 3 25 11,227	
	Total	20	33	9,037		9,057	11,498	
Rum	Great Britain Fiji Islands Newfoundland St. Pierre United States			1,693 5 1,318 3,927 354	512 5 328 827 616	5 1,318 3,927	512 5 328 827 616	
	Total			7,297	2,288		2,288	
Whiskey	Great Britain Australia British Africa B. E. Indies B. W. Indies British Guiana. B. Honduras. Fiji Islands Hong Kong Newfoundland. New Zealand Argentina Brazil Cen. Am. States Chili China Cuba Dan. W. Indies. Dutch W. Indies.	189 3,814 109 962 888 72	15,869 9,865 524 4,729 120 2,955 15 1,837 1,483 577 11,484 332 2,844 2,844 20	20 2 32 32 163 56 41 727	359 25 6 82 523 161 119 2,367	5,364 3,265 169 2,161 46 981 163 185 163 717 189 9 3,855 109 1,689 888	41,283 15,894 9,865 530 4,811 120 2,953 19 525 355 524 1,837 11,603 322 5,214 2,840 207 3,079	
	Egypt France. Hawaii Italy. Japan Mexico. Norway and Sweden. Peru. Philippines. St. Pierre. Uruguay U. S. Colombia	79 994 544 201 5,104 67 64 6,440	237 3,173 1,697 1 15,450 1 1,50- 20 19,94 3 1,137 1 1,856	38 7 7 91 32 4 1 1 1 1 832 167 7 7 7 8 8 1 1 8 1 1 1 1 1 1 1 1 1 1 1	2,517 2,517 222 10	79 994 4 38 5 544 2 292 5 5,136 670 64 7 7,272 167 2 441 5 632	237 3,179 74 1,697 979 15,545 1,504 201 22,458 222 1,147 1,871	
	United States Venezula		479	9		. 153	310,056 479 462,217	

ARTICLES EXPORTED.	Countries.	THE PRO	DDS, DDUCE OF ADA.	NOT THE	ods, Produce Nada.	TOTAL F	EXPORTS.
		Quantity.	· Value.	Q'ty.	Value.	Quantity.	Value.
MANUFACTURES—Con.		Galls.	\$	Galls.	\$	Galls.	S
Liquors—Con. Wines	Great Britain B. W. Indies Newfoundland Cuba.	267 2,477 458 21	202 2,402 301 28	2,648 233 161	11,449 278 65	2,915 2,710 619 21	$11,651 \\ 2,680 \\ 366 \\ 28$
	France United States	931	6	2,279 3,976	9,885 18,414	2,282	9,891 19,813
	Total	4,157	4,338	9,297	40,091	13,454	44,429
Other spirits, N.E.S	Great Britain B. W. Indies	7,471	4,638	3	7	7,471	4,638
	Belgium France Germany	6,669 3,010 14,344	3,921 1,656 12,747	45	114	6,669 3,055 14,34 <u>4</u>	3,921 1,770 12,747
- 1	Hawaii	34 2,085	65 1,355	3,543	53 19 6,478	$510 \\ 34 \\ 5,628$	53 19 65 7,833
	Total	33,613	24,382	3,606	6,671	37,219	31,053
	,	Cwt.	,	Cwt.		Cwt.	
Metals, other than iron and steel	B. Guiana B. W. Indies	6,443 20 29	23,906 89 207	416 3	3,685	6,859 20 32	27,591 89 223
	Newfoundland Austria Hungary Belgium Germany	$245 \\ 66 \\ 2,285 \\ 1,613$	1,703 1,455 33,225 19,278	51	290	296 66 2,285 1,613	1,993 1,455 33,225 19,278
	Holland Japan St. Pierre United States	3,538 770 2 $13,243$	77,829 69,600 20 134,116	1 2,228	3 11,357	3,538 770 3 15,471	77,829 69,600 23 145,473
	Total	28,254	361,428	2,699	15,351	30,953	376,779
		Galls.	,	Galls.		Galls.	
Molasses	Great Britain B. Guiana B. W. Indies Newfoundland St. Pierre			110 535 93 63,374 935	32 134 23 14,730 212	110 535 93 63,374 935	32 134 23 14,730 212
	United States			5,420	785	5,420	785
	Total			70,467	15,916	70,467	15,916

ARTICLES EXPORTED.	Countries.	THE PRO		NOT THE	ODS, Produce ANADA.	TOTAL F	Exports.
ARTICLES PARORIED.	COCATAINS.	Quantity.	Value.	Q'ty.	Value.	Quantity.	Value.
MANUFACTURESCon.		No.	s	No.	s	No.	\$
Musical instruments, viz. Organs	Great Britain Australia	6,600 263	332,861 15,483		75	6,601 263	332,936 15,483
	B. Africa B. W. Indies	43	3,380 272			43	3,380 272
	New Jealand Belgium	21 124 103	$ \begin{array}{r} 1,564 \\ 7,917 \\ 5,728 \end{array} $			21 124 103	1,564 7,917 5,728
	Dan. W. Indies. Denmark Dutch Guiana	2 6 1	56 397 80			6	56 397 80
	Germany Holland	363 43	16,108 2,158			363 43	16,108 2,158
•	Russia United States	31 74	330 1,300 6,555		425	31 78	330 1,300 6,980
	Total	7,683	394,189	5	500	7,688	394,689
Pianos	Great Britain	71 90				· 71	13,043 21,330
	B. Africa B, W. Indies Newfoundland	7 18 11	4,115	· · · · · · · · · · · · · · · · · · ·		7 18 11	1,260 $4,115$ $2,192$
	New Zealand Brazil Chili	1 1	168 180 1,216			1 1	168 180
	Denmark United States	120	365 24,963		10,082	4 5 151	1,216 365 35,045
	Total	328	63,832	31	10,082	359	78,914
Other	Great Britain B. Africa		1,238 7				1,238 7
	B. W. Indies Newfoundland France		25 86 80		199		25 285 80
	United States		1,361		2,254		3,615
	Total		2,797		2,453		5,250
0-1	Cuast Puitain	Cwt.	130	Cwt.		Cwt.	130
Oakum	Great Britain B. W. Indies Newfoundland	5	19	9 51	56 277	9 56	56 296
	St. Pierre United States	8	48	2	20	10	8 68
	Total	36		62	353	98	558
Oil cake	Great Britain Newfoundland	170,911 10	187,895 16			170,911 10 14,308	187,895 16 17,882
	Belgium	14,308	205,793			185,229	205,793

No. 3.—General Statement of Exports—Continued.

Articles Exported.	Countries.	GOO THE PRO CAN	DUCE OF	GOO NOT THE I	PRODUCE	TOTAL E	XPORTS.
· ·	·	Quantity.	Value.	Q'ty.	Value.	Quantity.	Value.
MANUFACTURES—Con.		Galls.	\$	Galls.	\$	Galls.	\$
Oil, N.E.S	Great Britain Australia B. Guiana B. W. Indies Newfoundland New Zealand Belgium Germany Holland St. Pierre United States	16,791 18,600 	5,197 5,454 292 8,252 737 7,642 18,548 24,199 1,949 72,270	2,479 4,337 3,610 43 5,453	11 4,353	17,326 18,600 2,479 4,763 18,312 2,530 14,963 36,042 138,839 43 10,679	5,794 5,454 1,520 2,884 9,744 7,7642 18,548 24,199 11 6,302
Photographs	Great Britain Mexico United States		1,096 10 2,636		622		1,101 10 3,258
	Total		3,742		627		4,369
Plumbago, mnf'rs. of	Great Britain United States Total		960 601 1,561				960 601 1,561
		Lbs.		Lbs.		Lbs.	
Rags	Great Britain United States	577,837 5,109,338	21,343 64,625		38	577,837 5,110,141	21,343 64,663
	Total	5,687,175	85,968	803	38	5,687,978	86,006
Sails	Newfoundland		25			••••	25
Ships` sold to other countries	Great Britain Newfoundland Dan. W. Indies Dutch W. Indies Germany Italy Nor'y & Sweden. St. Pierre United States	1 95 1 42 2 2,222 1 307 1 54 3 1,002	5,400 1,340 25,065 4,380 700 23,700	1 2,089	750	1 95 1 42 2 2,222 1 307 1 54 4 1,012	8,000 8,000 100,000 5,400 25,063 4,380 700 24,450
	Total,,	11 4,285	76,583	2 2,099	100,750	13 6,384	177,333

No. 3.—General Statement of Exports—Continued.

ARTICLES EXPORTED.	Countries,	THE PRO	DUCE OF		DDS, PRODUCE NADA.	TOTAL E	XPORTS.
		Quantity.	Value.	Q'ty.	Value.	Quantity.	Value.
MANUFACTURES—Con.		Lbs.	\$	Lbs.	8	Lbs.	\$
Soap	Great Britain B. W. Indies Newfoundland B. Guiana. Dan. W. Indies. Japan United States	42,740 197,058 335,291 19,799 1,400 300 22,222	2,324 6,676 6,963 660 56 168 2,113	2,253	254 164 109	46,230 197,058 337,544 19,799 1,400 300 22,997	$\begin{array}{c} 2,578 \\ 6,676 \\ 7,127 \\ 660 \\ 56 \\ 168 \\ 2,222 \end{array}$
	Total	618,810	18,900	6,518	527	625,328	19,487
Starch	Great Britain Newfoundland United States	39,299 1,600 3,000	1,027 80 158	1,120	112	39,299 1,600 4,120	1,027 80 270
	Total	43,899	1,265	1,120	112	45,019	1,377
Stone, ornamental, viz.: Granite, marble, &c	B. Guiana B. W. Indies Newfoundland Italy St. Pierre United States Total		20 312 113 900 56 1,938 3,339		20 39 1,388 1,447		20 332 152 900 56 3,326
" Building, viz.: Free- stone, limestone, &c	Newfoundland United States		201 20,207				201 20,207
	Total		20,408				20,408
Sugar of all kinds, N.E.S.	B. W. Indies Newfoundland United States	132,109 1,139 8,603 137,455	3,226 53 380 4,288	22,659 49,722 5,900	602 1,422 236	132,109 23,798 58,325 143,355	3,226 655 1,802 4,524
	Total	279,306	7,947	78,281	2,260	357,587	10,207
Sugar house syrup	Newfoundland United States	Galls. 190 46,570	97 10,652	Galls.	22	Galls. 190 46,615	97 10,674
	Total	46,760	10,749	45	22	46,805	10,771
Tar	Great Britain B. Africa. B. W. Indies Newfoundland St. Pierre.		200 40 877- 21		22		200 22 40 1,510 21
	United States		14,891		326		15,217

2-3 EDWARD VII., A. 1903

ARTICLES EXPORTED.	Countries,		ODS, ODUCE OF ADA.	NOT THE	ods. Produce Nada.	TOTAL E	EXPORTS.
		Quantity.	Value.	Q'ty.	Value.	Quantity.	Value.
MANUFACTURES—Con.			\$		\$		\$
Tin, manufactures of	Great Britain		65		66		131
	Australia B. Africa		2,422 836		40%	•••	2,422
	B. E. Indies		159		495		1,331 159
	B. W. Indies		175				175
	New Zealand Newfoundland		1,506 5,915		1,263 937		2,769 $6,853$
	Belgium		1,834		100		1,834
	Brazil		1,273				1,273
	Chili		1,125 72		• • • • • • •		1,125
	Germany		105				105
	Holland	• • • • • • •	1,322 102			,	1,322
	Mexico		54				102 54
	St. Pierre		184		329		513
	Turkey United States		1,407 $7,968$		68,633		1,407
							76,601
	Total		26,524		71,723		98,247
4		Lbs.		Lbs.		Lbs.	
m 1				22.00		2300.	
Tobaccos, viz.: Cigars	Great Britain	125	739	30	121	155	S60
Olgans	Australia		100	49	87	49	87
	B. W. Indies	400	550	,		400	550
	Newfoundland United States	1,234 45	1,697 135	340	11 1,933	1,238 385	1,708 2,068
							2,000
	Total	1,804	3,121	423	2,152	2,227	5,273
Cimanottos	B. E. Indies	2,184	1,200			0.104	1 000
Cigarettes	B. W. Indies	1,518	1,171	1,523	2,181	2,184 3,041	1,200 $3,352$
	British posses-				_,		
	sions (other) Newfoundland	185 357	$\frac{207}{360}$	17	30	185 374	207 390
	China	4,550	1,500			4,550	1,500
	N'way & Sweden	1,534	1,000			1,534	1,000
	United States	45	- 58	20	15	65	73
	Total	10,373	5,496	1,560	2,226	11,933	7,722
Snuff	United States	110	27			110	27
	2	012					
Stems and cuttings	Great Britain Gibraltar	252	56	680	31	252 680	56 31
	Germany	67,193 11,286	4,846	20,969	1,659	88,162	6,50
	Holland	11,286	842			11,286	842
	United States	200,635	3,921	81,139	8,965	281,774	12,886

No. 3.—General Statement of Exports—Continued.

	1			1		(
ARTICLES EXPORTED.	Countries.	THE PRO	ODS, DUCE OF ADA.	NOT THE	DDS, PRODUCE NADA.	TOTAL F	Exports.
		Quantity.	Value.	Q'ty.	Value.	Quantity.	Value.
MANUFACTURES—Con.		Lbs.	\$	Lbs.	\$	Lbs.	\$
Tobacco—Con. All other, N.E.S	Great Britain Australia B. Africa B. Guiana British posses-	17,659 105 200 150	33 76	581	1,371 236 170	20,759 105 781 630	9,644 33 312 223
	sions (other) Newfoundland Denmark France Norway & Swed. St. Pierre Switzerland	27 38,236 3,500 8,056 200 68,960 200 6,222	1,050 2,245 56 16,348 95	1,313 4,500 200	478 1,330 13,448	8,056 200 69,160 200	10 12,863 2,380 2,245 56 16,361 95
	United States Total	143,515	$\frac{1,609}{42,233}$		17,046	71,085 218,552	$\frac{15,057}{59,279}$
• Tow	United States	Cwt. 3,131	23,548	Cwt.		Cwt. 3,351	23,933
Vinegar	Great Britain Newfoundland	Galls. 250 2,160	25 466	Galls.		Galls. 250 2,160	25 466
	Total	2,410	491			2,410	491
Wall paper	Great Britain Australia. B. Africa. B. Guiana B. W, Indies Newfoundland. New Zealand St. Pierre. United States	Rolls. 62 31,084 1,300 201 4,814 96,341 87,403 24,857	80 294 8,089 9,061	1,855	1,709	Rolls. 62 31,084 1,300 201 4,814 98,196 87,403 13 25,914	6 4,608 132 80 294 9,798 9,061 13 2,777
	Total	246,075	24,780	2,912	1,989	248,987	26,769
Wood, viz.:— Barrels, empty	Great Britain B. W. Indies Newfoundland San Domingo United States	No. 80 20 6,315	15		20 · 25 18 50 24,749		93 40 2,825 50 26,784
	Total	9,465	4,930	18,488	24,862	27,953	29,792
Household furniture	Australia B. Africa		181,773 21,422 18,446		3,023 81 4		184,796 21,503 18,450
- 1	B. W. Indies Newfoundland New Zealand Cuba Egypt		8,109 24,384 3,997 34 1,198		13 175 28		8,122 24,559 4,025 34 1,198
	France St. Pierre		/1,920 89				1,920 89
	United States Total		17,888 279,260		6,016		$\frac{20,580}{285,276}$
	10001		210,200		0,010		200,210

		GOO THE PRO CAN.			ods, Produce	TOTAL 1	Exports.
ARTICLES EXPORTED.	COUNTRIES.	Quantity.	Value.	Q'ty.	Value.	Quantity.	Value.
MANUFACTURES—Con.			8		\$		\$
Wood—Con. Doors, sashes and blinds	Australia		231,770 1,011 59,088 35 45 355 950 243 10,152		38		231,770 1,011 59,088 45 355 950 243 10,190
Matches and match splints	Great Britain B. Africa B. W. Indies Newfoundland Germany Mexico Porto Rico St. Pierre United States.		45,887 3,128 845 121 600 342 121 181 442		37		45,887 3,128 845 158 600 342 121 181 442
Mandian talan	Total		51,667		37		51,704
Mouldings, trimmings and other house furnishings.			1,521 300 5,531 4,527 1,401 8				1,521 300 5,531 4,527 1,401 8 123
	Total .	• • • • • • • • • • • • • • • • • • • •	13,288		123		13,411
Pails, tubs, churns and other hollow woodenware			3,331 37 144 74 233 916 484 1,144			• • • • • • • • • • • • • • • • • • • •	3,331 37 144 74 233 916 484 1,432
Spool wool and spools	Great Britain Belgium United States		105,012 2,370 1,049		98		105,012 2,370 1,147
	Total		108,431		98		108,529

ARTICLES EXPORTED.	Countries.	THE PRO	ODS, ODUCE OF	NOTTHE	ODS, PRODUCE	TOTAL 1	Exports.
		Quantity.	Value.	Q'ty.	Value.	Quantity.	Value.
MANUFACTURES—Con.			8		\$		\$
Wood pulp	Great Britain Australia Belgium China France Holland Italy Spain United States Total		818,580 2,094 9,199 856 40,965 993 1,496 1,815 1,170,400 2,046,398				818,586 2,09- 9,199 856 40,96- 999 1,490 1,818 1,170,408 2,046,406
Other manufactures of	Great Britain Australia. B. Africa. B. Guiana. B. W. Indies Newfoundland. New Zealand. Belgium Chili Cuba. Dan. W. Indies. Egypt. France Fr. W. Indies. Germany. Holland Italy. Japan Russia. St. Pierre. United States.		25,725 6,278 1,085 1,983		654 73 25 13 12 300 13 400		275,016 26,375 6,351 1,985 11,757 2,457 77 506 326 38 446 98 119 688 30 800 70 44 2,032 61,342
Woollens	New Zealand Dan. W. Indies. France Germany. St. Pierre		13,393 3,044		336		43,367 265 688 20 955 13,729 3,044 76 100 1,510 65 17,670

Name of the Control o			ods,	Goo	ons,	Momer E	
ARTICLES EXPORTED.	Countries.		DDUCE OF ADA.		PRODUCE NADA.	TOTAL E	AXPORTS.
		Quantity.	Value.	Q'ty.	Value.	Quantity.	Value.
MANUFACTURES—Con.			s	,	\$		\$
Other Articles	Great Britain		867,134 117,318				910,871 118,994
			6,827		50		6,877 1,876
	B. W. Indies B. Guiana		31,379		1,306		32,685 11,887
- ,	Newfoundland				6,612		127.087 8,421
	New Zealand Hong Kong		230				230
	Argentina Belgium		4,497 10,676				4,497 10,676
	Brazil Cen. Am. States		30		409		2,069
	Chili		1,885 1,816				1,998 1,989
	Cuba Dan. W. Indies.		7,861 137				7,861 137
	Egypt France		137 3,143				137 3,736
	Germany		10,504				10,995 6
	Holland		32		344		376
	Japan.		1,050 6,731		4,880		1,050 $11,611$
	Mexico Peru		682 3,733		354		$1,036 \\ 3,733$
•	Portug'eseAfrica Russia		118 166				$\begin{array}{c} 118 \\ 166 \end{array}$
	Siam Spain		271 80				271 80
	St. Pierre Switzerland		2,970		1,015		3,985 148
	Uruguay U.S. of Colombia		47 185				47 185
	United States		302,932		379,120		682,052
	Total		1,526,564		441,360		1,967,924
MISCELLANEOUS ARTICLES.		Lbs.	-	Lbs.		Lbs.	
Coffee	B. W. Indies Newfoundland	1,047	188	560 415	120 84	$ \begin{array}{r} 560 \\ 1,462 \end{array} $	$\frac{120}{272}$
	St. Pierre United States	1,287	160	1,492 $149,197$	201 $22,092$	2,779 $149,197$	361 22,092
	Total	2,334	348	151,664	$\frac{22,002}{22,497}$	153,998	22,845
	10tal	2,004		131,004	22,431	100,000	
D' 10 ' NTTO	D W T V					-	
Dried fruits, N.E.S	B. W. Indies Newfoundland	388	23	772 17,849	$\frac{42}{1,110}$	$772 \\ 18,237$	1,133
	Dan. W. Indies. St. Pierre			377 70	23 12	$\begin{bmatrix} 377 \\ 70 \end{bmatrix}$	23 12
	United States			301,795	11,384	301,795	11,384
	Total	388	23	320,863	12,571	321,251	12,594

ARTICLES EXPORTED.	COUNTRIES.	THE PRO	DDS, DDUCE OF ADA.	NOT THE	Ods, Produce anada.	TOTAL F	Exports.
ARTICLES EXPORTED.	OUTTAIRS.	Quantity.	Value.	Q'ty.	Value.	Quantity.	Value.
MISCELLANEOUS—Con.		Lbs.	s	Lbs.	8	Lbs.	\$
Rice	Great Britain B. W. Indies Newfoundland United States			8,820 1,792 11,490 92,300	34 203	8,820 1,792 11,490 92,300	200 34 203 2,158
	Total			114,402	2,595	114,402	2,595
Rice Meal	Great Britain	2,278,220	20,546			2,278,220	20,546
Tea	Great Britain British Africa B. W. Indies Newfoundland New Zealand Danish W. I St. Pierre United States			8,262 1,760 23,481 54,997 750 520 6,797 1,436,149	392 4,964 14,035 192 119 1,032	1,760 23,481 54,997 750 520	1,483 392 4,964 14,035 192 119 1,032 258,134
	Total	•••••		1,532,716	280,351	1,532,716	2.0,351
Other miscellaneous articles	Great Britain British Africa Belgium United States Total		10,510 26 1,146 11,682		385 3,252 3,637		10,510 26 385 4,398 15,319
BULLION AND COIN.		•					
Bullion, gold	United States				4,966		4,966
" silver	United States				199	• • • • • • • • • • • • • • • • • • • •	199
Gold coin	Great Britain B. W. Indies Newfoundland United States				2,000 24,333 334 1,499,014		2,000 24,333 334 1,499,014
	Total		••••		1,525,681		1,525,681
Silver coin	Newfoundland United States	•••	••••••		7,303 130,344		7,303 130,344
	Total				137,647		137,647
Copper coin	United States				929		929
Grand total exports			196,019,763		13,951,101		211,640,286

No. 4.—Abstract of the total Value of Exports by Countries.

Countries.	Goods, THE PRODUCE OF CANADA.	Goods, not the Produce of Canada.	TOTAL EXPORTS.
1	Value.	Value.	Value.
1	\$	\$	\$
Great Britain	109,347,345	7,970,876	117,318,221
AustraliaBritish Africa	2,574,759 $3,840,730$	11,795 1,340	2,586,554 $3,842,070$
" East Indies	47,067	70	47,137
West Indies	1,922,098	27,948	1,950,046
" Guiana	$503,860 \\ 3,103$	2,226	506,086 3,103
possessions, all other	7,159		7,159
Fiji Islands	8,089	92	8,181
Gibraltar	$\begin{array}{c} 12,447 \\ 27,621 \end{array}$	856	$12,478 \\ 28,477$
Newfoundland	2,269,601	103,844	2,373,445
New Zealand	350,130	3,563	353,693
Total, British Empire	120,914,009	8,122,641	129,036,650
out of the			
Other Countries— Argentina	527,727		527,727
Austria-Hungary	3,287		3,287
Belgium	1,363,058 288	1,081,392	2,444,450 288
Bolivia Brazil.	495,597	409	496,006
Cape Verde Islands	3,259		3,259
Central American States	$16,900 \\ 67,866$	415 413	$17,315 \\ 68,279$
China	274,766	2,543	277,309
Corea Cuba	53	1,943	53 649,115
Denmark	$\begin{array}{c} 647,172 \\ 105,030 \end{array}$	1,330	106,360
Danish West Indies	5,044	100,142	105,186
Dutch "Dutch Guiana	14,033 $14,875$		14,033 14,875
Ecuador	440		440
Egypt	2,543 $1,300,798$	88,050	2,543 $1,388,848$
French Africa	27,495	30,000	27,495
West Indies	25,639	1 900 004	25,639
GermanyGreece	1,298,654 $9,518$	1,393,924	2,692,578 9,518
Hawaii	16,794	127	16,921
Hayti Holland	51,804 193,909	916 126,332	52,720 $320,241$
Iceland	140	120,002	140
Italy	236,499	400	236,899
Japan Madeira	$287,806 \ 27,362$	5,471	293,277 27,362
Mexico	81,892	713	82,605
Norway and Sweden	100,828 $45,744$	49	100,828 45,793
Peru	43,030	2,517	45,547
Porto Rico	461,901	15,575	477,476
Portuguese Africa	8,223 105,495		8,223 105,495
Roumania	12,952		12,952
Russia San Domingo	49,018 314	50	49,018 364
St. Pierre	195,503	. 8,809	204,312
Siam	271		$\frac{271}{161,823}$
Spanish Africa	161,823 94,479		94,479
Switzerland	12,706	2,467	15,173

No. 4.—Abstract of the total Value of Exports by Countries—Concluded.

Countries.	. Goods, THE PRODUCE OF CANADA.	Goods, not the Produce of Canada.	TOTAL EXPORTS.
	Value.	Value.	Value.
	\$	\$	\$
Turkey Uruguay United States of Colombia United States Venezuela	23,041 95,241 23,295 66,567,784 3,858	10 15 2,994,448	23,041 95,251 23,310 69,562,232 3,858
Total, other countries	75,105,754	5,828,460	80,934,214
Coin and Bullion—To United States, bullion \$5,165, coin \$1,630,287; to Newfoundland, coin \$7,637; to Great Britain, coin \$2,000; to British West Indies, coin \$24,333			1,669,422
Grand total, exports	196,019,763	13,951,101	211,640,286

2-3 EDWARD VII, A. 1903

No. 5.—Statement of Vessels, British, Canadian and Foreign, entered Inwards,

=		/									
					ŧ		W	ITH CA	RGOES.		
	DODEC			British.	٠		CANADIAN.				
	PORTS AND OUTPORTS.	Ves-	ster.	Quant Frei	ity of ght.	nber.	of Ves-	ster.	Quanti Freig		nber.
Number.		Number of V sels.	Tons Register.	Tons Weight.	Tons Measure- ment.	Crew, Number.	Number of sels.	Tons Register.	Tons Weight.	Tons Measure. ment.	Crew, Number
allineed _{desp}											
1	Advocate Harbour. N.S.										
2	AlmaN.B.									0.015	
4	Annapolis						23	3,414	2,970	3,817	136
5	Arichat	2	523	540		15	10	1,399	822		60
	Baddeck	i	324	455		7	- 3	321	13		16
8	Barrington N.S.		330								
	Bass River	1	330	101		15					
11	Bayfield N.S.							0.000			
	Bear River						11	3,263 794		100	157 37
14	Bradore BayQue.		509	561		25	3	347	255		24
	Bridgetown N.S. Bridgewater						3	318 2,16 5		171	16 106
17	BuctocheN.B.										
18	Campbellton						33	810	39		78
20	Canning N.S.						1	78	87		4
$\frac{21}{22}$	Canso	1 1	78 143	70 85		8		821	1,200	• • • •	44
23	CardiganP.E.I.										
24 25	Charlottetown" ChathamN.B.	1	299	553	• • • • • • • •	7	$\begin{vmatrix} 46 \\ 2 \end{vmatrix}$	25,864 878	4,466 590	1,465	1,581
26	Chemainus B.C.						2	172	38		12
27 28	ChicoutimiQue.						1	87	40		17
29	CheticampN.S.		.,				1	32	1		3
30	Cheverie						10	$2,171 \\ 623$	161 79		52 33
32	Clark's Harbour						$\begin{vmatrix} 7 \\ 6 \end{vmatrix}$	371	555		26
33 34	Clementsport "						23	2,371	413	554	135
35	Dalhousie N.B.	1									
36 37	DigbyN.S.						4	$\begin{array}{c c} 543 \\ 2,276 \end{array}$	855 4,500		24 65
	Dorchester N.B. Douglas B.C.						11	2,270	4,500		05
39	Five Islands N.S. Fredericton N.B.	• • • •						1 500	706		38
41	Freeport N.S.						2	1,560 196			10
42	Gabarouse "		1 100								0.77
	Gaspé Que. Georgetown P.E.I.	8	1,128	1,242		51	7	595 321			27 41
45	Glace Bay N.S.	2	Į.	1		8					197
	Grand Harbour N.B. Great Bras D'Or N.S.						51	1,405	600		127
48	Guysborough 11		440.202	129 020		11 71			50 100		5,932
	Halifax " Hantsport	280		132,039				88,930 874	1,030		5,932
51	Harbourville i								1 '		
	Harvey N.B. Hillsboro "										
54	IngonishN.S.										
55	Isaac's Harbour "			l	J	٠		l)	,

SESSIONAL PAPER No. 11

from Sea, at each Port and Outport, during the Fiscal Year ended June 30, 1902.

				1									1	=
								I	N BALI	AST.				
		Foreign.				British.			Canadia	N.		FOREIGN.		
of Ves-	gister.	Quanti Freig		Crew, Number.	r of Ver-	egister.	Crew, Number.	r of Ves-	egister.	Orew, Number.	r of Ves-	egister.	Orew, Number.	ů
Number of sels.	Tons Register.	Tons Weight.	Tons Measure- ment.	Crew, D	Number of sels.	Tons Register.	Crew, D	Number of sels.	Tons Register.	Crew, 1	Number of sels.	Tons Register.	Crew, 1	Number.
			••••	4				27 1 8	4,127 99 - 2,179	137 4 60	14 2 2	2,107 174 698	69 8 14	1 2 3
					6	860	28	11 47 1	1,106 1,220 96	53 301 5	36 5	5,327 478	189 20	1 2 3 4 5 6 7 8 9
	753	735			2 ₃	2,597 3,849	43 62	₁	65 98	4 5	6 51 16	4,346 2,998 16,391	83 832 260	8 9
						 		5 14	595 1,890 2,380	30 90 124	2	386	13	11 12 13
 2 1	385	513		12 11	2	155	11	22 1 5 1	99 390 470	5 25 8	1 8 1		3 79	14 15 16
$250 \\ 1$	7,075 210	300 379 210		852 6	3	4,002	69	1 133	1,106 23,023	16 996	7 223	466 5,618 5,419	10 95 728	17 18 19 20
6	544	749		54	1	984 52	80 5	411 7 4	38,327	7,024	223	18,160	3,996	$\begin{bmatrix} 21 \\ 22 \\ 23 \end{bmatrix}$
18 4 1	18,290 1,593 128	2,112	70	879 40 1	12	135 19,703 1,297	13 286 16		218 368	14 47	1 41 55 3	168 43,667 27,281 255	16 702 620 60	24 25 26 27 28
	488			7	4	7,264	103	1 25	1,153 7,893	21 125	5	5,484 6,893	84	28 29 30
								13	1,284 1,319	73	1 4	94 136	6 20	31 32 33
 3 1 3	11	520 50 1,800		21		50,720	1,242	6	25,462 778 655 462	1,128 16 27 20	57 49 12	52,513 34,753 331	1,153 646 76	34 35 36 37
				19				5 8 3	160 935	25 43 13	43	454	158	38 39 40
2 1 - 1		351	l			134	14	3 2	354 135	17	7	7,044 334		41 42 43 44
								20 12	331 1,105	40 72	93			45 46 47
178	124,620		3	4,464	24	37,045		1 10 6 7	3,2€0	52	57 31	44,658 9,180		50
					2	3,038		17 4	7,436 133	123 35	7 94			52 53 54
		.1		الميانات	1	.)	J	. 2	238	10	6	459	110	55

2-3 EDWARD VII., A. 1903

No. 5.—Statement of Vessels, British, Canadian and Foreign, entered

_											
							77	TTH CA	ARGOES	5.	
				Вкітіѕн.				(Canadian	í .	
	AND OUTPORTS.	Ves-	ter.		tity of	lber.	of Ves-	ter.	Quanti Freig	ty of	lber.
Number.	,	Number of V sels.	Fons Register.	Tons Weight.	Tons Measure- ment.	Crew, Number.	Number of sels.	Tons Register.	Tons Weight.	Tons Measure- ment.	Crew, Number
Z-		Z	T.			<u> </u>	Z	Ĕ		-	<u> </u>
	Jordan BayN.S. Kingsport						··i	167	85	••••	6
58	Ladner B.C.		9,115			100	9	445	228		28
60 60	Ladysmith	1	9,110	21		192	$\begin{array}{c} 12 \\ 109 \end{array}$	3,515 11,051	338 12,482		113
	L'Ardoise						11	154	41		68
63	Little Narrows "						10	0.000	400	0.000	
65	Liverpool		,				18 38	2,326 $2,715$	2,675	2,030	104 409
67	Louisburg	14	30,442	23,941		451	219	$ \begin{array}{r} 295 \\ 20,951 \end{array} $	$ \begin{array}{r} 400 \\ 22,757 \end{array} $		15 2,919
68	Magdalen IslandsQue. Mahone BayN.S.						2 48	89	65 4,959		676
70	Maitland						4	4,341 321	204		15
$\frac{71}{72}$	Margaretsville	1	99	41	50	5	2	66	2		9
73. 74	MataneQue.						16	1 214	629		75
75	Moncton N.B.					20.00	. 8	1,314 1,061	1,996		46
76 77	Montreal Que. Murray Harbour. P. E. I.	1			53,035	18,265	13 17	7,019 412	2,933 386	24	228 110
78 79	MusquashN.B	3		38		89	15	1,087	522		103
80	New Alberni							1,001			
81 82	Newcastle N.B. New Westminster B.C.						4	242	466		23
83							88	14,957	103		639
85	North Sydney "	116	34,583	2,128		3,567	21	8,582	3,025		499
87	Parrsboro'Que.	7	1,697	1,474		58		197 1,226	300 1,149		9 54
88 89	Perce	3 16		916 28 360		$\frac{26}{287}$		92 517	70 546	20	6 21
90	Port George "	1		94	100	4				150	88
-92	Port Gilbert						16	1,796	140	159	
93 94	Port Hastings	····	2,921	975		43	70	494 29,019	$\frac{400}{2,539}$		2,067
95 96	Port Hood						8	113			45
97	Port Medway										
	Port Morien	1 1	38 324	10 175		$\begin{vmatrix} 4\\27\end{vmatrix}$	44	4,727	700		664
100	Port Simpson B.C. Fort WilliamsN.S.							744	610		29
102	Pubnico						28				413
104	Pugwash										
105 106	QuebecQue. RichibuctoN.B.	180		18,604	10,461	13,860	10 4	2,308 1,864	3,250 1,045	4	77 43
107	RimouskiQue.	5	8,594	7,631		125	1	407	95		9
109	River Bourgeois N.S. River du LoupQue.						52				347
	River Hébert N.S.]		1	371	1	l	7

SESSICNAL PAPER No. 11

Inwards, from Sea, at each Port and Outport, &c.—Continued.

						I	N BALI	LAST,	:==:			
1	Foreign.			British			Canadia	N.		FOREIGN.		
Number of Vessels. Tons Register.	Areight. Tons Measure- ment.	Crew, Number.	Number of Ves-	Tons Register.	Crew, Number.	Number of Vessels.	Tons Register.	Crew, Number.	Number of Vessels.	Tons Register.	Crew, Number.	Number.
11 17,732 1 55 156 11,236 51 2,742 16 7,526 3 838 20 46,446 1 396 6 2,331 3 1,318	43 60 8,780 1,965 4,940 1,854 1,168 89,937 11,02 288 95 1,157 1,220	267 5 2,332 598 241 28 14 1,056 638 15	340 1344 3777 5	6,611 5,592 84,950 1,157 8,978	16 131 347 83 4,921 125	13 ₅	2,013	10 97 29 457 38 5 5 80 424 31 125 4 132 67 76 160 39 181 434 434 1,059 896	7 5 140 38 16 119 7 5 5 5 119 7 7 6 11 7 7 9 9 1 6 6 1 9 5 14	104,381 6,003 1,024 147,589 593 230 3,225 2,265 7,373 1,178 252 120,188 1,498 1,498 1,230 5,446 34,190 8,480	57 160 16 24 2,244 45 234 28 179 80 3,059	67 68 69 70 71 72 73 74 75 76 77 78 80 81 82 83 84 85
12 14,053 1 94 1 518 52 21,953 1 81 24 2,768	28,715 1 2,430 900 30		1	4,600	72	28 30 2 2	226 158 16,302	19 150 196 12 8 1,053 13	3 3 3 1 10 2	99		90 91 92 93 94 95 96
76 6,395 9 15,587	1,325 8 2,687 1,33	3 235	51	8.056		1 45 3	1,218 3,499		2 28 5 5 3 38	1,749 5,233 3,858	111 12 495 44	102 103 104 105 106 107 108 109

2-3 EDWARD VII., A. 1903

No. 5.—Statement of Vessels, British, Canadian and Foreign, entered

					WI	TH	CARGO]	ES.		
DODWG			British				Canadian.			
AND OUTPORTS.	r of Ves-	Tons Register.	Fre	tity of sight.	Crew, Number.	r of Ves-	Tons Register.	Quanti Frei	ght. — —	Crew, Numler.
Number.	Number sels.	Tons R	Tons Weight.	Tons Measure- ment.	Crew, 1	Number of Neels.	Tons R	Tons Weight.	Tons Measure- ment.	Crew, 1
Sackville	45 1 114	2,394 210 3,638 109 108,736 518	4,035 20 179,875 88 61,635	41,617	12 65 24 1,318 8 7,013	1 68 2 3 1 87 4 1 1 19 2 21 15 324 24 5 5	576	189 2 500 3,668 99 2,499 240 160 6,732 3,894 334	268 227 60 105	66 624 12 20 10 591 88 5 545 21 866 35
34 Tidnish N.S. 35 Tusket " 16 Tusket Wedge. " 37 Vancouver B.C. 38 Victoria " 39 Walton, N.S. 40 West Isles N.B. 41 Westport N.S. 42 Weymouth " 43 Windsor " 44 Wolfville. "	54 45	133,586 99,262	46,400 13,350	63,452 4,903	6,158 2,807	8 42 79 8 4 11 16 18 260	789 8,678 6,034 119 184 1,152 3,195 1,971 88,884	875 3,164 1,517 13 233 275 2,782 20,336	2,794	119 583 1,575 20 14 58 91 87 8,157

SESSIONAL PAPER No. 11

Inwards, from Sea, at each Port and Outport, &c.—Concluded.

133					I	N BALI	LAST.				
Treight. Standard	Foreign.	British			Canadia	N.		Foreign.			
133	Crew, Number.		20	m	Number of Vessels.	Tons Register.	Crew, Number.	Number of Vessels.	Tons Register.	Crew, Number.	Number.
32 1,963 1,229 4	22 192 1,813 4 1,840 9,977 84 120 84 72 98 13,375 230 15	9,593 3,539 7 7 7 7 7 7 7 7 7 7 7 7 7 7 7 7 7 7 7	4 2,071 1 554 2 3,462 2 57 43 69,593 2 188,193 6 17,146	1,254 36 2,685 305 6 1,035 5,774	1 12 27 21 29 1 38 22 512 1 61 3 129 77 77 13 172 18	90 343 87 1,551 2,015 3,109 26,271 32 3,281 1,000 49,399 36 9,343 383 962 33,514 16,650 6,245 3,044 2,077 26,447 3,210	21	1 4 119 1 1 5 1 5 1 5 7 5 3 1 5 7 5 3		66 1,780 122 	112 113 114 115 116 117 118 119 120 121 122 123 124 125 126 127 128 131 133 134 135 136 137 138 141 142 143 144

2-3 EDWARD VII., A. 1903

No. 6.—Statement of Vessels, British, Canadian and Foreign, entered Inwards,

ABSTRACT BY

		*						WITH	CARG	OES.		
٠	COUNTRIES			British				Canadian.				
WH.	ENCE ARRIVED.	res-	ster.	Quan Fre	tity of ight.	ber.	Ves-	iter.	Quant Fre	ity of ight.	lber.	
Number.		Number of sels.	Tons Register.	Tons Weight.	Tons Measure- ment.	Crew, Number.	Number of sels.	Tons Register	Tons Weight.	Tons Measure- ment.	Crew, Number	
2 Aus	at Britain	662 26	1,863,076 62,659	541,848 1,501	103,061 822	44,069 2,468	15	3,862	1,954		122	
4 Brit	ish Africaish West Indies	42	37,607	12,329	2,150	1,322	100	15,157	19,420	978	659	
8 New	raltarvfoundland	21 249	27,948 155,819			928 6,160	137	24,630	12,958	28	1,278	
10 Azor 11 Relg	entina res	40	98,694	82,905	4,499	1,515	2	699	783		16	
13 Chil 14 Chir	ziliiaaaa and Porto Rico	22	56,105 1,507		5,567	1,690 22		6,291				
16 Dan 17 Den	ish West Indies mark ch East Indies	2	5,006	9,865		72		0,231		0,000		
19 m 20 Egy	West Indies pt		1,864 42,392		12,365	35	13	1,435	2,079		79	
22 Frer	nch Africa					98	3	535	685		21	
25 Gree 26 Haw 27 Holl	enland	1	7,775	2,714	817	139						
29 Italy	and	9 25	14,889 73,218	15,592 21,394	42,170	268 4,038	1	96	133		7	
31 Mex 32 Norv 33 Peru	way and Sweden	4	2,394		4,788	48						
35 Port 36 Russ	ippines cugalsia	··· i	1,506	2,000		24	6	727	616	40	37	
39 Spai	Fisheries n Pierre	23	1,506 18,089 59	21,358		374	1052 3 12	61,308 497 727	35,573 747 203	66	14,031 21 56	
41 Spar	nish Africa	163				8,032		727 337,294	153 615	18,318		
44 Uru	guay	1319	2,639,957	37,797 988,992	1,475			453,258	233,286			

SESSIONAL PAPER No. 11

from Sea, in the Dominion of Canada, during the Fiscal Year ended June 30, 1902.

COUNTRIES.

						`		I	N BALI	LAST.		•	
		Foreign.				BRITISH			Canadia	N.		Foreign.	
Number of Vessels,	Tons Register.	Tons Weight,		Crew, Number.	Number of Vessels.	Tons Register.	Crew, Number.	Number of Vessels.	Tons Register.	Crew, Number.	Number of Vessels,	Tons Register.	Crew, Number.
37 	37,793 912 11,507 1,811 123,554 322 2,585 934 100,991 130 2,339 5,492 616 114,806 647 7,322 8,475 991	34,297 25 6,290 2,000 254,380 300 1,610 900 1,926 160 5,458 9,895 500 68,162 422 10,230 13,827 2,800 4,661	451 1,710 60 3,356 5,458 11,399	625 15 332 66 2,008 11 50 15 3,373 7 29 1,923 12 102 164 19	192 22 23 39 1 1 301 9 2 5 5 2 34 2 1 3 3 1 1 2 1 4 4 2 2 5 5	389,405 4,659 56,493 7,827 2,665 1,505 55,206 17,996 4,080 9,947 2,845 90,564 2,976 7,907 412 3,729 1,942 4,945 1,751 2,071 2,302 3,962	6,444 180 1,061 1123 30 23 3,869 54 40 45 5,216 119 63 26 42 41 41 52	120 9 9 9 1300 11 1 1 5 5 1	5,908 10,922 5,685 50,525 777 299 4,756 2,201 1,583 1,750 1,118 1,956	116 133 93 1,697 14 8 74 50 21 21 	222 9 9 1 28 5 1 3 3 2 5 4 1 25 1 4 8 5 23 3 40 3 2 1 5	204,966 9,991 9,514 145 13,777 4,698 323 3,053 3,363 1,927 6,206 2,166 2,767 15,868 428 12,370 5,737 12,698 4,846 21,197 3,674 4,534 37,061 2,959 1,804 451 4,413 4,413	3,303 130 141 9 403 69 6 45 48 33 123 63 32 196 196 323 12 196 6 45 6 6 45 48 63 63 63 63 63 63 63 63 63 63
404 9 36 2212	28,835 13,200 12,454 918,755		•••••	7,248 207 685 59,823	14	5,144 7,777 2,522 7,048	1,180 197 148 100 6,996	91 1	41,472 8,398 1,097 336,227	462	527 2 66 3,447 1	40,483 2,098 13,101 1,124,767 1,148	9,164 37 869 44,440 16
2932	1397562	571,355	71,329	76,860	923	1,064,709	26,983	2909	475,915	26,550	4,470	1,571,633	61,237

2-3 EDWARD VII., A. 1903

No. 6.—Statement of Vessels, British, Canadian and Foreign,

RECAPITU

			FRE	GHT.	
	Number of Vessels.	Tons Register.	Tons Weight.	Tons Measurement.	Crew, Number.
Vith Cargo— British. Canadian. Foreign	2,786	2,639,957 453,258 1,397,562	988,992 233,286 571,355	178,813 23,415 71,329	72,33. 35,88 76,86
Total	7,037	4,490,777	1,793,633	273,557	185,07

SESSIONAL PAPER No. 11

entered Inwards, from sea, by Ports and Outports, &c.—Concluded.

LATION.

			Frei	GHT.	
a -	Number of Vessels.	Tons Register.	Tons Weight.	Tons Measurement.	Number of Crew.
In Ballast— British	923 2,909 4,470	1,064,709 475,915 1,571,633			26,983 26,550 61,237
	8,302	3,112,257			114,770
	15,339	7,603,034	1,793,633	273,557	299,849

2-3 EDWARD VII., A. 1903

No. 7.—Statement of Vessels, British, Canadian and Foreign, entered Outwards,

								WITH	CARGO	DES.	
	рория			British.					Canadia	N.	
	PORTS AND OUTPORTS.	f Ves-	ster.	Quant Frei	ght.	nber.	f Ves-	ster.	Quant Freig		uber.
Number.		Number of sels.	Tons Register.	Tons Weight.	Tons Measure- ment.	Crew, Number.	Number of V sels.	Tons Register.	Tons Weight.	Tons Measure- ment.	Crew, Number.
$\frac{1}{2}$	Advocate Harbour .N.S. Alberton P.E.I.							3,876 587	7,000		179 35
3	Alma N.B.						2	197		203	10 363
5	AnnapolisN.S. Apple River						17	11,530 1,644	3,100	34,470	73
6	Arichat "Baddeck "Baie Verte. N.B.	ł			1		3	$\frac{340}{288}$			15 10
8	Baie VerteN.B. BarringtonN.S.	2	2,597		7,991	40					
10	Bass River		9.040				2	428	85		12
12	Bathurst N.B. Bayfield N.S.	3	3,849			64	11	1,463	290		37 68
13 14	Bear River						52 33			27,563 5,583	315 185
15	Bradore Bay Que.	5	535	668		30	6		340 1,431		62 54
17	Bear River "Belliveau Cove." "Bradore Bay. Que. Bridgetown N.S. Bridgewater "Buctouche N.B. Campbellton "Campobello" N.S. Canning N.S.	2	538		941	13	$\frac{11}{30}$		1,401	1,100 $11,066$	211
18 19	Buctouche N.B. Campbellton	3	4,332		11.731	66	2	968		1,630	20
$\frac{20}{21}$	Campobello						43	685 1,053	388	223	92 27
22	Canso						2	236	280		13
24	CardiganP.E.I. Charlottetown	$\frac{2}{6}$	2,631 24,893	157 757	335	11 54	73		6,131	1,507	2,278
25 26	ChathamN.B. ChemainusB.C.	16	24,893 1,297	757 1,316	69,988 2,793	360		2,379 1,234	214	5,383 3,015	67 17°
27	ChesterN.S.						2				
29	Cheticamp						39	101 6,121	- 47 11,678	• • • • • •	211
30	ChicoutiniQue. Church PointN.S.	3	5,615	4,760	2,010	77	31	2,927		5,271	156
32	Clark's Harbour						41	4,114	8,348	10,672	233
34	ClementsportN.S. ComoxB.C. CrapaudP.E.I.	24	43,594	45,167		1,007	32	19,628	24,396		1,663
36	Dalhousie N. B.						5 6	473 1,307	712	2,287	29 42
37	Digby N.S. Dorchester N.B.	1					7	1,248 1,215	775	3,548	$\frac{41}{52}$
39	Dorchester. N.B. Douglas. B.C. Five Islands N.S.						20	128			20 97
41	Freeport						2	2,119 102	3,500		8
42 43	Fredericton N.B. Gabarouse N.S.						26	2,412	,	4,925	111
44	GaspéQue. Great Bras d'OrN.S.	8	1,022 1,232	873 896		50 74	10	1,555	1,041	730	79
46	Georgetown P.E.I.	3		70	1	13	3	338	411		16 110
48	Grand HarbourN.B. Halifax, N.SN.S.	273	407,879	196,403		11,053		1,305 94,597	949 40,988		8,074
49	Hantsport " Hall's Harbour						14	6,593 124	5,600	250	98 5
51	Harbourville	2	3,038	6.069	8,270	49	5	295 327	654	88 914	15 16
53	Hillsborough "			6,068			41	13,592	19,384	2,100	278
	Ingonish N.S. Isaac's Harbour	$\frac{5}{1}$	205			51					

SESSIONAL PAPER No. 11

for Sea, at each Port and Outport, during the Fiscal Year ended June 30, 1902.

					1				· · · · · · ·					
			-					IN	BALL	AST.				
		Foreign				Britisi	ł.		CANADIA	AN.		Foreig:	N.	
f Ves-	ster.	Quant Frei	ght.	nber.	f Ves-	ster.	nber.	f Ves-	ster.	nber.	f Ves-	ster.	nber.	
Number of Vessels	Tons Register.	Tons Weight.	Tons Measure- ment.	Crew, Number.	Number of Ves sels.	Fons Register.	Crew, Number.	Number of Ves	Tons Register.	Crew, Number.	Number of V sels.	Tons Register.	Crew, Number.	Number.
					4		-	-		-	1			-4
14	2,107	3,800		69								· · · · · · · · ·		1
3 2 39	268 698 5,897	1,200 9,800	322 1,600	12 15 207										2 3 4 5
14	4,858 5,945	985		43 127				59	1,190	416	13	938	52	5 6 7 8 9
			12,402				•••	2	188	10	54	3,061	847	10
14	14,005			213										11 12
2	190		188	11				····i	52					13 14 15
1 14	85 6,465 932	180	140 11,348 1,858	3 147										16 17
21 13	14,697 232	203	30,254	21 254 32				14	182	34	38	804	106	18 19 20
$\frac{1}{3}$	291 240	248		7 23				348	28.722	5.260	253	21,077	4,614	21 22 23
18 45 23	16,568 43,967 28,384	468	329 101,408 70,772	884 697 388				1 2 15	19 34 977	106	1 1 37	68 991 2,829	16 19 359	24 25 26
5 5	53	5		5							3	255	60	27 28
5 1	2,602 5,503 94	4,080	9,451	36 85 6				1	880	11				29 30 31
47	136 47,866	55,520		20							···· 7			32 33
$\frac{32}{7}$	21,581		44,264	1,094	1	1,267	28	3	507	49		2,271	75	34 35 36
37	100	961		23							3	239	29	37 38
31	400	. 961		136				• • •		• • • •		50	22	39 40 41
$\frac{2}{2}$	309 176	50	625	10 37										42 43
2	5,423	238	8,280	85			• • • •	6	195	31	2	198	36	44 45 46
$\begin{array}{c} 91 \\ 216 \\ 2 \end{array}$	1,331 152,403 639	1,078 97,865		$\frac{220}{5,095}$	3		143	3	41	6	$\begin{array}{c} \bar{6} \\ 13 \\ 26 \end{array}$	97 16,983	15 296	47 48
		1,070		12								5,951	511	49 50
7 124	9,952 47,977	20,954 81,960		138 874										51 52 53
				014							5	393	95	54

2-3 EDWARD VII., A. 1903

No. 7.—Statement of Vessels, British, Canadian and Foreign, entered

									•		
								WITH	CARGO	DES.	
	рория			British.					Canadiai	N.	
	PORTS AND OUTPORTS.	Ves-	ter.	Quant Frei	ity of ght.	lber.	Ves-	ter.	Quanti Freig		lber.
Number.		Number of Vessels.	Tons Register.	Tons Weight.	Tons Measure- ment.	Crew, Number.	Number of sels.	Tons Register.	Tons Weight.	Tons Measure- ment.	Crew, Number.
Z		Nu	To	====	N	Ç.	Nu	Tol		M	Cre
~ (1	T I D NIG			•							
57	Jordan BayN.S. Kingsport						15	2,352 465		3,408	19
59	Ladner B.C. Ladysmith	27	39,777	59,097		828	87 87	67 25,755	80 44,849		37 865
	La Have N.S. L'Ardoise						12	1,203			61
62	Liscombe	2	3,057		8,300	51	5	631	950		28
. 64	Liverpool						40	364 5,680	3,742	5,020	
66 66	Lockeport	98	216,743	363,061		2,868	35 24	$ \begin{array}{r} 2,465 \\ 18,578 \end{array} $	1,902 31,665		430 425
67	Lunenburg" Magdalen IslandsQue.						60	7,777 291	2,557 257	12,323	
69	Mahone Bay N.S.						17	2,019		3,511	117
71	Maitland						$\frac{3}{2}$	246 66	450 20		12 8 5
$\frac{72}{73}$	MataneQue. MerigomishN.S.	4	6,611		7,679	94	$\frac{1}{2}$	89 203	290	89	5 10
74	MeteghanN.B.					100	28	2,639	222	3,865	134
76	Montague P. E. I.	2	6,575 127	161		100 12	2	1,880 214	3,801 288		88 13
77 78	Montreal Que. Morden N.S.	321	882,139	1,108,059	97,542	19,370	38	26,978 287	27,841	2,727	775 16
79 80	Murray Harbour "	····i								9 649	
81	NanaimoB.C.	8	17,136	32,655	5,047	23 251	15 26	1,291 5,415	9,969	3,643	$\frac{61}{261}$
83	New Alberni	13	19,543		48,200	341	18	4,189		9,100	128
84	New LondonP.E.I. New WestminsterB.C.	9	77 12,798	70	1	8 200	21	1,355	2,751		154
86	North HeadN.B.		12,100	10,100			16	1,038	2,131		63
- 88	NorthportN.S. North Sydney	264	66,637	43,321		5,763	46	8,166	4,784		470
89	Parrsboro	5 7	9,112 1,590	15,000		125 56	123 31	21,702 4,921	39,000 183	9,343	760
91	Percé "	$\frac{1}{9}$	220	220		8	4	886	500	270	43
93	PictonN.S. Port Gilbert					136	42	977 4,465	905	7,652	23 227
	Port Greville						22 78	4,987 28,493	7,000 1,977		$\frac{151}{2,155}$
96	Port Hood						1	119	6		6 5
98	Port Medway						2	92 218	210	214	11
100	Port MorienB.C.	1	69	35		10	2	162	264		9
101	Port WilliamsN.S.		•••••			• • • • • •	4 27	985 1,055		600	27 282
103	Pugwash "	2	3,112		5,745	44				10.515	
105	Quaco N.B. Quebec Que.	136	390,433	32,275	266,578	8,713	51 6	4,613 3,156	60	12,517 $6,375$	231 65
106	Richibucto N.B. Rimouski Que.	5	8,592		10,513	125	11	3,220 633		6,816 798	90 21
108	River BourgeoiseN.S. Rivière-du-LoupQue.	5			17,165						
110	River Hebert N.S.		7,741		17,100	120	41	5,612		8,180	250

SESSIONAL PAPER No. 11
Outwards, for Sea, at each Port and Outport, &c.—Continued.

					9			IN	BALL	AST.				
		Foreign				BRITISE	Ι.		CANADIA	N.		Foreign	٧.	
f Ves-	ster.	Quant Frei		nber.	of Ves-	ster.	nber.	of Ves-	ster.	nber.	of Ves-	ster.	uber.	
Number of Vessels.	Tons Register.	Tons Weight.	Tons Measure- ment.	Crew, Number.	Number o	Tons Register.	Crew, Number.	Number o	Tons Register.	Crew, Number.	Number o	Tons Register.	Crew, Number.	Number.
3	1,707		2,542	30							2	169	39	56
····	118,308	158,717		3,099				12 24 24 25	308 2,325	31 230			573	58
10	4,122	70	8,400	93	10	165	53	1	51	12	29	2,278	507	61
165 44 82	12,368 2,493 137,954	10,565 1,555 313,648	560	2,548 588 1,906		121	27	1	199	6 27	12		92	64 65
2	123	145		8				187 33 18	16,700 3,070	2.968		583	501 110 102	67 68 69
5	3,225		4,160	60			- • •							70 71 72
2	1,956	3,850 108		·····żs										73 74 75
34	63,624	96,221	7,459	994	5	11,470	187	1	335	117	15	11,512	194	76 77 78 79
10 124 4	183 175,620 1,584	$\begin{array}{c} 29\\ 334,918\\ 2,200 \end{array}$		$\begin{array}{c} 21\\ 4,256\\ 60\\ 217 \end{array}$				19 4 14	458 58 773	12 97	5	707	89	80 81 82
19 1 80	11,316 1,325	2,212	24,320	· · · · · · · · · · · · · · · · · · ·				1 14	96 376	5 48				83 84 85
80 5 15	1,600 4,657 5,900	1,529 2,252	9,150	266 65 290		46,513	2,522	130 32	23,659 18,278 1,728	1,048 611	163	29,584	2,801	86 87 88 89
14 6 16	8,515 4,165 14,704	135 850 14,502	13,786 3,035	150 76 283				18	1,728	176	····i	979	21	50 91 92
2 4 52	188 790 21,354	1,300 991	375	10 28 1,513										93 94 95
1 2	1,354	339	1.463	18 32				8	113	45	 1 8	99 624	127	
70	79	128		5 1,183				39		1,053				99 100 101
70 9 2 54	5,073 6,104 429 76,354	1,086	8,777 867 75,770	1,183 119 12 1,177		3,508			1,006	8	2	355		102 103 104 105
4 8	1,300 6,790		2,856 8,472	31 109								100		106 107 108
1 38	1.743		3,043 9,910	24					2,000]			109 110

2-3 EDWARD VII., A. 1903

No. 7.—Statement of Vessels, British, Canadian and Foreign, entered

					w	тн с	ARC	GOES.			
	PORTS			BRITIS				0	CANADIAN	ι.	
	AND OUTPORTS.	Ves-	ster.		tity of ight.	nber.	r Ves-	ster.	Quant Frei		aber.
Number.		Number of sels.	Tons Register.	Tons Weight.	Tons Measure- ment.	Crew, Number.	Number of sels.	Tons Register.	Tons Weight.	Tons Measure- ment.	Crew, Number
111	River JohnN.S.				-		1	0.5	95		
112	RockportN.B. RusticoP.E.I.						1	95 120			1 4
113	RusticoP.E.I. SackvilleN,B.						7	641	896		32
115	Salmon River N.S.						11	805		2,440	
116	Shediac	11	6,027 1,666	3 000	12,054	111	6	825	1,200		31
118	Shelburne "						28	3,293	1,142	2,930	170
119	Shippogen N.B.			700		31	6	1,195	99	110	40
121	Shippegan N.B. Sorel Que. Souris P.E.I.	6	8,059	728	3,509						
122	Souris						23 15	2,083 3,029	1,451		
124	Stickeen						13	3,029	4,653		82
125	Stickeen. Summerside. St. Andrews N.B.	1	71	67		5	16	6,794			240
126	St. AndrewsN.B. St AnnsN.S.			67			14	573	16		
128	St. George N.B.			151,968			41	1 364		3,040	
	St. John	113	256,843	151,968	194,572	4,706	596 10	64,865		179,954	$\frac{2,690}{205}$
131	St. PetersP.E.I.						1	34	17	7	3
132	St. PetersP.E.I. St. StephenN. B.	070	101700	190 000			2	198	239		1017
134	Sydney N.S. Three Rivers Que.	$\frac{258}{22}$	164,792 42,102	136,602 8,473		3,018 773	72	32,053	32,640		1,017
135	Thorne's CoveN.S.						7	603	1,022	1,531	53
137	Tidnish	11	1,236	1,855		61					1
138	Tusket Wedge "	1	1,653	1.916	40000	25	13	2,798	2,728		162
139	Vancouver B.C. VernonRiverBridgP.E.I	65	145,423	84,523	105,388	6,964	77	34,224 179	14,981 248	17,940	2,152
141	Victoria B.C.	. 20	45,912	3,003	2,436	1,561	54	25,175	2,907	822	1,816
	Wallace N.S. Walton						13	6,245	6,415	$\frac{270}{7,650}$	6 76
144	West IslesN.B.						136	1,295	1,872		279
145	WestportN.S.						4 38	118 4,368	105 122	16 16,552	$\frac{12}{228}$
147	Weymouth						136	45,349	70,751	7,127	666
148	Wolfville 11					6 200					
149	Yarmouth "	91		5,383	89	6,320	157	84,658	20,910	381	4,354
	Total	1899	2,944,153	2,349,048	888,881	76,006	3780	791,938	526,598	463,482	39,035

SESSIONAL PAPER No. 11
Outwards, for Sea, at each Port and Outport, &c.—Concluded.

								IN	BALL.	AST.			
		Foreign				British	ı		CANADIA	N.		Foreig	v.
Number of Ves-	Tons Register.	Quant Frei Meight.	Tons Measure.	Crew, Number.	Number of Ves-	Tons Register.	Crew Number.	Number of Ves-	Tons Register.	Crew Number.	Number of Ves-	Tons Register.	Crew, Number.
4 145	2,648 10,321 525	5,970 3,493	475	93 2,249 8				3		12 18 489		8,017	1,500
74 2 1 557	5,336 165 91 31,816	240 132 5,522	3,015	352 13 17 2,457	3		37	11 94 5 34 7	1,360 2,754 762	114 655 108 159 84	38	33,748	212
11 962 4 15 119 2 1	730 246,644 1,352 288 168,052 618	217 11,712 338 242 124,155 73	1,549 225,923 56	47		13,385		142 11 54 1	9,641 90	71 421 15	120 10 32 16	2,409 22,373	1,345 40 114 353
2 6 13 329 586	5,047 274,549 316,251	73 2 868 4,571 74,222	88,620	32 83 175 14,780		12,780	180	• • •	22,898	1,791 2,271	21 197 544	1,887 45,071 421,254	6,419
1 103 14 11 51 5 13	411 481 1,061 1,775 1,626 36,675 4,513 7,603	950 1,467 3,162 64,301 1,923 8,219	3,925 407 2,961 688 1,882	222 56 63 279 62				29	2,063	164	26	368	67
$\frac{13}{4871}$	$\frac{7,603}{2,268,715}$		833,302	126	$\frac{1}{222}$		70 8,782		7,248			12,373 690,427	$\begin{array}{c c} 2,925 \\ \hline 48,909 \end{array}$

2-3 EDWARD VII., A. 1903

No. 8.—Statement of Vessels, British, Canadian and Foreign, Entered Outwards,

ABSTRACT BY

								WITI	H CAR	GOES.	
	COUNTRIES TO			British.					Canadia	N.	- 1
	WHICH CLEARED,			Frei	ght.				Frei	ght.	1
Number.		No. of Vessels.	Tons Register.	Tons Weight.	Tons Measure- ment.	No. of Crew.	No. of Vessels.	Tons Register.	Tons Weight.	Tons Measure- ment.	No. of Crew.
2 3 4	British Africa British Guiana	33 70	69,872 175,191	1,392,933 28,150 138,060	743,652 43,433 275	2,577 2,682	$\begin{array}{c c} 1\\2\\13\end{array}$	13,713 1,956 1,611 2,004	2,472 543	27,006 2,830 3,591 2,646	$\frac{2}{2}$
6	British East Indies British West Indies	38	2,580 40,799	5,313 47,257	6,030 688	28 1,376	93	14,103	7,587	21,609	59
8	Gibraltar Newfoundland Argentina	536	176,843	87,361	119	8,903	301 36	106,269 20,149	78,108 17,924	935 24,821	3,82
10	Belgium Brazil.	17 12	$44,072 \\ 2,726$	45.691 2,382	1,923	711 96		4,941	2,824	3,589	12
13	Chili	13	30,991	7,022	10,879	1,191					
15	Cap de Verde Cuba and Porto Rico France	18	37,733	30,777	7,807	798	104	278 19,440 680	300 17,147 317	39,330 630	69
17 18	French Africa French West Indies				1,001		1	107	55	150	
19 20	Germany	1	1,548	204	.,	22					
21	Holland.	$\frac{2}{1}$	4,961 83	10,085 78		65 5					
23	Japan	22	65,034	28,500	37,365	4,006	5	915		1,600	
25	Mexico No way and Sweden	 11	6,027		12,054	111					
27	Peru Portugal Portugal	6	664	671		36	3	547	81	860	
29	Russia	1	2,365	5,331	6,347	32	• • • •				
31 32	Sea Fisheries	9	530 12,251	288 6,413	4,769	$\frac{104}{202}$	6	29,884 1,915	1,817 127	3,641	5,90
34	Spanish Africa. St. Pierre. Uruguay	52	3,063 473	4,289	2 828	240	99 4	2,610 8,583 1,452	6,101 617	5,361 2,178 2,321	48
36	United States	300		508,243	12,710		2633	560,781	390,575	320,380	26,45
	Total	1899	2,944,153	2,349,048	888,881	76,006	3780	791,938	526,598	463,482	39,03

SESSIONAL PAPER No. 11

for Sea, from the Dominion of Canada, during the Fiscal Year ended June 30, 1902.

COUNTRIES.

	A							IN	BALL	AST.				
		Foreign				British			Canadia	N.		Foreig:	γ.	
No. of Vessels.	Tons Register.	Tons Weight.	Tons Measure- ment.	No. of Crew.	No. of Vessels.	Tons Register.	No. of Crew.	No. of Vessels.	Tons Register.	No. of Crew.	No. of Vessels.	Tons Register.	No. of Crew.	N. 1
372 29 9	367,343 36,626 9,832	191,450 13,709 1,350	468,895 80,434 15,125	5,929 496 142	11 3 7	23,432 7,084 13,255	333 280 181				5 	7,032	106	
21 1 63 7 4 4 8 12	14,844 912 106,396 6,068 4,564 2,364 6,210 27,731	22,220 1,500 27,525 2,838 5,420 710 5,027 3,689	1,355 97 5,770 1,992 2,203 14,685 7,259	363 15 1,518 73 77 36 103 894	28	24,955	910	49	19,187	760	88	30,120	974	1 1 1
14 34 3	12,244 41,575 1,555	12,827 49,295 400	1,613 16,727 2,334	247 767 32	i	1,942	25	2	372	26	1	665	47	1
13 4 2 1 4 1 6 2 6 1 14 14 15 97	25,917 	3,596 8,304 3,635 6,102 5,750 27,164 1,900 600 10,623 4,577 12,563	5,258 3,919 7,265 1,753 2,562 7,825 750 4 10,005 3,841 139	436 99 30 27 40 35 173 36 76 64 43 7,898 185 51 1,117	3 111	3,824 5,720	189 1,351	2	107	15,699	7	3,255	193	
	$\frac{1,499,268}{2,268,715}$		171,492 833,302		39	87,026 217,105	1,937		113,531 216,116	7,056		512,206		

2-3 EDWARD VII., A. 1903

No. 8.—Statement of Vessels, British, Canadian and Foreign, entered Outwards, for Sea, from the Dominion of Canada, during the Fiscal Year ended June 30, 1902.

RECAPITULATION.

·	Number of Vessels.	Tons Registrar.	QUANTITY O	Tons Measurement.	Crew, Number.
With cargo— British Canadian Foreign Total	1,899 3,780 4,871 10,550	2,944,153 791,938 2,268,715 6,004,806	2,349,048 526,598 1,554,985 4,430,631	888,881 463,482 833,302 2,185,665	76,006 39,035 90,021 205,062
In ballast— British	222 1,938 2,257 4,417	217,105 216,116 690,427 1,123,648			8,782 23,549 48,909 81,240
Grand total	14,967	7,128,454	4,430,631	2,185,665	286,302

SESSIONAL PAPER No. 11

RECAPITULATION BY PORTS AND OUTPORTS.

No. 9.—Summary Statement of Sea-going Vessels, entered and cleared at each Port during the Fiscal Year 1902.

	Total.	No. Tons.		52 465										:			3 154 45 9,603
 VESSELS DEPARTED.	Foreign.	Tons.	2,107	268	5,897 938 850 850	3,945 3,061	14,006		190	6,465	932	1,036	21,317		16,636 44,958	31,213	2,602
VESSELS	Fol	No.	14	ଟର କମ	8 E I	1 or 12	14		7	14	212	51	256		19 46	9 e	2 - 20
	British.	. Tons.	3,876	11,530	1,530	2,597	428	1,463	3,540	6.555	5.300	367	28,958	1,212	52,365	3,508	7,001
	В	No.	98	8 00	12 65 65	0 01 01	ବାକ	11 22	23	33	. 10	57	350	+	22 23	17	6.04
	Total.	Tons.	6,234	6,291	6,433	8,020 3,063	428 20,240	5,153	3,560 1,110	793	932	36,327	58,914	143	44,974 65,841	29,246	32 17,445
	T	No.	14	en 88	747	±1135	197	4 5	10	o 15	122	639	650	×	22	88 4	46
VESSELS ARRIVED.	Foreign.	Tons.	2,107	174 698	5,327	5,099	16,391		386	85	5.618	12,494	18,704		18,458	27,409	7,381
VESSEL	Fo	No.	14	ରର	స్ట్రార	. 8	16		67	-12	210	473	229		5 2	900	
	British.	Tons.	4,127	5,593	1,106	2,921 65	3,849	595	3,174	2.635	5.108	23,833	40,210	143	26,516	1,837	32 10,064
	a	No.	27	:: 3:1:	1397	4 co −	C1 CC	4 5	8 2	15.8	4	166	421	» г	25.77	15	. T &
	PORTS AND OUTPORTS.		Advocate Harbour, N.S	Alberton, F.E.1. Alma, N.B. Annapolis, N.S.	Apple River, N.S. Arichat, N.S.	Baddeck, N.S. Baie Verte, N.B. Barrington, N.S.	Bass River, N.S. Bathurst, N.B.	Bayfield, N.S. Bear River, N.S.	Belliveau Cove, N.S Bradore Bay, Oue	Bridgetown, N.S. Bridgewater, N.S.	Buctouche, N.B.	Campobello, N.B.	Canso, N.S.	Caragust, P. E. I.	Charlottetown, P.E.I. Chatham, N.B.	Chemainus, B.C.	Cheticamp, N.S. Cheverie, N.S.

No 9.—Summary Statement of Sea-going Vessels entered and cleared at each Port, &c.—Concluded.

2-3 EDWARD VII., A. 1903

676,568 13,124 13,317 61,569 205 393 4,288 4,383 11,118 3,021 136 4,114 115,133 22,888 Tons. Total. No. 309 176 5,423 VESSELS DEPARTED. Tons. Foreign. No. 64,996 473 1,307 1,248 1,215 1,215 2,119 2,119 2,412 1,346 6,593 6,593 1124 295 3,365 13,592 2,577 1,232 658 Tons. British. RECAPITULATION BY PORTS AND OUTPORTS. No. 614 935 196 176 9,286 1,105 995 118 3,099 119 119 11,525 13,525 13,901 2,001 3,507 128,695 37,138 1,540 3,645 Tons. Total. 1,011 32288 No. 52,513 594 176 7,209 VESSELS ARRIVED. Tons. 2 5225 No. Tons. British. 128055 :322221168 - 2742101 1 No. Gaspé, Que Ge. Bras D'Or, N.S Georgetown, P.E.I Glace Bay, N.S Grand Harbour, N.B Comox, B.C. Grapand, P.F. I. Dalhousie, N. B. Chicoutimi, Que Church Point, N.S. Clark's Harbour, N.S. Digby, N.S. Dorchester, N.B. Clementsport, N.S. Halifax, N.S. Hantsport, N.S. Hall's Harbour, N.S. Harbourville, N.S. PORTS AND OUTPORTS. Guysboro', N.S.... Harvey, N.B. Hillsborough, N.B. Ingonish, N.S. Isaac's Harbour, N.S. Jordan Bay, N.S.... Freeport, N.S. Gabarouse, N.S..... Kingsport, N.S ... Douglas, B.C. Five Islands, N.S.

SESSI	ONAL	PAPER	No. 11
-------	------	-------	--------

372 3,455 3,455 10, 186 10, 189 19,354 23,065 3,779 3,678 3,678 9,955 9,955	28.03 10,411 10,411 10,513 28.774 28.63 19,651 11,581 173 173 173 173 173 173 173 173 173 17	26,355 176,078 176,078 32,542 15,026 5,271 24,044 4,653 5,777	19,847 200 304 2,196 310 16,302 985 6,483 9,216
810% 01 + 4 84 6 5 4 4 4 8 8 8 8 8 9 01 01 01 01 01 01 01 01 01 01 01 01 01	2824 2824 2824 2824 2824 2824 2824 2824	230 654 1146 1176 252 264 264 264 264 264 264 264 264 264 26	130 101 101 101 111
126,199 6,400 13,495 2,493 143,427 143,427 130,633 430	1,956 1,956 171 75,136 183 176,327 1,584 11,316	1,657 4,657 35,484 8,515 4,165 115,683 1188 790	21,354 81 81 99 1,978 79 79 5,428 6,104
152 122 144 122 144 154 154 154 154 154 154 154 154 154	22 11 10 129 14 14	84, 178, 14, 14, 14, 17, 17,	10 10 11 17 74
246 67.8373 8.4557 8.4557 8.3549 8.3549 8.3559 8.4477 8.44	203 2,639 8,455 676 920,587 458 3,086 22,324 23,732 173	139,594 139,594 13,554 6,511 1,106 8,361 4,465 4,987	28,493 119 205 205 218 231 231 16,302 985 1,055 3,112
1138 128 126 126 126 126 126 126 126 126 126 126	282 28 28 28 28 28 28 28 28 28 28 28 28	146 176 176 188 38 12 22 22 22 22 22	% → 6 0 0 0 0 0 0 0 0 0 0 0 0 0 0 0 0 0 0
181,173 11,763 11,763 11,165 11,165 16,304 5,457 23,285 23,285 23,285 24,341 393 66 66 99 99	12, 206 12, 206 992, 027 1, 620 1, 620 1, 630 1, 584 33, 850 9 350	25, 28, 28, 28, 28, 28, 28, 28, 28, 28, 28	55,898 307 1,978 16,302 1,161 1,161 7,727 7,727
22 1 1 1 2 2 2 2 2 2 2 2 2 2 2 2 2 2 2	4.3 119 127 127 88 127 128 88 4	25.5 2.5 2.5 2.5 2.5 3.5 5.5 5.5 5.5 5.5 5.5 5.5 5.5 5.5 5	0.42 0.00 0.00 0.00 0.00 0.00 0.00 0.00
122,113 6,058 12,260 2,742 155,116 1,431 230 3,225	2, 797 72, 808 1, 178 166, 634 1, 584 12,548	1,230 2,446 36,521 9,738 22,880 29,071 376 587	21,318 81 81 81 99 1,978 148 2,768 6,335 6,346
123 % % 151 125 128 129 120 120 120 120 120 120 120 120 120 120	1 8 112642	201 201 771 19 85	252 10 10 10 10 10 10 10 10 10 10 10 10 10
619 63,060 11,763 11,763 10,4 10,4 10,4 11,2 11,2 11,2 11,2 11,2 11,2 11,3 11,3	4,705 9,409 919,219 919,219 142 142 13,261 21,302	24,663 126,152 36,095 4,329 736 20,918 61 4,705 5,863	31, 940 226 113 483 5,031 1,161 1,181 1,218
8444 88 444 88 44 84 84 84 84 84 84 84 8	21 21 18 18 18 18 18	623 264 26 30 4 4 2 4 4 4 4 4 4 4 4 4 4 4 4 4 4 4 4	1500 455 884
Ladner, B.C. Ladysmith, B.C. La Have, N.S. L'Ardoise, N.S. Lisconbe, N.S. Little Narrows, N.S. Lockeport, N.S. Lockeport, N.S. Lockeport, N.S. Magdalen Islands, Que. Manone Bay, N.S. Margaree, N.S.	Merigonish, N.S. Metegehan, N.S. Montegen, N.S. Montague, P.E.I. Montreal, Que. Morden, N.S. Murray Harbour, P.E.I. Musquash, N.B. Nanauno, B.C. New Alberni, B.C. New Castle, N.B. New London, P.E.I. New London, P.E.I. New Mostumister, R. C.	North Head, N.B. North Port, N.S. North Sydney, N.S. Parrsboro, N.S. Paspebiac, Que. Percé, Que. Pictou, N.S. Port George, N.S. Port Greville, N.S. Port Greville, N.S. Port Greville, N.S. Port Hacting, N.S.	Port Hashesbury, N.S. Port Hawkesbury, N.S. Port Hood, N.S. Port Medway, N.S. Port Morien, N.S. Port Mulgraw, N.S. Port Simpson, B.C. Port Williams, N.S. Port Williams, N.S. Pubnico, N.S. Pubnico, N.S.

54222883325245

2-3 EDWARD VII., A. 1903

Tons. Total. No. No. 9.—Summary Statement of Sea-going Vessels entered and cleared at each Port, &c.—Concluded. VESSELS DEPARTED. Tons. Foreign. No. Tons. British. RECAPITULATION BY PORTS AND OUTPORTS. No. Tons. Total. No. VESSELS ARRIVED. Tons. Foreign. No. Tons. British. No. PORTS AND OUTPORTS.

Quaco, N.B. 45 3,499 2 4,598 77 721,749 14 23 429 77 721,749 14 23 429 77 721,749 14 2 77 74 1 2 77 14 2 15 15 14			5,04	475,24	16,01	4,52	88.6	0,48	19.04	10,24		12	21	79	2	3		5,03	5,13	23,56	1,79	60	300	15,53	2,91	9,59	1,36	98'9	68,89	92	2,12	609,00	5,03	G G	10 50	14,00
45 5,499 2,499 4,4138 772,7740 145 3,928 8 14,647 145 3,928,103 5 2 6 1,740 145 3,929 4 613 5 2,907 5 7,740 12 4,647 11 8,92,03 4 8 5 2,907 4 12 4,647 11 8,220 4 8 11,914 8 9,229 4 8 11,914 11 3,220 4 8 11,914 41 5,612 38 8 11,914 41 5,612 38 8 11,914 41 5,612 38 8 11,914 41 5,612 38 8 11,914 41 5,612 38 8 11,914 41 5,612 38 8 11,914 41 5,612 38 8 11,914 41 5,612 38 8 11,914 41 41 41 41 41 41 41	_	1	33	201	16	15	5	-	5	2,5	-1		67	7	14	**		11	11	331	7	- 10	9 8	000	636	148	ಪ	17	758	2	54	1 935	200	3	100	loot
45 3,499 2 44,138 278 772,740 145 38,103 4613 <t< td=""><th></th><td></td><td>429</td><td>77,140</td><td>6,790</td><td>1.300</td><td></td><td>1 7.42</td><td>1,1 10</td><td>0,000</td><td></td><td></td><td></td><td></td><td></td><td></td><td>:</td><td></td><td>2,648</td><td>18,338</td><td>505</td><td>070</td><td></td><td>0,330</td><td>165</td><td>016</td><td></td><td></td><td>65,564</td><td></td><td>735</td><td>968 905</td><td>9168</td><td>6,100</td><td>0 604</td><td>7,00%</td></t<>			429	77,140	6,790	1.300		1 7.42	1,1 10	0,000							:		2,648	18,338	505	070		0,330	165	016			65,564		735	968 905	9168	6,100	0 604	7,00%
45 3,499 2 4,429 47 3,928 51 241 677,602 37 44,138 278 721,740 145 6 9,001 5 7,233 12 4,647 11 83 1,550 3 888 1,547 11 146 5 8,056 3 8,888 8 11,914 5 23 3,631 38 7,716 61 11,347 11 12 2,206 4 822 4 7 1,134 11 2 2,22 4 82 1,240 10 10 5,478 11 3 4,59 1 2,498 6 2,438 7 7 4 1,204 1 10 10 10 5,478 11 4 1,204 1 1,204 1 1,204 1 4 1,204 1 1,204 1,204											:						:		7	951		1	::	74	21	33			710		19	1 089	1,007	11	: 1	1.14
45 3,499 2 4,429 47 3,928 241 677,602 37 4,4138 278 721,740 6 9,001 5 1,740 12 4,647 83 1,550 8 11,914 4,647 83 3,631 3,888 8 11,914 12 2,207 3 8,858 8 11,914 12 2,222 3 4,656 4 822 47 5,478 12 919 1 2,498 6 11,347 11,347 11,347 12 1,204 1 1,705 1 2,498 6 2,458 12 1,204 1 1,204 1,204 1,204 1,204 1 1,204 1 2,498 6 2,438 6 2,438 1 1,204 1 1,204 1,204 1,204 1,204 1,204 1 1,204 1			4,613	398,103	9,225	3 990	0,000	1,000	(, (41	5,612	8	120	27	LF9	057	100		6,027	9.491	5,994	1011	1,130	600	8,059	2,745	8,654	1,360	6,865	3,327	762	1 388	240,706	020,020	6000	1000	9,839
45 3,499 2 44,138 278 241 677,602 37 44,138 278 6 2,907 5 5,233 11 83 1,550 3 8,858 8 8 6,656 4 822 11 12 2,907 5 1,740 12 83 1,550 3 8,858 8 12 2,913 3 7,716 61 12 2,222 1 4 7 12 2,222 1 4 1 18 4,599 1 440 10 1 6,191 252 18,187 32 1 6,191 252 18,187 35 1 6,191 252 18,187 35 1 4,408 8,240 8 4 1 4,408 8,240 8 4 1 4 1,204 <th></th> <td></td> <td>51</td> <td>145</td> <td>00</td> <td>=</td> <td>13</td> <td>4 12</td> <td>. :</td> <td>T.</td> <td>_</td> <td>_</td> <td>2</td> <td>l t-</td> <td></td> <td>1.1</td> <td></td> <td>11</td> <td>2</td> <td>8</td> <td>3 4</td> <td>) ì</td> <td>G ·</td> <td>9</td> <td>37</td> <td>109</td> <td>10</td> <td>17</td> <td>48</td> <td>7</td> <td>67</td> <td>020</td> <td>900</td> <td>17</td> <td>1 0</td> <td>90</td>			51	145	00	=	13	4 12	. :	T.	_	_	2	l t-		1.1		11	2	8	3 4) ì	G ·	9	37	109	10	17	48	7	67	020	900	17	1 0	90
45 3,499 2 4,429 241 677,602 37 44,138 6 2,907 5 5,233 7 2,907 5 7,740 83 3,656 3 3,858 23 3,631 38 7,716 2 2,222 3 7,716 2 4,599 1 440 80 6,191 252 1440 80 6,191 252 13,187 1 6,54 1 705 4 408 8 240 80 6,191 252 13,187 1 408 8,240 8 2 1,204 4 934 4 1,204 4 934 4 1,204 4 53,333 6 723 1,440 1,440 8 5,45 3 1,440 108 8,549 3			3.928	791,740	14 934	4 6.47	1,011	1,000	11,914	11,347				27.27	0,110	STG	222	5.039	9,685	04 378	21,010	1,200	±0.5	16,145	3,360	9,483	1,204	96	60.090	793	1 044	1,044 091 90K	000,100	000	CIE'Z	1,2884
45 3,499 2 241 677,602 37 6 2,901 55 6 2,907 5 2 3 3,631 38 3,631 38 3,631 38 4,656 4 4 4,299 1 1,204 4 1,204 4 1,204 4 1,204 4 1,204 4 1,204 1,032 558,246 6 6 7,37 718 6 6 7,37 24 2 2,28 2 2	-		47	976		100	77	200	00	19					75	77	57	. 10	2	000	200	77	-1	87	35	150	4	-	777	9	10	0000	2,024	32		113
45 3,499 6 3,499 6 2,907 7 2,907 8 3,656 2 3,631 12 2,222 9 4,556 12 2,222 9 4,599 12 2,222 9 4,599 18 6,191 1 554 4 4 656 1 2 222 9 4,599 1 8 6,191 1 6,54 1 1,204 1 1,304 1 1,304			490	44 138	7, 922	1750	OF 167		3,858	7,716				000	770			040	9 408	10101	101'e1	30.		8.240	1,145	934			52 333	anatan	623	210	2/3,149	201		2,841
444			6	27.0	2 10	2 11	0		00	38				:	4	: : : : : : : : : : : : : : : : : : : :		-	1	1020	202	1	:	08	cc	49		:	710	OT)		91	200	00	:	127
	-		3 400	677 609	700,00	3,001	2,307	1,550	8,056	3,631	`		:		4,650	919	222	4 599	1004	101	0,191	554	408	7.905	9,915	8,549	1 904	1,201	6 757	700	35	1,3/2	558,246	2,153	36	10,043
Quaco, N.B. Quebee, Que. Rinnouski, Que. River Bourgeois, N.S. River Hebert, N.S. River Hebert, N.S. River Hebert, N.S. River John, N.S. Rockport, N.B. Rastico, P.E.I. Sackville, N.B. Sankon River, P.E.I. Sandy Cove, N.S. Sheediac, N.B. Sheediac, N.S. Sheethooke, N.S. Shippegran, N.B. Shipperston, N.B. Shipperston, N.B. Steweston, B.C. Stuckeen, B.C. Stuckeen, B.C. Stuckeen, B.C. Stuckeen, R.B. St. Ann's, N.S. St. George, N.B. St. John, N.F. St. Peter's, N.B. St. Peter's, N.B. St. Peter's, N.B. St. Peter's, N.B.			70	0.15	14.7	2 t	3	80	10	23					43	12	6	10	9 6	7 8	200	-	4	L-	39	108	-	* -	1 0 M	000	2 1	18	1,032	24	-	99
			T. A.	Chaco, IN. B.	Chepse, One	Kimouski, Que	Richibucto, N.B.	River Bourgeois, N.S	River du Loup, Oue	River Hehert N.S.	Direct Toland	MIVEL JOHN, IND.	Kockport, IN. D.	Kustico, F.E.1	Sackville, N.B	Salmon River, P.E.I.	Londy Cours N. S.	Chosing Ore, 1915	Shediac, IN. D.	Sheet Harbour, IN. S	Shelburne, N.S.	Sherbrooke, N.S.	Shinnegan N B	Sonol Ono	Course D Tr I	Champan D C	Ott. 1 D.O.	Stickeen, D.C.	Summerside, I. P. L.	St. Andrews, IN.D	St. Ann's, N.S	St. George, N.B	St. John, N. K	St. Peter's, N.S	St. Peter's, P. E. I	St. Stephen, N.B

SESSIONAL PAPER No. 11

	3,873 9,498 534,945 179 943,755	6,726 4,787 1,893 1,994 5,994 82,024 4,513 17,851	7,128,454
24 × 8	38 771 771 1,369	294 18 187 187 581	14,967
190,425 618 60 60	2,637 5,047 319,620 737,505	411 481 1,429 1,626 36,675 4,513 4,513	2,959,142
135	27 13 526 1,130	129 129 111 114 51	7,128
210,320 42,102 603	1,236 4,451 215,325 179 206,250	270 6,245 3,358 118 4,368 45,349	4,169,312
340	11 245 245 239	1 165 165 38 136	7,839
407,546 22,314 782 2,633	2,758 7,456 546,615 989,606	6,726 4,542 1,854 4,295 59,674 5,620 176,810	7,603,034
249 10 8	28 24 764 1,384	32 12 12 12 14 14 14	15,339
2,774	2,637 5,705 339,543 750,582	1,379 1,670 1,670 30,032 1,855 1,855	2,969,195
113	27 13 519 1,136	142 172 173 173 173 173 173 173 173 173 173 173	7,402
216,230 19,540 782	121 1,751 207,072 239,024	6,245 3,163 3,163 184 3,229 22,642 3,765 155,538	4,633,839
136	11 245 248	180 180 29 81 81 119 369	7,937
Sydney, N.S. Three Rivers, Que. Thorne's Cove, N.S. T'dnish N.S.	1 Tusket, N.S. 1 Tusket Wedge, N.S. Vancouver, B.C. 2 Vernon River Bridge, P.E.I. Victoria, B.C. C. Victoria, B.C.	well wallace, N.S. Walton, N.S. West Isles, N.B. Westport, N.S. Weymouth, N.S. Windsor, N.S. Wolville, N.S. Yarmouth N.S.	Grand totals.

No. 10.—Statement of Nationalities of Sea-going Vessels entered and cleared, during the Fiscal Year 1902.

ABSTRACT BY NATIONALITIES.

•	No. Tons.	7,839 4,169,312 2,3,122 2,430 3,2,930 16 2,1451 148 34,906 64 149,857 11 17,465 48 847 160,016 593 759,154 1,525 1	14,967 7,128,454
Defarted.	Under the Flag of	Great Britain. Austria Hungary Belgium. Chili Denmark France. Gernany Holland Italy Japan Noway and Sweden. Portigal. Russia. Spain United States. Uruguay.	Totals
	Tons.	4,633,839 21,611 2,339 1,034 1,034 116,669 32,626 139,891 11,054 47,489 159,965 1,405 7,506 7,506 1,405 1,405 1,405 1,405 1,405 1,405 1,405 1,405 1,405 1,405 1,405 1,405 1,405 1,405 1,405 1,60	7,603,034
	No.	7,937 13 11 11 137 137 60 60 60 147 47 133 133 133 133 133 133 133 133 133 13	15,339
ABRIVED.	Under the Flag of	Great Britain Austria-Hungary Belgium Chili China Demark Franca Germany Holland Italy Mexico Mexico Mexico Mexico Spain Portugal Borway and Sweden Fortugal Convay and Sweden Fortugal Convay Cortugal	Totals

DESCRIPTION OF VESSELS.

SESS	SIONAL	PAPER	No. 1	1
	Total Departed.	Tons.	5,880,493	7,128,454
	Total	No.	6,229 8,738	14,967
	Sailing Vessels.	Tons.	2,291,965	2,959,142
	Sailin	No.	3,306	7,128
	Steamers.	Tons.	3,588,528 580,784	4,169,312
	Ste	No.	2,923	7,839
DESCRIPTION OF VESSELS.			British	Totals
SCRIPTION	Total Arrived.	Tons.	4,633,839 2,969,195	7,603,034
DES	Total	No.	7,937	15,339
	Sailing Vessels.	Tons.	592,769	1,265,428
	Sailin	No.	4,839	8,642
	steamers.	Tons.	4,041,070 2,296,536	
	Ste	No.	3,098 3,599	6,697
		-	British	Totals

2-3 EDWARD VII., A. 1903

No. 11.—Summary Statement of Sea-going Vessels entered Inwards and Outwards in the Dominion of Canada, during the Fiscal Year ended June 30, 1902.

80	.təq	Crew, Num	184.102	125,022	277,027	586,151
LS, INWARI	Quantity of Freight.	Tons Measure- ment.	1.067.694	486,897	904,631	2,459,222
A.GOING VESSE AND OUTWARDS	Quant	Tons.	3.338.040	759,884	2,126,340	6,224,264
TOTAL SEA-GOING VESSEIS, INWARDS AND OUTWARDS.	ter.	eigeA enoT	6.865.924	1,937,227	5,928,337	30,306 14,731,488
To	-89V Ì	Number o	4.363	. "	14,530	30,306
	per.	Crew, Num	84, 788	62,584	138,930	286,302
UTWARDS.	Quantity of Freight.	Tons Measure-	888.881	463,482	833,302	2,185,665
SEA-GOING VESSELS, OUTWARDS.	Quant	Tons JugieW	2.349.048	526,598	1,554,985	4,430,631
SEA-GOING	per.	aigeA anoT	3.161.258	1,008,054	2,959,142	7,128,454
	-sə∧ J	Number o	9.191	5,718	7,128	14,967
	ber.	Стем, Хит	99 314		138,097	299,849
INWARDS	ty of	Ronz -9russaM -5russam -5rusm	178.813	23,415	71,329	273,557
VESSELS, INWARDS.	Quantity of Freight.	Tons.	988.992		571,355	1,793,633
SEA-GOING	her.	aigeA anoT	3.704.666		2,969,195	7,603,034
	-səV 1	Number o	2.242	5,695	7,405	15,339
	Nationalities.		British	Canadian	Foreign	Total

SESSIONAL PAPER No. 11

No. 12.—Summary Statement of Vessels arrived and departed (exclusive of Coasting Vessels) during the Fiscal Year ended June 30, 1902.

VE OF COAST	Crew, Number.	184,102	505,229	555,760	1,245,091
L SHIPPING (EXCLUSIVE ING VESSELS) INWARDS OUTWARDS.	Tons Register.	6,865,924	9,654,528	13,504,952	30,025,404
TOTAL SHIPP	Zumber of Vessels.	4,363	33,202	40,148	77,713
WATERS, BE-	Orew, Number.		380,207	278,733	658,940
VESSELS OF THE INLAND WATERS, BE-TOTAL SHIPPING (EXCLUSIVE OF COAST TWEEN CANADA AND THE UNITED STATES) ING VESSELS) INWARDS AND STATES.	Tons Regiscer.		7,717,301	7,576,615	15,293,916
VESSELS OF T	Zumber of Vessels.		21,789	25,618	47,407
INWARIDS S.	Orew, Yumber.	184,102	125,022	277,027	586,151
Sea-going Vessels, Inwards and Outwards.	Tons Register.	6,865,924	1,937,227	5,928,337	14,731,488
SEA-GOL	Number of Vessels,	4,363	11,413	14,530	30,306
		British	Canadian	Foreign	Total

TRADE WITH EACH COUNTRY

No. 13.—Statement of the Number and Tonnage of Sailing and Steam Vessels entered Foreign Countries, distinguishing the Nationality of the Vessels employed in

-					•				Nati	ONALITY
PORTS AND OUTPORTS, AND COUNTRIES WHENCE ARRIVED.	Е	ritish.	Unit	ed States.		wegian and edish.	Au	strian.	В	elgian.
COUNTRIES WHENCE ARRIVED.	20.	s ter.	· s	s ter.	ls.	s ter.	· s	s ter.	s.	s cer.
. *	Vessels.	Tons Register	Vessels.	Toms Register.	Vessels.	Tons Register.	Vessels.	Tons Register	Vessels.	Tons Register.
Advocate Harbour, N.S.— United States Sail.	27	4,127	14	2,107	`				• • • •	
Alma, N.B.— United States Sail.	1	99	2	174		·				
Annapolis, N.S.— Great Britain Sail. Cuba and Porto Rico" United States"	1 1 29	599 397 4.59 7	2	698						
Total	31	5,593	2	698						
Apple River, N.S.— United States Sail.	11	1,106	36	5,327						
Arichat, N.S.— British West Indies. Sail. Brazil. " Saint Pierre. " Spain. " United States. " Sea Fisheries. "	4 1 4 1 8 47	727 261 400 261 1,133 1,220		478						
Total	65	4,002	5	478						
Baddeck, N.S.— Saint-Pierre Sail. United States "	1 3	. 96 321								
Total	4	417		•••••						
Baie Verte, N.B.— Great Britain Steam	2	2,597 324			1 7	1,478 3,621				
Total	3	2,921			8	5,099				
Barrington, N.S.— Saint Pierre Sail. United States" Sea Fisheries"	1	65	24 27	1,539 1,459						
Total	1	68	51	2,998	3					
Bass River, N.S.— United States Sail.	2	428	3							

SESSIONAL PAPER No. 11

AND NATIONALITY OF VESSELS.

Inwards from Sea at each of the undermentioned Ports and Outports in Canada from the Trade with each Country, during the Fiscal Year ended June 30. 1902.

	anish.	Fr	ench.	Ger	rman.	I	talian.	R	ussian.	Other Na	tiona	lities.	7	Total.
Vessels.	Tons Register.	Vessels.	Tons Register.	Vessels.	Tons Register.	Vessels.	Tons Register.	Vessels.	Tons Register.	Names.	Vessels.	Tons Register.	Vessels.	Tons Register.
• • • •													41	6,234
• · · ·								••••					3	273
	· · · · · · · · · · · · · · · · · · ·												1 1 31	599 397 5,295
													33	6,291
	•••••												47	6,433
													4 1 4 1 8 52	727 261 400 261 1,133 1,698
													70	4,480
													1 3 -4	96 321 417
													3 8	4,075 3,945
					•••••								11	8,020
													1 24 27	65 1,539 1,459
													52	3,063
			•••										2	428

2-3 EDWARD VII., A. 1903

	1		•								
									-	NAT	IONALITY
PORTS AND OUTPORT AND COUNTRIES WHENCE ARR		1	British.	Unit	ted States.		rwegian and wedish.		ustro- ngarian.	B	elgian.
		Vessels.	Tons Register.	Vessels.	Tons Register.	Vessels.	Tons Register.	Vessels.	Tons Register.	Vessels.	Tons Register.
		<u> </u>		_	<u>—</u>	_		_			
Bathurst, N.B.—Great Britain		2	2,782			7	7,659				
British West Indies Newfoundland	- 11	···i	1,067			i	930				
GermanyItalyUnited States	Sail.					2	2,125				
Total		3	3,849			10	10,714				
Bayfield, N.S.— Newfoundland							10,714				
Bear River, N.S.—	. Duii.										
Cuba and Porto Rico United States		1 40	397 4,756							• • • •	
Total		41	5,153								
Belliveau's Cove, N.S.— Cuba and Porto Rico United States		1 32	162 3,012	$\frac{1}{2}$	386						
Total		33	3,174	2	386			-			
Bradore Bay, Que.— Newfoundland	.Steam	1 8	227								
Spain	. 11	1	76					···			
Total	:	10	1,110								
Bridgetown, N.S — United States	Sail.	8	708	1	85						
Bridgewater, N.S. – France						1 1	579 463				
Saint Pierre United States	. 11	···i3	2,437	4	1,414						
British Guiana Sea Fisheries	. 11	$\frac{\cdots}{2}$	198								
Total		15	2,635	4	1,414	2	1,042				
Buctouche, N.B.— Great Britain France						1 1					-
Total	. 11				*******	$-\frac{1}{2}$					
							932				
Campbellton, N.B.— Great Britain		$\frac{2}{1}$	3,226			$\frac{1}{6}$	1,022				
United States	Steam.	1	1,106				4,596			• • • •	
Total		4	5,108			7	5,618				
						-					

SESSIONAL PAPER No. 11

and Steam Vessels entered Inwards from Sea, &c.—Continued.

of Vessels.

	anish.	Fr	ench.	Ger	nian.	I	talian.	R	ussian.	Other Na	tions	alities.		Total.
Vessels.	Tons Register.	Vessels.	Tons Register.	Vessels.	Tons Register.	Vessels.	Tons Register.	Vessels.	Tons Register.	Names.	Vessels.	Tons Register.	Vessels.	Tons Register.
						4 2	3,568 2,109						2 7 1 1 2 4 2	2,782 7,659 930 1,067 2,125 3,568 2,109
			••••			6	5,677						19	20,245
• • • •													1 40	397 4,756
•••													41	5,153
			•										34 ————————————————————————————————————	3,398
													35 1 8 1	3,560 227 807 76
					•••								10	1,110
		i	76			1	878			Portuguese.	i	145	9 1 1 18 1 2	793 1,457 463 76 4,445 145 198
		1	76			2	1,472				1	145	25	6,784
					• • • •			•••					1 1	466 466
													$-\frac{2}{3}$	932 4,248 5,372 1,106
													11	10,726

2-3 EDWARD VII., A. 1903

	1									
									NAT	IONALITY
PORTS AND OUTPORTS, AND COUNTRIES WHENCE ARRIVED.]	British.	Unit	ted States.		rwegian and vedish.		ustro- ngarian.	В	elgian.
	Vessels.	Tons Register.	Vessels.	Tons Register.	Vessels.	Tons Register.	Vessels.	Tons Register.	Vessels.	Tons Register.
Campobello, N.B.— United StatesSteam. Sail.	123 43	23,412 421	445 28	12,006 488			• • • •			
Total	166	23,833	473	12,494						
Canning, N.S.— United States Sail.	1	78	1	210				-		
Canso, N.S.— Newfoundland " United States " Sea Steam. Sea Fisheries Sail.	5 5 1 410	433 559 984 38,234	5 48 176	385 4,120 14,199		-				
Total	421	40,210	229	18,704						
Caraquet, N.B.— Spain	1	143								
Cardigan, P.E.I— Newfoundland Saint Pierre	2 6	187 535	::::							
Total	8	722							٠	
Charlottetown, P.E.I.— Great Britain	2 4 1 2 30	269 205 119 140 23,562	15	15.390	1 i	1,610				
Sea Fisheries Sail.	10 5	2,033 188		467						
Total	54	26,516	17	15,857	2	2,601				
Chatham, N.B.— Great BritainSteam. Sail.	10	16,095 799			12 13					,
British W. Indies" NewfoundlandSteam. France"					1 	1,372 1,572				
Holland Steam. Italy Sail. Norway and Sweden.	i 				1 4 1	3,624 594				
United States. Steam. Sail. Argentina. " French Guiana. "	1	1,666 79	i.	120		1,194				
Total	14	20,581	1	120	34	37,118				
			4		,			1	1	

SESSIONAL PAPER No. 11

and Steam Vessels entered Inwards from Sea, &c .- Continued.

Da	anish.	Fre	ench.	Ger	rınan.	It	alian.	Ru	ıssian.	Other Nat	tiona	lities.	Т	otal.
Vessels.	Tons Register.	Vessels	Tons Register.	Vessels.	Tons Register.	Vessels.	Tons Register.	Vessels.	Tons Register.	Names.	Vessels.	Tons Register.	Vessels.	Tons Register.
								• •					568 71	35,418 909
													639	36,327
			• • • • •									•••••	2	288
													10 53 1 586	818 4,679 984 52,433
													650	58,914
							E # 0 0 0 0						1	143
• • • •													2 6	187 535
													8	722
										•••••••			1 2	991 269 205
						• • • •				*****			1 2 4 1 2 46	119 140 40,562
													12 5	2,500 188
					,								73	44,974
				i	574	2	1,878	····i	296				22 18	34,064 13,491
										Holland	····i	1,632	1	1,372 $1,632$
													1	1,572 849
						3	2,236						3	1,942 2,236 3,624
													1 2	2,860
		1	428			i	978						22 18 1 1 1 1 3 4 1 2 2 1 1	199 978 428
		1	-	-	574	6	5,092	1	296		1	1,632	59	65,841

2-3 EDWARD VII., A. 1903

									NAT	IONALITY
PORTS AND OUTPORTS, AND COUNTRIES WHENCE ARRIVED.]	British.	Unit	ted States.		rwegian and vedish.	Aus	tro-Hun- arian.	В	elgian.
	Vessels.	Tons Register.	Vessels.	Tons Register.	Vessels.	Tons Register.	Vessels.	Tons Register.	Vessels.	Tons Register.
Chicoutimi, Que.— Great Britain Steam. Sail. Belgium " Brazil " Germany " Portugal " Total.	1 5	7,264 1,153 8,417			1 1 1 1 1 1 1 1 1 1 1 1 1 1 1 1 1 1 1 1	1,565 780 1,008 1,271				
Chemainus, B.C.— United States Steam. Sail. Japan !! Chili !! China !! Mexico !! Total.	11 1	540 1,297 1,837	35 14 1 2 	2,637 15,835 1,737 2,064 22,273						
Chester, N.S.— Sea Fisheries Sail.	1	87	3	255						
Cheticamp, N.S.— Saint Pierre Sail.	1	32								
Cheverie, N.S.— , United States Sail.	35	10,064	11	7,381						
Church Point, N.S.— Saint Pierre Sail. United States "	18	130 1,777	····i	94						
Total Clark's Harbour, N.S.— United States Steam	20	1,907	1 4	136			• • • •			
Total	$\frac{6}{6}$	371	4	136						
Clementsport, N.S.— Cuba and Porto Rico Sail. United States	1 35	123 3,567			• ; • •					
Total	36	3,690								
Comox, B.C.— United States Steam Sail.	66	76,182	32 15	10,772 23,132	8	14,066	1	1,937		
Total	66	76,182	47	33,904	8	14,066	1	1,937		

SESSIONAL PAPER No. 11

and Steam Vessels entered Inwards from Sea, &c.-Continued.

D	anish.	Fre	ench.	Ger	man.	It	alian.	Rı	ıssian.	Other Na	tions	lities.	7	Potal.
Vessels.	Tons Register.	Vessels.	Tons Register.	Vessels.	Tons Register.	Vessels.	Tons Register.	Vessels.	Tons Register.	Names.	Vessels.	Tons Register.	Vessels.	Tons Register.
				 1	860								5 1 1 1 1 1 	8,829 780 1,008 1,271 1,153
				1 -1 -2	893 3,209 4,102					Chilian	1 	1,034	46 15 1 2 2 2 	3,177 17,132 1,737 1,927 2,064 3,209 29,246
													4	342
••••		••											46	17,445
													19 21 ———	130 1,871 2,001
													4 6 10	136 371 507
• • • •													1 35 36	123 3,567 3,690
						1	2,606						108 15 123	105,563 23,132 128,695

2-3 EDWARD VII., A. 1903

									NAT	IONALITY
PORTS AND OUTPORTS, AND COUNTRIES WHENCE ARRIVED.	I	British.	Unit	sed States.		rwegian and vedish.		ustro- ngarian.	Ве	elgian.
COUNTAILS WHATEL TRAINED.	Vessels.	Tons Register.	Vessels.	Tons Register.	Vessels.	Tons Register.	Vessels.	Tons Register.	Vessels.	Tons Register.
Dalhousie, N.B.— Great Britain	1	778			1 35 1 3 1 6 2 49	1,683 24,163 834 1,324 795 3,426 1,689 33,914				
Digby, N.S.— British W. Indies. Sail. United States. Steam " Sail. Total	1 9 10	263 935 1,198	5 8 - 13	124 218 342						
Dorchester, N.B.— United States Sail.	15	2,738	3	997						
Douglas, B.C.— United States Steam	5	160	43	454			•			
Five Islands, N.S.— United States Sail.	8	935								
Freeport N.S.— United States Sail.		1,867	2	594						
Freeport, N.S.— United States Sail. Gabarouse, N.B.—	2									
Newfoundland Sail. Gaspé, Que.—				176						
Great Britain Sail. British W. Indies " France " Portugal " Spain " United States "	$\begin{bmatrix} 1\\2\\2\\\\8\\2 \end{bmatrix}$	99 208 235 1,268 267	2	951	5	5,314				
Total	15		2		6	6,258				
Georgetown, P.E.I.— Newfoundland Sail. Saint Pierre " United States" Sea fisheries"	5 1 1 5	331 45 90 124	3	207 198						
TotalGlace Bay, N.S.—	12	590	5	405		•		••••		
Newfoundland Sail.	2	118								

SESSIONAL PAPER No. 11

and Steam Vessels entered Inwards from Sea, &c .- Continued.

L	anish.	Fr	ench.	Ge	rman.	I	talian.	R	lussian.	Other Na	tions	alities.]	Total.
Vessels.	Tons Register.	Vessels.	Tons Register.	Vessels.	Tons Register.	Vessels.	Tons Register.	Vessels.	Tons Register.	Names.	Vessels.	Tons Register.	Vessels.	Tons Register.
						1 2							1 36 2 3 1 2 6 2	1,683 24,941 2,092 1,324 7,95 1,188 3,426 1,689
• • • • •						3	2,446						53	37,138
													1 5 17 	263 124 1,153 1,540
													18	3,645
		···											8	935
													13	2,461
	•••••		•••										2	196
• • • •						• • •							2	176
					• • • • •								6 2 2 1 8 4	5,413 208 235 944 1,268 1,218
													23	9,286
													5 1 4 7	331 45 297 322
													17	995
													2	118

2-3 EDWARD VII., A. 1903

No. 13.—Statement of the Number and Tonnage of Sailing

	la .									
									NATI	ONALITY
PORTS AND OUTPORTS, AND COUNTRIES WHENCE ARRIVED.	.]	British.	Unit	ed States.		wegian and vedish.		ustro- ngarian.	В	elgian.
COUNTINGS WHENCE TRAITED.	Vessels.	Tons Register.	Vessels.	Tons Register.	Vessels.	Tons Register.	Vessels.	Tons Register.	Vessels.	Tons Register.
	V		A	- R	Ve	Re	A		Ve	-Re
Grand Harbour, N.B.— United StatesSteam " Sail.	71	1,736	9 89	$^{146}_{1,217}$						••••••
Total	71	1,736	98	1,363						
Great Bras d'Or, N.S.— NewfoundlandSteam Sail. Saint Pierre"	1 6 5	233 419 453								
Total	12	1,105								
Guysborough, N.S.—										
Newfoundland Sail.	1	119		• • • • • • • • • • • • • • • • • • • •				******	• • • •	
Halifax, N.S.—										
Great Britain Steam Sail.	125	320,183			2 13	2,886 7,270				
British West Indies Steam	11	7,942			2	980				
Newfoundland Sail.	18 65	3,379 40,302			2 5					
Belgium Sail.	104	6,253 9,556	11	923						
British Guiana	21	27,948			i	854				
France Sail. Steam	14	$1,750 \\ 2,542$								
Germany Sail. Steam Sail.	···i	1,948			2			1,451		
Holland Steam	1	2,265								
Italy Sail.		1,907					2	1,781 1,000		
Norway & Sweden	2	193	···i	663	1	548		-,,,,,,		
Portugal. " Egypt Steam Saint Pierre. "	$\frac{1}{2}$			663						
ıı Sail.										
Spain Steam Sail.					1		• • •			
United States Steam Sail.	104	107,524	14	13,654 6,178	20	19,152 956				
Azores Steam		1,506								
British Africa Sail.		998 4,515								
French Africa					$\frac{2}{\cdots}$	1,874				
SeaSteam Danish West Indies Sail.	1	,			i	130				
Sea fisheries	217	9,151	29	2,154	_i					
Iceland		PP4 5 10		00 570		1,072				
Total	779	571,540	97	23,572	54	43,355	4	4,232		

SESSIONAL PAPER No. 11

and Steam Vessels entered Inwards from Sea, &c .- Continued.

OF VESSELS.

Da	mish.	Fre	nch.	Ger	man.	It	alian.	Rı	ıssian.	Other Nat	ional	ities.	Т	otal.
Vessels.	Tons Register.	Vessels.	Tons Register.	Vessels.	Tons Register.	Vessels.	Tons Register.	Vessels.	Tons Register.	Names.	Vessels.	Tons Register.	Vessels.	Tons Register.
		•••											9 160	146 2,953
													169	3,099
													1 6 5 12	233 419 453 1,105
														-
			••••	• • • •	••••					•••••••	••••		_1	119
i	211				957	1 							127 16 14 20	323,069 9,050 9,879 4,918
													$\frac{20}{70}$ 115	4,918 44,399 7,176
				i	957	2	1,924						4 23 2 14	9,556 29,759 1,924 1,750
····i	2,121			14	60,391								$\frac{1}{2}$	2,542 1,107 65,911
						8			100	Uruguay	2	1,059	1 1 2 12 1 6	705 2,265 3,348 8,662
		24	10,335	2	1,629	i	708						1	548 3,193 1,864 11,951°
		4	312			····				Portuguese	1	524	26 4 1 1	312 890 524
1	315	2	760			1	962			Portuguese	₂	645	142	142,367 21,370 1,506
						1 1	912 616					049	120 1 5 2 3 1 8	1,643 4,515 2,786 616
		4	3,904										8 1 246 1	8,206 130 11,305 1,072
	2,647	34	15,311	-	63,934	-	12,922	2	1,077		5	2,228		740,818

 $11-ii-27\frac{1}{2}$

2-3 EDWARD VII., A. 1903

								•	NATI	ONALITY
Ports and Outports, AND COUNTRIES WHENCE ARRIVED.	В	ritish.	Unit	ed States.		wegian and edish.		ustro- ngarian.	Ве	elgian.
	Vessels.	Tons Register.	Vessels.	Tons Register.	Vessels.	Tons Register.	Vessels.	Tons Register.	Vessels.	Tons Register.
Hantsport, N.S.— British West Indies Sail. Brazil " United States Steam " Sail.	1 1 6	453 746 3,146	26 5	5,951 3,229						
Total	8	4,345	31	9,180						
Harbourville, N.S.— United States Sail.	7	413								
Harvey, N.B.— Great Britain Steam Sail. British W. Indes " Norway & Sweden" United States. Steam Azores "	1 1	1,549 1,489			2 1 2	2,134 1,373 2,579				
Total	2	3,038			5	6,086				
Hillsborough, N.B.— France Sail. United States Steam Sail. British Africa " Total	2 14 1 	1,029 5,908 499 7,436	90		4					
Ingonish, N.S.— Newfoundland Sail. Sea Fisheries	1 3	30				2,100				
Total	4	133	3							
Isaac's Harbour, N.S.— United States Sail. Sea Fisheries "	2	238								
Total	2	238	6	459						
Jordan Bay, N.S.— Great Britain. Sail. B. W. Indies "Belgium. "United States. "	i	698	3	794	3					
Total	1	698	3	794	4	2,031				
Kingsport, N.S.— B. W. Indies Sail. United States" South Africa"	1 6 3	1,897	7 5	2,589						
Total	10	6,970	0 5	2,589						
Ladner, B.C.— United States Steam	16	619	9							

SESSIONAL PAPER No. 11

and Steam Vessels entered Inwards from Sea, &c .- Continued.

of Vessels.

				1		1		1		1			1	
D	anish.	Fr	ench.	Gei	man.	I	talian.	R	ussian.	Other Na	ation	alties.	r	otal.
Vessels.	Tons Register.	Vessels.	Tons Register.	Vessels.	Tons Register.	Vessels.	Tons Register.	Vessels.	Tons Register.	Names.	Vessels.	Tons Register.	Vessels.	Tons Register.
													$\begin{bmatrix} 1 \\ 1 \\ 26 \\ 11 \\ \hline 39 \end{bmatrix}$	453 746 5,951 6,375 ————————————————————————————————————
					* * * * * /								7	413
1	1,590					1	2,276						1 2 1 2 2 1	1,590 2,134 1,373 2,579 3,825 1,489
1	1,590					1	2,276						9	12,990
													2 4 104 1	1,029 2,796 41,019 499
													111	45,343
													1 3	30 103
													4	133
													4 4	383 314
	• • • • • • •												8	697
													3 1 1 3	1,644 698 387 794
													8	3,523
													1 11 3	229 4,486 4,844
													15	9,559
													16	619

2-3 EDWARD VII., A. 1903

									NAT	IONALITY
Ports and Outports, AND COUNTRIES WHENCE ARRIVED.	I	British.	Unit	ed States.		ewegian and vedish.		ustro- ngarian.	В	elgian.
1 1111	Vessels.	Tons Register.	Vessels.	Tons Register.	Vessels.	Tons Register.	Vessels.	Tons Register.	Vessels.	Tons Register.
				-						
Ladysmith, B.C United StatesSteam "Sail.	90 7	49,403 9,657	107 24	58,301 30,908	20	32,904				
Total	97	59,060	131	89,209	20	32,904				
LaHave, N.S B. W. Indies Sail. Spain. " United States " Dutch W. Indies. " Sea Fisheries "	6 1 14 5 91 117	515								
L'Ardoise, N.S.— Sea Fisheries Sail.										
Liscombe, N.S.— Great Britain	 i	87 1,507	i	324	2 1	863 589				
Total	4					2,771				
Little Narrows, N.S.—Saint Pierre Sail.	1									
Liverpool, N.S.— Great Britain. Sail. B. W. Indies " Newfoundland " Brazil. " Portugal " United States. " Sea Fisheries. "	1 1 1 1 27	99 128 249 189 3,379		6,613 4,444						
Total	31	4,044	171	11,839						
Lockeport, N.S.— Great Britain. Sail. United States. " Sea Fisheries. "	8 6 24	591	31 20	1,356 1,386						
Total	38	2,715	51	2,742						

SESSIONAL PAPER No. 11

and Steam Vessels entered Inwards from Sea, &c .- Continued.

				1						1				
Da	anish.	Fr	ench.	Ger	rinan.	I	talian.	R	ussian.	Other Na	tiona	lities.	Г	otal.
Vessels.	Tons Register.	Vessels.	Tons Register.	Vessels.	Tons Register.	Vessels.	Tons Register.	Vessels.	Tons Register.	Names.	Vessels.	Tons Register:	Vessels.	Tons Register.
													217 31 248	140,608 40,565 181,173
													6 1 14 5 91 117	637 99 1,456 515 9,056 11,763
														154
i	201							1	365	Finland	1	388	1 5 1 3 1 1 1 1 4 1 25	2,056 2,072 55 1,064 589 87 1,507 324 1,457 1,954
1	201		••••					1	365		1	388	43	11,165
			····											96
								1	421				1 10 1 1 1 120 69	421 99 910 249 189 9,992 4,444
								1	421				203 8 37	16,304 803 1.947
													89	1,947 2,707 5,457

2-3 EDWARD VII., A. 1903 No. 13.—Statement of the Number and Tonnage of Sailing

									Nat	IONALITY
PORTS AND OUTPORTS, AND COUNTRIES WHENCE ARRIVED.	1	British.	Uni	ted States.		rwegian and vedish.		ustro- ngarian.	В	elgian.
	Vessels.	Tons Register.	Vessels.	Tons Register.	Vessels.	Tons Register.	Vessels.	Tons Register.	Vessels.	Tons Register.
Louisburg, N.S.— Great Britain	4 8 13 4	7,261 9,835 1,049 7,605	12	869	5 1	1,902				
Italy " Norway & Sweden " Saint Pierre " Sail.	2 10	2,997			2					
Spain. Steam United States. " Sail. Azores. Steam	$\begin{bmatrix} 1 \\ 62 \\ 2 \\ 2 \\ 2 \end{bmatrix}$	1,864 130,720 197 4,420	71 23							
Brit. Africa "Gibraltar" "Sea Fisheries Sail.	$\frac{1}{3}$ $\frac{3}{114}$	3,571 1,505 138 172,064	12 118	912		16,562				
Lunenburg, N.S.— British W. Indies Sail. Newfoundland" Cuba & Porto Rico"	31 6 2	3,661 549								
Italy Steam " Sail. Portugal. " St. Pierre. " United States. Sail.	1 3 	96 345 2,447	1	89	1					
Dutch W. Indies	$\frac{7}{156}$ $\frac{224}{224}$	821 13,662 21,854	6	504		698				
Magdalen Islands, Que.— Newfoundland Sail. St. Pierre "	3 2	217 89								
Total	5	306								
British W. Indies Sail. United States " Dutch W. Indies " Sea Fisheries "	9 2 1 36	898 187 99 3,157								
Total	48	4,341								
Maitland, N.3.— United States Sail.	5	393								
Margaree, N.S.— St. Pierre	2	66								
Margaretsville, N.S.— United States Sail.	1	99								

SESSIONAL PAPER No. 11

and Steam Vessels entered Inwards from Sea, &c.-Continued.

D	anish.	Fr	ench.	Ger	rman.	I	talian.	R	ussian.	Other Na	tions	lities.		Ctal.
Vessels.	Tons Register.	Vessels.	Tons Register.	Vessels.	Tons Register.	Vessels.	Tons Register.	Vessels.	Tons Register.	Names.	Vessels.	Tons Register.	Vessels.	Tons Register.
		7 2	2,660										9 9 25 4 2 2 7 12 1 133	17,949 11,737 1,918 7,605 2,997 3,972 2,660 1,056 1,864 262,770
		9	2,814										133 25 2 2 1 15 	2,105 4,420 3,571 1,505 1,050 327,179
		2	140										31 6 2 1 1 3 2 19 7 162	3,661 549 273 698 96 345 140 2,536 821 14,166
			140										234	23,285
		5											$\frac{3}{7}$ $\frac{10}{10}$	217 319 536
													9 2 1 36 -48	898 187 99 3,157
							•••••						5	393
					••••	·								66
					• • • • • •	<u></u>					• • • •		1	99

2-3 EDWARD VII., A. 1903

									NAT	TIONALITY
PORTS AND OUTPORTS, AND COUNTRIES WHENCE ARRIVED.		British.	Un	ited States.		orwegian and wedish.		Austro- ngarian.	В	elgian.
	Vessels.	Tons Register.	Vessels.	Tons Register.	Vessels.	Tons Register.	Vessels.	Tons Register.	Vessels.	Tons Register.
Matane, Que.— Great Britain	4	6,611								
Total	4	6,611			5	3,225				
Meteghan, N.S.— St. Pierre Sail. United States" British Africa"	1 41 1	57 3,596 1,052								
Total	43	4,705								
Moncton, N.B.— Great Britain Sail, British W. Indies" Cuba & Porto Rico" United States" Canary Islands"	$\begin{array}{c c} 2 \\ 1 \\ 2 \\ 15 \\ 1 \end{array}$	3,581 1,449 298 2,070 2,011		2,797						
Total	21	9,409	11	2,797						
Montreal, Que.— Great Britain	288 7 14 18 8 3	809,513 2,536 8,406 45,747 17,847 5,827	3		3	5,492 5,306				
Holland	1 4 3 2 1 4	2,913 7,237 4,214 3,400 2,665 8,914	4	564						
Total	353	919,219	12	9,407	21	33,370				
Murray Harbour, P.E.I.— Great BritainSail. Sea Fisheries"	18	442			1	1,178				
Total	18	442			1	1,178				
Musquash, N.B.— British W. Indies Sail. United States " British S. Africa "	$\begin{array}{c} 1 \\ 25 \\ 1 \end{array}$	1,157 1,169 935	11	252						
Total	27	3,261	11	252						
Nanaimo, B.C.— United States Steam Sail. Japan Steam	34	19,688	52 4	88,286 686	21	47,868	5 ₁	9,685		
Sea Fisheries Sail.			1	81						
Total	35	19,691	57	89,053	21	47,868		11,622		

and Steam Vessels entered Inwards from Sea, &c .- Continued.

								4		,				• *************************************
D	anish.	Fr	ench.	Ge	rman.	I	talian.	R	ussian.	Other Na	tiona	dities.	7	Total.
Vessels.	Tons Register.	Vessels.	Tons Register.	Vessels.	Tons Register.	Vessels.	Tons Register.	Vessels.	Tons Register.	Names.	Vessels.	Tons Register.	Vessels.	Tons Register.
						• • • •							8	8,923 913
					-								9	9,836
													1 41 1	57 3,596 1,052
													43	4,705
													2 1 2 26 1	3,581 1,149 298 4,867 2,011
													32	12,206
				14	28,666					Dutch	1	1,365	299 13 14 19 11 22 5 4 3 6 1	827,794 5,225 8,406 47,243 23,339 42,791 10,235 7,237 4,214 3,964 2,665 8,914
					28,666						1	1,365	401	992,027
												}	18	1,178 442
													19	1,620
			• • • •										1 36 1	1,157 1,421 935
					• • • • •								38	3,513
2	4,763			5	10,989					Dutch	1	2,339	120 5 1 1	183,618 689 1,937 81
	4,763			5	10,989						1	2,339	127	186,525

2-3 EDWARD VII., A. 1903 No. 13.—Statement of the Number and Tonnage of Sailing

									NAT	IONALITY
PORTS AND OUTPORTS	1	British.	Unit	ed States.		rwegian and redish.		ustro- ngarian.	В	elgian.
Countries whence Arrived.										ı.
	Vessels.	Tons Register.	Vessels.	Tons Register.	Vessels.	Tons Register.	Vessels.	Tons Register	Vessels.	Tons Register.
New Alberni, B.C.— United States Steam			4	1,584						
Newcastle, N.B.— Great Britain Steam Sail.	12	17,435 2,013			1 13	1,086 8,092				
France					1 2	1,042 677 1,101				
United States Steam	1	1,854	2	550		•••••	••••			
Total	18	21,302	2	550	19	11,998				
New Westminster, B.C.— Hawaii Sail. Mexico " Peru " United States Steam " Sail.	1 1 1 37 1	899 1,751 1,271 2,254 1,686	5							
Total	41	7,861	6	173						
North Head, N.B.— United States Steam Sail.	138	24,508 155		78 1,152						
Total	146	24,663	91	1,230						
Northport, N.S.— Great Britain Sail. Norway & Sweden Argentina"					4 1 1	3,470 1,043 933				
Total					6	5,446				
North Sydney, N.S.— Great Britain Steam Sail. British W. Indies Newfoundland Steam Sail.	3 4 196 255	72,108 16,885	10			575 1,264				
Brazil " Cuba & Porto Rico. Steam France " Sail. Holland. Steam	1 1									
St. Pierre	$\begin{bmatrix} 2\\42\\2\\8\\8 \end{bmatrix}$	3,682 $3,547$ $6,202$	1 19	2,183	1					1
From Sea. " British E. Indies. Stean British Africa. " Greenland. " Sea Fisheries Sail.	1 1 1 1 1 89	2,085 415	5		1	1,354		1		
Total	623		-		-	12,372				
		1	- (-		1	.'	-}	

and Steam Vessels entered Inwards from Sea, &c.-Continued.

	anish.	Fr	ench.	Ge	rman.	I	talian.	R	ussian.	Other Na	tions	alities.	r	Total.
Vessels.	Tons Register.	Vessels.	Tons Register.	Vessels.	Tons. Register.	Vessels.	Tons Register.	Vessels.	Tons Register.	Names.	Vessels.	Tons Register.	Vessels.	Tons Register.
													4	1,584
													13 18 2 1 2 1 2	18,521 10,105 1,042 677 1,101 1,854 550
									• • • • •				39	33,850
1	1,325												1 2 1 42 2	899 3,076 1,271 2,342 1,771
1	1,325												48	9,359
										•••			142 95	24,586 1,307
													237	25,893
• • • •					• • • • •								4 1 1	3,470 1,043 933
													6	5,446
					••••			i	312				5 4 198	7,459 1,872 647 73,372 17,996
													5 1 1	1,134
		19 26											265 5 1 1 2 21 68 3 9 28 1 1 2	319 3,750 7,933 6,014
													9 28 1	5,121 7,698 5,784 509 2,665
		26	917										203	3,439 412 13,175
		71	11,064		• • • • • • • • • • • • • • • • • • • •			1	312				824	162,673

2-3 EDWARD VII., A. 1903

				NAT	TIONALITY					
PORTS AND OUTPORTS, AND COUNTRIES WHENCE ARRIVED.		British.	Uni	ted States.		and wedish.		ustro- ingarian.	В	elgian.
	Vessels.	Tons Register.	Vessels.	Tons Register.	Vessels.	Tons Register.	Vessels.	Tons Register.	Vessels.	Tons Register.
Parrsboro', N.S.— United States Steam Sail.	5 152									
Total	157	36,095								
Paspebiac, Que Great Britain Sail. British W. Indies	3 4 3	752 716 599			10	6,272 509				* * * * * * *
Newfoundland	4	462			1 4					
Spain	10	370 1,430			1	80				
Total	26	4,329			17	9,798				
Percé, Que.— Great Britain Sail. British W. Indies	3	794 92			4	2,880				
Total	4	796			4	2,880				
Pictou, N.S.— Great Britain Steam	5	8,179			2	1,727				
Newfoundland Steam Sail.	 8 5	7,606 543			6	1,867 8,814				
Norway & SwedenSteam St. Pierre					i	991				
United States Sail.	2 4	3,074 517	$\frac{2}{1}$	1,972 411	3	2,849				
British E. Africa	1	999			····i	1,364	• • • •		• • • •	
Total	25	20,918	3	2,383	15	17,612				
Port George, N.S.— United States Sail.	1	61								·····
Port Gilbert, N.S.— United States Sail.	44	4,705	4	376			•••:			
Port Greville, N.S.— United States Sail.	30	5,863	3	587						
Port Hastings, N.S.— British W. Indies Sail. United States	1 1	296 198	···i	518						
Total	$-\frac{1}{2}$	494		518						

SESSIONAL PAPER No. 11

and Steam Vessels entered Inwards from Sea, &c.—Continued.

of Vessels.

D	anish.	Fr	ench.	Ge	man.	. It	alian.	Rı	assian.	Other Na	tiona	lities.	Т	otal.
Vessels.	Tons Register.	Vessels.	Tons Register.	Vessels.	Tons Register.	Vessels.	Tons Register.	Vessels.	Tons Register.	Names.	Vessels.	Tons Register.	Vessels.	Tons Register.
													5 152	9,112 26,983
			• • • •										157	36,095
													13 5 3 1 4 4 3 10	7,024 1,225 599 596 2,341 462 450 1,430
			••••		,								43	14,127
		••••											7 1 8	3,584 92
		1	76										2 14 · 5 1 1 7 5 1 1 1 1	9,906 1,867 16,420 543 991 76 7,895 928 999 1,364
		1	76										44	40,989
													1	61
													48	5,081
													33	6,450
													1 2	296 716
													3	1,012

2-3 EDWARD VII., A. 1903

									NAŢ	CIONALITY
PORTS AND OUTPORTS, AND COUNTRIES WHENCE ARRIVED.	I	British.	Unit	ted States.		orwegian and wedish.		ustro- ngarian.	В	Selgian.
	Vessels.	Tons Register.	Vessels.	Tous Register.	Vessels.	Tons Register.	Vessels.	Tons Register.	Vessels.	Tons Register.
Port Hawkesbury, N.S.— Great Britain Steam British W. Indies Sail. Newfoundland" Brazil" St. Pierre" United States Steam Sail. Sea Fisheries"	2 5 2 3 27 5 28	2,921 1,024 188 214 24,622 739 2,232	18 3 29	17,868 739 2,336		934				
Total	72	31,940	50	20,943	_ 1	934				
Port Hood, N.S.— St. Pierre Sail. Sea Fisheries"	2	226	i	81						
Total	2	226	1	81						
Port La Tour, N.S.— United States Sail. Sea Fisheries "	**8	113	1	99						
Total	8	113	1	99				• • • • • • •		
Port Medway, N.S.— Germany			6 2	445 179	1 1	770 584				
Total			8	624	2	1,354				
Port Morien, N.S.— Great Britain. Steam Newfoundland Sail. St. Pierre. "	$\begin{array}{c} 1 \\ 1 \\ 2 \end{array}$	287 38 158								• • • • • • • • • • • • • • • • • • • •
Total	4	483								
Port Mulgrave, N.S.— Great Britain. Steam Newfoundland. Sail. United States. Steam Sea Fisheries. Sail.	1 9 35	324 $1,456$ $3,271$	 2 22	1,140 1,628						
Total	45	5,051	24	2,768						
Port Simpson, B.C.— United States Steam	39	16,302								
Port Williams, N.S.— United States Sail.	8	1,161								
Pubnico, N.S.— United StatesSail. Sea Fisheries	28	1,332	46 30	3,478 2,917						,
Total	28	1,332	76	6,395						
			,							

and Steam Vessels entered Inwards from Sea, &c .- Continued.

of Vessels.

		1	-			1				1				
D	Danish.	Fr	ench.	Ge	rman.	I	talian.	R	Russian.	Other N	ation	alities.	7	Total.
Vessels.	Tons Register.	Vussels.	Tons Register.	Vessels.	Tons Register.	Vessels.	Tons Register.	Vessels.	Tons Register.	Names.	Vessels.	Tons Register.	Vessels.	Tons Register.
		1	76										2 5 2 1 4 45 8 57	2,921 1,024 188 934 290 42,490 1,478 4,568
		1	76										124	53,893
• • • •													3	226· 81 307
			• • • • •										1 8	99 113
													1 1 6 2	770 584 445 179
													10	1,978
		 2	148										1 1 4	287 38 306
		2	148							* * * * * * * * * * * * * * * * * * * *				631
													1 9 2 57	324 1,456 1,140 4,899
• • • • •					•••••						• • • •		69	7,819
					•••••			• • •					39	16,302
													8	1,161
													46 58	3,478 4,249
											<u></u>]		104	7,727
	11—	-ii—	28									,		

2-3 EDWARD VII., A. 1903 No. 13.—Statement of the Number and Tonnage of Sailing

									NAT	ONALITY
PORTS AND OUTPORTS, AND COUNTRIES WHENCE ARRIVED.]	British.	Unit	ed States.		wegian and redish.		ustro- ngarian.	В	elgian.
1 1 1	Vessels.	Tons Register.	Vessels.	Tons Register.	Vessels.	Tons Register.	Vessels.	Tons Register.	Vessels.	Tons Register.
Pugwash, N.S.— Great Britain Steam. Sail. Germany					2 1 1	3,175 616 536				
Norway and Sweden" United StatesSteam. Iceland" Sail.	i	1,218			1 1 1	835 513				
Total	1	1,218			7	6,346				
Quebec— Great BritainSteam. Sail.	197	599,907			2 9	3,895 8,997				
British West Indies Newfoundland Belgium Steam. Cuba and Porto Rico Sail.	7 1 16 3	1,831 99 38,510 592		653	1					
France. Steam. Sail. Germany. Steam. Holland	. 6	13,911 2,91 3	····i	1,496	····i	889				
Italy " Norway and Sweden Sail. Russia " Spain Steam.	1	1,544			4	3,775				
United States "Sail. Azores-Madeira Steam. British Africa "	2 3	3,591	i	254						
Uruguay " Sail. Total	241	677,602			$\frac{2}{1}$	2,129				
Quaco, N.B.— United States Sail.	45	3,499				20,001				
Richibucto, N.B.— Great Britain	2 2 2 1	266			3					
Total	7	2,907			3	1,109				
Rimouski, Que.— Great BritainSteam.	6	9,001			4	3,943				
River Bourgeois, N.S.— Sea Fisheries Sail.	83	1,550								
Rivière du Loup, Que.— Great BritainSteam. Norway and Sweden Sail.	5	8,056			2					
Total	5	8,056			3	3,858				

SESSIONAL PAPER No. 11

and Steam Vessels entered Inwards from Sea, &c .- Continued.

D	anish.	Fre	ench.	Ger	man.	It	alian.	Rı	ıssian.	Other Na	tiona	lities.	Т	otal.
Vessels.	Tons Register.	Vessels.	Tons Register.	Vessels.	Tons Register.	Vessels.	Fons Register.	Vessels.	Tons Register.	Names.	Vessels.	Tons Register.	Vessels.	Tons Register.
													2 1 1 1 1 1 1	3,175 616 536 671 1,218 835 513
				• • •									8	7,564
1	1,775		397	2	1,362			1	1,586				201 11 10	607,163 10,359 3,476 99
		1	665										1 16 3 7 1	38,510 592 14,576 889
				5	11,174			i	451				6 2 1 4 1	12,670 5,042 1,544 3,775 451
				i 1	768								3 7 1 6 2 1 4 1 4 1 1 2 3 2 1	5,432 254 768 3,591
												. , ,	2 1	9,272 2,129 1,148
1	1,775	2	1,062	8	13,304			2	2,037				278	721,740
			 										47	3,928
								2	631				7 2 2 1	3,296 266 308 777
								2	631				12	4,647
				1	1,290								11	14,234
													83	1,550
													7 1	11,165 749
									:				8	11,914

2-3 EDWARD VII., A. 1903

gen and a complete grant and a										
									NAT	TONALITY
PORTS AND OUTPORTS, AND COUNTRIES WHENCE ARRIVED.		British.	Uni	ted States.		rwegian and wedish.		ustro- ngarian.	В	Selgian.
	Vessels.	Tons Register.	Vessels.	Tons Register.	Vessels.	Tons Register.	Vessels.	Tons Register.	Vessels.	Tons Register.
River Hébert, N.S.—										
United States Sail.	23	3,631	38	7,716						
Sackville, N.B.— United States Sail.	43	4,656	4	822						
Salmon River, N.S.— United States Sail.	12	919		•••••						
Sandy Cove, N.S.— United States Sail.	2	222								
Shediac, N.B.— British West Indies Sail. Norway and Sweden "	1 8	134 4,465			i	440				
Total	9	4,599			1	440				
Sheet Harbour, N.S.— Great Britain	1 1	100 87	1	94	i 1					
Total	2	187	1	94	2	1,039				
Shelburne, N.S.— British West Indies Sail. Newfoundland " Cuba and Porto Rico " United States " French West Indies " Sea Fisheries Steam. " Sail.	1 18 2 1 54	1,572 137 2,057 236 46 2,143	108	829 7,926 9,432						
Total	80	6,191	252	18,187						
Sherbrooke, N.S.— Great Britain Sail. France "	1	554			_i	705				
Total	1	554			1	705			· · · ·	
Shippegan, N.B.— Great Britain	2 2	198 210								
Total ,		408				•••••			•••	
Sorel, Que.— Great Britain Steam. United States " " Sail.	4 1 2	7,100 523 282		8,240						
Total	7	7,905	80	8,240			••••			

and Steam Vessels entered Inwards from Sea, &c.-Continued.

of Vessels.

	anish.	Fre	ench.	Ge	rman.	I	talian.	R	assian.	Other Na	tiona	lities.	1	Total.
]						
Vessels.	Tons Register.	Vessels.	Tons Register.	Vessels.	Tons Register.	Vessels.	Tons Register.	Vessels.	Tons Register.	Names.	Vessels.	Tons Register.	Vessels.	Tons Register.
													61	11,347
			••••										47	5,478
													12	919
• • • •		••••	• • • •						• • • • • • •				2	222
													1 9	134 4,905
••••													10	5,039
									• • • • • • • • • • • • • • • • • • • •	Dutch		1,365	1 1 1	1,365 424 100
		• • •									• • • •		1 1 1	87 615 94
					••••						_ 1	1,365	6	2,685
													4 9 1 126 2 1	1,572 829 137 9,983 236
			•••		••••						••••		189	11,575
	*****		••••							****			332	24,378
												• • • • • • •	$-\frac{1}{2}$	$\frac{705}{1,259}$
		•••												198
													2 2 4	$\frac{210}{408}$
													4 1 82	7,100 523 8,522
•••													87	16,145

2-3 EDWARD VII., A. 1903

									NAT	IONALITY
PORTS AND OUTPORTS AND COUNTRIES WHENCE ARRIVED.	В	ritish.	Unit	ed States.		wegian and edish.		ustro- ngarian.	В	elgian.
10.00	Vessels.	Tons Register.	Vessels.	Tons Register.	Vessels.	Tons Register.	Vessels.	Tons Register.	Vessels.	Tons Register.
Souris, P.E.I.— Great Britain Sail. Newfoundland " St. Pierre. " United States " Sea Fisheries "	5 15	200 1,388 627	i	94	2	1,051				
Total Steveston, B.C.— United StatesSteam.	108	8,549		94		1,051	••••			
Stickeen, B.C.— United StatesSteam.	4	1,204								
Summerside, P.E.I.— United States Sail.	1	96				• • •				
Sydney, N.S.— Great Britain	2 4 27 5 3 4	32,307 112,922 115 1,507 8,605 2,612 1,544 2,976 1,506 7,085 36,616 915 6,990 360	6			1,897 2,767 10,056 33,652				
Total	136	216,230	6	2,507	99	187,608				
St. Ann's, N.S.— United States Sail. Sea Fisheries	33			,						
Total	27 32	3,106	319							
Total	59	6,757	718	53,333		· · · · · · · · · · · · · · · · · · ·				
St. George, N.B.— United States Sail.	37	1,372	16	572						

SESSIONAL PAPER No. 11

and Steam Vessels entered Inwards from Sea, &c.-Continued.

of Vessels.

D	anish.	Fr	ench.	Ger	man.	It	alian.	Rı	assian.	Other Na	tiona	lities.	7	Total.
Vessels.	Tons Register.	Vessels.	Tons Register.	Vessels.	Tons Register.	Vessels.	Tons Register.	Vessels.	Tons Register.	Names.	Vessels.	Tons Register.	Vessels.	Tons Register.
						• • • • • • • • • • • • • • • • • • • •							2 . 5 15 1 12 35	1,051 200 1,388 94 627 3,360
													150	9,483
					,				•••••	••••		•	1	96
		2 6											28 120 3 1 3 3 3 1 1 1 2 8 9 48 11 3 4 	52,548 227,414 115 1,507 8,605 7,115 1,544 1,897 5,743 1,506 680 691 17,141 70,268 3,422 6,990 360
													3 3	658 65
													346 431	53,373 6,717
			-			``							53	1,944

2-3 EDWARD VII., A. 1903

									NAT	IONALITY
Ports and Outports, AND Countries whence Arrived.		British.	Uni	ted States.		rwegian and vedish.		ustro- ngarian.	В	elgian.
	Vessels.	Tons Register.	Vessels.	Tons Register.	Vessels.	Tons Register.	Vessels.	Tons Register.	Vessels.	Tons Register.
St. John, N.B.— Great Britain	1199 2233 3 3 1 1 3 18 2 2	322,525 1,888 32,786 439 7,389 1,572 3,615 2,988 4,600 3,962 76,858 70,587 5,037 18,074 2,593 3,333	276		3 4 1 1 1 	5,040 830 1,590 1,460	1	2,381		
Total St. Peters, P.E.I.— Saint Pierre Sail.	1032	558,246	929	210,376	37	32,722		3,820		
St. Peters, N.S.— Newfoundland Steam "Sail. United States Steam Sea Fisheries Sail.	3 14	1,761 150 242	3 5		• • • • • • • • • • • • • • • • • • • •					
Total St. Stephen, N.B.— United States	52 14 66	$ \begin{array}{c} $	9 38	171						
Thorne's Cove, N.S.— United States Sail. Sea Fisheries	7	762					,			
Three Rivers, Que.— Great BritainSteam France	1	18,288 1,252			1 1	1,367				
Total	8	19,540			2	2,774				

SESSIONAL PAPER No. 11

and Steam Vessels entered Inwards from Sea, &c.-Continued.

D	anish.	Fre	ench.	Ge	rman.	It	talian.	R	ussian.	Other Na	tions	alities.	7	Total.
Vessels.	Tons Register.	Vessels.	Tons Register.	Vessels.	Tons Register.	Vessels.	Tons Register.	Vessels.	Tons Register.	Names.	Vessels.	Tons Register.	Vessels.	Tons Register.
1	2,209			3	2,871	1 1 7 7 1 1	2,747		1,979	Spanish. Portuguese. Spanish.) Dutch. }	1 1 1 1 1 1 1 1 1 1 1 1 1 1 1 1 1 1 1 1		2 3 5 2 7 2 2 7 2 2 1 327	328,993 11,722 40,826 1,426 7,389 3,615 3,230 4,600 1,811 5,943 3,749 6,774 1,460 3,962 247,002 121,762 5,037 18,074 4,638 3,333
	4,368		•••	3	2,871	13	12,982		1,979	• • • • • • • • • • • • • • • • • • • •	4	4,031		831,395
		• • • •											7	1,761
	*******				••••				*****				7 3 3 19	150 334 670
		- • • -								****			32	2,915
			• • • • • •								•••		61 52	9,513 3,371
													113	12,884
													7	762 20
					•••								-8	782
										•••••			8 1 1	19,655 1,251 1,407
					•••								10	22,314

2-3 EDWARD VII., A. 1903

	}									
									NAT	IONALITY
PORTS AND OUTPORTS, AND COUNTRIES WHENCE ARRIVED.]	British.	Unit	ted States.		rwegian and vedish.		ustro- ngarian.	Ве	elgian.
	Vessels.	Tons Register.	Vessels.	· Tons Register.	Vessels.	Tons Register.	Vessels.	Tons Register.	Vessels.	Tons Register.
Tidnish, N.S.—										
Great Britain Sail. Iceland					2	1,571 1,062				
Total					3	2,633				
Tusket, N.S.— United States Sail. Sea Fisheries "	1	121	23	2,286 351			,		1	
Total	1	121	27	2,637						
Tusket Wedge, N.S.— Grat BritainSail.					2	972				
British W. Indies	2	299			2	1,705	1			
France" United StatesSteam "Sail.	3	962	·····i	963	···i	900				
Sea Fisheries	6			461	• • • •	•••••				
Total	11	1,751	7	1,424	5	3,577		•••	· · ·	
Vancouver— Great BritainSteam "Sail.	1 10	2,150 16,489								
Germany Steam Norway & Sweeden					···i					
United States Sail. Sail. Steam	166 14	7,283	27	299,230 13,416		4,168 1,275				
China Steam Sail.	3	$\begin{vmatrix} 11,740 \\ 3,277 \end{vmatrix}$								
Australia Steam Japan " Java "	$\begin{array}{c c} 15 \\ 27 \\ 2 \end{array}$	36,200 78,163 5,006								2 339
Sea Fisheries	1	175	37	2,627						2,000
Peru	1	1,118 1,956			1	626				
Total	245		503	315,273	7	8,877			1	2,339
Victoria, B.C.—										
Great Britain Sail.	11 1 2	1,031			2	2,333				
United States Steam	101	2,845 45,560 1,498			i	2,808				
ChinaSteam	47	127,217 1,770	12							
Australia Steam Hawaii Sail.	13 3	31,118 4,580		6,384						
U. S. of Colombia	61	1,097 4,371								
Total	248	239,024	1084	580,111	- 3	5,141				
		'	-				1	1		

and Steam Vessels entered Inwards from Sea, &c .- Continued.

of Vessels.

D	anish.	Fre	ench.	Ge	rman.	.I1	calian.	R	ussian.	Other Na	tions	dities.	·	Γotal.
Vessels.	Tons Register.	Vessels.	Tons Register.	Vessels.	Tons Register.	Vessels.	Tons Register.	Vessels.	Tons Register.	Names.	Vessels.	Tons Register.	Vessels.	Tons Register.
• • •			,										2	1,571 1,062
									******				3	2,633
• • • •													24 4	2,407 351
		• • • •											28	. 2,758
						i	704						2 2 2 -1 1 4 12	972 299 1,705 704 900 1,925 951
						1	704						24	7,456
				1	2,705								1 10 1 1 4	2,150 16,489 2,705 2,808
1				3 1	6,220 1,350					Mexico	i	976	608 44 4 5	4,168 348,965 24,300 11,740 5,080
										China	2	1,803	15 27 3 38	36,200 78,163 7,345 2,802
													 2 1	1,744 1,956
				5	10,275						3	2,779	764	546,615
				 	3,026					Japanese	24	81,098	11 3 2 1185	17,937 3,364 2,845 678,324
										Japanese}	23 1	78,867 2,339	16 83 1 13 8 1	230,547 1,770 31,118
••••					9.000							100.004	61	10,964 1,097 4,371
				1	3,026						48	162,304	1384	989,606

2-3 EDWARD VII., A. 1903

								1	NATIO	ONALITY
PORTS AND OUTPORTS, AND COUNTRIES WHENCE ARRIVED.	Е	British.	Unit	ed States.		rwegian and vedish.		ustro- ngarian.	Ве	elgian.
	Vessels.	Tons Register.	Vessels.	Tons Register.	Vessels.	Tons Register.	Vessels.	Tons Register.	Vessels.	Tons Register.
Walton, N.S.— United States,Sail.	13	6,245	1	481						
West Isles, N.B.— United StatesSteamSail.	24 156	1,990 1,173		282 1,097						
Total	180	3,163	142	1,379		T				
Westport, N.S.— Spain Steam United States Sail.	4	184	6	90						
Total	4	184	6	90						
Weymouth, N.S.— Great Britain Sail. Cuba and Porto Rico " United States"	1 1 27	441 122 2,666		1,066						
Total	29	3,229	8	1,066						
Windsor, N.S.— United StatesSail.	81	29,642	42	30,032						
Wolfville, N.S.— Great Britain Sail. Italy "Spain Steam. United States Sail.	1 18	1,794 1,971			2	1,247				
Total	19	3,765			2	1,247				
Yarmouth, N.S.— Great Britain	1 7 2	671 1,735 477			2					
United States Steam Sail. Argentina "	204 51	141,300 8,820	7	3,051	i	1,082				
Sea FisheriesSteam.	29 75	1,363 4,172	166	12,055						
Total	369	158,538	173	15,106	4	2,462				

and Steam Vessels entered Inwards from Sea, &c.-Concluded.

Da	anish.	Fre	ench.	Gei	man.	I	talian.	R	ussian.	Other Na	tiona	lities.	Т	otal.
Vessels.	Tons Register.	Vessels.	Tons Register.	Vessels.	Tons Register.	Vessels.	Tons Register.	Vessels.	Tons Register.	Names.	Vessels.	Tons Register.	Vessels.	Tons Register.
				• • •	• • • •								14	6,726
		• • • •											44 278	2,272 2,270
													322	4,542
					• • • • •					Spanish	1	1,580	1 10	1,580 274
											1	1,580	11	1,854
						• • • •							1 1 35	441 122 3,732
••••													37	4,295
					• • • • •						 		123	59,674
					1		608						2 1 1 18	1,247 608 1,794 1,971
•••					1		608						- 22	5,620
• • • •						1	704					•	3 7 3 1 204	1,643 1,735 1,181 408 141,300
													58 1	11,871 1,082 1,363
													$\frac{29}{241}$	1,363 $16,227$
						1	704						547	176,810

. 2-3 EDWARD VII., A. 1903

No. 14.—Summary Statement of the Nationality of Sea-going Vessels entered

											Nati	ONALITY
Countries whence Arrived.	E	British.	Unit	ed States.		wegian and redish.		stro- garian	Belg	gian.	D	anish.
	Vessels.	Tons Register.	Vessels.	Tons Register.	Vessels.	Tons Register.	Vessels.	Tons Register.	Vessels.	Tons Register.	Vessels.	Tons Register.
Great Britain	881 28 32 1 21 160	2,262,251 67,318 67,415 2,665 27,948 66,276		2,992	9	218,144 9,091 854 12,571					3	3,576
Gibraltar. Newfoundland. Argentina Azores. Belgium. Brazil. China.	1 817 1 12 42 11 56	1,505 286,180 777 18,994 102,774 5,703 146,669	59 1	5,130 1,496 24,188	2 3	1.395					• • • •	
Chili Cuba and Porto Rico Danish West Indies Denmark Dutch East Indies Dutch West Indies	2 48 2 2 13	2,845 9,999 2,976 5,006	1	93		130 2,767			· · · · · · · · · · · · · · · · · · ·			
Egypt	1 28 4 5 1	51,882 713 8,928 412	3		23	18,208	i	1,451			i i	201 2,121
Hawaii. Holland. Iceland Italy Japan Mexico Norway and Sweeden.	10 27 1 8	5,479 12,645 14,985 78,163 1,751 4,465	····i	1,737	11 5 3	4,846 2,696	3	1,937			1 1	2,159 1,325
Peru. Philippines Portugal Russia Spain	8 3 1 8 1 31	3,420 1,956 4,689 1,506 26,363	i	663		2,959 944						
Spanish Africa. St. Pierre. United States of Colombia. United States.	1 3871	7,048 11,616 1,097 1,202,911		1,735,852	 110	,	7					5,078
Uruguay Sea Sea Fisheries	$ \begin{array}{c c} & 5 \\ 1671 \\ \hline 7937 \end{array} $	5,286 107,924 4,633,839	905		562	1,148		21,611	1	••••	11	16,669

Inwards from Sea from each Country, during the Fiscal Year ending June 30, 1902.

F	rench.	Ge	rman.	It	alian.	Rı	ıssian.	Other Nation	naliti	es.	Т	otal.
Vessels.	Tons Register.	Vessels.	Tons Register.	Vessels.	Tons Register.	Vessels.	Tons Register.	Names.	Vessels.	Tons Register.	Vessels.	Tons Register.
1 1 1 1 1 1 1 1 1 1 1 1 1 1 1 1 1 1 1 1	665 428	1	3,226	4 1 1 2 1 1 2 1 1 1 2 1 1 2 1 1 2 1 1 2 1 1 2 1 1 2 1 1 2 1 1 1 2 1 1 1 2 1 1 1 1 2 1	4,302 912 978 2,747 1,258 1,924 2,286 616 903 809 20,977	111		Portuguese Dutch Portuguese Japan Dutch Chinese. Chili Spanish Uraguay Portuguese Portuguese	231 1 2 1 1 1 1 1 1 1 1 1 1 1 1 1 1 1 1	2,730 145 1,632 645 78,867 2,339 1,803 1,034 149	1140 28 42 24 189 189 186 66 14 47, 15 52 11 33 33 13 14 52 44 52 44 52 44 52 44 52 44 52 44 52 44 52 44 52 44 52 44 52 44 52 54 54 54 54 54 54 54 54 54 54	2,505,010 67,318 77,418 2,665 29,904 87,297 1,505 423,511 5,475 19,639 108,412 10,000 253,866 4,772 12,165 5,743 7,345 1,435 1,864 73,242 1,044 412 11,863 32,665 4,846 44,657 81,837 6,285 42,517 6,379 1,956 9,584 1,957 41,661
102	25,555 760	11	22,353	7	9,069		{	Spanish Dutch Spanish Japan Mexico.	1 2 1 24 1	1,580 4,353 1,777 81,098 976	3 220 1	7,048 37,171 1,097 3,246,433
26 137	3,904 917 32,626	60	139,891	50	47,489	13	7,506		67	180,802	10 2602	1,148 9,699 177,242 7,603,034

2-3 EDWARD VII., A. 1903

TRADE WITH EACH COUNTRY

No. 15.—Statement of the Number and Tonnage of Sailing and Steam Outports in Canada for foreign countries, distinguishing the country, during the Fisca

									NAT	IONALITY
PORTS AND OUTPORTS AND COUNTRIES TO WHICH CLEARED.	F	British.	Uni	ted States.		wegian and redish.		ustro- ngarian.	В	elgian.
	Vessels.	Tons Register.	Vessels.	Tons Register.	Vessels.	Tons Register.	Vessels.	Tons Register.	Vessels.	Tons Register.
Advocate Harbour, N.S.— United States Sail.	36	3,876	14	2,107	-	• • • • • •				
Alberton, P.E.I.— British West Indies Sail. Newfoundland	1 3 2	99 292 196								
Total	6	587								
Alma, N.B.— United States Sail.	2	197	3	268						
Annapolis, N.S.— British West Indies Sail. Cuba and Porto Rico United States Argentina	6 22 16 6	1,076 5,255 2,141 3,058	1 1 	282 416						
Total	50	11,530	2	698			• • •			
Apple River, N.S.— United States Sail.	17	1,644	39	5,897						
Arichat, N.S.— Newfoundland. Sail. St. Pierre. " United States. " Sea Fisheries. "	1 1 1 59	74 148 118 1,190	13	938						••••
Total	62	1,530	13	938						
Baddeck, N.S.— St. Pierre. Steam " Sail.	3	288								
Total	3	288								
Baie Verte, N.B.— Great BritainSteam Sail.	2	2,597			1 8	1,478 4,467				
Total	2	2,597			9	5,945				
Barrington, N.S.— Newfoundland. Sail. United States Steam Sail. Sea Fisheries "	2	188	1 2 17 34	89 68 968 1,936						
Total	2	188	54	3,061						

AND NATIONALITY OF VESSELS.

Vessels entered Outwards for Sea at each of the undermentioned Ports and Nationality of the Vessels employed in the trade with each Year ending June 30, 1902.

D	anish.	Fr	ench.	Ge	rman.	ı	talian.	R	ussian	Other Na	Other Nationaliti			otal.
Vessels.	Tons Register.	Vessels.	Tons Register.	Vessels.	Tons Register.	Vessels.	Tons Register.	Vessels.	Tons Register.	Names.	Vessels.	Tons Register.	Vessels.	Tons Register.
													50	5,983
													1 3 2	99 292 196
													6	587
													5	465
		· · · ·											7 23 16 6	1,358 5,671 2,141 3,058
													52	12,228
				· · ·									56	7,541
													1 1 1 72	74 148 118 2,128
• • • • •		• • •											75	2,468
		14	4,588	•••									14	4,858 288
		14	4,858										17	5,146
				• • • •	• • • • • • • • • • • • • • • • • • • •								3	4,075 4,467
													11	8,542
													1 2 19 34	89 68 1,156 1,936
													56	3,249

¹¹⁻ii-29

2-3 EDWARD VII., A. 1903

							==			
									NAT	ONALITY
PORTS AND OUTPORTS, AND COUNTRIES TO WHICH CLEARED.	1	British.	Uni	ted States.		wegian and vedish.		ustro- ngarian.	В	elgian.
	Vessels.	Tons Register.	Vessels.	Tons Register.	Vessels.	Tons Register.	Vessels.	Tons Register.	Vessels.	Tons Register.
									H	
Bass River, N.S.— United States Sail.	2	428						· · · · · · · · · · · · · · · · · · ·		
Bathurst, N.B.— British Africa. Sail. Great Britain. Steam Sail.	3	3,849	• • •		1 1 7	1,199 1,298 6,535				
France "		000								
United States	-6	906								
Total	9	4,755			9	9,032	• • • •			•••••
Bayfield, N.S.— Newfoundland Sail.	11	1,463								
Bear River, N.S.— British West Indies Sail. Cuba and Porto Rico " United States" Argentina Steam	2 7 41 2	325 1,864 4,922 968								
	52	8,079								
Total		8,019								
Belliveau's Cove, N.S.— British West Indies Sail. United States	2 31	298 3,242		190						
Total	33	3,540	2	190						
Bradore Bay, Que. – Great Britain Sail. Newfoundland" Spain"	3 8 1	357 618 64								
Total	12	1,039								
Bridgetown, N.S.— United States Sail. Sea Fisheries"	10			85						
Total	11		-	85						
TOWI,	-									
Bridgewater, N.S.— Great Britain Sail. British West Indies "	8	955			4	3,241				
Newfoundland "	1	65								
Cuba and Porto Rico	1	360								
St. Pierre " United States	5	$ \begin{array}{c} 205 \\ 490 \end{array} $		340						
Uruguay " Madeira "	5	1,527								
British Guiana "	2	426		1.000						
Argentina	2									
Total	32	6,555	4	1,369	4	3,241				

SESSIONAL PAPER No. 11

and Steam Vessels entered Outwards, for Sea, &c .- Continued.

	~			1		_		1 -					1	
D	anish.	Fr	ench.	Ge	rman.		talian.	R	ussian.	Other Na	tion	alities.		Total.
Vessels.	Tons Register.	Vessels.	Tons Register.	Vessels.	Tons Register.	Vessels.	Tons Register.	Vessels.	Tons Register.	Names.	Vessels.	Tons Register.	Vessels.	Tons Register,
													2	428
						2 1 1 1	701						3 5 8 1 6	3,298 6,555 7,236 766 906
		• • •	••••			5	4,974						23	18,761
													11	1,463
													2 7 41 2	325 1,864 4,922 968
	• • • • • • • • • • • • • • • • • • • •												52	8,079
													2 33	298 3,432
• • • •			• • • •							•••			35	3,730
													3 8 1	357 618 64
									••••				12	1,039
													11 1	817 22
			• • • • • •										12	839
		1	75			1	779			Portuguese	4	1,001	5 8 1 2 1 3 7 4 9 2 4	4,020 955 65 622 360 280 830 1,527 1,916 426 2,019
• • • •		1	75			1	779				4	1,001	46	13,020
	11-	-ii	$-29\frac{1}{2}$										1	

2-3 EDWARD VII., A. 1903

									NAT	IONALITY
PORTS AND OUTPORTS, AND COUNTRIES TO WHICH CLEARED.	1	British.	Uni	ted States.		rwegian and vedish.		ustro- ngarian.	В	elgian.
	Vessels.	Tons Register.	Vessels.	Tons Register.	Vessels.	Tons Register.	Vessels.	Tons Register.	Vessels.	Tons Register.
Buctouche, N.B.— Great Britain Sail.					2	932				
Campbellton, N.B.— Great Britain Steam Sail Brazil	3 1 1 	4,332 777 191 5,300			20 1 -21	1,152	•••			
Campobello, N.B.— United StatesSteam "Sail. Total	57	867	24 27 51	708 328 1,036						
Canning, N.S.— Cuba and Porto Rico Sail.	4	1,053	1	291						
Canso, N.S.— B. W. Indies Sail. Newfoundland " United States " Sea Fisheries " Total	1 7 1 341 350	119 565 117 28,157 28,958	8 26 222 256	2,065 18,602						
Cardigan, P.E.I.— Newfoundland. Sail. St. Pierre. " United States. " Sea Fisheries. " Total.	2 8 3 1 —————————————————————————————————	284								
Charlottetown, P.E.I.— Great Britain Steam B. W. Indies. Sail. Newfoundland Steam St. Pierre. " United States. Steam British Guiana. " Sea Fisheries "	$\begin{array}{c} 1\\32\\5\end{array}$	168 23,807 298 277 24,749 410 357	17	16,484						
Total	81	52,365	17	16,484						

and Steam Vessels entered Outwards, for Sea, &c .- Continued.

D	anish.	Fr	ench.	Ge	rınan.	I	talian.	R	ussian.	Other Na	tiona	lities.	Т	otal.
Vessels.	Tons Register.	Vessels.	Tons Register.	Vessels.	Tons Register.	Vessels.	Tons Register.	Vessels.	Tons Register.	Names.	Vessels.	Tons Register.	Vessels.	Tons Register.
													2	932
													3 20 1 1 1 1 26	4,332 13,545 777 191 1,152 19,997
•••													24 84 108	708 1,195 1,903
													5	1,344
													1 15 27 563	119 1,215 2,182 46,759
•••					,								606	50,275
••••													2 8 3 1 14	140 769 284 19
****													1 1 32 5	2,265 168 23,807
		2	152										5 6 46 4 3 2	298 429 41,233 410 357 34
		2	152										100	69,001

2-3 EDWARD VII., A. 1903

							= ==			
									NAT	IONALITY
PORTS AND OUTPORTS, AND COUNTRIES TO WHICH CLEARED.	I	British.	Unit	ed States.		wegian and edish.		ustro- ngarian.	В	elgian.
OURTHIES TO WHICH OSSESSED	Vessels.	Tons Register.	Vessels.	Tons Register.	Vessels.	Tons Register.	Vessels.	Tons Register.	Vessels.	Tons Register.
Chatham, N.B.— Great Britain Steam "Sail. Newfoundland Steam France Sail. Spain. " United States " British Africa. " Australia " "	11 	24,594	4	940	14 14 . 1 1	11,375 991 791 1,127	i	573		
Total	26	27,272	4	940	31	35,392	1	573		••••
Chemainus, B.C.— Great Britain Sail. Germany. " United States. Steam British Africa Sail. Australia. " China " Chili "	15 1 1	977 1,234 1,297	37 2 13 1 2	2,829 2,641 17,080 682 1,138						
Total	17	3,508	55	24,370						
Chester, N.S.— Sea Fisheries Sail.			3							
Cheticamp, N.S.— Saint Pierre Sail. United States "	2	101	1	53						
Total Cheverie, N.S.— United States Sail.	40		-	2,602						
Chicoutimi, Que.— Great Britain Steam Sail. Portugal " Total"	3				1 3 	1,565 3,078 				
Church Point, N.S.— Cuba and Porto Rico Sail. Saint Pierre	1 1 29	162 65 2,700		94						
Total	31	2,927	1	94						
Clarks Harbor, N.S.— United StatesSteam			4	136						
Clementsport, N.S.— United States Sail.	41	4,114								

and Steam Vessels entered Outwards, for Sea, &c .- Continued.

D	anish.	Fr	ench.	(le	rman.	It	alian.	Rı	assian.	Other Na	tions	alities.	1	l'otal.
Vessels.	Tons Register.	Vessels.	Tons Register.	Vessels.	Tons Register.	Vessels.	Tons Register.	Vessels.	Tons Register.	Names.	Vessels.	Tons Register.	Vessels.	Tons Register.
		1	428			5 2	4,170 1,527 5,697		296		1	1,632	30 15 1 7 2 15 1 1 1	47,334 11,671 991 5,389 1,527 3,618 573 1,127
	1,707			1 1 1 3	1,379 1,830 893 4,102					Chilian	1 1	1,034	1 52 4 14 1 4 77	1,379 1,707 3,806 5,705 18,377 682 3,065
													3 2 1 3	255 101 53 154
													45	9,603
				i 1	860								4 5 1 	7,180 3,078 860 11,118
													$\frac{1}{30}$	162 65 2,794 3,021
												•	41	4,114

2-3 EDWARD VII., A. 1903

									Nat	IONALITY
PORTS AND OUTPORTS,	I	British.	Unit	ed States.		rwegian and vedish.		ustro- ngarian.	В	elgian.
Countries to which Cleared.	Vessels.	Tons Register.	Vessels.	Tons Register.	Vessels.	Tons Register.	Vessels.	Tons Register.	Vessels.	Tons Register.
Comox, B.C.—										
United StatesSteam	60	64,996	33 13	20,535				1,937		
Total	60	64,996	46	32,979	6	12,615	1	1,937	• • •	
Crapaud, P.E.I.— United States Sail.	5	473						• • • • • • • • • • • • • • • • • • • •		
Dalhousie, N.B.— Great Britain Steam Sail. Newfoundland " Spain " United States "	 1 2 1 2	778 144 199 186			1 28	1,683 17,452				
Total	6	1,307			29	19,135				
Digby, N.S.— British W. Indies Sail. United States Steam Argentina Sail.	1 5	212 503 533	6	114 225						
Total	7	1,248	10	339						
Dorchester, N.B.— United States Sail.	11	1,215								
Douglas, B.C.— United States Steam	4	128	.43	450						
Five Islands, N.S.— United States Sail.	20	2,119								
Freeport, N.S.— United States Sail.	2	102								
Fredericton, N.B.— United States Sail.	26	2,412	2	309					,	
Gabarouse, N.S.— United States Sail.		•••	2	176						
Gaspé, Que.— Great Britain Sail. British W. Indies" Brazil" Portugal" United States"	2 5 5 6	160 1,166 500 751		951	4	4,472				
Total	18	2,577	2	951	4	4,472				
Gt. Bras D'Or, N.S — NewfoundlandSteam " Sail.	2 8	466 766								
Total	10	1,232								

SESSIONAL PAPER No. 11 and Steam Vessels entered Outwards, for Sea, &c.—Continued.

	anish.	L.	ench.		rman.		talian.	- D	ussian.	Other Na	tions	litica		otal.
	anish.	FF	enen.	Ge	rman. 		Laman.	K	ussian.	Other Na	пона	inues.		.Ota1,
Vessels.	Tons Register.	Vessels.	Tons Register.	Vessels.	Tons Register.	Vessels.	Tons Register.	Vessels.	Tons Register.	Names.	Vessels.	Tons Register.	Vessels.	Tons Register.
						1	2,606						101 13	94,598 ' 20,535
					• • • •	1	2,606						114	115,133
													5	473
• • • •						₂	1,874						1 31 2 2 2	1,683 20,104 144 771 186
						3	2,446	·					38	22,888
													1 4 11 1	212 114 728 533
• • • •													17	1,587
														1,215
	• • • • • • •												47	578
					• • • • • •								20	2,119
			••••	•						•••••			2	102
					• • • • • •								28	2,721
						- * * *							2	176
													4 2 5 5 8	4,472 160 1,166 500 1,702
			• •										24	8,000
			••		• • • • •								28	466 766
		•••										••••	10	1,232

2-3 EDWARD VII., A. 1903

No. 15.—STATEMENT of the Number and Tonnage of Sailing

						1			NATI	ONALITY
Ports and Outports, AND COUNTRIES TO WHICH CLEARED.	1	British.	Uni	ted States.		wegian and redish.		ustro- ngarian.	Ве	elgian.
113	Vessels.	Tons Register.	Vessels.	Tons Register.	Vessels.	Tons Register.	Vessels.	Tons Register.	Vessels.	Tons Register.
Georgetown, P.E.I.— Newfoundland Sail. United States " Sea Fisheries "	4 2 6	215 248 195	₂	136 198						
Tota ¹	12	658	4	334						
Grand Harbour, N.B.— United States	45	1,346	9 88	146 1,282		• • • • • •				
Total	45	1,346	97	1,428						
Halifax, N.S.— Great Britain Steam "Sail. British W. Indies Steam Sail. Newfoundland Steam Belgium Sail. Brazil, "Guba and Porto Rico Steam Sail. France Steam Sail. Saint Pierre. Steam Sail. Spain "Sail. French Africa Steam Gibraltar "Sail. Sea Fisheries Steam Sail.	37	226,372 39,807 97 35,495 7,520 511 1,134 346 9,090 266 1,141 157,419 5,897	1 3 1 25 28		2	1,896 545 1,843	2	1,080 430 1,451		
Total	809	$\frac{21,519}{507,182}$			ļ——					
Hantsport, N.S.— British W. Indies Sail. Cuba and Porto Rico Steam United States " Argentina " Cape Verde Islands "	3	832 243	26 2	5,951						}
Total	14	6,593	28	6,590						
Hall's Harbour, N.S.— United States Sail.	1	124								
Harbourville, N.S.— United States Sail.	5	295								

SESSIONAL PAPER No. 11

and Steam Vessels entered Outwards, for Sea, &c .- Continued.

D	anish.	Fr	ench.	Ger	many.	1	talian.	R	ussian.	Other Na	tiona	lities.	7	l'otal.
Vessels.	Tons Register.	Vessels.	Tons Register.	Vessels.	Tons Register.	Vessels.	Tons Register.	Vessels.	Tons Register.	Names.	Vessels.	Tons Register.	Vessels.	rons Register.
						-							4 4 8 	215 384 393
				• • •							• • • •		9 133 142	$ \begin{array}{r} 146 \\ 2,628 \\ \hline 2,774 \end{array} $
2	554	1	922	1 2	594 1,914	4	4,417	2	930	Portuguese.	1	524	109 26 49 1	239,316 17,297 51,317 97
						3	2,886						59 115 1 2 6 4 6 5	35,944 9,667 545 511 5,863 750
2	2,436	23 4	976 8,740 310 380	14	60,379	2	1,632	1	705	Uruguain	i	565	24 17 4 167	10,066 2,498 9,006 1,451 2,627 249,369
			,			1 1 	343 912						65 1 1 1 375	343 912 568 25,399
4	2,970	30	11,328	17	62,887	11	10,190	3	1,635	••••••		1,089	1038	676,568
													3 1 26 5 6 1	832 243 5,951 2,582 3,297 278
			••••										42	13,183
													1	124
	· · · · · · · · · · · · · · · · · · ·												5	295

2-3 EDWARD VII., A. 1903

No. 15.—STATEMENT of the Number and Tonnage of Sailing

									NAT	IONALITY
PORTS AND OUTPORTS, AND COUNTRIES TO WHICH CLEARED.	F	British.	Uni	ted States.		rwegian and vedish,		ustro- ngarian.	В	elgian.
	Vessels.	Tons Register.	Vessels.	Tons Register.	Vessels.	Tons Register.	Vessels.	Tons Register.	Vessels.	Tons Register.
Harvey, N. B.— Great Britain	3 5	3,038 327 3,365			5	6,086				
Hillsborough, N. B.— Great Britain Sail. United States Steam. Sail.	38 41	1,528	119	44,482		3,495				
Total	5	205	119	44,482		3,495				
Isaac's Harbour, N. S.— Sea Fisheries Sail.			5	393						
Jordan Bay, N. S.— British W. Indies. Sail. Brazil. " France " United States " Sea Fisheries "	5 1 9	763 698 891	1 2	625	2	1,082				
Total	15 3 2	2,352 465 2,959		794		1,082				
Total	5	3,424	1	959						
Ladner, B. C.— United States Steam.	13	375								
Ladysmith, B. C.— United States Steam. Sail.	132	59,565 8,292	114 29	60,075 31,844		34,280				
Total	138	67,857	143	91,919	21	34,280				· · · · · ·
LaHave, N. S.— British W. Indies. Sail. Newfoundland. " Cuba and Porto Rico. " Saint Pierre. " United States. " Sea Fisheries. "	3 1 3 1 6 23	99 297 99 609								
Total	37	. 3,455								
L'Ardoise, N.S.— Sea Fisheries Sail.	10	165	<u></u>							

and Steam Vessels entered Outwards, for Sea, &c .- Continued.

D	anish.	Fr	ench.	Ge	rman.	I	talian.	R	ussian.	Other Na	tiona	alities.	7	Total.
Vessels.	Tons Register.	Vessels.	Tons Register.	Vessels.	Tons Register.	Vessels.	Tons Register.	Vessels.	Tons Register.	Names.	Vessels.	Tons Register.	Vessels.	Tons Register.
	1,590					1							4 5 3	6,904 6,086 327
1	1,590		• • • • • •			1	2,276			• • • • • • • • • • • • • • • • • • • •	• • •		12	13,317
													3 5 157	1,528 3,495 56,546
		• • • •			••••			••••					165	61,569
			••••		* * - * * *									205
										• • • • • • • • • • • • • • • • • • • •			5	393
													5 2 2 9 2	763 1,323 1,082 891 169
													20	4,228
													3 3	465 3,918
					• • • • •								6	4,383
										••••			13	375
				•••									267 35	153,920 40,136
													302	194,056
													3 1 3 1 6 23	297 99 297 99 609 2,054
													37	3,455
													10	165

2-3 EDWARD VII., A. 1903

									NAT	IONALITY
PORTS AND OUTPORTS, AND COUNTRIES TO WHICH CLEARED.		British.	Uni	ted States.		orwegian and wedish.		stro-Hun-	В	elgian.
·	Vessels.	Tons Register.	Vessels.	Tons Register.	Vessels.	Tons Register.	Vessels.	Tons Register.	Vessels.	Tons Register.
Liscombe, NS.— Great Britain. Steam. Sail. France	2 5 1	631 51	1 29	53 2,278		463				
TotalLittle Narrows, N.S.—	8	3,739	30	2,331	7	3,480				
St. Pierre	12 1 1 25 2	1,707 199 199 3,393 381	12 50	1,127 3,348 8,599						
Total Lockeport, N.S.— British West Indies Sail. United States	$ \begin{array}{r} 41 \\ 7 \\ 1 \\ 27 \\ \hline 35 \end{array} $	$ \begin{array}{r} 5,879 \\ \hline 683 \\ 98 \\ 1,684 \\ \hline 2,465 \end{array} $	176 	13,074 						
Total Louisburg, N.S.— Great Britain Steam. Newfoundland Sail. Cuba and Porto Rico. Steam. France Germany Germany.	10 5 11 	16,464 5,530 746 2,060	1 19	2,493 	1 · · · · · · · · · · · · · · · · · · ·	2,075 1,507 1,200				
Italy. Norway and Sweden. St. Pierre. Sail. Spain. United States British Africa. Steam. Sea Fisheries	2 74 2 17	3,010 169,649 181 37,211 568	1 8	1,988 638	66	4,746 				
Total Sail. Lunenburg, N.S.—	3 126	219 235,638	17 46	6,020	71	135,035				
British West Indies. Sail. Newfoundland	9 8 39 6 1 5 179	967 904 5,100 591 398 721 15,796	6	89						
Total .4	247	24,477	7	583						

SESSIONAL PAPER No. 11

and Steam Vessels entered Outwards, for Sea, &c.-Continued.

of Vessels.

D	anish.	Fr	ench.	Ge	rman.	It	talian.	R	ıssian.	Other Na	tiona	lities.	7	Cotal.
Vessels.	Tons Register.	Vessels.	Tons Register.	Vessels.	Tons Register.	Vessels.	Tons Register.	Vessels.	Tons Register.	Names.	Vessels.	Tons Register.	Vessels.	Tons Regiscer.
····	201							1	388				2 7 2 6 30	3,057 3,405 664 684 2,329
1	201							1	388	• • • • • • • • • • • • • • • • • • • •			47	10,139
					••••								4	364
								1	421				1 12 13 1 75 2 114	421 1,707 1,326 199 6,741 381 8,599
			• • • • •	<u></u>				1	421				218	19,374
• • • •	****										 		7 22 50	683 1,041 3,234
		••••									:-		79	4,958
		1 2	380			1	1,838						11 6 30 1 1 1 1 2 1 2 2 141 10	18,539 5,979 2,377 1,507 2,060 1,200 1,838 4,746 380 154 3,010 297,144
													. 17 1 20	37,211 568
		3	534			1	1,838						247	1,533 379,065
													9 9 39 6 1 5 185	967 993 5,100 591 398 721 16,290
••••					•••••								254	25,060

2-3 EDWARD VII., A. 1903

							-			
									Nat	10° ALITY
PORTS AND OUTPORTS, AND COUNTRIES TO WHICH CLEARED.		British.	Uni	ted States:		rwegian and wedish.		ustro- ngarian.	В	elgian.
COUNTRIES TO WHICH CELLINARY.	Vessels.	Tons Register.	Vessels.	Tons Register.	Vessels.	Tons Register.	Vessels.	Tons Register.	Vessels.	Tons Register.
Magdalen Islands, Que.— St. Pierre Sail. United States	5 33	291 3,070		123 92						
Total	38	3,361	3	215						
Mahone Bay, N.S.— British W. Indies Sail. Newfoundland " Cuba and Porto Rico " United States " Sea Fisheries " Total	4 1 9 3 18 	1,136								
Maitland, N.S.— United States. Sail.	3									
Margaree, N.S.— Saint Pierre Sail.	2	66						•••••		
Matane, N.S.— Great Britain Steam. Saint Pierre. Sail.	4	6,611 89			5	3,225				
Total	5	6,700			5	3,225				
Merigomish, N.S United States Sail.	2	203		•••••	• • • •					
Meteghan, N.S.— British W. Indies Sail. Cuba and Porto Rico. Saint Pierre. United States.	3 1 1 23	438 149 65 1,987				• • • • • • • • • • • • • • • • • • • •				
Total	28	2,639								
Moncton, N.B.— Great Britain	18	6, 57 5 1,880		175			1	1,781		
Total	22	8,455	1	175			1	1,781	1	
Montague, P.E.I.— Newfoundland Sail. United States "	3 2	462 214		71						
Total	5	676	1	71						
	1									

and Steam Vessels entered Outwards, for Sea, &c .- Continued.

of Vessels.

D	anish.	Fr	ench.	Ge	rman.	I	talian.	R	lussian.	Other Na	tions	alities.	ŗ	Total.
Vessels.	Tons Register.	Vessels.	Tons Register.	Vessels.	Tons Register.	Vessels.	Tons Register.	Vessels.	Tons Register.	Names.	Vessels.	Tons Register.	Vessels.	Tons Register.
	* * * * * * * *	5	215										5 2 39	291 123 3,377
		5	215				, , .						46	3,791
			• • • • • • • • • • • • • • • • • • • •										4 1 9 3	405 197 1,136 281 1,659
													18 35	
														3,678
													3	246
													2	66
													9	9,836 89
											·		10	9,925
													2	203
			• • • • • • • • • • • • • • • • • • • •						•				3 1 1 23	438. 149. 65 1,987
													28	2,639
													5 19	8,356 2,055
													24	10,411
													3 3	462 285
													6	747

2-3 EDWARD VII., A. 1903 No. 15.—Statement of the Number and Tonnage of Sailing

	•								NAT	IONALITY
PORTS AND OUTPORTS, AND COUNTRIES TO WHICH CLEARED.	1	British.	Unit	ted States.		wegian and edish.		ustro- igarian.	В	elgian.
	Vessels.	Tons Register.	Vessels.	Tons Register.	Vessels.	Tons Register.	Vessels.	Tons Register.	Vessels.	Tons Register.
Montreal, Que.— Great Britain Steam British W. Indies "	299 i	820,178 999	1	1,496	12 1	20,549 545				
Newfoundland Steam Belgium " France " Sail.	36 10 7	30,021 25,399 16,454	····i	1,496	4	4,650				
Holland. Steam Portugal. Sail. Saint Pierre. " Spain. Steam United States "	1 1 2 1	2,349 249 139 2,757 103	7	2,304		4,978				
British Africa Sail. Total	364	21,939 920,587	7 ————————————————————————————————————	10,480		35,915				
Morden, N.S.— United States Sail. Murray Harbour, P.E.I.— Sea Fisheries Sail.	, 5 ————————————————————————————————————	287 458								
Musquash, N.B.— Great Britain Steam United States Sail. Sea Fisheries "	1 15 4	1,737 1,291 58	10	183						
Total Nanaimo, B.C.—	20	3,086			-					
United States Steam " Sail. Mexico Steam Sea Fisheries " " Sail.	5			85,209 701 2,298 2,485 81		47,868	6	11,622		
Total New Alberni, B.C.— United States Steam	48	23,324	91	1,584	21	47,868	6	11,622		
New Castle, N.B.— Great Britain Steam Sail. United States "		1,600		550	1 16					
Total New London, P.E.I.—	31	23,732	2	550	17	10,766				
New Westminster, B.C.— Great Britain Sail. United States Steam	9 35	12,798								
Total	44									

SESSIONAL PAPER No. 11

and Steam Vessels entered Outwards, for Sea, &c .- Continued.

of Vessels.

D	anish.	Fr	ench.	Ge	rman.	I	talian.	R	ussian.	Other Na	tiona	lities.	7	lotal.
Vess.ls.	Tons Register.	Vessels.	Tons Register.	Vessels.	Tons Register.	Vessels.	Tons Register.	Vessels.	Tons Register.	Names.	Vessels.	Tons Register.	Vessels.	Tons Register.
						• • •				Dutch	1	1,365	313	843,588 545
													1	999
													40 10	34,671 25,399 16,454
	•••		• • •	13	27,376								7 14	16,454
														28,872 7,542
										,	Ì::.·		1	249 139
													1 1 2 10	2,757 7,385 5,184
													7 5	5,184
		• • • •	•••••										5	21,939
				13	27,376						1	1,365	416	995,723
								}]			
			• • • • • •		• • • • •								5	287
													19	458
										*******			13	400
			١										1	1.737
												,	25 4	1,737 1,474 58
													30	3,269
$_2$	4,763			-	16,622					Dutch		4 070	101	100.004
	4,700			7	10,022					Dutch	2	4,678	131 9 1	193,634 1,153
													1 35	2,298 2,485
													1	81
2	4,763		.:	7	16,622						2	4,678	177	199,651
											-	i_		
			- • • • •										4	1,584
													14 18	20,629 11,280 3,139
													18	3,139
													50	35,048
		_		_										,
			• • • • •										3	173
	1.000													
1	1,325												10 35	14,123 1,731
1	1,325												45	
		l				• • • • •							10	15,854
	11_	_ii	301											

11—ii— $30\frac{1}{2}$

2-3 EDWARD VII., A. 1903

									NATI	ONALITY
PORTS AND OUTPORTS, AND COUNTRIES TO WHICH CLEARED.	E	British.	Unit	ted States.		wegian and redish.		tro-Hun- arian.	Ве	elgian.
	Vessels.	Tons Register.	Vessels.	Tons Regsster.	Vessels.	Tons Register.	Vessels.	Tons Register.	Vessels.	Tons Reg ster.
North Head, N.B.— United StatesSteam "Sail.	135 11	24,569 128	4 80	58 1,600						
Total	146	24,697	84	1,658						
Northport, N.B.— Great Britain Sail.				,	5	4,657				
North Sydney, N.S.— Great Britain Steam Newfoundland " Sail. Brazil " France Steam	8 210 134 1 1	15,625 85,280 10,233 250 1,942	1 16	1,496 1,465	3 4					
Holland " Portugal Sail. Saint Pierre Steam Spain" Sail. United States Steam " Sail.	1 2 11 1 2 2 2 7	82. 77 713 117 2,268 1,057	11	1,301	1	916				
British Africa Steam Greenland " For Sea Sail. Sea Fisheries " Total.	$\begin{bmatrix} 7 \\ 1 \\ 3 \\ 92 \\ 476 \end{bmatrix}$	13,255 421 3,324 4,950 139,594	90	7,641		1,957				
Parrsboro, N.S.— Great Britain Steam United States " Sail.		9,112 1,728 21,702								
Total	146	32,542								
Paspebiac, Que.— Great Britain Sail. British W. Indies" Brazil" Italy" Saint Pierre" Spain" United States"	4 7 1 1 25	486 1,634 84 155 4,152		1,030	12	7,405				
Total	38	6,511	1	1,030	13	7,485				
Percé, Que.— Great Britain Sail. Brazil " Saint Pierre " Spain Stean " """"""""""""""""""""""""""""""""""	2 1 1 1	199	1	786	5	3,379				
Total	5		-		5	3,379			-	

SESSIONAL PAPER No. 11 and Steam Vessels entered Outwards, for Sea, &c .- Continued.

		1		1		1		1		1				
D	anish.	Fr	ench.	Geri	man.	I	talian.	R	lussian.	Other Na	tiona	ilities.		Fotal.
Vessels.	Tons Register.	Vessels.	Tons Register.	Vessels.	Tons Register.	Vessels.	Tons Register.	Vessels.	Tons Register.	Names.	Vessels.	Tons Register.	Vessels.	Tons Register.
	• • • • • • •												139 91	24,627 1,728
													230	26,355
									••••				5	4,657
										Dutch.	1	1,632	12 215 150	22,023 90,022 11,698
			7,435										1 1 1 1	11,698 250 1,942 1,443 82
1 1 1,0		18 1 	760							· · · · · · · · · · · · · · · · · · ·			20 12 1 5	82 7,512 789 117 3,944
		28	1,350										13 8 1 3 210	2,358 15,212 421 3,324 13,941
		49	9,621								1	1,632	654	175,078
													5 18 123	$\begin{array}{c} 9,112 \\ 1,728 \\ 21,702 \end{array}$
													146	32,542
											7		12 4 7 1 1 1 26	7,405 486 1,634 80 84 155 5,182
						•••			·				52	15,026
													5 2 1 1 1 1	3,379 469 82 786 199 356
						• • • •							11	5,271

2-3 EDWARD VII., A. 1903

									NAT	IONALITY
PORTS AND OUTPORTS, AND COUNTRIES TO WHICH CLEARED.]	British.	Unit	ted States.		rwegian and vedish.		ustro- ngarian.	В	elgian.
	Vessels.	Tons Register.	Vessels.	Tons Register.	Vessels.	Tons Register.	Vessels.	Tons Register.	Vessels.	Tons Register.
Pictou, Nova Scotia— Great Britain Steam Sail. Newfoundland Steam Sail. Cuba and Porto Rico Steam United States "Sail. British Guina "Total	2 3 1 1 1 12	3,457 4,290 268 227 119 8,361	3 1	2,093 159 2,252	1 5 4 3 	835 3,389 6,246 2,961				
Port Gilbert, N.S.— United States Sail. Port Greville, N.S.— United States Sail.	42 22	4,465	2							
Port Hawkesbury, N.S.— Newfoundland	28 28 2 46 78	24,274 295 3,758 28,493	1 17 34	991 17,700 2,663 21,354	• • • • • • • • • • • • • • • • • • • •					
Newfoundland Sail. Sea Fisheries " Total.	1	119	1	81						
Port la Tour, N.S.— United States Sail. Sea Fisheries" Total	$\begin{bmatrix} 1\\8\\-9 \end{bmatrix}$	92 113 205		99						
Port Medway, N.S.— Great Britain Steam Great Britain Sail. B. W. Indies " Newfoundland " United States " Sea Fisheries "	1 1 	99	7	96 528 624	1 1 	584 770				
Port Morien, N.S.— Newfoundland. Steam St. Pierre. Sail. Total		69 79 83				2,001				
Port Simpson, B.C.— United StatesSteam	-	16,302								

SESSIONAL PAPER No. 11

and Steam Vessels entered Outwards, for Sea, &c .- Continued.

of Vessels.

D	anish.	Fr	ench.	Ger	rman.	It	alian.	R	ussian.	Other Na	tiona	lities.	Т	otal.
Vessels.	Tons Register.	Vessels.	Tons Register.	Vessels.	Tons Register.	Vessels.	Tons Register.	Vessels.	Tons Register.	Names.	Vessels.	Tons Register.	Vessels.	Tons Register.
													3 5 9 3 1 6 1 1	4,292 3,389 10,536 268 227 5,054 159 119
													44	4,653
													26 2 1 45 2	5,777 166 991 41,974 295
			••••										130	6,421
													1 2	119 81 200
													2 8 10	191 113 304
													1 1 1 1 1 1	584 770 119 96 99 528
													12	2,196
		1	79	-									1 2 4	79 162 310
••••													39	16,302

2-3 EDWARD VII., A. 1903 No. 15.—Statement of the Number and Tonnage of Sailing

·									Nati	ONALITY
PORTS AND OUTPORTS,	1	British.	Unit	ted States.		wegian and edish.		ustro- ngarian.	B	Selgian.
COUNTRIES TO WHICH CLEARED.	[1		1					
	Vessels.	Tons. Register.	Vessels.	Tons Register.	Vessels.	Tons Register.	Vessels.	Tons Register.	Vessels.	Tons Register.
Port Williams, N.S.— Cuba and Porto Rico Sail.	4	985			• • • •					
Pubnico, N.S.— Newfoundland	27	1,055	14 56	1,057 4,016	4	355				
Total	27	1,055	70	5,073	4	355				
Pugwash, N.S.—	2	3,112			2 7	2,470 3,634				
Total	2	3,112			9	6,104				
Quaco, N.B.— United States Sail.	51	4,613		429						
Quebec, Que.— Great BritainSteam. Sail.	127	367,240			15 14					• • • • • • • • • • • • • • • • • • • •
Newfoundland Steam. Belgium " France "	$\begin{bmatrix} 1\\1\\6 \end{bmatrix}$	1,429 90 16,798			14	1,366				
Germany					1 1	1,634				
Spain Steam " Sail United States Steam " Sail	$\begin{bmatrix} 2\\2\\1\\2 \end{bmatrix}$	3,508	····i	1,496 121	i	575	 			
British AfricaSteam. do do Sail. Argentina"	1 1 1					,				
Peru "					1	1,353				
Total	145	398,103	2	1,617	34	45,107				
Richibucto, N.B.— Great Britain Sail. United States"	3 8				2	741				
Total	11	3,220			2	741				
Rimouski, Que.— Great BritainSteam. St. PierreSail.	5 2				6					
Spain	i	407			1	341				
Total	8				7	5,500				
River Bourgeois, N.S.— Sea Fisheries Sail.	91	2,883				• • • • • • • • • • • • • • • • • • • •				
Rivière-du-Loup, Que.— Great Britain Steam.	5	7,741			1	1,743				

and Steam Vessels entered Outwards, for Sea, &c.-Continued.

	anish.	Fr	ench.	Ge	rman.	I	talian.	R	ussian.	Other Na	tiona	lities.		Potal.
Vessels.	Tons Register.	Vessels.	Tons Register.	Vessels.	Tons Register.	Vessels.	Tons Register.	Vessels.	Tons Register.	Names.	Vessels.	Tons Register.	Vessels.	Tons Register.
,					* * *,* *								4	985
													4 14 83	355 1,057 5,071
						• • •							101	6,483
													4 7	5,582 3,634
													11	9,216
	• • • • • •												53	5,042
1	1,775	i	397					1	1,586 451	Dutch	1 1	1,365 1,021	145 18	397,537 16,893 90
		i	665										1 7 1	18,164 665
				10	21,026								10	21,026 1,634
					2,130								4 3 3 2 2 1 1	3,143 4,506 1,337
													2 2	3,629 1,006
													1	3,385 377
													1	498 $1,353$
1	1,775	2	1,062	13	23,156			2	2,037		2	2,386	201	475,243
			,					2	559				7 8	3,631 889
									559	•••			15	4,520
				1	1,290							,	12	15 041
					1,200								12 2 1 1	$\begin{array}{c} 15,041 \\ 226 \\ 341 \end{array}$
										• • • • • • • • • • • • • • • • • • • •				407
			••••	1	1,290							•••••		16,015
- · · ·					• • •								91	2,883
							· · · · · · ·						6	9,484

2-3 EDWARD VII., A. 1903

									NAT	IONALITY
PORTS AND OUTPORTS, AND COUNTRIES TO WHICH CLEARED.	1	British.	Uni	ted States.		rwegian and vedish.		ustro- ngarian.	В	elgian.
	Vessels.	Tons Register.	Vessels.	Tons Register.	Vessels.	Tons Register.	Vessels.	Tons Register.	Vessels.	Tons Register.
Port Hebert, NS.— United States, Sail.	41	5,612	38	7,636	• • •					
River John, N.S.— St. Pierre	1	95								
Rockport, N.B.— United States	1	120								,
Rustico, P.E.I.— Sea Fisheries	2	27						•••••		
Sackville, N.B.— United States	7	641		9		1				
Salmon River, P.E.I.— United States	11 3	805 49								
Total	14	854								
Shediac, N.B.— Norway and Sweden Sail.	11	6,027								
Sheet Harbour, N.S.— Great Britain	$ \begin{array}{c} 1 \\ \vdots \\ 2 \\ 4 \\ \hline 7 \end{array} $	1.666 179 646 2,491			2	1,222				
Shelburne, N.S.— British W. Indies. Sail. Newfoundland. " St. Pierre. " United States. " Sea Fisheries. Steam " Sail. Total. "	4 1 20 1 54 80	609 99 2,610 46 1,860 5,224	13	1,110 2,927 14,301 18,338						
Sherbrooke, N.S.:— Brazil	1 1 4			525						
TotalShippegan, N.B.:—	6			525			•••			
Great Britain. Sail. Italy. " Portugal. " Spain. "	1 1 1 2	*99 83 181 246								
Total	5	609								

and Steam Vessels entered Outwards, for Sea, &c.-Continued.

		1		1				1		1				
	anish.	Fr	ench.	Ge	rman.	I	talian.	R	ussian.	Other Na	tiona	lities.	7	Total.
Vessels.	Tons Register.	Vessels.	Tons Register.	Vessels.	Tons Register.	Vessels.	Tons Register.	Vessels.	Tons Register	Names.	Vessels.	Tons Register.	Vessels.	Tons Register.
													79	13,248
													_1	95
													_1	120
					••••	- • • •				•••••			2	27
••••			• • • • •									*****	7	641
													11 3	805 49
		• • • •	••••			• • •							14	854
	* * * * * * * * * * * * * * * * * * * *												11	6,027
		i	61	• • • •						Dutch	1	1,365	2 2 3 4	3,031 1,222 240 646
••••		1	61								1	1,365	11	5,139
													4 13 1 60 1 252	609 1,110 99 5,537 46 16,161
													331	23,562
						• • • •							2 1 4	1,079 79 562
	*******		•••••			- • • •							7	1,720
											· · · · ·		1 1 1 2	99 83 181 246
••••								• • • •					5	609

2-3 EDWARD VII., A. 1903 No. 15.—Statement of the Number and Tonnage of Sailing

									NAT	IONALITY
PORTS AND OUTPORTS, AND COUNTRIES TO WHICH CLEARED.	1	British.	Uni	ted States.		rwegian and vedish.		ustro- ngarian.	В	elgian.
COUNTRIES TO WHICH CLEARED.		. 10 . 1.		i.		i.		i		i.
	Vessels.	Tons Register.	Vessels.	Tons Register.	Vessels.	Tons	Vessels,	Tons Register	Vessels.	Tons Register
Sorel, Que.:— Great Britain Steam Belgium " Spain " United States. " Sail.	2 1 2 1	3,042 1,875 3,009 133		5,336						
Total	6	8,059	74	5,336						,.
Souris, P.E.I.:— St. Pierre. Sail. United States. " Sea Fisheries "	19 4 14	1,699 384 662	2	165						
Total	37	2,745	2	165						
Steveston, B.C.:— United States Steam	109	8,654	39	940						
Stickeen, B.C.:— United States Steam	5	1,360								
Summerside, P.E.I.: —	1010	167 6,132								
United States Sail.	1 5	71 495				, <i>!</i>				
Total	17	6,865								
St. Andrews, N.B.:— United States Steam	25 23	2,851 476	327 383	62,697 2,867						
Total	48	3,327	710	65,564						
St. Anns, N.S.:— United States Sail. Sea Fisheries	1 6	518 244								
Total	7	762								
St. George, N.B.:— United States Sail.	42	1,388	12	735						
St. John, N.B.:— Great BritainSteam "Sail.	8	136,106 6,047	i	1,382	5 15	6,094 10,467	1	2,381		
British W. Indies Steam Sail.	3	604	$\frac{\cdots}{2}$	369						
Spanish poss. in Africa.	4	2,610 498	ļ		$\begin{vmatrix} 2\\1 \end{vmatrix}$	1,131 607				
Cuba and Porto Rico France	1	146 4,600								
Portugal Sail.										
French Africa	i	638						1		
United States Steam	579	5,756 52,124								

SESSIONAL PAPER No. 11

and Steam Vessels entered Outwards, for Sea, &c.-Continued.

D	anish.	Fr	ench.	Ge	rman.	I	talian.	R	ussian.	Other Na	tiona	lities.	7	Fotal.
Vessels.	Tons Register.	Vessels.	Tons Register.	Vessels.	Tons Register.	Vessels.	Tons Register.	Vessels.	Tons Register.	Names.	Vessels.	Tons Register.	Vessels.	Tons Register.
													2 1 2	3,042 1,875 3,009
													$\begin{array}{c}2\\1\\74\end{array}$	138 . 5,330
				• • • •									80	13,395
													19 6 14	1,699 549 662
													39	2,910
													148	9,594
			•										5	1,360
		· : · · · · · · · · · · · · · · · · · ·		• • • •									1 10 1 5	167 6,132 71 495
													17	6,865
													352 406	65,548 3,343
			-:		4.16.16.16 					:			758	68,891
	• • • • • • •												1 6	518 244
			••••						•••••				7	762
													54	2,123
32	5,944 1,176					5	5,442			Dutch Spanish	2 1		71 30 2	154,446 25,115 1,176
						i	597			Spanish	2	242	30 2 5 9 2 1 2 1 2 4 335	973 4,580 1,005
							004		400	Dutch	i	486	2	146 4,600 486 1,212
				1	957	1 3	804 2,703	1	408				$\begin{array}{c} 2 \\ 4 \\ 335 \\ 1275 \end{array}$	1,212 3,341 168,918 100,193

2-3 EDWARD VII., A. 1903

									NAT	TIONALITY
PORTS AND OUTPORTS, AND COUNTRIES TO WHICH CLEARED.]	British.	Uni	ted States.		rwegian and wedish.		ustro- ngarian.	В	elgian.
	Vessels.	Tons Register.	Vessels.	Tons Register.	Vessels.	Tons Register.	Vessels.	Tons Register.	Vessels.	Tons Register.
St. John, N.B.—Con. Argentina	3 1 47 2 134 853	2,828 107 112,656 2,883 13,193		212,025	1 24	1,580	1	1,437	1	91
St. Peters, N.S.— Newfoundland Steam Saint Pierre Steam Sea Fisheries Sail Total	10 11 21	2,660	10	816		10,010				
St. Peters, P.E.I.— Saint PierreSail	1	34					••••			
St. Stephen, N.B.— United StatesSteam "Sail	53	9,342	9 38	171 2,526	• • • •		:::			
Total	35 1 57 156	9,839 67,017 463 96,873 10,665		2,697	22 1 52	1,507				
Belgium Steam Cuba and Porto Rico . Steam Germany Steam Holland Steam Norway and Sweden Steam Saint Pierre Steam	1 1	1,548 2,612			,1 3	8,117				
United States. Steam " Sail Sea Fisheries Steam " Sail	59 19 1 6 4	3,751 26,462 99 540 290	3	1,597	14		•••			
Total Three Rivers, Que.— Great Britain Steam	340 21	210,320 39,879		1,774	95	183,510				
France Steam United States Sail	1	2,223	1	73	 	545				
Total Thorne's Cove, N.S.— United States Sail Sea Fisheries Sail	22 · 4 3	42,102 546 57	1 i	73	1 	545				
Total	7	603	1	60						

SESSIONAL PAPER No. 11

and Steam Vessels entered Outwards, for Sea, &c .- Continued.

OF VESSELS.

	anish.	Fre	ench.	Ge	rman.	It	alian.	Ri	ıssian.	Other Na	tiona	lities.	Г	otal.
Vessels.	Tons Register.	Vessels.	Tons Register.	Vessels.	Tons Register.	Vessels.	Tons Register.	Vessels.	Tons Register.	Names.	Vessels.	Tons Register.	Vessels.	Tons Register.
						2	2,240		2,810				5 1 47 1 8 134	5,068 107 112,656 91 11,595 13,193
5	7,120	3	4,407	1	957	14	14,671	3	3,218		6	6,426	1935	609,001
		4	1,352										10 4 21 35	2,660 1,352 1,025 5,037
													1	34
								•••					62 41 103	9,513 3,023 12,536
													57 2 109 158	105,813 1,970 206,926 10,842
													1 2 1 1 3 5 86	3,763
		5 27 1 1	1,900 2,521 380 300 40		• • • • •								5 86 34 4 7 5	2,612 8,117 1,900 6,272 46,620 1,696 840
		35	5,141										475	330
													21 1 1 1	39,879 545 2,223 73
								·					24	42,720
			•••										4	546 117
				····		<u></u>				••••			8	663

2-3 EDWARD VII., A. 1903

									NAT	ONALITY
PORTS AND OUTPORTS, AND COUNTRIES TO WHICH CLEARED.	.1	British.	Unit	ed States.		rwegian and vedish.		ustro- ngarian.	В	elgian.
717 11 1	Vessels.	Tons Register.	Vessels.	Tons Register.	Vessels.	Tons Register.	Vessels.	Tons Register.	Vessels.	Tons Register.
Tidnish, N.S.— Great BritainSail					2	2,021				
Tusket, N.S.— United States. Sail Sea Fisheries. Sail	11	1,236	6 21	750 1,887						
Total	_11	1,236	27	2,637						
Tusket Wedge, N.S.— Great Britain		010			1 3	900 . 1,598				
British West Indies Sail Argentina Sail Cuba and Porto Rico Sail France Steam	3 3	1,653	1	963 421						
Sea Fisheries Sail Total	$\begin{bmatrix} 1\\6\\-14 \end{bmatrix}$. 320 490 4,451	6	1,845	4	2,498				
		1,101	-	1,010		2,100				
Vancouver, B.C.— Great Britain Steam Sail British Africa Sail	1	1,644 1,587	1 1	634 1,399	2	1,900				
Peru Sail Belgium Steam Germany Steam				2,000	1	1,157				
Russia Steam United States Steam " Sail	1 173 19	2,365 74,415 9,743	443	966 272,508 4,404					1	2,339
China. Steam "Sail Japan Steam Australia Steam	5 1 22 16	13,476 867 65,034 37,120	2	2,281	i	2,808				
British East IndiaSteam Sea FisheriesSteam	5 1	6,494 2,580	37 2	7,168 2,627 1,009		1,387				
Chili	245	215,325		292,996					1	2,339
Vernon River Bridge, P.E.I. United StatesSail	2	179								
Victoria, B.C.— Great BritainSteam Sail.	2	4,199 2,439								
Cuba and Porto Rico" United StatesSteam "Sail.	1 129 11 24	$\begin{array}{c} 145 \\ 91,424 \\ 6,413 \\ 66,525 \end{array}$	1068 7	7,635						******
China Steam Australia " Sea Fisheries Sail.	13 57	31,118 3,987								
Total	239	206,250	1083	577,489						

and Steam Vessels entered Outwards, for Sea, &c .- Continued.

D	anish.	Fr	ench.	Ge	rman.	I	talian.	R	ussian.	Other N	ation	alities.		Total.
Vessels.	Tous Register.	Vessels.	Tons Register.	Vessels.	Tons Register.	Vessels.	Tons Register.	Vessels.	Tons Register.	Names.	Vessels.	Tons Register.	Vessels.	Tons Register.
											-	-	. 2	2,021
											-		. 17	1,887
											-		38	3,873
						1	704						1 4 3 4 1	2,333
													1 1 1 12	1,653 320 951
						1	704			•••••			27	9,498
				3 1	3,682 1,984 6,941	1	1,354						1 7 1 1 1 1 2 621	1,644 7,803 1,399 1,354 1,157 1,984 3,331 356,203
										Chili	1	936	34 5 3 23 16 13 1 37	3,331 356,203 15,083 13,476 3,148 67,842 37,120 15,049 2,580 2,627 3,145
				8	12,607	1 	1,354				$\begin{vmatrix} 1 \\ 2 \end{vmatrix}$	1,896		534,945
													2	179
										Japanese Japanese	23	78,868 81,148	2 1 1220 18 56 13 57	4,199 2,439 145 724,437 14,048 163,382 31,118 3,987
			21			••					47	160,016	1369	943,755

2-3 EDWARD VII., A. 1903

				٠,					NAT	IONALITY
PORTS AND OUTPORTS AND COUNTRIES TO WHICH CLEARED.	H	British.	Unit	ed States.		rwegian and vedish.		ustro- ngarian.	В	elgian.
	Vessels.	Tons Register.	Vessels.	Tons Register.	Vessels.	Tons Register.	Vessels.	Tons Register.	Vessels.	Tons Register.
Wallace, N.S.— United States Sail.	1	270	1	411		*****			• • •	
Walton, N.S.— United States Sail.	13	6,245	1	481						
West Isles, N.B.— United States Steam Sail.	27 138	2,048 1,310	20 109	274 . 1,155						•••••
Total	165	3,358	129	1,429						
United States Steam Sail.	4	118	13	195			• • • •			
Total	4	118	13	195						
Weymouth, N.S.— British West Indies Sail. Cuba and Porto Rico United States Argentine	2 2 30 4	374 338 1,994 1,662	1 10	292 1,334						
Total	38	4,368	11	1,626						
Windsor, N.S.— United States Sail.	136	45,349	51	36,675					1	• • • • • • • •
Wolfville, N.S.— Great Britain Sail. France					3	3,185 720				
Total					4	3,905				
Yarmouth, N.S.— Great Britain Sail. British West Indies " Brazil " Cuba and Porto Rico " France Steam Saint Pierre Sail. United States Steam " Sail.	1 2	145 1,653 248 137,716 4,054	1 1	607 421 542		3,493		,		
Argentina	$\begin{vmatrix} 8 \\ 20 \\ 120 \end{vmatrix}$	934								
Total	390	157,875	185	15,779	5	3,493				

SESSIONAL PAPER No. 11

and Steam Vessels entered Outwards, for Sea, &c .- Continued.

D	anish.	Fr	ench.	Ge	rman.	I	talian.	R	lussian.	Other Na	tions	lities.		Total.
Versels.	Tons Register.	Vessels.	Tons Register.	Vessels.	Tons Register.	Vessels.	Tons Register.	Vessels.	Tons Register.	Names.	Vessels.	Tons Register.	Vessels.	Tons Register.
• • • •														681
								••					14	6,726
				• • • •									47 247	2,322 2,465
• • • •													294	4,787
							<u></u>			Spanish	1	1,580	1 17	1,580 313
• • •									• • • • • • • • • • • • • • • • • • • •	******	1	1,580	18	1,893
													2 2 40 4	374 630 3,328 1,662
		••••					[· · · · · · · ·						49	5,994
								••••					187	82,024
					• • •	1	608						3 2	3,185 1,328
		•••				1	608						5	4,513
						1	704						6 6 3 2 1 2 191	4,197 1,055 1,717 566 1,653 248
			• • • • •	• • • •		• • • •		• • • • •					191 42 10 20 298	137,716 4,596 6,781 934 18,388
						1	704					• • • • • • • • • • • • • • • • • • • •	581	177,851

2-3 EDWARD VII., A. 1903

No. 16.—Summary Statement of the Nationality of Sea-going Vessels ending June

and the second s										
									Na:	IONALITY
Countries to which Cleared.	B	British.	Unite	ed States.		rwegian Swedish.		Austro ngarian.	В	elgium.
	Vessels.	Tons Register,	Vessels,	Tons Register.	Vessels.	Tons Register.	Vessels.	Tons Register.	Vessels.	Tons Register.
Great Britain Australia British Africa "East Indies. "Guiana "West Indies. Gibraltar Newfoundland Argentina Belgium Brazil Cape de Verde Islands Chili China Cuba and Porto Rico France French West Indies. Germany Greenland Holland Italy Japan Madeira Mexico Norway and Sweden. Peru Portugal Russia. St. Pierre Sea Sea Fisheries Spain Spanis Africa Uruguay United States	772 37 79 11 13 131 131 131 914 36 16 17 23 1 1 1 1 1 1 2 2 5 1 1 1 1 1 1 1 1 1 1 1	1,846,252 78,912 190,057 2,580 2,004 54,902 327,254 20,149 44,072 7,667 278 80,868 19,812 40,255 107 1,548 421 4,961 2,365 11,822 3,324 11,9053 14,166 2,610 1,925 1,218,578	3 20 3 3 79 5 3 4 11 6 1 1 1 1,195 2	3,512 24,248 4,040 651 9,079 3,828 1,757 2,147 18,672 2,245 1,496 2,298 991 966 90,718 2,282	4	309,301 5,246 3,156 11,103 127,457 4,564 607 1,176 7,113 3,769 1,200 2,808 1,353 1,013 256,048	2	1,437 573	i	2,339
Total	7,839	4,169,312	6,157	1,724,721	593	759,154	16	23,122	2	2,430

entered Outwards, for Sea, for each Country, during the Fiscal Year 30, 1902.

D	anish.	Fr	ench.	Ge	erman.	It	alian.	R	ussian.	Othe	er Na	tionalitie	·s.	Total.
Vessels.	Tons Register.	Vessels.	Tons Register.	Vessels.	Tons Register.	Vessels.	Tons Register.	Vessels.	Tons Register.	Name.	Vessels.	Tons Register.	Vessels.	Tons Register.
	201	104	2,069 28,093 1,905	13	1,914 1,914 893 27,376 23,010	1 2 2 2 2 2 2 2 2 2 2 2 2 2 2 2 2 2 2 2	2,886 5,544 1,147 1,838 1,354	1 1 1	2,810 705 408	Chilian Japanese Port'guese Dutch Urugarian Spanish. Dutch Spanish. Japanese	2 2 2 4 4	1,994 81,148 1,001 486 565 242 4,678 1,580 78,868	1,149 6 88 88 1 152 1 1,065 43 21 27 1 1,865 56 31 1 1 1 27 27 1 2 21 25 23 2 25 8 3 2 23 9 9 1 17 2 2 2 2 2 5 8 3 2 2,995 5 5	201,846 2,580 2,580 2,004 69,746 912 463,770 26,217 48,636 10,031 180,688 32,056 82,595 1,555 421 13,231 13,231 13,231 1,916 12,707 27,465 421 13,231 13,231 1,916 12,707 5,700 3,331 39,915 3,324 211,676 24,793 4,580 1,925
16	21,451	148	34,906	64	149.857	48	48,847	13		Chilian	71	936		3,230,052 7,128,454

2-3 EDWARD VII., A. 1903

No. 17.—Statement showing the Description, Number and Tonnage of Canadian and United States Vessels trading on the Rivers and Lakes between Canada and the United States (exclusive of Ferriage) which arrived at each Port or Outport during the Fiscal Year 1205 13 Number of Crew. 39,689 595 6,525 935 79 3,773 190,400 7,387 Sail. Tons Register. 1,010 126 163 .01 UNITED STATES. Number of Vessels. 1,131 Number of Crew. 25,060 141,428 128 12,960 200,298 6,513 2,541 . 14,920 939 Steam. Tons Register. VESSELS ARRIVED. 18 753 16 Number of Vessels. 72 52446 :83 142: Number of Crew. 5,050 2,097 740 32,752 .919 2,215 Sail. Tons Register. 3 63 8 32123 Number of Vessels. CANADIAN. 1,171 4,508 3,763 3,025 9,804 1,799 Number of Crew, 10,387 5,762 4,016 13,386 1,240 19,504 53,170 193,260 14,800 24,756 74,833 59,410 36 746 88,479 162,309 5,023 37,889 1,370 4,240 Steam. Tons Register. 01204 25122 25122 25°8258 108 223 69 57 Number of Vessels. Chippawa, Ont. Cobourg, Ont. Cockburn Island, Ont. PORTS AND OUTPORTS Brighton, Ont. Brockville, Ont. Fort Francis, Ont. Amherstburg, Ont.... Chatham, Ont..... Colborne, Ont. Cornwall, Ont.
Dawson, Y. T. Fort Erie, Ont. ending June 30, 1902. Algoma Mills, Ont. ... Bruce Mines, Ont..... Beaver Mills, Ont..... Bedlington, Ont..... Belleville, Ont. Bowmanville, Ont. Cardinal, Ont... Collingwood, Ont... Deseronto, Ont.... 12840578051151147517868288 Number.

SESS	IAMOIS	PAPER	No. 11

63 27.2 21.2 37.	106 106 12 12 12 13 13 14 14 14 14 15 16 16 16 16 16 16 16 16 16 16 16 16 16	22 24 25 25 25 25 25 25 25 25 25 25 25 25 25	117 1722 179 406 1,352 42 366
10,158 400 2,933 1,666 1,597 2,774	696 12,668 762 1,035 13,835 17,876 34,841	8,059 30,216 608 2,124 43 8,372 5,367	2,074 681 33,346 16,170 20,451 8,242 66,238 2,117 18,370
# 12 m	20 30 4 4 188 188	85 2 8 4 4 8 8 8 8 8 8 8 8 8 8 8 8 8 8 8 8	29 29 29 29 60 80 80 80 67 67 67 67 81 84
3,002 398 380 30 30 2,663	751 751 751 264 1264 1260 1,617 108 2,202 23	2,749 4,605 111 3,912 237 6,426 3,314 3,314	232 94 94 34,507 2,461 106 811 811 811 660
322,440 12,755 9,784 1,253 1,041 35,336	2,618 15,296 304 23,527 105,339 104,983 2,473 13,084 13,084 476	269,967 118,233 1,101 1,49,771 3,511 2,347 314,160 7,2,714	1,276 1,310 1,010 1,010 1,001 1,000
154 1195 113 202 202 203	66 64 67 7 7 7 7 7 7 7 7 4 4	224 165 173 173 173 238 228 226 190	1,355 3,555 3,555 1,355 1,055
66 150 1254 128 128	652 962 963 31 62	173 173 173 173 173 173 173 173 173 173	22 22 268 968 96 18 7 7 5 465 10 2 10 2 1,187
6,190 3,108 11,161 3,903 64 45,160	293 293 10,284 2,940 72,386 1,638 1,638	1,168 6,286 3,186 3,186 1,517 1,517 1,528 1,528 1,528 1,528 1,739	293 40 11,315 11,335 11
283,1 39 196 196 196	2 2 2 177 177 174 174 174	4041	11 11 13 13 13 12 2 196 196 171
1,205 1,205 218 3,811 19,133	126 406 406 406 126 126 1, 851 538 538	13, 201 42 650 529 34 1, 338 7, 703 90 90 1, 878 943 943 943 943 943 943	2, 317 2, 317 1, 1908 5, 567 22, 567 2, 567 2, 567 1, 1908 1, 100 1, 100
22,403 17,247 5,435 71,640 111,119	242 1,704 8,423 60 60 60 846 52,617 4,959 15,256 837	26,280 26,280 27,772 28,372 28,372 28,372 26,78 2,098 2,028 2,028 2,028 12,158 12,158	82,883 81,219 81,219 82,236 183,081 422,596 8,272 8,27
253 11 143 22 24 253 453		8	142 90 188 198 1,912 1,912 1 1 1,014
	Migsville, Ont. Migsville, Ont. Marksville, Ont. Marksville, Ont. Michaels Bay, Ont. Michaels Bay, Ont. Midhad, Ont.	44 Oakville, Ont. 45 Oakwa, Ont. 46 Oakwa, Ont. 47 Parry Sound Ont. 48 Penetanguishene, Ont. 49 Philipsburg, Que. 50 Pricton, Ont. 52 Port Burwell, Ont. 53 Port Colhorne, Ont. 53 Port Colhorne, Ont. 54 Port Dalhousie, Ont. 55 Port Sanley, Ont. 56 Port Stanley, Ont. 57 Prescott, Ont.	0 1 1 1 1 1 1 1 1 1 1 1 1 1 1 1 1 1 1 1

No. 17.—Statement showing the Description, Number and Tonnage of Canadian and United States Vessels trading on the Rivers and Lakes, &c.—Concluded.

			Zumber of Crew.	28 7 36 115 115 434
		Sail.	Tons Register.	306 286 944 1,436 25,683 739,784
	UNITED STATES.		Number of Vessels.	8 11 13 30 85 85 85
	UNITED		Number of Crew.	25 3,150 4,221 828 828 2,600 2,600
D.		Steam.	Tons Register.	511 46,916 56,334 8,509 40,011 3,010,718
VESSELS ARRIVED.			Number of Vessels.	112 112 195 140 229 8,668
VESSELS			Number of Crew.	177 109 329 329 101 94 8,086
		Sail.	Tons Register.	3,308 1,405 5,831 2,554 4,251 3,027 365,219
	CANADIAN.		Number of Vessels.	931 932 93 17 17 17 18 23 1,693
	. CAN		Number of Crew.	181 1,788 446 21 34 60 1,248 4,673 188,180
		Steam.	Tons Register.	3,449 40,138 4,059 620 620 620 18,781 100,985 3,480,020
	,		Number of Vessels.	10 67 143 1 7 7 8 1122 231 9,303
		PORTS AND OUTPORTS		Trenton, Ont. Walkeville, Ont. Wallaceburg, Ont. Welland, Ont. West Dock, Ont. Whitby, Ont. Wiarton, Ont. Total
			Number.	25 7 7 7 7 8 8 8 8 8 8 8 8 8 8 8 8 8 8 8

No. 17.—Summary Statement of Canadian and United States Vessels trading on Inland Waters, which arrived at Canadian Ports during the Fiscal Year ending June 30, 1902.

RECAPITULATION.

· · · · · · · · · · · · · · · · · · ·	Number of Vessels.	Tons Register.	Crew Number,
Canadian—Steam	9,303	3,480,020	188,180
,, Sail	1,693	365,219	8,086
United States—Steam	8,668	3,010,718	125,821
" Sail	3,921	739,784	12,474
Total	23,585	7,595,741	334,561

DESCRIPTION OF VESSELS.

	$egin{array}{c} ext{Number} \\ ext{of} \\ ext{Vessels.} \end{array}$	Tons Register.
Steam—Screw	14,201	4,306,482
" Paddle	3,723	2,163,464
" Sternwheel	47	20,792
Sail—Schooners	1,898	498,376
" Sloops	316	4.015
" Barges	3,400	602,612
Total	23,585	7,5°5,741

2-3 EDWARD VII., A. 1903

No. 18.—Statement showing the Description, Number and Tonnage of Canadian and United States Vessels trading on the Rivers and Lakes between Canada and the United States (exclusive of Ferriage), which Departed from each Port or Outport during the Fiscal Year ended June 30, 1902.

			Crew, Number.	912	592 13	105 111 8	13	24 15		
		Sail.	Топпаде.	43,435	33,115	6,525 935 79 390	534	8,189		
	UNITED STATES.		Number of Vessels.	126	118	88 4 H 4	6	19		
	UNITED		Стем, Митрег.	1,126 10,773 6	6,907	144 43 9,545	8 8	1,170		
gD.		Steam.	Топпаве.	25,060 141,428 128	89,233	2,541 397 116,114	52	15,557		
DEPART			Number of Vessels.	87 943 1	871 11	36 7 506	2 2	80 8 8		
ESSELS]	VESSELS DEPARTED	Sail.	Стем, Литрег.	21 388 15 15 167	472	47	12	383		
			Sail.	Sail.	Sail.	Sail.	Топпаде.	5,140 356 4,898 1,897	38,661	1,566
	CANADIAN.		Number of Vessels,	129 33 34 29 13	79	· ∞ · ς	2	25 79		
,	CAN		Стем, Митьет.	52 415 1,010 81 877	2,795 9,202 40 70 70	244 4,746 56	6 50 3,421	8,593 276 1,515		
	The same same same same same same same sam	Steam.	Топпаge.	1,482 5,762 11,540 1,240 15,964	48,172 181,458 510 29	2,162 75,271 2,184	36 746 37,904	122,544 3,634 33,123		
			Number of Vessels.	67 89 12 40	206 6 6	339 14 133	113	191		
			Number.	Algoma Mills, Ont. 2 Amhersburg, Ont. 3 Bath, Ont. 4 Beaver Mills, Ont. 5 Bedington, B.C. 6 Bedington, B.C. 7 Bowmanville, Ont.	8 Brighton, Ont. 9 Brockville, Ont 10 Bruce Mines, Ont.	12 Cardinal, Ont. 13 Chatham, Ont. 14 Chippawa, Ont. 15 Charncoville, Que. (Lacolle).	17 Cockburn Island, Ont. 18 Colborne, Ont. 19 Collingwood, Ont	20 Cornwall, Ont.		

S	E	SS	10	NC	AL	. P/	4P	ER	No.	11
---	---	----	----	----	----	------	----	----	-----	----

2,370 61 71 72 21	37 117 106	29 69 322 568	300 300 508 508 21 44 44 44 124	93	117 719 719 88 148 940 941 422 632
190,400 10,158 2,933 1,666	1,597 2,329 12,668 762	1,035 14,687 15,583 34,365	11,748 31,364 31,364 698 2,124 7,893	6,742 27,836 24,518	2,074 981 12,290 5,336 20,451 55,121 2,117 31,331
1,010	30	4 9 48 179	25 2 2 2 2 2 2 2 2 2 2 2 2 2 2 2 2 2 2	18	133: 55 5 5 5 5 5 5 5 5 5 5 5 5 5 5 5 5 5
2,971 985 380 380 380 380	4,844 476 751	264 12 1,593 1,882 1,882 49	3,009	2, 433 1,488 1,488 6,372 3,577 138	232 94 94 36,457 2,461 10 811 619 117
200,298 217 322,419 12,763 9,784 1,253	1,041 58,519 2,618 15,296	23,527 102 102 57,339 99,419 2,473 35,992	295,045 118 128,187	1,078 41,419 109,682 2,347 311,520 87,291 8,896	1,776 1,310 418 101,035 441,835 64,030 (64,030 18,123 4,929 3,443
	417	112 36 1112 77 436	168	114 97 76 336 839 99	28 29 38 88 86 1 1 1 12 12 12 12 12 12 14 14 14 14 14 14 14 14 14 14 14 14 14
8 8 139 8 157 8	1,598	12 149 149 91 970 12 48	3138 828 101 88	25 12 25 25 8 45 25 25 25 25 25 25 25 25 25 25 25 25 25	8 8 311 40 40 7 7 7 2
681 681 3,346 12,996 4,750	68,133	21,086 4,082 72,437 72,437 509 835	1,168 868 86,758 5,081 3,974 590	211 4,007 2,423 330 1,796 34,723 148	293 32 12,760 3,457 293 10,765 149
# S	292	20 20 13 174 174 10	4 7 6 6 1 1 2 2 1	10 110 110 110	1 183 1 183 1 1 183 1 1 183
135 1,597 891 1,76 176 3,842	22,657 16 120 132 132 3	1,054 1,054 1,857 300 9	1,048 1,048 1,048 2,736	6 5S9 220 11 1,494 2,618 11,576	1,230 75 269 1,794 23,595 23,595 4 4 4 4 19 103 1103
1,370 827 83,252 10,356 4,453 22,498	515,428 211 1,704 2,858 60	846 44,084 5,949 46,614 3,159 170 244,061	25,972 25,972 734 468 19,027 80,597	260 8,121 6,289 6,289 44 23,660 40,592 280 280	20,462 724 8,724 8,344 25,301 143,966 327,313 1,250 1,562 3,215
22 70 70 82 9 146	515 4 4 11 11	52 52 116 65 65 65	200.000.000.000.000.000.000.000.000.000	26 26 131 314 314	100 106 106 75 891 1,915 10 22 12 22 13 13
23 Dunnville, Ont. 24 Fort Erie, Ont. 25 Fort Francis, Ont. 26 Fort William, Ont. 27 Gananoque, Ont. 29 Goderich, Ont. 29 Hamilton, Ont.	31 Kincardine, Ont. 22 Kingston, Ont. 33 Kingsville, Ont. 34 Leanington, Ont. 35 Little Current, Ont. 36 Marksville, Ont.	of Mealord, Ont. 38 Michaels Bay, Ont. 39 Michipoten, Ont. 40 Midhad, Ont. 41 Montreal, Que. 42 Morrisburg, Ont. 43 Napanee, Ont.	45 Oakville, Ont. 46 Oshawn, Ont. 47 Ottawa, Ont. 48 Parry Sound, Ont. 49 Penetanguisiene, Ont. 50 St. Armand, Que. 51 Pict Arfun, Ont.	53 Port Burwell, Ont. 54 Port Golbome, Ont. 55 Port Dalhousie, Ont. 56 Port Dover, Ont. 57 Port Stanley, Ont. 58 Prescott, Ont. 69 Quebec, Que. 60 Queenston, Ont.	61 Rat Portage, Ont 62 Rediards Landing, Ont 63 Rockport, Ont. 64 Rondeau, Ont. 65 Sarnia, Ont. 65 Sarnia, Que. 67 Sovel, Que. 68 Southampton, Ont. 69 Southampton, Ont. 70 St. Johns, Que. 71 Thessalon, Ont.

2-3 EDWARD VII., A. 1903

							2-3	EDW
vers and	•			Crew, Number.	23 41 30	115	476	12,225
on the Ri			Sail.	Топпаде.	293 1,716 944	1,436	. 56,609	726,754
trading o		States.		Number of Vessels,	7 7 13	30	16	4,062
the Description, Number and Tonnage of Canadian and United States Vessels trading on the Rivers and Lakes, &c.—Continued.		UNITED STATES	•	Crew, Xumber.	524 50 2,156 4,311	828	2,532	128,213
ted State	ED.		Steam.	Tonnage.	7,353 953 49,390 65,429	6,909	36,653	3,099,359
and Uni	VESSELS DEPARTED			. Xumber of Vessels,	118 203	140	228	8,967
Canadian tinued.	ESSELS			Crew, Number.	1,093 271 152 293	: 88	8 EE	9,227
und Tonnage of Canadi Lakes, &c.—Continued.	Δ		Sail.	Топпаде.	46,325 6,318 2,789 5,651	2,507	4,540	425,287
and Tor Lakes,		CANADIAN.		Number of Vessels.	158 259 88 88 84	15	22 23	1,889
Number		CAN		Crew, Number.	33,220 276 470 482	34	1,282	174,714
scription			Steam.	Топпаде.	678,699 4,623 9,470 4,219	620	25,010 107,448	3,446,775
				Number of Vessels.	1,012 23 34 151		128 291	8,904
No. 18.—Statement showing				PORTS.	73 Toronto, Ont. 74 Trenton, Ont. 75 Walkerville, Ont. 76 Walkerville, Ont.	78 Westdock, Ont 79 Whitby, Ont 80 White Horse, Yukon.	81 Wiarton, Ont.	
Z .				Number.	1 22 22 2	823	822	

No. 18.—Summary Statement of Canadian and United States Vessels trading on Inland Waters, which Departed from Canadian ports during the Fiscal Year ended June 30, 1902.

RECAPITULATION.

	Number of Vessels.	Tons Register.	Crew, Number.
Canadian—Steam Sail. United States—Steam Sail. Total	8,904 1,889 8,967 4,062 23,822	3,446,775 425,287 3,099,359 726,754 7,698,175	174,714 9,227 128,213 12,225 324,379

DESCRIPTION OF VESSELS,

	Number of Vessels.	Tons Register.
Steam—Screw. Paddle. Stern-wheel. Sail—Schooners. Sloops. Barges. Total.	14,156 3,667 48 1,994 351 3,606	4,062,060 2,464,034 20,040 517,582 9,764 624,695 7,698,175

2-3 EDWARD VII., A. 1903

No. 19.—Statement showing the Description, Number and Tonnage of Canadian and United States Vessels trading on the Rivers and Lakes between Canada and the United States (exclusive of Ferriage), which arrived and departed during the Fiscal Year ended June 30, 1902.

	Canadian.				ITED STAT	ES.	Тотаі			
	Number of Vessels.	Tons Register.	Crew, Number.	Number of Vessels.	Tons Register.	Crew, Number.	Number of Vessels.	Tons Register.	Crew, Number.	
Arrived	10,996	3,845,239	196,266	12,589	3,750,502	138,295	23,585	7,595,741	334,561	
Departed	10,793	3,872,062	183,941	13,029	3,826,113	140,438	23,822	7,698,175	324,379	
Total	21,789	7,717,301	380,207	25,618	7,576,615	278,733	47,407	15,293,916	658,940	

SESSIONAL PAPER No. 11

No. 20.—Statement of Vessels, British and Foreign, employed in the Coasting Trade of the Dominion of Canada, which arrived at, or departed from, the undermentioned Ports and Outports, during the Fiscal Year ended June 30, 1902.

0	þ
α	=
S	
Ŀ	
P.	×
<	Ĭ
ś	ş
3	

*												
		>	VESSELS ARRIVED	ARRIVE	3D.			VE	VESSELS DEPARTED	EPARTE	.D.	
PORTS AND OUTPORTS.		British.			Foreign.			British.			FOREIGN.	
	Number of Vessels.	Tonnage.	Crew, Number.	Number of Vessels.	Tonnage.	Crew, Number.	Number of Vessels.	Tonnage.	Crew, Number.	Number of Vessels.	Tonnage.	Crew, Number.
Algoma Mills, Ont. Amhersturg, Ont. Anticosti, Que Anticosti, Que Arichat, N.S. Aspey Bay, N.S.	240 27 27 7 7 7 28	940 27,699 4,116 37,236 192	2,189 385 385 41 4,280 16				25.0 25.0 25.0 25.0 25.0 25.0	9, 128 27, 699 3, 748 37, 236 37, 236 192	2,189 2,189 347 4,280 16			
Aultsville, Ort Baddeck, N.S. Baie Verte, N.S. Barrington, N.S. Bass River, N.S.	144 223 208	31,922 2,597 2,597 62,399 957	1,828 43 5,789 1128		1,478	224	20 EEE 12 EE	14,927 2,597 63,178 957	25,831 130	14	1,858 1,478 68	274 24 10
Bathurst, N.B. Bathurst, N.B. Beaver Mills, Ont Belleville, Ont Bridgewater, N.S	106 106 106 106 106 106 106 106 106 106	19,833 195,834 196,836 10,099	1,248 12,445 6,127 950		121	15	191 192 192 193 194 195 195 195 195 195 195 195 195 195 195	98 4,527 8,058 90,636 10,099	368 368 714 6,127 950		121	12
Brogucot, Onte Brockville, Onte Bruce Mines, Ont Bruce Mines, Ont Buctouche, N. B. Buttington, Ont Campobello, N. B. Gampbelton, N. B. Gampbelton, N. B.	399	269,021 124,769 124,769 4,488 9,076	14,197 6,794 6,794 301 402				252 253 253 253 253 253 253 253 253 253	201,751 160,142 4,459 231 281	10,223 10,223 8,531 6 296 296 4			
H	492 743 133	46,647 966 192,521 5,323	4,991 92 12,245 150		2,558		510 23 785 16	47,797 966 220,519 2,404	5,137 92 14,027 123		2,600	45:

2-3 EDWARD VII., A. 1903

STEAMERS—Continued.

No. 20.--Statement of Vessels, British and Foreign, employed in the Coasting Trade, &c.-Continued.

VESSELS DEPARTED.	N. BRITISH. FORFIGN.	Crew, Number Tons Crew, Number Tons Orew, Number Tons Orew, Vessels. Register. Number.		5 202 12,496 1,	21,763 18 11,788	499 82,514 528 6 1,633 63 14,711	26,256 68,024 6,470 153,725 9.1	1,596 1,196 227,610 343,136 8,3	15 256 113 337 133 133	3 15 200 15,615 1,676 90 90 000 000 000 000 000 000 000 000
šD.	FOREIGN.	1 .		33.		6,614 528				233 15
VESSELS ARRIVED	H.	Crew, Number. Vessels.	883				 T_4_టైల	10,1	80 6 10,455 3 2,863 4,79 2,868	
	Витізн	Number Tons of Register.		65 2,818 202 12,458 31 4,709				$\begin{array}{c ccccccccccccccccccccccccccccccccccc$		200 2,062
	PORTS AND OUTPORTS.		Chatham, Ont Chemainus, B.C Cheticamp, N.S.	Chester, N.S. Clark's Harbour, N.S. Clareneeville, Que	Cobourg, Ont Cocagne, N.B. Collingwood, Ont. Colloorne, Out	Comox, B.C. Cornwall, Out Crapaud, P.F.I	Dalhouste, N.B Dawson, Yukon Deseronto, Ont. Digby, N.S	Dunnville, Ont. Esquimanx Point, Que Fort Francis, Ont Fort William, Ont Freenort, N. S.	Gabarouse, N.S. Gananoque, Ont. Gaspe, Que Georgetown, P.E.I. Glace Bay, N.S. Goderich, Ont.	Grand Harbour, N.B. Great Bras d'Or, N.S. Guysborough, N.S.

SESSIC	NAL PAPER No. 11	-	
			1,882
		8,142 699 19,560	35,922 34 25,447
		101	1.88
13,756	830 830 831 7,223 13,324 13,324 13,324 13,958 11,958	22 22 22 22 22 22 23 24 25 25 25 25 25 25 25 25 25 25 25 25 25	9 9 9 9 9 9 9 9 9 9 9 9 9 9 9 9 9 9 9
225,067 108 100,092	98 7,062 39,679 472 95,116 192,167 3,650 64,460 64,460 7,979 1,969 1,969 1,969 1,969	202, 496 40,013 40,013 40,013 40,013 40,017 3,082 3,708 3,708 20,41 3,808 3,708 3,708 4,108 4,108 4,108 1,10	2,3359 90,831 199,831 1,596,136 190,751 190,751 101,322 1018,292 260,956 367 42,208
632	23.0 8 0 8 0 1 1 1 1 1 1 1 1 1 1 1 1 1 1 1	2	2,21,21,21,21,21,21,21,21,21,21,21,21,21
15		371	2,202
669		24,746	13,084
		16	₹
14,223	2,374 63 474 474 21,846 3 13,324 192 192 1,958 1,958	8. 6. 6. 6. 6. 6. 6. 6. 6. 6. 6. 6. 6. 6.	27, 290 27, 751 29, 775 20, 281 21, 281 21, 281 21, 281 21, 281 21, 48 21, 48 22, 48 28, 48, 48 28, 48, 48 28, 48, 48 28,
246,766 143 96,936	98 7,430 225 41,731 4721 338,198 69 192,167 8,371 8,371 81,525 20,973 1,260	1,696 197,547 40,363 103,385 103,385 1,386 1,386 1,386 294 807 807 1,963 4,103 4,103 1,103	2,358 8,324 128,732 8,970 1,594,520 1,545,64 1,737 477,819 296,976 674 1,013,22 107,132 537,525 537,525 537,525 10,371
659 4 190		•	255 255 255 255 255 115 115 115 25 25 25 25 25 25 25 25 25 25 25 25 25
Hamilton, Ont Hantsport, N.S Hope, Ont Hillsboro, N.S	Ingonish, N.S. Isaac's Harbour, N.S. Isaac's Harbour, N.S. Isaac's Harbour, N.S. Isaac's Harbour, N.S. Isaac's Port, N.S. Isaaciston, O.S.	Liscombé, N. S. Little Current, O. Liverpool, N. S. Lockeport, N. S. Louisburg, N. S. Lunenburg, N. S. Magdalen Islands, Q. Manchalen Say, N. S. Maitland, N. S. Maitland, N. S. Marble Mountain, N. S. Marble Mountain, N. S. Margaree, N. S. Margaree, N. S. Margare, Que Mardand, Ont. Meteghan, N. S.	Michael's Bay, O Michael's Bay, O Midland, O Montague, P.E.I Montreal, Que Morrisburg, O Murray Harbour, P.E.I Musquash, N.B Nakusp, B.C Napanee, O Napanee, O New Weshminstor, B.C New Weshminstor, B.C North Head, N.B. North Head, N.B. North Kaydney, N.S. Oakville, Ont.

No. 20.—Statement of Vessels, British and Foreign, employed in the Coasting Trade, &c.—Continued.

SAILING.

			2-3 EDWARD VII., A. 1903			
		Orew, Number.	92.1			
ED.	FOREIGN.	Tonnage.	28,604			
EPART		Number of Vessels.	33. 32. 12. 12. 12. 12. 12. 12. 12. 12. 12. 1			
VESSELS DEPARTED		Crew, Number.	3,885 14,895 2,814 2,814 4,11 1,686 1,			
VE	BRITISH.	Tonnage.	85,002 414,302 3,808 52,803 113,733 112,52 112,52 113,24 113,24 113,24 113,24 114,24 115,24 115,24 116,64 117,24 1			
		Number of Vessels.	25.5 25.5			
	FOREIGN.			Crew, Number.	470	
D.		Tonnage.	21,420			
ARRIVI		Number of Vessels.	88:			
VESSELS ARRIVED	British.	Crew, Number.	16,850 16,850 16,850 17,824 11,824 11,824 14,18 14,18 14,18 16,929 1,685			
Þ		BRITISH.	Tonnage.	108 337 337 337 337 337 337 337 337 337 33		
		Number of Vessels.	883 110 110 110 110 110 110 110 11			
	PORTS AND OUTPORTS.		Ottawa, Ont. Owen Sound, Ont Parreboro, N.S. Paspebiac, Que. Parry Sound, Ont Pencetanguishene, Ont. Philipsburg, Que. Pictou, N.S. Pinette, P.E.I. Port Arthur, Ont. Port Arthur, Ont. Port Bravell, Ont. Port Hashings, N.S. Port Hashings, N.S. Port Hashings, N.S. Port Hashings, N.S. Port Markesbury, N.S. Port Markesbury, N.S. Port Mulgrave, N.S. Port Mulgrave, N.S. Port Mulgrave, N.S. Port Stanley, Ont. Prescott, Ont. Phessoctt, Ont. Pugwash, N.S. Quaco, N.S.			

SESSIONAL PAPER No. 11	
25 48 48 25 25 25 27 05 69	
1,290 1,86 1,941 1,941 178,273 5,216	
2,2,264 2,264 2,264 2,260 2,260 2,260 2,260 2,27 2,27 2,27 2,27 2,27 2,27 2,27 2,2	39, 32 3, 605 2, 605 2, 605 45 45 11,282 845 720 720 720 286 286 287 720 720 730 761 761 761 761 761 761 761 761 761 761
20,086 20,086 31,086 31,069 32,067 33,067 33,067 33,07 33,07 33,07 33,07 33,07 33,07 33,07 33,07 33,07 33,07 34,07 34,07 38,00 38	563 886 563 887 56 988 6 6 988 6 10,000 10,000 13,3180 13,3180 15,011
255 255 1128 255 255 255 255 255 255 255 255 255 2	1,847 1488 1100 1128 1120 1120 128 128 128 128 128 128 128 128 128 128
22 48 3,164	
1,290 1,941 1,941 1,507	
11.33.5	
2, 2, 2, 2, 2, 2, 2, 2, 2, 2, 2, 2, 2, 2	339,082 3,1082 3,1082 1,248 1,248 1,248 1,245 772 286 2,864 4,584
43,482 43,482 33,480 33,980 11,24,1150 13,190 14,130 1,274	1,573 501,192 67,192 67,193 6,868 6,868 10,008 10,008 10,988 50,9
25.2 25.2 25.2 25.2 25.2 25.2 25.2 25.2	
Queenston, Ont. Rat Portage, Ont. Richibards, N.B. Richibards Landing, Ont. Richeard's Landing, Ont. Romeay, Ont. Emmoust, Ont. Sandy Cove, N.S. Sandy Cove, N.S. Shediac, N.B. Shediac, N.B. Shediac, N.B. Sherbrook, N.S. Shediac, N.B. Sherbrook, N.S. Sherbrook, N.S. Shediac, N.B. Sherbrook, N.S. Shediac, N.B. Sherbrook, N.S. Shediac, N.B. Sherbrook, N.B. Sherbrook, N.B. Sherbrook, N.S. Sherbrook, N.S. Sherbrook, N.S. Sherbrook, N.S. Sherbrook, N.S. Sherbrook, N.S. St. Andrews, N.B. St. John, N.S. St. Stephen, N.S. St. Stephen, N.S. Thessalon, Ont. Thresalon, Ont. Thresalon, N.S. Tracadic, N.B. Tracadic, N.S.	Vernon River Bridge, P.E.I. Victoria, B.C. Walkerville, O. Wallace, N.S. Wallaceburg, O. Wallaceburg, O. Walton, N.S. Wiarton, O. West Dock, O. West Dock, O. Westport, N.S. Westport, N.S. Weymouth, N.S.

No. 20.—Statement of Vessels, British and Foreign, employed in the Coasting Trade, &c.—Continued.

							2-0 EDWAID VII., A. 1000
			Crew, Number.		9,356		103
	BD.	FOREIGN.	Tonnage.		389,582		4.288 4,467
	EPARTI		Number of Vessels.		849		1. 1. 1. 1. 1. 1. 1. 1. 1. 1. 1. 1. 1. 1
	VESSELS DEPARTED		Crew, Number.	95 231 2,538	799,492		241 178 178 178 178 189 189 189 189 189 189 189 189 189 18
	VE	Ваплен.	Tonnage.	648 1,747 26,906	43,710 15,515,598		3, 693 3, 442 2, 3, 365 10, 3, 365 1, 1, 10 10, 10, 1
-0			Number of Vessels.	15 36 241			:: 241 254 254 254 254 254 254 254 254 254 254
ed.		Foreign.	Crew, Number.		10,423		8 22 8
STEAMERS—Concluded.	VESSELS ARRIVED.		Tonnage.		423,337	SAILING VESSELS.	428 417 3,961
EAMER			Number of Vessels.		871	AILING	7.0 -44.f~
\mathbf{s}			Crew, Number.	91 2,579	909,353	202	392 392 11,840 1,840 1,840 1,841 1,8
	[A	BRITISH.	Tonnage.	1,619 1,647 27,767	47,514 17,151,990		. 126 . 126
			Number of Vessels.	14 34 245	47,514		1180 1190 1191 1191 1191 1191 1191 1191
		PORTS AND OUTPORTS.		Windsor, N.S. Wolfville, N.S. Yarmouth, N.S.	Total		Advocate Harbour Alberton, P. E. I Algema, Mills, Ont Anna, N. B Antherstburg, Ont Anticosti, Que Anticosti, Que Archat, N. S Apple River, N. S Baddeck, N. S Baddeck, N. S Banerington, N. S Basen Verte, N. B Basen Verte, N. S Basen Verte, N. S Basen Verte, N. S Basen Verte, N. S Basen Verte, N. S Basen Verte, N. S Basen Verte, N. S Basen River, N. S Bash, Ont Bathurst, N. S Bayfield, N. S. Ben River, N. S Ben River, N. S Ben River, N. S Ben River, N. S
	T I		Wind Wolf			Advo Alber Alber Alma Annic Anna Apple Arich Back Back Basin Basin Basin Basin Bash Bath Bath Bath	

SESSIONAL PAI	SESSIONAL PAPER No. 11				
e e	228 6		Φ		
165	1,021				
	1 3 1 1 1 1 1 1 1 1 1 1 1 1 1 1 1 1 1 1				
150 253 253 253 253 253 253 253 253 253 253	343. 222. 22. 22. 155. 77. 3,480 3,77. 126. 3,610 893.	257 257 257 258 257 258 257 258 257 258 257 258 258 258 258 258 258 258 258 258 258	176 176 176 188 188 189 198 198 198 198 198 198 198		
1,892 1,083 1,083 1,083 10,289 1,624 1,624 1,206	7, 401 1, 740 1, 740 1, 354 1, 354 1, 704 65, 718 10, 945	6,611 9,5312 9,5312 9,5324 7,60 9,70 1,233	2, 2, 2, 2, 2, 2, 2, 2, 2, 2, 2, 2, 2, 2		
2005 Exagas	97 2 26 47 26 797 6 1114 33 1,066	25.52 26.52 26.52 27.52	214224 C C C C C C C C C C C C C C C C C C		
:8	15.88	10 10 10 10 10 10 10 10 10 10 10 10 10 1			
1,634	1,040	1,1125			
	92 1				
159 44 49 88 88 35 88 35 88	234 169 169 169 152 152 152 152 152 153 153	155 88888888888888888888888888888888888	30 124 127 127 128 278 301 585 585 775 775 778 533 997		
2,119 1,417 597 4,363 13,697 13,697 433 547	936 936 936 93, 270 93, 528 93, 450 17, 671	6,802 1,1684 1,1684 1,1882 1,1382	709 709 709 709 709 709 709 709 709 709		
47. 8 8 8 17. 11. 11. 11. 11.	8 2 2 2 2 2 2 2 2 2 2 2 2 2 2 2 2 2 2 2	84 4 8 8 8 8 8 8 8 8 8 8 8 8 8 8 8 8 8	7.88.28.28.28.28.28.28.28.28.28.28.28.28.		
Belliveau's Cove, N.S. Bomanville, Ont Bradore Bay, Que Bridgewater, N.S. Bridgewater, N.S. Brighton, Ont. Broadcove Mines, U.S. Brockville, O. Bruce Mines, O.	Buctouche, N.B. Burlington, O. Campobello, N.B. Campbellton, N.B. Cano, N.S. Cape George, N.S. Caraquet, N.B. Caraquet, N.B. Caraquet, N.B. Charlottetown, P.E.L. Charlottetown, P.E.L.	Chatham, Ont. Cheticamp, N.S. Cheverie, N.S. Cheverie, N.S. Church Point, N.S. Clark's Harbour, N.S. Clarenceville, Que. Clementsport, N.S. Cobourg, Ont. Cocague, N.B. Collingwood, Ont. Comox, B.C. Crapard, P.E.I. Dalhousie, N.B. Desconto, Ont.	Dorchester, N.B. Esquinaux Point, Que. Esquinaux N.S. Five Islands, N.S. Fort William, Ont. Fredericton, N.B. Fredericton, N.B. Gabarouse, N.S. Gananoque, Ont. Gaspe, Que. Georgetown, P.E.I. Glace Bay, N.S.		
Bellivcau Bomanvi Bradore Bridgeto Bridgews Brighton Broadcov Brockvill	Burlington, O. Burlington, O. Campobello, N.B. Campbellton, N.S. Canning, N.S. Cape George, N.S. Carduet, N.B. Carduet, N.B. Charlottetown, P.E.I. Charlottetown, P.E.I. Charlottetown, N.B.	Chatham, Chetram Cheverie, Church P. Clark's P. Clark's Cobourg, Cobourg, Collingwo Collingwo Collingwo Collome, Collome, Collome, Collome, Dahousie, Dahousie,	Dorchester, N. Beguinaux Poi Esquinaux Poi Ficonomy, N.S. Five Islands, P. Fort William, Fredericton, N. Freedericton, N. Gabarouse, N. Gabarouse, N. Gaspe, Que. Gaspé, Que. Gaspé, Que. Gaspé, Que. Gaspé, Que. Gaspé, Que.		

No. 20.—Statement of Vessels, British and Foreign, employed in the Coasting Trade, &c.—Continued.

			Crew Number.	. £4 :21 . 15 . 41
	ED.	FOREIGN.	Tons Register.	766 7,179 2,590 881 888
	EPART		Number of Vessels.	· α · ε · · · · · · · · · · · · · · · ·
	VESSELS DEPARTED		Crew Number.	12, 434 12, 434 13, 435 16, 60 16, 60 16, 60 17, 10 17, 10 18, 10 19, 10 10 10 10 10 10 10 10 10 10
	VE	British.	Tons Register.	2, 2, 2, 2, 2, 2, 2, 2, 2, 2, 2, 2, 2, 2
			Number of Vessels.	24.23.0.0.0.0.0.0.0.0.0.0.0.0.0.0.0.0.0.0.
d.	RRIVED.	VESSELS ARRIVED. FOREIGN.	Crew Number.	. 12 · 18 · 18 · 18 · 18 · 18 · 18 · 18 ·
SAILING—Continued.			Tons Register.	5,800 8,632 1,911
AILING			Number of Vessels.	:11 8
SO	ESSELS	ESSELS	Crew Number.	393 1253 1253 1250 1418 183 183 194 195 195 195 195 195 195 195 195 195 195
	>	BRITISH.	Tons Register.	1,3,946 1,03
			Number of Vessels.	171 111 111 111 111 111 111 111 111 111
		PORTS AND OUTPORTS.		Grand Harbour, N.B. Grand River, P.E.I. Great Bras d'Or, N.S. Halifax, N.S. Hamilton, Ont. Hambour an Bouche, N.S. Harbour an Bouche, N.S. Kentrille, N.S. Isaac's Harbour, N.S. Isaac's Harbour, N.S. Kentrille, N.S. Kingsvort, N.S. Kingsvort, N.S. Ladysmith, B.C. La Have, N.S. Liadysmith, B.C. La Have, N.S. Little Current, Ont. Kingsville, N.S. Little Current, Ont. Little Current, N.S. Liscomb, N.S. Liscomb, N.S. Lickeport, N.S. Lockeport, N.S. Lockeport, N.S. Lockeport, N.S.

-
SESSIONA; PAPER No. 11
語: 186
3,627 3,627 1,238 698 698 411
1- 13 to 10
1, 380 100 100 100 100 100 100 100 100 100 1
2. 18. 18. 18. 18. 18. 18. 18. 18. 18. 18
25.5 25.5
£7 71 88 41 12 44 80
802 3,225 3,225 4,232 972 972 972 698 698
\$ 6 .0 .0 .0 .0 .0 .0 .0 .0 .0 .0 .0 .0 .0
2887-1 1000
150,288 1,6336 1,6336 1,6336 1,6336 1,4377 1,732 1,7337 1,1337 1,1337 1,1337 1,1337 1,1338
888 887 11.00 1
Louisburg, N.S. Mabou, N.S. Magdalen Islands, Que. Magdalen Islands, Que. Man a Dieu, N.S. Maligant Cove, N.S. Maligant Cove, N.S. Margare, N.S. Margare, N.S. Margare, N.S. Margare, N.S. Margaretsville, Ont. Martin, Ont. Mericonish, N.S. Michael's Bay, Ont. Michael's Bay, Ont. Michael's Bay, Ont. Michael's Decent of the Covery of the Co

2-3 EDWARD VII., A. 1903

Crew, Number. FOREIGN. Tonnage. VESSELS DEPARTED. Number Vessels. of 1,128 2837 287 1,601 1,601 1,501 1,506 1,133 1,336 1,3 Crew, Number. 203 100 137 137 1,662 Tonnage. 2,138 26,066 21 16,876 1,853 6,049 1,170 1,414 1, BRITISH. 285185-884856213858135028844-74 Number Vessels. of Crew, Number. SAILING-Continued. FOREIGN. Tonnage. VESSELS ARRIVED. Number Vessels of Crew, Number. 1,618 679 1,518 1,518 1,263 BRITHSH. Tonnage. 855292834148928351918891988 Number Vessels, of Port Hill, N.S.
Port Hood, N.S.
Port Latour, N.S.
Port Latour, N.S.
Port Medway, N.S.
Port Morien, N.S.
Port Milgrave, N.S.
Port Simpson, B.C.
Port Stanley, Out.
Port Williams, N.S. Rimouski, Que. "."
River Bourgeois, N.S.
River Hebert, N.S.
River John, N.S.
Rockport, N.B.
Rockport, Ont. Pubnico, N.S. Pugwash, N.S. Quaco, N.B. Port Greville, N.S. Port George, N.S. Port Gilbert, N.S. Port Hawkesbury, N.S. PORTS AND OUTPORTS. Quebec, Que. Richibucto, N.B Port Dover, Ont.... Port Arthur, Ont..... Richard's Landing, Out. Port Hastings, N.S.

No. 20.—Statement of Vessels, British and Foreign, employed in the Coasting Trade, &c.—Continued.

SESSIONAL PAPER No. 11	`
	100
823 394 5,397 5,776 5,397	4211
4 12 1 1 2 2	- A
0 0 0 0 0 0 0 0 0 0 0 0 0 0 0 0 0 0 0	88 122,1 1278,1 12
11, 55, 55, 55, 55, 55, 55, 55, 55, 55,	926 926 927 927 927 927 927 927 927 927
1,01-1600044146 H18041141	
8888841454 <u>48</u> 48145168884 9888 4.2	F 888888888888888888888888888888888888
	245.
37.5 52.5 56.4 1,04.8	842
22. 1. 2. 1. 2. 2. 2. 2. 2. 2. 2. 2. 2. 2. 2. 2. 2.	- H 53
28.25.25.25.25.25.25.25.25.25.25.25.25.25.	200 200 200 200 200 200 200 200 200 200
1, 644 1, 1421 1, 1421	750 667 767 767 767 767 767 767 767 767 76
289 289 289 289 289 289 289 289 289 289	245 245 245 245 245 245 245 245 245 245
	36, P.F.I
N.S. N.S. B.	idge,
E.I. N.B. N.B. Marrier N.B. N.B	H. H. H. H. H. H. H. H. H. H. H. H. H. H
Rustico, P.E.I. Sackville, N.B. Salmon River, N.S. Salmy Cove. Sandy Cove. Sandy Cove. Shediac, N.B. Shediac, N.B. Sheburne, N.S. Sheburne, N.S. Sheburne, N.S. Sheburne, N.S. Sheburne, N.S. Shetiac, N.B. Sherbrooke, N.S. Sheburne, N.S. Sheburne, N.S. Sheburne, N.S. Sheburne, N.S. Shuppegan, N.B. Souris, P.E.I. Souris, River, Out. Shan's, N.S. St. Ann's, N.S. St. Ann's, N.S. St. John, N.B. St. John, N.B. St. John, N.B. St. John, N.B. St. Stephen, N.B. St. Stephen, N.B. St. Stephen, N.B. St. Stephen, N.B. Stammerside, P.E.I. Sydney, N.S. Tatamagouche, N.S. Tatamagouche, N.S. Tatamagouche, N.S.	Thorns Cove, N.S. There Rivers, Que. Tidnish, N.S. Tignish, P.E.I. Toronto, Ont Tracadic, N.B. Treaton, Ont Trusket, N.S. Tusket Wedge, N.S. Vancouver, B.C. Vernon River Bridge, P.F.I. Victoria, B.C. Walderville, Ont Wallaceburg, Ont Wallaceburg, Ont Waldoc, N.S. Waldock, O.S. Walton, Ont West Dock, Ont West Bock, Ont West Bay, N.S. West Bay, N.S. West Bay, N.S. West Bay, N.S. West Bay, N.S. West Bay, N.S. West Bay, N.S. West Bay, N.S. West Bay, N.S. West Bay, N.S. West Bay, N.S. West Bay, N.S.
Rustico, P.E.I. Sackville, N.B. Salmon River, N.S. Sandy Cove. Sandy Cove. Sandy Cove. Sandy Cove. Sandy Cove. Sandy Cove. Sandy San	Thorns Cove, N.S. Thorns Cove, N.S. Tidnish, N.S. Tignish, N.B. Tracadie, N.B. Tracadie, N.B. Tracadie, N.B. Tracadie, N.B. Tracadie, N.S. Traket, N.S. Vancouver, B.C. Vernon River Bridge, P.E.I. Victoria, B.C. Victoria, B.C. Vallace, N.S. Wallace, N.S. Wallace, N.S. Wallace, N.S. Wallace, N.S. Watton, Ont. West Dock, Ont West Dock, Ont West Bay, N.S. West Bay, N.S. West Port, N.S. Weymouth, N.S.

No. 20.—Statement of Vessels, British and Foreign, employed in the Coasting Trade, &c.—Concluded.

		FOREIGN.	Grew, Number.	408 75,750 2,083
	VESSELS DEPARTED.	FORF	Crew, Of Tonnage.	388
	ESSELS		Crew, Number.	135 225 628 628 339 2,842 139,394
	[\[\]	BRITISH.	Crew, of of Number. Vessels.	1,983 6,767 10,350 6,390 45,692 3,467,727
			Number of Vessels.	243 243 106 511 32,247
			Crew, Number.	2,545
SAILING—Concluded	D.	D. Foreign.	Number of Tonnage.	7,149
ALLING	ARRIVE		Number of Vessels.	10
SQ	VESSELS ARRIVED.		Crew, Number.	135 271 870 253 1,809 1,809
	VI	BRITISH.	Tonnage.	42 1,983 45 9,748 300 26,118 93 4,401 416 22,252 32,433 3,587,775
			Number of Vessels.	42 45 300 93 416 72,432
		PORTS AND OUTPORTS.		Whycoconagh, N.S Windsor, Jut Windsor, N.S Wolfville, N.S Yarnouth, N.S

No. 20.—Statement of Vessels, British and Foreign, employed in the Coasting Trade, &c.—Concluded.

RECAPITULATION.

	- Steamers.			SAILING VESSELS.				Total.		
	Number of Vessels.	Tonnage.	Crew, Number.	Number of Vessels.	Tonnage.	Crew, Number.	Number of Vessels.	Tonnage.	Crew, Number.	
Arrived— British Foreign	871	17,151,990 423,337 17,575,327	10,423	380	75,745	2,545	1,251	499,082	1,031,252 12,968 1,044,220	
Departed— British Foreign	43,710 849	15,515,598	799,492 9,356	32,292	3,474,328 75,750	139,540 2,083	76,002 1,212	18,989,926	939,032 11,439 950,471	

DESCRIPTION OF VESSELS.

	ARRI	IVED.	DEPA	RTED.	TOTAL.		
	Number of Vessels.	Tonnage.	Number of Vessels.	Tonnage.	Number of Vessels.	Tonnage.	
Steamers— Screw Paddle Sternwheel	32,498 10,726 5,161	9,282,970 6,267,196 2,025,161	31,843 7,553 5,163	4,404,192	18,279	18,752,769 10,671,388 4,056,350	
Total steamers	48,385	17,575,327	44,559	15,905,180	92,944	33,480,507	
Sailing vessels— Ships. Barques Barquentines. Brigs. Brigantines. Schooners. Sloops Barges, canal boats, &c.	30 47 3 665 26,663 1,388 4,662	57,707 1,728,313	9 61 31 2 75 26,574 1,373 4,530	14,199 42,752 10,492 311 21,864 1,708,807 54,302 1,697,351	91 78 5 140 53,237 2,761 9,192	14,199 63,231 27,899 867 33,752 3,542,779 112,009 3,425,664	
Total, sailing	32,858	3,670,322	32,655	3,550,078	65,513	7,220,400	
Grand total	81,243	21,245,649	77,214	19,455,258	158,457	40,700,907	

2-3 EDWARD VII., A. 1903

Tonnage and Fiscal Year	R Comments.		Value.	\$ 115,550 13,500 14,083 8,432 14,083 18,432
			Tonnage.	2 468 8 468 1,247 32 1 32 1 35 1 35 1 119 1 119 1 119 2 1,005
he l	- Z		No.	
built and registered, also the Number the Dominion of Canada, during the		Total.	Tonnage.	8 8 8 8 8 8 8 8 8 8 8 8 8 8 8 8 8 8 8
			No.	
built and register the Dominion of	REGISTERED.	Sail.	Tonnage.	849 1,256 227 227 227 1,256 1,256 1,848 1,737 1,848 1,737 561 2,903 3,45 661 1,848 1,737 1
lt a	REC		No.	707-41140 : 1: 1: 1: 1: 21 : 803 80 : 1: 1: 1: 1: 1: 1: 1: 1: 1: 1: 1: 1: 1
of Vessels bui		Steam.	Tonnage.	2 2 2 2 3 3 3 2 0 3 3 3 2 0 3 3 3 3 3 3
		V2	No.	
nd Tonnage of Port and Our		Total.	Tonnage.	842 1066 1
Tort			No.	0.0440000000-1-0.04-1-0-0-1-1-0-0-1-1-0-1-1-0-1-1-1-0-1-1-1-0-1-1-1-1-1-0-1
Number and Tonnage of as at each Port and Outh	Винт.	Sail.	Tonnage.	8.89 1.09 1.09 1.00 1.00 1.00 1.00 1.00 1.0
Na Si			No.	2040101 : 12 : 82 Q1 : 81 8 1 6 1 : 4 : 91
the Description, Number ar to other Countries at each		Steam	Tonnage.	203 307 387 387 387 387 387 387 388 388 388 38
De		32	No.	0 .01-1 .010
No. 21.—Statement showing the Value of Vessels sold to o ended June 30, 1902.				Annapolis, N. S. Arichat, N. S. Canso, N. S. Charloute, N. S. Charloutetown, P. E. I. Digby, N. S. Godereh, Ont Halifax, N. S. Hamilton, Gnt. Lindsay, Ont. S. Marigare, N. S. Marigare, N. S. Marigare, N. S. Moncton, N. S. Perspebiac, Que. Parrsboro, N. S. Peterborough, Ont. Port Medway Quebec, Que. Sarnia, Ont. Stanley. Ont. Stanley. Ont.

SESSIO	NAI	PAPER	No. 11:

SESS	IONA	L P	APE		0. 11
16,060	5,000		103,700	15,600	235,865
	G : .		2,326	3,475	11,360
: : : : : : : : : : : : : : : : : : : :			2,	: e5	11,
		- •	ec :	• • eo	27
121 93 1,219	338	3,654	3,346	330	34,236
273			5-10		316
21 93 1,135	282	185	1,097	753	23,566
17	: :		000	; .xo	211
100	95	3,654	3,087	330	10,670
C1 T	. 20		4.01		105
11 12 660	55	5,510	- :	593	28,288
	:07		:	10	260
11 12 588			559		19,113
	:: :		4 :	: :	171
72	92	5,510	:	593	9,175
		702	න :	2-	80
Sydney, N. S. St. Andrews, N. B. St. John, N. B.	St Johns, Que. St. Catherines, Ont Salmon, River, N. S.	Saugeen, Ont. Toronto, Ont	Victoria, B. C. Windsor, N. S.	Winnipeg, Man. Yarmouth, N. S.	Total

2-3 EDWARD VII., A. 1903

No. 21.—Summary Statement of Vessels built and registered in Canada and of ships sold to other Countries during 1902.

Class of Vessels.	1	Built.	REG	ISTERED.	SOLD TO OTHER COUNTRIES.			
Chass of vessers.	No.	Tonnage.	No.	Tonnage.	No.	Tonnage.	Value.	
Steamers—							\$	
Screw	78	5,482	95	7,927	5	2,336	110,040	
Sternwheel	8	3,056	8	2,037				
	3	637	2	706			. 1	
Total	89	9,175	105	10,670	5	2,336	110,040	
Sailing Vessels—								
Ships					3	4,562	25,383	
Barques			1	734	2	2,230	24,460	
Barquentines	3	1,470	5	2,164				
Brigs					1	307	4,380	
Brigantines			1	145				
Schooners	135	13,445	168	16,335	14	920	33,170	
Sloops	13	342	17	409			• • • • • •	
Barges, &c	20	3,856	19	3,779	2	1,005	38,432	
Total	171	19,113	211	23,566	22	9,024	125,825	
Grand total	260	28,288	316	34,236	27	11,360	235,868	

INDEX TO IMPORTS

Absinthe						
Absinthe	Articles.	Statement.	General Statement.	Articles.	Summary Statement.	General Statement.
Acetate of lead	A			A	Page, part 1.	Page, part 2.
Acid, acetic.	Absinthe				145	289
Doracic Free 144 283				spirits of		214
" crude. 86 50 Amyl alcohol. 124 20 " mixed, N.E.S. 86 50 Anatomical preparations. Free 153 31 " miratic and nitric. 86 50 Anchors. " 147 29 " coxalic. Free 144 283 Anchors. " 147 29 " phosphate, N.O.P. 86 50 Angostura. 122 27 " stearic. 126 224 Anline, arseniate of. Free 142 224 " stearic. 126 224 Anline, arseniate of. Free 142 224 " tannic. Free 144 283 " dyes. 56 55 " tartaric crystals. " 146 292 " dyes. 56 55 Adhesive felt, for sheathing vessels " 146 292 " Substantion of the products." 144 28 " aclendars. 76 10 " Animal manures 141 27 Advertising almanacs. 76 10				" sulphate of "		
"" mixed, N.E.S. 86 50 Anatomical preparations. Free 183 31 "" mixed, N.E.S. 86 50 Anchors. " 137 29 "" waxlic Free 144 283 " other. 92 7 "" phosphate, N.O.P. 86 50 Angle iron. 102 12 "" pyroligneous. 86 50 Angle iron. 102 12 "" stearic 126 224 Aniline, arseniate of. Free 144 283 "" stearic 126 224 Aniline, arseniate of. Free 144 283 "" tartaric crystals. "146 291 "0) oli, runde "144 28 Adbestive felt, for sheathing vessels "146 292 "isalts "144 28 Advertising almanacs 76 10 "6 10 "6 10 "6 10 "6 10 "6 10 "6 10 "6 10 "6 10 "6 10 "6 10 "6 10 "6 10 "74 10 "74 10 "74 10 "74 10 "74 10 "74 10 "74 10 "74 10 "74 10 "75 10 "76 10 "76 10 "76 10	" crude	86	50	Amyl alcohol		208
minratic and nitric.	" for medicinal & chemical pur."				153	312
" phosphate, N.O.P. 86 50 Angle iron. 102 124 " pyroligneous. 86 50 Angle iron. 102 124 " staric. 126 224 Angostura. 124 224 " startic. 126 52 " dyes, in bulk. Free 144 283 " tartic. Free 144 283 " dyes, in bulk. Free 144 284 Acconite root, unground. " 145 287 " dyes, in bulk. Free 144 284 Adhesive felt, for sheathing vessels. " 146 291 " salts. " 144 284 Adhesive felt, for sheathing vessels. " 146 292 Animals, improvement of stock. " 140 268 Advertising almanacs. 76 10 " salts. " 141 27 Advertising almanacs. 76 10 Anising star. " 140 268 " artistic works. 76 10 Anising star. 152 30 " artistic works. <td< td=""><td>mixed, N.E.B</td><td></td><td></td><td>Anchors</td><td></td><td>296</td></td<>	mixed, N.E.B			Anchors		296
" phosphate, N.O.P. 86 50 Angle iron. 102 12 21 " stearic 126 224 Aniline, arseniate of Free 144 283 " salphuric 86 52 " dyes. Fee 144 283 " tartaric crystals. " 146 291 " clivende. " 144 288 Admite root, unground. " 145 287 Animals, improvement of stock. 140 288 Advertising almanacs 76 10 Animals, improvement of stock. 140 288 " artistic works. 76 10 Anims imanuers " 141 27 " calendars. 76 10 Anims ed. " 152 30 " calendars. 76 10 Anims, ed. " 152 30 " calendars. 76 10 Anime, ed. " 152 30 " calendars. 76 10 Anime, ed. " 152 30 African teak, lumber, &c. Free 10 138 An						
" stearie 126 224 Angostura 124 28 " salphurie 86 52 " dyes 86 52 " tarnic Free 144 283 " dyes 86 52 " tartaric crystals " 146 291 " dyes " in bulk Free 144 283 Adniesive felt, for sheathing vessels 146 291 " cil, crude " 144 28 Advertising almanaes 76 10 " for exhibition purposes, Free 141 27 Advertising almanaes 76 10 " for exhibition purposes, Free 141 27 " calendars 76 10 Animal manures " 141 27 " calendars 76 10 Aniseed " 152 30 " circulars, &c. 76 10 Anise, star " 152 30 " periodicals 76 10 Anodes, nickel " 110 15 Adres 10 188 Antimato, improvement of stock 142 27 <td>" phosphate, N.O.P</td> <td></td> <td></td> <td>Angle iron.</td> <td></td> <td>126</td>	" phosphate, N.O.P			Angle iron.		126
Sulphuric Stapper Stapper Sulphuric Stapper	" pyroligneous.,,			Angostura		210
"taminic Free 144 283 "tatratric crystals "146 291 Aconite root, unground "145 287 Adhesive felt, for sheathing vessels "146 292 Advertising almanacs 76 10 "artistic works 76 10 "artistic works 76 10 "calendars 76 10 "calendars 76 10 "calendars 76 10 "circulars, &c. 76 10 "circulars, &c. 76 10 "circulars, &c. 76 10 "pamphlets 76 10 "pamphlets 76 10 Adzes Free 140 Agricultural implements 98 114 "purposes, seed for 120 "purposes, seed for 120 198 "paratic purposes, seed for 120 "paratic purposes, seed for 120 "paratic purposes, seed for 120	stearic					
Aconite root, unground.	" taunic Free			" dyes, in bulk. Free		284
Adhesive felt, for sheathing vessels	" tartaric crystals "		291	oil, crude		284
Advertising almanacs	Aconite root, unground "	145	287	" salts "		284
Advertising almanacs		146	202	Animals, improvement of stock. "		269
"artistic works 76 10 "skins of "141 277 "bills 76 8 Animanures "141 277 "calendars 76 10 Anise ed "152 30 "chromos 76 10 Anise, star "152 30 "pamphlets 76 10 Annato, liquid "142 28 "pamphlets 76 10 Anodes, nickel "10 152 30 Adzes 106 138 Anodynes "110 15 Adzes 110 188 Andodynes "124 21 Agricultural implements 98 114 Antiquities, collection of "153 31 "products Free 142 273 Anthracite coal-dust "153 31 Air guns and rifles 106 136 Apparatus for schools, colleges, "14 28 "compressors 102 122 Anthracite coal-dust "138 26 Albumen, bloo				" for exhibition purposes. Free		270
" calendars. 76 10	" artistic works			skins of "		271
Calendars	OHIS			Animal manures	141	271
"eirculars, &c. 76 10 Annato, liquid "142 28 "periodicals 76 10 "seed "142 27 Adzes 106 138 Anodynes 124 21 African teak, lumber, &c. Free 140 268 Antiminony. Free 142 22 Agricultural implements 98 114 Antiquities, collection of. "144 28 "products Free 142 273 Antiquities, collection of. "138 26 Air guns and rifles 106 136 Apparatus for schools, colleges, compressors 102 122 Anthracite coal-dust "138 26 Album, insides of, paper Free 143 277 Apparatus for schools, colleges, compressors 102 122 28 42 <	calendars			Aniseed		309
Pamphlets	" eirenlars &c			Annato liquid		
" periodicals 76 10 Anddes "106 138 African teak, lumber, &c. Free 140 268 Anodynes 124 212 212 214 212 214 214 228 Antimony. Free 144 288 Antimony. Free 144 283 Antimony. Free 144 283 Antimony. Free 144 283 Antiniquities, collection of. " 144 283 Antimony. Antimony. Free 144 283 Antiniquities, collection of. " 143 283 26 Anthracite coal-dust. " 153 315 316 Anthracite coal-dust. " 153 316 4nthracite coal-dust. " 153 316 <t< td=""><td>" pamphlets</td><td>76</td><td></td><td>" seed "</td><td></td><td>276</td></t<>	" pamphlets	76		" seed "		276
African teak, lumber, &c. Free saw-dust. '140 268 (asw-dust. '140 269 saw-dust. '140 269 (asalts. '141 283 asw-dust. '141 283 (asalts. '141 283 asw-dust. '141 283 asw-dust. '141 283 (asalts. '141 283 asw-dust. '	" periodicals	76		Anodes, nickel "		158
Agricultural implements. 98 114 Agricultural implements. 98 114 " purposes, seed for. 120 198 " products Free 142 273 Air guns and rifles. 106 136 " compressors 102 122 Alabaster, ornaments of 88 64 Album, insides of, paper. Free 143 277 Albumen, blood "144 283 Alcohol, amyl, &c 124 210 Alcoholic bitters, &c 124 210 " Wood 124 210 Alcoholic bitters, &c 124 210 " " N.O.P. 124 212 " " " N.O.P. 124 212 Ale, in bottles 74 2 Alizarine Free 144 283 Almanacs, advertising 76 10 Almanacs, advertising 76 10 Almonds, shelled 94 88 " army and navy " 153 315 Almonds, shelled 94 88 " exported and returned. 153 315 Alumin, bulk Free 144 283 Alumina, sulphate of "144 286 Army, articles for Free 143 Alumina, sulphate of "144 283 Alumina, sulphate of "144 283 Alumina, sulphate of "145 286 Army, articles for Free 144 283 Alumina, sulphate of "145 286 Army, articles for Free 143 Alumina, sulphate of "145 286 Army, articles for Free 144 283 Arms, fire. 106 137 Army, articles for Free 144 283 " motenumerated 130 244 Army, articles for Free 144 283 " motenumerated 130 244 Army, articles for Free 144 283 " motenumerated 130 244 Army, articles for Free 144 283 " motenumerated 130 244 Army, articles for Free 144 283 " motenumerated 130 244 Army, articles for Free 144 283 " motenumerated 130 244 Army, articles for Free 144 283 " motenumerated 130 244 Army, articles for Free 144 283 " Army, articles for Free 144 283 " Army, articles for Free 144 283 " Army, articles for Free 144 283 " Army, articles for Free 144 283 " Army, articles for Free 144 283 " Army, articles for Free 144 283 " Army, articles for Free 144 283 " Army, articles for Free 144 283 " Army, articles for Free 144 283 " Army,	Adzes Francisco fra Francisco			Anodynes		212
Agricultural implements	saw-dust	140				
" purposes, seed for products 120 198 Antiseptic surgical dressing. 74 2 Air guns and rifles 106 136 36 Anthracite coal-dust 138 26 " compressors 102 122 Anthracite coal-dust 133 26 Alabaster, ornaments of 88 64 Apparatus for schools, colleges, 6c. 153 316 Albumen, blood "144 283 4Apparatus, electric 88 66 Alcohol, amyl, &c 124 208 "6 subjects dying abroad 153 315 Alcoholic bitters, &c 124 210 Apples, dried 94 86 " liquors. 124 210 Apples, dried 94 86 " "N.O.P 124 212 Arabic, gum Free 145 28 Ale, in bottles 74 2 Archill, ext. of "145 28 " ginger 74 2 Arcicles for Consuls General "153 315 Almanacs, advertising 76	Agricultural implements			Antiquities collection of		314
Air guns and rifles				Antiseptic surgical dressing	74	2
Compressors	productsrice	142		Andhacite coal-dust	138	262
Albam, insides of, paper	" compressors			Apparatus for schools, colleges,	153	316
Album, insides of, paper	Alabaster, ornaments of		64			62
Alcohol, amyl, &c				Apparel, wearing	134	256
Alcoholic bitters, &c. 124 210 Alcoholic bitters, &c. 124 210 "Iiquors. 124 212 "N.O.P. 124 212 Arabic, gum Free 145 287 Arabic, gum Free 145 287 Arabic, gum Free 145 287 Arabic, gum Free 145 287 Arabic, gum Free 145 287 Arabic, gum Free 145 287 Arabic, gum Free 145 287 Arabic, gum Free 144 288 "ginger 74 2 Arabic, gum Grown 144 288 "ginger Free 144 283 Alizarine Free 144 283 Alizarine Free 144 283 Almanas, advertising 76 10 Almonds, shelled 94 88 "Governor General 153 315 Almonds, shelled 94 88 "army and navy 153 315 Alpacas 134 256 "exported and returned 153 315 Alumin, bulk Free 144 283 Alumin, bulk Free 144 283 Alumina, sulphate of 144 283 Alumina, sulphate of 144 283 Alumina, sulphate of 145 287 Aluminum 110 152 Arrack or palm spirit 124 216 Army, articles for Free 153 315 Army, articles for Free 153 315 Army, articles for Free 153 315 Army, articles for Free 153 315 Army, articles for Free 153 315 Army, articles for Free 153 315 Army, articles for Free 153 315 Army, articles for Free 153 315 Army, articles for Free 153 315 Army, articles for Free 154 286 Army, articles for Free 155 Army, articles for Free 156 Army, articles for Free 157 Army, articles for Free 158 Army, articles for Free 158 Army, articles for Free 158 Army, articles for Free 158 Army, articles for Free 158 Army, articles for Free 158 Army, articles for Free 158 Army, articles for Free 158 Army, articles for Free 158 Army, articles for Free 158 Army, articles for Free 158 Army, articles for Free 158 Army, articles for Free 158 Army, articles for Free 158 Army, articles for Free 158 Army, articles for Free 158	Albumen, blood			of settlers Free		315
"Inquors." 124 212 "green 94 94 Ale, in bottles 74 2 Arabic, gum Free 145 288 "casks. 74 2 Archill, ext of "145 288 "ginger 74 2 Argols or argal. "144 283 Alizarine Free 144 283 "Dominion Gov't 153 312 Almonds, shelled 94 88 "army and navy 153 313 Alpacas 134 256 "excise purposes "153 313 Alum, bulk Free 144 283 "miscellaneous "153 312 Aluminum 110 152 Arms, fire 106 136 Aluminum 110 152 Armoker, park, arc Free 145 286 Army, articles for Free 153 312 Amber, gum "145 287 Arseniate of soda "146 286 "ornaments of 88 64 Arseniate of soda "146 286	" wood			Apple-trees.		
"Inquors." 124 212 "green 94 94 Ale, in bottles 74 2 Arabic, gum Free 145 288 "casks. 74 2 Archill, ext of "145 288 "ginger 74 2 Argols or argal. "144 283 Alizarine Free 144 283 "Dominion Gov't 153 312 Almonds, shelled 94 88 "army and navy 153 313 Alpacas 134 256 "excise purposes "153 313 Alum, bulk Free 144 283 "miscellaneous "153 312 Aluminum 110 152 Arms, fire 106 136 Aluminum 110 152 Armoker, park, arc Free 145 286 Army, articles for Free 153 312 Amber, gum "145 287 Arseniate of soda "146 286 "ornaments of 88 64 Arseniate of soda "146 286	Alcoholic bitters, &c		210	Apples, dried		86
Ale, in bottles	" liquors	124		" green		90
casks. 74 2 Articles for Consuls General " 153 315 Alizarine Free 144 283 " Dominion Gov't " 153 315 Almanacs, advertising 76 10 " Governor General " 153 315 Almonds, shelled 94 88 " army and navy " 153 315 Alpacas 134 256 " excise purposes " 153 315 Alum, bulk Free 144 283 " miscellaneous " 153 315 " cake " 144 283 " not shelled 130 246 Alum, bulk Free 144 283 " miscellaneous " 153 315 " cake " 144 283 " not enumerated 130 246 Alumina, sulphate of " 144 283 Arms, fire 106 13 Aluminum 110 152 Arrack or palm spirit 124 216 " chloralum of " 445 286 Armoy, articles for	Ale in hottles	1 74		Arabic, gum Free		
"ginger 74 2 Articles for Consuls General "153 312 Alizarine Free 144 283 "Dominion Gov't "153 312 Almonds, shelled 94 88 "army and navy "153 313 Alpacas 134 256 "exported and returned "153 313 Alum, bulk Free 144 283 "miscellaneous "153 315 Alumina, sulphate of "144 283 "not enumerated 130 244 Aluminum 110 152 Arrack or palm spirit 124 216 "blocks, bars, &c Free 147 296 Army, articles for Free 153 315 Amber, gum "145 287 Arsenic Free 153 315 "ornaments of 88 64 Arseniate of soda "146 286				Argols or argal		
Almanacs, advertising 76 10 "Governor General 153 314 Almonds, shelled 94 88 "army and navy "153 315 15 16 "excise purposes 153 315 17 18 18 18 18 18 18 18 18 18 18 18 18 18	" ginger	74	2	Articles for Consuls General "		312
Almanacs, advertising	Alizarine	144		Dominion dov t		312
" not shelled 94 88 " exported and returned." 153 312 Alpacas 134 256 " excise purposes." 153 315 Alum, bulk Free 144 283 " miscellaneous." " 153 315 " cake " 144 283 " not enumerated 130 246 Alumina, sulphate of " 144 283 Arms, fire. 106 13 Aluminum. 110 152 Arrack or palm spirit. 124 21 " blocks, bars, &c Free 147 296 Army, articles for. Free 153 313 Amber, gum. " 145 287 Arsenia Free 144 286 " ornaments of 88 64 Arseniate of soda " 146 296				Governor General		
Alpacas 134 256 "excise purposes 153 315 Alum, bulk Free 144 283 "miscellaneous 153 315 Cake "excise purposes 153 315 315 Alumina, sulphate of 144 283 "not elumerated 130 246 Aluminum 110 152 Arrack or palm spirit 124 216 "blocks, bars, &c Free 147 296 Army, articles for Free 153 315 Amber, gum "145 286 Arcowroot Free 153 315 "anseniate of soda "146 286 "arraments of 88 64 Arseniate of soda "146 296	" not shelled	94		" exported and returned. "		
Alum, bulk Free 144 283 " miscellaneous. " 153 312 "" cake " 144 283 " not enumerated 130 244 Alumina, sulphate of " 144 283 Arms, fre 106 13 24 Aluminum. 110 152 Arrack or palm spirit. 124 216 " blocks, bars, &c Free 147 296 Army, articles for Free 153 313 Amber, gum. " 145 287 Arsenic Free 144 28 " ornaments of 88 64 Arseniate of soda " 146 296	Alpacas	134	256	" excise purposes "		313
Alumina, sulphate of "144 283 Arms, fire	Alum, bulkFree	144		" miscellaneous"		312
Alumnum 110 152 Arack or palm spirit. 124 216 "blocks, bars, &c Free 147 296 Army, articles for Free 153 315 "chloralum of "145 286 Arrowroc 76 1 Amber, gum 145 287 Arsenic Free 144 288 "ornaments of 88 64 Arseniate of soda "146 296	Alumina, sulphate of			not enumerated		240
Amoer, guill	- Aluminum	110		Arrack or palm spirit.		210
Amoer, guill	" blocks, bars, &c Free	147	296	Army, articles for Free		313
Amoer, guill	chioraium oi			Arrowroot		14
	" ornaments of			Arseniate of soda		285
144 1 282	AmbergrisFree		265	Arseniate of aniline	144	284

Articles.	Summary Statement.	General Statement.	Articles.	Summary Statement.	General Statement.
A	Page, part 1.	Page, part 2.	В	Page, part 1.	
Artificial flowers.	88 74	66 10	Beaver, silk or felt hats	98	108
Artistic works, advertising, &c	76	12	Bed comforters	134 84	252 44
Artotypes	142	274	Bedsteads, iron forFree	148	298
Asbestus and manufactures of Ashes, pot, pearl and soda Free	112 143	$\begin{bmatrix} 160 \\ 277 \end{bmatrix}$	Beef, salted	120 120	192 192
Asphaltum	143	278	Beer, in bottles	74	2
Astronomical globes	143 146	278 293	BeesFree	74	2 270
Attachments, binding	98	110	Beeswax	132	244
" sewing machinesFree Australian gum Free	149 145	301 287	BellsFree	74 143	6 278
Axes	106	138	Belts, all kinds	74	4
Axle grease	96 100	104 116	" surgical	74	4
Axles	100	110	Belting	74 146	$\frac{4}{292}$
' B			" for binders	100	118
Babbit metal	110	154	" rubber	98 108	$106 \\ 144$
Bacon	120	192	" all other	74	4
Bacteriological productsFree Badges and regalia	$\frac{153}{120}$	313 194	Bengalines. Berries	134	$\frac{256}{90}$
Bagatelle tables	74	4	" crudeFree	146	292
Bags, carpet	130 84	240	" wild " dyeing purposes "	142 144	$\frac{275}{285}$
" seamless	84	42	Beverages, alcoholic	124	210
" frames, clasps for	110 116	154 176	BiblesFree	143	270
" paper Bait fish, salted	90	74	Bicarbonate of potashFree	86 151	56 307
Baking powder	74	100	" soda "	145	289
Balances Balls, glass	104 96	128 98	Bicycles tubes for.	80 104	$\frac{26}{132}$
Balls, cues, racks, &c	74	4	Billets, hickoryFree	139	267
Balsams, crudeFree Bamboo reeds	146 142	$ \begin{array}{c c} 292 \\ 273 \end{array} $	" iron	100	120
Bananas	142	274	Bills, advertising	76	8
Bandages, suspensory	74 146	293	" of exchange, forms of	74 146	8 290
Bank notes, unsigned	74	8	Binder twine "	143	278
Barberry gum Free	$\begin{array}{c c} 145 \\ 132 \end{array}$	287 246	" articles for mfr. of. "	$\begin{array}{c c} 143 \\ 146 \end{array}$	278 293
Barrels, petroleumFree	153	313	Bindings, hatters'" Bird cages"	110	154
Bark, cork wood	139 146	266 292	Bird skinsFree	153	314
" extract of	145	287	BismuthFree	$\begin{array}{c c} 76 & \\ 147 & \end{array}$	$\frac{14}{296}$
" ground oak"	145	288	Bitters, alcoholic	124	210
Barley	78 74	$\begin{array}{c c} 16 \\ 4 \end{array}$	Bituminous substances	$\begin{array}{c c} 112 \\ 94 \end{array}$	162 90
Bath brick	76	20	Blacking, shoe	74	6
Batteries, electric, &c Batting, cotton, not coloured	88 84	$\begin{array}{ c c c c } & 62 & \\ & 40 & \\ \end{array}$	Blacklead Free	112 143	$\frac{160}{278}$
" coloured	84	40	Blankets, wool	134	250
Bay rum	124 106	214 138	Blanketing and lappingFree	143	278
Bayonets Bead ornaments	88	64	Blast furnace slag	143	278 104
Beams, rolled	104	126 299	Bleaching compound hempFree	152	311
" for ships Free weighing	148 104	128	Blinds of wool or metal	$\begin{array}{c c} 74 \\ 132 \end{array}$	$\begin{array}{c} 6 \\ 246 \end{array}$
Beans	78	16	Blocks, inverted	78	20
" baked, in cans	$\frac{132}{142}$	242 274	Blood albumenFree Blooms	144	283 120
" crude"	146	292	Blouses, cotton	84	44
Beans, nux vomica Free "Locust"	$\begin{array}{c} 144 \\ 142 \end{array}$	$\begin{array}{c} 285 \\ 276 \end{array}$	BlueberriesFree Blueing, laundry Board, card and paste, N.O.P	$\begin{array}{c c} 142 \\ 74 \end{array}$	275
"Tonquin, crude "	144	285	To and the state of the state o	116	178

Articles	Summary Statement.	General	Articles.	Summary Statement.	General
В	Page, part 1.	Page, part 2.	В	Page, part 1.	
Board, leather	116	178	Brass, tubing drawn and plain Free	147	29
" mill,	116	178	" manufactures, N.E.S	76	1
" straw	116	180	" nails, tacks, rivets and burs	76	1
Boards, sawn, not shapedFree	140	268	ord and scrap ree		29
Boats, canoes, &c	$\begin{array}{c} 74 \\ 120 \end{array}$	196	" ribs of " patterns	149 110	30
Boilers	100	118	" pumps	76	13
Boilers, steam, &c	100	118	" strips, sheets or plates Free		29
Bolts, iron	106	134	" wire plain	76	1
Bolts, woodFree	139	267	" " cloth Free	76	1
Bolsters and pillows	74	079	101 000ts and shoes, . Fiee		30
Bolting clothFree	$\frac{143}{74}$	278	Breadstuffs	76 76	1 1
Bonds, unsigned	74	8	" biscuits, all kinds	76	1
Bones, crudeFree	141	270	" damaged	78	2
Bone-ash	141	270	" grain and products of	78	1
Bone black "	141	270	Indian corn r ree		27
Bone-dust	141 88	270 66	" macaroni and vermicelli.	76 76	1 1
Bone, manufactures of fancy	143	278	" "flour	76	1
Bonnets	98	108	" sago and sago flour	76	1
" shape	98	108	Brick and tiles	78	2
Books, printed, pamphlets, &c	74	8	bath	78	2
Books, benevolent associations. Free	143	279	building	78	2
" donations of" for deaf and dumb"	153 143	314 279	" drain tiles, pipes, &c " fire, and stove linings	78 78	2
" for libraries, &c"	143	279	" for manufacturesFree	144	28
" for promotion of science"	143	280	" paving	78	2
" hymn and psalm "	143	279	" manufactures of clay, N.O.P	78	2
" industrial"	143	280	Bridges, iron	102	12
HOVEIS	74	8	Brilliants, cotton	84	28
" other languages than English and FrenchFree	143	281	Bristles	145 141	$\frac{20}{27}$
" pocket	118	188	Britannia metal, manufactures of	110	15
" prayer Free	143	279	" pig, bar, &cFree	147	29
" printed over 12 years "	143	280	British gum	78	2
text for confeges, &c	143 118	279 190	BromineFree	145 110	28
Bookbinders' machines	144	280	Bronze, phosphor	114	$\begin{array}{ c c }\hline 15\\17\\ \end{array}$
Boot, shoe and stay laces	76	10	" statuettes	112	15
Boots and shoes, leather	108	148	Broom cornFree	142	27
" stockinettes for	126	224	Brooms	78	2
" wire forFree India-rubber and gutta percha.	150 98	305 106	Brushes	78 134	95
other	76	12	Brussels carpetFree	134 149	25
Boracic acid Free	144	283	Buckles of iron, &c	110	15
Borax	144	285	BuckramFree	144	28
Botany yarn"	152	311	Buckthorn, fencing	106	13
Botanical specimens "	153 96	314	Buckwheatflour or meal	78 78	1
Bottles, glassFree	148	299	Buggies	80	1 2
Boxes, fancy	88	64	Building plans	76	i
" hat	130	240	" stone	126	22
Boxwood, sawdust of Free	140	269	Builders' hardware	100	12
Bracelets	76 88	$\begin{array}{ c c }\hline 12\\ 64 \end{array}$	Bulbs, crudeFree	146	29
Brads, iron	100	118	" flower. " " for electric lights. "	$\begin{array}{c c} 142 \\ 96 \end{array}$	$\begin{array}{ c c c c c c c c c c c c c c c c c c c$
Braid, yarn for Free		311	Bullion, gold and silver Free	154	31
Braids	88	64	" fringe "	144	28
" hair	98	108	Buntings	134	25
Brandy	78 124	$\begin{bmatrix} 18 \\ 210 \end{bmatrix}$	Burgundy pitchFree	145	28
BrandyBrass, bars, rods and boltsFree		297	Burners, metal	110 138	$\frac{15}{26}$
" buckles	110	154	Bushes, rose.	118	18
" cupsFree		296	Butter	118	19

Butter cocoa	78 78 78 144	part 2. 32 22	C		Page,
Buttons, pantaloon	78 78 78 144	22	C		part 2.
Buttons, pantaloon	78 78 78 144		Carpeting, straw, &c	128	226
" all kinds, N.O.P	78		Carpets, Brussels	134	256
" shoe, papier machéFree articles for covering"	144	22	" cork	114	170
" articles for covering "		$\begin{bmatrix} 22 \\ 281 \end{bmatrix}$	" felts, printed	134 136	258 258
	147	295	" shoddy	136	258
Butts and hinges, N.E.S		116	sweepers	80	28
Bicycles tires, canvas for Free	144	281	" tapestry	134	258
C	1		" treble ingrain " Turkish and imitation	136 134	258 258
· ·			" two-ply and three-ply	136	258
Cabinet furniture		96	" warp of cotton	136	258
" organs		164	" wool, treble ingrain	136	258
Cabinets of antiquitiesFree	153 153	314 314	N.E.S	80 92	28 80
" coins. " medals"	153	314	Carriages.	80	24
Cabinetmakers' hardware	100	120	" children's	80	26
Cables, telegraph, electric light, &c.		62	parts of	80	24
Cables, wire	106	134 154	" hardware for	$\begin{array}{c} 100 \\ 142 \end{array}$	$\frac{120}{276}$
Cages, bird, &c		283	Cars, railway.	80	26
" oil, cotton seed and palm nut "	151	306	" parts of	80	26
Calendars, advertising		10	Cartridges, gun, rifle, &c	96	104
Calfskins, dressed		144 287	Cartridges and cartridge cases Carts, hand	96 80	104 26
CalumbaFree Camphor		54	"farm	30	24
Camwood Free	145	286	" pleasure	80	24
Canada plates	100	116	Cases, cartridge	96	104
Candles, tallow		22 24	" for eigar holders, &c for jewels, silverware, &c	130 88	238 64
" other, N.E.S		24	" musical instruments	118	188
Candy, sugar	128	230	" ornair antal	88	64
Cane juice, syrups	. 128	230	" show	132	248
Cane and rattansFree	128 142	230 273	Cashmeres	134 80	256 28
Cane. split	. 78	24	Caskets	132	248
Canes, all kinds, N.E.S	134	250	Cast iron pipes	100	116
Canoes	74	84	" scrap iron	100 122	$\frac{116}{206}$
Canvas, flax	78	24	Castile soapFree	153	314
" for bicycle tires		281	Castings, other	100	116
Caoutchouc, crude Free		309	" malleable	102	124
Capes, furFree	94	96 281	Cassimeres for scissarFree	$\frac{152}{134}$	311 250
Caps, N.E.S.	98	108	Catalogues	76	10
" fur	. 94	96	Cat-gut or worm-gutFree	141	270
" for umbrellasFre	149	301 310	" cord"	141 120	281 196
" iron and nickel, for whips. " percussion	152	104	CatsupsFree	141	270
" shapes	98	108	" for improvement of stock. "	140	269
Caraway seeds, &c Fre	e 152	309	Cedar, red"	140	268
Carbolic oil	151	306 62	" Spanish" sawdust of"	140 140	268 269
Carbons and carbon points	0.0	96	Celluloid, moulded, &c	80	28
Cardboard, in sheets or cut	. 116	178	Celluloid, in sheets, lumps, &cFree	144	281
Cards, pictorial show	76	10	Celluloids of newspapers, &c	112	158
" circulars, &c		10 8	Cement, hydraulic or waterlime	150 83	303 28
" printed, stamped, &c Cards, playing	110	176	Cement, Portland and Roman	80	28
Card clothing, machine	. 112	150	" N.E.S	80	28
fillets for Fre	146	292	Centres, raw hideFree		316
Cardamon seeds "	152	309 240	Chains, iron or steel	$\frac{100}{98}$	118 108
Carpet bags	92	80	" links, &c		118

	Summary Statement.	al ent.		Summary Statement.	al int.
Articles.	SIDE	General Statement.	Articles.	ime	General Statement
Articles.	Sur	Gen	Articles.	ate	Ger
	07 20	20		25 E	<u>x</u>
	Page,	Dago		Dame	D
\mathbf{c}	part 1.	Page,	C	Page, part 1.	
Chalk stoneFree	138	262	Cloth, wire, copper Free	82	36
Champagne	126	222	" " iron "	106	134
Chandeliers	116 102	$\frac{156}{126}$	Cloths, bolting" cambric	143	278 48
Charcoal, iron pigs	102	120	" for Mackintosh clothing	82	32
Charts	76	10	" table, all kinds	128	232
" Admiralty Free schools for blind "	$\frac{143}{153}$	$\frac{277}{296}$	" woollen Clothes-wringers	134	$\begin{array}{c c} 250 \\ 32 \end{array}$
Cheques, forms	74	8	Clothing, cotton	84	44
Cheese	118	190	" donations of Free	153	314
Cherry lumber Free	94	92 267	" horse, shaped for Army and Navy, &c. Free	92 153	82 313
" trees	118	184	" India-rubber	98	106
" sawdust of Free	140	269	" linen, N.E.S	92	84
Chestnut lumberFree	88 140	$\frac{66}{267}$	" ready-made, woollen silk	$\frac{134}{122}$	$\frac{256}{200}$
Chicory, raw or green, &c	80	30	Coal, anthraciteFree	138	262
roasted or ground, &c	80	31	" dust"	138	262
Chicle, crudeFree Chimney linings or vents	145 78	$\frac{287}{20}$	" bituminous Free	$\frac{82}{144}$	$\frac{32}{281}$
Chimneys, lamp	96	98	" dust	82	32
China clay Free	138	262	" tar dyesFree	144	284
" stone" ware	138 88	$\frac{262}{60}$	" tar and pitch" Coal oil	144 114	281 166
Chip plaits Free	151	308	" fixtures	110	156
Chloratum	145	286	" products of	114	166
Chlorate of potash	151 145	308 286	Coatings	134 94	252 96
" soda"	146	290	Cobalt, oreFree	138	264
Chocolate	82	34	" oxide of "	144	282
Chrome steel	$\frac{106}{76}$	138	Cochineal "Cocoa beans."	$\begin{array}{c} 145 \\ 142 \end{array}$	$\frac{286}{274}$
" advertising	76	10	" butter	82	32
Chromotypes	76	10	" matting and mats	82	32
Chronometers Free	$\begin{array}{c c} 76 \\ 144 \end{array}$	$\frac{10}{281}$	" nut desiccated. " nuts, N.E.S	82 82	32 32
Church vestments	80	30	imported direct	82	32
Churches, bells for	143	278	" desiccated	82	32
Churns, earthenware	88 132	$\begin{array}{c} 50 \\ 248 \end{array}$	" oil	151 82	306
Cider, not clarified	80	30	" other preparations	82	34
" clarified or refined	80 130	$\frac{30}{236}$	" shells and nibs	82	34
Cigarettes	130	236	Cocoboral, sawdust of Free Cocoons, silk "	140 141	$\frac{269}{273}$
Cigar cases.	130	238	Codfish	90	70
Clapboards. Free Clay, china "	140 138	$\begin{bmatrix} 268 \\ 262 \end{bmatrix}$	Cod liver oil Coffee, condensed	$\frac{92}{82}$	78 34
Clay, fire Free	138	262	" extract of, or substitutes therefor	82	34
" manufactures of	78	20	" green	82	34
Clay, pipe Free Clays, other	138 138	262 262	" green Free Coffee, roasted or ground	153 82	314 34
Cliff stone "	138	262	" roasted or ground and imita-	02	01
Cleavers	106	138	tions and substitutes for, N.	00	0.4
Clocks, fur.	94	96 30	E.S. Coffins.	82 132	$\frac{34}{248}$
Clocks, keys and movements	80	30	Coins, gold and silver Free	154	317
Clocks, springs Free	149	302	" cabinets of "	153	314
" spring-steel for " Cloth, emery "	149 120	302 196	" yarn. "	144	$\frac{282}{282}$
" felt	134	252	Coke "	144	281
" hair	98	108 294	Collars, lace	88	68
" mohair	147	295	" linen or cotton, xylonite Collar cloth, union, not glossed	82 116	34 178
" oiled "	114	170	Collection of antiquities Free	153	314
wiie, blass	76	12	Collection of postage stamps "	153	314
11 — ii — $33\frac{1}{2}$					

Articles.	Summary Statement.	General Statement.	Articles.	Summary Statement.	(feneral Statement.
c	Page.	Page. part 2,	c	Page, part 1.	Page part 2.
Coloured fabrics, cotton	84	40	Cotton bags, sewed	84	44
Colours and paints	114	172	bats, batting, &c	84	40
" dry, N.E.S	116 144	174 282	" bed quilts blouses	84	44
" pulped or ground	114	174	" cambric cloths	84	44 48
Cologne water, in bottles	124	214	" clothing	84	44
Combs	82	34	" coutilles	84	40
Comforters	134	252	" damask drawers	84	44
Commons, House of, articles for Free	74 153	312	" embroideries.	84 84	46 38
Communion plate	144	282	" fabrics printed, dved or colour'd	84	40
Compasses	144	281	" uncoloured, &c	84	48
Composition ornaments	88	64	" fillets for card clothingFree	146	292
Confectionery, sugar	$\frac{128}{76}$	230	" gray, unblesched	84 84	38 40
Consuls General, articles forFree	153	312	" hosiery, N.E.S	84	44
Copal gum	145	287	" jeans, contilles, &c	84	40
Copper, bars, rods and bolts "	147	297	" lampwicks	84	46
" buckles " manufactures of, N.E.S	$\begin{array}{c} 110 \\ 82 \end{array}$	154 48	musim, acc	84 84	48
" nails, rivets and burrs	82	36	" nettings" " other articles	84	48 48
" old and scrap Free	147	297	" quilts	84	44
" oxide of "	144	282	" ragsFree	151	308
of black	149	300	" sateens	84	40
" pigs or ingots" " precipetate of"	147 145	297 286	" shawls sheets	84 84	$\begin{array}{c} 46 \\ 42 \end{array}$
" rollers "	148	298	" shirts	84	42
" shells "	150	303	" serims, window scrims	84	48
" strips, sheets or plates	147	297	" socks and stockings	84	46.
sub-acetate of Free	146 146	291 291	" tape tape, not dyed	84 84	46 46
" sulphate of " tubing "	148	298	" thread, crochet	84	42
" wire, plane, tinned, &c "	82	36	" thread, sewing	84	42
" cloth	82	36	" towels	84	46
Cord, gut	146 144	290 281	" undershirts velvets and plush	84 84	46 48
Cords, cotton	84	48	" wadding, &c	84	40
" fancy	88	64	" warp on beams	84	42
" hair	98	108	" warps, N.E.S	84	42
Cordage, all kinds	$\begin{array}{c} 82 \\ 124 \end{array}$	36 210	" waste Free window scrims, &c	144	283 48
Cordovan leather	108	146	" white, bleached	84	38
Coriander seed, crudeFree	152	309	" wool or raw cotton Free	144	282
Cork bark, manufactured	84	36	yarns	84	40
Cork matting.	114 84	$\begin{array}{c c} 170 \\ 36 \end{array}$	"yarn, No. 40 and finer Free Cotton-seed cake"	144	282 306
CorkwoodFree	139	266	" meal "	151	306
" manufactured	84	36	Counterpanes	84	44
Corms Free	142	274	Coutilles, for corset-makers	84	40
Corn, cracked, dried, &c	78 78	18 18	Crapes, black.	94 84	92 48
" N. E. S Free	142	275	C. C. or cream coloured ware	. 88	60
" meal	78	18	Cream seperators, &cFree	148	277
starch	126	224	" articles for mf. of	152	311
" canned	$\frac{132}{132}$	$\begin{array}{c c} 242 \\ 246 \end{array}$	Cream of tartar Free	78 145	22 286
Cornwall stones Free	138	262	Crinoline, steel wire for	149	302
Corset clasps, &c	84	38	Crocks, earthenware	88	58
steel, &c	84	38	Crowbars.	106	138
"wire, &c	84 149	$\frac{38}{302}$	Crucibles, clay or plumbagoFree Crucible sheet steel	144 149	282 ⁻ 302
Corsets	84	38	Cryolite or kryolite"	138	263
Costumes and scenery, &c	84	38	Crystal, tin "	146	291
Cotton, manufactures of	84	38	Cudbear	145	288

Articles.	Summary Statement.	General Statement.	Articles.	Summary Statement.	General Statement.
C	Page, part 1.	Page, part 2.	D	Page, part 1.	Page, part 2.
Cultivators	98	110 309	Drugs, dyes, chemicals, &c Free	144 146	283 292
Cummin and cardamon seedsFree Cups, brass	$152 \\ 147$	296	Duck, for belting and hose " Duties, additional	136	260
Cups, won as prizes	147	296	Dyes, aniline	86	52 284
Currants, dried	144 94	283 86	Dyes, aniline and coal tarFree	144 145	286
" green	94 124	92 216	Dyeing articles, N.E.S "	145 144	287 285
Currant wine Curtains and shams	86	50	Delities	144	209
Cutch Free	146 106	291 136	E .		
" steel for Free	149	302	Earths, ochrey	114	174
Cutters, carriages	80 80	$\frac{24}{24}$	Earthen and chinaware Earthenware, brown or coloured, &c.	88	58 58
" paper	118	190	Earthenware, decorated, &c	88	58
" coal	$\frac{102}{145}$	122 286	" tiles white granite	88 88	60 60
Cyclometers	86	50	Earthenware, other manufactures,		
D			N.E.S. Free	88 140	$\frac{60}{268}$
	100	200	Effects of subjects dying abroad "	153	312
Damaged goods	136 78	260 20	Eggs	153 88	375 60
Damar, gum Free	145	287	Egg yolkFree	141	270
Damask of linen Decanters	92 96	82 96	Elastic thread	$\begin{array}{c} 152 \\ 124 \end{array}$	$\frac{309}{216}$
Dates	94	86	Electric apparatus	88	62
Demijohns, glassearthenware	96 88	96 58	" batteries	88 88	$\begin{array}{c} 62 \\ 62 \end{array}$
Dental instrumentsFree	152	310	" insulators	88	62
Departments, articles for " Desks, writing, fancy	153 88	312 64	" light bulbs	88 96	62 96
DiamondsFree	138 138	264 264	" " fixtures	110 96	156 98
Diamonds, black" Diamond drills"	144	283	" shades, glass " " &c., metal	110	156
dust	138 138	264 264	" motors, generators, &c Electro-plated ware	88 96	$\begin{array}{c} 62 \\ 102 \end{array}$
Diamonds, unset	145	287	Electrotypes	112	158
Diaper, cotton	84 92	48 82	Elixirs	$\frac{150}{124}$	$\frac{303}{212}$
Dice, bone or ivory	88	66	Embroideries	88	62
Discs, for rollersFree Dolls, of all kinds	143 90	278 68	Emery, manufactures of	88 120	$\begin{array}{c} 62 \\ 196 \end{array}$
Dogs for improvement of stock. Free	140	269	" in bulkFree	138	262
Dominion Govt., articles for " Doors for safes and vaults	$\frac{153}{104}$	312 128	" paper. " wheels	120 88	$\begin{array}{c} 196 \\ 62 \end{array}$
Dragon's bloodFree	145	286	Enamelled floor oil cloth	114	170
Drain pipes, glazed or unglazed Drain tiles, not glazed	78 78	20 20	" leather Enamel sizing	108 78	$\begin{array}{c} 146 \\ 22 \end{array}$
Drafts, forms of	74	8	Engravings	76	10
Drawers, cotton	88 84	66 46	Engines, locomotive	100 100	118 118
Drawers, wool	134	254	" · " extinguishing	100	118
Drawings	76 80	10 24	" portable steam.	$\frac{100}{102}$	$\frac{118}{122}$
Dress goods	134 78	256 22	Engines, steam, for ships	122 148	198 300
Destrine	86	50	Free Envelopes	116	178
Dressing, antiseptic	74 114	174	Esparto grass	$\frac{142}{124}$	274 212
Drills, grain seed	98	110	Essential oil	114	170
Drills, diamondFree Drugs, medicine, &c	144 86	283 53	Ether, nitrous	124 86	214 56
"Free	144	283	Ethyl alcohol	124	210
" crude, &c "	146	292	Explosives (see Gunpowder)	96	104

Articles.	Summary Statement.	General Statement.	Articles.	Summary Statement.	General Statement.
	Sta	Sta	•	Stat	Stat
E		Page, part 2.	F	Page,	
Eumana manada	-	-	Files	part 1.	
Express parcels Extracts containing spirits	88 124	$\frac{62}{212}$	Files steel for manufacture of Free	106 150	140 303
" of beef	120	192	Fillets, cotton, for card clothing. "	146	292
" camwood and sumacFree	145	286	" rubber " "	146	292
" of fustic " of indigo"	145 145	287 287	Firearms. Fire brick.	106 78	136 20
" of logwood"	145	288	" clayFree	138	262
" of madder and mungeet "	145	288	" manufactures of, N.E.S	78	20
of mait	110 120	150 192	Fireproof paint	116 90	174 70
of meatsFree	145	288	Fireworks. Fire engines.	100	118
" of oak bark	145	287	" extinguishers	100	118
of quebracho	145	287	Fish	90	70
" of saffronFree " of safflower"	145	$ \begin{array}{c c} 289 \\ 289 \end{array} $	" anchovies in oil	92 92	76 76
Eye glasses	114	172	" bait, fresh, salted, &c	90	76
frames and parts of	114	172	" cod, haddock, &c., fresh, &c	90	90
F			" halibut, fresh, pickled, &c " herrings " "	90	72 72
•			" mackerel " "	90	72
Fabrics, coloured, cotton	84	40	lobsters, fresh, canned, &c	90	74
Fabrics, uncoloured	84 134	$\frac{48}{256}$	" oysters " "	90	74
"woollen	94	86	" salmon " "	92	74 76
Fancy goods	88	64	" " other	92	76
" cases	88	64	" sea, other	90	74
" grasses Free goods, other	142 90	$\begin{bmatrix} 274 \\ 68 \end{bmatrix}$	" smoked & boneless" " all other, fresh, pickled, &c	90 92	76 78
Fanning mills	102	122	" prepared or preserved.	92	78
Fans	88	66	" " preserved in oil	92	76
Farina	126 80	$\begin{bmatrix} 224 \\ 24 \end{bmatrix}$	" from NewfoundlandFree	139 139	$\frac{265}{265}$
Farm wagons Free	146	292	" from United States" Fish offal and skinsFree	139	265
Featherbone in coils	90	70	" oil, cod, cod-liver	92	78
Feathers, bed	90 88	68	" whale and spermaceti	$\begin{array}{c} 92 \\ 139 \end{array}$	$\begin{array}{c} 78 \\ 266 \end{array}$
" ostrich and vulture, dressed.	88	66	" " seal, &c	139	265
" undressed	88	66	Fisheries, produce of, N.E.S	92	80
Feed cutter	102	122	" articles for use of, Free.	146	292
Felloes, hickory wood Free Felt, adhesive	139 146	267 292	Fishing rods	132 130	246 238
" board for gun wads "	146	294	Fish-plates, railway	102	126
" cloth, N.E.S	134	252	Fittings of wrought iron or steel pipe.	100	118
" hats." pressed	98 136	108 258	Fixtures, gas, coal oil, &c	110 126	156 226
Felspar Free	138	262	Flannels	134	252
Fence posts "	140	267	Flasks	96	96
Fencing foils	106 106	138 134	Flats, iron.	100	116 84
buckthorn and strip	106	134	other manufactures, N.E.S	94	86
Fennel seedFree	152	309		142	274
Fenugreek seed	152 100	$\begin{array}{ c c c c c c c c c c c c c c c c c c c$	Flax, seeds	142 114	276 168
Ferro-manganese	100	120	" towFree	142	274
Ferrules for umbrellas Free	149	301	" yarn	92	84
Fertilizers	90	70	FlintsFree	138 138	$\frac{262}{262}$
Fibre, Kartavert	146	292 70	" stones, ground " paper	138	196
" indurated	90	70	Florist stockFree	142	274
" Mexican Free		274	Flower odours, preserved	118	188
" istle or tampico " vegetable "	142 142	274 277	Flowers, artificial	88 146	$\frac{66}{292}$
" vulcanized	90	70	Flour, buckwheat	78	18
Field seeds	120	198	" damaged	78	20
Figs	94	88 1	' rice	76	16

Page Page						
Pollur, Free	Articles.	Summary Statement.	General Statement.	Articles.	Summary Statement.	General Statement.
" sigo	F			G		
"starch 126 224 Girles, "nanufactures 102 126 69 96 98						
Websit						
Folize digitalis	Statell					
Folia digitalis. Free Poot grease. "141 275 bent. 95 100 Forgings, N.E.S. 100 120 broks, pronged. 98 112 carboys and demijohns. 96 96 100 Forks, pronged. 98 112 carboys and demijohns. 96 96 96 96 97 97 97 97 97 98 97 97 97 97 98 97 97 97 97 97 97 97 97 97 97 97 97 97				" balls		
Fossils	Foliae digitalisFree			Den Contraction of the Contracti		
Fossils	Foot grease			De remed		
Fowls, pure bred	Forks, pronged.			Duitos		
Frames, picture and photograph. 110 184 samp chimneys. 90 98 septendeles. 1114 172 support of the septendeles. 1114 172 support of the septendeles. 1114 172 support of the septendeles. 1114 172 support of the septendeles. 1112 166 support			262	" figured, ornamental, &c	96	
Freestone, dressed 124 172				Jars		
Freestone, dressed				Tamp chimneys		
Freight wagens. 80 24 "ornamental. 96 98 French mustard. 1112 166 "odours, preserved. 1118 188 Fringes 88 64 Fringes 88 64 Fringe, bullion. Free 144 280 Fruits, canned. 94 94 "crude, drugs Free 146 292 "dried. 94 86 "green. 94 90 "seeds. Free 142 274 "preserved in brandy 94 94 "seeds. Free 146 292 "stained window 96 100 "window, stained, window 96 100 "window, stained 96 98 "unsilvered, German 96 100 "window, stained 96 98 "window, stained 96 98 "window, stained 96 98 "other, and manufactures of 96 98 "springs 110 154 "hatters' Free 141 271 "manufactures of 94 94 "manufactures of 94 95 Ganbier Free 146 291 "manufactures of 94 96 Galvanie batteries 88 62 Garden seeds 120 192 Gannister. Free 146 291 Game 127 Game 127 Game 127 Game 127 Game 127 Game 127 Game 127 Game 127 Game 127 Game 127 Game 127 Game 127 Game 127 Game 127 Game 127 Game 127 Game 127 Game 127 Game 128 Garden seeds 120 198 "sprinklers 110 156 Gas fixtures 110 156 Geas fixtures 110 156 Gentian root Free 145 287 Ganis and products of Free 146 293 "spirkles 110 156 Gentian root Free 145 287 Grains and products of Free 146 293 "seediatine. 86 52 Grains and products of Free 146 293 "seepings 94 96 Gilt ware. 96 104 "initro. 96 104 "ini				" obscured white		
Fringes	Freight wagens	80	24	" ornamental		98
Fringes Coulds, preserved. Fringes Dullion Free 144 289 " rough rolled 36 100 1				partited and vicinied		
Fringe, bullion. Free 144 280 " "rough rolled. 96 100 Fruits, canned. 94 94 94 94 94 96 100 "crude, drugs. Free 146 292 "stained window 96 102 "green. 94 94 86 "table-ware 96 102 "green. Free 142 274 "window, stained. 96 102 "preserved in brandy 9 94 96 "window, stained. 96 98 "seeds. Free 146 292 "other, and manufactures of. 96 192 Furnity rups, N.O.P. 108 150 Globbes, gographical, &c. Free 142 294 66 Gloses, gographical, &c. Free 142 294 66 Globbes, gographical, &c. Free 142 293 Glove feathers. 132 244 Glove feathers. 146 293 Glove feathers. 146 293 Glove feathers. 142 <td></td> <td></td> <td></td> <td>plain, coloured, stained, de</td> <td></td> <td></td>				plain, coloured, stained, de		
Fruits, canned. 94 94 "silvered. 96 100 " crude, drugs Free 146 292 "stained window 96 102 " dried. 94 86 "table-ware 96 98 "unsilvered, German. 96 100 " green. 94 90 "unsilvered, German. 96 102 " seeds Free 146 292 "other, and manufactures of. 96 102 Fruit syrups, N.O.P. 108 150 "paper. 120 196 Fuller's earth Free 188 263 Glasses, watch. 132 244 " "other, and manufactures of. 96 102 " iron, &c. 94 96 "glasses 96 98 "glasses 96 98 "glasses" 110 154 Glove fasteners 146 293 "glasses 96 98 "glasses" 146 293 "glass 96 96 98 "glasses" 146 293 "glass 96 98 "glasses" 146 293 "glasses" 146	Fringe, bullionFree					
Critical triugs Free 149 94 86 green. 94 94 94 96 100	Fruits, canned	94		" silvered		
## Green. 94 94 94 94 94 94 94 9				starned window		
" preserved in brandy "94 94 "" common, &c. 96 102 " seeds. Free 146 292 "other, and manufactures of. 96 102 Fuller's earth Free 108 150 "paper. 120 196 Fuller's earth Free 138 263 Glasses, watch 132 244 Furniture, house. 94 96 Globes, geographical, &c. Free 146 293 "ion, &c. 94 96 Globes, geographical, &c. Free 147 294 Furs, dressed. 94 96 Glove fasteners "146 293 "hatters Free 141 272 Glove fasteners "166 293 "unstressed. Free 14 271 Glove fasteners "166 293 "unstressed. Free 14 271 Glove fasteners "108 146 293 "unstressins, not dressed. Free 145 278 Glove fasteners	dried			table-ware		
"seeds Free 146 292 " other, and manufactures of. 96 98 Fuller's earth Free 138 263 Glasses, watch. 120 196 Furniture, house 94 96 Glosses, geographical, &c. Free 146 293 "iron, &c. 94 96 Globules, or iron sand Free 146 293 "iron, &c. 94 96 Globules, or iron sand Free 146 293 Furs, dressed 94 96 Glove fasteners " 146 293 "hatters" Free 141 271 Glove fasteners " 146 293 "manufactures of Free 141 271 Glove fasteners " 146 293 "manufactures of Free 141 271 Glues heathers " 146 293 Gustic, ground Free 145 288 Glucose See 52 Gambier Free 145 288 Glucose 15	" "Free			" window, stained		
Fruit syrups, N.O.P	" preserved in brandy	94		common, &c		
Fuller's earth Free 138 238 Glasses, watch. 132 244 132 134	seeds Free			other, and manufactures of		
Furniture, house				paper,		
## Springs	Furniture, house			Globes, geographical, &c Free		
Furs, dressed 94 96 Glove fasteners 108 146 293 (flove fasteners 108 146 293 142 271 141 272 (flove fasteners 108 146 293 142 274 141 271 141	Iron, &c			" glass		
"hatters" Free 141 272 Glove leathers 108 146 "manufactures of 94 96 Gloves, all kinds 96 102 Fur skins, not dressed Free 141 271 Glue, liquid 86 52 Fustic, ground Free 145 288 Glucose 128 230 Galvanic batteries 88 62 Glucose 128 230 Gambier Free 146 291 Gold bullion Free 154 317 Game 120 192 "beaters' moulds Free 146 293 Garden seeds 120 198 "sweepings "146 293 Garden seeds 10 156 Gooseberries 9	springs					
"manufactures of 94 96 Gloves, all kinds 96 102 Fur skins, not dressed Free 141 271 Glue, liquid 86 52 "wisher, ground Free 145 288 Glucose 86 52 Guicose Glycerine 86 52 Galvanic batteries 88 62 Glycerine 86 52 Gambier Free 146 291 Gold bullion Free 154 317 Game 120 192 Gold, manufactures of 96 102 Game 120 192 Gold, manufactures of 96 102 Game 120 192 "beaters' moulds Free 146 293 Garden seeds Free 138 263 "wheaters' moulds Free 146 293 Gas fixtures 110 156 Gongs, N.E.S 76 6 Gas fixtures 110 156 Government, articles for Free	" hatters'Free					
Galvanic batteries 88 62 Glycerine 86 52 Gambier Free 146 291 Gold bullion Free 154 317 Gannic batteries 88 62 Glycerine 86 52 Gambier Free 146 291 Gold bullion Free 154 317 Gannister Free 138 263 62 Gold bullion Free 154 317 Garden seeds 120 192 beaters' moulds Free 146 293 Garden seeds 120 198 " sweepings " 146 293 " sprinklers 110 156 Gooseberries 94 90 " sprinklers 110 156 Gooseberries 94 90 " light shades 110 156 Government, articles for Free 153 312 Gedda, gum Free 145 287 Grain, damaged 78 20 Gentian root	" manufactures of		96	Gloves, all kinds		102
Fustic, ground. Free			271			
Galvanic batteries 88 62 Gambier Free 146 291 Ganne 120 192 Ganne Free 138 263 Garden seeds 120 198 Gasprinklers 110 156 Gas fixtures 110 156 Gas fixtures 110 156 Gas fixtures 110 156 Geada, gum Free 145 287 Gedal, gum Free 145 287 Gentian root Free 145 287 German mineral potash Free 145 287 German mineral potash Free 145 287 German mineral potash Free 145 287 German mineral potash Free 145 287 German mineral potash Free 145 287 German mineral potash Free 145 287 German mineral potash Free 145 287 German mineral potash Free 145 287 German mineral potash Free 145 287 German mineral potash Free 145 287 German mineral potash Free 145 287 German mineral potash Free 145 287 German mineral potash Free 145 287 Granis, crude drugs Free 146 292 Grapes 28 Grapes 29 Grapes 29 Grapes 29 Grapes 29 Grapes 29 Grapes 29 Grapes 29 Grapes 29 Grapes 29 Grapes 29 Grapes 29 Grapes 30 Grapes 30 Grapes 40 " spices, ground 124 208 Grasses, fancy 412 274 " spices, ground 124 208 Grasses, fancy 412 274 " unground 124 208 Gravel and sand 418 Grapes 312 Grasses, fancy 412 Grapes 312 Gravel 317 Godd bullion. Free 154 317 Godd bullion. Free 154 317 Godd bullion. Free 154 317 Godd bullion. Free 154 317 " intro 60dol dullion. Free 154 429 Godda, manufactures of 60dol, manufactures of 102 " intro 60dol dullion. Free 146 293 " intro 60dol dullion. Free 146 293 " intro 60dol dullion. Free 146 293 " intro 60dol dullion. intro 60dol dullion. Etal 293 " intro 60dol dullion. intro 60dol dullion. intro 60dol dullion. Ital 293 Godda manufactures of 6	11.11.0					
Galvanic batteries 88 62 Gold bullion. Free 154 317 Gambier		110				
Galvanic batteries 88 62 Gambier "leaf. 96 102 Gambier	G					
Gamber Free 146 291 Gold, manufactures of 96 102 Game 120 192 "beaters' moulds Free 146 293 Gannister Free 138 263 "skins 146 293 Garden seeds 120 198 "sweepings 146 293 Gas fixtures 110 156 Gooseberries 94 90 "meters 110 156 Government, articles for Free 153 312 Gedda, gum Free 145 287 Grain, damaged 78 20 Gentian Free 145 287 Grain and products of 78 20 German mineral potash Free 145 287 Grains, crude drugs Free 146 293 "salts "salts "51 288 Granite, stone 126 226 Gorapes blocks, bars, sheet, blocks, bars, sheet, blocks, bars, sheet, stone 98 104 "manilla "142	Galvanie batteries	88	69			
Game 120 192 "beaters' moulds Free 146 293 Gannister Free 138 263 "skins "146 293 Garden seeds 120 198 "sweepings "146 293 "sprinklers 110 156 Gongs, N.E.S 76 6 Gas fixtures 110 156 Gooseberries 94 90 "meters 110 156 Government, articles for Free 153 312 Gedda, gum Free 145 287 Grain, damaged 78 20 Gelatine 86 52 Grain, damaged 78 20 Gentian root Free 145 287 Grains, and products of 78 20 German mineral potash Free 151 308 Grainte, crude drugs Free 146 292 "salts "silver, not plated 110 156 Grapes 94 92 Gographical globes "tab				Gold, manufactures of		
Garden seeds. 120 198 " sweepings. 146 293 " sprinklers. 110 156 Gongs, N.E.S. 76 6 Gas fixtures 110 156 Gooseberries. 94 90 " meters. 110 156 Government, articles for. Free 153 312 Gedda, gum. Free 145 287 Grain, damaged. 78 20 Gelatine. 86 52 Grain, damaged. 78 16 Gentian root Free 145 287 Grain, damaged. 78 16 German mineral potash. Free 145 287 Grains, crude drugs Free 146 292 " salts. " 151 288 Granite, stone. 126 226 " silver, not plated. 110 156 Grapes. 94 92 " blocks, bars, sheet, &c. Free 149 301 "esparto or Spanish. Free 142 274 Gilt ware.	Game	120	192	" beaters' mouldsFree		293
"sprinklers. 110 156 Gongs, N.E.S. 76 6 Gas fixtures 110 156 Gooseberries. 94 90 "meters. 110 156 Government, articles for. Free 153 312 "light shades. 110 156 Government, articles for. Free 153 312 Gedda, gum Free 145 287 Grain, damaged 78 20 Gelatine. 86 52 Grains, and products of. 78 16 Gentian root Free 145 287 Grains, crude drugs Free 146 292 German mineral potash. Free 151 288 Grainte, stone. 126 226 "silver, not plated. 110 156 Grapes. 94 92 "silver, not plated. 110 156 Grapes. 94 92 Grapes. 94 92 Grapes ugar. 128 230 Gilt ware. 96 104				SKIIIS		
Gas fixtures 110 156 Gooseberries. 94 90 " meters 110 156 Government, articles for Free 153 312 Gedda, gum Free 145 287 Governor General, articles for "153 312 Gedda, gum Free 145 287 Grain, damaged 78 20 Gentian root Free 145 287 Grains and products of 78 16 German mineral potash Free 151 308 Grains, crude drugs Free 146 292 "salts "151 288 Grainteware, white 88 60 Grapes 94 92 Grapes 94 92 Giant powder 146 293 Grapes sugar 128 230 Giant powder 96 104 "esparto or Spanish Free 142 274 Ginger ale 74 2 "pulp of 142 274 "unground 124 20				Gongs, N. E.S.		
" light shades 110 156 Governor General, articles for " 153 312 Gedda, gum Free 145 287 Grain, damaged 78 20 Gelatine 86 52 Grains, and products of 78 16 Gentian root Free 145 287 Grains, crude drugs Free 146 292 German mineral potash Free 151 288 Granite, stone 126 226 " silver, not plated 110 156 Grapes 94 92 " blocks, bars, sheet, &c. Free 149 301 Grapes 94 92 Gappe sugar 128 230 Grass, hats, caps, &c 98 108 Gilt ware 96 104 "manilla "142 274 Ginger ale 74 2 "pulp of 142 274 "spices, ground 124 208 Grasses, fancy "142 274 "urground 124 208 Gravel				Gooseberries		
Gedda, gum						
Gelatine 86 52 Grains and products of 78 16 Gentian root Free 145 287 Grains, crude drugs Free 146 292 German mineral potash Free 151 308 Grainte, stone 126 226 "salts "151 288 Grainte, stone 88 60 "silver, not plated 110 156 Grapes 94 92 "blocks, bars, sheet, &c. Free 149 301 Grapes 94 92 Geographical globes "146 293 "esparto or Spanish Free 142 274 Gilt ware 96 104 "manilla "142 274 Ginger ale 74 2 "pulp of 142 274 "spices, ground 124 208 "sea "147 295 ""unground 124 208 Gravel and sand "142 274 ""unground 124 208 Gravel and sand "	and ballward britain and a second					
Gentian root Free German mineral potash Free Ist 287 Grains, crude drugs Free Grains, crude drugs Free Ist 126 292 German mineral potash "Free Ist 308 Granite, stone 126 226 "salts "151 288 Granite, stone 88 60 "silver, not plated 110 156 Grapes 94 92 "c "blocks, bars, sheet, &c. Free 149 301 Grape sugar 128 230 Gcographical globes "146 293 "esparto or Spanish Free 142 274 Gilt ware 96 104 "manilla "axis 142 275 Ginger ale 74 2 "pulp of 142 274 "spices, ground 124 208 "sea "147 295 "unground 124 208 Gravel and sand "142 274 "preserved 124 208 Gravel and sand "142 274						
" salts. " 151 288 Graniteware, white. 88 60 " silver, not plated 110 156 Grapes 94 92 " blocks, bars, sheet, & &c. Free 149 301 Grape sugar 128 230 Geographical globes " 146 293 " esparto or Spanish Free 142 274 Gint ware 96 104 " manilla " 142 275 Ginger ale 74 2 " pulp of " 142 274 " spices, ground 124 208 " sea " 147 295 " unground 124 208 Grasses, fancy " 142 274 " preserved 124 208 Gravel and sand " 138 263	Gentian rootFree			Grains, crude drugs Free	146	
"salver, not plated" 110 156 Grapes 94 92 "blocks, bars, sheet, &c. \$\frac{1}{2}\$ cm 146 293 Grapes sugar 128 230 Geographical globes 146 293 "esparto or Spanish Free 142 274 Gilt ware 96 102 "plaits "151 308 Ginger ale 74 2 "pulp of "142 274 "spices, ground 124 208 Grasses, fancy "147 297 "unground 124 208 Grasses, fancy "142 274 "preserved 124 208 Gravel and sand "138 263						
""" blocks, bars, sheet, &c. 149 301 Grape sugar 128 230 Geographical globes. "146 293 "esparto or Spanish. Free 142 274 Giant powder. 96 104 "manilla "142 275 Gilt ware. 96 102 "plaits "151 308 Ginger ale. 74 2 "pulp of. "142 274 "spices, ground 124 208 Grasses, fancy. "147 295 """ unground 124 208 Grasses, fancy. "142 274 """ preserved. 124 208 Gravel and sand. "138 263	" silver, not plated					
&c. Free Geographical globes. 449 301 Grass, hats, caps, &c. 98 108 Giant powder. 96 104 "esparto or Spanish. Free 142 274 Gilt ware. 96 102 "plaits. "151 308 Ginger ale. 74 2 "pulp of. "142 274 "spices, ground. 124 208 Grasses, fancy. "147 295 "unground. 124 208 Grasses, fancy. "142 274 "preserved. 124 208 Gravel and sand. "138 263	" blocks, bars, sheet,					
Gilat powder. 96 104 " manilla " 142 275 Gilt ware. 96 102 " plaits " 151 308 Ginger ale. 74 2 " pulp of " 142 274 " spices, ground 124 208 " sea. " 147 295 " " unground 124 208 Grasses, fancy. " 142 274 " preserved. 124 208 Gravel and sand. " 138 263	&c Free			Grass, hats, caps, &c		
Gilt ware. 96 102 "plaits "151 308 Ginger ale. 74 2 "pulp of. "142 274 "spices, ground 124 208 "sea. "147 295 "sunground 124 208 Grasses, fancy. "147 2974 "preserved. 124 208 Gravel and sand. "138 263						
Ginger ale 74 2 "pulp of. 142 274 "spices, ground. 124 208 "sea. "147 295 "unground. 124 208 Grasses, fancy. "142 274 "preserved. 124 208 Gravel and sand. "138 263				" plaits"		
" "unground 124 208 Grasses, fancy. " 142 274 " preserved. 124 208 Gravel and sand. " 138 263	Ginger ale	74	2	" pulp of "	142	274
" " preserved				" sea "		
	" " preserved			Grasses, Tancy		
, , , , , , , , , , , , , , , , , , , ,	" wine			Grease, axle		

Articles.	Summary Statement.	General Statement.	Articles.	Smomary Statement,	General Statement.
G		Page, part 2.	н	Page, part 1.	Page.
Grease, degrasFree		271	Hay knives	98	112
" foot	141	275	Head lights	110	156
Grindstones	141	$\begin{array}{ c c }\hline 271 \\ 226 \\ \end{array}$	Heads, rubber, for whipsFree Hemp bleaching compound "	$\begin{array}{c} 152 \\ 152 \end{array}$	310
GuanoFree	141	271	" canvas	92	84
Guavas"	142	275	" carpeting, matting and mats.	92	80
Gums: British	78	22	paperFree		294
" barberry Free camphor, &c	145 86	287 54	" undressed " " waste. "	142 151	275 308
" crude Free	146	292	yarn	147	295
" gedda "	145	287	Henriettas	134	256
" opium (crude)	86	54	Herbs, crude Free		292
" all other, N.E.S. Free	86 145	54 287	Herrings. Free	90 139	$\begin{array}{ c c }\hline 72\\266\end{array}$
Gumwood, sawdust of	140	269	Hickory "	139	267
Guns, air guns	106	136	Hickory billets "	139	267
Gun caps, percussion and wads	96	104	sawn to snape	139	267
Gunpowder, blasting and mining giant	96 96	104 104	" spokes, rough turned" Hides, raw	139 141	267 272
" rifle and sporting	96	104	do centres"	152	310
Gut, cat for whips, &c Free	141	270	Hinges	100	116
" for musical instruments "	144	281	Hoes	98	112
Gutta percha, manufactures of Free	98 152	106 293	Hogs		18
Gypsum, crude"	138	263	Honey	98	110
ground	118	186	Hoop iron		126
н			"		298
м			Hooks, fish	98	110 292
Haddock	90	70	Hoofs"	141	272
Hair, braids, chains or cords of	98	108	Horned cattle		2
" cloth. " curled	98 98	108 108	HornsFree "manufactures, fancy	141	272 66
" not curled, &cFree		271	" strips and tips Free		272
" horse, cleaned only "	141	271	Hosiery, silk, N.E.S	.122	200
" mattresses	110	152	" woollen, N.E.S	134	256
" manufactures, other Hair oils	98	108 182	Horses " for exhibition purposesFree	74 146	$\frac{2}{270}$
Halibut, fresh	90	72	Horses for improvement of stock. "	140	269
Hammers, steel for Free	150	303	Horse clothing, shaped	92	82
Hammocks	130 120	240 192	" hair	141	271 122
Hand carts	80	26	" rakes	98	112
Handle bolts, &cFree	139	267	" shoe nails		124
Hangings, paper	116	178	Hose, rubber.		106
Handkerchiefs, cotton	84 92	82	Hosiery, cotton	122	200
" silk	122	200	" woollen	134	256
Hardware, cabinetmakers'	100	120	House of Commons, articles for Free		312
Hardware, carriage	100	120 148	House furniture	94 139	96 267
Harness and saddlery	86	50	Huckabacks	92	84
Harrows	98	112	Hymn booksFree	143	279
Harvesters	98	112	_		
Hat manufacturers, articles for .Free shapes	146 98	293 108	I		
Hats, fur	94	96	Ice creepers, steel for "	149	302
" N.E.S	98	108	Iceland moss "	145	288
" unfinished, leghorn Free	144	281	Illustrations for universities, &c. "	154	316
Hatters' bands, bindings	146	293 272	Imitation precious stones Implements, agricultural, N.E.S	118	190 110
" linings, &c"	146	293	IndigoFree		287
" plush "	146	294	" auxiliary "	145	287
sides, ups,	146 98	293 110	" extract of" paste"	145 145	287 287
Hay	1 40	1110	Paste	110	201

Indian corn						
Indian corn	Articles.	Summary Statement.	General Statement.	Articles.	Summary Statement.	General Statement.
"madder. "145 288 "sips. 122 196 184 bolt blanks. 106 184 India-rubber belting. 98 106 bolts. 106 184 "clothing. 98 106 bolts. 106 184 "clothing. 98 106 bradge sections. 102 126 Inpot moulds. Free 147 294 bridge sections. 102 126 "steel. 100 120 bridge sections. 102 126 "stein graph. 100 120 bridge sections. 102 126 "writing. 98 110 building sections. 102 126 Instruments, musical. 112 162 cantalogs. 100 116 Instruments, musical. 114 170 car springs. 100 116 "mathematical. 114 170 car springs. 100 116 "machematical. 114 170 car springs. 100	1			τ		Page, part 2.
meal	Indian cornFree					
India-rubber belting				bolt blanks		
"manufactures, other 98 106 bracks, art 100 112 126 steel 147 294 bridge sections. 102 126 126	India-rubber belting	98	106	bolts	106	134
Ingot moulds	Clothing					
Ink, printing			294			126
"witting "shoemakers" 74 6 E.S. 100 116 lodine, crude. Free 145 287 Canada plates 100 116 lnsects "if the 292 cantdogs 106 138 lnstruments, musical 112 162 caps for u'brellas Free 149 301 "mathematical 114 170 car springs 100 116 "mathematical 114 170 car springs 100 116 "photographic, &c. 114 170 cart six carpings 100 114 "photographic, &c. 114 170 cast iron pipe 100 116 "surgical and dental, Free 152 310 castings 100 126 "telephone and tele graph 130 234 castings 100 116 "graph 130 234 chains 100 118 lpecacuanha Free 145 287 channels 100 118 lpecacuanha Free 145 287 channels 100 126 lris acetate, solution 147 294 channels 100 128 lron and steel, manufactures of 98 110 chains 106 138 lron and steel, manufactures of 98 110 chains 106 138 lron and steel, manufactures of 98 110 chains 106 138 lron and steel, manufactures of 98 110 chains 100 120 agricultural implements 100 120 agricultur	" steel	100		bridges		
Codine, crude. Free				butts and hinges, N.	102	1.20
Insects	" shoemakers'			E. S		
Instruments, musical 112 170	Insects "					
" philosophical, &c	Instruments, musical	112	162	caps for u'brellas Free	149	301
"						
## Surgical and dental. Free to telephone and tele graph 130 234 130 134 135 136 136 137 137 138 1	" &c., &:Free					116
## telephone and telegraph 130 234 Chains 100 116	photograpme, &c					
Insulators of all kinds.		102	310			
Ipecacuanha	graph			chains	100	
First				IIIIKE, O.C		
"acetate, solution	Iris	145	287	chilled 10lled	104	128
Fron and steel, manufactures of 98 110 138 coal cutters 106 136 136 coal cutters 102 122 cranes 102 122 cranes 102 122 crowbars 106 138 crowbars 102 122 crowbars 106 138 crowbars 102 122 crowbars 106 138 crowbars 102 122 crowbars 102 122 crowbars 106 138 crowbars 102 122 crowbars 102 122 crowbars 102 122 crowbars 102 122 crowbars 106 138 crowbars 102 122 crowbars 100 120 crowbars 106 138 crowbars 106 134 crowbars 106 134 crowb	fron sand or globules					
agricultural implements			110	clippings		136
ments		106	138			
air compressors 102 122 crucible sh'tsteel. Free 149 302 angles, rolled 102 126 crushers 102 122 "for bedsteads. Free 148 298 cultivators 98 110 anvils and vises 100 114 cutlery 106 136 arms, fire 106 136 axes 106 138 wrought iron, sheet or plate 107 120 anvils and vises 100 116 or plate 107 120 arms, fire 100 116 or plate 107 120 arms, fire 100 116 or plate 107 120 axes 100 116 or plate 107 120 axes 100 116 or plate 107 120 axes 100 116 or plate 107 120 axes 100 116 or plate 107 120 axes 100 116 or plate 107 120 axes 100 116 dentalinstrum'ts, Free 152 310 dentalinstrum'ts, Free 162 122 dentalinstrum'ts, Free 162 122 dentalinstrum'ts, Free 148 298 extinguishers, free 100 118 beats 100 120 for potato 100 120 enamelled ware 100 120 for potato 100 1		98	110			
"for bedsteads. Free "for ships." 148 299 cultivators. 98 110 curry combs 100 120 anvils and vises. 100 114 cutlery. 106 136 arms, fire. 106 136 arms, fire. 106 138 axes. 106 116 or plate 106 136 cuttings or clippings, axes. 100 116 dental instrum'ts. Free 152 310 derricks. 102 122 "blanks 100 116 dental instrum'ts. Free 152 310 derricks. 102 122 diggers, post holes. 100 114 doors for safes, vaults 104 128 doors for safes, vaults 104 128 dors for safes, vaults 104 128 engines, fire. 100 118 bars, railway 102 126 "incomotive. 100 118 bars, railway 102 126 "incomotive. 100 118 bedsteads, tubing,&c., for. Free 148 298 ends, steel blooms,&c. 100 120 enamelled ware. 106 132 "steam 100 118 belting, link. 100 118 fanning mills. 102 122 binding attachments. 98 110 fanning mills. 102 122 blanks axle. 100 120 farn rollers. 98 112 binding attachments. 98 110 feed cutters. 102 122 blanks axle. 100 116 fencing, wire. 106 134 "both, c. 106 134 "spade & shovel 100 114 "strip. 106 134 "spade & shovel 100 114 "strip. 106 134 "other. 106 134 "spade & shovel 100 114 "strip. 106 134 "strip. 100 120 "strip. 106 134 "strip. 106 134 "strip. 106 134 "strip. 106 134 "strip. 10	air compressors			crucible sh't steel. Free		
"for ships" 148 299 curry combs	angles, rolled "for bedsteads. Free			crusners		
arms, fire	" for ships"	148	299	curry combs	100	120
axes. 106 138 wrought iron, sheet or plate 106 136 " parts of. 100 116 or plate 106 136 " and axle bars 100 116 dentalinstrum'ts.Free 152 310 " and axle bars 100 116 derricks 102 122 " blanks 100 116 diggers, post holes 100 114 attachments, binding 98 110 doors for safes, vaults 104 128 band 104 128 doirils, grain seed 98 110 bar, rolled 100 116 "rock 100 128 bar, puddle 100 126 engines, fire. 100 118 bars, railway 102 126 "locomotive. 100 118 bars steel 100 138 "portable 102 122 bayonets 106 138 "steam 100 118 beams 102 126					106	136
"and axle bars 100 116 dental instrum'ts. Free dericks 152 310 "and axle bars 100 116 derricks 102 122 "blanks 100 116 degrees, post holes 100 114 attachments, binding. 98 110 doors for safes, vaults 104 128 band 104 128 doors for safes, vaults 104 128 bard 100 116 "potato 100 114 bar, rolled 100 116 "rock 100 122 bar blanks 100 126 engines, fire 100 118 bars, puddle 100 126 "mining. Free 148 300 bars, railway 102 126 "mining. Free 148 300 bars steel 100 138 "steam 100 118 bedsteads, tubing, &c., for. Free 148 298 "steam 100 118 beams	axes	106	138			-100
* "and axle bars 100 116 derricks 102 122 123 104 128 diggers, post holes 100 114 128 doors for safes, vaults 104 128 doors for safes, vaults 106 138 doors for safes, vaults 104 128 doors for safes, vaults 104 12						
attachments, binding. 98 110	" and axle bars					
balances.	" blanks					
band						
bar blanks 100 120 engines, fire. 100 118 bars, puddle 100 120 "locomotive. 100 118 bars, railway 102 126 "mining. Free 148 300 bars steel. 100 138 "portable 102 122 bayonets 106 138 "steam 100 118 bedsteads, tubing, &c., for. Free 148 298 "steam 100 118 beams 102 126 ends, steel blooms, &c. 100 120 "weighing 104 128 enamelled ware. 106 132 "for ships. Free 148 299 extinguishers, fire. 100 118 belting, link 100 118 fanning mills 102 122 binding attachments 98 110 feed cutters. 98 112 binding attachments 98 110 feed cutters. 98 112 binding attach 100 116 fencing, wire. 106 134 "eye bar 102 126 "foils 106 134 "eye bar 102 126 "foils 106 134 "eye bar 102 126 "foils 106 134 "eye bar 102 126 "foils 106 134 "eye bar 102 126 "foils 106 134 "eye bar 102 126 "foils 106 134 "eye bar 102 126 "foils 106 134 "eye bar 100 114 "stip. 106 134 "eye bar 100 120 "stip. 106 134	band			drills, grain seed	98	
bars, puddle	bar blanks			100K		
bars steel	bars, puddle	100	120	" locomotive		
bayonets				miningr ree		
118 128 126 126 127 128	bayonets			" steam	100	
beams	bedsteads, tubing,&c.,	148	298	other, and		118
" for ships. Free belting, link." 148 299 extinguishers, fire. 100 118 belting, link. 100 118 fanning mills. 102 122 billets. 100 120 farn rollers. 98 112 binding attachments. 98 110 feed cutters. 102 122 blanks axle. 100 116 fencing, wire. 106 134 " bolt, &c. 106 134 " buckthorn. 106 134 " eye bar. 102 126 " foils. 106 138 " spade & shovel 100 114 " strip. 106 134 " other. 106 134 ferro-manganese. 100 120 blooms. 100 120 " silicon. 100 120	beams	102	126	ends, steel blooms, &c.	100	120
belting, link. 100 118 fanning mills 102 122 billets 100 120 farn rollers 98 112 binding attachments 98 110 feed cutters 102 122 blanks axle 100 116 feed cutters 106 134 '' bolt, &c 106 134 '' buckthorn 106 134 '' eye bar 102 126 '' foils 106 138 '' spade & shovel 100 114 '' strip 106 134 '' other 106 134 ferro-manganese 100 120 blooms 100 120 '' silicon 100 120	" weighing					
billets 100 120 farm rollers 98 112 binding attachments 98 110 feed cutters 102 122 blanks axle 100 116 fencing, wire 106 134 "bolt, &c 106 134 "buckthorn 106 134 "eye bar 102 126 "foils 106 138 "spade & shovel 100 114 "strip 106 134 "other 106 134 ferro-manganese 100 120 blooms 100 120 "silicon 100 120	belting, link		118	fanning mills		122
blanks axle 100 116 fencing, wire 106 134 " bolt, &c 106 134 " buckthorn 106 134 " eye bar 102 126 " fols 106 138 " spade & shovel 100 114 " strip 106 134 " other 106 134 ferro-manganese 100 120 blooms 100 120 " silicon 100 120	billets	100	120	farm rollers		112
" bolt, &c 106 134 " buckthorn. 106 134 " eye bar. 102 126 " foils. 106 138 " spade & shovel 100 114 " strip 106 134 " other. 106 134 ferro-manganese. 100 120 blooms. 100 120 " silicon. 100 120	blanks axle			fencing, wire		
"system 102 120 133 "spade & shovel 100 114 "strip	bolt, &c	106	134	" buckthorn	106	134
"other	Cyo Dai			10115		
bilooms	" other	106	134	ferro-manganese	100	120
		100	$\begin{vmatrix} 120 \\ 130 \end{vmatrix}$	ferrulesFree	$\frac{100}{149}$	$\begin{vmatrix} 120 \\ 301 \end{vmatrix}$

Articles.	Summary Statement.	General Statement.	Articles.	Statement.	General Statement,
ĭ	Page, part 1.	Page, part 2.		age,	Page,
Iron and steel, files and rasps	106	140	Iron and steel, Machines, folding 1	18	190
" steel forFree		303 136		98	112
firearms fire engines	$106 \\ 100$	118	Ouliei I	$\begin{array}{c} .02 \\ .02 \end{array}$	$\frac{124}{122}$
" extinguishers	100	118	" " other 1	02	122
fish hooks Free		292	" " " " " " " " " " " " " " " " " " " "	18	190
" plates fittings, pipe	$\frac{102}{100}$	126 118	ruling	$\begin{vmatrix} 18 \\ 02 \end{vmatrix}$	$\frac{190}{122}$
flats	100	116		02	124
for cabinetmakers, &c		120	" testing 1	.04	128
forgings or forged iron		120		02	122
forks, pronged frogs	98 104	112 130	cype-writing i	$\begin{bmatrix} 02 \\ 52 \end{bmatrix}$	$\frac{124}{310}$
girders	102	126		02	122
grain crushers	102	122		.02	124
guns, rifles, &c hammers	106 106	136 138	" for scissor. Free manufactures, not en-	52	311
hammers, forFree		303		06	140
hardware	100	120		98	112
house furnishing harrows	106	$\frac{132}{112}$		148 106	298 138
harvesters	98	112		02	122
hatchets	106	138	" fanning 1	102	122
hatters' irons	104	130 112		48	$\frac{300}{124}$
hay knives hay tedders	98	112		$\begin{bmatrix} 02 \\ 102 \end{bmatrix}$	124
hinges, T and strap	106	134	" composition 1	02	124
hinges blanks	106	134		102	124
hoeshorse powers	102	$\begin{array}{c c} 112 \\ 122 \end{array}$	1005	04	$\frac{130}{124}$
" rakes	98	112	" shoe 1	00	118
shoes	100	120		02	124
$egin{array}{lll} \ \ \ \ \ \ \ \ \ \ \ \ \ \ \ \ \ \$	104 148	126 298	Wife 1	$\begin{vmatrix} 02 \\ 02 \end{vmatrix}$	$\frac{124}{120}$
implements, agricult'l		110		06	138
" and tools		138		52	310
ingots, steel " and cogged	100	$\begin{array}{c c} 120 \\ 120 \\ \end{array}$		$\frac{06}{06}$	134 140
instruments, surgi-	100	120		49	301
calFree		310		.06	134
irons, cast	$100 \\ 104$	116 130		$\begin{array}{c c} 06 \\ 02 \end{array}$	$\frac{134}{122}$
iron, rolled	102	126		00	116
" rods. Free		298		18	190
joists	$102 \\ 102$	126 120		$\begin{bmatrix} 10 \\ 06 \end{bmatrix}$	158 136
knives, blades, &c	106	140	picks 1	.06	138
" hay	98	112		.02	120
" pen, jack and pocket	106	136		02	120 116
knees, ships' Free		299		00	118
land sides	102	124		02	122
lawn mowers locks	$\frac{98}{102}$	$\begin{array}{c c} 112 \\ 122 \end{array}$		00	116 116
locomotives		118	" bridge 1	02	126
" tires Free	148	299	" elippings of 1	06	136
loopsmachinery	100	120 122	eut to shape	$\frac{.02}{18}$	$\frac{126}{182}$
mining, Free	148	300	" land sides 1	02	124
ships'	122	198	" railway 1	02	126
" smelting. F'e machinery other	148 102	$\frac{300}{124}$	prough, co 1	$\begin{bmatrix} 02 \\ 04 \end{bmatrix}$	$\frac{124}{128}$
" " Free	148	300	" ships' Free 1	48	299
machines, agrieultural	98	112	" steel 1	04	126
" fire exting- uishing	100	118	Store 1	04	$\frac{130}{128}$

	فدير	بْد		ا يُد	ٹِید (
	Summary Statement.	General		Summary Statement.	General Statement.
Articles.	E E	ne Pm	Articles.	enu	ne
At dicios.	un	at at	Zir bicies.	un	Sate
	\$ 30	25.		20.20	St
, I		Page,	I	Page,	
T 1 1 1 1 1 1 1 1 1 1 1 1 1 1 1 1 1 1 1		part 2.		part 1.	
Iron and steel, plates, tie unmanufac-	102	126	Iron and steel, sections, structural other	$\frac{102}{102}$	$\frac{126}{126}$
tured	102	130	separators	102	122
platinum wire, &c.,			sewing machines	102	122
Free		300	" m'chine attach-	7.40	901
ploughs	98 106	114	sheared	149 104	301 128
post holes diggers	100	114			
Dotato	100	114	sheets	104	128
portable machines	102	122	sheet, corrugated, galv	104	128 129
" planing mills " saw mills	102 102	122 122	" " not galv. " clippings of	104 106	136
presses, printing	118	190	" for shipsFree	148	299
puddle bars	100	120	" "skates "	148	302
pumps, N.E.S.	102	126	shoes, horse, &c	100	120
rails	102 106	126 136	shoe tacksshovels	100	118
" for tracksFree	149	301	" blanks	100	114
railways, switches,&c.	104	130	skates	104	130
railway bars	102	126	skelp	104 100	130 120
" crossings, &c. " fish-plates, &c.	104 102	130 126	slabssledges	106	138
" rails	102	126	smelting ma'neryFree	148	300
" spikes	102	124	spades	100	114
rakes, N.E.S	100 106	114 140	" blanks	$\frac{100}{100}$	$\frac{114}{120}$
reapers	100	114	spiegelspiegelspikes, composition	102	124
ribs, umbrellaFree	149	301	" wrought or		
rifles rings, umbrellaFree	106 149	136 301	pressed	$\frac{102}{102}$	$\frac{124}{124}$
rivets	106	134	sprigs	100	118
" iron forFree	148	298	springs	100	116
rock crushers	102	122	springs, clock Free	149	302
" drills rods, rolled	$\frac{102}{104}$	122 130	squaresstamp mills	$\frac{100}{102}$	$\frac{116}{122}$
" rolled Swedish .	104	130	stars	102	126
" " roundFree	148	298	steam engines, &c	100	118
rolled iron	102	126	stoves	104 104	130 130
" tubes for			stove platessteel bands.	106	126
bedsteads.Free	148	298	-	100	116
rolled shapes	104	100	0.0015	106	138
rolled shapes	104	126	" blanks	$\frac{106}{100}$	$\frac{140}{120}$
rollers, farm, road, &c.	98	112	" bolts	106	134
rounds	100	116	" bridge plates	102	120
rope, wirerunners, umbrella	106	134	" castings " chilled rolls	100 104	116 128
Free	149	301	chined rolls	106	138
Russia iron	100	116	" columns	102	120
sad irons	104	130	" edge, rolled	106	138
safes saw-mills	$\frac{104}{102}$	128 122	" crucibleFree " for buckleclasps,	149	302
saws	106	140	Free	149	302
scales	104	128	" for bicycle chain,	7.10	
scrap, cast	100 106	116 136	&cFree " for cutlery "	149 149	$\frac{302}{302}$
" from vessels	100	190	" " files, &c. "	150	303
wrecked. Free	148	298	" ice creepers "	149	302
** N.O.P	104 104	128 128	" " hammers, &c	150	202
screens, wire	104	134	Free " shovels, &c	100	303 114
scythes	100	114	" " skates "	148	302
sections, building	102	126	" " saws,&c. "	149	301
" or shapes	102	126	" forgings	100	120

	ٿي .	ا ئد		ند ،	ئد
	r.	la l		L. C.	E II
	na	in je		me	er m
Articles.	Summary Statement.	General	Articles.	Summary Statement.	General Statement
	ta	5 E		ta	ت ت ت
	07.00	20		07.00	S
part 10 11 11 11 11 11 11 11 11 11 11 11 11					
	Page,	Page,	_	Page,	Page
I		part 2.	I	part 1.	part 2.
T 1 / 1 / 1 / 1 / T		-	T 1 1 1 1 C		•
Iron and steel, steel for shipsFree	148	299	Iron and steel, vaults, doors for	104	128
" hoops	106	126	vessels, for Free		299
mower and reap	149	302	wagon skeins, &c	100	$\frac{114}{132}$
er knives Free ingots, &c	100	120	ware, iron, enamelled.	104	132
" nail rods	104	130	"galvanized, &c" household	106	132
' nutsand washers	106	134	" tinned or coated	106	132
" parasol Free	149	303	" other	106	132
- (washers	106	134
" plates	104	128	waste	106	136
" rails	102	126	wedges	106	138
" rivets	106	134	weeders	98	110
" rodsFree	148	298	windmills	102	122
" rolled	104	126	" steel for, Free	150	303
" serap	106	116	weighing beams	104	128
" " Free	148	298	wire for crinoline, &c.		
" seroll	104	126	Free		302
" sections	102	126	wire cables	106	134
" sheets	104	128	" cloth	106	134
			buckulori, ec.	106	134
sneetsrree		302	COVEREUM	106	134
" shafting " skelp	100 104	120 130	" crucible cast steelFree		304
" slabs	100	120	" fencing	106	134
" springs Free	150	303	" for wire work,	100	101
strips	104	126	&c Free	148	298
structural work	102	126	" galvanized. Free		305
steel tubing, seamless.	104	132	" formattresses "	149	302
" ware	106	132	" nails	102	124
· " wire Free	150	304	" netting	106	134
" " No.16 gauge			" riggingFree		305
Free	1	302	" rods	148	298
stoves	104	130	торе	106	134
stove plates	104	130	screens, doors, ac		134
strips structural sections	$\frac{106}{102}$	138 126	" wove" " all kinds, N.E.S.	106 106	134 134
" work	102	126	wood screws	104	128
surgical instruments.	102	120	wrought scraps, &c	106	136
Free	152	310	zees	102	126
Swedish nail rods	104	130	Isinglass	86	52
switches	104	130	Istle Free	142	274
swords	106	138	Ivories, piano key "	. 147	294
table cutlery	106	136	Ivory, manufactures of	108	140
tacks, cut	100	118	" fancy	88	66
shoe	100	118	difficultiacoured		272
tailors' irons	104	130	mus, vegetable	140 154	$\frac{267}{317}$
tees {	102	126	" vaccine points" veneers"	154	310
threshers	102	122	" black and lampblack"	147	295
tie-plates	102	126	onon and mipoment.	7.11	
tools & implements	106	138	J		
" hand or machine		140			
track tools, &c	106	138	Jaconet, Swiss lawns		48
tires, locomotive.Free		299	Jalap rootFree		287
tubing, boiler	104	130	Jams		142
tubing, lacquered, &c.,			Japan dryers	114	174
for bedsteads		200	Japans		174
Free		298	Japonica, terra		291
confidence	104	132	Japanned leather		146 234
" not welded, &c " rolled	104 104	132 132	Japanned ware	1 00	98
" wrought	104	132	Jars, glass Jeans, cotton, for corset-makers		40
" other	104	132	Jellies		142
unenumerated articles		140	Jewellery		142
universal mill		138	Jewel cases		64

Articles.	Summary Statement.	General Statement.	Articles.	Summary Statement.	General Statement.
ZEL VICAUS,	State	Stat		Sun	Ge
J	Page, part 1.		L	Page, part 1.	Page, part 2.
Juices, lime and fruit	108	148	Lead, nitrate of Free		299
" lime, crude Free Junk, old, and oakum	147	295 294	Lead, manufactures of	108	$\begin{array}{c} 142 \\ 144 \end{array}$
Jute, butts	142	275	" old, scrap and pig	108	142
" carpeting	92	80	pencils	116	182
" cloth, for factories Free	147 92	294	prpe	108 114	142
" " unfinished	147	294	" red and white	108	174
" matting	92	80	" teaFree	143	299
" manufactures, N.E.S	94	86	" white, dry	114	174
tapesury	92 143	84 278	Leaf, gold and silver. Outch and schlag metal	96 96	$\begin{array}{c} 102 \\ 102 \end{array}$
" twine	92	84	Leather, and manufactures of	108	144
" for manf. of towelsFree	153	311	" belting	108	148
" waste" " yarn, plain"	151 147	308 295	" board	116	144 178
yarn, plani	111	2,70	call, kid, lamb, &c., tanned	108	144
K			" calf, kid, lamb, &c., dressed.	108	144
Varnita Prop	145	288	Cordovan	108 108	146
Kamite	145	287	" dressed, waxed, &c	86	146 50
Kelp	147	295	" glove	108	146
Kentledge	102	122	" harness	108	146
Kerosene oil	114	166 244	" japanned, patent, &c lamb skins	108 108	146 144
Kid leather, tanned	108	144	" leatheroid	116	178
Knees for ships Free		299	" manufactures, N.O.P	108	148
Knitted goods	108 134	$\begin{array}{ c c c }\hline 142 \\ 252 \\ \end{array}$	MIOTOCCO SKIII	108 108	146
" woollen	84	40	" sole tanner's scraps	108	$\begin{array}{c} 144 \\ 146 \end{array}$
Knife blades	106	140	" textile for whips Free	152	310
Knives, hay or straw	98	112	unmanufactured	108	146
" pen, jack and pocket " cutlery	106 106	136	" upper, dressed	108 108	$\begin{array}{c} 146 \\ 146 \end{array}$
" polish for	118	188	" all other, N.E.S	108	146
Knobs, steel for Free	149	302	Leaves, crudeFree	146	292
Kryolite"	138	263	Leeches" Lemons"	141 94	$\frac{272}{92}$
L			Lemon fruit and juices	108	148
T 1 1 A	50		Lenos, cotton	84	48
Labels, &c., printed Free	$\frac{76}{145}$	283	Lights, gas, side and head. Lignite, products of.	110 114	7156 166
Laces, lace collars, &c	88	68	Lignum vitæFree	140	268
" boot, shoe and stay	76	10	Lilies of the valley "	142	274
LacquersLamb skin, tanned	114	174	Limbs, artificial Free Lime	143 108	277 148
Lampblack Free	147	295	" chloride Free	145	286
Lamps, metal	110	156	" juice	108	148
Lamps for minersFree	$\frac{148}{96}$	300 98	" crude Free sulphate of "	147	295
Lamp chimneys springs	110	156	Linens, brown and bleached	$\begin{array}{c c} 138 \\ 92 \end{array}$	$\frac{263}{82}$
Lampwicks	84	46	Linen clothing.	92	84
Lanterns, magic	110	150	Linen, cuffs	86	48
Lanterns, metal	110 118	$\begin{bmatrix} 156 \\ 190 \end{bmatrix}$	" duck, canvas, &c	92 92	84 84
" oil	114	166	" waste Free	151	308
Lashes	132	246	Lines for fishing "	146	293
LastingsFree Laths	$\begin{array}{c c} 147 \\ 140 \end{array}$	295 268	Ling from Newfoundland Free	139	$\begin{array}{c} 70 \\ 265 \end{array}$
Lava "	138	263	Liniugs, carpet	92	80
Lavender water	124	214	" coat, &c	134	256
Lawns, cottonLawn mowers	98	$\begin{vmatrix} 48\\112 \end{vmatrix}$	" hatters'	146 78	293 20
" sprinklers	110	156	Linoleum	114	170
Lead, acetate of Free	148	299	Linseed oil	114	168

Articles		nt.	nt.		nt.	nt.
L	Articles.	nma	enera	Articles.	ninai	enera
Diqueurs and cordials		Sur	Star		Stal	Star
Liquor, iron	I.	1 1		M		
Ted Liquorice paate 151 309						
Liquorice paste.	Liquor, iron Free					
Liquors, spirituous, &c. 124 227 Lists, price. 134 227 Lists, price. 124 227 Lists, price. 138 233 Literary societies, articles for Free 153 263 Lithcarphic presses 110 150 Lithcarphic presses 110 150 Lithcarphic presses 170 170 Lithcarphic presses 1	Liquorice paste	86	54	Malt	110	150
Lists, price 142 215 Manilla grass 142 275 Listerary societies, articles for Free 153 306 Litharge " 138 253 Litharge " 138 253 Litharge " 149 275 Litharge " 151 308 Litharge " 149 275 Litharge " 140 " in rolls Free						
Litharge "138 233 "plaits "151 306 Lithographic presses 110 150	Liquors, spirituous, &c	124	212	Mangoes	142	275
Lithographic presses						
Lithographs presses 110 150 twime 140 278 Lithographs 76 10 100 100 100 141 271 Literary papers 76 10 100 100 141 271 Literary papers 76 10 100 100 141 271 Literary papers 76 10 100 100 100 100 100 100 Locks 100 141 275 100 100 100 Locks 100 141 275 100 100 100 Locomotive engines 100 118 100 100 100 Locus beans, &c. 142 275 100 100 100 Locus beans, &c. 142 275 100 100 100 Logwood, extract 145 288 100 110 152 Logwood, extract 145 288 100 110 152 Lotions 124 212 100 100 100 Lubricating oil 114 168 100 100 Lubricating oil 114 168 100 " cocoa 140 267 100 100 100 Lubricating oil 114 168 100 100 " deals, &c. 140 267 100 100 100 Lubricating oil 114 168 100 100 " deals, &c. 140 267 100 100 100 Lubricating oil 114 168 100 100 100 " deals, &c. 140 267 100 100 " deals, &c	Litharge	138	263	" plaits "	151	308
Literary papers. Free 153 306	Lithographic presses			twine		
Lobsters, canned.			10	" vegetable"	141	271
"fresh	Literary papers Free			Manuscripts		
Lock	" fresh		74	Maps and charts		10
" steel for Free 149 302 " for the blind " 147 296 148 149 140 152 140 152 140 145 140 145 140 145 140 145 140 145 140 145 140 145 140 145 140 145 140 145 140 145 140 145 140 145 140 145 140	mesti and cannodrico			" insurance "		
Locomotive engines 100				" for the blind"		296
Locust beans, &c.	Locomotive engines	100				
Logwood, extract.	Locust beans, &c			" rough		
Machines Machines	Logs			sawn		
Lotions	Logwood, extract					
Lubricating oil. 114 168 168 160	Lotions			Mats, hemp or jute	92	
Lumber, N.E.S. Free 140 267 367 368 362 379 368 369	Lubricating oil			" cocoa		
" cleals, &c. " 140 268 Matting, cocoa. 82 32 " rough, sawn. " 140 267 " cork. 114 170 " split, vulcanized, &c. " 140 267 " hemp or jute. 92 80 Machines, card clothing. 124 208 Mattresses, hair and spring. 110 152 Machine, card clothing. 110 150 Mattrices. 112 158 Machines, agricultural. { 98 110 " corn. 78 18 " bookbinders'. 118 190 " oat. 78 18 " bookbinders'. 118<	Lumber, N.E.SFree	140	267	" and rugs, N.E.S		
" rough, sawn " 140 267 " cork 114 170 " split, vulcanized, &c. " 140 267 " hemp or jute 92 80 Mach T " hemp or jute 92 80 Macaroni 76 14 Matchines, card clothing 110 150 Machines, agricultural { 98 110 Mattresses, hair and spring 110 152 " bookbinders' 118 190 Mattresses, calcultural 78 18 " bookbinders' 118 190 Machines, coal cutting, &c. Free 148 300 Machines, coal cutting, &c. 118 190 " oat. 78 18 " mowing 98 112 " oat. 78 18 " paper cutting 118 190 " canned. 120 192 " paper cutting 118 190 " canned. 120 192 " parts of. 118 190 " weakenseved. 120 192 " parts of	creosoted					
Macaroni	" rough, sawn"			" cork		
Macaroni. 76 14 Mattresses, hair and spring. 10 152 Mace. 124 208 Mattrices. Mattresses, hair and spring. 110 152 Machine, card clothing 110 150 Mattrices. Free 149 302 Machines, agricultural 4 98 110 Meal, buckwheat. 78 18 Machines, cal cutting, &c. Free 148 300 Meal, buckwheat. 78 18 Machines, coal cutting, &c. Free 148 300 oil cake, cotton seed cake and palm nut cake. Free 151 306 " mowing 98 112 " canned. 120 192 " paper cutting 118 190 Meats 120 192 " printing. 118 190 " N.E.S 120 194 " printing. 118 190 " Wedals, collections of Free 153 314 " sewing. 102 122 Medicinal wines. 124 214	" split, vulcanized, &c	140	207	nemp of Jucc		
Macaroni. 76 Maee 124 208 Machine, card clothing " spring for. Free 149 302 Machine, card clothing 110 150 Matrices 78 18 Machines, agricultural { 98 110 Meal, buckwheat 78 18 "bookbinders' 118 190 " oat 78 20 "accorn. 78 20 " oat 78 20 Machines, coal cutting, &c. Free 148 300 " oat 78 20 "accorn. 78 20 " oat " oat 78 20 "accorn. 78 20 " oat " oat 18 "accorn. 78 20 " oat " oat 18 "accorn. 78 20 " oat " oat " oat "accorn. 78 20 " oat " oat " oat "accorn. 78 20 " oat " oat " oat "accorn. 78 20 " oat " oat " oat "accorn. 78 20 " oat " oat " oat "accorn. 78 20 " oat <t< td=""><td>M</td><td></td><td></td><td>Mattocks</td><td></td><td></td></t<>	M			Mattocks		
Mace 124 208 Matrices 112 158 Machine, card clothing 110 150 Meal, buckwheat 78 18 Machines, agricultural { 98 110 "corn 78 18 " bookbinders' 118 190 "corn 78 18 " embossing 118 190 "corn 78 18 Machines, coal cutting, &c. Free 148 300 "corn 78 18 Machines, coal cutting, &c. Free 148 300 "corn 78 18 Machines, coal cutting, &c. Free 148 300 "corn 120 192 "mowing 98 112 "corn 120 192 192 "mowing 98 112 "corned 120 192 "corned 120 122 "moving 18 190 "N.E.S 120 192 "corned 102 122 "moving 18	Macaroni	76	14			
Machines, agricultural { 98 110 "corn	Mace			Matrices		
"" bookbinders" 118 190 "attach 78 20 "" embossing 118 190 "oil cake, cotton seed cake and palm nut cake 78 18 Machines, coal cutting, &c. Free 148 300 Meats 120 192 "mowing 98 112 "canned 120 192 192 "portable 102 122 "reserved 120 194 "printing 118 190 "reserved 120 194 "sewing 102 122 "reserved 120 194 "sewing 102 122 "reserved "reserved 122 144 "sewing	(" corn		
"" embossing 118 190 "" oil cake, cotton seed cake and palm nut cake 151 306 Machines, coal cutting, &c 148 300 Meats 120 192 "" mowing 98 112 "canned. 120 192 "" paper cutting 118 190 "N.E.S 120 192 "" other 102 122 "N.E.S 120 194 "" printing 118 190 "commemorative" 147 296 "" ruling 118 190 "won, as prizes				uamagen		
Machines, coal cutting, &c. Free folding. 148 300 meats palm nut cake Free folding. 151 306 meats "folding. 118 190 meats 120 192 "mowing. 98 112 meats 120 192 "portable. 102 122 meats 120 194 meats "portable. 102 122 meats 120 meats 194 meats "printing. 118 190 meats 190 meats 190 meats 194 meats "printing. 118 190 meats 190 meats 190 meats 190 meats "printing. 118 190 meats 190 meats 190 meats 190 meats "printing. 118 190 meats 190 meats<	DOURDINGERS			Oat	10	
"mowing 98 112 "canned 120 192 "paper cutting 118 190 "preserved 120 194 "portable 102 122 "N.E.S 120 194 "other 102 122 Medals, collections of Free 153 314 "printing 118 190 "commemorative 147 296 "ruling 118 190 Medicinal wines 124 214 "sewing 102 122 Medicines, proprietary 86 56 "threshers and separators 102 122 Mescal 124 212 "windmills 102 122 Melado 128 228 Machinery, mining Free 148 300 Melons 132 242 "ships 122 198 "aluminum 110 152 "ac 151 306 "arcicles for umbrellas, &c." 149 301 "ac 151 306	Machines, coal cutting, &c Free	148		palm nut cakeFree		
"a paper cutting" 118 190 "preserved. 120 194 "a portable 102 122 "N.E.S 120 194 "a vinding 118 190 "Medals, collections of. Free 153 314 "a printing 118 190 "commemorative 147 296 "a ruling 118 190 Medicinal wines. 124 214 "a sewing 102 122 Medicinal wines. 124 214 "a typewriting 102 122 Medalcons, proprietary 86 56 "windmills 102 122 Melado 128 228 Machinery, mining Free 148 300 Melous 128 228 Machinery, mining Free 148 300 Melous 132 242 Mackerel 90 72 "anchors Free 147 296 "a ships 122 198 "aluminum 110 152 Mackintosh clothing 98 106 "articles for umbrellas, &c." 149	" mowing			" canned		192
"" other 102 122 Medals, collections of. Free 153 314 "" printing. 118 190 "commemorative. "147 296 "" ruling. 118 190 Medicinal wines. 124 214 "sewing. 102 122 Medicinal wines. 124 214 "threshers and separators. 102 122 Medicines, proprietary. 86 56 "windmills. 102 124 Mescal. 124 212 Machinery, mining. Free 148 300 Melons. 128 228 Machinery, mining. Free 148 300 Metal, and manufactures of. 110 152 "" other. 102 124 "anchors. Free 147 296 Mackerel 90 72 "aluminum. 110 152 Mackintosh clothing. 98 106 "articles for umbrellas, &c" 149 301 Madder. Free 151 306	" paper cutting			" preserved		
" printing 118 190 " commemorative " 147 296 " ruling 118 190 " won, as prizes " 147 296 " ruling 118 190 Medicines, proprietary 86 56 " threshers and separators 102 122 " containing spirits 124 212 " typewriting 102 124 Mescal 124 212 " windmills 102 122 Melado 128 228 Machinery, mining Free 148 300 Melous 132 242 " smelting, &c 148 300 Metal, and manufactures of 110 152 " other 102 124 " aluminum 110 152 " ships 122 198 " aluminum 110 152 Mackerel 90 72 " articles for umbrellas, &c." 149 301 Madder Free 145 288 Babbit 110 154 Magazines " 151 306 " bismuth, natural Free 147 296	portable			Medals, collections of Free		
" ruling 118 190 Medicines, proprietary 124 214 " sewing 102 122 Medicines, proprietary 86 56 " threshers and separators 102 122 " containing spirits 124 212 " typewriting 102 124 Mescal 124 212 " windmills 102 122 Melado 128 228 Machinery, mining Free 148 300 Melous 132 242 " other 102 124 " anchors Free 147 296 " ships 122 198 " aluminum 110 152 Mackerel 90 72 " articles for umbrellas, &c." 149 301 Madder Free 145 288 " Babbit 110 154 Magazines " 151 306 " bismuth, natural Free 147 296	" printing	118		" commemorative "		
" sewing 102 122 Medicines, proprietary 86 30 " threshers and separators 102 122 " containing spirits 124 212 " typewriting 102 122 Mescal 124 212 Wachinery, mining Free 148 300 Melous 128 228 Machinery, mining Free 148 300 Metal, and manufactures of 110 152 242 " other 102 124 " anchors Free 147 296 " ships 122 198 " aluminum 110 152 Mackerel 90 72 " articles for umbrellas, &c." 149 301 Madder Free 145 288 " Babbit 110 154 Magazines " 151 306 " bismuth, natural Free 147 296	parts of			Medicinal wines		
"typewriting" 102 124 Mescal 124 212 "windmills" 102 122 Melado 128 228 Machinery, mining Free 148 300 Melous 132 242 "smelting, &c 148 300 Metal, and manufactures of 110 152 "other 102 124 "anchors Free 147 296 "akerel 90 72 "aluminum 110 152 Mackintosh clothing 98 106 "articles for umbrellas, &c 149 301 Madder Free 145 288 Babbit 110 154 Magazines "151 306 "bismuth, natural Free 147 296	" sewing	102	122	Medicines, proprietary		
"windmills 102 122 Melado 128 228 Machinery, mining Free 148 300 Melous 132 242 "smelting, &c 148 300 Metal, and manufactures of 110 152 "other 102 124 "anchors Free 147 296 "akexerel 90 72 "aluminum 110 152 Mackintosh clothing 98 106 "articles for umbrellas, &c." 149 301 Madder Free 145 288 Babbit 110 154 Magazines "151 306 "bismuth, natural Free 147 296	threshers and separatore	100				212
" smelting, &c 148 300 Metal, and manufactures of. 110 152 " other. 102 124 " anchors. Free 147 296 " ships. 122 198 " aluminum 110 152 Mackerel 90 72 " aluminum Free 147 296 Mackintosh clothing 98 106 " articles for umbrellas, &c. " 149 301 Madder Free 145 288 " Babbit 110 154 Magazines " 151 306 " bismuth, natural Free 147 296	" windmills	102	122	Melado		
"other." 102 122 128 "alteriors. 17ee 147 256 "ships. 122 198 "aluminum. 110 152 Mackerel. 90 72 "articlors. Free 147 296 Mackintosh clothing. 98 106 "articlors. "articlors. "147 296 Madder. Free 145 288 "Babbit. 110 154 Magazines. "151 306 "bismuth, natural. Free 147 296	Machinery, mining Free	148				152
Mackerel 90 72 " " " Free 147 296 Mackintosh clothing 98 106 " articles for umbrellas, &c. " 149 301 Madder Free 145 288 " Babbit 110 154 Magazines " 151 306 " bismuth, natural Free 147 296	" other	102	124	" anchors Free		
Mackintosh clothing 98 106 "articles for umbrellas, &c. "149 301 Madder Free 145 288 "Babbit 110 154 Magazines "151 306 "bismuth, natural Free 147 296	Ships			" "Free		
Magazines 151 306 bismuth, natural Free 147 296	Mackintosh clothing	98	106	" articles for umbrellas, &c. "	149	301
11108 0211103				" bismuth, naturalFree		296
	Magic lanterns	1			147	297

Articles.	Summary Statement.	General Statement.	Articles.	Summary Statement.	General Statement.
M	Page. part 1.	Page. part 2.	PI	Page. part 1.	Page, part 2.
Metal, britannia	110	154	Miscellaneous articles	153	312
" pigs and barsFree bronze statuettes	147 110	297 154	Mitts, all kindsFree	154	318 102
" " phosphor	110	156	Models of invention Free	153	315
" buckles	110	154	" for universities, &c"	154	315
" cages clasps, fasteners	110 110	154 154	Mohair cloth" yarns"	$\begin{array}{c c} 147 \\ 152 \end{array}$	295 305
" composition	110	154	Molasses	128	230
" " N.E.S	112	160	" under 35 degrees Free	150	305
" copper Free frames, &c	147 110	297 154	Morocco skins, tanned	108 86	146 54
" gas meters	110	156	Mosaic flooring	112	162
"German, &c	110	156	Moss, Iceland, &cFree	145	288
" lamp, lanterns, &c	110	156 156	Motors, electricFree	88 146	$\frac{62}{293}$
" lead Free	148	299	" ingots"	147	294
* matrices From	112 148	158 200	Mouldings, gilded, &c	132 132	248 248
" mining machineryFree " nickel anodes	110	158	" wood, plain Mowing machines	98	112
" plated ware	110	158	Mucilage	112	162
pewter, platina	$\frac{110}{112}$	158 160	Muffs, furFree	94 145	$\frac{96}{288}$
" pins	110	158	Muriate of potash	151	308
" plates, engraved	118	188	Mushroom spawn "	142	277
" screws" slide lights, &c	110	158	Music, printed	$\begin{array}{c} 76 \\ 112 \end{array}$	$\begin{array}{c c} 10 \\ \cdot 162 \end{array}$
steelFree		301	" brass band	112	162
" for manufactures " {	149	302	" cabinet organs	112	164
	112	158	" parts of organ	$\frac{112}{112}$	164 164
"stereotypes, electrotypes, &c		303	" pianofortes	112	164
" tagging "	150	304	" parts of	112	164
" tires, rough"	150 148	304 299	" other Free	$112 \\ 152$	164 310
" type	112	160	" cords for"	144	281
" wire	112 150	160 305	Muslins	84 141	$\begin{array}{c c} 48 \\ 272 \end{array}$
" yellowFree	150	305	Mustard cake	112	164
" zinc"	150	305	" French liquid	112	166
Metals, ores of	138 110	264 156	" ground, &c	$\frac{112}{142}$	$\frac{164}{276}$
Methyl alcohol.	124	210	Mutton	120	192
Mexican fibreFree		274	Nail rods	104	130
Mill board. "feed.	116	178	Nails, brass	$\begin{array}{c} 76 \\ 82 \end{array}$	12 36
Mills, fanning	102	122	" composition	102	124
" planing	102	122 122	" cut	$\frac{102}{102}$	$\frac{124}{124}$
Mills, wind	102	122	"iron wire	102	124
" for engraving Free		278	" rods	104	130
Milk food	86	160	" sheathing wire	$\frac{102}{102}$	$124 \\ 124$
Militia, articles for CanadianFree	153	313	" wrought or pressed	102	124
Millinery, N.O.P	90	68	Naphtha	114	166
Minerals Free Mineral substances, N.O.P	138	263 160	" wood Free	$\frac{124}{153}$	$\frac{210}{313}$
" and bituminous substances	112	162	Neat's-foot oil	114	166
" asbestus, not crude black lead	112 112	160 160	Needles, all kinds	106	138
" plumbago	112	162	Nettings, cottonFree	$\begin{array}{c c} 152 \\ 84 \end{array}$	310 48
" waters	112	162	" iron or steel	106	134
" " natural Free Mineralogical specimens "	138 138	363	Nets for fisheriesFree	84 146	48 293
Mineral paints	114	174	Nets, lawn tennis	130	240
Mining machineryFree	148	300	NewspapersFree	151	306

	Summary Statement.	al nt.		pt.	nt.
	ma	General		nar	General
Articles.	lmi te	te le	Articles.	nu gen	ten
	Ste	General		Summary Statement.	General Statement
		- 02		32 32	
	D	D		7	70
X	Page,		0	Page,	
	-	part 2.	0.77	part 1.	
Nickel Free		263	Oils, neat's-foot	114	166
" anodes plated goods	110 110	158 158	" olive olive for manufactures Free	114	168 306
" silver, not plated	110	156	" of roses"	145	288
" blocks brass, sheets. Free		301	" palm "	151	306
Nitrate of lead	148	299	" petroleum	114	166
" soda	145	290	" products of	114	166
Nitre, spirits of	124	214 104	crude	$\frac{114}{124}$	$\frac{166}{208}$
Nitro Free		306	" potato	114	166
Non-enumerated articles	130	240	" rosin Free	152	309
Notches for umbrellasFree		301	" seal "	139	266
Notes, promissory, forms for	74	8	" sesame seed	114	168
NutgallsFree	145	288	" the products of lignite	114	166
Nutnegs Nuts, Brazil.	124 94	208	02102011111111	114 92	166 78
" crudeFree		292	" spermaceti " vegetable "	114	168
" pecans, &c	90	90	" other, N.E.S.	114	170
" all other	90	90	" whale	92	78
" ivoryFree	140	267	OilcakeFree		306
Nux vomica beans, crude "	144	285	" meal "	151	306
0			Oilcloth, in the piece, &c	114 114	170 170
•			" table, shelf	114	170
Oak Free	140	267	Oleographs	76	10
" bark " extract of "	145	288	auverusing	76	10
" extract of"	145	287	OleostearineFree	141	271
Oakum Free	147	294 18	Opium, crude	86 86	54 56
Oats	78	18	Optical instruments	114	170
Ochres	114	174	Oranges	94	92
" ochrey earths	114	174	Orange mineral	114	174
Odours, preserved	118	188	Organs, cabinet	112	164
Offal, fishFree Office furniture	139	265 96	" pipe " parts of	112 112	164 164
Oils	114	166	Organzine, silk	122	202
" aniline, crudeFree	144	284	OresFree		264
" animal	114	166	Ornaments, bead	88	64
" carbolic or heavyFree	151	306	bronze &c	110	154
castor	114	166 166	" composition, &c Free	88 145	$\frac{64}{287}$
" coalFree		306	" unmanufacturedFree	142	275
" cod liver	92	78	Ostrich feathers dressed	88	66
" cotton seed	114	166	Ottar of roses Free	145	288
" for manufacture of annotoFree		306	Overcoatings	134	252
essential	114	170 174	Oysters, canned	90	74 74
" fish cod	92	78	" prepared or preserved		74
" finish" fish, cod" fish cod, N.E.SFree	139	266	" prepared or preserved preserved, N.E.S	90	74
" fish, oil, all other	92	80	" shelled, in bulk	90	74
" Garaged "Free	139	266	Oxalic acidFree	144	283
" flaxseed for factories	114	168	Oxides free	114	$\frac{174}{282}$
" from Newfoundland, &cFree		266	" of copper	144	282
" fuel and gas	114	166	" manganese	144	288
" fusel	124	208			
hair	116	182	P		
mumaumg	114	166 166	Packages	114	172
" kerosene" lard	114	166	rackages Free		306
" linseed		168	" fish	92	80
" lubricating, less than 25c. gall	114	168	" post office	118	188
" other		170	Packing, mats and matting	92	106
" mineral naphtha	114	$\begin{vmatrix} 166 \\ 166 \end{vmatrix}$	Pads, hair brush Free	146 116	293 180
парпина	114	1 100	Pads, paper	110	100

Articles.	Summary Statement.	General Statement.	Articles.	Summary Statement.	General Statement.
P	Page, part 1.	Page, part 2.	P	Page, part 1.	Page part 2
Pads, papeteries	116	180	Paper, writing	116	180
" stair	$\begin{array}{c c} 92 \\ 76 \end{array}$	80	Papers, literary Free	116 153	182 306
Pails	132	248	Papeteries	116	180
Paintings	76	10	Paraffine wax	116	182
" of Canadian artistsFree copies from old masters. "	153 153	315	" " candles	$\begin{array}{c} 78 \\ 130 \end{array}$	$\frac{24}{240}$
Paints and colours	114	172	" articles forFree	149	301
" anti corrosive, &c	116 143	176 278	" sticks Paris green	134 116	250
" brocade and bronze powder	114	172	" white Free		$\begin{vmatrix} 176 \\ 265 \end{vmatrix}$
" colours, dry, N.E.S	114	174	Parcels, express	88	62
" dry white, &c" " fireproof	114	174 176	Passover bread Free	118 153	188 315
" gold liquid	114	174	Pasteboard	116	178
" ground in oil, &c	114	174	Pastes, toilet	116	182
" ground in spirits, &c " ground in varnish, &c	116 114	176 174	Patent leather	108	146 158
" ivory blackFree	147	295	Peach trees	142	276
" lampblack" " N.E.S"	147 116	295 176	Peaches	$\frac{94}{122}$	94
" ochres, &c	114	174	Pear trees	142	$\frac{208}{276}$
" oxides, &c	114	174	Pearl, ashFree		277
" paris green " pulped or ground	116 114	176 174	" nother of " Peanuts	139 94	268 90
" ready mixed	114	174	Pease	78	18
" putty Free	$\frac{116}{143}$	$\begin{array}{ c c }\hline 176 \\ 278 \end{array}$	Pecans	94	90
" satin white Free " zine, white	114	174	Pedometers	86 141	$\frac{50}{272}$
Palms Free	142	274	Pencils, lead	116	182
" leaf, unmanufactured " " nut cake"	142 151	275 306	" slate	$\frac{122}{106}$	206 136
Palm. nut meal "	151	305	Pens, penholders, &c	116	182
Palm oil "	151	306	Perfumed preparations	116	182
Pamphlets, advertising.,	76 74	10 8	" spirits Perfumery, non-alcoholic	124 116	$\frac{214}{182}$
Paper and manufactures of	116	176	Periodicals, illustrated, advertising	74	10
" albumenized bags or sacks, &c	116 116	176 176	Persimmon sawdust Free	76	900
" boxed	116	180	Persis or extract of archill Free	140 145	269 288
" calendered	116	176	Petroleum, refined	114	166
" cardboard, &c" cards for playing	116 116	178 176	" crude	114 112	166 160
" cutters	118	190	Pheasants Free	141	271
" envelopes	$\frac{116}{120}$	178 196	Phials, glass	96	96
" for cartridgesFree	146	294	Philosophical instruments Free	114 151	$\frac{170}{307}$
" hangings or wall paper	116	178	Phosphate (fertilizer) "	138	264
" hemp for shot shellsFree insides of album"	$\begin{array}{c} 146 \\ 143 \end{array}$	294 277	Phosphorus. Phosphor bronze.	$\begin{array}{c c} 145 \\ 110 \end{array}$	289 156
" leatherboard, &c	116	178	Photographs	76	100
" mill board note and writing	116 116	178 180	not for saleFree		307
" pads	116	180	'' frames Photographic dry plates	116 116	$\frac{184}{182}$
" "Free			instruments	114	170
" papeteries	116 116	180 176	Pianofortes	112	164
" printing	116	180	Pickets and palings Free	112 140	164 184
" ruled, bordered and boxed	116	180	Pickles in bottles, jars, &c	116	184
" sand, glass, &c strawboard, &c	120 116	196 180	'' in bulk, &c	116	138
" tarred	116	178	Pictorial show cards	$\begin{bmatrix} 106 \\ 76 \end{bmatrix}$	138 10
" not tarred	116	178	Pictures	76	10
" union collar cloth " wrapping	116 116	178 180	" advertising	76	10
11—ii—34	220	200		116	184

Pigi rron						
P		t v	it.		ندح	ئد
P		en	ra		ar	ra]
P	Articles.	in or	ne	Articles.	E E	ee m
P		ate	atte		ate	ate
Page, Page		Str	St		Sta	Str
Port Port						
Port Port	-	Page.	Page.	_	Page.	Page
Pigr 1900 1902 1202 1203 1204 1205	P			P		part 2.
Fig. Price	Discour Francisco			Pork harvelled		
Pine apples						
Pine pitch						$\frac{2}{2}$
Pine pitch						28
Pipe mounts. 130 238 Pipe mounts. 130 238 Pipe mounts. 130 238 Pipes, cast iron 100 116 Potash Free 153 314 Potage stamps, collection Free 153 314 Potage stamps, collection Free 153 314 Potage stamps, collection Free 153 314 Potash Free 154 236 Bigs, tobacco 130 238 Pipes, t	Pine pitch					188
Pipes cast iron	Pins, N.O.P	110	158			8
Pipes, tobacco				Postage stamps, collection Free	153	314
Pripes, tobacco						308
Piques, cotton				Dicarbonate of		
Free 140 266 " chlorate of, ground only." 151 308 308 309				Dictironnate of Free		
## Burgundy	Pitch wine					
" Burgundy "145 286 " muriate of "151 308 " ocal Free 144 267 " prines, wood "151 307 " pine tar. "151 307 " tat. 151 307 Plants. "142 275 Plants. "142 275 Plants. "142 275 Pouches, tobacco. 133 248 Plants, straw, grass, Toscan, &c. "151 308 Pouches, tobacco. 130 238 Plants, straw, grass, Toscan, &c. "151 308 Pouches, tobacco. 130 238 Plants, straw, grass, Toscan, &c. "151 308 Pouches, tobacco. 130 238 Plants and trees 140 268 Poucher, baking 96 104 Plates and trees 118 186 "bronze, &c. 114 172 " terne 100 116 116 182 "cotohand other 116 182 " terne 100 116 116 182 </td <td>bone crude</td> <td></td> <td></td> <td>Cindrate on, ground only</td> <td></td> <td></td>	bone crude			Cindrate on, ground only		
"" coal" Free 144 281 " prine, wood " 145 286 "" pine tar " 151 307 " sweet 132 242 " tar " 151 307 " sweet 132 242 Plantatins " 142 275 Plants, building 151 308 Powches, tobacco 130 238 Plants, stravy, grass, Tuscan, &c. " 160 70 10 Powder, gun, rife and sporting 96 100 100 Powder, gun, rife and sporting 96 100 Powder, gun, rife and sporting 96 100 Powder, gun, rife and sporting 96 100 " basting and mining 96 100 " basting and mining 96 100 " bronze, &c. 114 172 " bronze, &c. 114 <t< td=""><td>" Burgundy. "</td><td></td><td></td><td></td><td></td><td>308</td></t<>	" Burgundy. "					308
" pine, wood " 149 267 Potasisum, cyanide of " 145 288 " tar. " 151 307 " sweet 132 242 " tar. " 151 307 " sweet 132 242 Plants, straw, grass, Tuscan, &c. 151 308 Powches, tobacco. 130 238 Plants, building. 76 10 Powder, gun, rifle and sporting 96 104 Planks, sawn, not shaped Free 140 208 Powder, gun, rifle and sporting 96 104 Plants and trees 118 184 Powder, gun, rifle and sporting 96 104 Plaster of Paris, calcined 118 186 " bronze, &c 114 172 228 Plate communion Free 144 282 " tooth and other 116 182 " gradas 96 102 14 172 2208 Plated ware 96 102 14 172 172 18 190 192 194 194	46 coal Free			" prussiate of"		308
" pine tar." 151 397 Potatoes	" pine, wood "			Potassium, cyanide of		286
Plantains. 142 275 Plaits, straw, grass, Tuscan, &c. 151 308 Plans, building. 76 100 Planks, sawn, not shaped Free 140 267 Plank and deals 140 268 Plans and trees 118 184 Plaster of Paris, calcined 118 188 Plaster of Paris, calcined 118 188 Powders, baking 74 44 472 48 Plaster of Paris, calcined 118 188 Powders, baking 74 44 472 48 Plaster of Paris, calcined 118 188 Powders, baking 74 44 472 48 Plaster of Paris, calcined 118 188 Powders, baking 74 44 472 48 Prayer books Free 143 282 Prayer books Free 143 282 Prayer books Free 143 282 Prayer books Free 143 188 Preserves 118 188 Preserves 118 188 Preserves 118 188 Preserves 118 189 Preserves 118 Preserves 118 Preser	" pine tar "			Potatoes		242
Plaits, straw, grass, Tuscan, &c. 151 308 Plaits, straw, grass, Tuscan, &c. 151 308 Plants, building. 76 10 100 104	ball					242
Plans, building. Free 140 268 Powder, gun, rifle and sporting 96 104 Planks, sawn, not shaped Free 140 268 Plank and deals. " 140 268 Plank and deals. " 140 268 Plank and trees. 118 184 Plaster of Paris, calcined 118 186 " ground 118 188 " soap 122 208 Plate communion. Free 141 282 Free 142 282 Free 143 279 Precious stones. 118 180 Free 143 279 Precious stones. 118 180 Free 143 279 Precious stones. 118 180 Free 138 264 Preparations, anatomical. " in the rough Free 138 264 Preserves. 108 142 Preserves. 108 142 Preserves. 108 142 Preserves. 108 142 Primes for shot shells. Free 147 296 Primes for shot shells. Free 147 296 Primes for shot shells. Free 147	Flamounis			Pouches, tobacco		
Planks, sawn, not shaped Free 140 267 "blasting and mining 96 104 Plants and trees 118 184 "ground 118 184 Plaster of Paris, calcined 118 188 "bronze, &c. 114 172 Plate communion Free 144 282 "tooth and other 114 172 "glass 96 100 116 "bronze, &c. 114 172 "terne 100 116 "bronze, &c. 114 172 "terne 100 116 "bronze, &c. 114 172 "terne 100 116 "bronze, &c. 118 189 Plated ware 96 102 "cond of the preparations of the preparations, and the preparations, anatomical. 118 190 Plated ware 100 116 "cond of the preparations, anatomical. "18 190 "degraved. 118 188 "preserves. preserves. preserves. 118 190 "dorshi	Tiants, straw, grass, Tuscan, cc			Poultry and gaine		
Plank and deals						
Plants and trees						
Plaster of Paris, calcined				Powders haking		
Plate communion				bronze. &c		
Plate communion				" soap		208
"terne 100 116 Precious stones 118 190 Plated ware 96 102 "initations of 118 190 Plates, Canada 100 116 "inthe rough Free 138 264 "engraverd 118 188 188 "engravers 108 142 "engravers 118 188 Preserves 108 142 "for agricultural implements 102 124 Presses, printing 118 199 "photographic, dry 118 182 Prince lists 76 10 "plough 102 124 Primers for shot shells Free 146 294 "steel 104 128 Printed matter 76 10 Plates, stove 104 128 Printed matter 76 10 Platinum sheets, wire Free 149 300 Provisions, N.E.S 118 190 Playing cards 116 176 Prownicatory Provisions, N.E.S		144	282	" tooth and other	116	182
Plated ware				Prayer booksFree		279
Plates, Canada.	001110					
"engraved 118 188 Preparations, anatomical. "153 312 "engravers' 118 188 Preserves. 108 142 "for agricultural implements. 102 124 Preserves. 108 142 "for ships Free 148 299 "lithographic 118 189 "photographic, dry 118 182 Price lists 76 10 "plough. 102 124 Primers for shot shells Free 146 294 "steel 104 128 Printed matter. 74 8 Plates, stove. 104 123 Printes or shot shells Free 146 294 "other 104 123 Printed matter. 74 8 Plateinum sheets, wire. Free 149 20 Printed matter. 74 8 Platinum sheets, wire. Free 149 300 Prures won in competition Free 147 20 Plusing cards. 11						
"engravers" 118 188 Preserves. 108 142 "for agricultural implements. 102 124 Presses, printing 118 199 "plotographic, dry 118 182 Printed matter 76 10 150 "plough. 102 124 Primers for shot shells Free 146 294 "arilway. 102 126 Printed matter. 74 8 "steel 104 128 Printed matter. 76 10 Plates, stove. 104 130 Prizes won in competition Free 147 296 "other 104 120 Proprietary medicines 86 56 Platinum sheets, wire. Free 149 300 Prunela Free 151 308 "retorts, pans, &c. 149 300 Prunes, dried 94 88 Playing cards. 116 176 Pulpulae 94 88 Plumbago. 112 162 Pulpulae 124 210 <tr< td=""><td>flates, Canada</td><td></td><td></td><td>in the loughFree</td><td></td><td></td></tr<>	flates, Canada			in the loughFree		
"for agricultural implements." 102 124 Presses, printing. 118 190 "for ships." Free 148 299 "ithographic. 110 150 "photographic, dry. 118 182 Price lists. 76 10 "plough. 102 124 Primers for shot shells. Free 146 294 "ralway. 102 126 Primers for shot shells. Free 146 294 "asteel. 104 128 Printed matter. 74 74 74 Platina. 104 120 Printed matter. 76 10 Platina. 104 120 Privited matter. 76 10 Platina. 112 160 Provisions, N.E.S. 118 190 Platina. 112 160 Provisions, N.E.S. 118 190 Platina. Free 149 300 Prunes, dried. 94 88 Playing cards. 116 176 Provisions	" engravers'					
" for ships Free 148 299 " lithographic 110 150 " plough 102 124 Price lists 76 10 " railway 102 126 Primers for shot shells Free 146 294 " steel 104 128 Printed matter 74 8 Plates, stove 104 120 Prizes won in competition Free 147 296 Platina 112 160 Provisions, N.E.S 118 190 Platina 112 160 Provisions, N.E.S 118 190 Platina 112 160 Provisions, N.E.S 118 190 Platinum sheets, wire Free 149 300 Provisions, N.E.S 118 190 Playing cards 116 176 Provisions, N.E.S 118 190 Plumbago 112 162 Prunella 57 143 279 Plumbago 112 162 Pulp-wood 134 250 Plums, green 94 94 94 94						190
"plough. 102 124 Primers for shot shells Free 146 294 "railway. 102 126 Printed matter. 74 8 "steel 104 128 Printed matter. 74 8 Plates, stove. 104 130 Prizes won in competition Free 147 296 Platina 12 160 Provisions, N.E.S. 118 190 Platina Free 149 300 Provisions, N.E.S. 118 190 Playing cards. 116 176 Provisions, N.E.S. 118 190 Plumying cards. 116 176 Pall pulpue 124 210 "crucibles. Free 144 282 Pulpue	" for shipsFree			" lithographic	110	150
" railway. 102 124 " steel 104 128 Plates, stove. 104 130 " other 104 130 Platinum Free 104 120 Platinum sheets, wire. Free 149 300 Platinum sheets, wire. Free 149 300 Playing cards. 116 176 Proprietary medicines 86 56 Pluying cards. 116 176 Provisions, N.E.S. 118 190 Pluying cards. 116 176 Prunella. Free 143 279 Plumbago. 112 162 Pall que 124 210 " crucibles. Free 144 282 Pulyewood 134 250 Plums, green. 94 <t< td=""><td>photographic, dry</td><td></td><td></td><td>Price lists</td><td></td><td></td></t<>	photographic, dry			Price lists		
" steel 104 128 Prints 76 10 Plates, stove. 104 130 Prints 76 10 " other 104 120 Proprietion Free 147 296 Platina 112 160 Propriety medicines 86 56 56 Platinum sheets, wire. Free 149 300 Provisions, N.E.S. 118 190 Platinum sheets, wire. Free 149 300 Prunes, dried. 94 88 36 56 Playing cards. 116 176 Palm books Free 143 279 151 308 Ploughs, 98 114 Pulque 124 210 210 124 210 210 212 210 212 210 212 210 212 208 208 208 208 208 <t< td=""><td>plough</td><td></td><td></td><td>Primers for shot shells Free</td><td></td><td></td></t<>	plough			Primers for shot shells Free		
Plates, stove. 104 130 130 104 130 104 120 104 120 104 120 104 120 104 120 104 120 104 120 105	ranway					
"other 104 120 Proprietary medicines 86 56 Platina 112 160 Provisions, N.E.S. 118 190 Platinum sheets, wire. Free 149 300 Prunella Free 151 308 "retorts, pans, &c. "149 300 Prunella 56	Succi,					
Platina. 112 160 Provisions, N.E.S. 118 190 Platinum sheets, wire. Free 149 300 Prunes, dried. 94 88 Playing cards. 116 176 Prunes, dried. 94 88 Ploughs, 98 114 Pluque 124 210 Plumbago. 112 162 Pulp-wood 134 250 Plums, green. 94 94 Pulp-wood 138 263 Plums, green. 94 94 Pumps, brass. 76 12 Plush, cotton 84 48 "silk 122 204 "hatters' Free 146 294 Purses 18 18 Pocket books 118 188 "frames, &c., clasps for 110 154 Polish for knives, &c. 118 188 "frames, &c., clasps for 110 154 Pollock 90 70 Quils Tree 147 294 Pomades </td <td></td> <td></td> <td></td> <td>Proprietary medicines</td> <td></td> <td></td>				Proprietary medicines		
Platinum sheets, wire. Free retorts, pans, &c. 149 sequence of retorts, pans, &c. 149 sequence of retorts, pans, &c. 149 sequence of retorts, pans, &c. 149 sequence of retorts, pans, &c. 149 sequence of retorts, pans, &c. 149 sequence of retorts, pans, &c. 149 sequence of retorts, pans, &c. 149 sequence of retorts, pans, &c. 149 sequence of retorts, pans, &c. 149 sequence of retorts, pans, &c. 149 sequence of retorts, pans, &c. 149 sequence of retorts, pans, &c. 149 sequence of retorts, pans, &c. 140 sequence of retorts, pans, &c. 140 sequence of retorts, pans, &c. 142 sequence of retorts, pans, &c. 142 sequence of retorts, pans, &c. 142 sequence of retorts, pans, &c. 142 sequence of retorts, pans, &c. 142 sequence of retorts, pans, &c. 142 sequence of retorts, pans, &c. 142 sequence of retorts, pans, &c. 144 sequence of retorts, pans, &c. 142 sequence of retorts, pans, &c. 142 sequence of retorts, pans, &c. 142 sequence of retorts, pans, &c. 143 sequence of retorts, pans, &c. 144 sequence of retorts, pans, &c. 144 sequence of retorts, pans, &c. 142 sequence of retorts, pans, &c. 143 sequence of retorts, pans, &c. 144 sequence of retorts, pans, &c. 144 sequence of retorts, pans, &c. 145 sequence of retorts, pans, &c. 145 sequence of retorts, pans, &c. 145 sequence of retorts, pans, &c. 147 sequence of retorts, pans, &c. 147 sequence of re				Provisions, N.E.S.		
"retorts, pans, &c." 149 300 Prunes, dried. 94 88 Playing cards. 116 176 Psalm books Free 143 279 Plumbago. 112 162 Pulp-wood 134 250 "crucibles. Free 144 282 Pulp-wood 134 250 Plums, green. 94 94 Pulp-wood Free 138 263 Plums, green. 94 94 Pumps, brass. 76 12 Plush, cotton 84 48 "iron 102 126 "silk 122 204 "mining Free 148 300 Pocket books 118 188 Purses 118 188 "knives 106 136 Putty 110 154 Pollock 90 74 Putty 4 4 "dry, for polishing Free 147 294 Pollock 90 7 Quails Free	Platinum sheets, wireFree			Prunella Free		
Ploughs, 98 114 Pluque 124 210 Pulque 214 220 Pulque 124 250 Pulque 125 Pulque 124 250 Pulque 125 Pulque 125 Pulque 126 Pulque 124 250 Pulque 126 Pulque 127 Pulque 128 P	" retorts, pans, &c "			Prunes, dried		
Plumbago 112 162 Pulp-wood 134 250 " crucibles Free 144 282 "mining 5 122 208 Plums, green 94 <td< td=""><td>Playing cards</td><td></td><td></td><td></td><td></td><td></td></td<>	Playing cards					
" crucibles Free 144 282 Pumice soap 122 208 " manufactures of 112 162 " Free 138 263 Plums, green. 94 94 " stone " 138 263 Plum trees Free 142 276 Pumps, brass. 76 12 Plush, cotton 84 48 " iron 102 126 " silk 122 204 " mining Free 148 300 " hatters' Free 146 294 Purses 118 188 Pocket books 118 188 " frames, &c., clasps for 110 154 Polish for knives, &c 118 188 " dry, for polishing Free 147 294 Pollock 90 70 Quilla Qualls Free 147 295 Pomades 118 188 Qualls Free 141 271 Pomegranates Free 142 275						
"manufactures of Plums, green. 112 162 162 176 188 263 Plum trees. Free 142 276 142 276 Plush, cotton 84 48 176 188 263 "silk. 122 204 186 188 188 "hatters' Free 146 294 188 188 Pocket books 118 188 188 188 188 188 188 188 188 188	Flumbago					
Plums, green. 94	" manufactures of					
Plum trees. Free Plush, cotton 84 48 48 48 48 48 48 48 48 48 48 48 48 4	manutacontes of ,			" stone		
Plush, cotton 84 48 "iron 102 126 "silk 122 204 "mining Free 148 300 "hatters' Free 146 294 Purses 118 188 Pocket books 118 188 "frames, &c., clasps for 110 154 Polish for knives, &c 118 188 "dry, for polishing Free 147 295 Pollock 90 70 Qualis Free 147 295 Pomades 118 188 Quails Free 141 271 Pomegranates Free 142 275 Quicksilver "145 289 Popcorn 128 230 Quills "145 289				Pumps, brass,		
"silk 122 204 "mining Free 148 300 "hatters' Free 146 294 Purses 118 188 Pocket books 118 188 "frames, &c., clasps for 110 154 Polish for knives, &c 118 188 "dry, for polishing Free 147 295 Polick 90 70 Qualls Free 147 295 Pomades 118 188 Quarts Free 141 271 Pomegranates Free 142 275 Quicksilver "145 289 Popcorn 128 230 Quills 120 194	Plush, cotton			" iron		
Pocket books	" silk	122		" miningFree	148	300
"knives 106 136 Putty 116 176 Polish for knives, &c. 118 188 "dry, for polishing. Free 147 295 Pollock. 90 70 Quails Free 141 271 Pomades. 118 188 Quails Free 141 271 Pomegranates Free 142 275 Quicksilver. "145 289 Popcorn 128 230 Quills 120 194				Purses		
Polish for knives, &c.				traines, e.c., clasps tot		
" for glass or granite Free Pollock 147 90 70 70 70 70 70 70 70 70 70 70 70 70 70						
Pollock. 90 70 " Free 139 265 Pomades. 118 188 Quails Free 141 271 Pomatums. 116 182 Quartz, crytallized " 138 264 Pomegranates. Free 142 275 Quicksilver " 145 289 Popcorn 128 230 Quills 120 194	for glass or granita	147		dry, for ponsning Free	147	290
"Free Pomades Free Isl 265 Quails Free Isl 27 Pomatums. 116 182 Quartz, crytallized. " 138 264 Pomegranates Free Isl 275 Quicksilver. " 145 289 Popcorn 128 230 Quills Quills 120 194	Pollock Pollock	90		. 0		
Pomades. 118 188 Quails Free 141 271 Pomatums. 116 182 Quartz, crytallized. " 138 264 Pomegranates. Free 142 275 Quicksilver. " 145 289 Popcorn. 128 230 Quills. 120 194						
Pomatums. 116 182 Quartz, crytallized. " 138 264 Pomegranates. Free 142 275 Quicksilver. " 145 289 Popcorn. 128 230 Quills. 120 194				Quails Free	141	271
Pomegranates Free 142 275 Quicksilver " 145 289 Popcorn 128 230 Quills " 120 194	Pomatums	116	182	Quartz, crytallized "		264
	PomegranatesFree	142				
Free 141 2/3	Popcorn					
	Forcelain ware	1 88	00 1	I Free	141	213

Articles.	Summary Statement.	General Statement	Articles.	Summary Statement.	General
Q	Page, part 1.		• R	Page, part 1.	
Quilts, cotton	84	44	RosinFree		30
" linen	$\frac{92}{94}$	82 94	" oil. Rounds, iron	152 100	30
Quinces	145	289	Rubber, belting, &c	98	10
Juoins	112	160	" boots and shoes	98	10
R			" clothing Free	98 152	30
-			" fillets "	146	29
Rags and wasteFree	$\frac{151}{132}$	308 248	heads, for whips "	152 98	31
Rakes, hayhorse	98	112	" hose packing, mats, &c	98	10
" N.E.S	110	114	" other manufactures of	98	10
Rails	102 149	126 301	" re-covered Free	152 152	30
"Free Railway bars, iron or steel	102	126	" substitute " thread "	152	30
Railway cars	80	26	" waste "	152	30
" " parts of	80	$\begin{vmatrix} 26 \\ 267 \end{vmatrix}$	Rugs, door and carriage	110	15
tailroad tiesFree	94	88	Rulers	120 116	18
Rape seed Free	142	276	Ruling machines	118	19
lasps	106	140	Rum	124	2
Aspberries	194 78	24	" bay shrub	$\frac{124}{124}$	2:
" unmanufactured Free	142	273	Runners for umbrellasFree	149	30
eapers	100	114	Rye	78	
Red cedarFree "leadFree	140 114	268 174	" flour	78	
" liquor Free	151	309	S		
Registers, cash	80	28	G 1	100	-
Redwood	140 142	$\begin{array}{ c c c }\hline 268 \\ 273 \end{array}$	Saccharine	128 147	23
" for whips "	152	310	Saddlery	108	14
" unmanufactured "	142	273	SafflowerFree	145	28
Regalias and badgesFree	120 141	194 273	Saffron. "	145 145	28 28
Resin or rosin	151	309	" cake "	145	28
gum, crude	145	292	" extract of"	145	2:
Chizomes	142	$\begin{bmatrix} 274 \\ 287 \end{bmatrix}$	Safes, iron	104 104	1:
Ribbons, silk	123	202	Sago flour	76	1
Ribbons, N.E.S.	120	194	Sails for boats and ships, &c	120	19
Ribs, brass or iron, for umbrellas.Free	149 76	301	Sail boats	74 92	8
Rice flour	76	16	Sal ammoniac Free	145	2
" uncleaned	76 106	136	" soda "	145	2
Rifles		301	Salmon, fresh	90	
livets, brass	76	12	" pickled	90	,
" copper " iron or steel	82 106	36 134	" smoked	90	90
Road-scrapers	80	26	" canned"	139 139	26
lockingham ware	88	58	" pickled"	139	26
cods, fishingFree	132 147	246 297	Salt cake" coarse, N.E.S	152	, 31
" rolled iron	104	130	" from U. K., or for fisheries. Free		$\frac{19}{26}$
" iron or steel	104	130	" fine, in bulk	120	S 42
" rolled steel round wire Free Rollers, copper	148 148	298 298	" in bags, barrels, &c	120 ú	
Rose bushes	118	186	Salts, animeFree	144 ₀	
RosewoodFree	140	268	" German fertilizers "	145	
Roses, ottar or attar of "	145	288	" of zinc. " " quinine. "	146	29
oil of	145 122	288 204	Saltpetre	145	28
Roots, medicinalFree	145	287	Sand.	138	26
" crude Free	146	292		140	20

Articles.	Summary Statement.	General Statement.	Articles.	Summary Statement.	General Statement.
· s	Page, part 1.	Page, part 2.	s s	Page, part 1.	Page.
Sandarac gumFree		287	ShaddocksFree	142	275
Sand-paper	120	196	Shale, products of	114	166
SandstoneFree	$126 \\ 145$	224	Shams Shawls, cotton	86	50 46
Sappolio	122	208	" silk	122	202
Sardines, in oil	92	76	" woollen	134	254
" other Free	92 145	76 287	Sheep Free	74	269
Satchels	130	240	" improvement of stockFree skins, tanned	140 108	144
Satinwood, sawdust ofFree	140	269	Sheets, cotton	84	42
Sauces	120	196	" and sheetings, linen	92	82
Sausage casingsFree	120 140	$\begin{vmatrix} 198 \\ 269 \end{vmatrix}$	Sheeting, rubber	$\begin{array}{c c} 98 \\ 104 \end{array}$	106 130
Saw-mills, portable	102	122	" for shipsFree	148	299
Saws, steel forFree		301	Shellac"	145	287
SawsScales	106 104	140 128	Shells, fancy manufactures	88 139	$\frac{66}{265}$
Scenery, &c., theatrical	84	38	Shingles	140	268
Schiedam and schnapps	124	210	Ships, hull, rigging, &c	122	198
School articlesFree		316	repairs on	122	198
Scissors, castings for "	152 100	311	" beams, sheets, plates, &c Free manufactured articles for "	148 148	299 299
Scrap iron, castwrought	106	136	" stores" "	153	313
Scrapers	80	26	"rigging timber, N.O.P. forFree	106	134
Scrap steel from vessels wrecked. Free	106 148	$\frac{136}{298}$	"timber, N.O.P. forFree	140	$\frac{268}{305}$
Screens	106	134	" wire rigging for " Shirt waists, cotton	150 84	44
Screws, N.O.P.	110	158	Shirts, cotton	84	42
" "wood screws"	104	128	" linen	92	84
Scrims, cotton	84 100	48 114	" woollen	134 136	$\frac{254}{258}$
Sea grassFree		295	Shoe blacking	74	4
" weed"	147.	295	Shoe shanks, steel for Free	149	302
Seeds, aromatic, crude, viz.:— Anise starFree	152	309	Shoes, india-rubber and gutta percha. "leather	98 108	106 148
Caraway and coriander "	152	309	" other	76	12
Cummin and cardamon "	152	309	" horse, mule and ox	100	120
Fennel and fenugreek"	152 120	309	Show cases	132	248
Seeds for agricultural purposes Seeds beet Free		198 276	Show cards, pictorial	76 120	$\frac{10}{192}$
" carrotFree		276	Shovel blanks	100	114
" flax"	142	276	" handlesFree	139	267
" fruits and stem" garden, field and other	146 120	292 198	Shovels	100 118	114 186
" in small parcels	120	198	Sickles.	100	114
" mustard Free	142	276	Sides, meat	120	192
mangord	142 142	$\frac{276}{276}$	Signs, and letters for	$\begin{array}{c c} 114 \\ 122 \end{array}$	$\frac{174}{198}$
" turnip" rape, sowing"	142	276	Silex. Free	138	264
Seines for fisheries	146	293	Silk cocoons"	141	273
Senate, articles for	153	312	" and manufactures of	122	200
Senegal gum	145 102	287 122	" blouses, waists, &c	$\frac{122}{122}$	$\frac{200}{200}$
Separators		299	" drawers	122	204
" mining "	148	300	" handkerchiefs	122	200
Serges	134	256	11a 08	98	$\frac{108}{200}$
Serums Free Sesame oil	114	168	" hosiery " in the gum or spun	122	202
Settlers' effectsFree	153	315	" manufactures, N.E.S	122	204
Sewer pipes	78	20	" oil cloth Free	114	170
Sewing machines	102 149	122 301	" raw	$\begin{array}{c c} 141 \\ 122 \end{array}$	$\frac{273}{202}$
Shades, gas-light, lamp, &c., glass	96	98	" sewing and embroidery	122	202
metal	110	156	shawls	122	202
" window	1 132	246	shirts	122	202

0

	1	1 .			
	25	17		1. J.	- t
	E E	General		E 5	General
Antiolog	8 8	en	Articles.	en	ne
Articles.	at a	at a	Articles.	ate	TH C
	Summary Statement.	General		Summary Statement.	7
6	Page,	Page,	2	Page,	Pag
S		part 2.	S	part 1.	
Silk socks and stockings	122	204	Soda chloride and stannate of Free	145	29
" spun Free		273	" nitrate of "	145	29
"twist	1 -00	202	" nitrite of "	145	29
" undershirts	122	204	" sulphate of, crude "	152	31
" velvets and plush	122	204	" sal "	145	29
" waste Free	141	273	" silicate of "	145	29
Silver bullion, bars, sheets, &c "	154	317	" stannate of "	146	29
" coin, except U.S "	154	317	Sodium, sulphide of "	146	29
" German, &c., in bars, sheets &c	149	301	Soy	120	19
" manufactures of	110	156	Spades	100	11
" leaf	96	102	Spanish cedarFree	140	26
" manufactures		104	Spar, ornaments of	88	6
" nickel		156	Sparkling wine	126	22
" sweepingsFree	146	293	Specimens, for universities, &cFree	154	31
" tubing for mf of silverw're "	152	311	Spectacles	114	17
" ware "	96	104	" parts of	114	17
isal twine"	143	278	SpelterFree	150	30
Sizing cream	78	22	Spermaceti oil	92	7
" enamel	78	22	Spiegeleisen	- 1 - 1 - 1	12
kates	104	130	Spices	124	20
" steel for Free	149	302	" ginger and spices unground	124	20
keletons	153	312	ground	124	20
kelp iron	104	130	preserved	124	20
skins, all kinds, undressed Free	141	272	nutniego and mace	124	20
Dirus, &c	153	314	Spikes, composition	102	12
dry, samed or prekied	141	272	" cut	102	12
RSH	139	265	" wrought and pressed	102	12
for gold-beaters	146	293	Spiræa Free	142	27
rut, not dressed	141	271	Spirits and wines	124	20
oktus, marine animais	139	265	Spirit, arrack or palm	124	21
law	141	272	potato	124	20
Trussian hair	$\begin{vmatrix} 143 \\ 120 \end{vmatrix}$	278 198	" pyroxilic	124	21
sausage	108	144	" varnishes	116	$\frac{17}{21}$
tanned	108	144	W000	$\begin{array}{c c} 124 \\ 124 \end{array}$	21
" N.E.S	160	120	Spirits, methylated	124	21
lag, blast furnace Free	143	278	" mixed with ingredients of ammonia	124	$\frac{21}{21}$
late and manufactures of	122	204	" of nitre	124	$\frac{21}{21}$
" mantels	122	204	" of turpentine	130	23
lates, other manufactures	122	206	" of wines	124	21
" pencils	122	206	" perfumed	124	21
" roofing	122	204	Spirituous liquors, N.O.P	124	$\overline{21}$
" school writing	122	204	" fruit essences	124	21
ledges of iron or steel	106	138	Spokes, hickoryFree	139	26
leighs	80	26	" hickory sawn for "	139	26
lugs	112	160	Sponges	126	22
naths	100	114	Spools, cotton	84	4
nuff	130	- 238	Sportsmen's fishing bait, &c	130	23
oap, common or laundry	122	206	" fish nets	130	23
" castile or white, &c	122	206	Sprigs	100	11
" grease forFree	141	271	Spring mattresses	110	15
harness	122	206	Springs	100	11
" pearline	122	208	clock steel for	149	30
powders	122	208	" furniture	110	15
pumice, silver and inmeral	122	208	" mattresses	110	15
soit and fiquid	122	206	" lamp	110	15
001100	122	206	Sprinklers, lawn, &c	110	15
ocks and stockings, cotton	84	46	Spurs and stilts for earthenware. Free	152	31
" silk	122	204	Squares, iron	100	11
woonen	134	254	SquillsFree	145	28
	145	289	Squirrel cages	110	15
" bicarbonate of	86	56	Stair pads	92	- 80
oda ash. Free bicarbonate of bichromate of Free caustic. "	86 145 145	289 290	Starr pads. Stamps, collection Free Stannate of soda. "	153 146	$\frac{80}{314}$

	1	1	1		
Articles.	Summary Statement.	General Statement.	Articles.	Summary Statement.	General Statement.
s		Page, part 2.	s	Page, part 1.	Page, part 2.
Statuettes	88	64	Stone, building	126	226
" bronze	110	154 118	burrstones Free	138	$\frac{262}{262}$
" portable	102	122	" chalk and cliff " " China or Cornwall "	138 138	262
ship's	122	198	" curling "	144	283
otner	102	122	" dressed	126	226
Steam pumps	102 126	$\frac{126}{224}$	" flagstones, sandstones, &c dressed	$\frac{126}{126}$	226 226
Steel bands.	106	138	" flint Free	138	262
" blanks	100	133	" granite and freestone	126	226
" blanks blooms	100 100	116 120	" grindstones	126	226
" bolts	106	134	" lithographic " precious, polished	$\begin{array}{c} 110 \\ 118 \end{array}$	150 190
" bowls for cream separators. Free		299	" in rough Free	138	264
" buckles	110	154	" pumice stone "	138	263
" castings chrome steel	100	116 138	" rough manufactures of, N.E.S	126	224
" crucibleFree		302	Stoneware.	128 88	226 58
" for manufacture of knobs,	2.20	002	Stoves	104	130
&c "	149	302	Stove plates	104	130
cutlery " tubular	149	302	Straw	128	226
bow	149	303	" carpeting, rugs, &c" " manufactures of, N.O.P	128 128	226 228
sockets "	149	303	Strawberries	94	90
corsets	84	38	" Free	142	275
nammers		303	Straw board	116	180
files	150 149	303 301	Straw hats	98 151	108 308
" skates "	149	302	Strip fencing"	150	304
" ships "	148	299	Strips, brass "	147	297
snovels and spades	100	114	" horn"	141	272
straw cutters Free Steel for umbrellas, &c	149	301 301	Structural shapes	$\begin{array}{c} 102 \\ 102 \end{array}$	120 120
" from vessels wrecked "	148	298	Sugar, refined	128	228
" ingots	100	120	" candy	128	230
" locomotive and car wheel tires Free	148	299	concrete	128 128	228 228
" other "	148	299	" drainings, &c	128	230
" not enumerated	106	140	" maple	128	232
" nuts and washers	106	134	" not above No. 16 D.S	128	228
patterns	110 104	158 128	Saccualine	128 128	232 230
" plate" plates, engraved	118	188	" syrups Free	144	283
" rails Free	149	301	animonia "	144	284
" railway bars or rails	102	$\begin{array}{ c c c c }\hline 126 \\ 134 \\ \end{array}$	" copper "	146	291
" rivets " rolled plate	106 104	134	" iron" " " " " " " " " " " " " " " " "	$\begin{bmatrix} 146 \\ 138 \end{bmatrix}$	290 263
" saws	106	140	" soda, crude "	152	310
" scrap	106	136	Sulphide of sodium "	146	290
sheets	104	$\begin{array}{c c} 128 \\ 120 \end{array}$	Sulphuric ether	86	56
" slabs		302	Sumac Free Sunshades, all kinds	130	$\frac{286}{240}$
" wire "	150	304	'' sticks for	134	250
" wire rods"	148	298	Surgical dressing, antiseptic	74	2
Stereotypes	110	158 303	" and dental instruments. Free	152	310
Sterling wareFree	150 96	104	" needles" Suspenders	$\begin{array}{c c} 152 \\ 76 \end{array}$	$\begin{array}{c} 310 \\ 12 \end{array}$
Sticks, umbrella, &c	134	250	Swedish nail rods	104	130
" walking	134	250	Sweepers	80	28
Stilts for earthenware Free		310 224	Swine for improvement of stock. Free.	140	269
Stockinettes	126 84	46	Swords	106 140	$\frac{138}{269}$
silk		204	Syrups, sugar	128	230
		0 = 1		100	150
Stockings, woollen	$\begin{array}{c c} 134 \\ 126 \end{array}$	254 224	" fruits maple	108 128	$\frac{150}{232}$

Articles.	Summary Statement.	General Statement.	Articles.	Summary Statement.	General Statement.
T	Page, part 1.	Page, part 2.	T	Page, part 1.	Page, part 2.
Table ware, glass	96	98	Tips, hornFree	141	272
Table cutlery, N.E.S	106	136	Tippets, fur	94	96
Tacks	100	118	Tires, locomotive, &cFree	148	299
Tafia	124 141	210 272	Tobacco and manufactures of	130 130	236 236
Tallow	128	232	cigarettes	130	236
Tampico fibre Free	142	274	" cut	130	238
Tanning articles "		287	" leaf, samples	130	238
Tape lines	128	232	" snuff	130	238
Tapestry carpets	134 92	258 84	all other manufactures of	130	238
Tapioca	76	16	Tobacco, pipes, cigar holders, &c., all kinds	130	238
Tar, coal	144	281	" pouches	130	238
" pine and pitch "	151	307	for excise purposesFree	142	277
Tartar, cream of	145	286	Tomatoes, fresh	132	242
emenc	146 146	$ \begin{array}{c c} 291 \\ 291 \end{array} $	Tonquin beans Free	$\frac{132}{144}$	242 285
Tartaric acid"	146	291	Tools and implements	106	138
Tassels	88	64	" hand or machine	106	140
Tea, Ceylon	130	232	" track, &c	106	138
" ChinaFree	154	316	Tooth powders	116	182
"ChinaFree	$130 \\ 154$	234 316	Torpedoes. Free	90 139	$\begin{array}{c} 70 \\ 265 \end{array}$
" India	130	232	Tow of flax	142	274
" "Free	154	316	Towels, cotton	84	46
" Japan	130	234	" linen, &c	92	82
	154	317	Toys, all kinds	90	68
Tea, other countriesFree	130 154	234 317	Tragacanth Free Trawls, trawling spoons, &c	145 130	$\frac{287}{238}$
Taraxacum "	145	287	Treenail Free	152	310
Teasels "	152	310	Trees and plants	118	184
Teak, African "	140	268	" apple	118	184
Telegraph instruments	130 130	234 234	" cherry	118 118	184 186
Tennis nets, &c	130	240	" fruit, seedling stock Free	142	276
Terra cotta, ornaments of	88	64	" fruit, shade, lawn, &c	118	186
Terra, Japonica Free	146	291	" plum, pear, peach, &c	118	186
Theatrical costumes, &c	84	38	Tricycles	80]	26
Thread, cotton, sewing, in hanks	84 84	42 42	Trunks. Trusses	$\frac{130}{74}$	$\frac{240}{4}$
Thread, cotton, sewing, on spools "" N.E.S	84	42	Tubing, brassFree	147	297
" crochet	84	44	" copper"	148	298
" linen	92	84	" for bedsteads "	148	298
"rubber Free Tickets or labels, printed	$\frac{152}{76}$	309	" iron, boiler " seamless	104 104	$\frac{130}{132}$
Tiles, drain	78	20	" seamless Free	148	300
Tiles, chimney lining	78	20	" " platinum "	149	300
" E. ware	88	60	" wroughtiron	104	132
Timber, hewn or sawedFree	140	268	Other	104	132
" round, unmanufactured. " rough, sawn"	140 140	$\frac{267}{267}$	" silver, for mf. of silver- ware Free	152	311
" split or creosoted, &c "	140	267	Tubs	132	248
" squared or sided "	140	268	Turmeric Free	146	291
Tin, manufactures of	130	234	Turpentine, spirits of	130	238
" blocks, pigs, bars, &c Free caps for umbrellas"	150 149	304	" raw or crudeFree	$\begin{array}{c c} 152 \\ 139 \end{array}$	$\frac{310}{265}$
" crystals	146	291	Tuscan plaits	151	308
" foil "	150	304	Tweeds	134	252
" oxides of"	144	282	Twills	134	256
plane and succe.	150	3.14	Twine	130	240
" plate in sheets, decorated " strip, wasteFree	130 150	234 304	" binderFree " for fisheries	143 146	$\frac{278}{293}$
" ware	130	234	" hammocks, &c	130	240
" ' japanned, &c	130	234	" jute, manilla or sisalFree	143	278
Tinctures, containing spirits	124	212	" manufactures of	130	240

Articles.	Summary Statement.	General Statement.	Articles.	Summary Statement.	General Statement.
T	Page, part 1.	Page, part 2.	w	Page, part 1,	Page, part 2.
lawn tennis nots	130	240	Waggons, freight	80	24
" of all kinds, N.E.S	130 92	240 80	Waists, cotton	84 116	44 178
Twist, silk	122	202	Walnut wood	140	268
Type	112	160	Walnuts	94	90
" metal	112 152	160 310	Ware, china and porcelain	88 88	60 60
Topographical globes "	146	293	" earthen, stone, &c	88	58
			"fibre, indurated or vulcanized	90 106	$\frac{70}{132}$
U			" granite, iron and enamelled " plated and gilt	96	102
TT). 1 13 TS	1.10	201	" silver	96	104
Ultramarine blue Free Umbers	146	291	" table, glass" tinued or coated	96 130	98 234
Umbrellas, all kinds	130	240	Warps, cotton, N.E.S	84	42
" sticks or handles	134	250	on beams	84	42
" materials for Free Undershirts, cotton	149	301 46	Washers, iron	106 116	134 182
" wool	134	254	" hair, tooth, &c	116	182
Underwear, knitted	134 130	252 240	Waste, cotton	144 151	282 308
Union collar cloth paper	116	178	Waters, cologne and lavender	124	214
Universal Mill or rolled edge steel		100	Watches	132	244
plate	106	138	Watch actions and movements	132 132	244 244
			" glasses and keys	132	244
V			Watercolours, by Canadian artists Free other	153	315 315
VaccineFree	154	317	Water line	153 80	28
Valerian"	145	287	Wax, bees	132	244
Valises	130 144	240 285	" paraffine	$\begin{array}{c c} 116 \\ 78 \end{array}$	$\frac{182}{24}$
Varnish	130	242	" manufactures of, N.E.S	132	246
" for ships' useFree	152 116	310 174	Webbing, elastic	132 132	$\frac{246}{246}$
Varnishes, spirit	86	56	Webbing, non-elastic	106	138
Vegetable fibreFree fibres, N.E.S	142	274	Weeders	98	110
" manures"	142	277 275	Weighing beamsFree	104 139	$\frac{128}{265}$
Vegetables	132	242	Whale oil	92	78
" fresh or dry salted	132	242 242	Wheat	78 78	18 18
Vehicles	80	24	"flour	80	26
Velveteens	86	48	Wheels, emery	88	62
Velvets, cotton	86 122	48 204	"hubs forFree Whips	139 132	$\frac{267}{246}$
Veneers, wood	134	250	" articles for manufacture of Free	152	310
Verdigris	152 146	310	Whipgut "	141 124	$\frac{270}{212}$
Vermicelli	76	291	Whisky	114	174
Vermouth	124	214	White, zinc	114	174
Vessels and shipsrepairs on	122 122	198 198	WhitingFree "gilders"	138 138	$\frac{265}{265}$
Vestments for church	80	30	White ash	140	268
Vinegar	132	244	Willow or orier Free	$\begin{array}{c c} 140 \\ 142 \end{array}$	$\frac{266}{275}$
Vitriol, blue		$\begin{vmatrix} 291 \\ 66 \end{vmatrix}$	Willow or osier	132	$\frac{275}{246}$
	1	-	" glass, common	96	98
w			" shades " rollers	132 132	$\frac{246}{246}$
			Windows, stained glass	96	102
Wadding, coloured, &c	84	40 40	Wind-mills	$\begin{array}{c} 102 \\ 124 \end{array}$	$\frac{122}{214}$
" not coloured, &c		104	Wine, ginger medicinal	124	212
		24	" spirits of	124	212

SESSIONAL PAPER No. 11

	nary nent.	eral nent.		nary ment.	General
Articles.	Summary Statement,	General Statement.	Articles.	Summary Statement.	General Statement
w		Page, part 2,	w	Page, part 1.	
()	Wood barks Free		266
		216	" boards, deals, planks	132	248
Wines, except sparkling	126	$\begin{bmatrix} 218 \\ 220 \end{bmatrix}$	I'100	$\begin{array}{c} 140 \\ 132 \end{array}$	$\frac{267}{248}$
		222	" caskets and coffins Free cherry, chestnut, &c Free	140	267
)	" corkwoodFree	139	266
" sparkling	126	222	" clapboards "	140	268
Wire, brass	76	12	" ebony"	140	268
" brass, zinc, &c., twistedFree	150	305 160	Tence posts,	140 134	$\begin{array}{c} 267 \\ 246 \end{array}$
" bronze buekthorn and strip	110 106	134	" fishing rods Free	140	268
" cables	106	134	" hickory billets, &c"	139	267
" cages	110	154	" shovel handles "	139	267
" crucible cast steelFree	150	304	" spokes, &c "	139	267
Ciotii, orass	76	12	ildos for wheels, de	139	$\frac{267}{248}$
" eloth, copper	82 106	$\begin{array}{c} 36 \\ 134 \end{array}$	" lumber and timberFree	$\frac{132}{140}$	268
" copper	82	36	" laths	140	268
" covered	106	134	'' logs ''	140	267
" fencing	106	134	" mouldings	132	248
for boots and snoes ree	150	305	manogany	140	267
" galvanized ironFree	106 150	$\begin{array}{c c} & 134 \\ & 305 \\ & \end{array}$	Uak	140 140	$\frac{267}{267}$
" metal	112	160	" pitch pine" " pulp	134	250
" nails	112	124	" rakes, hay	132	248
" platinum Free	149	300	" railroad tiesFree	140	267
" rigging for ships"	150	305	" red, rose, &c"	140	268
Wire, rods for wire manufacture. Free "rope, iron and steel	148 106	298 134	Wood sawdustFree	140 140	$\frac{269}{268}$
" steel Free	150	305	" ship timber, &c"	140	268
" all kinds, N E.S	106	134	" show cases	132	248
" all kinds, metal, N.E.S	112	160	" Spanish cedarFree	140	268
Woodenware	132	248	" staves"	140	269 oce
Wool, manufactures of bed comforters	134 134	$\frac{250}{252}$	" sycamore" " " umbrellas, &c., sticks or handles	$\begin{array}{c c} 140 \\ 134 \end{array}$	$\frac{268}{250}$
" blankets	134	250	veneers	134	250
" carpets	136	256	" walking sticks and canes	134	250
" cashmeres	134	256	" white ash Free	140	268
clothing	134	256	walnut	140	268
" cloths	134 134	$\frac{250}{252}$	" white wood" woodenware, pails, tubs, &c	140 132	$\frac{267}{248}$
" cotton Free	144	282	Worm gutFree	141	270
" drawers	134	254	Worsted, manufactures of	134	256
" dress goods	134	256	Wringers, clothes	80	32
raories	134 134	$\frac{256}{252}$	Writing slates	122	204
" felt cloth " pressed	136	258			
" flannels	134	252	X	1	
" hosiery	134	256			
Kintted goods	134	252	Washington and a single form	144	001
" overcoatings shawls	134 134	$\begin{array}{c c} 252 \\ 254 \end{array}$	Xyolite, xylonite, &cFree Xylonite or xyolite, collars of	144 82	$\frac{281}{34}$
" shirts	134	254	" cuffs of	86	48
socks and stockings	134	254			
"tweeds	134	252			
underwear	134	252	Y		
" washed only Free	134 141	$\begin{vmatrix} 256 \\ 273 \end{vmatrix}$	Yams	132	242
" yarns, N.E.S	134	254	Yarn, Botany Free	152	311
" yarn for braidsFree	153	311	Yarr. for braid, cords, tassels, &c. "	152	311
Wood and manufactures of	132	246	" coir "	144	282
	140	268	a corror	12.5	40
" African TeakFree barrels	132	246	" cotton	84	282

Articles.	Statement.	General Statement.	Articles.	Summary Statement.	General Statement.
Y		Page, part 2	Y		Page, part 2.
Yarn, hosiery, not coloured		40 40 84 295 311	Yeast cakes, compressed Yellow metal Free	86 150	58 305
" knitting, not coloured" coloured	84 84 152 152 134 86	40 40 311 311 254 58	Zinc blocks, pig and sheet. Free dust. " manufactures, N.E.S. pigs. Free salts of " white.	145 136	305 287 260 305 291 174

INDEX TO EXPORTS

Articles.	Summary Statement.	General Statement.	Articles.	Summary Statement.	General Statement.
A	Page, part 1.	Page, part 2.	В	Page, part 1.	Page,
Acid, sulphuric	190	354	Bullion and coin		377
Agricultural implements	190	354	Butter	188	$\frac{341}{355}$
All other fruits, N.E.S	191 189	366 346	Buttons	190	999
lumber, N.E.S	187	337	C		
' logs ' meats, N.E.S. ' meal	186	333	~ "		055
meats, N.E.S.	188	344 350	Candles	190 189	355 346
timber square	189 187	339	Canned fruit	185	328
timber square tobacco, N.E.S	192	373	" lobsters	186	329
" vegetables	190	353	meats	188	344
All other articles manufactures	192	376	samon	186 190	$\frac{330}{352}$
Animals and their produce	188 188	339 341	" or preserved vegetables Caps and hats	190	361
Antimony iron	184	324	Carriages	190	355
Apparel, wearing	190	357	" parts of	190	355
Apples, dried	189	346 346	Carts	190 191	356 362
" green	189 184	322	Cattle, one year old or less	188	340
Ash, timber, square	187	338	" over one year old	188	340
Ashes, pot and pearl	186	332	Cedar posts	187	338
" leached	186	332	Cement	190 190	357 357
" all other	186	332	Charcoal	188	341
В			Chemicals, &c	190	359
D.			Chromic iron	184	322
Bacon	188	343	Churns, &c	192 189	374
Balsam Bark for tanning.	189 186	345 332	Cider	192	$\frac{345}{372}$
" hemlock, extract of	190	360	Cinders	190	357
Barley	189	347	Clams	186	329
Barrels, empty	192	373	Clay manufactures of.	190	357
Basswood	186 186	333 333	Clothing and wearing apparel	190 189	357 351
Beans	189	347	Coal	184	322
Beans Berries of all kinds. canned or preserved	189	346	Coal oil, &c	184	324
Rear and ale	189	346	Codfish, &c	185	326
Beer and ale Beef .	191 188	366 343	Cod oil	186 192	331 376
Bicycles	190	356	Coin and bullion	102	377
Birch, timber, square	187	338	Coke	190	357
Black or coarse copper, &c	190	355	Cordage, rope and twine	190	357
Blinds, doors and sashes	184 192	323 374	Corn, Indian	189 189	347 347
Blocks, match	187	337	Copper, fine, contained in ore, matte	100	311
Boards and planks	187	335	or regulus of	184	323
Books, pamphlets, maps, &c	190	354	Copper, black or coarse	184	323
" shingle	187 187	338 338	" cement	184 190	323 358
Boots and shoes	191	365	other	190	358
Bones	188	341	" waste	190	359
Box shooks. Bran	187 189	336	Crude gypsum or plaster	184	323
Brandy.	191	349 366	Cut mica	184	324
Bread	190	355	D		
Brick	190	355			
BuckwheatBuilding stone, unwrought	189	347	Deal ends	187	334
Trainaing Stone, unwrought	185 192	326	Deals, pine spruce and other	187	333

539

	5-13	.:			.3
	Summary Statement,	General Statement.		Summary Statement.	General Statement.
A mainles	me	me	4	ma	er
Articles.	E E	General	Articles.	ten ten	General
	Su	t C		Su	C ta
	0/2	02		. X	302
	D	D		70	70
. D	Page,		F	Page,	
	part 1.	part 2.	Fruit-Con.	part 1.	part 2.
Doors, sashes and blinds	192	374	All other	189	346
Dressed furs	188	342	Fulminates and explosives	190	360
" game	188	344	Furniture, house and shop	192	373
pourtry, &c	188	344	Furs, manufactures of	190	360
Dried apples	189	346	Furs dressed	188	342
Drugs, chemicals, &c	190	359 359	" undressed " skips the produce of fish or mar-	188	342
Dye stuffs	150	300	skins, the produce of han of man-	186	331
TE			ine animals	186	332
~			2 doubles and knees	100	4102
Effects, household, N.E.S	190	361	G		4
Eggs	188	342			
Electrotypes	190	359	Game, dressed and undressed	188	344
Elin logs	186	332	Glass and glassware	190	360
"timber, square	187	338	Gold-bearing quartz, dust, nuggets, &c	184	323
Empty barrels	192	373	Grain and products of, viz. :—	100	0.45
Explosives and fulminates, &c Extract of hemlock bark	190	360 360	Barley	189	347
Extract of helmock bark	190	300	Beans	189 189	347 349
			Bran	189	347
F			Indian corn	189	347
			Oats	189	348
Fabries, cotton	190	358	Pease, whole	189	348
Felspar,	184	323	" split	189	348
Felt, manufactures of	190	360	Wheat	189	349
Fertilizers	190	360	Flour of wheat	189	349
Firewood.	186	332	rye	189	349
Fish, viz.:—	100	990	Indian meal	189	350
Claus or other	186	329	Oatmeal.	189	350
Codfish, haddock, ling and pollock,	195	326	Meal, all other	189	350 367
fresh	185 185	326	Gin	191 188	342
Halibut, fresh	185	327	Granite, &c., unwrought	185	325
gickled.	185	328	" manufactured	192	371
Herring, fresh or frozen	185	328	Grass seed	189	352
" canned	185	328	Gravel and sand	185	325
" pickled	185	328	Green, or ripe apples	189	346
smoked	185	328	Grease and scrap	188	342
Lobsters, resh	186	329	Grindstones	190	361
" canned	186	329 327	Gypsum or plaster, crude	184	323
Mackerel, fresh	185 185	$\begin{vmatrix} 327 \\ 327 \end{vmatrix}$	" ground	190	361
" canned	185	327	н		
Oil, viz. :—	_50		Hair	188	342
Cod	186	331	Hams	188	343
Seal	186	331	Hardware, all other, N.E.S	191	364
Oysters, fresh	185	329	Harness and saddlery	191	366
Salmon, fresh	186	330	Hats and caps	190	361
" canned	186	330	Hay	189	350
pickled	186	330	Headings, staves, &c	187	336
smoked	186	330	Hemlock, bark, extract of	190 186	$\frac{360}{332}$
Tongues and sounds	186 185	327	" logs	188	342
All other, fresh	186	331	Hollow woodenware, &c	192	374
" pickled	186	331	Honey	188	343
Other articles	186	331	Hoop poles	187	337
Flax	189	345	Hop poles	187	337
Flour of wheat.	189	349	Hops	189	350
Freestone, &c., unwrought	185	326	Horned cattle	188	340
" manufactured	192	371	Horns and hoofs	188	342
Fruit, viz.:	100	940	Horses, one year old or less	188	339
Apples, dried	189	346	" over one year old	188	339
Berries of all kinds.	189 189	346	House furnishings, &c	192 190	$\frac{373}{361}$
Canned or preserved	189	346	"furniture	192	373
The state of properties and the state of the	200 1	010 1	***************************************		.,.

SESSIONAL PAPER No. 11

Articles.	Summary Statement,	General Statement.	Articles.	Summary Statement.	General Statement.
I	Page. part 1.	Page. part 2.	L	Page.	
Ice	190	361	Lumber-Con.		
Implements, agricultural	190	354	Palings	187	334
Indian corn	189 189	347 350	Pickets	187	335 335
Indian-rubber	190	362	Joists	187	335
Iron and steel, manufactures of, viz.:-			Scantling	187	335
Castings, N.E.S.	191	362	Shingles	187	336
Machinery, N.E.S	191 191	363 363	Shooks, box Staves, standard	187	336 336
Pig Scrap iron	191	363	" other and headings	187 187	336
Sewing machines	191	363	All other, N.E.S.	187	337
Stoves	191	362			
All other, and hardware, N.E.S	191	$\frac{364}{322}$	NX.		
Iron, chromic.	184	022	Machines, sewing	191	363
J			Machinery, N.E.S.	191	363
	404	0.05	Malt	189	351
Jewellers' sweepings	191 191	$\frac{365}{365}$	Manganese	184	325 360
Junk	131	300	"Indian rubber	190 190	362
K			" leather, other	191	366
	404	004	steel	191	364
Kerosene oil, refined Knees and futtocks	184 186	$\frac{324}{332}$	" tin wood.	192 192	372 373
Knees and Tuttocks	100	002	Maple sugar	189	351
			" syrup	189	351
L			Maple, timber, square	187	338
Lamps and lanterns	191	365	Maps	190 185	$\frac{354}{325}$
Lard	188	343	" manufactured	192	371
Laths	187	334	Marine animals, skins of	186	331
Lead, metallic, &c	184	323	Masts and spars	187	337
" Pig Leaf, tobacco	184 190	$\frac{323}{352}$	Match blocks	$\begin{array}{c} 187 \\ 192 \end{array}$	$\frac{337}{374}$
Leather, viz.:—	100	002	Meal, Indian	189	350
Boots and shoes	191	365	" oats	189	350
Harness and saddlery	191 191	$\frac{366}{366}$	TICE	192	377
Other manufactures of	191	365	" all other	189	350
Lime	191	366	Bacon	188	343
Limestone, &c., unwrought	185	326	Beef	188	343
Liquors, viz. :	191	366	Canned	188	344
Ale and beerBrandy	191	366	Mutton	188 188	343 343
Gin	191	367	Pork	188	343
Other spirits, N.E.S	191	363	Tongues	188	344
RumWhisky	191 191	367 367	Poultry, dressed and undressed	188 188	344 344
Wines	191	368	Medicines, &c	190	359
Logs, viz.:—			Metals, other than iron and steel	191	368
Elm	186	332	Mica, cut to sizes	184	324
Hemlock. Oak	$\frac{186}{186}$	33.2	" edges trimmed to cut to size " untrimmed "	184	$\frac{324}{324}$
Pine	186	33 ;	Mineral, oil, coal and kerosene refined	184	324
Spruce	186	333	Mineral pigments, iron oxides, ochres,		
Tamarack	$\frac{186}{186}$	333 333	Mine, other articles.	184	324
Lumber, viz. :—	100	000	Mineral water	185 184	$\frac{326}{324}$
Basswood	187	333	Miscellaneous articles	192	376
Battens	. 187	333	Molasses	191	368
Butternut Deals, pine	187 187	333 333	Mouldings, &c	192	374
" spruce and other	187	334	Organs	191	369
	187	334	Pianos	191	369
Deal endsLaths	187	334	All other	191	369

Nickel, ore, matte or speiss	· · · · · · · · · · · · · · · · · · ·					
Nuts Page		ند ؍	ا ئه	•	.:	
Nuts Page		5 5	2 5		n z	ند ب
Nuts Page		กล	ne er		ar.	en na
Nuts Page	Articles	E E	el	Articles	e B	ne un
Nuts Page	AT OICIES.	at	at	Aiticles.	at E	te e
Nuts Page		\$ 50	35		St	C 23
Pumbago, crude. Sast Sas					0202	02
Pumbago, crude. Sast Sas						
Pumbago, crude. Sast Sas	4.	Page.	Page.		Page	Page
Nuts ivery 186 332 Plumbago, crude. 183 232 184 232 184 232 185 232	N			P		
Nutse vory Nickel, ore, matte or speiss 184 323		part 1.	par t 2.		part 1.	part Z.
Nutsi vory Nickel, ore, matte or speiss 184 323	Nuts	189	351	Plumbago, crude	185	325
Nickel, ore, matte or speiss		186	332	" manufactures of	191	370
Oakum						
Oakum	2110100, 010, 0111110 01 01 111111111111					
Oakum						
Oakum	0					
Oak logs 191 369 Peets, cedar, tamarrack and other. 187 338 " timber, square 187 338 Potatoes. 190 35 " posts 187 338 Potatoes. 190 35 " posts 187 338 Poultry, dressed and undressed 188 34 Ornamental stone, unmanufactured 185 371 Poultry, dressed and undressed 188 34 Ornamental stone, unmanufactured 185 371 Poultry, dressed and undressed 188 34 Ornamental stone, unmanufactured 185 371 Poultry, dressed and undressed 188 34 Orli, cake. 191 309 Oil, dake. 191 309 Poultry, dressed and undressed 188 34 " Land. 188 344 "wood 188 34 " Land. 188 344 Refined oil, mineral, dec. 188 34 " Israel. 188 324 Refined oil, mineral, dec. 184 325 Refined oil, mineral, dec						
Oak logs 186 332 Pot and pearl ash. 188 33 "timber, square 187 338 Pot and pearl ash. 188 34 "posts 187 338 Poultry 188 34 "shooks 187 336 Poultry, dressed and undressed 188 34 "shooks 187 336 Poultry, dressed and undressed 188 34 Oratmental stone, unmanufactured 185 337 Poultry, dressed and undressed 188 34 Oatmeal 189 340 Pupl. 192 377 Oil, cake 191 369 Pyrites. 185 32 Oil, fish 186 331 Pyrites. 185 32 "mineral, coal and kerosene, refined 184 324 Refined oil, mineral, &c. 184 32 "rest, viz.:- Iron. 184 325 Refined oil, mineral, &c. 184 32 "ores, viz.:- 184 325 Rice meal. 192 37 <td>Oalsum</td> <td>101</td> <td>260</td> <td></td> <td></td> <td></td>	Oalsum	101	260			
"timber, square 187 338 Potatoes 190 35 Other poles 187 338 Poultry, dressed and undressed 188 34 " posts 187 338 Poultry, dressed and undressed 188 34 Grammental stone, unmanufactured 185 371 Poll 120 37 Oats 180 34 "wood 188 34 Oil, cake 191 369 Oil, cake 191 369 Oil, cake 191 369 Poll Image: state of the control of the contr						
Other poles 187 338 Poultry, dressed and undressed 188 34 " posts 187 338 Pountry, dressed and undressed 189 34 " shooks 187 338 Pountry, dressed and undressed 189 34 Ornamental stone, unmanufactured 189 343 Pountry "wood 189 340 Oatmeal 189 343 Pountry 188 344 Oil, fash 186 331 "wood 188 34 "I ard 188 344 "wood 188 33 "I ard 188 344 Pyrites 185 32 "i ard 188 344 Refined oil, mineral, &c. 184 32 "meats, viz.:						
'' josts 187 338 Poultry, dressed and undressed 188 344 Ornamental stone, unmanufactured 185 371 Oats 189 336 Oats 189 336 Oats 189 336 Oats 189 348 Oats 180 348 Oil, cake 191 369 Oil, fish 186 331 '' lard 188 344 '' N. E.S 188 344 '' meatsfoot 184 325 '' chromic 184 325 '' chromic 184 325 '' chromic 184 325 '' chromic 184 325 '' other 184 325 '' other 184 325 Organs 191 369 Other oil, fish 186 331 '' fruits, N.E.S 189 346 '' fruits, N.E.S 189 346 '' meats 180 344 '' neats 180 344 '' neats 180 345 '' seeds 189 350 '' seeds 189 350 '' seeds 189 350 '' wehicles 190 356 Oysters fresh 186 348 '' spirits 191 370 Paris (carriages 190 356 Paras of carriages 190 356 Paras of carriages 190 356 Paras of carriages 190 356 Paras of carriages 190 356 Paras of carriages 190 356 Paras of carriages 190 356 Paras of carriages 190 356 Paras of carriages 190 356 Paras of carriages 190 356 Paras of carriages 190 356 Paras of carriages 190 356 Paras of carriages 190 356 Paras of carriages 190 356 Paras of carriages 190 356 Paras of carriages 190 356 Paras of carriages 190 356 Paras of carriages 190 356 Paras of carriages 189 345 Paras of carriages 190 356 Paras of carriages 190 356 Paras of carriages 190 356 Paras o						353
" shooks 187 336 Preserved fruits. 189 34 Ornamental stone, unmanufactured 189 348 219 4 wood 188 33 Oats 189 348 340 ** wood 188 33 Oil, cake 191 369 31 ** wood 188 33 Oil, cake 191 369 ** <t< td=""><td></td><td></td><td></td><td>Ponitry</td><td></td><td>340</td></t<>				Ponitry		340
Ontamental stone, unmanufactured 185 371 Oats 189 348 340 Oatmeal 189 348 350 Oil, cake 191 369 360 Oil, fish 186 331						344
Ornamental stone, unmanufactured. 185 371 Pulp. 192 377 Oats 189 348 wood 188 33 Oil, cake. 191 369 Pyrites. 185 32 Oil, fish. 186 331 R When the contract of the con	SHOOKS				189	340
Oats 189 348 "wood 188 33 Oatmeal 189 340 Pyrites 185 32 Oil, fash 186 341 R "I lard 188 344 R "N.E.S. 188 344 Refined oil, mineral, &c. 184 32 "mineral, coal and kerosene, refined 184 324 Refined oil, mineral, &c. 184 32 "mineral, coal and kerosene, refined 184 324 Refined oil, mineral, &c. 184 32 "mineral, coal and kerosene, refined 184 324 Refined oil, mineral, &c. 184 32 "meats foot 184 325 Refined oil, mineral, &c. 184 32 Green 184 325 Refined oil, mineral, &c. 184 32 Green 184 325 Ruber 190 36 Green 184 325 Ruber 190 36 Organs 191 369 Rye 189 <th< td=""><td>Ornamental stone, unmanufactured</td><td></td><td></td><td>Pulp</td><td>192</td><td>375</td></th<>	Ornamental stone, unmanufactured			Pulp	192	375
Oatmeal. 189 309 309 309 309 309 300	Oats	189	348	" wood	188	339
Oil, faske. 191 369 R Oil, fish. 188 331 "lard. 188 344 "N.E.S. 188 370 "mineral, coal and kerosene, refined 184 324 "meatsfoot. 184 324 "chromic. 184 322 "chromic. 184 322 "chromic. 184 322 "amaganese 184 325 "other 184 325 other oil, fish. 186 331 "fruits, N.E.S. 189 346 "leather 191 369 "mead. 189 350 "mead. 189 350 "musical instruments 191 368 "musical instruments 191 368 "spirits. 191 368 "webicles. 190 356 Oysters fresh 185 329 Pailings. 187 334 Palangs. </td <td></td> <td>189</td> <td>350</td> <td>Pyrites</td> <td></td> <td>325</td>		189	350	Pyrites		325
Oil, fish. 186 331 R "lard. 188 344 "N.E.S. 188 370 "mineral, coal and kerosene, refined 184 324 "mentsfoot. 188 314 Ores, viz.:- 184 325 Iron. 184 325 "chromic. 184 325 "dother oil, fish. 184 325 "dother oil, fish. 186 331 "fruits, N.E.S. 189 346 "leather. 191 366 "leather. 191 366 "meats. 188 344 "meats. 189 346 "seeds. 189 346 "seeds. 189 341 "meats. 189						,,
"Iard." N.E.S. 188 344 Rags 191 37 " mineral, coal and kerosene, refined neatsfoot. 184 324 Refined oil, mineral, &c. 184 32 Ores, viz. : Iron. 184 325 Rice meal. 192 37 Iron. 184 322 Refined oil, mineral, &c. 184 32 "chromic. 184 322 Refined oil, mineral, &c. 184 32 "chromic. 184 322 Refined oil, mineral, &c. 184 32 "manganese 184 322 Refined oil, mineral, &c. 184 32 "manganese 184 325 Rubor, and mineral, &c. 189 36 Organs. 191 369 Rum. 191 36 Organs. 191 369 Rye. 189 346 " furts, N.E.S. 189 346 Sails 191 36 " meat. 189 350 Saddlery and harness. 191 36 " meat. 189 352 Saplines 191 37				R		
" M. E.S. 188 370 Rags 191 37 " mineral, coal and kerosene, refined 188 344 Refined oil, mineral, &c. 184 325 " rons, viz.:				,		
"mineral, coal and kerosene, refined 184 324 Refined oil, mineral, &c. 184 32. Ores, viz.:— 184 32. Rice 192 37. Iron. 184 32. Rice meal 192 37. "chromic. 184 32. Rice meal 192 37. "meanganese 184 32. Rope, &c. 190 36. Organs. 191 369 Rum 191 36. "fruits, N.E.S. 189 346 Rum 191 36. "meather. 191 369 Rye 189 34. "meats. 188 344 Sail 189 34. "musical instruments. 191 368 Salt 185 32. "seeds. 189 350 Salt 181 192 37. "vehicles. 190 356 Scaraling. 185 322 Pailings. 187 334 "grass 189 </td <td></td> <td></td> <td></td> <td>Rage</td> <td>191</td> <td>970</td>				Rage	191	970
"enatsfoot 188 344 Rice meal 192 37 Iron 184 325 Ripe or green apples 189 344 "enhomic 184 325 Rope, &c. 190 35 "manganese 184 325 Rubber, India 190 35 "other 184 325 Rum 191 369 Organs 191 369 Rye 189 346 "fritis, N.E.S 189 346 Salt Seventing 191 366 "fritis, N.E.S 189 346 Salt Seving 189 348 "leather 191 366 Saddlery and harness 191 366 "meats 189 345 Salt 191 367 "meats 189 350 Saddlery and harness 191 366 "musical instruments 191 367 Salt Salt 191 376 "spirits 191 350						
Ores, viz.:— 184 325 Rice meal 192 377 Iron. 184 325 Ripe or green apples 189 346 "ehcomic. 184 325 Rope, &c. 190 35 "manganese. 184 325 Rubber, India 190 36 "order oil, fish. 186 331 Rwe 189 346 "fruits, N.E.S. 189 346 Rye 189 346 "leather. 191 369 Saddlery and harness. 191 369 "meats. 189 346 Sails 191 369 "meats. 188 344 Sails 191 369 "musical instruments 191 369 Saddlery and harness 191 369 "seeds 189 352 Saddlery and harness 191 369 "spirits. 191 369 Salt Sails 191 369 "spirits. 191 369 Salt </td <td></td> <td></td> <td></td> <td></td> <td></td> <td></td>						
Iron	1100001000	100	0.1.1			
"chromic 184 322 Rope, &c. 190 357 "other 184 325 Rubber, India 190 367 "other 184 325 Rum 191 366 Other oil, fish. 186 331 Rye 189 346 "fruits, N.E.S. 189 346 S 189 346 S "meal. 189 350 Saddlery and harness. 191 369 "meats. 188 344 Sails. 191 369 "meats. 188 344 Sails. 191 369 "musical instruments 191 369 Salt 185 322 "seeds. 189 352 Sand and gravel 185 322 "spirts. 191 368 Sashes and blinds 192 374 "vehicles. 190 356 Scantling. 187 33 Oysters fresh 185 329 Scrap iron 191		104	995			
"manganese 184 325 Ruber, India 190 366 "other 184 325 Rum 191 367 Organs 191 369 Rye 189 346 "fruits, N.E.S 189 346 S "leather 191 366 S "meal 189 350 Saddlery and harness 191 367 "meal 189 350 Saddlery and harness 191 367 "meats 188 344 Sails 191 367 "meats 188 344 Sails 191 367 "meats 188 344 Sails 191 368 "meats 189 352 Sand and gravel 185 322 "webicles 190 356 Scanting 187 33 "vehicles 190 356 Scanting 187 33 Pailings 187 334 "other 189						
Organs						
Organs 191 369 Rye 189 346 Cher oil, fish. 186 331 "fruits, N.E.S. 189 346 S "leather. 191 366 S S 191 367 "meatl. 189 350 Sald 191 370 185 329 185 329 185 329 381 191 373 374 "meats. 189 352 381 191 374 "meats. 189 352 381 191 376 374 "meats. 189 352 381 185 322 381 185 322 381 185 322 374 "seeds. 189 342 374 "seeds. 180 382 374 "seeds. 180 382 382 383 383 383 383 383 383 383 383 383 383 383 384 "cher. 189 384 384 "cher.	manganeso					362
Other oil, fish. 186 331 "fruits, N.E.S. 189 346 "leather. 191 366 "meat. 188 344 "meats. 188 344 "meats. 188 344 "musical instruments. 191 369 "seeds. 189 352 "seeds. 190 356 Sand and gravel. 185 322 "seeds. 190 356 Scantling. 187 33 "vehicles. 190 356 Oysters fresh. 185 329 Scraps and grease. 188 342 Sectags and grease. 189 352 Palings. 187 334 "other. 189 352 Palmphets. 190 354 Sewing machines. 191 <t< td=""><td>Other</td><td></td><td></td><td></td><td></td><td>367</td></t<>	Other					367
" leather. 191 366 " meal. 189 350 " meats. 188 344 " musical instruments. 191 369 " seeds. 189 352 " seeds. 189 352 " spirits. 191 368 Sashes and blinds. 192 " vehicles. 190 356 Scantling. 187 332 Oysters fresh. 185 329 Scrap iron 191 368 Saches and blinds. 192 374 scantling. 187 333 Oysters fresh. 185 329 Scrap iron 191 368 Sach sess and blinds. 192 374 scap iron 191 369 Pails, &c. 192 374 scap iron 191 369 Palings. 187 334 sceck, clover 189 351 Palings. 187 334 sceck, clover 189 352 Palings. 187 334 sewing machines 191 362 Parts of carriages.	Organs.			Rye	189	348
" leather. 191 366 " meal. 189 350 " meats. 188 344 " musical instruments. 191 369 " seeds. 189 352 " seeds. 189 352 " spirits. 191 368 Sashes and blinds. 192 " vehicles. 190 356 Scantling. 187 332 Oysters fresh. 185 329 Scrap iron 191 368 Saches and blinds. 192 374 scantling. 187 333 Oysters fresh. 185 329 Scrap iron 191 368 Sach sess and blinds. 192 374 scap iron 191 369 Pails, &c. 192 374 scap iron 191 369 Palings. 187 334 sceck, clover 189 351 Palings. 187 334 sceck, clover 189 352 Palings. 187 334 sewing machines 191 362 Parts of carriages.	Other oil, fish	186	331			
" leather. 191 366 " meal. 189 350 " meats. 188 344 " musical instruments. 191 369 " seeds. 189 352 " seeds. 189 352 " spirits. 191 368 Sashes and blinds. 192 " vehicles. 190 356 Scantling. 187 332 Oysters fresh. 185 329 Scrap iron 191 368 Saches and blinds. 192 374 scantling. 187 333 Oysters fresh. 185 329 Scrap iron 191 368 Sach sess and blinds. 192 374 scap iron 191 369 Pails, &c. 192 374 scap iron 191 369 Palings. 187 334 sceck, clover 189 351 Palings. 187 334 sceck, clover 189 352 Palings. 187 334 sewing machines 191 362 Parts of carriages.	" fruits, N.E.S	189	346	S		
"meats. 188 344 Sails 191 37 "musical instruments 191 369 Salt 185 32 "spirits. 191 368 Sashes and blinds 192 374 "vehicles. 190 356 Scant ling. 187 33 Oysters fresh. 185 329 Scrap iron 191 36 P Scraps and grease. 188 34 Pails, &c. 192 374 "grass 189 35 Palings 187 334 "other 189 35 Palings 187 334 "other 189 35 Palings 189 352 Seving machines 191 36 Palper, wall. 192	" leather	191	366			
" meats 188 344 Sails 191 372 " seeds 189 352 Sand and gravel 185 322 " spirits 190 356 Sashes and blinds 192 373 " vehicles 190 356 Scantling 187 33 Oysters fresh 185 329 Scrapiron 191 36 Pails, &c 192 374 "Scrapiron 191 36 Palings 187 334 "other 189 351 Palings 187 334 "other 189 352 Pamphlets 190 354 Sewing machines 191 363 Paper, wall 192 373 Sheep, one year old or less 188 340 Paper, wall 192 373 Sheep, one year old or less 188 344 Pease, whole 189 348 Shrubs, &c 190 352 Pets, sheep 189 348 Shrubs, &c 190 352 Photographs 191 370 Shooks, box </td <td>" meal</td> <td>189</td> <td>350</td> <td>Saddlery and harness</td> <td>191</td> <td>366</td>	" meal	189	350	Saddlery and harness	191	366
" musical instruments 191 369 Salt 185 322 " spirits 190 368 Sashes and blinds 192 374 " vehicles 190 356 Scantling 187 33 Oysters fresh 185 329 Scantling 187 33 Pare 185 329 Scap iron 191 363 Palings 187 334 Scap iron 189 351 Palings 187 334 " grass 189 352 Palings 187 334 " other 189 352 Palings 187 334 " other 189 352 Palings 187 334 " other 189 352 Palings 180 354 Seeds, clover 189 352 Palings 187 334 " other 189 352 Palings 190 354 Sewing machines 191 362 Paper, wall 192 373 Shep, one year old or less 188 349 <td></td> <td>188</td> <td>344</td> <td></td> <td>191</td> <td></td>		188	344		191	
"seeds 189 352 Sand and gravel 185 322 "vehicles 190 356 Sashes and blinds 192 374 Oysters fresh 185 329 Scantling 187 333 Palis, &c 192 374 Scraps and grease 188 342 Palings 187 334 "grass 189 352 Pamphlets 190 354 Sewing machines 191 363 Paper, wall 192 373 Sheep, one year old or less 188 340 Papes, whole 189 348 Shrubs, &c 190 354 Pelts, sheep 189 348 Shrubs, &c 190 352 Photographs 191 360 Ships sold to other countries 191 370 Photographs 191 369 Shooks, box 187 336 Pickets 187 335 Shoes and boots 191 370 Pig, iron 191 360 Silver, metallic, contained in ore, &c 184 323 Piles and pile timb						
"spirits." 191 368 Sashes and blinds 192 374 "vehicles." 190 356 Scantling. 187 33 Oysters fresh. 185 329 Scrap iron 191 368 Palis 185 329 Scrap iron 191 368 Pails, &c. 192 374 Scrap iron 189 351 Palings 187 334 "other 189 352 Pamphlets 190 354 Sewing machines 191 363 Parts of carriages 190 356 "over one year old or less. 188 340 Pease, whole 189 348 "pelts 189 345 "split 189 345 Shingles 189 345 Photographs 189 345 Shingles 187 336 Pickets. 187 335 Shooks, box 187 336 Pig, iron 191 362 Silver, metallic, contained in ore, &c. 184 322 Piles and pile timber. 187 3						
"vehicles 190 356 Scantling. 187 335 Oysters fresh 185 329 Scrap iron 191 365 P Scraps and grease. 188 344 Pails, &c. 192 374 "flax. 189 351 Palings 187 334 "grass 189 352 Palings 187 334 "other 189 352 Palings 187 334 "other 189 352 Palings 187 334 "other 189 352 Palings 189 345 Sewing machines 191 363 Paper, wall. 192 373 Sheep, one year old or less. 188 340 Parts of carriages 190 356 "over one year old or less. 188 340 Pease, whole 189 348 Shrubs, &c. 190 352 Pelts, sheep 189 345 Shrips, sheep. 187 336				Sashes and blinds		
Pails, &c. 192 374 Scrap and grease. 181 345 Pails, &c. 192 374 "grass 189 351 Palings 187 334 "other 189 352 Pannphlets 190 354 Sewing machines 191 363 Paper, wall. 192 373 Sheep, one year old or less. 188 340 Parts of carriages. 190 356 "over one year old 188 340 Pease, whole 189 348 "pelts 189 348 "split 189 348 Shrubs, &c 190 352 Phosphates. 184 325 Shingles. 187 336 Photographs. 191 370 Shooks, box 187 336 Pianos 191 369 Shooks, box 187 336 Pig, iron 191 362 Silver, metallic, contained in ore, &c. 184 322 Pignents, &c. 184 324						
Pails, &c. 192 374 Palings 187 334 Parhyllets 190 354 Parry wall. 192 373 Parts of carriages 190 356 Pease, whole 189 348 Split 189 348 Split 189 348 Pelts, sheep 189 345 Photographs 191 360 Photographs 191 360 Photographs 191 360 Pickets 187 333 Pickets 187 333 Pigments, &c 188 342 Pigments, &c 188 343 Pigments, &c 188 345 Pigments, &c 188 345 Pigments, &c 188 346 Pigments, &c 188 346 Pigments, &c 188 346 Pigments, &c 188 346 Pigments, &c 188 346 Pigments, &c 188 346 Pigments, &c 188 324 Pilas and pile timber 187 336 Pine 187 333 Shoeks, hox 187 336 Pine 187 337 Pine 187 338 Pine 187 339 Pine 187 339 Pine 187 339 Pine 187 339 Pine 187 339 Pine 187 339 Pine 187 339 Soap 191 371 Pine 187 339 Pine 187 339 Soap 191 371 Pine 187 339 Soap 191 371 Splanks and boards 187 339 Planks and boards 188 323 Platinum 184 322 Pilesse 184 323 Pilnesse 187 335 Splitts, matches, &c 192 374 Plaster, &c, crude 184 323 Pilnesse 187 335 Splitts, matches, &c 192 374 Plaster, &c, crude 184 323 Pilnts, matches, &c 192 374 Plaster, &c, crude 184 323 Pilnts, matches, &c 192 374 Plaster, &c, crude 184 323 Pilnts, matches, &c 192 374 Plaster, &c, crude 184 323 Pilnts, matches, &c 192 374 Plaster, &c, crude 184 323 Pilnts, matches, &c 192 374 Plaster, &c, crude 184 323 Pilnts, matches, &c 192 374 Plaster, &c, crude 184 323 Pilnts, matches, &c 192 374 Plaster, &c, crude 184 323 Pilnts, matches, &c 192 374 Plaster, &c, crude 184 323 Pilnts, matches, &c 192 374 Plaster, &c, crude 184 323 Pilnts, matches, &c 192 374 Plaster, &c, crude 184 323 Pilnts, matches, &c 192 374 Plaster, &c, crude 184 323 Pilnts, matches, &c 192 374 Plaster, &c, crude 184 323 Pilnts, matches, &c 192 374 Plaster, &c, crude 184 323 Pilnts, matches, &c 192 374 Plaster, &c, crude 184 323 Pilnts and boards 189 348 Plaster &c, crude 184 323 Pilnts and boards 189 348 Plaster &c, crude 184 323 Pilnts and boards 189 348 Plaster &c, crude 184 323 Pilnt &c, crude 189 365 Pickes &						
Pails, &c. 192 374 Palings 187 334 Panphlets 190 354 Parts of carriages 190 356 Pesse, whole 189 348 "split 189 348 "over one year old or less 188 340 Pesse, whole 189 345 Pelts, sheep 189 345 Photographs 184 325 Phosphates 184 325 Pignents, &c 187 336 Pignents, &c 188 326 Pigs iron 191 362 Pigs and pile timber 187 337 Pine 187 337 Pine 187 337 Pine 187 337 Pine 187 337 Pine 187 337 Pine 187 337 Pine 187 337 Pine 187 337 Pine 187 338 Planks and boards 187 339 Planks and boards 187 339 Planks and boards 187 335 Planks and boards 187 335 Planks and boards 187 335 Planks and boards 187 335 Planks and boards 187 335 Planks and boards 187 335 Planks and boards 187 335 Planks and boards 187 335 Planks and boards 187 335 Planks and boards 187 335 Planks and boards 187 335 Planks and boards 187 335 Planks and boards 187 335 Planks and boards 184 322 Plaster, &c, crude 184 323 Plinte manual process 187 337 Plaster, &c, crude 184 323 Plinte passe 189 345 Plaster, &c, crude 184 323 Psplitte pease 189 352 Fig grass 189 352 Fig grass 189 352 Fig grass 189 352 Sewing machines 189 352 Sewing machines 198 352 Sewing machines 198 352 Sewing machines 198 352 Sewing machines 198 352 Sewing machines 198 352 Sewing machines 198 352 Sewing machines 198 352 Sewing machines 189 352 Sewing machines 198 352 Sewing machines 198 352 Sewing machines 198 352 Sewing machines 198 352 Sewing machines 198 352 Sewing machines 198 352 Sewing machines 198 352 Sewing machines 198 352 Sewing machines 189 352 Shoter over other count	Office Hosti	100	17217			
Pails, &c. 192 374 ("grass 189 352) Palings 187 334 ("other 189 352) Pannphlets 190 354 ("other 189 352) Paper, wall. 192 373 ("over one year old or less.") Parts of carriages. 190 356 ("over one year old 188 340) Pease, whole 189 348 ("oplts 189 348) "split 189 348 ("oplts 189 345) Pelts, sheep 189 348 ("oplts 189 345) Phosphates. 184 325 ("other countries.") Photographs. 191 370 ("other.") Pianos 191 369 ("other.") Pig, iron 191 362 ("other.") Pigs and pile timber. 187 336 ("other.") Pine. 187 339 ("other.") "deals. 186	P					
Pails, &c. 192 374 " grass 189 352 Palings 187 334 " other 189 352 Pamphlets 190 354 Sewing machines 191 363 Paper, wall. 192 373 Sheep, one year old or less 188 340 Parts of carriages 190 356 " over one year old 188 340 Pease, whole 189 348 " over one year old 188 340 Pease, whole 189 348 " over one year old 188 340 Pease, whole 189 348 " over one year old or less 188 340 Pease, whole 189 348 " over one year old 188 340 Pelts 186 348 " over one year old or less 188 340 Pelts 187 348 Shrubs, &c 190 352 Plotographs 189 345 Ships old to other countries 187 336 Picket	*					
Palings 187 334 "other 189 352 Pannphlets 190 354 Sewing machines 191 363 Paper, wall. 192 373 Sheep, one year old or less. 188 348 Parts of carriages 190 356 "over one year old or less. 188 349 Pease, whole 189 348 "pelts 189 345 Yels, sheep 189 348 Shrubs, &c. 190 352 Plosphates. 184 325 Shingles. 187 336 Photographs. 191 370 Shooks, box 187 336 Pianos 191 369 Shooks, box 187 336 Pig, iron 191 362 Silver, metallic, contained in ore, &c. 184 323 Pignents, &c. 184 324 Skins, other than fur. 188 342 Piles and pile timber. 187 335 Sleepers and railroad ties 187 338 "	Poils fro	100	97.1			
Pamphlets 190 354 Sewing machines 191 363 Paper, wall. 192 373 Sheep, one year old or less. 188 340 Parts of carriages 190 356 "over one year old 188 340 Pease, whole 189 348 "pelts 189 345 "split 189 348 Shrubs, &c 190 352 Pelts, sheep 189 348 Shrubs, &c 190 352 Phosphates 184 325 Ships sold to other countries 191 370 Photographs 191 370 Shooks, box 187 336 Pianos 191 369 "other 187 336 Pickets 187 335 Shoes and boots 191 362 Pig, iron 191 362 Silver, metallic, contained in ore, &c 184 324 Piles and pile timber 187 337 Skins, other than fur. 188 342 Piles and pile				81400		
Paper, wall. 192 373 Sheep, one year old or less. 188 340 Parts of carriages 190 356 "over one year old 188 340 Pease, whole 189 348 "pelts 189 345 "split 189 348 Shrubs, &c 190 352 Pelts, sheep 189 345 Shingles 187 336 Photographs 191 370 Shooks, box 187 336 Photographs 191 369 "other 187 336 Pianos 191 369 "other 187 336 Pickets 187 335 Shoes and boots 191 362 Pig, iron 191 362 Silver, metallic, contained in ore, &c 184 324 Pigs and pile timber 187 337 Where than fur. 188 342 Pine 187 339 Sleepers and railroad ties 187 338 "deals 187				Done		
Parts of carriages. 190 356 "over one year old 188 346 Pease, whole 189 348 "pelts 189 345 "split 189 348 Shrubs, &c 190 352 Pelts, sheep 189 345 Shingles. 187 336 Phosphates. 184 325 Ships sold to other countries. 191 370 Photographs. 191 369 Shooks, box 187 336 Pianos. 191 369 "other. 187 336 Pickets. 187 335 Shoes and boots 191 362 Pig, iron 191 362 Silver, metallic, contained in ore, &c. 184 324 Pigments, &c 184 324 Skins, other than fur. 188 342 Piles and pile timber 187 337 "the produce of fish, &c. 186 331 Pine 187 333 Soup 191 372 "deals 18						
Pease, whole 189 348 " pelts 189 345 " split 189 348 Shrubs, &c 190 352 Pelts, sheep 189 345 Shingles 187 336 Phosphates 184 325 Ships sold to other countries 191 370 Photographs 191 370 Shooks, box 187 336 Pianos 191 369 " other 187 336 Pickets 187 335 Shooks, box 187 336 Pig, iron 191 362 Silver, metallic, contained in ore, &c 184 323 Pig, iron 191 362 Silver, metallic, contained in ore, &c 184 323 Pig, iron 191 362 Skins, other than fur. 188 342 Piles and pile timber 187 339 Sleepers and railroad ties 186 331 Pine 187 339 Sleepers and railroad ties 187 338 " dea						
"split" 189 348 Shrubs, &c. 190 352 Pelts, sheep 189 345 Shingles. 187 336 Phosphates 184 325 Ships sold to other countries. 191 370 Photographs. 191 370 Shooks, box 187 336 Pianos 191 369 "other. 187 336 Pickets. 187 335 Shoes and boots 191 362 Pig, iron 191 362 Silver, metallic, contained in ore, &c. 184 324 Pigments, &c 184 324 Skins, other than fur. 188 342 Piles and pile timber. 187 337 "the produce of fish, &c. 186 331 Pine. 187 339 Sleepers and railroad ties 187 338 "deals. 187 333 Soap 191 371 "doss. 186 333 Soap 191 372 "timber, red, square. <						
Pelts, sheep 189 345 Shinglés. 187 336 Phosphates. 184 325 Ships sold to other countries. 191 370 Photographs. 191 370 Shooks, box 187 336 Pianos. 191 369 "other. 187 336 Pickets. 187 335 Shoes and boots 191 362 Pig, iron 191 362 Silver, metallic, contained in ore, &c. 184 324 Pigments, &c. 184 324 Skins, other than fur. 188 342 Piles and pile timber. 187 337 "the produce of fish, &c. 186 331 Pine. 187 333 Sleepers and railroad ties 187 338 "deals. 187 333 Soap 191 371 "timber, red, square. 187 339 Sole and upper leather 191 362 "white, square. 187 339 Spars and masts 187 337				ports		345
Phosphates 184 325 Ships sold to other countries 191 370 Photographs 191 370 Shooks, box 187 336 Pianos 191 369 " other 187 336 Pickets 187 335 Shoes and boots 191 362 Pig, iron 191 362 Silver, metallic, contained in ore, &c. 184 323 Pigenents, &c 184 324 Skins, other than fur. 188 342 Piles and pile timber 187 339 Sleepers and railroad ties 186 331 Pine 187 339 Sleepers and railroad ties 187 338 " deals 187 333 Souff 192 372 " logs 186 333 Soup 191 371 " timber, red, square 187 339 Spars and masts 187 337 Planks and boards 187 335 Spirits, N.E.S 191 365 Plaster, &						352
Photographs. 191 370 Shooks, box 187 336 Pianos 191 369 "other. 187 336 Pickets. 187 335 Shoes and boots 191 362 Pig, iron 191 362 Silver, metallic, contained in ore, &c. 184 323 Pignents, &c. 184 324 Skins, other than fur. 188 342 Piles and pile timber. 187 337 Skins, other than fur. 186 331 Pime 187 339 Sleepers and railroad ties 187 338 " deals. 187 333 Snuff 192 372 " logs. 186 333 Soap 191 365 " timber, red, square 187 339 Spars and masts 187 337 Planks and boards 187 335 Spirits, N.E.S 191 365 Platinum 184 323 Splints, matches, &c 192 374 Plaster, &c., crude<						336
Photographs. 191 370 Shooks, box 187 336 Pianos. 191 369 "other. 187 336 Pickets. 187 335 Shoes and boots 191 362 Pig, iron. 191 362 Silver, metallic, contained in ore, &c. 184 323 Pignents, &c. 184 324 Skins, other than fur. 188 342 Piles and pile timber. 187 337 "the produce of fish, &c. 186 331 Pine. 187 339 Sleepers and railroad ties. 187 338 "deals. 187 333 Snuff 192 372 "logs. 186 333 Soap. 191 361 "timber, red, square. 187 339 Spars and masts. 187 337 Planks and boards. 187 335 Spirits, N.E.S. 191 365 Platinum. 184 323 Splints, matches, &c. 192 374 Plaster,	Phosphates					370
Pianos 191 369 "other. 187 336 Pickets. 187 335 Shoes and boots 191 362 Pig, iron 191 362 Silver, metallic, contained in ore, &c. 184 323 Pigments, &c. 184 324 Skins, other than fur. 188 342 Piles and pile timber. 187 337 "the produce of fish, &c. 186 331 Pine. 187 333 Sleepers and railroad ties 187 338 "deals. 187 333 Soup 191 372 "timber, red, square 187 339 Sole and upper leather 191 365 "white, square 187 339 Spars and masts 187 337 Planks and boards 187 335 Spirits, N.E.S. 191 368 Plaster, &c., crude 184 323 Splints, matches, &c 192 374	Photographs	191	370	Shooks, box	187	336
Pickets. 187 335 Shoes and boots 191 365 Pig, iron. 191 362 Silver, metallic, contained in ore, &c. 184 323 Pigments, &c. 184 324 Skins, other than fur. 188 322 Piles and pile timber. 187 337 "the produce of fish, &c. 186 331 Pine. 187 339 Sleepers and railroad ties 187 338 "deals. 186 333 Souff 192 372 "timber, red, square. 187 339 Sole and upper leather 191 365 "white, square. 187 339 Spars and masts 187 337 Planks and boards. 187 335 Spirits, N.E.S. 191 365 Platinum. 184 323 Splints, matches, &c. 192 374 Plaster, &c., crude. 184 323 Split pease 189 348		191	369	" other	187	336
Pig, iron. 191 362 Silver, metallic, contained in ore, &c. 184 323 Pigments, &c. 184 324 Skins, other than fur. 188 342 Piles and pile timber. 187 337 "the produce of fish, &c. 186 331 Pine. 187 339 Sleepers and railroad ties. 187 338 "deals. 187 333 Souff 192 372 "logs. 186 333 Soap 191 371 "timber, red, square. 187 339 Sole and upper leather 191 365 "white, square. 187 339 Spars and masts 187 337 Planks and boards. 187 335 Spirits, N.E.S. 191 368 Platinum. 184 323 Splints, matches, &c. 192 374 Plaster, &c., crude. 184 323 Split pease 189 348	Pickets	187	335	Shoes and boots	191	365
Pigments, &c 184 324 Skins, other than fur. 188 342 Piles and pile timber. 187 337 "the produce of fish, &c 186 331 Pine. 187 339 Sleepers and railroad ties 187 38 "deals. 187 333 Snuff 192 372 "logs. 186 333 Soap 191 371 "timber, red, square 187 339 Sole and upper leather 191 365 "white, square 187 339 Spars and masts 187 337 Planks and boards 187 335 Spirits, N.E.S 191 368 Platinum 184 323 Splints, matches, &c 192 374 Plaster, &c., crude 184 323 Split pease 189 348						323
Piles and pile timber. 187 337 "the produce of fish, &c. 186 331 Pine. 187 339 Sleepers and railroad ties. 187 338 "deals. 187 333 Snuff 192 372 "logs. 186 333 Soap 191 371 "timber, red, square. 187 339 Sole and upper leather. 191 365 "white, square. 187 339 Spars and masts 187 337 Planks and boards 187 335 Spirits, N.E.S. 191 368 Platinum 184 323 Splints, matches, &c. 192 374 Plaster, &c., crude 184 323 Split pease 189 348	Pigments, &c					342
Pine 187 339 Sleepers and railroad ties 187 338 "deals 187 333 Snuff 192 372 "logs 186 333 Soap 191 371 "timber, red, square 187 339 Sole and upper leather 191 365 "white, square 187 339 Spars and masts 187 337 Planks and boards 187 335 Spirits, N.E.S 191 368 Platinum 184 323 Splints, matches, &c 192 374 Plaster, &c., crude 184 323 Split pease 189 348						
"deals. 187 333 Snuff 192 372 "logs. 186 333 Soap 191 371 "timber, red, square. 187 339 Sole and upper leather 191 365 "white, square. 187 339 Spars and masts 187 337 Planks and boards. 187 335 Spirits, N.E.S. 191 368 Platinum. 184 323 Splints, matches, &c. 192 374 Plaster, &c., crude. 184 323 Split pease 189 348						
"logs." 186 333 Soap. 191 371 "timber, red, square. 187 339 Sole and upper leather. 191 365 "white, square. 187 339 Spars and masts. 187 337 Planks and boards. 187 335 Spirits, N.E.S. 191 368 Platinum. 184 323 Splints, matches, &c. 192 374 Plaster, &c., crude. 184 323 Split pease. 189 348						
"" white, square. 187 339 Spars and masts. 187 337 Planks and boards. 187 335 Spirits, N.E.S. 191 368 Platinum. 184 323 Splints, matches, &c. 192 374 Plaster, &c., crude. 184 323 Split pease. 189 348						
"" white, square. 187 339 Spars and masts. 187 337 Planks and boards. 187 335 Spirits, N.E.S. 191 368 Platinum. 184 323 Splints, matches, &c. 192 374 Plaster, &c., crude. 184 323 Split pease. 189 348	" timber, red, square					
Planks and boards 187 335 Spirits, N.E.S. 191 368 Platinum 184 323 Splints, matches, &c. 192 374 Plaster, &c., crude 184 323 Split pease 189 348						
Platinum	willte, square					
Plaster, &c., crude						
ground						
	ground	191	901	[Spool wood, &c	104	0/4

SESSIONAL PAPER No. 11

Articles.	Summary Statement.	General Statement.	Articles.	Summary Statement.	Genera 1 Statement.
s	Page, part 1.		т	Page, part 1.	Page, part 2.
Spruce deals	187	334	Trimmed Mica	184	324
" logs	186 191	333	Trimmings and other house furnishings	192	374
Stave bolts	187	338	Tubs, &c	192	374
Staves, standard	187	336	Twines	190	357
" other and headings	187	336	· U		
Steel, manufactures of Stems and cuttings, tobacco	191 192	$\frac{362}{372}$,		
Stone, ornamental, granite, marble,	102		Undressed furs	188	342
&c., unwrought	185	325	" poultry, &c	188	344
Stone, ornamental, granite, marble,	192	371	Untrimmed mica	184 191	$\frac{324}{365}$
Stone, building, freestone, limestone,	102	9/1	Upper leather	185	325
&c., unwrought	184	326	" freestone, &c	185	326
Stone, building, manufactured	192	371		1	
Stoves	191 190	362 352	v		
Sugar, maple	189	351	· ·		
" of all kinds, N.E.S	192	371	Vehicles, other	190	356
" house syrup	192 190	371 354	Vegetables, canned or preserved potatoes	190 190	352 353
Sulphuric acid	188	340	turnips	190	353
Sweepings, jewellers'	191	365	" other	190	353
			Vinegar Vines grape	192 190	373 353
Т			· mes grape	100	350
Tanbark	186	332	W		
Tails	189	345	Wasta cotton	100	950
Tallow Tamarack posts	189 187	345 338	Waste, cotton	190 184	$\frac{359}{324}$
Tar	192	371	Wagons	190	356
Tea	192	377	Wall paper	192	373
Telegraph poles.	187	337	Wearing apparel	190 189	$\frac{357}{349}$
Timber, square. viz.:— Ash	187	338	Wheat flour	189	349
Birch	187	338	Whisky	191	367
Elm	187	338	Whole pease	189	348
Maple Oak	187	338	Wines	191	368
Pine, red	187	339	Barrels, empty	192	373
" white	187	339	Doors, sashes and blinds	192	374
Piles	187	337 339	For pulp Household furniture	$\frac{188}{192}$	339
All other	192	372	Lathwood	186	332
Tobacco, viz:—			Matches and match splints	192	374
Cigars and cigarettes	192	372	Mouldings, trimmings and other	100	977.4
	190 192	352	house furnishings Pails, tubs, churns and other hollow	192	374
Leaf			woodenware	192	374
Leaf		372		102	
Leaf . Snuff . Stems and cuttings . All other, N.E.S .	192 192	373	Pulp	192	375
Leaf . Snuff . Stems and cuttings . All other, N.E.S . Tongues.	192 192 188	373 344	PulpSpool wood, &c	192 192	374
Leaf . Snuff . Stems and cuttings . All other, N.E.S .	192 192 188 185	373	Pulp	192	

