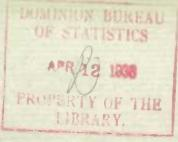
32 009

1



No. 4

CANADA

DEPARTMENT OF TRADE AND COMMERCE DOMINION BUREAU OF STATISTICS AGRICULTURAL BRANCH

Vol. 21

STOCKS

OF


DAIRY AND POULTRY PRODUCTS

APRIL 1, 1938

Published by Authority of the HON. W.D. EULER, M.P. Minister of Trade and Commerce.

> OTTAW**A** 1938

+ + +



DEFART INT OF TRADE AND CONLERCE DOMINION BUREAU OF ST TISTICS - CANADA AGRICULTURAL BRANCH

(Issued April 11, 1938 at 4 p.m.)

Dominion Statistician:	R.	H.	Crats, LL.D., F.R.S.C., F.S.S.(Hon.)
Chief, Agricultural Branch:	T.	1.	Grindley, Ph.D.
In Charge, Cold Storage Statistics:	J.	K.	Finlayson, B.S.A.

STOCKS OF DAIRY AND POULTRY PRODUCTS, APRIL 1, 1938.

CRE-MERY BUTTER. The grand total of Canadian creamery butter on hand in Canada at the opening of business on April 1, 1938, amounted to 4,538,513 lb., consisting of 4,133,151 lb. actually reported and 405,362 lb. estimated for firms that failed to report. Of the grand total, 1,687,181 lb. were held in cold storage warehouses and 2,851,332 lb. in dairy factories.

The grand Total Stocks are 50.4 per cent less than last year. The net "Out-of-Storage" movement for the month of March 1938 was 5.7 million 1b. as compared with 9.6 million 1b. for March 1937.

The apparent disappearance of Canadian creamery butter during March was 15.6 million 1b. as compared with 19.8 million 1b. a year ago.

In addition to the above, however, it is to be noted that approximately 1,630,000 lb. of imported creamery butter (not "In Bond") was on hand on April 1, 1938, and there was also 154,000 lb. "In Bond".

Carloads of butter in transit by rail and at railway terminals, reported by the railway companies, amounted to 224,000 lb.

DAIRY BUTTER.

The stocks of this commodity as reported at April 1, 1938 amounted to 12,787 lb., which is a decrease of 86.9 per cent from last year.

CHEESE.

Warehouses and dairy factories reported 21,222,308 lb. of cheese. Adding 69,221 lb. as the estimate for outstanding firms, a grand total of 21,291,529 lb. is shown. Firms just added to our list, contributed approximately 1.1 million 1b.

These figures represent an increase of 3.3 million 1b. over last year and a net "Out-of-Storage" movement of 2.8 million 1b., which is 700,000 1b. more than the same movement for March 1937. The apparent disappearance is 3.6 million lb. as compared with 3.3 million 1b. last year, without adjusting for firms just added to our list.

CONCENTRATED MILK PRODUCTS. Whole Milk products amounted to 7,037,451 lb. of which Evaporated Whole Milk was 6,290,402 1b.

By-Products totalled 1,190,070 lb. Included in this amount are 958,034 lb. of Skim Milk Powder.

EGGS.

Cold Storage eggs are reported to a total of 431,391 dozens.

Fresh eggs amounted to a total of 707,395 dozens.

Total Shell eggs show a net "Into-Storage" movement of 582 thousard dozens during the month as compared with an "Out-of-Storage" movement of 208 thousand dozens a year ago.


Shell eggs in transit at April 1, 1938, amounted to 58,920 dozens.

<u>Frozen</u> eggs amounted to 2,239,021 lb., the net "Out-of-Storage" movement being 442 thousand lb. as compared with 332 thousand lb. last year.

DRESSED POULTRY. Chickens in stock amounted to 2,137,076 lb.; fowl to 739,279 lb., and turkeys to 3,191,388 lb. Total stocks of all poultry amounted to 6,263,207 lb.

The net"Out-of-Storage" movement is 1.7 million 1b. as compared with 3.2 million 1b. in March 1937.

Foultry in transit at April 1, 1938, amounted to 94,000 lb.



CREAMERY BUTTER


STOCKS IN COLD STORAGES AND CAIRY FACTORIES IN CANADA, APRIL 1, 1938.

with comparative holdings at april 1, 1937 and March 1, 1938.

CANADA	April 1, 1937	APRIL 1, PRELIMIN		March 1, Revi	
	16.	1b.		11).
Total Stocks Reported		4,133,1	5)	10,173,702	
Total Stocks Estimated		405,3		20,660	
GRAND TOTAL	9,152,773	4,538,5		10,	194,362
In Cold Storages					
Stocks Reported					
Stocks Estimated				117	
TOTAL	5,229,502	1,687,1	81	5,	836,119
In Dairy Factories					
Stocks Reported		2,445,9	70	4,	337,583
Stocks Estimated		405,3			20,660
TOTAL	3,923,271	2,851,3		4,	358,243
Province		Reported	Estimate	Reported	Estimate
Ominan Eduard Island	lb.	1b.	lb.	16.	lb.
Prince Edward Island In cold storages	5,048	39,910		67,083	
In dairy factories	32,518	17,984,		21,108	
TOTAL	37,566	57,894		88,191	
Nova Scotia	.,	1			
In cold storages	45,163	30,616 ,		127,927	
In dairy factories	73,878	54,719	13,005	91,907	1,647
TOTAL	119,041	85,335	10,000	219,834	-10-1
	220,011	98,3	540*		481*
New Brunswick					
In cold storages	82,844	7,462		28,259	
In dairy factories	83,197	48,342	28,784	109,644	18,013
TOTAL	166,041	55,804		137,903	
		84,5	88*	155,	,916*
Quebec					
In cold storages	2,233,366	473,889		3,204,317	
In dairy factories	445,664	338,864	177,575	734,428	1,000
TOTAL	2,679,030	812,753		3,938,745	
Ontario		990,3	28*	3,939,	740
In cold storages	1,708,363	487,041		1,245,090	
In dairy factories	1,625,090	859,610	121,536	1,601,853	
TOTAL	3,333,453	1,346,651	202,000	2,846,943	
		1,468,1	.87*	Lington in	
Manitoba					
In cold storages	578,709	318,978		539,680	
In dairy factories	461,283	327,681	40,235	560,826	
TOTAL	1,039,992	646,659		1,100,506	
Saskatchewan		686,8	94*		
In cold storages	32,401	9,891		35,098	
In dairy factories	293,582	222,341		344,072	
TOTAL	325,983	232,232		379,170	
Alberta	03 5 603	100 000		0.00	
In cold storages	215,881	128,258	0.340	265,674	
In dairy factories	618,104	404,881	9,147	516,865	
TOTAL	833,985	533,139 542,28	6*	782,539	
British Columbia		046,60	0		
In cold storages	327,727	191,136		322,991	
In dairy factories	289,955	171,548	15,080	356,880	
TOTAL	617,682	362,684	10,000	679,871	
		377,76			

* Provincial Grand Total.

** <u>Note</u>: In addition to the above figures approximately 1,630,000 lb. of imported creamery butter (not "In Bond") and 154,000 lbe. "In Bond have been reported separately.



STOCKS IN STORAGE WAREHOUSES AND DAIRY FA TORIES IN CANADA, APRIL 1, 1938

With Comparative Holdings at April 1, 1937 and March 1, 1938.


CANADA	April 1, 1937	APRIL 1, 1 PRELIMIN		March 1, Revis	
	1b.	lb.		1b.	
Total Stocks Reported		21,222,3	00	24.04	4,679
Total Stocks Estimated		69,2		1	4,813
GRAND TOTAL	18,008,959	21,291,5			9,492
In Storages			and a second sec		
Stocks reported					
Stocks estimated					
TOTAL	17,067,230	20,418,2	01	23,05	8,256
In Dairy Factories					
Stocks Reported		804,1		11	6,423
Stocks Estimated	041 890	59,2		11	4,813
TOTAL	941,729	873,3			1,236
Province		Reported		Reported	Estimate
Prince Edward Island	16.	1b.	lb.	lb.	1b.
In storages	18,778	14,120		28,698	
Nova Scotia					
In storages	22,483	40,704		38,864	
New Brunswick					
In storages	12,454	11,479		6,128	
Quebec					
In storages	8,887,739	10,044,515		11,123,550	
In dairy factories	67,700	48,140	7,000	72,717	
TOTAL	8,955,439	10,092,655		11,196,267	
Ontario		10,	099,655*		
In storages	7,337,550	9,578,728		10,991,961	
In dairy factories	480,085	406,737	36,772	489,471	
TOTAL	7,817,635	9,985,465		11,481,432	
Manitoba		10,	022,237*		
In storages	225,645	187,996		203,238	
In dairy factories	51,751	49,878	10,528	50,244	4,813
TOTAL	277,396	237,874		253,482	
			248,402*	258	,295*
Saskatchewan					
In storages	97,365	29,903		46,116	
In dairy factories	102,608	43,803		55,322	
TOTAL	199,973	73,706		101,438	
Alberta	0.05 505				
In storages	207,583	286,176		350,010	
In dairy factories TOTAL	172,903 380,486	217,341 503,517		272,376 622,386	
	000,100	000,017		000,000	
British Columbia In storages	257,633	224,580		269,691	
In dairy factories	66,682	38,208	14,921	46,293	
TOTAL	324,315	262,788	AT 9 DEL	315,984	
	,		277,709*	1	

•••• •

.

.

* Provincial Grand Total. ** Includes approximately 1.1 million 1b. of cheese held by firms added to the list as of January 1, 1938.



DAIRY BUTTER AND CONCENTRATED MILK

DAIRY BUTTER STOCKS IN COLD STORAGES AND DAIRY FACTORIES IN CANADA,

APR	IL	1,	19	38.	

With Comparative Figures for April 1, 1937 and March 1, 1938.

	April 1, 1937	APRIL 1, 1938 PRELIMINARY	March 1, 1938 Revised
	lb.	lb.	1b.
CANADA	97,917	12,787	41,110
Maritime Provinces	24,554	426	18,501
Quebec	40,803	1,948	3,794
Ontario	5,126	559	1,714
Manitoba	9,865	460	264
Saskatchewan	6,429	861	2,413
Alberta	6,792	1,425	5,118
British Columbia	4,348	7,108	9,306

STOCKS OF CONCENTRATED MILK IN COLD STORAGES, WAREHOUSES, AND DAIRY FACTORIES

IN CANADA, AFRIL 1,1938.


With Comparative Figures for April 1, 1937 and March 1, 1938.

	April 1, 1937	APRIL 1, 1938 [*] PRELIMINARY	March 1, 1938* Revised
Concentrated Whole Milk Pr	lb.	lb.	lb.
Concentrated whole MILK PI	oducts		
Condensed Whole Milk	633,019	316,848	344,981
Evaporated Whole Milk	6,288,148	6,290,402	7,453,967
Whole Milk Powder	389,166	424,115	301,189
Cream Powder	8,385	6,086	2,113
Total Whole Milk Product	s 7,318,718	7,037,451**	8,102,250
Concentrated Milk By-Produ	cts		
Condensed Skim Milk	198,559	89,373	84,082
Evaporated Skim Milk	8,326	(x)	(x)
Skim Milk Powder	907,726	958,034	1,075,751
Buttermilk Powder	32,756	81,994	357,723
Casein	27,092	60,669	84,504
Total Milk-By-Products	1,174,459	1,190,070**	1,602,060

* Owned and held BY and/or FOR manufacturers. ** Reports of 3 firms not received in time to be included in this statement.

(x) Less than three reports received.

4.



EGGS

EGGS IN COLD STORAGES, AND DAIRY FACTORIES IN CANADA,

APRIL 1, 1938.

With Comparative Figures for April 1, 1937 and March 1, 1938.

+ 1

COLD STORAGE

	April 1, 1937	APRIL J., 1938 PRELIMINARY	March 1, 1938 Revised
	Doz.	Doz.	Doz.
CANADA	459,809	431,391	262,952
Maritime Provinces Quebec Ontario Manıtoba Saskatchewan Alberta British Columbia	7.075 71,753 123,174 28,999 4,656 33,937 190,215	(x) 1,260 38,984 68,289 30,523 92,837 199,490	12,458 47,915 9,581 5,681 21,139 19,268 146,910

FRECH


	April 1, 1937	APRIL 1, 1938 FRELIMINARY	March 1, 1938 Pevised
	Doz.	Doz.	Doz.
CANADA	698,151	707,395	294,139
Maritime Provinces Quebec Ontario Manitoba Saskatchewan Alberta British Columbia	14,333 180,331 251,092 57,909 48,868 82,822 62,796	13,979 56,292 339,695 86,749 66,759 90,015 53,876	6,550 87,420 142,694 9,935 2,184 6,338 39,018

FROZEN

	April 1, 1937	APRIL 1, 1938 PRELIMINARY	March 1, 1938 Revised
	Lb.	Lb.	Lb.
CANADA	2,449,063	2,239,021	2,680,641
Maritime Provinces Quebec Ontario Manitoba Saskatchewan Alberta British Columbia	12,400 163,620 1,539,856 690,149 4,123 15,334 23,581	55,664 277,686 1,321,992 488,352 13,456 27,580 54,291	72,504 391,716 1,549,864 566,255 20,036 34,631 45,635

(x) Less than three reports received, not included in total.

5.



DRESS D POULTRY

STOCKS IN COLD STORAGES, KILLING PLANTS AND DAIRY FACTORIES IN CANADA,

APRIL	1,	T	938	10

With Comparative Figures for April 1, 1937 and March 1, 1938.


	April 1	APRIL 1,	March 1,	April 1,	APRIL 1,	March 1;
	1937	1938	1938	1937	1938	1938
		PRELIMINARY	Revised		PRELIMINARY	Revised
	lb.	lb.	16,	lb.	1b.	lb.
		TOTAL			BROILERS	
CANADA	10,787,878	6,263,207	7,959,847	189,979	39,355	55,566
Maritimes	232,871	127,812	220.923	8,772	918	1,006
Quebec	2.414.800	1,616,782	1,818,791	22,724	10,562	11,226
Ontario	2.994.246	1,570,979	2,020,092	48 991	17,815	29,677
Manitoba	3,257,469	1,521.622	2,227,336	36,477	1,810	5,575
Saskatchewan	593,214	234,537	322,314	7,823	(x)	(x)
Alberta	783,878	521,569	676.658	17,836	5,266	5,246
Br.Columbia	511,400	669.906	673,753	47,356	2,984	6,836
DI.OOIUNDII	511,200		010,100		2,304	0,000
	The state	CHICKENS			FOW	
CANADA	4,138,202	2,137,076	2,815,548	2,259,582	739,279	1,204,885
Maritimes	72,145	48.236	74,3.86	20,573	97 060	48,108
Quebec	931,194		528,610	367,205	23,969	259,459
Ontario	1,673,457	437,334	: 1,009,444	361,971	183,153	306,728
Manitoba	935,178	992,330	587,933	873,982	203,576	217,653
Saskatchewan		317,056			79,854	
	138,714	35.927	69,127	297,277	66,041	93,665
Alberta	275,188	210,366	249.765	280,862	117,489	191,451
Br.Columbia	112,326	95,927	96,283	37,711	65,190	87,821
		DUCKS			GEESE	
CANADA	96,942	36,895	60,488	106,724	16,492	19,803
Maritimes	2,737	814	1,116	7,181	653	636
Quebec	36,752	16,664	23,749	7,912!	2,996	4,253
Ontario	23,590	11 022	18,234	24,688	1,961	3,904
Manitoba	17,957	8.308	9,499	56.553	4,790	6.747
Saskatchewan	894	(x)	(x)	3,117	363	556
Alberta	2,161	832	1,123	3,978	735	1.177
Br.Columbia	12,851	2,355	6,767	3,295	4,994	2,530
		TURKEIS			UNCLASSIFIE	D
CANADA	3,662,918	3,191,388	3,624,804	333,531	102,722	174,753
					TOPLIE	1
Maritimes	74,576	18,674	35,234	46,887	34,548	60,637
Quebec	1,019,080	950,401	973,880	29,932	15,672	17,414
Ontario	663,438	300,308	372,827	198,111	43,967	79,278
Manitoba	1,295,586	1,111,409	1,399,153	21,736	1,495	776
Saskatchewan	114,777	128,856	153,454	30,612	3,343	5,512
Alberta	199,641	185,277	230,515	4,212	1,704	7,381
Br.Columbia	295,820	496,463	469,741	2,041	1,993	3,755
						1

(x) Included in "Unclassified".

i.

Ť.

ΰ.



CARLOADS

CARLOADS OF BUTTER, EGGS AND POULTRY IN TRANSIT, IN CANADA,

AT MID-DAY APRIL 1, 1938.

With Comparative Figures for April 1, 1937 and March 1, 1938.					
			April 1, 1937	APRIL 1, 1938 PRELIMINARY	March 1, 1938 Revised
Canada -	Butter Eggs Poultry	(Pounds) (Dozens) (Pounds)	336,000 58,920 50,000	224,000 58,920(1) 94,000(2)	117,600 29,460 44,000
Maritime Provinces	-Butter Eggs Poultry	(Pounds) (Dozens) (Pounds)	50,000	28,000	-
Quebec-	Butter Eggs Poultry	(Pounds) (Dozens) (Pounds)	28,000	-	89,600 14,730
Ontario-	Butter Eggs Poultry	(Pounds) (Dozens) (Pounds)	140,000 14,730 -	140,000 14,730 72,000	28,000 14,730 22,000
Manitoba	Butter Eggs Poultry	(Pounds) (Dozens) (Pounds)	56,000 29,460 -	56,000 29,460 -	-
Saskatchewan-	Butter Eggs Poultry	(Pounds) (Dozens) (Pounds)	56,000 14,730 -	14,730 22,000	-
Alberta-	Butter Eggs Poultry	(Pounds) (Dozens) (Pounds)	28,000		- 22,000
British Columbia-	Butter Eggs Poultry	(Pounds) (Dozens) (Pounds)	28,000		-

CARLOADS OF BUTTER, EGGS AND POULTRY AT PRINCIPAL RAILWAY TERMINALS IN CANADA


AT MID-DAY APRIL 1, 1938*

With Comparative Figures for April 1, 1937 and March 1, 1938.					
	A	pril 1, 1937	APRIL 1, 1938 PRELIMINARY	March 1, 1938 Revised	
Montreal-	Butter (Founds) Eggs (Dozens) Poultry (Pounds)	28,000	-	-	
Toronto-	Butter (Pounds) Eggs (Dozens) Poultry (Pounds)	56,000 - -	14,730		
Winnipeg-	Butter (Pounds) Eggs (Dozens) Foultry (Pounds)	-	56,000 14,730 -	-	
Edmonton-	Butter (Pounds) Eggs (Dozens) Poultry (Pounds)		-	-	
Vancouver	Butter (Pounds) Eggs (Dozens) Poultry (Pounds)		-	Ē	

* Figures for Terminals included in "Carloads in Transit."

(1) Includes 44,190 doz. eggs consigned for export.

(2) Includes 50,000 lbs. poultry consigned for export.



CITIES

.

.

-4

STOCKS OF BUTTER, CHIESE AND EGGS IN THE PRINCIPAL CITIES OF CANADA

APRIL 1, 1938.

With Comparative Figures for April 1, 1937 and Revised Totals for March 1, 1938.


Freedoments and realizing to a manufacture series and	CREAMERY BUTTER *		DAIRY BUTTER	CHEESE	
	APRIL 1, 1938	April 1, 1937	<u>APRIL 1</u> , 1938	<u>APRIL 1</u> , 1938	April 1, 1937
	15.	J.b.	lb.	lb.	lb.
Quebec	166 460	355,760	(x)	84,232	31.887
Montreal	461,980	2,014,513	(x)	9,973,725	8,866,602
Toronto	420.562	1,681,549	451	3,600,692	2,914,518
Winnipeg	498,004	799,351	(x)	198,788	244,661
Regina)) Saskatoon)	57 ,144	112,987	(x)	34,894	140,055
Calgary	181,549	231,207	(x)	223,079	131,750
Edmonton	197,296	313,793	1,357	164,023	169,204
Vancouver	253,777	455,158	(x)	206,922	220,200
TOTAL 9 CITIES	2,236,772	5,964,258	10,170	14,486,355	12,718,877
March 1, 1938	6,5	03,128	20,075	16,1	08,427

EGGS

	COLD STORAGE		FRESH	FROZ	FROZEN	
	<u>APRIL 1,</u> 1938	April 1, 1937	<u>APRIL 1,</u> 1938	<u>APRIL 1,</u> 1938	April 1, 1937	
	doz.	doz.	doz.	lb.	lb.	
Quebec	(x)	1,261	11,755	16,773	17,202	
Montreal	(x)	68,842	39,471	260,913	146,418	
Toronto	16,740	21,900	178,763	539,663	797,550	
Winnipeg	68,190	28,200	65,093	488,352	690,149	
Regina)) Saskatoon)	17,180	780	12,333	8,755	3,401	
Calgary	47,357	19,117	7:724	3,730	4,750	
Edmonton	45,480	14,610	66,188	23,850	10,584	
Vancouver	196,048	189,415	41,218	53,635	23,581	
TOTAL 9 Cities	391,505	344,125	422,545	1,395,671	1,693,635	
March 1, 1938	236	265	200,536	1,72	25,408	

(x) Less than three reports received but stocks included in total.

* Note: See footnote on page 2, re imported butter.



50

1 · ·

٩

With Comparative Figures for April 1, 1937 and Comparative Totals for March 1, 1938.

	AFRIL 1, 1938 PRELIMINARY	April 1, 1937	APRIL 1, 1938 PRELIMINARY	April 1, 193
	lb.	1b.	lb.	lb.
	TOTAL		BROILERS	
Curches	00 575	00.107	(2)	1
Quebec	96,575	90,187 2,304,958	(ž)	1,648
Montreal	1,510,708		10,004	14,500
Toronto	908,372	2,166,583	15,450	44,064
Winnipeg	1,520,004	3,215,052	1,310	36,477
Regina and Saskatoon	101,374	318,131	(x)	7,587
Calgary	225,741	255,535	(x)	1.731
Edmonton	292,923	527,183	4,634	16,105
Vancouver -	606,859	474,099	2,695	46,756
TOTAL 9 CITIES	5,262,561	9,351,723	34,593	168,868
March 1, 1938 (Revised)	6 7	20 968	52	416
(11011504)	6,720,968		52,416	
	CHICK			WL
Quebec	38,120	49,349	902	1,120
Montreal	396,599	871,580	181,409	365,978
Toronto	537,577	1,137,517	142,781	248,453
Winnipeg	316.056	912,613	79,726	874,529
Regina and Saskatoon	6,619	78,646	32,401	152.442
Calgary	104,703	92,342	29,098	69,548
Edmonton	104,363	182,456	88,391	211,314
Vancouver	88,390	103,920	56,468	26,894
TOTAL 9 CITIES	1,592,427	3,428,423	611,176	1,950,278
March 1, 1938 (Revised)	2,240,545		986,336	
	DU	CKS	GEI	SE
Quebec	(x)	189	-	148
Montreal	14,785	36,563	2,967	7,764
Toronto	6,962	20,497	1,724	19,193
Winnipeg	5,208	17,728	4,790	56,553
Regina and Saskatoon	-	319	(x)	553
Calgary	(x)	1,216	(x)	893
Edmonton	184	945	(x) (x)	2,895
Vancouver	2,355	10,357	4,876	1,435
FOTAL 9 CITIES	29,494	87,814	14,357	89,434
March 1, 1938 (Revised)	51,254		16,221	
	TURKEYS		UNCLASSIFIED	
Quebec	50,563	36,179	6,990	1,554
lontreal	898,565	980,195	6,379	28,378
foronto	175,076	518,306	28,802	178,553
linnipeg	1,110,919	1,295,416	1,495	21,736
Regina and Saskatoon	59,052	53.305	3,302	25,279
algary	88,723	86,690	3,217	3,115
Edmonton	94,954	112,371	402	1,097
Vancouver	450,082	282,696	1,993	2,041
FOTAL 9 CITIES	2,927,934	3,365,158	52,580	261,753
			,	,
farch 1, 1938				

(x) Included in "Unclassified", as less than three reports received.

