

## STOCKS OF FRUIT AND VEGETABLES

Stocks of apples, pears, potatoes, onions, celery, beets, carrots and parsnips will not be reported for the period July 1 to October 1 inclusive.

## FRUIT, FROZEN AND IN PRESERVATIVES

There were 3,997,000 lb. of fruit in "Containers 1 lb. and Under" while for "Over 1 lb." the total was 19,114,000 lb.

The stocks of fruit in sulphur dioxide or in benzoate of soda totalled 8,199,000 lb. A year ago they amounted to 7,582,000 lb. and last month to 9,591,000 lb.

The total of all fruit, frozen and in preservatives, was 31,310,000 1b. as compared with 33,205,000 lb. last year and 29,822,000 lb. last month.

## VECETABLES, FROZEN AND IN BRINE


"Containers 1 lb. and Under" showed a total of 7,043,000 lb. while for "Over 1 lb." the total was 12,222,000 lb. There were 5,560,000 lb. held "In Brine".

Prepared in Livestock and Animal Products Section

## AGRICULTURE DIVISION.

1503-508-80

The Queen's Printer and Controller of Stationers Office




IN CANADA

		July 1, 1960 Preliminary	June 1, 1960 Revised	July 1, 1959
	91 1 1 m <sup>2</sup> 4 4 4 5 4 5 4 5 4 5 4 5 4 5 4 5 4 5 4	******	- thousand pounds	
CONTAINERS OVER 1, 1				
Apples				
Institutional 1/		1,607	1,883	1,369
Reprocessing		640 123	759 162	654 181
Pulp	TOTAL	2,370	2,804	2,204
Blueberries		-,	~,001	
Institutional 1/		721	861	842
Reprocessing		876	1,025 -	808
Pulp	TOTAL	2/	2/	3
Cherries	TOTAL	T*2.231	1,000	1,653
Institutional 1/		427	570	955
Reprocessing		483	823	2,039
Pulp		2/	6	21.
7.4.4	TOTAL	910	1,399	3,015
Citrus Fraits Institutional 1/		196	251	99
Reprocessing		2/	2/	14
Pulp		2/ 924	1,103	1,201
	TOTAL	1,120	1,354	1,314
Flums				
Institutional 1/		52	47	117
Reprocessing Pulp		184	118 2/	147
ruip	TOTAL	236	165	264
Raspberries				
Institutional 1/		2,506	1,941	3,048
Reprocessing		718	577	506
Pulp	TOTAL	3,279	2,518	58
Strawberries	TOTHT	0,019	6,010	3,612
Institutional 1/		1,618	1,288	2,794
Reprocessing		5,009	2,364	4,208
Pulp	TTO THAT	30	2/	42
than Emusta	TOTAL	6,657	3,652	7,044
ther Fruits Institutional 1/		1,080	1,171	786
Reprocessing		1,556	1,643	963
Pulp		1.39	305	248
1000	TOTAL	2,775	3,119	1.,997
Reported	angen di tara kanggapan dan sa gapitan tahun di	18,944		
Estimated		1.70	10.000	
TOTAL		19,114	16,897	21,103

1/ Containers over 1 lb. up to 30 lb. for larger volume trade such as hotels, restaurants, camps, hospitals, etc. 2/ Less than three firms reporting this item. The figures therefore cannot be


2.



AND FACTORIES IN CANADA

	July 1, 1960 Preliminary	June 1, 1960 Revised	July 1, 1959
		- thousand pounds	-
CONTAINERS 1 1b. and UNDER:			
Apples	10	13	53
Blueberries	180	272	137
Cherries	22	33	109
Citrus Fruits	314	291	293
Plums	-	2/	-
Raspberries	397	609	466
Strawberries	2,491	1,584	2,761
Other Fruits	523	532	701
Percented	3,937		
Reported Estimated	60		
		3,334	4,520
TOTAL	3,997	COLUMN COLUMN	71000
FRUIT IN SO2 or BENZOATE			
Apples	1,478	1,684	1,050
Blue berries	13	12	10
Cherries	810	1,164	998
Citrus Fruits	1,968	2,213	1,622
Plums	776	945	883
Raspberries	639	723	418
Strawberries	1,221	1,390	1,058
Other Fruits	1,244	1,460	1,543
		F	
Reported	8,149		
Estimated	50		1000
TOTAL	8,199	9,591	7,582
SUMMARY OF FRUIT			
Containers Over 1 1b:	0.000		
Institutional Trade 1/	8,297	8,012	10,010
Reprocessing	9,486	7,309	9,339
Plup	1,331	1,576	1,754
TOTAL	19,114	16,897	21,103
Containers 1 1b. and Under:	3,997	3,334	4,520
In Preservatives:	8,199	9,591	7,582
GRAND TOTAL	31,310	29,622	33,205
			and a state of the

3.



IN CANADA

	July 1, 1960 Preliminary	June 1, 1960 Revised	July 1, 195		
	- thousand pounds -				
CONTAINERS 1 1b. and UNDER:					
Asparagus	192	134	136		
Beans, Lima	303	312	171		
String	726	883	688		
Corn	455	402	451		
Peas	1,958	2,214	2,148		
Other Vegetables	3,359	3,666	3,368		
Reported	6,993				
Estimated	50				
TOTAL	7,043	7,611	- 6,962		
CONTAINERS FOR INSTITUTIONAL 1/					
Asparagus	83	31	78		
Beans, Lima	136	127	159		
String	973	1,054	465		
Corn	1,054	1,282	658		
Peas	1,973	2,605	2,478		
Other Vegetables	2,775	3,236	2,263		
Reported	6,994				
Estimated	50				
TOTAL	7,044	8,335	6,101		
CONTAINERS HELD FOR REPROCESSING:					
Asparagus	10	10	1		
Beans, Lima	111	177	254		
String	642	722	175		
Corn	551	783	829		
Peas	2,557	3,643	1,330		
Other Vegetables	1,307	1,388			
TOTAL	5,178	6,723	3,000		
SUMMARY OF VEGETABLES					
Containers Over 1 1b.					
For Institutional Trade 1/	7,044	8,335	6,101		
For Reprocessing	5,178	6,723	3,000		
TOTAL	12,222	15,058	9,101		
Containers 1 1b. and Under	7,043	7,611	6,962		
In Brine	5,560	6,081	2,662		
GRAND TOTAL	24,825	28,750	18,725		

1/ Containers over 1 15, up to 10 1b. for larger volume trade such as hotels.

4.



-----