

10CT 12 1937



LIBRARY BIBLIOTHEQUE

CANADA

DEPARTMENT OF TRADE AND COMMERCE

DOMINION BUREAU OF STATISTICS

AGRICULTURAL BRANCH

Vol. 20 No. 10

# COLD STORAGE HOLDINGS

of

MEAT AND FISH

in

CANADA

OCTOBER 1, 1937

Published by Authority of the Hon. W.D. Euler, M.P., Minister of Trade and Commerce.

OTTAWA

1937

ACMING ACMING SUPERIORIES

#### DEPARTMENT OF TRADE AND COMMERCE DOMINION BUREAU OF STATISTICS - CANADA AGRICULTURAL BRANCH

1937 at 12 noon

Dominion Statistician: R. H. Coats, LL.D., F.R.S.C., F.S.S. (Hon.) T. W. Grindley, Ph.D. Chief, Agricultural Branch:

#### COLD STORAGE HOLDINGS OF MEAT AND FISH, OCTOBER 1, 1937.

This report is a summary of meat, fish and poultry stocks held in Cold Storage in Canada by provinces and principal cities as at October 1, 1937. For comparative purposes the figures of October 1, 1936 and September 1, 1937 are also shown.

PORK

Total pork stocks reported amounted to 20,769,844 lb. of which 4,041,207 lb. were fresh frezen, 2,661,405 lb., fresh not frezen and 14,067,232 lb. cured or in cure. Combining these figures with an estimate of 1,472,814 lb. for firms failing to report, a grand total of 22,242,658 lb. is shown. This total is approximately 5.9 million 1b. or 21.1 per cent less than those reported at October 1, 1936 and approximately 3.2 million 1b. or 12.6 per cent less than those reported at September 1, 1937.

LARD

Reported stocks of pure lard in Storage amounted to 1,166,125 lb. On the addition of an estimate of 53,417 lb. for firms which failed to report, a grand total of 1,219,542 lb. is shown. This figure shows a decrease of approximately 983 thousand or 44.6 per cent less than that reported at October 1, 1936 and a decrease of approximately 529 thousand 1b. or 30.3 per cent less than that reported at the first of the previous month.

BEEF

The compilation of reported beef stocks shows a total of 17,043,248 lb. 8,899,979 lb. being fresh frozen, 7,498,394 lb. fresh not frozen, 235,021 lb. cured beef and 409,854 lb. in process of cure. Adding to this an estimate of 403,366 lb. for firms failing to report, a grand total of 17,446,614 lb. is shown. Comparing these figures with those of October 1, 1936, there is an increase of approximately 930 thousand lb. or 5.6 per sent and with those of September 1, 1937, there is an increase of approximately 5.5 million lb. or 45.5 per cent.

VEAL

Veal holdings were reported at 4,359,531 lb. 3,184,213 lb. being fresh frozen and 1,175,318 lb. being fresh not frozen. Adding to this an estimate of 133,822 lb. for firms failing to report a grand total of 4,493,353 lb. is shown. These figures show a decrease of approximately 109 thousand lb. or 2.4 per cent in comparison with those reported at October 1, 1936 and an increase of approximately 1 million 1b. or 29.8 per cent with those of September 1, 1937.

MUTTON AND LAMB

The reported holdings of mutton and lamb amounted to 1,583,250 lb. of which 1,011,218 lb. were fresh frozen and 572,032 lb. fresh not frozen. On the addition of an estimate of 43,602 lb. for firms failing to report a grand total of 1,626,852 1b. is shown. In comparison with October 1, 1936 a decrease of approximately 140 thousand 1b. or 7.9 per cent is shown and with those of September 1, 1937, an increase of approximately 850 thousand 1b. or 109.5 per cent is shown.

Reported stocks of poultry amounted to 3,341,075 lb. These figures represent a decrease of approximately 650 thousand lb. or 16.4 per cent less than those reported at October 1, 1936 and a decrease of approximately 623 thousand lb. or 15.7 per cent under those reported at September 1, 1937.

FISH

Fresh frozen fish reported at October 1, 1937 amounted to 25,224,725 lb.

added to which is an estimate of 343,703 lb. making a grand total of 25,568,428 lb.

This total is approximately 883 thousand lb. or 3.6 per cent greater than those reported for the same month last year and approximately 500 thousand lb. or 2.0 per cent greater than those reported at September 1, 1937.

Stocks of smoked, dried, pickled and salted fish reported at October 1, 1937 amounted to 6,228,606 lb. Compared with stocks reported at October 1, 1936 a decrease of approximately 115 thousand lb. or 1.8 per cent is shown and compared with the total at the first of the previous month, there is a decrease of approximately 327 thousand lb. or 5.0 per cent. lb. or 5.0 per cent.

Fish frozen during the month of September 1937 amounted to 4,638,082 lb. representing an increase of approximately 910 thousand lb. or 24.4 per cent as compared with the quantity frozen during the month of September 1936 and a decrease of approximately 2.7 million lb. or 37,1 per cent in comparison with the quantity frozen during the month of August 1937.

1937			1937
Lb.	Constant	o Se Marker	Lb.
			40.000
256 855			48,660
			38,228
32,300	Unclassi	ried	845,391
DO 72472			
	The second section of the second section is	The state of the s	
			3,357,418
	1		586,563
			640,156
			460,273
			2,543,490
		S	122,343
			641,632
			866,460
			425,709
			2,443,103
586,145	Parrelle	d Pork	1,153,678
	Unclassi	fied	826,407
		OCTOMER 1	September 1,
			1937
			Lb.
		2,661,405	2,255,695
			7,473,312
16,39	3,488	14,067,232	15,721,388
		20,769,844	
		1,472,814	
28,17	5,164	22,242,658	25,450,395
		1,166,125	
		53,417	
2,20	3,033	1,219,542	1,748,681
0 11:	5 500	8 899 979	E 440 400
			5,443,487
			6,017,035
			245,482
460	0,404		284,319
3.4 22			
16,51	6,053	17,446,614	11,990,323
3,597	7,463	3,184,213	2,401,697
1,005	5,246	1,175,318	1,059,148
4,60	2,709	4,493,353	3,460,845
3 073	004		
			470,768
490	,.188	The second secon	305,95€
		1,583,250	
		43,602	
1,76	7,082	1,626,852	776,724
347	,009	153,082	191,151
		425,973	534,561
		1,031,479	1,020,245
		195,911	195,439
			80,946
		1,372,873	1,846,324
		91,863	95,189
00	A THE STREET AND A STREET AND ASSESSED.		20,103
	7,416	3,341,075	3,963,855
	256,855 92,963  72,343 321,039 26,623 28,163 848,491 49,384 30,240 21,790 372,165 155,064 25,580 85,409 686,143  Octo 19  L 4,10 7,67 16,30  28,17  2,20  9,11: 6,67: 30: 426  1,273 495  1,76: 347 1,246 1,273 495	256,855 (a) Sown (b) Hogs Unclassif (a) Sown (b) Hogs Unclassif (b) Hogs Unclassif (a) Sound (b) Hams (a) (b) Willes (a) Dry (b) Willes (a) Dry (b) Willes (a) Dry (b) Willes (a) Dry (b) Willes (a) Darrelle	Carcasses & Cuts: (a) Sows, L. Cleer. Mids. (b) Hogs, Wilts. & Cumbs. Unclassified  72,343 321,039 321,039 328,163 348,491 49,384 30,240 30,240 372,165 373,185 373,185 373,184 373,184 373,184 373,184 373,184 373,184 373,184 373,183 373,184 373,184 373,183 373,184 373,183 372,183 372,183 372,183 372,183 372,183 372,183 372,183 373,184,213 37,043,248 403,366 37,446,614 37,597,463 37,184,213 37,043,248 403,366 37,463 37,479 373,3822 373,3822 373,3822 373,3822 373,3822 373,382 373,3822 373,382 373


<sup>(3)</sup> Includes items incompletely classified, not shown in the unclassified group.

(CAMADA)

# COLD STORAGE STOCKS IN CANADA AT OCTOBER 1, 1937 - (Con.)

Cod - Fillets	Lb.	Lb.	A STATE OF THE PARTY OF THE PAR
Cod - Whole Cod - Fillets		1 20:	Lb.
Coa - Fillets	200 000	070 050	634 700
	890,906	878,059	614,309
	677,511	1,629,088	1,853,673
Haddock - Whole	170,731	79,751	89,870
Haddock - Fillets	682,532	1,561,740	2,012,853
Halibut	4,843,217	5,025,937	5,354,423
Salmon	6,312,935	4,435,271	8,689,422
Sea Herring	4,851,556	4,189,584	4,590,581
Smelts	116,209	81,137	55,449
Mackeral.	1,419,334	1,123,401	1,728,393
White Fish	245,776	929,338	1,063.255
Pickerel	441,322	519,063	205,846
Tullibees	802,952	475,516	573,742
Trout	98,976	84,678	76,301
Lake Harring and Bluefins	87,360	110,997	131,541
Other	3.044,295	4.101,165	4,028,474
	O O O CAR S COOL		1,020,11
otal Stocks Reported		25,224,725	
otal Stocks Estimated	04 605 636	343,703	DE 000 170
RAND TOTAL	24,685,612	25,568,428	25,068,132
Milion, PILLED, FICKLED OR SATTED	7 7707 1107		
Cod - Whole	1,305,304	716,738	907,193
Cod - Fillets	895,440	790,300	791,908
Haddock - Whole	30,138	62,884	40,026
Haddock - Fillets	153,550	239,921	202,720
Firnan Haddie	336,003	456,256	499,632
Halibut	$(\mathbf{x})$	1,355	(x)
Salmon	442,549	1,056,767	1,216,310
Sea Herring	1,120,788	1,170,049	1,032,000
Smelits	(x)		(x)
Mackerel.	1,324	37,919	37,574
White Fish	1,005	01,515	01:012
	-		
Pickerel	()	7770	7 704
Tullibees	(x)	778	1,124
Trout	(x)	(x)	2,500
Lake Herring and Bluefins	(x)	12,002	1.1,472
Other	2,057,988	1,683,607	1,813,301
OTAL	6,344,084	6,228,606	6,555,760
	0,044,004	0,220,000	0,555,760
ROZEN DURING PREVIOUS MONTH	73 700	000	300 673
Cod - Whole	71,702	271,066	192,631
Cod - Fillets	484,095	370,967	180,071
Haddook - Whole	154,390	109,495	4,759
Haddock - Fillets	(		165,265
Halibut	154,739	197,075	753,840
Salmon	1,396,099	2,051,234	2,293,067
Sea Herring	377,944	380,355	3,178,066
Smelts	29,790	27,799	(x)
Mackerel		8,619	92,973
White Fish	52,335	3,304	31,032
Pickerel	237,415	320,865	55,626
Tullibees	6,311	_	(x)
Trout	9,845	6,669	2,821
	(x)	-	2,002
Lake Herring and Pluefins		890,634	419,761
Other	753,429	000,001	120,101
OTAL	3,728,093	4,638,082	7,369,912.

<sup>(</sup>x) Included in "Other", as less than three reports received.



# MARITIME PROVINCES

# COLD STORAGE STOCKS AT OCTOBER 1, 1937

PORK	October 1, 1937	PORK		October 1, 1937
FRESH (Not Frozen)	Lb.	And the second s	ozen) - Con.	Lb.
All Descriptions  FRESH (Frozen)	88,942		s, L.Clear. Mids.	(1)
Hams: (a) 20/down	242,871(2) 56,755	Unclassif	s, Wilts. & Cumbs. Cied	29,600
(b) 20/up Backs:-	2,882	CURED OR I	IN CURE	367,348(2)
(a) Export Rib Backs (b) Boneless Skinless	(1) (1)	(a) 20/d (b) 20/t		110,877
(c) Heavy Rough Rib (d) Loins	13,700	Eacks:		4,172
Bellies: (a) 16/down	71,779	(b) Expo		(1)
(b) 16/up Shoulders:		Shoulders Butts	5.	9,458
(a) Export (b) Domestic	6,069 8,562	Picnics Sides		15,745
Boston Butts Picnics Tenderloins	(i) 12,830 (l)		Salt Meats s. Cumbs. & F.Ends Pork	(1) 37,420 59,861
Spare Ribs Fancy Meats	(1)	Unclassif	`ied	15,622
		tober 1, 1936	OCTOBER 1,	September 1, 1937
		Lb.	Lb.	Lb.
PORK - Fresh, not Frozen	7.	4,907	88,942	73,262
Fresh, frozen Cured or in Cure		9,317	242,871 367,348	426,971 479,830
TOTAL	72.	5,230	699,161	980,063
LARD - Pure and Prime Steam	<u>4</u> ,	8,444	71,158	83,875
BEEF - Fresh, Frozen Not Frozen		3,258 8,622	131,078 149,835	170,229 57,946
Cured In Process of Cure	,	3,372	9,312 20,147	(16,882
TOTAL	53	5,252	310,372	245,057
VEAL - Fresh, Frozen Fresh, not Frozen		3,906 1,228	46,979	46,822 27,224
TOTAL		5,134	20,871 67,850	74,046
MUTTON AND LAME - Frozen	16	2,466	87,769	121,624
Not Frozen		1,804	40,320	3,349
TOTAL	184	4,270	128,089	124,973

<sup>(1)</sup> Less than three reports received.(2) Includes items not shown separately where less than three reports were received.

#### MARITIME PROVINCES

# COLD STORAGE STOCKS AT OCTOBER 1, 1937 - Con.

	October 1, 1936	OCTOBER 1, 1937	September 1, 1937
	Lb.	Lb.	Lb.
POULTRY			
Broilers	(x)	(x)	3,774
Chickens		21,307	
Fowl	36,070	18,314	22,330
Ducks	15,432		12,335
	922	1,177	2,368
Geese	3,457	4,288	4,694
Turkeys	16,193	25,623 28,043	37,778
Unclassified	24,526	20,040	20,014
TOTAL	96,600	98,752	103,293
FISH - Fresh and Frozen			
Cod - Whole	99,696	113,889	109,761
Cod - Fillets	564,080	1,457,335	1,727,480
Haddock - Whole	87,162	35,447	41,434
Haddock - Fillets	652,790	1,460,480	1,937,800
Halibut	196,692	178,094	168,455
Salmon	27,195	39,887	57,565
Sea Herring	4,490,293	3,869,378	4,050,475
Smelts	40,652	27,888	(x)
Mackerel	1,406,693	1,097,112	1,703,010
White Fish	(x)	(x)	(x)
Pickerel	-	(x)	(x)
Tullibees		-	-
Trout	(x)	(E)	(x)
Lake Herring and Bluefins	(2)	(45/	-
Other	526,275	462,415	564,365
Total Stocks Reported	, ,	8,741,925	
Total Stocks Estimates		343,703	
GRAND TOTAL	8,091,528	9,085,628	10,360,345
'ISH - Smoked, Dried, Pickled or S	Salted		
Cod - Whole	1,235,258	646,679	833,454
Cod - Fillets	789,952	673,778	681,504
Haddock - Whole		(x)	-
Haddock - Fillets	2,220	(x)	(x)
Finnan Haddie	233,389	346,529	378,304
Halibut	A THE STATE OF THE	-	-
Salmon	-	-	-
Sea Herring	428,012	376,372	371,175
Smelts		-	-
Mackerel		(x)	(x)
White Fish	-	-	-
Pickerel			-
Tullibees		-	-
Trout	-	-	(x)
Lake Herring and Bluefins		-	-
Other	1,506,279	1,624,585	1,717,529

MARTETTHE PROVINCES

con Freez 11 Ambito by attere transfer to

THE CONTRACTOR DESCRIPTION AND RESERVED AND RESPONDED AND THE PROPERTY OF THE

T ROOM PIER		A modernie	
7001	Later hand for the		
0.0.33			
	0.8		
	· · ·		
		\$98.09	
med con			
			CONTRACTOR OF THE PARTY OF THE
and the second second	Bloom of the second of the sec		
	41		
	447,001 247,001		
CONTRACTOR			
- 273 d (Va) H			
	305, 00.25		
10 to			
	(3)		
	1	market I	
		THE RESE	
		10 to	
	BRO, MAG.		
	300,000	10,311	
	mit we a		
	grad bundered	Company,	James Contide
1661000			control trails are confirm the end at a

#### QUEBEC

# COLD STORAGE STOCKS AT OCTOBER 1, 1937.

PORK	October 1, 1937	PORK		October 1, 1937
	Lb.			Lb.
FRESH (Not Frozen)		FRESH (Fro	zen) - Con.	
All Descriptions	801,543	Carcasses	& Cuts:	
			, L. Clear.Mids.	_
FRESH (Frozen)	662,557(2)		, Wilts. & Cumbs	4,444
Hams:		Unclassif	ied	196,482
(a) 20/down	58,978	CITOTO OD T	NT (APPENT)	
(b) 20/up Backs:-	8,189	CURED OR I.	N CURE	4,102,281
(a) Export Rib Backs	(1)	(a) 20/d	OTIM	927,591
(b) Boneless Skinless	37,989	(b) 20/u		250,634
(c) Heavy Rough Rib	(1)	Backs:	E .	200,001
(d) Loins	(1)	(a) Dome	stic	61,984
Bellies:		(b) Expo	rt	157,517
(a) 16/down	187,261	Bellies (	16/down)	439,106
(b) 16/up	-	Shoulders		11,852
Shoulders:		Butts		234,447
(a) Export	_	Picnics		305,865
(b) Domestic	(1)	Sides	~ 7.4.26	
Boston Butts	12,487		Salt Meats	34,514
Picnics	7,860		s. Cumbs. & F. E	,
Tenderloins	(1)	Barrelled	POLK	704,528
Spare Ribs	4,225	Unclassifi	o d	775 700
Fancy Meats	133.089	Oucrassiii	eu	315,309
		October 1, 1936	OCTOBER 1,	September 1, 1937
		Lb.	Lb.	Lb.
PORK - Fresh, not Frozen		727,776	801,543	553,905
Fresh, frozen		1,347,368	662,557	674,512
Cured or in Cure		3,659,714	4,102,281	3,877,744
TOTAL		5,734,858	5,566,381	5,106,161
LARD - Pure and Prime Steam		223,025	180,603	160,194
BEEF - Fresh, Frozen		1,223,862	1,315,997	1,002,380
Not Frozen		1,240,776	1,735,108	1,063,539
Cured		117,608	29,393	107,390
In Process of Cure		47,101	143,433	29,674
TOTAL		2,629,347	3,223,931	2,202,983
VEAL - Fresh, Frozen		1,845,800	1,433,948	1,355,564
Fresh, not Frozen		152,464	162,417	230,149
TOTAL		1,998,264	1,596,365	1,585,713
MUTTON AND LAMB - Frozen		514,798	418 400	147,996
Not Frozen	1	103,153	417,402 157,184	69,348
TOTAL		617,951	574,586	217,344

<sup>(1)</sup> Less than three reports received.
(2) Includes items not shown separately where less than three reports were received.

PEN E NO 1

# QUEBEC

# COLD STORAGE STOCKS AT OCTOBER 1, 1937 - Con.

	October 1, 1936	OCTOBER 1, 1937	September 1, 1937
POULTRY	Lb.	Lb.	Lb.
Broilers	E3 E00	32,761	47 CEA
Chickens	53,572		43,650
	223,910	118,358	170,856
Fowl	123,628	135,048	147,153
Ducks	113,990	153,443	150,614
Geese	28,744	9,884	10,009
Turkeys Unclassified	383,682 4,048	493,660 12,033	616,322
TOTAL	911,574	955,187	1,145,038
FISH - Fresh and Frozen			
Cod - Whole	25 71 9	03 000	01 111
Cod - Whole	25,712	21,957	21,111
	18,025	81,360	86,663
Haddock - Whole Haddock - Fillets	73,084	33,794	39,658 30,673
	5,794	53,871	11
Halibut	62,667	90,345	65,651
Salmon	136,316	161,943	1.32,482
Sea Herring	58,412	25,379	24,793
Smelts	12,322	33,495	33,085
Mackerel	4,808	9,942	8,993
White Fish	3,960	(x)	(x)
Pickerel	29,594	21,997	2,609
Tullibees	10,614	14,291	12,154
Trout	11,084	8,004	4,968
Lake Herring and Bluefins	(x)	-	
Other	529,242	487,999	215,766
TOTAL	981,634	1,044,377	678,606
FISH - Smoked, Dried, Pickled or Sal	ted		
Cod - Whole	60,811	60,000	67,327
Cod - Fillets	15,140	62,980	1.2,204
Haddock - Whole		12,834	1,075
Haddock - Fillets	11,895	2,697	1,723
Finnan Haddie	7,230	25,455	25.570
Halibut	1,500	20,400	
Salmon	14,823	27,714	26,126
Sea Herring	451,708	381,497	352.990
	301,700	001,437	000:000
Smelts	500	(x)	(x)
Mackerel	300	(A)	(A)
White Fish			
Pickerel			
Tullibees	(-)	(x)	(x)
Trout	(x)	( \( \) /	(A/
Lake Herring and Bluefins	BO 43 C	65,810	93,820
Other	76,415	00,010	50,020
TOTAL	638,522	578,987	580,835

<sup>(</sup>x) Included in "Other", as less than three reports received.

DESERVE

THE STORY STORY OF BEST OF STORY STORY

ness the second of the second

	PER THE SAME	
A SHORT		
	9574	
	PROUTE !	
	020,011	
	WITH THE	
	ASO E	
		CHARLES DOVE THE RESIDENCE OF THE PARTY OF T
	788,0X	
	are, were	
	Eff. of	
	180.5	
	9.0020E	
	A STATE OF THE PARTY OF THE PAR	
		COTAL OF THE SECRET SHOULD SHOW THE SECRET
	17,000	
	and the state of t	
		and the pentile
	400, 152	
	10 We	
		SELECTION OF THE PARTY OF THE P
	227,910	
	a control to are an engine and	

#### ONTARIO

# COLD STORAGE STOCKS AT OCTOBER 1, 1937.

PORK	October 1, 1937	PORK		October 1, 1937
FRESH (Not Frozen) All Descriptions  FRESH (Frozen) Hams: (a) 20/down (b) 20/up Backs:- (a) Export Rib Backs (b) Boneless Skinless	Lb. 1,025,557 (2) 764,192(3) 46,149 4,873 (1) 90,773	Carcasse (a) Sow (b) Hog Unclassi CURED OR Hams: (a) 20/	IN CURE	(1) 6,641 191,433 4,768,073 923,053
(c) Heavy Rough Rib (d) Loins Bellies: (a) 16/down (b) 16/ug Shoulders: (a) Export (b) Domestic Boston Butts Picnics Tenderloins	2,412 106,025 (1) - 1,181 85,098 22,380 7,793	Shoulder Butts Picnics Sides (a) Dry	estic ort (16/down) s Salt Meats ts.Cumbs. & F.Ends	53,065 236,904 125,949 1,040,399 28,703 188,506 260,482 115,462 1,156,254 277,807
Funcy Meats	30,747 145,982	Unclassi	fied	361,489
	00	tober 1,	OCTOBER 1,	September 1, 1937
PORK - Fresh, not frozen Fresh, frozen Cured or in Cure	2,30	35,517 00,916 45,119	1,025,557 764,192 4,768,073	1,079,128 1,831,676 5,342,775
Total Stocks Reported Total Stocks Estimate GRAND TOTAL	eā	81,552	6,557,822 1,472,814 8,030,636	8,253,579
LARD- Pure and Prime Steam Total Stocks Reported Total Stocks Estimate GRAND TOTAL	ed	14,902	547,460 53,417 600,877	458,937
REEF - Fresh, Frozen Not Frozen Cured In Process of Cure	2,75 10	12,828 55,234 01,801 58,239	1,236,452 2,544,366 130,331 234,039	1,033,403 2,247,227 47,045 234,195
Total Stocks Reported Total Stocks Estimate GRAND TOTAL	ed.	59,102	4,145,188 403,366 4,548,554	3,561,870
VEAL - Fresh Frozen Fresh, not Frozen	49	93,562 37,976	420,621 290,963	307,880 176,054
Total Stocks Reported Total Stocks Estimate GRAND TOTAL	ed	31,538	711,584 133,822 845,406	483,934
MUTTON AND LAMB - Frozen Not Frozen		16,600 34,830	102,140 180,402	63,899 90,820
Total Stocks Reported Total Stocks Estimate GRAND TOTAL	d	51,420	282,542 43,602 326,144	154,719

<sup>(1)</sup> Less than three reports received.


<sup>(2)</sup> Includes items not shown separately where less than three reports received.
(3) Includes items incompletely classified not shown in the unclassified group.

# ONTARIO

# COLD STORAGE STOCKS AT OCTOBER 1, 1937 - Con.

	October 1, 1936	OCIOBER 1,	September 1, 1937
	Lb.	Lb.	Lb.
POULTRY			
Broilers	96,127	50,138	58,268
Chickens	414,639	85,546	134,608
Fowl	243,652	215,550	255,894
Ducks	7,061	17,394	15,537
Geese	16,723	12,127	16,413
Turkeys	162,403	215,062	239,857
Unclassified	14,157	34,616	39,654
	to the State of th		
TOTAL	954,767	630,433	760,231
FISH - Fresh and Frezen			
Cod - Whole	(93,056	1,675	(36,926
Cod - Fillets		78,316	
Haddock Whole	(17,045	5,625	4,420
Haddock - Fillets	(=1,0000	27,339	27,014
Halibut	203,936	139,362	223,353
Salmon	128,429	128,852	51,007
Sea Herring	73,3.9.5	28,004	31,576
Smelts	19,444	7,615	9,302
Mackerel	5,147	11,707	12,985
White Fish	40,455	78,488	70,847
Pickerel	9,938	26,155	32,031
Tullibees	149,494	182,120	181,857
Trout	77,995	49,055	45,760
Lake Herring and Bluefins	81,785	108,546	1.28,960
Other	66,954	161,986	183,210
TOTAL	966,802	1,034,845	1,039,248
TISH - Smoked, dried, Pickled or Sal	Lted		
Cod - Whole	1,716	(62,133	64,355
Cod - Fillets	57,260	1	1
Haddock - Whole	64.4	-	_
Haddock - Fillets	20,229	64,887	42,675
Finnan Haddie	52,424	38,393	45,616
Halibut		(x)	(x)
Salmon	-	(x)	(x)
Sea Herring	158,291	282,938	252,050
Smelts		- 0-0	(X)
Mackerol	(x)	530	460
White Fish		4-	-
Fickerel	~	-	_
Tullibees		-	
Trout		-	010
Lake Herring and Bluefins	(x)	11,972	11,472
Other	52,127	16,056	15,868
TOTAL	342,047	476,909	432,496

<sup>(</sup>x) Included in "Other", as less than three reports received.




#### MANITOBA

# COLD STORAGE STOCKS AT OCTOBER 1, 1937.

PORK	October 1, 1937	PORK		October 1, 1937
FRESH (Not Frozen)	Lb.	FRESH (Fr	ozen) - Con.	Lb.
All Descriptions	296,117		s & Cuts:	
	(2)	(a) Sow	s, L.Clear.Mids.	27,355
FRESH (Frozen)	767,068(3)	(b) Hog	s, Wilts. & Cumbs.	11,067
Hams:		Unclassi	fied	119,420
(a) 20/down	(1)			
(b) 20/up	16,297	CURED OR :	IN CURE	1,575,576(2)
Backs:-		Hams:		
(a) Export Rib Backs	(1)	(a) 20/d	down	324,698
(b) Boneless Skinless	91,559	(b) 20/1	up	125,255
(c) Heavy Rough Rib	(1)	Backs:		
(d) Loins	(1)	(a) Dome	estic	88,927
Bellies:		(b) Expo	ort	95,954
(a) 16/down	122,969	Bellies		365,959
(b) 16/up	25,325	Shoulders		29,161
Shoulders:		Butts		47,281
(a) Export	(1)	Picnics		81,265
(b) Domestic	(1)	Sides:		
Boston Butts	102,119		Salt Meats	209,339
Picnics	15,399		s. Cumbs. & F.Ends	
Tenderloins	(1)	Barrelle		59,922
Spare Ribs	7,516	10.1100	A 1/40 AL	00,000
Fancy Meats	151,401	Unclassi	fied	52,056
A STATE OF THE STA	00	ctober 1.	OCTOBER 1.	September 1,
		Lb.	Lb.	Lb.
PORK - Fresh, Not Frozen		652,113	296,117	152,159
Fresh, Frozen		,597,497	767,068	1,213,147
Cured or in Cure	2	,217,363	1,575,576	1,905,597
TOTAL	4	,466,973	2,638,761	3,270,903
LARD - Pure and Prime Steam		324,398	73,895	365,968
		T 42 2 0 0		1 FRR 046
BEEF - Fresh Frozen		741,166	3,786,889	1,577,846
Fresh, not Frozen	i.	,091,412	1,558,751	1,348,376
Cured		48,455	(1)	(1) (1)
In Process of Cure			(1)	(1)
TOTAL	Ą.	,881,033	5,345,640	2,926,222
VEAL - Fresh Frozen		527,241	762,367	278,019
Fresh, not Frozen		248,754	335,613	411,978
Trout, no tropon				
TOTAL		775,995	1,097,980	689,997
MUTTON AND LAMB - Frozen	gramma grammy films (Charles and Charles a	229,312	214,496	82,433
MUTTON AND LAMB - Frozen Not Frozen		137,629	115,518	50,540
TOTAL		366,941	330,014	132,973

<sup>(1)</sup> Less than three reports received.

<sup>(2)</sup> Includes items not shown separately where less than three reports were received.
(3) Includes items incompletely classified not shown in the unclassified group.



# MANITOBA

# COLD STORAGE STOCKS AT OCTOBER 1, 1937.

	October 1, 1936	OCTOBER 1,	September 1, 1937
	Lb.	Lb.	Lb.
OULTRY			
Broilers	63,367	21,625	27,262
Chickens	334,469	102,113	138,843
Fowl	267,166	325,001	313,048
Ducks	1,438	7,083	8,347
Geese	907	39,823	45,909
Turkeys	216,391	458,474	697,136
Unclassified	3,273	6,426	8,971
TOTAL	887,011	960,545	1,239,516
ISH - Fresh and Frozen			
Cod - Whole	3,713	4,503	3,746
God - Fillets	7,114	9,082	2,213
Haddock - Whole	(11,622	/	(13,791
Haddock - Fillets	(22,000)	17,665	(
Halibut	34,553	56,155	54,834
Salmon	33,213	25,476	19,084
Sea Herring	4,276	2,786	(x)
Smelts	4,840	4,088	(x)
Mackerel	226	(x)	(x)
White Fish	76,753	580,799	693,465
Pickerel	385,772	439,455 251,728	135,801
Tulliboes	628,242	(x)	350,636
Trout	(x)	(x)	(x) (x)
Lake Herring and Bluefins Other	(x) 1,802,826	2,822,475	2,916,425
TOTAL	2,993,150	4,214,212	4,189,995
ISH - Smoked, Dried, Pickled or Se	alted		
Cod - Whole	(x)	(x)	(x)
Cod - Fillets	(x)	(x)	(x)
Haddock - Whole	(57,061	95,014	(66,702
Haddock - Fillets			
Finnan Haddie	6,301	10,058	7,162
Halibut	···	( 000	(x)
Salmon	(x)	(x)	12,412
Sea Herring	(x)	92,350	10,410
Smelts		(x)	(x)
Mackerel White Fish		-	
Pickerel			
Tullibees	112 1 1 1 1 1 1 1 1	(x)	(x)
Trout	-	tun	test
Lake Herring and Bluefins	-		
Other	66,626	42,292	26,539
TOTAL	129,988	239,714	112,815

<sup>(</sup>x) Included in "Other", as less than three reports received.

# CALL RESIDED IN TOUCH AND AND CALL

Ganot Spar		
TEEL		
		A STATE OF THE PARTY OF THE PAR
THE PARTY.		
The last	ova gelija	
Part of		
		parist on falling parts parts
		CONTRACTOR OF THE PARTY OF THE
	560,001	

# SASKATCHEWAN

# COLD STORAGE STOCKS AT OCTOBER 1, 1937.

PORK	October 1, 1937	PORK			October 1, 1937
	Lb.				Lb.
FRESH (Not Frozen)			rozen) - Con.		
All Descriptions	29,646		es & Cuts:		35.305
		(a) Sows, L. Clear. Mids.			13,105
FRESH (Frozen)	451,247(2)	(b) Hog	s, Wilts. & Cumb	S.	(1)
Hams:		Unclassified		10,929	
(a) 20/down	16,389				200 007/01
(b) 20/up	20,392	CURED OR	IN CURE		600,093(2)
Backs:-		Hams:			
(a) Export Rib Backs	16,389	(a) 20/			172,612
(b) Boneless Skinless	46,550	(b) 20/	up		67,148
(c) Heavy Rough Rib	(1)	Backs:			
(d) Loins	(1)	(a) Dom	nestic		26,287
Bellies:		(b) Exp	ort		(1)
(a) 16/down	87,274	Bellies	(16/down)		84,152
(b) 16/up	12,474	Shoulder	s		3,850
Shoulders:		Butts			13,115
(a) Export	(1)	Picnics			37,051
(b) Domestic	6,458	Sides			
Boston Butts	50,628	(a) Dry	Salt Meats		35,092
Picnics	34,185	(b) Wil	ts. Cumbs. & F.	Ends	143,850
Tenderloins	3,031	Barrelle	d Pork		(1)
Spare Ribs	11,542				
Fancy Moats	105,137	Unclassi	fied		4,953
	0	ctober 1,	OCTOBER 1,	Se	ptember 1,
DON'S TO A STATE OF		Lb.	Lb.		Lb.
PORK - Fresh, not Frozen		81,859	29,646		102,513
Fresh, Frozen		883,338	451,247	1	,106,036
Cured or in Cure		850,870	600,093		737,873
TOTAL		1,816,067	1,080,986	1	,946,422
LARD - Pure and Prime Steam		194,216	48,136		168,014
BEEF - Fresh, Frozen		1,059,501	1,340,127		824,030
Fresh, not Frozen		364,270	419,855		432,985
Cured		(1)	5,180		8,840
In Process of Cure		(1)	-		-
TOTAL		1,423,771	1,765,162	1	,265,855
VEAL - Fresh, Frozen		191,368	284,813		193,262
Fresh, not Frozen		90,585	194,813		57,555
TOTAL		281,953	479,626		250,817
		10.000	F0 004		10.740
MUTTON AND LAMB- Frozen Not Frozen		16,876	52,764 20,778		16,348 33,770
TOTAL		30,987	73,542		50,118

<sup>(1)</sup> Less than three reports received,(2) Includes items not shown separately where less than three reports were received.

# SASKATCHEWAN

# COLD STORAGE STOCKS AT OCTOBER 1, 1937 (Con.)

	October 1, 1936	OCTOBER 1, 1937	September 1,
	Lb.	Lb.	Lb.
OULTRY			
Broilers	1,589	1,670	3,312
Chickens	37,354	40,838	24,703
Fowl	163,129	158,627	137,581
Ducks	13,992	718	608
Geese		3,160	
	2,765	34,440	3,039
Turkeys	24,071		59,559
Unclassified	11,549	9,437	14,400
TOTAL	254,449	248,890	243,202
ISH - Fresh and Frozen			
Cod - Whole	(18,793	12,471	11,877
Cod - Fillets		1,880	813
Haddock - Whole	(x)	2,017	2,908
Haddock - Fillets	(x)	1,893	2,370
Halibut	122,389	83,498	62,760
Salmon	41,401	23,856	15,887
Sea Herring	(x)	(x)	(x)
Smelts	(x)	(x)	(x)
Mackerel	(x)	(x)	(x)
White Fish	59,847	130,625	160,073
Pickerel	5,858	20,537	22,820
Tullibees	9,397	26,197	28,515
Trout	(x)	24,371	22,569
Lake Herring and Bluefins	(x)	-	-
Other	32,301	77,945	80,429
TOTAL	289,986	405,290	411,021
TSH - Smoked, Dried, Pickled or Sal	ted		
Cod - Whole	(10,138	633	355
Cod - Fillets		1,793	14,833
Haddock - Whole	2,531	(33,967	(25,353
Haddock - Fillets	42,977	(00,00.	
Finnan Haddie	(x)	12,480	4,830
Halibut		400	-
Salmon	-	(x)	(x)
Sea Herring	(x)	8,967	10,908
Smelts	(x)	-	-
Mackerel	(x)	-	-
White Fish		dam	-
Pickerel	-	-	-
Tullibees	3,901	(x)	373
Trout		dom	-
Lake Herring and Bluefins		-	-
Other	28,707	1,714	791

<sup>(</sup>x) Included in "Unclassified" or "Other", as less than three reports received.

THE REAL PROPERTY.			
the second of payments	a market en		
		13 (160 (80) ) = 1 (17 (17 (17 (17 (17 (17 (17 (17 (17 (	
	A second second		
		200	
		part As the world	
		A CONTRACT OF THE PARTY OF THE	
		Seiter ex a labor acido seisen en	
		TOUR DESCRIPTION OF THE PROPERTY OF THE PROPER	
		TOUR TO THE REAL PROPERTY OF T	
		AND AND THE PARTY OF THE PARTY	
		The second secon	

# ALBERTA

# COLD STORAGE STOCKS AT OCTOBER 1, 1937.

PORK	October 1, 1937	PORK		October 1, 1937
FRESH (Not Frozen) All Descriptions  FRESH (Frozen) Hams: (a) 20/down (b) 20/up Backs:- (a) Export Rib Backs (b) Boneless Skinless (c) Heavy Rough Rib (d) Loins Bellies: (a) 16/down (b) 16/up Shoulders:	Lb.  338,304  FRESH (Frozen) - Con.  Carcasses & Cuts: (a) Sows, L. Clear.Mids. (b) Hogs, Wilts. & Cumbs. Unclassified  31,104 40,330  CURED OR IN CURE Hams: (a) 20/down (b) 20/up Backs: (a) 20/down (b) 20/up Backs: (a) Domestic (b) Export Bellies (16/down) Shoulders Butts		Carcasses & Cuts:  (a) Sows, L. Clear.Mids.  (b) Hogs, Wilts. & Cumbs.  Unclassified  CURED OR IN CURE  Hams:  (a) 20/down  (b) 20/up  Backs:  (a) Domestic  (b) Export  Bellies (16/down)  Shoulders Butts	
(a) Export (b) Domestic Boston Butts Picnics Tenderloins Spare Ribs Fancy Meats	(1) (1) 102,450 50,846 8,489 22,695 132,729	Picnics Sides (a) Dry (b) Will Barrelled Unclassin	fied	62,108
PORK - Fresh, not Frozen Fresh, Frozen Cured or in Cure	1	Lb. 654,281 ,156,590 .388,052	OCTOBER 1, 1937 Lb. 338,304 1,046,835 2,021,212	September 1, 1937 Lb. 193,257 2,064,634 2,559,744
TOTAL	4	1,198,923	3,406,351	4,817,635
LARD - Pure and Prime Steam		324,154	136,905	338,554
BEEF - Fresh Frozen Fresh, not Frozen Cured In Process of Cure		873,350 603,354 (15,461	531,345 661,762 (1) (1)	494,309 399,400 (41,044
TOTAL		1,492,165	1,193,107	934,753
VEAL - Fresh Frozen Fresh, not Frozen		390,557 184,764	63,551 121,080	83,291 94,734
TOTAL		575,321	184,631	178,025
MUTTON AND LAMB - Frozen Not Frozen	1	60,310 25,819	45,683 21,830	23,798 27,023
TOTAL		86,129	67,513	50,821
(3) Tage than three mounts	man ad mad			


<sup>(1)</sup> Less than three reports received.
(2) Includes items not shown separation where less than three reports were received.

# ALBERTA

# COLD STORAGE STOCKS AT OCTOBER 1, 1937 - Con.

	October 1, 1936	OCTOBER 1,	September 1,
	Lb.	Lb.	Lb.
POULTRY			
Broilers	24,761	5,583	4,363
Chickens	117,713	35,940	25,870
Fowl	119,508	124,825	130,380
Ducks	936	307	595
Geese	13,486	(x)	563
Turkeys	92,216	13,462	32,236
Unclassified	7,577	3,834	4,424
TOTAL	376,197	183,951	198,431
FISH - Fresh and Frozen			
Cod - Whole	(17,952	(1:,882	(10,688
Cod - Fillets		(14, 882	(20,000
Haddock - Whole	(x)	t-a	100
Haddock - Fillets	(x)	3,360	2,655
Halibut	100,407	69,079	56,888
Salmon	67,791. 3,502	36,974 (x)	29,067
Sea Herring Smelts	(x)	(x)	4,250 (x)
Mackerel	(x)	(x)	(x)
White Fish	59,724	133,731	132,376
Pickerel	10,160	10,361	(x)
Tullibees	(x)	1,180	(x)
Trout	(x)	(x)	-
Lake Herring and Bluefins	(x)	(x)	(x)
Other	29,700	30,649	32,823
TOTAL	289,236	297,216	268,747
FISH - Smoked, Dried Pickled or Salted			
Cod - Whole	11,072	(10 pps	1,253
Cod - Fillets	(11,012	18,775	4,908
Haddock - Whole	38,840	65,700	66,026
Haddock - Fillets	27 420	14,955	16,920
Finnan Haddie Halibut	21,420	14,000	10,920
Salmon	170	(x)	(x)
Sea Herring	22,742	19.085	17,901
Smelts	~ ~ ~ ~ ~ ~ ~ ~ ~ ~ ~ ~ ~ ~ ~ ~ ~ ~ ~ ~	-	-
Mackerel	(x)	_	1-0
White Fish	100		-
Pickerel	-	-	-
Tullibees	(x)	(x)	400
Trout	-	-	-
Lake Herring and Bluefins Other	8,678	(x) 1,231	2,412
TOTAL	102,922	119,746	109,820

<sup>(</sup>x) Included in "Other", as less than three reports received.



# BRITISH COLUMBIA

# COLD STORAGE STOCKS AT OCTOBER 1, 1937.

PORK	October 1, 1937	PORE		October 1,
FRESH (Not Frozen) All Descriptions	Lb. 81,296	FRESH (Frozen) -		Lb.
FRESH (Frozen) Hams:	106,437(2) (b)		Sows, L.Clear.Mids. Hogs, Wilts. & Cumbs assified	(1) 8,166 40,368
(a) 20/down (b) 20/up Backs:	7,230	CUREI	O OR IN CURE	632,649(2)
(a) Export Rib Backs (b) Boneless Skinless (c) Heavy Rough Rib	(1)		20/down 20/up	279,800
(d) Loins Bellies: (a) 16/down	2,027	(a) (b)	Domestic Export ies (16/down)	116,308
(b) 16/up Shoulders: (a) Export			lders	14,274 36,343
(b) Domestic Boston Butts Picnics	(1) (1)	Side (a)		37,666 7,398
Tenderloins Spare Ribs Fancy Meats	11,564 2,380 8,684 9,108	Barr	elled Pork assified	(1)
Taney means	October 1, 1936	onei	OCTOBER 1,	14,870 September 1, 1937
PORK - Fresh, not Frozen Fresh, Frozen Cured or in Cure	Lb. 76,602 233,595 541,364		Lb. 81,296 106,437 632,649	Lb. 101,471 156,336 817,825
TOTAL	851,561		820,382	1,075,632
LARD - Pure and Prime Steam	173,894		107,968	173,139
BEEF - Fresh Frozen Fresh, not Frozen Cured	241,544 437,230 (1)		558,091 428,717 (1)	341,290 467,562
In Process of Cure	(1)		-	7,543
TOTAL	678,774		986,808	816,395
VEAL - Fresh Frozen Fresh, not Frozen	115,029 89,475		171,934 49,561	136,859 61,454
TOTAL	204,504		221,495	198,313
MUTTON AND LAMB - Frozen Not Frozen	81,532 47,842		90,964 36,000	14,670 31,106
TOTAL	129,374		126,964	45 <b>,77</b> 6
(1) Less than three reports re	eceived			


<sup>(1)</sup> Less than three reports received.
(2) Includes items not shown separately where less than three reports were received.

# BRITISH COLUMBIA

# COLD STORAGE STOCKS AT OCTOBER 1, 1937 (Con.)

	October 1,	OCTOBER 1,	September 1,
	1936	1937	1937
The second secon	Lò.	Lb.	Lb.
POULTRY			
Broilers	105,648	38,430	50,522
Chickens	€2,728	21,871	17,351
Fowl	37,829	54,114	23,854
Ducks	5,114	15,789	17,370
Geese	19,028	473	(x)
Turkeys	264,105	132,152	163,436
Unclassified	2,366	438	1,611
TOTAI	516,818	263,317	274,144
FISH - Fresh and Frozen			
Cod - Whole	(200 000	712,797	456,704
Cod - Fillets	720,276	tany to t	2003.01
Haddock - Whole	40		p.40
Haddock - Fillete	684	8.	-
Halibut	4,122,573	4,409,404	4,722,482
Salmon	5,878,590	4,018,283	2,384,330
Sea Herring	221,539	260,792	476,857
Smelts	37,583	7,716	7,845
Mackerel	-	(x)	(x)
White Fish	(x)	(x)	(x)
Pickerel			-
Tullibees		-	1
Trout	(x)	(x)	(x)
Lake Herring and Bluefins	~	-	
Other	92,735	77,868	71,952
TOTAI	11,073,276	9,486,860	8,120,170
FISH - Smoked, Dried, Pickled or S	Salted,		
Cod - Whole	1,372	2,968	2,166
Cod - Fillets	8,086	4,836	7,293
Haddock - Whole	7,935	(22,855	
Haddock - Fillets			. 36,397
Finnan Haddie	5,909	8,386	21,230
Halibut	(x)	555	(x)
Salmon	427,326	1,024,673	1,189,122
Sea Herring	6,502	8,840	14,564
Smelts	RETURN TO THE RESERVE	-	-
Mackerel	(x)	(x)	310
White Fish	e*		-
Pickerel		0.0	
Tullibees		649	40
	The state of the s		
Trout			400
	390,111	12,620	9,303

<sup>(</sup>x) Included in "Other" or "Unclassified", as less than three reports received.



# COLD STORAGE STOCKS IN THE CITIES OF MONTREAL, QUEBEC, TORONTO AND WINNIPEG AT OCTOBER 1, 1937.

PORK	MONTREAL	QUEBEC	TORONTO	WINNIPEG
FRESH - Not Frozen	Lb.	Lb.	Lb.	Lb.
All descriptions	554,556	18,908	522,463	296,117
The good polone	1	10,000	(2)	()
FRESH - Frozen	, 602,232(2)	12,362(2)	384,622(3)	767,068(
Hams:-				
(a) 20/down	55,159	3,819	31,758	(1)
(b) 20/up	8,189	-	(1)	16,297
Backs:-				
(a) Export Rib Backs	-	-	-	(1)
(b) Boneless Skinless	37,989	-	58,287	91,559
(c) Heavy Rough Rib	(1)	-	-	(1)
(d) Loins	(1)	-	(1)	(1)
Bellies:-				100 000
(a) 16/down	186,911	-	73,711	122,969
(b) 16/up		-	(1)	25,325
Shoulders:-				121
(a) Export	(2)	do	(2)	(1)
(b) Domestic	(1)	-	(1)	(1)
Boston Butts	12,280	-	40,059	102,119
Picnics	(1)	-	(1)	15,399
Tenderloins	(1)	-	7,426	(1)
Spare Ribs	(1)	(2)	19,228	7,516
Fancy Meats	108,784	(1)	66,674	151,401
Carcasses & Cuts -				00 755
(a) Sows, L. Clr. Mids.	(3)	(2)	4 774	27,355
(b) Hogs, Wilts. & Cumbs.	(1)	(1)	4,774	11,067
Unclassified	170,856	461	55,977	119,420
CURED OR IN CURE	3,428,742	177,782(2)	2,555,648	1,575,576(
Hams:-				
(a) 20/down	809,588	27,794	510,399	324,698
(b) 20/up	224,791	8,960	18,993	125,255
Backs: -				
(a) Domestic	56,363	(1)	163,972	88,927
(b) Export	147,528	COLUMN TO THE REAL PROPERTY.	29,166	95,954
Bellies 16/down	361,174	8,006	748,170	365,959
Shoulders	4,151	3,416	9,514	29,161
Butts	194,913	9,852	100,974	47,281
Picnics	256,524	5,179	154,694	81,265
Sides:-				
(a) Dry Salt Meats	16,193	-	83,864	209,339
(b) Wilts.Cumbs. & F.Ends	510,524	-	227,427	(1)
Barrelled Pork	562,764	107,392	220,830	59,922
Unclassified	284,229	6,872	287,645	52,056
TOTAL	4,585,530	209,052	3,462,733	2,638,761
LARD - Pure and Prime Steam	171 470	07 047	073 473	77.005
THE THE STEAM	131,438	23,247	231,631	73,895
BEEF - Fresh Frozen	1,204,467	42,593	1,123,976	3,786,889
Fresh, not Frozen	1,482,781	110,102	2,192,286	1,558,751
Cured	15,915	(1)	1	(1)
In Process of cure	142,733	-	332,939	(1)
TOTAL	2,845,896	152,695	3,649,201	5,345,640

Less than three reports received.
 Includes items not shown separately where less than three reports were received.
 Includes items incompletely classified not shown in the unclassified group.

	MONTREAL	QUEBEC	TORONTO	WINNIPEG
	Lb.	Lb.	Lb.	Lb.
VEAL - Fresh and Frozen	1,255,619	99,705	345,339	762,36
Fresh, not Frozen	120,121	31,311	240,350	335,613
TOTAL	1,375,740	131,016	585,689	1,097,980
MUTTON AND LAMB - Frozen	374,036	11,784	98,804	214,496
Not Frozen	146,533	4,993	157,923	115,518
TOTAL	520,569	16,777	256,727	330,014
FISH - Fresh and Frozen				
Cod - Whole	19,837	(x)	44,080	4,503
Cod - Fillets	53,605	(x)		9,082
Haddock - Whole	30,414	(x)	495	(17,665
Haddock - Fillets	53,546	The State of the S	11,339	
Halibut	59,381	18,350	127,288	56,15
Salmon	97,279	64,589	112,217	25,47
Sea Herring Smelts	5,951	(x)	22,219	2,786
Mackerel	3,555 9,588	(x)	4,390	4,088 (x)
Whitefish	(x)	(A)	11,195	580,799
Pickerel	21,597	(x)	10,019	439,45
Tullibees	14,291	( ~ /	157,567	251,728
Trout	6,108	(x)	36,524	(x)
Lake Herring and Bluefing		•••	105,146	(x)
Other	234,335	293,162	144,829	2,822,475
TOTAL	619,487	376,101	843,115	4,214,212
FISH - Smoked, Dried, Pickled or	Salted			
Cod - Whole	15,959	(17 756		(x)
Cod - Fillets	11,034	47,356	50,227	(x)
Haddock - Whole	0-0	-	~	(95,014
Haddock - Fillets	2,307	(x)	(x)	( , , , ,
Finnan Haddie	25,155	-	31,143	10,058
Halibut	-	-	(x)	-
Salmon	20,852	(x)	(x)	(x)
Sea Herring	335,189	(x)	270,918	92,350
Smelts Mackerel	(-)	/ nun \	570	(20)
Whitefish	(x)	(x)	530	(x)
Pickerel				
Tullibees				(x)
Trout	(x)		_	-
Lake Herring & Bluefins		_	5,522	
Other	9,410	109,810	54,852	42,292
TOTAL	419,906	157,166	413,192	239,714

<sup>(</sup>x) Included in "Other", as less than three reports received.

		The state of the s
	ALL RES REST	
	WALLON THE PARTY	
1000		

# OCTOBER 1, 1937

With Comparative Totals for September 1, 1937.

City	OCTOBER 1,	September 1, 1937	OCTOBER 1,	September 1, 1937
The state of the s	PRELIMINARY	Revised	PRELIMINARY	Revised
	Lb.	Lb.	Lb.	Lb.
	TOT	A L	BRO	ILERS
Montreal	922,497	1,116,704	31,834	42,474
Quebec	26,726	22,387	927	(x)
Toronto	447,787	529,293	41,245	44,337
Winnipeg	957,959	1,239,385	21,625	27,262
Regina and Saskatoon	138,864	135,321	705	330
Calgary	51,413	61,124	2,478	2,093
Edmonton	131,938	136,957	3,105	2,270
Vancouver	245,046	260,683	37,838	49,411
TOTAL 9 CITIES	2,922,230	3,501,854	139,757	168,177
	CHI	CKENS	F	OWI
Montreal	107,800	162,243	129,760	145,403
Quebec	6,954	4,322	5,252	1,710
Toronto	25,467	51,569	164,709	191,164
Winnipeg	100,427	138,827	324,101	313,048
Regina and Saskatoon	11,094	7,828	96,077	78,510
Calgary	4,674	3,549	34,191	31,089
Edmonton	30,866	22,171	90,634	99,291
Vanccuver	15,045	12,388	45,384	20,100
TOTAL 9 CITIES	302,327	402,897	890,108	880,315
		DUCKS	G	EESE
Montreal	152,874	150,020	9,834	9,989
Quebec	479	(x)	(x)	(x)
Toronto	15,399	13,450	9,992	14,113
Vinnipeg	7,083	8,347	39,823	45,909
Regina and Saskatoon	(x)	(x)	(x)	(x)
Calgary	(x)	(x)	-	(x)
Edmonton	(x)	(x)	(x)	(x)
Vancouver	15,586	17,030	175	(x)
TOTAL 9 CITIES	191,421	188,847	59,824	70,011
	T	JRKEYS	UNCI	ASSIFIED
Montreal	481,726	601,032	8,669	5,543
Quebec	10,526	13,762	2,588	2,593
Toronto	161,952	183,290	29,023	31,370
Vinnipeg	458,474	697,021	6,426	8,971
Regina and Saskatoon	21,666	33,805	9,322	14,848
Calgary	7,289	19,689	2,781	4,704
Edmonton	5,973	12,347	1,360	878
Vancouver	130,580	160,143	438	1,611
TOTAL 9 CITIES	1,278,186	1,721,089	60,607	70,518
			The state of the s	

<sup>(</sup>x) Included in "Unclassified" as less than three reports received.

NOTE: Errors in addition of September 1, 1937 "Total" and "Turkeys" discovered when revising figures for this report.



