CANADA

DEPARTMENT OF TRADE AND COMMERCE DOMINION BUREAU OF STATISTICS AGRICULTURAL BRANCH

Vol. 20

32 012

(m

+

# COLD STORAGE HOLDINGS

of

## MEAT AND FISH

in


CANADA

MAY 1, 1937

Published by Authority of the Hon. W.D. Euler, M.P., Minister of Trade and Commerce.

> OTTAWA 1937

No. 5



#### DEPARTMENT OF TRADE AND COMMERCE DOMINION BUREAU OF STATISTICS - CANADA AGRICULTURAL BRANCH

(Issued May 10, 1937, at 4 o'clock p.m.)

Dominion Statistician:	R.	H.	Coats, LL.D., F.R.S.C., F.S.S. (Hon.)
Chief, Agricultural Statistics:	т.	W.	Grindley, Ph.D.
In Charge, Dairy and Cold Storage Statistics:	P.	H.	Ferguson, M.Sc.

COLD STORAGE HOLDINGS OF MEAT AND FISH, MAY 1, 1937.

The report issued to-day covers stocks of meat, poultry and fish products in Canada by provinces and by principal cities at May 1, 1937 with comparative holdings at the first of the previous month and at the first of the same month of the previous year.

Pork stocks reported at May 1, 1937 amounted to 57,325,234 pounds, of which 32,039,772 pounds were fresh frozen, 4,669,252 pounds fresh not frozen and 20,616,210 pounds cured or in cure. The total pork holdings including an estimate of 602,719 pounds to cover firms that failed to report, amounted to 57,927,953 pounds. These stocks represent an increase of approximately 20 million pounds or 52.9 per cent over those reported at May 1 of the previous year, and an increase of approximately 3 million pounds or 5.4 per cent as compared with the stocks shown at the first of the previous month.

Pure lard reported in storage at May 1, 1937 amounted to 2,947,166 pounds. Adding the estimated stocks of 3,835 pounds for firms that failed to report, a grand total of 2,956,000 pounds is shown, which is approximately 500 thousand pounds or 14.8 per cent less than was reported at May 1, 1936 and approximately 600 thousand pounds or 26.3 per cent more than was shown at the first of the previous month.

Total beef stocks as reported, amounted to 13,949,049 pounds, 7,499,656 pounds being fresh frozen, 5,983,384 pounds being fresh not frozen, 339,614 pounds cured beef and 126,395 pounds in process of cure. Including an estimate of 116,274 pounds, a grand total of 14,065,323 pounds is shown at May 1, 1937, a decrease of approximately 1.4 million pounds from the stocks reported at the first of the same month of 1936 and a decrease of 1.7 million pounds or 10.6 per cent less than those shown at April 1,1937.

Holdings of veal were reported at 2,096,366 pounds, 1,465,272 pounds being fresh frozen and 631,094 pounds being fresh not frozen. The grand total including estimated stocks of 11,482 pounds amounted to 2,107,848 pounds, an increase of approximately 173 thousand pounds or 8.9 per cent compared with the quantity reported at May 1, 1936 and approximately 36 thousand pounds or 1.7 per cent more than was reported at the first of the previous month.

The reported holdings of mutton and lamb amounted to 3,248,174 pounds, 3,013,689 pounds of which were fresh frozen and 234,485 fresh not frozen. The grand total including estimated stocks of 3,690 pounds amounted to 3,251,864 pounds, an increase of approximately 1.6 million pounds or 95.8 per cent over the stocks reported at the same date of the previous year and a decrease of approximately 1.3 million pounds or 28.0 per cent less than the stocks reported at the first of April 1937.


Poultry stocks as reported amounted to 8,066,666 pounds. After adding 90,721 pounds estimated for firms failing to report, there is a grand total of 8,157,387 pounds, representing an increase of approximately 1.3 million or 20.2 per cent over the quantity reported at the same date last year and a decrease of 2.6 million pounds or 24.2 per cent less than the figures for the previous month.

Fresh frozen fish reported at May 1, 1937 amounted to 13,339,411 pounds, added to which is an estimate of 19,016 pounds, making a grand total of 13,358,427 pounds. Compared with the stocks reported at May 1 of the previous year it shows an increase of approximately 3.8 million pounds or 39.5 per cent, and compared with the total at the first of the previous month a decrease of about 875 thousand pounds or 6.2 per cent.

Stocks of smoked, dried, pickled and salted fish reported at May 1, 1937 amounted to 4,112,819 pounds, which combined with an estimate of 18,460 pounds makes a grand total of 4,131,279 pounds. When comparisons are made with stocks reported at May 1, 1936, these figures represent a decrease of about 112 thousand pounds or 2.7 per cent and compared with the total reported at April 1, 1937, an increase of approximately 250 thousand pounds or 6.4 per cent.

Fish frozen during the month of April, 1937 amounted to 2,133,721 pounds, representing a decrease of approximately 90 thousand pounds or 3.9 per cent as compared with the quantity frozen during the month of April, 1936 and an increase of approximately 460 thousand pounds or 27.2 per cent in comparison with the quantities frozen during the month of March, 1937.

Out of a total of 195 reporting firms 12 failed to send in their returns in time for the figures to be included in this statement.



#### -2-(CANADA)

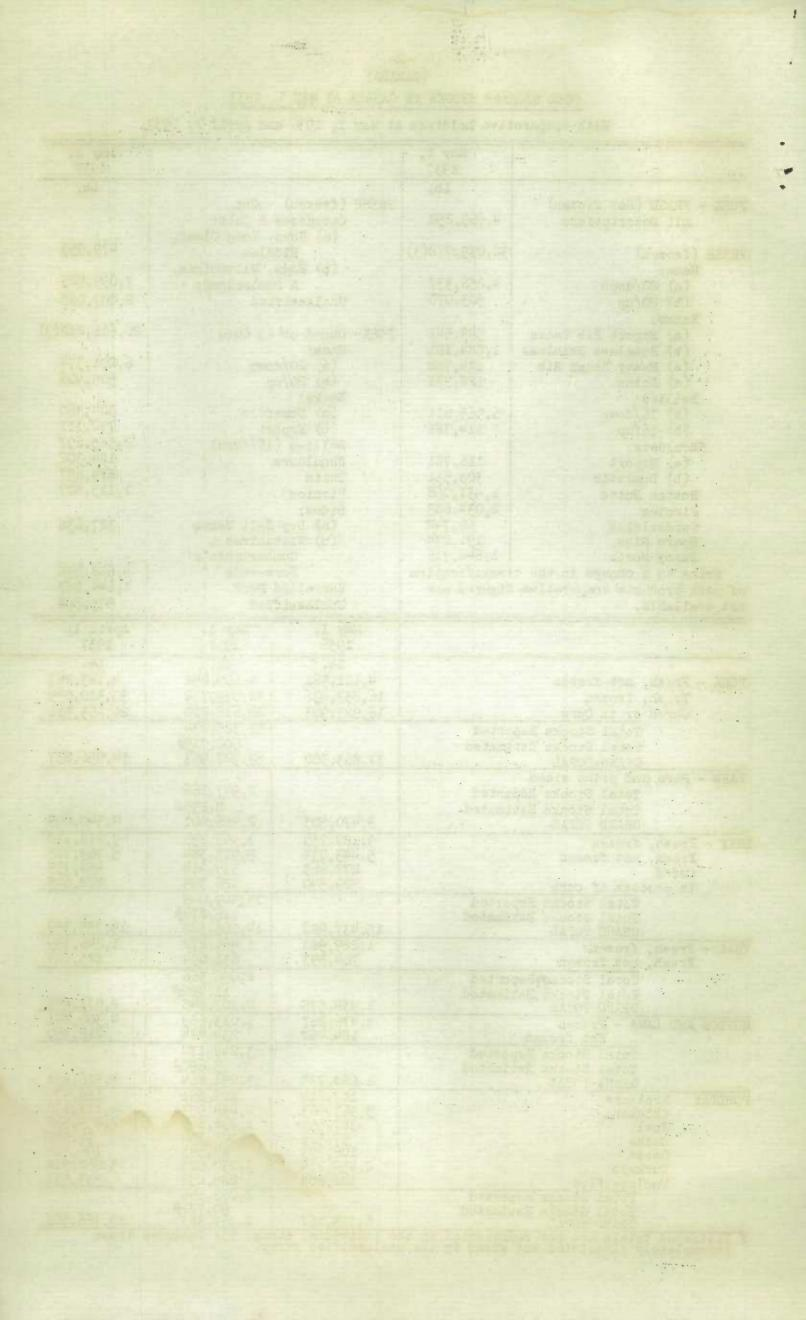
Ł

#### COLD STORAGE STOCKS IN CANADA AT MAY 1, 1937.

With comparative holdings at May 1, 1936 and April 1, 1937.

	May 1, 1937			May 1, 1937
	Lb.			Lb.
PORK - FRESH (Not frozen)		FRESH (frozen)	- Con.	
All Descriptions	4,669,252	Carcasse	s & Cuts:	1965
*		(a) Sow	s, Long Clear,	
FRESH (frozen)	32,039,772(3)		ddles	479.959
Hems:		(b) Hog	s, Wiltshires,	
(a) 20/down	4,256,337	&	Cumberlands	7,099,929
(b) 20/up	303,070	Unclassi.	fied	2,007,088
Backs:				
(a) Export Rib Backs	549,541	PORK- Cured or	in Cure	20,616,210(
(b) Boneless Skinless	1,884,181	Hams:		
(c) Heavy Rough Rib	174,782	(a): 20/	down	6,201,374
(d) Loins	122,931	(b) 20/·	up	505,406
Bellies:		Backs:	-	
(a) 16/down	6,963,611	(a) Dom	estic	804,460
(b) 16/up	114,788	(b) Exp		732,111
Shoulders:			(16/down)	2,585,697
(a) Export	116,781	Shoulder		184,302
(b) Domestic	303,531	Butts		879,657
Boston Butts	1,431,068	Picnics		1,113,807
Picnics	2,034,683	Sides:		
Tenderloins	66,742	1	Salt Meats	327,638
Spare Ribs	191,274		tshires &	1 2-19-2-
Fancy Meats	1,642,716		mberlands &	3
Owing to a change in the o			re-ends	4,648,438
of pork products comparative		Barrelle		1,644,887
not available.	ITEM 69 GIO	Unclassi		975,228
not available.				
		May 1,	May 1,	April 1,
		1936	1937	1937
		Lb.	Lb.	Lb.
PORK - Fresh, not frozen		4,101,961	4,669,252	4,183,287
Fresh, frozen		16,837,436	32,039,772	30,510,039
Cured or in Cure		16,923,903	20,616,210	20,263,511
Total Stocks Rep			57,325,234	
Total Stocks Est	timated		602,719#	
GRAND TOTAL		37,863.300	57,927,953	54,956.837
LARD - Pure and prime steam			0 0117 766	
Total Stocks Rep			2,947,166	
Total Stocks Est	timated	7 1170 507	8,835#	2,340,209
GRAND TOTAL		3,470,503	2,956,001	
HEEF - Fresh, frozen		9,187.759	7,499,656	9,278,170
Fresh, not frozen		5,443,034	5,983,384	5,769,78
Cured		277,663	339.614	458,759
In process of cure	4 - 3	529,530	126,395 13,949,049	LLO, UT
Total Stocks Rep	portea		116,274#	
Total Stocks Es GRAND TOTAL	timated	15,437,986	14,065,323	15,735,359
		1,229,982	1,465,272	1,246,159
VEAL - Fresh, frozen Fresh, not frozen		704,593	631,094	825,681
Total Stocks Rep	amtod	(((3, 0))	2,096,366	
Total Stocks Es		C. C. C. C. C. C.	11 482#	
GRAND TOTAL	otmarear	1,934,575	11,482 <del>#</del> 2,107,848	2,071,84
AUTTON AND LAMB - Frozen		1,476.267	3,013,689	4.300.44
Not frozen		184,467	234,485	216,450
Total Stocks Re	ported		3.248.174	
Total Stocks Es			3.690#	
GRAND TOTAL		1,660,734	3,690#	4,516,89
POULTRY - Broilers		107,614	123,861	189.97
Chickens		3,367,063	2.484,953	4.117.13
Fowl		387.554	1,798,866	2,259,58
Ducks		57:525	109,334 94,393	96,94 106,72
Geese		57,525 106,393 2,454,214	3,230,023	3,662,91
Turkeys Unclassified		302,804	225,236	333,53
Total Stocks Re	norted	002,004	8,066,666	1
TOTAL DUCTO TO	NOA VINA		00,000,000	
			1 90。721带	
Total Stocks Es GRAND TOTAL Estimated totals are not re	timated	6,783,167	90,721# 8,157,387 ems. (3) Include	10,766,800 as items

**Testimated** totals are not represented in the individual items. (3) incompletely classified not shown in the unclassified group.



			(C1	NADA)					
COLD	STORAGE	STOCKS	IN	CANADA			1937.		(Con.)
			_			-		-	

-3-


With comparative holdings at May 1, 1936 and April 1, 1937.

May     1936       FISH - Fresh and Frozen     Db.       Cod - Whole     143,       Cod - Fillets     149,       Haddock - Whole     128,       n Haddock - Fillets     149,       Hallbut     1,721,       Samon     2,282,       Sea Herring     1,721,       Smolts     66,       Mackerel     25,       White Fish     315,       Pickerel     149,       Tulibees     370,       Trout     16,       Lake Herring and Bluefins     76,       Other     1,935,       Total Stocks Reported     71,       Cod - Whole     77,       Cod - Whole     72,       Cod - Whole     72,       Cod - Whole     72,       FISH - Smoked, dried, pickled or salted     72,       Cod - Whole     72,       Cod - Whole     72,       Salmon     502,       Salmon     502,       Salmon     502,       Smalts     (a       Mackerel     (b       White Fish     -       Pickerel     -       Total Stocks Reported     -       Total Stocks Estimated     -       Cod - Whole     -	1937	April 1,
FISH - Fresh and Frozen       Ib.         Cod - Whole       443;         Cod - Fillets       314;         Haddock - Whole       128;         n Haddock - Fillets       147;         Hallbut       1,77;         Salmon       2,282;         Sea Herring       1,721;         Smalts       315;         Mackerel       25;         White Fish       315;         Pickerel       149;         Tulibees       370;         Trout       16;         Lake Herring and Bluefins       71;         Other       1,935;         FISH - Smoked, dried, pickled or salted       72;         Cod - Whole       52;         Haddock - Fillets       892;         Haddock - Fillets       892;         Haddock - Fillets       892;         Haddock - Fillets       526;         Smalts       502;         Sea Herring       586;         Smalts       502;         Mackerel       74;         Total Stocks Reported       75;         Total Stocks Reported       75;         Total Stocks Reported       75;         Total Stocks Reported	the second s	1077
FISH - Fresh and Frozen       443,         Cod - Whole       144,         Addock - Whole       124,         n Haddock - Whole       128,         n Haddock - Fillets       149,         Halbut       1,577,         Salmon       2,282,         Sca Herring       1,721,         Smelts       66,         Mackerel       25,         White Fish       315,         Pickerel       149,         Tulibees       370,         Total Stocks Reported       77,         Other       1,935,         Total Stocks Reported       771,         Cod - Whole       52,         Haddock - Whole       89,         Cod - Whole       52,         Haddock - Whole       52,         Haddock - Whole       52,         Haddock - Whole       52,         Kaddock - Fillets       256,         Finnan Haddie       475,         Halbut       (52,         Salmon       502,         Sea Herring       588,         Smelts       (52,         White Fish       -         Pickerel       -         Total Stocks Report	Lb.	1937
Cod - Whole443Cod - Fillets314Haddock - Whole128Haddock - Fillets149Halibut1,577Salmon2,282Sea Herring1,721Smelts66Mackorel25White Fish315Pickorel149Tulibees370Troat16Lake Herring and Bluefins77Other1,935Total Stocks Reported71Total Stocks Reported72FISH - Smoked, dried, pickled or salted771Cod - Whole255Finnan Haddie475Haldock - Fillets256Finnan Haddie475Haldock - Fillets588Smelts(52Mackerel588Trout(52Jalkon502Sea Herring588Smelts(52Haddock - Fillets588Jalkon502Sea Herring and Bluefins(52Jalkon Socks Reported588Trout(53Lake Herring and Bluefins(59)Other699Total Stocks Reported576Total Stocks Reported576Haddock - Whole576Haddock - Whole576Haddock - Fillets592Haddock - Whole576Salmon576Salmon576Salmon576Salmon576Salmon576Salmon576 <tr< td=""><td></td><td>Lb.</td></tr<>		Lb.
Cod - Fillets314Haddock - Whole128n Haddock - Fillets149Hallbut1,577Salmon2,282Sea Herring1,721Smelts66Mackerel25White Fish315Pickerel149Trout16Lake Herring and Bluefins77Other1,935Total Stocks Reported71Total Stocks Estimated66GRAND TOTAL9,575FISH - Smoked, dried, pickled or saltedCod - Fillets892Haddock - Whole52Haddock - Whole525Finnan Haddie475Halbut(xSalmon502Sea Herring588Smelts(xWhite Fish-Pickerel77Total Stocks Reported-Total Stocks Reported-Fish - Frozen during previous month-Cod - Whole57Cod - Whole57Fish - Frozen during previous month-Cod - Whole57Cod - Whole57Fish - Frozen during previous month-Cod - Whole57Cod - Whole57Fish - Frozen during previous month-Cod - Whole57Cod - Whole57Cod - Whole57Cod - Whole57Salmon23Sea Herring136Salmon23Sea Herring136 <t< td=""><td>No. 1 State State State</td><td></td></t<>	No. 1 State State State	
Haddock - Whole 128, n Haddock - Fillets 149, Haltbut 2,282, Sea Herring 1,721, Smelts 66, Mackerel 2,282, White Fiah 2,252, White Fiah 315, Pickerel 149, Tulibees 3,70, Trout 16, Leke Herring and Bluefins 77, Other 1,935, Total Stocks Reported 77, Total Stocks Estimated 67, GRAND TOTAL 9,575, FISH - Smoked, dried, pickled or salted 77, Cod - Fillets 892, Haddock - Whole 52, Haddock - Whole 52, Haddock - Fillets 955, Sea Herring 588, Smelts (x Mackerel 75, Total Stocks Reported 77, Total Stocks Reported 77, Cod - Fillets 958, Smelts (x Mackerel 75, Total Stocks Reported 77, FISH - Snoked, dried, pickled or salted 77, Cod - Fillets 958, Smelts (x Mackerel 75, Haltbut 75, Haltbut 75, Haltbut 75, Haltbut 75, Haltbut 75, Haltbut 75, Haltbut 75, Sea Herring and Bluefins 75, Cother 75, Cod - Fillets 15, Stocks Zetimated 75, Cod - Fillets 15, Haddock - Whole 122, Haddock - Fillets 15, Sea Herring 3, Sea Herring 170, Haltbut 75, Haltbut 77, Lake Herring and Bluefins 77, Cod - Whole 77, Cod - Fillets 15, Haddock - Fillets 15, Haddock - Fillets 123, Haddock - Fillets 123		480,840
n Haddock - Fillets 149, Halibut 1,577, Salmon 2,282, Sea Herring 1,721, Smalts 66, Mackerel 25, White Fish 215, Pickerel 149, Tulbees 370, Trout 16, Lake Herring and Bluefins 77, Other 1,935, Total Stocks Reported Total Stocks Estimated 771, Cod - Whole 79,575, FISH - Smoked, dried, pickled or salted 771, Cod - Whole 892, Haddock - Whole 52, Haddock - Fillets 256, Finnan Haddle 475, Halibut 552, Sea Herring 588, Smelts (x White Fish 7, Pickerel 7, Total Stocks Reported 7, Total Stocks Reported 7, Total Stocks Reported 7, Salmon 502, Sea Herring 588, Smelts (x Mackerel 7, Total Stocks Reported 7, Haddock - Whole 578, GRAND TOTAL 4, 244, FISH - Frozen during previous month 7, Cod - Fillets 199, Finnan Haddle 199, Finnan Haddle 10, 776, Salmon 23, Sea Herring 136, Smelts 199, Finnan Haddle 170, Halibut 795, Salmon 23, Sea Herring 136, Smelts (x Mackerel 135, Mackerel 135, Ma	958 1,673,148	1,330,356
Halibut       1,577.         Salmon       2,282.         Sea Herring       1,721.         Smalts       66.         Mackerel       25.         White Fish       315.         Pickerel       149.         Trout       16.         Lake Herring and Bluefins       77.         Other       1,935.         Total Stocks Reported       77.         Total Stocks Estimated       66.         GRAND TOTAL       9.575.         FISH - Smoked, dried, pickled or salted       77.         Cod - Whole       77.         Cod - Fillets       892.         Haddock - Whole       52.         Haddock - Fillets       892.         Haddock - Fillets       256.         Finnan Haddie       475.         Halibut       (x         Smalts       (x         Mackerel       (x         White Fish       -         Pickerel       -         Total Stocks Reported       -         Total Stocks Reported       -         Total Stocks Reported       -         Total Stocks Estimated       -         GRAND TOTAL       4,244.		
Salmon 2,282, Sea Herring 1,721, Smelts 66, Mackerel 225, White Fish 315, Pickerel 149, Tulibees 3700, Trout 16, Lake Herring and Bluefins 77, Other 1,935, Total Stocks Reported 77, Total Stocks Estimated 67, Cod - Whole 09,575, FISH - Smoked, dried, pickled or salted 771, Cod - Fillets 825, Haddock - Whole 52, Haddock - Whole 52, Haddock - Fillets 256, Finnan Haddie 475, Smelts 6, Smelts 6, Total Stocks Reported 752, Sea Herring 588, Smelts 6, Total Stocks Reported 752, Sea Herring 588, Smelts 6, Cod - Fillets 752, Sea Herring 752, Total Stocks Reported 752, Total Stocks Reported 752, Sea Herring and Bluefins 752, Stal Stocks Reported 753, Total Stocks Reported 753, Cod - Fillets 15, Cod - Fillets 15, Cod - Fillets 153, Cod - Fillets 153, Cod - Fillets 153, Sea Herring and Bluefins 753, Haddock - Whole 129, Haddock - Whole 129, Haddock - Fillets 199, Finnan Haddie 170, Salmon 23, Sea Herring 136, Smelts 735, Smelts 735, Salmon 23, Sea Herring 136, Smelts 745, Mackerel 745, Mackerel 745, Salmon 23, Sea Herring 136, Smelts 745, Mackerel 745, Salmon 23, Sea Herring 136, Smelts 745, Mackerel 745, Mackerel 745, Salmon 23, Sea Herring 136, Smelts 745, Mackerel 745, Mackerel 745, Salmon 23, Sea Herring 136, Smelts 745, Smelts 745, Sm		
Sea Herring       1,721,         Smelts       66,         Mackerel       25,         Whits Fish       315,         Pickerel       149,         Tulibees       370,         Trout       16,         Lake Herring and Bluefins       770,         Other       1,935,         Total Stocks Reported       1,935,         Total Stocks Estimated       9,575,         FISH - Smoked, dried, pickled or salted       771,         Cod - Whole       771,         Cod - Fillets       892,         Haddock - Whole       725,         Haddock - Whole       726,         Sea Herring       502,         Sea Herring       502,         Sea Herring       502,         Smelts       (x         White Fish       -         Pickerel       -         Total Stocks Reported       -         Total Stocks Stimated       -         GRAND TOTAL	1 1 1 1 1 1 1 1 1 1 1 1 1 1 1 1 1 1 1 1	
Smelts       66,         Mackerel       25,         White Fish       315,         Pickerel       149,         Tultbees       370,         Trout       16,         Lake Herring and Bluefins       77,         Other       1,935,         Total Stocks Reported       77,         Total Stocks Estimated       9,575,         FISH - Smoked, dried, pickled or salted       771,         Cod - Whole       72,         Cod - Whole       52,         Haddock - Whole       52,         Haddock - Whole       52,         Haddock - Whole       52,         Haddock - Whole       502,         Sea Herring       588,         Smelts       (x         White Fish       -         Pickerel       -         Tultbees       3,         Trout       -         Lake Herring and Bluefins       (x         Other       699,         Total Stocks Reported       -         Total Stocks Reported       -         Total Stocks Reported       -         Total Stocks Reported       -         Total Stocks Reported       - <td></td> <td></td>		
Mackerel25White Fish315Pickerel149Trout16Leke Herring and Bluefins77Other1,935Total Stocks Reported77Total Stocks Estimated9,575FISH - Smoked, dried, pickled or salted771Cod - Whole52Haddock - Whole52Haddock - Whole52Haddock - Fillets256Finnan Haddie475Salmon502Sea Herring588Smelts(xWhite Fish-Pickerel7Total Stocks Estimated(xGther699Total Stocks Estimated4,204GrAND TOTAL4,204FISH - Frozen during previous month578Cod - Whole578Haddock - Fillets578Haddock - Fillets100Haddock - Fillets129Haddock - Fillets170Haddock - Fillets170Kackerel170Haldock - Fillets136Salmon23Sea Herring136Salmon23Sea Herring136Smelts(xMackerel(x		
White Fish315,Pickerel149,Tulibees370,Trout16,Lake Herring and Bluefins77,Other1,935,Total Stocks Reported77,Total Stocks Estimated9,575,FISH - Smoked, dried, pickled or salted771,Cod - Whole72,Cod - Fillets892,Haddock - Whole52,Haddock - Fillets892,Haddock - Fillets892,Halbut('xSalmon502,Sea Herring588,Smelts('xWhite Fish-Pickerel-Tulibees3,Trout('xLake Herring and Bluefins('xOther699,Total Stocks Reported578,Haddock - Fillets578,Haddock - Fillets578,Haddock - Fillets199,Finnan Haddie190,Haddock - Fillets190,Haddock - Fillets190,Haddock - Fillets190,Haddock - Fillets190,Haltbut796,Salmon23,Sea Herring136,Smelts('xMackerel('xMackerel('xHackerel('x		111,128
Pickerel 149, Tulibees 370, Trout 16, Lake Herring and Bluefins 77, Other 1,935, Total Stocks Reported Total Stocks Estimated GRAND TOTAL 9,575, FISH - Smoked, dried, pickled or salted Cod - Whole 771, Cod - Fillets 892, Haddock - Whole 52, Haddock - Whole 52, Haddock - Fillets 756, Finnan Haddie 475, Halibut 502, Sea Herring 588, Smelts (x Mackerel 70, Total Stocks Reported 758, Trout 16, Cod - Fillets 75, Trout 2, Lake Herring and Bluefins 757, Cod - Fillets 558, Trout 2, Lake Herring and Bluefins 757, Cod - Fillets 578, Haddock - Whole 577, Cod - Fillets 757, FISH - Frozen during previous month 757, Cod - Fillets 757, Haddock - Fillets 7578, Haddock -		137,008
Tulibees370Trout16Lake Herring and Bluefins77Other1,935Total Stocks Reported1,935Total Stocks Estimated9,575FISH - Smoked, dried, pickled or salted771Cod - Whole771Cod - Fillets892Haddock - Whole52Haddock - Whole52Haddock - Fillets256Finnan Haddie475Halibut(xSalmon502Sea Herring588Smelts(xMackerel-White Fish-Pickerel-Tulibees3Trout-Lake Herring and Bluefins(xOther699Total Stocks Reported578Total Stocks Estimated699Grann Total4,204FISH - Frozen during previous month578Cod - Whole129Haddock - Fillets199Finnan Haddie170Haddock - Fillets199Finnan Haddie170Halbut796Sea Herring136Swelts23Sea Herring136Smelts(xMackerel(x		748,220
Trout 16, Lake Herring and Bluefins 77, Other 1,935, Total Stocks Reported Total Stocks Estimated GRAND TOTAL 9,575, FISH - Smoked, dried, pickled or salted Cod - Whole 771, Cod - Fillets 892, Haddock - Whole 52, Haddock - Whole 52, Haddock - Fillets 756, Finnan Haddie 475, Halibut 502, Sea Herring 558, Smelts (x Mackerel White Fish 558, Trout (x Lake Herring and Bluefins (x Other 699, Total Stocks Reported Total Stocks Fatimated GRAND TOTAL 4,244, FISH - Frozen during previous month Cod - Whole 577, Cod - Fillets 578, Haddock - Fillets 129, Finnan Haddie 170, Halibut 796, Salmon 23, Sea Herring 136, Smelts (x Mackerel (x		
Lake Herring and Bluefins Other Total Stocks Reported Total Stocks Estimated GRAND TOTAL 9,575, FISH - Smoked, dried, pickled or salted Cod - Whole Cod - Fillets Haddock - Whole Haddock - Fillets Finnan Haddie Halibut Salmon Sea Herring Smelts Other Total Stocks Reported Total Stocks Reported Total Stocks Reported Total Stocks Estimated GRAND TOTAL FISH - Frozen during previous month Cod - Fillets Total Stocks Estimated GRAND TOTAL FISH - Frozen during previous month Cod - Whole Cod - Fillets Finnan Haddie Haddock - Whole Cod - Fillets Finnan Haddie Haddock - Fillets Finnan Haddie Haddock - Fillets Haddock - Fillets Finnan Haddie Haddock - Fillets Finnan Haddie Haddock - Whole Salmon Salmon Salmon Salmon Cod - Whole Cod - Fillets Haddock - Fillets Haddock - Fillets Haddock - Fillets Haddock - Fillets Finnan Haddie Halibut Salmon Cod Halibut Salmon Cod Halibut Salmon Cod Halibut Salmon Cod Halibut Mackerel (x Mackere		
Other       1,935,         Total Stocks Reported       Total Stocks Estimated         GRAND TOTAL       9,575,         FISH - Smoked, dried, pickled or salted       71,         Cod - Whole       72,         Cod - Fillets       892,         Haddock - Whole       52,         Haddock - Whole       52,         Haddock - Fillets       256,         Finnan Haddie       475,         Halibut       (x         Salmon       502,         Sea Herring       588,         Smelts       (x         White Fish       -         Pickerel       -         White Fish       -         Pickerel       -         Trout       (x         Lake Herring and Bluefins       (x         Other       699,         Total Stocks Reported       -         Total Stocks Estimated       -         GRAND TOTAL       4,244,         FISH - Frozen during previous month       -         Cod - Whole       578,         Baddock - Whole       578,         Haddock - Fillets       199,         Finnan Haddie       170,         Halibut		
Total Stocks Reported Total Stocks Estimated GRAND TOTAL9,575.FISH - Smoked, dried, pickled or salted9,575.Cod - Whole771. Cod - Fillets892.Haddock - Whole52.Haddock - Whole52.Haddock - Fillets256.Finnan Haddie475.Halibut(xSalmon502.Sea Herring588.Smelts(xMackerel771.White Fish-Pickerel-Tulibees3.Trout(xLake Herring and Bluefins(xOther699.Total Stocks Reported Total Stocks Estimated GRAND TOTAL4,244.FISH - Frozen during previous month576.Cod - Whole576.Cod - Fillets199.Finnan Haddie170.Haddock - Fillets199.Sea Herring136.Sea Herring136.Smelts(xMackerel(xMackerel(xMackerel(x	926 58,569	
Total Stocks Estimated GRAND TOTAL9,575.FISH - Smoked, dried, pickled or salted Cod - Whole Haddock - Whole Haddock - Fillets771. 892. 892. Haddock - FilletsHaddock - Fillets256. 52. Halibut (y Salmon Smelts256. 568. 568. 588. 578. Haddock - Whole 699Cod - Whole Cod - Fillets57. 578. 199. Finnan Haddie 129. Haddock - Whole 129. Haddock - Fillets199. 578. 199. 578. 199. 578. 199. 588. 100. 23. 588 Herring 588. 588. 588. 588. 588. 588. 588. 588. 588. 588. 588. 588. 588. 588. 588. 588. 578. 588. 578.<	114 4,715,843	4,831,822
GRAND TOTAL9,575,FISH - Smoked, dried, pickled or salted771,Cod - Whole72,Cod - Fillets892,Haddock - Whole52,Haddock - Fillets256,Finnan Haddie475,Halibut(xSalmon502,Sea Herring588,Smelts(xMackerel-White Fish-Pickerel-Tulibees3,Trout(xLake Herring and Bluefins(xOther699,Total Stocks Reported578,Haddock - Whole578,Haddock - Whole129,Haddock - Whole129,Haddock - Fillets199,Finnan Haddie170,Halibut796,Salmon23,Sea Herring136,Sea Herring136,Kackerel(x	13,339,411	
FISH - Smoked, dried, pickled or salted     771,       Cod - Whole     722,       Haddock - Whole     892,       Haddock - Fillets     256,       Finnan Haddie     475,       Halibut     (x       Salmon     502,       Sea Herring     588,       Smelts     (x       Mackerel     -       White Fish     -       Pickerel     -       White Fish     -       Pickerel     -       Trout     -       Lake Herring and Bluefins     (x       Other     699,       Total Stocks Reported     -       Total Stocks Estimated     4,244,       FISH - Frozen during previous month     578,       Cod - Whole     578,       Haddock - Fillets     129,       Haddock - Fillets     199,       Finnan Haddie     170,       Halibut     796,       Salmon     23,       Sea Herring     136,       Smelts     (x       Mackerel     (x	19,016	
Cod - Whole771.Cod - Fillets892.Haddock - Whole52.Haddock - Fillets256.Finnan Haddie475.Halibut(xSalmon502.Sea Herring588.Smelts(xMackerelWhite FishPickerel-Tulibees3.Trout-Lake Herring and Bluefins(xOther699.Total Stocks Reported-Tofal Stocks Estimated699.Total Stocks Estimated578.Haddock - Whole578.Cod - Whole578.Haddock - Fillets199.Finnan Hadie170.Halibut796.Salmon23.Sea Herring136.Smelts(xMackerel(x	757 13,358,427	14,234,264
Cod - Whole771.Cod - Fillets892.Haddock - Whole52.Haddock - Fillets256.Finnan Haddie475.Halibut(xSalmon502.Sea Herring588.Smelts(xMackerelWhite FishPickerel-Tulibees3.Trout-Lake Herring and Bluefins(xOther699.Total Stocks Reported-Tofal Stocks Estimated699.Total Stocks Estimated578.Haddock - Whole578.Cod - Whole578.Haddock - Fillets199.Finnan Hadie170.Halibut796.Salmon23.Sea Herring136.Smelts(xMackerel(x		
Cod - Fillets892Haddock - Whole52Haddock - Fillets256Finnan Haddie475Halibut(xSalmon502Sea Herring588Smelts(xMackerel(xWhite Fish-Pickerel-Tulibees3,Trout-Lake Herring and Bluefins(xOther699Total Stocks Reported-To6al Stocks Estimated4,244GRAND TOTAL4,244TISH - Frozen during previous month57.Cod - Whole129,Haddock - Whole129,Haddock - Fillets199,Finnan Haddie170,Halibut796,Salmon23,Sea Herring136,Smelts(xMackerel(x	291 212,233	140,501
Haddock - Whole52.Haddock - Fillets256.Finnan Haddie475.Halibut(xSalmon502.Sea Herring588.Smelts(xMackarel(xWhite Fish-Pickerel-Tulibees3.Trout-Lake Herring and Bluefins(xOther699.Total Stocks Reported-Total Stocks Estimated4.244.GRAND TOTAL4.244.VISH - Frozen during previous month57.Cod - Whole129.Haddock - Fillets199.Finnan Haddie170.Halibut796.Salmon23.Sea Herring136.Smelts(xMackerel(x		
Haddock - Fillets256,Finman Haddie475,Halibut(xSalmon502,Sea Herring588,Smelts(xMackerel(xWhite Fish-Pickerel-Tulibees3,Trout-Lake Herring and Bluefins(xOther699,Total Stocks Reported-Total Stocks Estimated4,244,FISH - Frozen during previous month578,Cod - Whole578,Cod - Fillets129,Haddock - Fillets199,Finnan Haddie170,Halibut796,Salmon23,Sea Herring136,Smelts(xMackerel(x		
Finnan Haddie       475,         Halibut       502,         Salmon       502,         Sea Herring       588,         Smelts       (x         Mackerel       (x         White Fish       -         Pickerel       -         Tulibees       3,         Trout       -         Lake Herring and Bluefins       (x         Other       699,         Total Stocks Reported       -         Total Stocks Estimated       4,244,         FISH - Frozen during previous month       -         Cod - Whole       578,         Haddock - Whole       129,         Haddock - Fillets       199,         Finnan Haddie       170,         Halibut       796,         Salmon       23,         Sea Herring       136,         Smelts       (x         Mackerel       (x		
Halibut(xSalmon502,Sea Herring588,Smelts(xMackerel(xWhite Fish-Pickerel-Tulibees3,Trout-Lake Herring and Bluefins(xOther699,Total Stocks Reported699,Total Stocks Estimated4,244,FISH - Frozen during previous month57,Cod - Whole578,Haddock - Whole129,Haddock - Fillets199,Finnan Haddie170,Halibut796,Salmon23,Sea Herring136,Smelts(xMackerel(x		
Salmon502,Sea Herring588,Smelts(xMackerel-White Fish-Pickerel-Tulibees3,Trout-Lake Herring and Bluefins(xOther699,Total Stocks Reported-Total Stocks Estimated4,244,GRAND TOTAL4,244,FISH - Frozen during previous month57,Cod - Whole578,Haddock - Whole129,Haddock - Fillets199,Finnan Haddie170,Halibut796,Salmon23,Sea Herring136,Smelts(xMackerel(x		
Sea Herring       588.         Smelts       (x         Mackerel       (x         White Fish       -         Pickerel       -         Tulibees       3.         Trout       -         Lake Herring and Bluefins       (x         Other       699.         Total Stocks Reported       -         Total Stocks Estimated       (x         GRAND TOTAL       4,244.         FISH - Frozen during previous month       578.         Cod - Whole       578.         Haddock - Whole       129.         Haddock - Fillets       199.         Finnan Haddie       170.         Halibut       796.         Salmon       23.         Sea Herring       136.         Smelts       (x		
Smelts       (x         Mackerel       (x         White Fish       -         Pickerel       -         Tulibees       3,         Trout       -         Lake Herring and Bluefins       (x         Other       699,         Total Stocks Reported       -         Total Stocks Estimated       4,244,         FISH - Frozen during previous month       57,         Cod - Whole       578,         Haddock - Whole       129,         Haddock - Fillets       199,         Finnan Haddie       170,         Halibut       796,         Salmon       23,         Sea Herring       136,         Smelts       (x		
Mackerel White Fish Pickerel Tulibees Trout Lake Herring and Bluefins Other Total Stocks Reported Total Stocks Estimated GRAND TOTAL FISH - Frozen during previous month Cod - Whole Cod - Fillets Haddock - Fillets Finnan Haddie Halibut Sea Herring Smelts Mackerel Mathematical Mathematical Mathematical Mathematical Sea Herring Smelts Mathematical Smelts Mathematical		(x)
Pickerel       -         Tulibees       3.         Trout       -         Lake Herring and Bluefins       (x         Other       699.         Total Stocks Reported       699.         Total Stocks Estimated       4,244.         GRAND TOTAL       4,244.         FISH - Frozen during previous month       57.         Cod - Whole       578.         Haddock - Whole       129.         Haddock - Fillets       199.         Finnan Haddie       170.         Halibut       796.         Salmon       23.         Sea Herring       136.         Smelts       (x         Mackerel       (x	930 44,460	
Tulibees3.Trout	(x)	
Trout Lake Herring and Bluefins Other Total Stocks Reported Total Stocks Estimated GRAND TOTAL FISH - Frozen during previous month Cod - Whole Cod - Fillets Haddock - Whole Haddock - Fillets Finnan Haddie Halibut Salmon Sea Herring Smelts Mackerel	-	-
Trout Lake Herring and Bluefins Other Total Stocks Reported Total Stocks Estimated GRAND TOTAL 4,244, FISH - Frozen during previous month Cod - Whole Cod - Fillets Haddock - Whole Haddock - Fillets Finnan Haddie Halibut Salmon Sea Herring Smelts Mackerel	477 1,342	1,648
Other699.Total Stocks Reported Total Stocks Estimated GRAND TOTAL4,244.FISH - Frozen during previous month4,244.Cod - Whole57.Cod - Whole578.Haddock - Whole129.Haddock - Fillets199.Finnan Haddie170.Halibut796.Salmon23.Sea Herring136.Smelts(xMackerel(x	(x)	(x)
Other699.Total Stocks Reported Total Stocks Estimated GRAND TOTAL4,244.FISH - Frozen during previous month4,244.Cod - Whole57.Cod - Fillets578.Haddock - Whole129.Haddock - Fillets199.Finnan Haddie170.Halibut796.Salmon23.Sea Herring136.Smelts(xMackerel(x		(x)
Total Stocks Reported Total Stocks Estimated GRAND TOTAL4,244,VISH - Frozen during previous month57,Cod - Whole578,Haddock - Whole129,Haddock - Fillets199,Finnan Haddie170,Balmon23,Sea Herring136,Smelts(xMackerel(x		
GRAND TOTAL4,244,FISH - Frozen during previous month57,Cod - Whole578,Cod - Fillets578,Haddock - Whole129,Haddock - Fillets199,Finnan Haddie170,Halibut796,Salmon23,Sea Herring136,Smelts(xMackerel(x	4,112,819	
FISH - Frozen during previous month57.Cod - Whole578.Cod - Fillets578.Haddock - Whole129.Haddock - Fillets199.Finnan Haddie170.Halibut796.Salmon23.Sea Herring136.Smelts(xMackerel(x	18,460	
Cod - Whole57.Cod - Fillets578.Haddock - Whole129.Haddock - Fillets199.Finnan Haddie170.Halibut796.Salmon23.Sea Herring136.Smelts(xMackerel(x	120 4,131,279	
Cod - Whole57.Cod - Fillets578.Haddock - Whole129.Haddock - Fillets199.Finnan Haddie170.Halibut796.Salmon23.Sea Herring136.Smelts(xMackerel(x		
Cod - Fillets578,Haddock - Whole129,Haddock - Fillets199,Finnan Haddie170,Halibut796,Salmon23,Sea Herring136,Smelts(xMackerel(x	620 31076	10.000
Haddock - Whole129,Haddock - Fillets199,Finnan Haddie170,Halibut796,Salmon23,Sea Herring136,Smelts(xMackerel(x		10,020
Haddock - Fillets199,Finnan Haddie170,Halibut796,Salmon23,Sea Herring136,Smelts(xMackerel(x	100 /	353,543
Finnan Haddie170,Halibut796,Salmon23,Sea Herring136,Smelts(xMackerel(x	361,745	64,180
Halibut796,Salmon23,Sea Herring136,Smelts(xMackerel(x	540 197,384	68,065
Salmon23,Sea Herring136,Smelts(xMackerel(x	833 510,881	
Sea Herring 136, Smelts (x Mackerel (x		92,321 (x)
Smelts (x Mackerel (x	333         1,571           570         5,705	456,230
Mackerel (x		40,693
		40,093
Pickerel	(x)	1-1
	59,087	(x) (x)
Tulibees	100,001	
Trout	) (x)	
Laker Herring and Bluefins (x	1 1.1	
Other 127,		705 075
	) (x)	THE CAK
TOTAL 2,219,	) (x) 548 160,554	395,238

(x) Included in "Other".

-

# Estimated totals are not represented in the individual items.



-4-

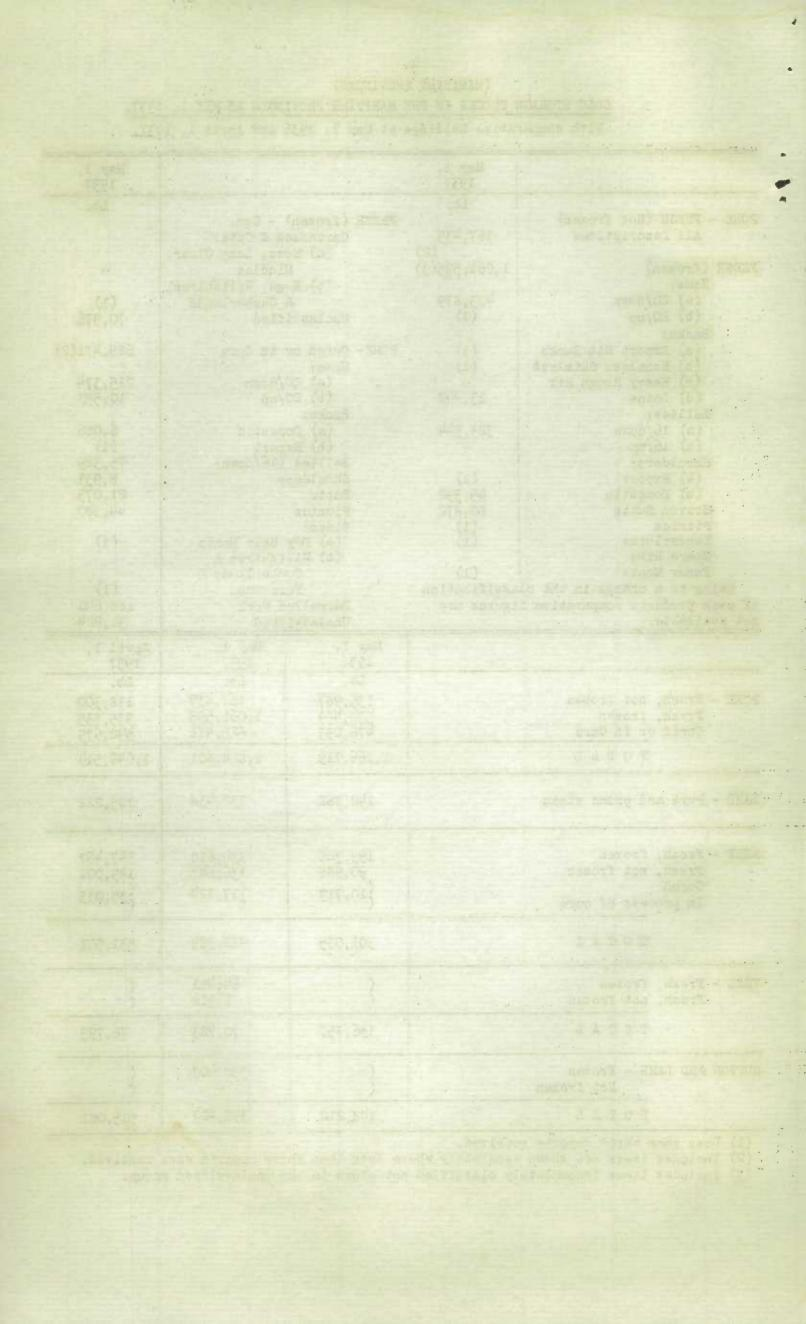
#### (MARITIME PROVINCES)

## COLD STORAGE STOCKS IN THE MARITIME PROVINCES AT MAY 1, 1937.

With comparative holdings at May 1, 1936 and April 1, 1937.

	May 1, 1937			May 1, 1937
	Lb.			Lb.
PORK - FRESH (Not frozen)		FRESH (frozen)	- Con.	
All Descriptions	167,435	Carcasse	s & Cuts:	
	(2)	(a) Sc	ows, Long Clear,	
FRESH (frozen)	1,061,595(3)		liddles	-
Hams:			ogs, Wiltshires,	
(a) 20/down	403,879		Cumberlands	(2)
(b) 20/up	(1)	Unclassi	fied	70,976
Backs:	1-1			
(a) Export Rib Backs	(1) $(1)$	PORK- Cured or	in Cure	625,471(2
(b) Boneless Skinless	(1)	Hams:	1.	155 210
(c) Heavy Rough Rib	-	(a) 20		215,374
(d) Loins	13,442	(b) 20	)/up	10,553
Bellies:	עולם בסב	Backs:		CORC
(a) 16/down	323,544		mestic	6,086
(b) 16/up		(b) Ex Pollise		
Shoulders:	17)		(16/down)	75,329
(a) Export		Shoulder	5	8,931
(b) Domestic	45,392	Butts		21,075
Boston Butts Picnics	80,872	Picnics		44,380
Tenderloins		Sides:	Colt Nonto	(1)
Spare Ribs	(1)		Salt Meats	(1)
Fancy Meats	(1)		mberlands &	
Owing to a change in the cl			pre-ends	(1)
of pork products comparative f		Barrelle		
			d Burb	
	remos are			188,640
		Unclassi	fied	31,224
		Unclassi May 1,	fied May 1,	31,224 April 1,
	igues are	Unclassi May 1, 1936	fied May 1, 1935	31,224 April 1, 1937
not available.	igues are	Unclassi May 1, 1936 Lb.	fied May 1, 1933 Lb.	31,224 April 1, 1937 Lb.
PORK - Fresh, not frozen	igures are	Unclassi May 1, 1936 Lb. 135,987	fied May 1, 193. Lb. 167,435	31,224 April 1, 1937 Lb. 118,300
PORK - Fresh, not frozen Fresh, frozen		Unclassi May 1, 1936 Lb. 135,987 554,499	fied May 1, 1935 Lb. 167,435 1,061,595	31,224 April 1, 1937 Lb. 118,300 935,535
PORK - Fresh, not frozen	LEURS ALS	Unclassi May 1, 1936 Lb. 135,987	fied May 1, 193. Lb. 167,435	31,224 April 1, 1937 Lb. 118,300
PORK - Fresh, not frozen Fresh, frozen		Unclassi May 1, 1936 Lb. 135,987 554,499	fied May 1, 1935 Lb. 167,435 1,061,595	31,224 April 1, 1937 Lb. 118,300 935,535
not available. PORK - Fresh, not frozen Fresh, frozen Cured or in Cure T O T A L		Unclassi May 1, 1936 Lb. 135,987 554,499 476,233 1,166,719	fied May 1, 1933 Lb. 167,435 1,061,595 625,471 1,8594,501	31,224 April 1, 1937 Lb. 118,300 935,535 592,679 1,646,514
PORK - Fresh, not frozen Fresh, frozen Cured or in Cure T O T A L	LEULOS ALC	Unclassi May 1, 1936 Lb. 135,987 554,499 476,233	fied May 1, 1933 Lb. 167,435 1,061,595 625,471	31,224 April 1, 1937 Lb. 118,300 935,535 592,679
PORK - Fresh, not frozen Fresh, frozen Cured or in Cure T O T A L LARD - Pure and prime steam	Lguros are	Unclassi May 1, 1936 Lb. 135,987 554,499 476,233 1,166,719 142,762	fied May 1, 1933 Lb. 167,435 1,061,595 625,471 1,8594,501 132,438	31,224 April 1, 1937 Lb. 118,300 935,535 592,679 1,646,514 105,222
PORK - Fresh, not frozen Fresh, frozen Cured or in Cure T O T A L LARD - Pure and prime steam BEEF - Fresh, frozen		Unclassi May 1, 1936 Lb. 135,987 554,499 476,233 1,166,719 142,762 199,328	fied May 1, 1933 Lb. 167,435 1,061,595 625,471 1,859,4501 132,438 334,618	31,224 April 1, 1937 Lb. 118,300 935,535 592,679 1,646,514 105,222 347,467
PORK - Fresh, not frozen Fresh, frozen Cured or in Cure T O T A L LARD - Pure and prime steam SMEF - Fresh, frozen Fresh, not frozen		Unclassi May 1, 1936 Lb. 135,987 554,499 476,233 1,166,719 142,762 199,328 90,988	fied May 1, 1933 Lb. 167,435 1,061,595 625,471 1,8594,501 132,438 334,618 136,647	31,224 April 1, 1937 Lb. 118,300 935,535 592,679 1,646,514 105,222 347,467 149,001
PORK - Fresh, not frozen Fresh, frozen Cured or in Cure T O T A L LARD - Pure and prime steam BEEF - Fresh, frozen		Unclassi May 1, 1936 Lb. 135,987 554,499 476,233 1,166,719 142,762 199,328	fied May 1, 1933 Lb. 167,435 1,061,595 625,471 1,859,4501 132,438 334,618	31,224 April 1, 1937 Lb. 118,300 935,535 592,679 1,646,514 105,222 347,467
PORK - Fresh, not frozen Fresh, frozen Cured or in Cure T O T A L LARD - Pure and prime steam EMEF - Fresh, frozen Fresh, not frozen Cured		Unclassi May 1, 1936 Lb. 135,987 554,499 476,233 1,166,719 142,762 199,328 90,988	fied May 1, 1933 Lb. 167,435 1,061,595 625,471 1,8594,501 132,438 334,618 136,647	31,224 April 1, 1937 Lb. 118,300 935,535 592,679 1,646,514 105,222 347,467 149,001
not available. PORK - Fresh, not frozen Fresh, frozen Cured or in Cure T O T A L LARD - Pure and prime steam BEEF - Fresh, frozen Fresh, not frozen Cured In process of cure T O T A L		Unclassi May 1, 1936 Lb. 135,987 554,499 476,233 1,166,719 142,762 199,328 90,988 (10,719	fied May 1, 1933 Lb. 167,435 1,061,595 625,471 1,8594,501 132,438 334,618 136,647 (17,124 488,389	31,224 April 1, 1937 Lb. 118,300 935,535 592,679 1,646,514 105,222 347,467 149,001 (35,033
not available. PORK - Fresh, not frozen Fresh, frozen Cured or in Cure T O T A L LARD - Pure and prime steam BEEF - Fresh, frozen Cured In process of cure T O T A L VEAL - Fresh, frozen		Unclassi May 1, 1936 Lb. 135,987 554,499 476,233 1,166,719 142,762 199,328 90,988 (10,719	fied May 1, 1933 Lb. 167,435 1,061,595 625,471 1,8594,501 132,438 334,618 136,647 (17,124 488,389 64,411	31,224 April 1, 1937 Lb. 118,300 935,535 592,679 1,646,514 105,222 347,467 149,001 (35,033
not available. PORK - Fresh, not frozen Fresh, frozen Cured or in Cure T O T A L LARD - Pure and prime steam BEEF - Fresh, frozen Fresh, not frozen Cured In process of cure T O T A L		Unclassi May 1, 1936 Lb. 135,987 554,499 476,233 1,166,719 142,762 199,328 90,988 (10,719	fied May 1, 1933 Lb. 167,435 1,061,595 625,471 1,8594,501 132,438 334,618 136,647 (17,124 488,389	31,224 April 1, 1937 Lb. 118,300 935,535 592,679 1,646,514 105,222 347,467 149,001 (35,033
PORK - Fresh, not frozen Fresh, frozen Cured or in Cure TOTAL LARD - Pure and prime steam BEEF - Fresh, frozen Fresh, not frozen Cured In process of cure TOTAL		Unclassi May 1, 1936 Lb. 135,987 554,499 476,233 1,166,719 142,762 199,328 90,988 (10,719	fied May 1, 1933 Lb. 167,435 1,061,595 625,471 1,8594,501 132,438 334,618 136,647 (17,124 488,389 64,411	31,224 April 1, 1937 Lb. 118,300 935,535 592,679 1,646,514 105,222 347,467 149,001 (35,033
not available. PORK - Fresh, not frozen Fresh, frozen Cured or in Cure T O T A L LARD - Pure and prime steam BEEF - Fresh, frozen Cured In process of cure T O T A L VEAL - Fresh, frozen Fresh, not frozen T O T A L		Unclassi May 1, 1936 Lb. 135,987 554,499 476,233 1,166,719 142,762 199,328 90,988 (10,719 301,035 (	fied May 1, 193. Lb. 167,435 1,061,595 625,471 1,85%,501 132,438 334,618 136,647 (17,124 488,389 64,411 6,312 70,723	31,224 April 1, 1937 Lb. 118,300 935,535 592,679 1,646,514 105,222 347,467 149,001 (35,033 531,501 (
not available. PORK - Fresh, not frozen Fresh, frozen Cured or in Cure T O T A L LARD - Pure and prime steam BEEF - Fresh, frozen Cured In process of cure T O T A L VEAL - Fresh, frozen Fresh, not frozen T O T A L MUTTON AND LAMB - Frozen		Unclassi May 1, 1936 Lb. 135,987 554,499 476,233 1,166,719 142,762 199,328 90,988 (10,719 301,035 (	fied May 1, 193. Lb. 167,435 1,061,595 625,471 1,854,501 132,438 334,618 136,647 (17,124 488,389 64,411 6,312	31,224 April 1, 1937 Lb. 118,300 935,535 592,679 1,646,514 105,222 347,467 149,001 (35,033 531,501 (
not available. PORK - Fresh, not frozen Fresh, frozen Cured or in Cure T O T A L LARD - Pure and prime steam BEEF - Fresh, frozen Cured In process of cure T O T A L VEAL - Fresh, frozen Fresh, not frozen Fresh, not frozen		Unclassi May 1, 1936 Lb. 135,987 554,499 476,233 1,166,719 142,762 199,328 90,988 (10,719 301,035 (	fied May 1, 193. Lb. 167,435 1,061,595 625,471 1,85%,501 132,438 334,618 136,647 (17,124 488,389 64,411 6,312 70,723	31,224 April 1, 1937 Lb. 118,300 935,535 592,679 1,646,514 105,222 347,467 149,001 (35,033 531,501 (

Less than three reports received.
 Includes items not shown separately where less than three reports were received.
 Includes items incompletely classified not shown in the unclassified group.



### -5-(MARITIME PROVINCES)

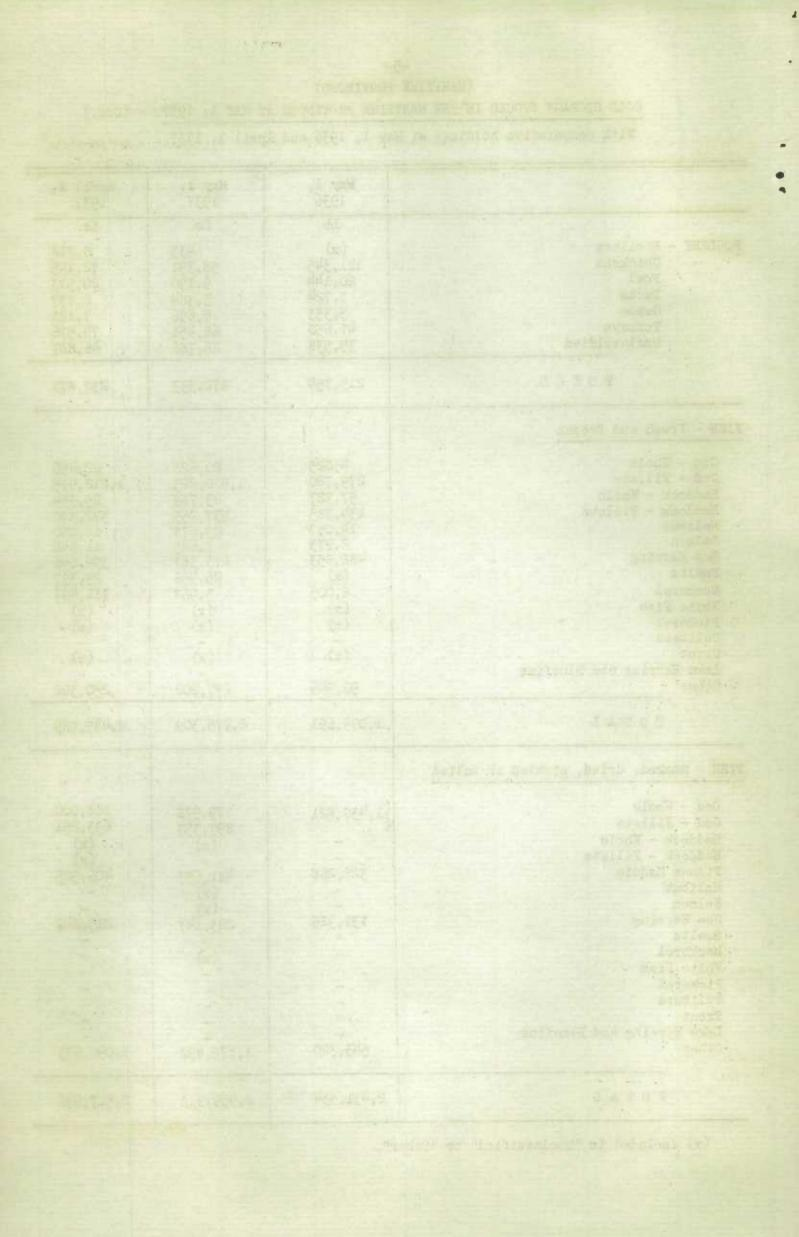
٤.

COLD STORAGE STOCKS IN THE MARITIME PROVINCES AT MAY 1, 1937. - (Con.)

With comparative holdings at May 1, 1936 and April 1, 1937.

	May 1, 1936	May 1, 1937	April 1, 1937
	Lb.	Lo.	Lb.
POULTRY - Broilers	(x)	435	8,772
Chickens	111,345	58,391	72,145
Fowl	20,144	9,190	20,573
Ducks	1,724	3,384	2,737
Geese	5,353	5,696	7,181
Turkeys	41,650	68,451	74,576
Unclassified	35,538	26,786	46,887
TOTAL	215,754	172,333	232,871
FISH - Fresh and frozen			
Cod - Whole	4,025	20,622	22,456
Cod - Fillets	279,720	1,570,225	1,212,975
Haddock - Whole	57,727	23,789	25,354
Haddock - Fillets	134,385	537,255	372,370
Halibut	14,057	29,678	10,250
Salmon	2,973	7,685	11,942
Sea Herring	482,853	279,387	399,046
Smelts	(x)	25,498	29,397
Mackerel	8,005	3,968	111,497
			(x)
White Fish	(x)	(x)	(x)
Pickerel	(x)	(x)	
Tulibees		1.1	(x)
Trout	(x)	(x)	
Lake Herring and Bluefins	90,946	277 202	250 702
Other	30:340	277,202	250,302
TOTAL	1,074,691	2,775,309	2,445,589
FISH - Smoked, dried, pickled or salted			
Cod - Whole	(1,430,821	179,978	108,000
Cod - Fillets	(1, )0,021	899,359	693,251
Haddock - Whole	-	(x)	(x)
Haddock - Fillets	-	(-1)	(x)
Finnan Haddie	325,268	481,657	406,525
Halibut	50,000	401,00( (x)	
Salmon	131,925	(x)	219,247
Sea Herring	1)1,929	223,147	217, 241
Smelts			
Mackerel		(x)	-
White Fish		-	-
Pickerel	-	-	
Tulibees	-	~	84
Trout	-	-	-
Lake Herring and Bluefins		-	2 000 000
Other	543,320	1,175,792	1,090,673
TOTÁL	2,431,334	2,959,933	2,517,696

(x) Included in "Unclassified" or "Other".



#### -6-(QUEBEC)

#### COLD STORAGE STOCKS IN THE PROVINCE OF QUEBEC AT MAY 1, 1937.

With comparative holdings at May 1, 1936 and April 1, 1937.


	May 1, 1937			May 1, 1937
	Lb.			Lb.
PORK - FRESH (Not frozen)	con hol	FRESH (frozen) -		
All Descriptions	608,434	Carcasses		
TOTICIT (france)	7 ()12 000/2)		Long Clear,	1.22
TRESH (frozen) Hams:	3,642,009(2)		ldles	. (1)
(a) 20/down	438,514		Wiltshires umberlands	651,552
(b) 20/up	37,486	Unclassifi		752,237
Backs:	51,100		.ou	[]-,-)]
(a) Export Rib Backs	145,723	PORK - Cured or	in Cure	3,759,576(3)
(b) Boneless Skinless	73,649	Hames		1 - 1 1
(c) Heavy Rough Rib	(1)	(a) 20/	down	940,765
(d) Loins	(1)	. (b) 20/		136,516
Bellies:		Backs:		
(a) 16/down	757,983	(a) Don		65,013
(b) 16/up	(1)	(b) Exp		172,167
Shoulders:		Bellies (	16/down)	559,064
(a) Export	42,547	Shoulders		29,390
(b) Domestic	89,712	Butts		297,745
Boston Butts	127,019	Pienics		312,795
Picnics	250,323	Sides:	- 74 35 4	30 737
Tenderloihs	(1)		Salt Meats	15,317
Spare Ribs	100 717	(b) Wilte		
Fancy Meats	188,313		berlands &	453,224
Owing to a change in the cla of pork products comparative :		Barrelled	e-ends	538,232
not available.	LIGUICS ALS	Unclassifi		226,143
				1-1-1-1-1-1-1-1-1-1-1-1-1-1-1-1-1-1-1-
		May 1,	May 1,	April 1,
		1936	1937	1937
		Lb.	Lb.	Lb.
PORK - Fresh, net frozen		350,420	608,434	799,730
Fresh, frozen		1,397,840	3,642,009	3,794,088
Cured or in Cure		2,971,696	3,759,576	4,279,182
Total Stocks Re Total Stocks Es			8,010,019	
	timated	1	67,991#	
GRAND TOTAL		4,719,956	\$,078,010	8,873,000
LARD - Pure and prime steam				
Total Stocks Re	ported		295,940	
Total Stocks Es			2,585	
GRAND TOTAL		225,045	298,525	254,113
BEEF - Freeh, frozen		1,531,902	1,201,213	1,372,347
Fresh, not frozen		1,234,144	1,504,800	1,231,169
Cured		49,296	(114.124	49,538
In process of cure		216,214	( 114, 164	62,712
Total Stocks Re	ported		2,820,137	
Total Stocks Es	timated		6,090#	
GRAND TOTAL		3,031,556	2,826,227	2,715,766
VEAL - Fresh, frozen		462,203	627,456	328,033
Fresh, not frozen		164,318	180,297	316,902
TOTAL		626,521	807,753	644,935
				1
MANA AND THE THE		577 016	841,273	1 210 105
MUTTON AND LAMB - Frozen		533,916	29,748	1,210,796
Not frozen		10,716		35,894
Total Stocks Re			871,021 2,769#	
Total Stocks E:				

(1) Less than three reports received.

(2) Includes items not shown separately where less than three reports were received.

(3) Includes items incompletely classified not shown in the unclassified group.

# Estimated totals are not represented in the individual items.




-7-(QUEBEC)

COLD STORAGE STOCKS IN THE PROVINCE OF QUEBEC AT MAY 1, 1937. - (Con.)

With comparative holdings at May 1, 1936 and April 1, 1937.

	May 1, 1936	May 1, 1937	April 1, 1937
	Lb.	Lb.	Lb.
POULTRY - Broilers Chickens Fowl Ducks Geese Turkeys Unclassified	36,697 687,677 62,884 19,991 40,132 696,782 11,771	21,562 513,572 267,610 40,018 7,914 862,951 14,108	22,724 931,194 367,206 36,752 7,912 1,019,080 29,932
Total Stocks Reported Total Stocks Estimated GRAND TOTAL	1,555,934	1,727,735 4,287# 1,732,022	2,414,800
ISH - Fresh and Frozen			
Cod - Whole Cod - Fillets Haddock - Whole Haddock - Fillets Halibut Salmon Sea Herring Smelts Mackarel White Fish Piekerel Tulibees Trout Lake Herring and Bluefins Other	13,505 2,848 66,619 5,305 58,096 125,916 18,287 13,967 9,285 3,799 31,922 (x) 1,080 (x) 1,080 (x) 416,955	8,461 51,858 8,312 5,355 58,317 34,600 49,049 40,211 13,337 34,234 9,538 (x) 4,365	14,301 77,336 13,480 12,201 63,014 72,746 54,107 44,208 18,486 49,840 11,000 (x) 5,772 268,888
TOTAL	767,584	636,795	705,379
PISH - Smoked, dried, pickled or salted Cod - Whole Cod - Fillets Haddock - Whole Haddock - Fillets Finnan Haddie Halibut	129,776 11,192 22,517 7,330	<b>21,924</b> 15,526 4,740 24,008	18,772 20,939 (3;000 20,343
Salmon Sea Herring Smelts Mackerel White Fish Pickerel Tulkbees Trout	(x) 234,962 (x) -	3,612 185,578 (x) (x)	11,319 201,497 (x) 
Lake Herring and Bluefins Other	41,607	86,840	8,955
TOTAL	447,384	342,228	284,825

(x) Included in "Other". # Estimated totals are not represented in the individual items.



- Winder a superior as her arrent out to light a light of the

(ONTARIO)


-8-

COLD STORAGE STOCKS IN THE PROVINCE OF ONTARIO AT MAY 1, 1937.

With comparative holdings at May 1, 1936 and April 1, 1937.

		May 1, 1937			May 1, 1937
		Lb.			Lb.
PORK - FRESH	(Not frozen)		FRESH (frozen)	- Con.	
AllDes	criptions	1,929,104		s & Cuts:	
	-		i (a) Sow	s, Long Clear,	1
FRESH (frozen)		8,432,377(2)	1	Middles	58,47
Hams:	La		(b) Hog	s, Wiltshires,	
(a) 20,		1,668,521	Å	Cumberlands	2,018,18
(b) 20,	up	58,400	Unclassi	fied	188,69
Backs:			and the second second		
	port Rib Backs	80,157	PORK- Cured or	in Cure	7,360,05
	neless Skinless	565,067	Hams:		
	avy Rough Rib	2,880	(a) 20/		1,756,74
(d) Lot		(1)	(b) 20/	up	89,24
Bellies		0 1157 077	Backs;		1
(a) 16,		2,451,073	(a) Dom		376,26
(b) 16,		13:335	(b) E.c.	1	201,88
Shoulder		1-1	e	(16/down)	931,18
(a) Exp			Shoulder	8	31,24
(b) Dor Boston I		45,931	Butts		249,52
	butts	405,038	Picnico		378,81
Picnics Tenderlo	ina	190,239	Sides:	C. 14 Master	62,63
Spare Ri		10,938		Salt Meats	02,03
Fancy Me		,366,830		umberlands &	1
	change in the cla			ore-ends	2,390,02
	ts comparative f		Barrelle		416,74
	-	TEMOD ATO			
ant available			100 0001	find	· 4/h /4
not available.			Unclassi	fied	4/5,/4
not available.			May 1,	fied Mey 1,	4/5, /4 April 1,
not available.					
not available.			May 1,	May 1,	April 1,
			May 1, 1936	May 1, 1937	April 1, 1937 Lb.
PDRK - Fresh			May 1, 1936 Lb. 1,823,308 4,527,380	May 1, 1.937 I.b. 1,929,104 8,432,377	April 1, 1937 Lt. 1,685,644
PDRK - Fresh : Fresh,	not frozen frozen or in Cure		May 1, 1936 Lb. 1,823,308	May 1, 1.937 I.b. 1,929,104 8,432,377 7,360,059	April 1, 1937 Lt. 1,685,644 8,090,55
PDRK - Fresh : Fresh,	not frozen frozen or in Cure Total Stocks Rep	-	May 1, 1936 Lb. 1,823,308 4,527,380	May 1, 1.937 T.b. 1,929,104 8,432,377 7,360,059 17,721,540	April 1, 1937 Lb. 1,688,644 8,090,55
PDRK - Fresh : Fresh,	not frozen frozen or in Cure Total Stocks Rej Total Stocks Es	-	May 1, 1936 Lb. 1,823,308 4,527:380 5,907.224	May 1, 1.937 T.b. 1.929.104 8.432,377 7.360.059 17.721,540 534,180#	April 1, 1937 Lb. 1,685,644 8,090,55 6,690,280
PDRK - Fresh : Fresh,	not frozen frozen or in Cure Total Stocks Rep	-	May 1, 1936 Lb. 1,823,308 4,527,380	May 1, 1.937 T.b. 1,929,104 8,432,377 7,360,059 17,721,540	April 1, 1937 Lb. 1,685,644 8,090,55 6,690,280
PDRK - Fresh : Fresh, Cured o	not frozen frozen or in Cure Total Stocks Rej Total Stocks Es	-	May 1, 1936 Lb. 1,823,308 4,527:380 5,907.224	May 1, 1.937 T.b. 1.929.104 8.432,377 7.360.059 17.721,540 534,180#	April 1, 1937 Lb. 1,685,644 8,090,55 6,690,280
PDRK - Fresh : Fresh, Cured o	not frozen frozen or in Cure Total Stocks Rep Total Stocks Es GRAND TOTAL	timated	May 1, 1936 Lb. 1,823,308 4,527:380 5,907.224	May 1, 1.937 T.b. 1.929.104 8.432,377 7.360.059 17.721,540 534,180#	April 1, 1937 Lb. 1,685,644 8,090,55 6,690,280
PDRK - Fresh : Fresh, Cured o	not frozen frozen or in Cure Total Stocks Rep Total Stocks Es GRAND TOTAL ad prime steam	timated ported	May 1, 1936 Lb. 1,823,308 4,527:380 5:907.224 12,257:912	May 1, 1.937 I.b. 1,929,104 8,432,377 7,360,059 17,721,540 534,180# 18,255,720 819.884 6,250#	April 1, 1937 Lt. 1,685,644 8,090,55 6,690,280 16,469,47
PDRK - Fresh : Fresh, Cured o	not frozen frozen or in Cure Total Stocks Rej Total Stocks Es GRAND TOTAL ad prime steam Total Stocks Rej	timated ported	May 1, 1936 Lb. 1,823,308 4,527:380 5,907.224	May 1, 1.937 T.b. 1.929,104 8.432,377 7.360,059 17.721,540 534,180# 18,255,720 819.884	April 1, 1937 Lt. 1,685,644 8,090,55 6,690,280 16,469,47
PDRK - Fresh : Fresh, Cured o LARD - Pure al	not frozen frozen or in Cure Total Stocks Rey Total Stocks Es GRAND TOTAL ad prime steam Total Stocks Rey Total Stocks Est GRAND TOTAL	timated ported	May 1, 1936 Lb. 1,823,308 4,527.380 5,907.224 12,257,912 12,257,912	May 1, 1.937 I.b. 1.929,104 8.432,377 7.360.059 17:721,540 534,180# 18,255,720 819.884 6.250# 826,134	April 1, 1937 Lt. 1,685,644 8,090,55 6,690,280 16,469,47 617,83
PDRK - Fresh : Fresh, Cured o LARD - Pure al BEEF - Fresh,	not frozen frozen or in Cure Total Stocks Rey Total Stocks Es GRAND TOTAL ad prime steam Total Stocks Rey Total Stocks Est GRAND TOTAL	timated ported	May 1, 1936 Lb. 1,823,308 4,527:380 5,907.224 12,257,912 12,257,912 1,091,635 2,133,883	May 1, 1937 Tb. 1,929,104 8,432,377 7,360,059 17,721,540 534,180# 18,255,720 819.884 6,250# 826,134 1,793,905	April 1, 1937 Lb. 1,685,644 8,090,55 6,690,280 16,469,47 617,83 2,351,42
PDRK - Fresh : Fresh, Cured o LARD - Pure al BEEF - Fresh,	not frozen frozen or in Cure Total Stocks Rey Total Stocks Es GRAND TOTAL ad prime steam Total Stocks Rey Total Stocks Est <u>GRAND TOTAL</u> frozen	timated ported	May 1, 1936 Lb. 1,823,308 4,527:380 5,907.224 12,257,912 12,257,912 1,091,635 2,133,883 2,337:555	May 1, 1.937 I.b. 1,929,104 8,432,377 7,360,059 17,721,540 534,180# 18,255,720 819.884 6,250# 826,134 1,793.905 2,713,567	April 1, 1937 Lt. 1,685,644 8,090,55 6,690,280 16,469,47 16,469,47 617,83 2,351,42 2,297,56
PDRK - Fresh : Fresh, Cured of LARD - Pure a: BEET - Fresh, Fresh, Cured	not frozen frozen or in Cure Total Stocks Rey Total Stocks Es GRAND TOTAL ad prime steam Total Stocks Rey Total Stocks Est <u>GRAND TOTAL</u> frozen	timated ported	May 1, 1936 Lb. 1,823,308 4,527:380 5:907:224 12,257,912 1.091,635 2,133,883 2,337:555 181,013	May 1, 1.937 Lb. 1.929.104 8.432.377 7.360.059 17.721,540 534,180# 18,255.720 819.884 6.250# 826.134 1.793.905 2.713.567 191.661	April 1, 1937 Lb. 1,685,644 8,090,555 6,690,280 16,469,47 16,469,47 617,83 2,351,42 2,297,560 151,27
PDRK - Fresh : Fresh, Cured of LARD - Pure a: BEET - Fresh, Fresh, Cured	not frozen frozen or in Cure Total Stocks Rej Total Stocks Es GRAND TOTAL ad prime steam Total Stocks Est GRAND TOTAL frozen not frozen cess of cure Total Stocks Rej	timated ported imated	May 1, 1936 Lb. 1,823,308 4,527:380 5,907.224 12,257,912 12,257,912 1,091,635 2,133,883 2,337:555	May 1, 1937 Lb. 1,929,104 8,432,377 7,360,059 17,721,540 534,180# 18,255,720 819,884 6,250# 826,134 1,793,905 2,713,567 191,661 103,919 4,803,052	April 1, 1937 Lb. 1,685,644 8,090,555 6,690,280 16,469,47 16,469,47 617,83 2,351,42 2,297,560 151,27
PDRK - Fresh : Fresh, Cured of LARD - Pure a: EEET - Fresh, Fresh, Cured	not frozen frozen or in Cure Total Stocks Rey Total Stocks Es GRAND TOTAL ad prime steam Total Stocks Est GRAND TOTAL frozen not frozen cess of cure Total Stocks Rey Total Stocks Rey Total Stocks Rey Total Stocks Rey	timated ported imated	May 1, 1936 Lb. 1,823,308 4,527.380 5,907.224 12,257,912 1.091,635 2,133,883 2,337.555 181,013 278.573	May 1, 1937 Lb. 1,929,104 8,432,377 7,360,059 17,721,540 534,180# 18,255,720 819,884 6,250# 826,134 1,793,905 2,713,567 191,661 103,919 4,803,052	April 1, 1937 Lb. 1,685,644 8,090,55 6,690,280 16,469,47 16,469,47 617,83 2,351,42 2,297,56 151,27 152,92
PDRK - Fresh : Fresh, Cured of LARD - Pure a: EEET - Fresh, Fresh, Cured	not frozen frozen or in Cure Total Stocks Rej Total Stocks Es GRAND TOTAL ad prime steam Total Stocks Est GRAND TOTAL frozen not frozen cess of cure Total Stocks Rej	timated ported imated	May 1, 1936 Lb. 1,823,308 4,527:380 5:907:224 12,257,912 1.091,635 2,133,883 2,337:555 181,013	May 1, 1.937 Lb. 1.929.104 8.432.377 7.360.059 17.721.540 534.180# 18,255.720 819.884 6.250# 826.134 1.793.905 2.713.567 191.661 103.919	April 1, 1937 Lt. 1,685,644 8,090,555 6,690,280 16,469,47 16,469,47 617,83 2,351,42 2,297,560 151,270 152,92
PDRK - Fresh : Fresh, Cured of LARD - Pure al EEEF - Fresh, Fresh, Cured In prod	not frozen frozen or in Cure Total Stocks Rej Total Stocks Es GRAND TOTAL ad prime steam Total Stocks Est GRAND TOTAL frozen not frozen cess of cure Total Stocks Rej Total Stocks Rej Total Stocks Rej Total Stocks Es GRAND TOTAL	timated ported imated	May 1, 1936 Lb. 1,823,308 4,527,380 5,907,224 12,257,912 1,091,635 2,133,883 2,337,555 181,013 278,573 4,931,024	May 1, 1937 Lb. 1,929,104 8,432,377 7,360,059 17,721,540 534,180# 18,255,720 819.884 6,250# 826,134 1,793,905 2,713,567 191,661 103,919 4,803,052 109,763# 4,912,815	April 1, 1937 Lb. 1,685,644 8,090,555 6,690,280 16,469,47 16,469,47 617,83 2,351,42 2,297,560 151,27 152,92 4,953,19
PDRK - Fresh Fresh, Cured of LARD - Pure al BEEF - Fresh, Fresh, Cured In proc	not frozen frozen or in Cure Total Stocks Rej Total Stocks Es GRAND TOTAL ad prime steam Total Stocks Est GRAND TOTAL frozen not frozen cess of cure Total Stocks Rej Total Stocks Rej Total Stocks Es GRAND TOTAL frozen	timated ported imated	May 1, 1936 Lb. 1,823,308 4,527.380 5,907.224 12,257,912 1.091,635 2,133,883 2,337.555 181,013 278,573 4,931,024 182,665	May 1, 1937 Lb. 1,929,104 8,432,377 7,360,059 17,721,540 534,180# 18,255,720 819,884 6,250# 826,134 1,793,905 2,713,567 191,661 103,919 4,803,052 109,763# 4,912,815 314,963	April 1, 1937 Lt. 1,685,644 8,090,555 6,690,280 16,469,47 16,469,47 617,83 2,351,42 2,297,560 151,270 151,270 152,92 4,953,19 274,75
PDRK - Fresh Fresh, Cured of LARD - Pure al BEEF - Fresh, Fresh, Cured In proc	not frozen frozen or in Cure Total Stocks Rej Total Stocks Es GRAND TOTAL ad prime steam Total Stocks Rej Total Stocks Es <u>GRAND TOTAL</u> frozen not frozen Cess of cure Total Stocks Rej Total Stocks Rej Total Stocks Es GRAND TOTAL frozen not frozen	timated corted timated	May 1, 1936 Lb. 1,823,308 4,527,380 5,907,224 12,257,912 1,091,635 2,133,883 2,337,555 181,013 278,573 4,931,024	May 1; 1937 Ib. 1,929,104 8,432,377 7,360,059 17:721,540 534,180# 18,255,720 819,884 6,250# 826,134 1,793,905 2,713,567 191,661 103,919 4,803,052 109,763# 4,912,815 314,963 186,853	April 1, 1937 Lt. 1,685,644 8,090,555 6,690,280 16,469,47 16,469,47 617,83 2,351,42 2,297,560 151,270 151,270 152,92 4,953,19 274,75
PDRK - Fresh Fresh, Cured of LARD - Pure al BEEF - Fresh, Fresh, Cured In proc	not frozen frozen or in Cure Total Stocks Rej Total Stocks Es GRAND TOTAL ad prime steam Total Stocks Rej Total Stocks Es <u>GRAND TOTAL</u> frozen not frozen Total Stocks Rej Total Stocks Es GRAND TOTAL frozen not frozen Total Stocks Rej	timated corted timated ported timated	May 1, 1936 Lb. 1,823,308 4,527.380 5,907.224 12,257,912 1.091,635 2,133,883 2,337.555 181,013 278,573 4,931,024 182,665	May 1; 1937 Ib. 1,929,104 8,432,377 7,360,059 17:721,540 534,180# 18,255,720 819,884 6,250# 826,134 1,793,905 2,713,567 191,661 103,919 4,803,052 109,763# 4,912,815 314,963 186,853	April 1, 1937 Lt. 1,685,644 8,090,555 6,690,280 16,469,47 16,469,47 617,83 2,351,42 2,297,560 151,270 151,270 152,92 4,953,19 274,75
PDRK - Fresh Fresh, Cured of LARD - Pure al BEEF - Fresh, Fresh, Cured In proc	not frozen frozen or in Cure Total Stocks Rej Total Stocks Es GRAND TOTAL ad prime steam Total Stocks Rej Total Stocks Es <u>GRAND TOTAL</u> frozen not frozen Total Stocks Rej Total Stocks Rej	timated corted timated ported timated	May 1, 1936 Lb. 1,823,308 4,527.380 5,907.224 12,257,912 1,091,635 2,133,883 2,337.555 181,013 278.573 4,931,024 182,665 213,587	May 1; 1937 I.b. 1,929,104 8,432,377 7,360,059 17:721,540 534,180# 18,255,720 819,884 6,250# 826,134 1,793,905 2,713,567 191,661 103,919 4,803,052 109,763# 4,912,815 314,963 186,853 501,816 11,482#	April 1, 1937 Lb. 1,685,644 8,090,55 6,690,280 16,469,47 617,83 2,351,42 2,297,56 151,27 152,92 4,953,19 274,75 168,14
PDRK - Fresh : Fresh, Cured of LARD - Pure al BEEF - Fresh, Fresh, Cured In prod	not frozen frozen or in Cure Total Stocks Rey Total Stocks Es GRAND TOTAL ad prime steam Total Stocks Rey Total Stocks Est <u>GRAND TOTAL</u> frozen not frozen Total Stocks Rey Total Stocks Es GRAND TOTAL frozen not frozen Total Stocks Rey Total Stocks Es GRAND TOTAL	timated corted timated ported timated	May 1, 1936 Lb. 1,823,308 4,527,380 5,907,224 12,257,912 12,3,883 2,337,555 181,013 278,573 182,665 213,587 396,252	May 1, 1937 Ib. 1,929,104 8,432,377 7,360,059 17,721,540 534,180# 18,255,720 819,884 6,250# 826,134 1,793,905 2,713,567 191,661 103,919 4,803,052 109,763# 4,912,815 314,963 186,853 501,816 11,482# 513,298	April 1, 1937 Lb. 1,685,644 8,090,555 6,690,280 16,469,47 617,83 2,351,42 2,297,560 151,270 151,270 152,92 4,953,19 274,75 168,14 442,90
PDRK - Fresh : Fresh, Cured of LARD - Pure al BEEF - Fresh, Fresh, Cured In prod	not frozen frozen or in Cure Total Stocks Rey Total Stocks Es GRAND TOTAL ad prime steam Total Stocks Rey Total Stocks Es <u>GRAND TOTAL</u> frozen not frozen Total Stocks Rey Total Stocks Es <u>GRAND TOTAL</u> frozen not frozen Total Stocks Rey Total Stocks Rey Total Stocks Es GRAND TOTAL	timated corted timated ported timated	May 1, 1936 Lb. 1,823,308 4,527.380 5,907.224 12,257,912 12,3,883 2,337,555 181,013 278,573 14,931,024 182,665 213,587 396,252 464,888	May 1, 1937 Ib. 1,929,104 8,432,377 7,360,059 17,721,540 534,180# 18,255,720 819,884 6,250# 826,134 1,793,905 2,713,567 191,661 103,919 4,803,052 109,763# 4,912,815 314,963 186,853 501,816 11,482# 513,298 1,130,618	April 1, 1937 Lb. 1,685,644 8,090,555 6,690,280 16,469,47 617,83 2,351,42 2,297,560 151,27 152,92 4,953,19 274,75 168,14 442,90 1,612,71
PDRK - Fresh : Fresh, Cured of LARD - Pure al BEEF - Fresh, Fresh, Cured In prod	not frozen frozen or in Cure Total Stocks Rey Total Stocks Es GRAND TOTAL ad prime steam Total Stocks Rey Total Stocks Est <u>GRAND TOTAL</u> frozen not frozen Total Stocks Rey Total Stocks Es GRAND TOTAL frozen not frozen Total Stocks Rey Total Stocks Es GRAND TOTAL	timated corted timated ported timated	May 1, 1936 Lb. 1,823,308 4,527,380 5,907,224 12,257,912 12,3,883 2,337,555 181,013 278,573 182,665 213,587 396,252	May 1, 1937 Ib. 1,929,104 8,432,377 7,360,059 17,721,540 534,180# 18,255,720 819,884 6,250# 826,134 1,793,905 2,713,567 191,661 103,919 4,803,052 109,763# 4,912,815 314,963 186,853 501,816 11,482# 513,298	April 1, 1937 Lt. 1,685,644 8,090,555 6,690,280 16,469,47 617,83 2,351,42 2,297,560 151,270 151,270 152,92 4,953,19 274,75 168,14 442,90 1,612,71
Cured of LARD - Pure an EEEF - Fresh, Fresh, Cured In proc	not frozen frozen or in Cure Total Stocks Rey Total Stocks Es GRAND TOTAL ad prime steam Total Stocks Rey Total Stocks Es <u>GRAND TOTAL</u> frozen not frozen Total Stocks Rey Total Stocks Es <u>GRAND TOTAL</u> frozen not frozen Total Stocks Rey Total Stocks Rey Total Stocks Es GRAND TOTAL	timated ported timated ported timated	May 1, 1936 Lb. 1,823,308 4,527.380 5,907.224 12,257,912 12,3,883 2,337,555 181,013 278,573 14,931,024 182,665 213,587 396,252 464,888	May 1, 1937 Ib. 1,929,104 8,432,377 7,360,059 17,721,540 534,180# 18,255,720 819,884 6,250# 826,134 1,793,905 2,713,567 191,661 103,919 4,803,052 109,763# 4,912,815 314,963 186,853 501,816 11,482# 513,298 1,130,618	1937
PDRK - Fresh : Fresh, Cured of LARD - Pure al BEEF - Fresh, Fresh, Cured In prod	not frozen frozen or in Cure Total Stocks Rej Total Stocks Es GRAND TOTAL ad prime steam Total Stocks Es GRAND TOTAL frozen not frozen Cess of cure Total Stocks Rej Total Stocks Es GRAND TOTAL frozen not frozen Total Stocks Es GRAND TOTAL frozen not frozen Me - Frozen Not frozen	ported timated ported timated ported timated	May 1, 1936 Lb. 1,823,308 4,527.380 5,907.224 12,257,912 12,3,883 2,337,555 181,013 278,573 14,931,024 182,665 213,587 396,252 464,888	May 1, 1937 Lb. 1,929,104 8,432,377 7,360,059 17,721,540 534,180# 18,255,720 819,884 6,250# 826,134 1,793,905 2,713,567 191,661 103,919 4,803,052 109,763# 4,912,815 314,963 186,853 501,816 11,482# 513,298 1,130,618 141,362	April 1, 1937 Lt. 1,685,644 8,090,555 6,690,280 16,469,47 617,83 2,351,42 2,297,560 151,270 151,270 152,92 4,953,19 274,75 168,14 442,90 1,612,71

# Estimated Totals are not represented in the individual items.
(1) Less than three reports received. (2) includes items not shown separately where less than three reports were received; also incompletely classified items not shown in the unclassified group.



			(ONTARI (	))						
COLD STORAGE	STOCKS IN	THE	PROVINCE	OF	ONTARIO	TA	MAY	1,	1937.	-(Con.)

With comparative holdings at May 1, 1936 and April 1, 1937.


		May 1, 1936	May 1. 1937	April 1, 1937
		Lb.	Lb.	Lb.
OULTRY - Broil Chick Fowl Ducks Geese Turke	ens	37,421 1,512,692 144,418 14,202 19,307 513,497 25,651	15.695 957,834 227,569 19.447 20,102 584.835 144,856	48,991 1,652,387 361,971 23,590 24,688 663,438 198,111
0110 114	Total Stocks Reported Total Stocks Estimated GRAND TOTAL	2,267,188	1,970,338 45,756# 2,016,094	2,973,176
ISH - Fresh an	d frozen			
Cod - Whole Cod - Fillet Haddock - Wh Haddock - Fi Halibut Salmon Sea Herring Smelts Mackerel White Fish Pickerel Tulibees Trout Lake Herring Other	ole	(22,556 566 6,945 138,205 163,377 27,163 14,608 4,824 24,512 24,633 194,277 920 25,337 119,384 767,607	(37,344 5,178 10,822 161,407 133,726 38,380 9,953 1,626 110,131 97,366 124,802 88,665 53,118 57,348 929,866 3,1,7# 933,043	189 27,340 5,893 35,273 176,001 223,464 40,100 15,695 2,758 108,956 52,117 139,323 121,574 33,715 41,746
TSH - Smoked.	dried, pickled or salted	1015001	1	
Cod - Whole Cod - Fillet Haddock - Wh Haddock - Fi Finnan Haddi Halibut	s ole llets	2,413 43,409 (21,248 61,890	2,673 43,961 (22,000 17,614	3,303 66,338 8,115 22,594 21,562
Salmon Sea Herring Smelts Mackerel		89,975 (x) (x)	(x) 214,821 	(x) 245,682 (x)
White Fish Pickerel Tulibees Trout		- (x)	1 1 1	
	and Bluefins	(x) 89,572	7,905 54,401	(x) 76,801
				444,395

.

.

(x) Included in "Other". # Estimated totals are not represented in the individual items.

-9-



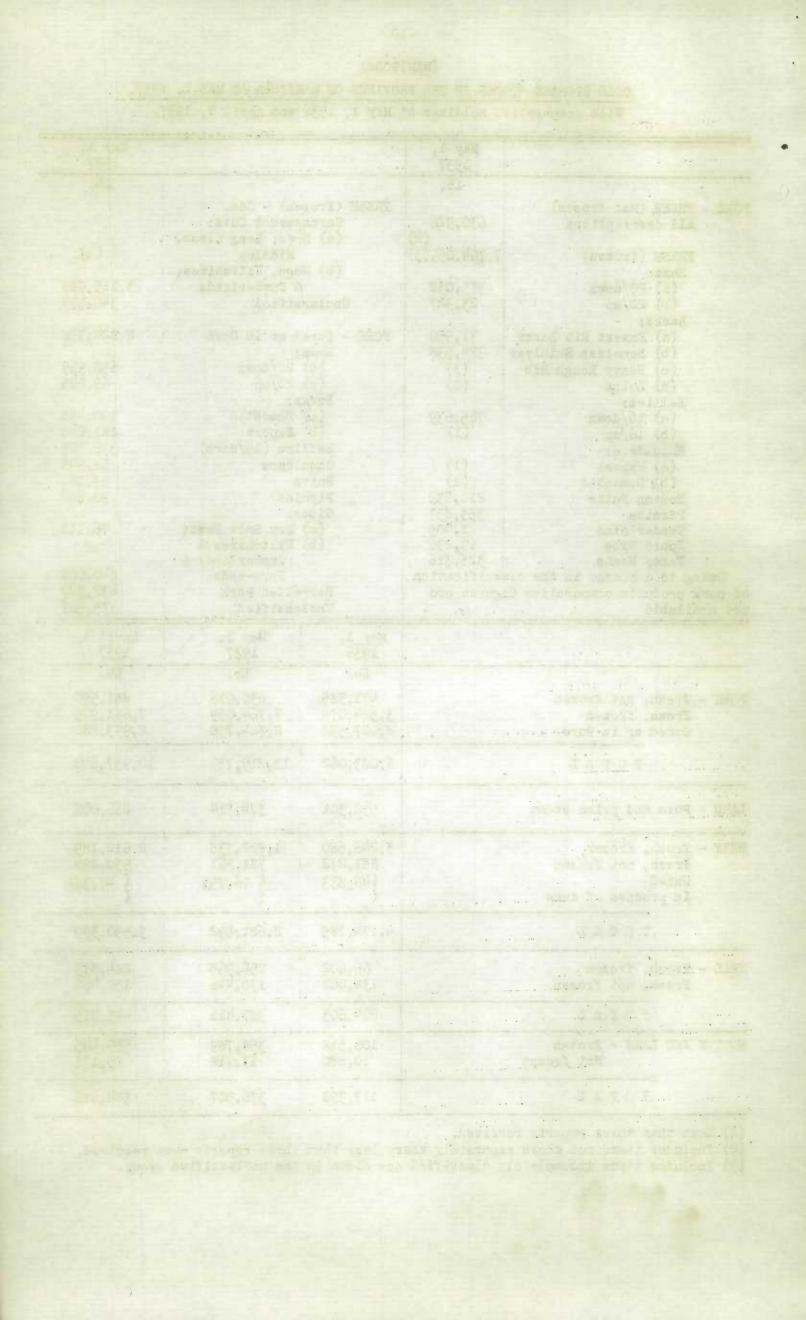
#### (MANITOBA)

COLD STORAGE STOCKS IN THE PROVINCE OF MANITOBA AT MAY 1, 1937.

With comparative holdings at May 1, 1936 and April 1, 1937.

	May 1, 1937			May 1, 1937
	Lb.			Lb.
ORK - FRESH (Not frozen)		FRESH (Froz	en) - Con.	
All descriptions	630,916		sses & Cuts:	
	(2)	(a) S	ows, Long Clear,	1-1
FRESH (frozen)	7,764,059(3)	(2) 1	Middles	(1)
Hams: (a) 20/down	775 072		ogs, Wiltshires, & Cumberlands	3,115,889
(b) 20/up	375,032		sified	340,544
Backs:	-2,2-1	0110100		
(a) Export Rib Backs	71,950	PORK - Cure	d or in Cure	2,824,755
(b) Boneless Skinless	324,538	Hams		650 060
(c) Heavy Rough Rib	(1) (1)		20/down	658,969
(d) Loins	(1)	( o) Back	20/up	69,025
Bellies: (a) 16/down	765 639		Domestic	100,458
(b) 16/up	765,639	1	Export	181,248
Shoulders:			ies (16/down)	336,307
(a) Export	(1)	Shou	lders	18,946
(b) Domestic	(1)	Butt		37,161
Boston Butts	211,639	Picn		98,668
Picnics	359,857	Side		76 330
Tenderloins Spane Pibs	1,405	5	Dry Salt Meats Wiltshires &	76,112
Spare Ribs Fancy Meats	323,316	(0)	Cumberlands &	
Owing to a change in the cla			Fore-ends	640,008
of pork products comparative f:		Barr	elled Pork	472,349
not available		Uncl	assified	135,507
		May 1, 1936	May 1, 1937	April 1: 1937
		1936	1937	1937
		1936 Lb.	1937 Lb.	1937 Lb.
PORK - Fresh, not frozen		1936 Lb. 471,385	1937 Lb. 630,916	1937 Lb. 281,990
Fresh, frozen		1936 Lb. 471,385 3,584,079	1937 Lb. 630,916 7,764,059	1937 Lb. 281,990 7,681,975
		1936 Lb. 471,385	1937 Lb. 630,916	1937 Lb. 281,990
Fresh, frozen		1936 Lb. 471,385 3,584,079	1937 Lb. 630,916 7,764,059	1937 Lb. 281,990 7,681,975
Fresh, frozen Cured or in Cure		1936 Lb. 471,385 3,584,079 2,027,598	1937 Lb. 630,916 7,764,059 2,824,758	1937 Lb. 281,990 7,681,975 2,993,680
Fresh, frozen Cured or in Cure TOTAL		1936 Lb. 471,385 3,584,079 2,027,598 6,083,062	1937 Lb. 630,916 7,764,059 2,824,758 11,219,733	1937 Lb. 281,990 7,681,975 2,993,680 10,957,645
Fresh, frozen Cured or in Cure TOTAL LARD - Pure and prime steam BEEF - Fresh, frozen		1936 Lb. 471,385 3,584,079 2,027,598 6,083,062 552,301 3,246,680	1937 Lb. 630,916 7,764,059 2,824,758 11,219,733 374,514 1,822,738	1937 Lb. 281,990 7,681,975 2,993,680 10,957,645
Fresh, frozen Cured or in Cure TOTAL LARD - Pure and prime steam BEEF - Fresh, frozen Fresh, not frozen		1936 Lb. 471,385 3,584,079 2,027,598 6,083,062 552,301 3,246,680 881,272	1937 Lb. 630,916 7,764,059 2,824,758 11,219,733 374,514 1,822,738 781,961	1937 Lb. 281,990 7,681,975 2,993,680 10,957,645 266,008 2,612,189 930,899
Fresh, frozen Cured or in Cure TOTAL LARD - Pure and prime steam BEEF - Fresh, frozen Fresh, not frozen Cured		1936 Lb. 471,385 3,584,079 2,027,598 6,083,062 552,301 3,246,680	1937 Lb. 630,916 7,764,059 2,824,758 11,219,733 374,514 1,822,738	1937 Lb. 281,990 7,681,975 2,993,680 10,957,645 266,008 2,612,189
Fresh, frozen Cured or in Cure TOTAL LARD - Pure and prime steam BEEF - Fresh, frozen Fresh, not frozen		1936 Lb. 471,385 3,584,079 2,027,598 6,083,062 552,301 3,246,680 881,272	1937 Lb. 630,916 7,764,059 2,824,758 11,219,733 374,514 1,822,738 781,961	1937 Lb. 281,990 7,681,975 2,993,680 10,957,645 266,008 2,612,189 930,899
Fresh, frozen Cured or in Cure TOTAL LARD - Pure and prime steam BEEF - Fresh, frozen Fresh, not frozen Cured		1936 Lb. 471,385 3,584,079 2,027,598 6,083,062 552,301 3,246,680 881,272	1937 Lb. 630,916 7,764,059 2,824,758 11,219,733 374,514 1,822,738 781,961	1937 Lb. 281,990 7,681,975 2,993,680 10,957,645 266,008 2,612,189 930,899
Fresh, frozen Cured or in Cure TOTAL LARD - Pure and prime steam BEEF - Fresh, frozen Fresh, not frozen Cured In process of cure TOTAL		1936 Lb. 471,385 3,584,079 2,027,598 6,083,062 552,301 3,246,680 881,272 (46,833 ( 4,174,785	1937 Lb. 630,916 7,764,059 2,824,758 11,219,733 374,514 1,822,738 781,961 ( 16,793 ( 2,621,492	1937 Lb. 281,990 7,681,975 2,993,680 10,957,645 266,008 2,612,189 930,899 ( 47,311 ( 3,590,399
Fresh, frozen Cured or in Cure TOTAL LARD - Pure and prime steam BEEF - Fresh, frozen Fresh, not frozen Cured In process of cure TOTAL VEAL - Fresh, frozen		1936 Lb. 471,385 3,584,079 2,027,598 6,083,062 552,301 3,246,680 881,272 (46,833 ( 4,174,785 66,602	1937 Lb. 630,916 7,764,059 2,824,758 11,219,733 374,514 1,822,738 781,961 (16,793 ( 2,621,492 256,965	1937 Lb. 281,990 7,681,975 2,993,680 10,957,645 266,008 2,612,189 930,899 ( 47,311 ( 3,590,399 284,813
Fresh, frozen Cured or in Cure TOTAL LARD - Pure and prime steam BEEF - Fresh, frozen Fresh, not frozen Cured In process of cure TOTAL VEAL - Fresh, frozen Fresh, not frozen		1936 Lb. 471,385 3,584,079 2,027,598 6,083,062 552,301 3,246,680 881,272 (46,833 ( 4,174,785 66,602 138,001	1937     Lb.     630,916     7,764,059     2,824,758     11,219,733     374,514     1,822,738     781,961     ( 16,793     ( 16,793     ( 2,621,492     256,965     130,446     )	1937 Lb. 281,990 7,681,975 2,993,680 10,957,645 266,008 2,612,189 930,899 ( 47,311 ( 3,590,399 284,813 158,462
Fresh, frozen Cured or in Cure TOTAL LARD - Pure and prime steam BEEF - Fresh, frozen Fresh, not frozen Cured In process of cure TOTAL VEAL - Fresh, frozen		1936 Lb. 471,385 3,584,079 2,027,598 6,083,062 552,301 3,246,680 881,272 (46,833 ( 4,174,785 66,602	1937 Lb. 630,916 7,764,059 2,824,758 11,219,733 374,514 1,822,738 781,961 (16,793 ( 2,621,492 256,965	1937 Lb. 281,990 7,681,975 2,993,680 10,957,645 266,008 2,612,189 930,899 ( 47,311 ( 3,590,399 284,813
Fresh, frozen Cured or in Cure TOTAL LARD - Pure and prime steam BEEF - Fresh, frozen Fresh, not frozen Cured In process of cure TOTAL VEAL - Fresh, frozen Fresh, not frozen		1936 Lb. 471,385 3,584,079 2,027,598 6,083,062 552,301 3,246,680 881,272 (46,833 ( 4,174,785 66,602 138,001	1937     Lb.     630,916     7,764,059     2,824,758     11,219,733     374,514     1,822,738     781,961     ( 16,793     ( 16,793     ( 2,621,492     256,965     130,446     )	1937 Lb. 281,990 7,681,975 2,993,680 10,957,645 266,008 2,612,189 930,899 ( 47,311 ( 3,590,399 284,813 158,462
Fresh, frozen Cured or in Cure TOTAL TOTAL LARD - Pure and prime steam EEEF - Fresh, frozen Fresh, not frozen Cured In process of cure TOTAL VEAL - Fresh, frozen Fresh, not frozen TOTAL		1936 Lb. 471,385 3,584,079 2,027,598 6,083,062 552,301 3,246,680 881,272 (46,833 (46,833 (46,833 (46,833) 4,174,785 66,602 138,001 204,603	1937 Lb. 630,916 7,764,059 2,824,758 11,219,733 374,514 1,822,738 781,961 ( 16,793 ( 2,621,492 256,965 130,446 387,411	1937 Lb. 281,990 7,681,975 2,993,680 10,957,645 266,008 2,612,189 930,899 (47,311 ( 3,590,399 284,813 158,462 443,275
Fresh, frozen Cured or in Cure TOTAL LARD - Pure and prime steam EEEF - Fresh, frozen Fresh, not frozen Cured In process of cure TOTAL VEAL - Fresh, frozen Fresh, not frozen TOTAL		1936 Lb. 471,385 3,584,079 2,027,598 6,083,062 552,301 3,246,680 881,272 (46,833 ( 4,174,785 66,602 138,001 204,603 106,518	1937     Lb.     630,916     7,764,059     2,824,758     11,219,733     374,514     1,822,738     781,961     ( 16,793     ( 16,793     ( 2,621,492     256,965     130,446     387,411     358,789	1937 Lb. 281,990 7,681,975 2,993,680 10,957,645 266,008 2,612,189 930,899 ( 47,311 ( 3,590,399 284,813 158,462 443,275 559,445

Less than three reports received.
 Includes items not shown separately where less than three reports were received.
 Includes items incompletely classified not shown in the unclassified group.



	-	Ŧ	1	-		
,					-	


(MANITOBA)

COLD STORAGE STOCKS IN THE PROVINCE OF MANITOBA AT MAY 1, 1937. (Con.)

With comparative holdings at May 1, 1936 and April 1, 1937.

	May 1, 1936	May 1. 1937	April 1, 1937
	Lb.	Lb.	Lb.
	17 000	07.300	
POULTRY - Broilers	13,092	27,120	36,477
Chickens	607,835	650,760	935,178
Fowl Ducks	47,260	745,568	893,982
Geese	2,152	13,344	17,957
Turkeys	1,762	51,651 1,146,171	56,553
Unclassified	2,101	13,548	1,295,586
TOTAL	1,343,706	2,648,162	3,257,469
FISH - Fresh and frozen			
Cod - Whole	7,475	3,055	9,159
Cod - Fillets	8,103	5,619	9,192
Haddock - Whole		1	1
Haddock- Fillets	21,923	8,897	210,510
Halibut	25,815	42,852	43,710
Salmon	23,663	27,477	40,278
Sea Herring	5,969	1,602	(x)
Smelts	5,958	(x)	7,046
Mackerel	786	492	1,086
White Fish	38,437	97,338	134,880
Pickerel	63,467	321,508	353,784
Tultbees	134,309	451,369	501,429
Trout	(x)	(x)	(x)
Lake Herring and Bluefins	45,297	651	(x)
Other	1,213,144	3,941,187	4,139,135
TOTAL	1,574,346	4,902,047	5,250,209
FISH - Smoked, dried, pickled or salted			
Cod - Whole	(x)	(x)	(x)
Cod - Fillets	(x) (x)	(x)	(x) (x)
Haddock - Whole	(58,651	( 43,180	(57,780
Haddock - Fillets	()0,0)I	1 ( 1),100	(21,100
Finnan Haddie	10,305	3,899	9,176
Halibut	-	-	
Salmon	(2)	(x)	(x)
Sea Herring	(2) (x)	10,505	24,311
Smelts	-	(x)	-
Mackerel	100	(x)	(x)
White Fish		-	(x)
Pickerel	(on	**	-
Tulibees	(x)	(x)	(x)
Trout		and a	-
Lake Herring and Bluefins	6		
Other	51,187	30,167	17,136

(x) Included in "Other".



#### -12-

#### (SASTATCHEWAL)

COLD STORAGE STOCKS IN THE PROVINCE OF SASKATCHEMAN AT MAY 1, 1937.


With comparative holdings at May 1, 1936 and April 1, 1937.

	May 1, 1937			May 1, 1557
	Lb.			Lb.
PORK - FRESH (not frozen)		FRESH (frozen)		
All descriptions	327,687		s & Cute:	
	(2)		s, Long Clear,   ddles	200 202
FRESH (frozen) Hems:	3,375,168(3)	2	s, Viltshires,	288,222
(a) 20/down	218,156		Cumberlands	419,923
(b) 20/up	67,565	Unclassi		154,255
Backs:				
(a) Export Rib Backs	117,279	PORK Cured or	in Cure	1,374,849
(b) Boneless Skinless	229,519	Hams: (a) 20/	d attra	571 000
(c) Heavy Rough Rib (d) Loins	5,087	(b) 20/1		571,988 71,659
Bellies:	5,001	Backs:	ap	(1,0))
(a) 16/down	994,929	(a) Dom	estic	23,496
(b) 16/up	65,119	(b) Exp	ort	24,364
Shoulders:		Bellies		102,849
(a) Export	(1)	Shoulder	8	7,120
(b) Domestic	34,818	Butts		19,424
Boston Butts Picnics	197,675 313,047	Picnics Sides:		76,595
Tenderloins	1.0, 526		Salt Meats	47,239
Spare Ribs	27,021		tshires &	
Fancy Meats	210,152	Cw	mberlands &	
Owing to a change in the cl			re-ends	415,322
of pork products comparative	figures are	Barrelle		
not available.		Unclassi	110d	14,793
		May 1. 1936	May 1, 1937	April 1, 1937
		Lb.	Lb.	Lb.
PORK - Fresh, not frozen		495,256	327,687	257,213
Fresh, frozen		2,918,157	3,375,168	3,219,183
Cured or in Gure		1.359:417	1,374,849	1,156,465
Total Stocks R			5.077.704	-
Total Stocks E	stimated	1	548#	1
GRAND TOTAL		4,772.830	5,078,252	14.632.861
LARD - Pure and prime steam		534,504	492,089	299,251
				1
BEEF - Fresh, frozen		401,495	699,413	1,033,399
Fresh, not frozen		182,446	220,213	279,737
Cured		(1)	(1)	(1)
In process of cure			-	-
	nortod		919,626 421#	
Total Stocks Rey			4/1	
Total Stocks Es		5g3 0)11		1 313 176
Total Stocks Es GRAND TOTAL		583,9141	920,047	1,313,136
Total Stocks Es GRAND TOTAL VEAL - Fresh, frozen		15,396	920,047 64,448	126,827
Total Stocks Es GRAND TOTAL			920,047	
Total Stocks Es GRAND TOTAL VEAL - Fresh, frozen		15,396	920,047 64,448	126,827
Total Stocks Es GRAND TOTAL VEAL - Fresh, frozen Fresh, not frozen T O T A L		15,396 42,243 57,639	920,047 64,448 48,598 113,046	126,827 30,144 156,971
Total Stocks Es GRAND TOTAL VEAL - Fresh, frozen Fresh, not frozen T O T A L MUTTON AND LAMB - Frozen		15,396 42,243 57,639 10,046	920,047 64,448 48,598 113,046 15,683	126,827 30,144 156,971 37,946
Total Stocks Es GRAND TOTAL VEAL - Fresh, frozen Fresh, not frozen T O T A L		15,396 42,243 57,639	920,047 64,448 48,598 113,046	126,827 30,144 156,971

Less than three reports received.
 Includes items not shown separately where less than three reports were received.

(3) Includes items incompletely classified not shown in the unclassified group.

# Estimated fotals are not shown in the individual items.




(SASKATCHEWAN) COLD STORAGE STOCKS IN THE PROVINCE OF SASKATHCEWAN AT MAY 1, 1937 (Con.)

With comparative holdings at May 1, 1936 and April 1, 1937.

	May 1,	May 1,	April 1,
	1936	1937	1937
	Lb.	Lb.	Lb.
POULTRY - Broilers	(x)	6,753	7,823
Chickens	135,243	73,483	138,714
Fowl	16,595	290,194	297,277
Ducks	987	1,226	894
Geese	4,318	3,563	3,117
Turkeys	136,870	128,329	114,777
Unclassified	51,449	22,110	30,612
Total Stocks Reported		525,658	
Total Stocks Estimated			
GRAND TOPAL	345,462	18,387 <b>#</b> 544,045	593,214
FISH - Fresh and frozen			
Cod - Whole	(14,729	10,517	13,346
Cod - Fillets	(17,15)	2,948	1,179
Haddock - Whole	()1070	2,299	2,235
Haddock - Fillets	4,036	4,425	7,425
Halibut	82,648	89,583	108,590
Salmon	35,368	23,568	
Sea Herring	(x)		29.519
Smelts	(x) (x)	(x)	(x)
Mackerel	(x) (x)	(x)	(x)
White Fish		235,987	(x)
Pickerel	162,755	32,656	212,719
Tulibees	25,814	34,113	35,533
Trout	27,369	24,288	34.773
Lake Herring and Bluefins	(x)	(x)	26,466
Other	(x)	85,163	(x)
	39,993	0,10	73,436
TOTAL	392,712	545,547	545,221
FISH - Smoked, dried, pickled or salted			
Cod - Whole	( 1,896	6,489	-
Cod - Fillets	( 1,070	( 0, тој	1,472
Haddock - Whole	\$89,424	-	2,096
Haddock - Fillets	(09,424	24,657	27,383
Finnan Haddie	13,830	28,110	15,668
Halibut			(x)
Salmon		-	(x)
Sea Herring	(-)	9,448	7,899
Smelts	(x) (x) (x)	5,110	(,077
Mackerel		-	-
	(1)		
White Fish			
Pickerel	(-)	(x)	
Tulibees	(x)	121	539
Trout			
Lake Herring and Bluefins	en .	1.010	
Other	18,384	4,012	8,665
TOTAL	123,534	72,716	63,722

(x) Included in "Unclassified" or "Other".



### -14-(ALBERTA)


#### COLD STORAGE STOCKS IN THE PROVINCE OF ALBERTA AT MAY 1, 1937.

With comparative holdings at May 1, 1936 and April 1, 1937.

	May 1, 1937		Stand Par	May 1, 1937
	Lb.			Lb.
PORK - FRESH (Not frozen)		FRESH (frozen)	- Con.	
All Descriptions	897,212		s & Cuts:	
	(3)	(a) Sow	s, Long Clear,	
FRESH (frozen)	7,029,421(2)		iddles	94,676
Hams:			s, Wiltshires,	
(a) 20/down	968,194		Cumberlands	845,772
(b) 20/up	115,832	Unclassi	fied	443,038
Backs: (a) Export Rib Backs	98,687	PORK- Cured or	in Cuno	3,741,245
(b) Boneless Skinless	605,688	Hams:	IN CUIS	),(+1;2+)
(c) Heavy Rough Rib	41,079	(a) 20/	down	1,576,694
(d) Loins	77,390	(b) 20/		128,408
Bellies:	11,550	Backs:	ab	100,100
(a) 16/down	1,380,500	(a) Dom	estic	97,949
(b) 16/up	15,518	(b) Exp		150,804
Shoulders:			(16/down)	402,107
(a) Export	(1)	Shoulder		78,698
(b) Domestic	(1)	Butts		198,711
Boston Butts	405,052	Picnics		167,937
Picnics	885,868	Sides:		
Tenderloins	40,583		Salt Meats	115,306
Spare Ribs	64,213		tshires &	
Fancy Meats	517,960		mberlands &	707 707
Owing to a change in the c			re-ends	727,797
of pork products comparative not available.	TTERLAS SLA	Barrelle Unclassi		26,871 69,963
		May 1, 1936	May 1, 1937	April 1, 1937
		Lb.	Lb.	Lb.
PORK - Fresh, not frozen		736,296	897,212	907,833
Fresh, frozen		3,425,263	7,029,421	6,161,776
Cured or in Cure		3,180,425	3,741,245	3,696,272
TOTAL	No.1	7,341,984	11,667,878	10,765,879
			Con luna	
LARD - Pure and prime steam		519,140	617,433	577,784
BEEF - Fresh, frozen		1,165.645	829,584	630,460
Fresh, not frozen		1,165,645 487,689	333,305	525,876
Oured		(1)		
In process of cure		(1)	(1)	$ \begin{pmatrix} 1 \\ (1) \\ (1) \end{pmatrix} $
TOTAL		1,653,334	1,162,889	1,156,336
VEAL - Fresh, frozen		359,903	128,555	133,144
Fresh, not frozen		113,032	58,677	117,490
TOTAL		472,935	187,232	250,63
			201,000	-,0,05
MUTTON AND LAMB - Frozen		36,756	137,928	194,823
Not frozen		19,136	17,842	24,455
		-)11)0	11,046	
TOTAL		55,892	155,770	219,276
1) Tess than three reports r				
	the stand stands of			1

-

Less than three reports received.
 Includes items not shown separately where less than three reports were received.
 Includes items incompletely classified not shown in the unclassified group.



#### (ALBERTA)

-15-

## COLD STORAGE STOCKS IN THE PROVINCE OF ALBERTA AT MAY 1, 1937. - (Con.) With comparative holdings at May 1, 1936 and April 1, 1937.

	May 1, 1936	May 1, 1937	April 1, 1937
	Lb.	Lb.	Lb.
OULTRY - Broilers Chickens Fowl Ducks Geese Turkeys Unclassified	16,507 214,880 58,084 3,900 14,292 106,141 1,130	17,136 142,215 234,848 1,943 2,755 151,909 2,092	17,836 275,188 280,862 2,161 3,978 199,641 4,212
Total Stocks Reported Total Stocks Estimated GRAND TOTAL	, 414,934	552,898 22,291# 575,189	783,878
ISH - Fresh and frozen			
Cod - Whole Cod - Fillets Haddock - Whole Haddock - Fillets Halibut Salmon Sea Herring Smelts Mackerel White Fish Pickerel Tulibees Trout Lake Herring and Bluefins Other	(13,478 (x) (x) 46,456 43,000 10,585 (x) 80,064 3,710 4,070 (x) 13,461	15.733 5.704 (x) 52.788 41.976 790 (x) (x) (x) 186,609 2,590 (x) - (x) 186,709	19,259 1,074 (x) (x) 34,047 40,459 1,180 (x) (x) 238,004 5,229 2,221 (x) (x) (x) (x) 19,578
TOTAL	214,824	325,918	361,051
ISH - Smoked, dried, pickled or salted			
Cod - Whole Cod - Fillets Haddock - Whole Haddock - Fillets Finnan Haddie Halibut Salmon Sea Herring Smelts Mackerel White Fiah Pickerel Tulibees Trout Lake Herring and Bluefins Other	( 4,708 (83,286 31,430 (x) (x) 72,955 560 	3,121 17,334 (55,275 26,509 (x) (x) 17,292 (x) (x) 820 	3.647 8,207 14,745 82,505 49,609 (x) (x) (x) 27,400 
TOTAL	203,631	131,693	200,251

(r) Included in "Other".

# Estimated totals are not represented in the individual items.

#### SOL I THE IS ADDID TO DEPENDENTIAL STATES SPILE STATES

THE I IN A LOD REF. I WINT IS ENTRY AND AND BEEN

			15 1 Bush
The houses allore 1 100			
and the second sec			
			MO.
thille - spenne			
in and the second secon			
			111
Lorona and			
they say an			
the second se			
			Lunis Co
the second state of the se			
saftigit and struck while			
Other and the second se			
and so and the second se			
Fortial to believe and a being a being			
a little and the second s			
	e ser i		
2 1 1 1 1 1 1 1 1 1 1 1 1 1 1 1 1 1 1 1		. 00% of	
			I.F
The second s			
au note			A ROOM

and the start of the start of the start of the

-16-(BRITISH COLUMBIA)

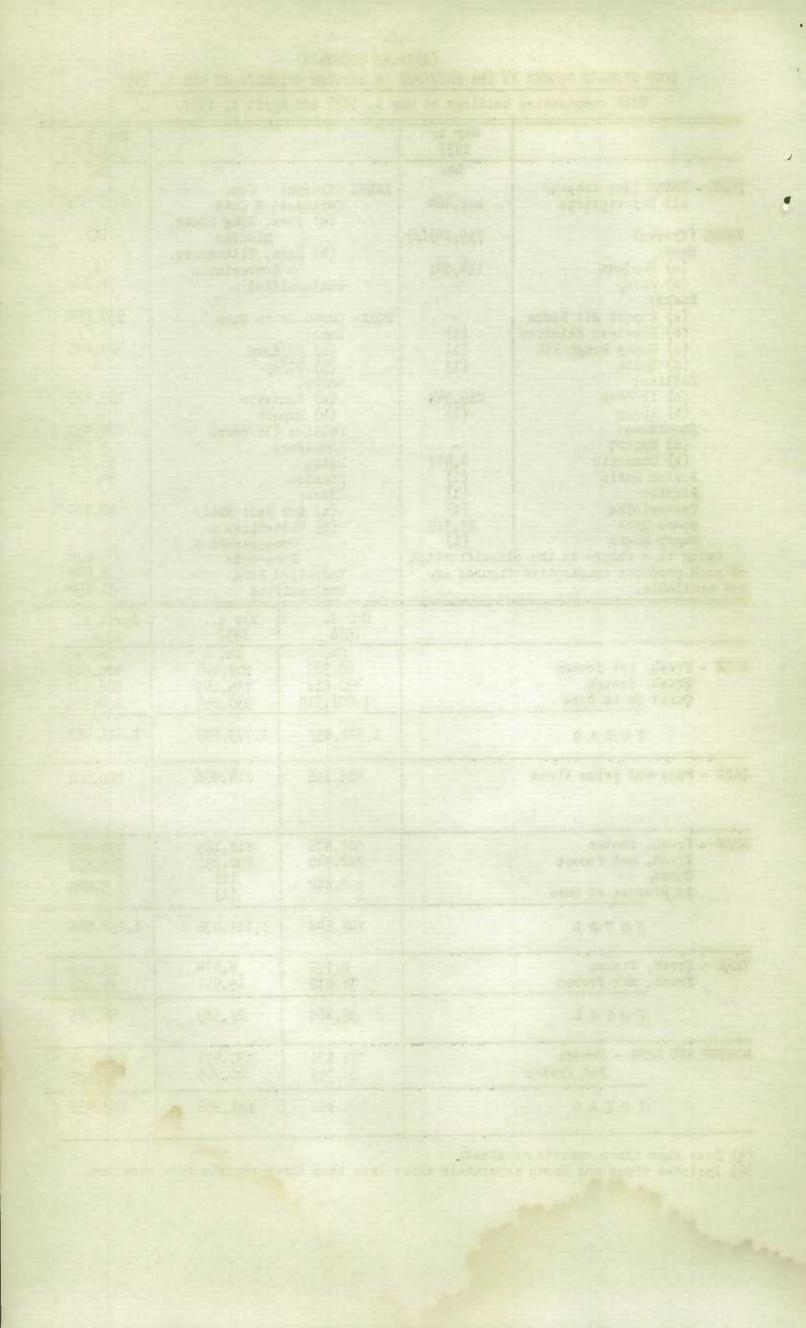
COLD STORAGE STOCKS IN THE PROVINCE OF BRITISH COLUMBIA AT MAY 1, 1937.

With comparative holdings at May 1, 1936 and April 1, 1937.

1

	May 1, 1937			May 1, 1937
	Lb.			Lb.
PORK - FRESH (Not frozen)		FRESH (frozen)	- Con.	
All Descriptions	108,464		s & Cuts:	
			s, Long Clear,	
FRESH (frozen)	735,143(2)		Middles	(1)
Hams:	1008 000	(b) Hog	s, Wiltshires,	
(a) 20/down	184,041		Cumberlands	(1)
(b) 20/up	-	Unclassi		57,348
Backs:				
(a) Export Rib Backs	-	PORK- Cured or	in Cure	930,252
(b) Boneless Skinless	(1)	Hams:		
(c) Heavy Rough Rib	(1)	(a) 20/	down	480,843
(d) Loins	(1) (1)	(b) 20/·	up	
Bellies:		Backs;	*	
(a) 16/down	289,943	(a) Dom	estic	135,193
(b) 16/up	(1)	(b) Exp	ort	811
Shoulders:			(16/down)	178,853
(a) Export	-	Shoulder		9,971
(b) Domestic	4,447	Butts		56,013
Boston Butts	(1)	Picnics		34,617
Picnics	(1)	Sides:		
Tenderloins	(1)		Salt Meats	10,182
Spare Ribs	25,315		tshires &	
Fancy Meats	(1)	1	mberlands &	
Owing to a change in the c	lassification	Fo	re-ends	678
of pork products comparative		Barrelle	d Pork	2,048
not available.		Unclassi.		21,854
		May 1,	May 1,	April 1,
		1936	1937	1937
		I.b.	Lb.	LD.
PORK - Fresh, not frozen		89,309	108,464	129,533
Fresh, frozen		430,218	735,143	626,927
Cured or in Cure		1,001,310	930,252	854,953
TOTAL		1,520,837	1,773,859	1,611,463
LARD - Pure and prime steam		405,116	214,868	220,001
BEEF - Fresh, frozen		508,826	818,185	930,881
Fresh, not frozen		228,940	292,891	355,537
Cured		, 8,882	(1)	5,828
In process of cure		( 0,002	(1)	( ),000
TOTAL		746,648	1,111,076	1,292,216
TEAL - Fresh freger		¢ 706	8,474	
TEAL - Fresh, frozen		8,796		25,063
Fresh, not frozen		31,072	19,911	31,260
TOTAL		39,868	28,385	56,323
OUTTON AND LAMB - Frozen		176,111	130,991	171,734
		50 (nn )	FLI MAG	
Not frozen		32,755	20,965	31,705

Less than three reports received.
 Includes items not shown separately where less than three reports were received.



-17-	
(BRITISH	COLUMBIA)


COLD STORAGE STOCKS IN THE PROVINCE OF BRITISH COLUMBIA AT MAY 1, 1937 (Con.)

With comparative holdings at May 1, 1936 and April 1, 1937.

	May 1, 1936	May 1, 1937	April 1, 1937.
	L3.	Lb,	Lb.
POULTRY - Broilers	(x)	35,160	47.356
Chickens	97,391	88,698	112,326
Fowl	38,169	23,887	37,711
Ducks	14,569	29,972	12,851
Geese	21,229	2,712	3,295
Turkeys	288,770	287,377	295,820
Unclassified	180,061	1,736	2,041
TOTAL	640,189	469,542	511,400
TISH - Fresh and frozen			
Cod - Whole	391,616	310,828	(403,390
Cod - Fillets	~~		(
Haddock - Whole	6-0		-
Haddock - Fillets			-
Halibut	1,211,753	1,252,365	1,085,211
Salmon	1,888,181	280,755	921,037
Sea Herring	1,174,962	2,311,916	1,395,085
Smelts	(x)	11.654	34,137
Mackerel	***	(x)	(x)
White Fish	(x)	(x)	(x)
Pickerel	24 T	9-10	-
Tulibees			-
Trout	(x)	(x)	(x)
Lake Herring and Bluefins	my	Part	
Other	117,)481	56,411	83,811
Total Stocks Reported		3.223,929	
Total Stocks Estimated		15,8395	-
GRAND TOTAL	4,783,993	3,239,768	3,902,671
FISH -nSmoked, dried, pickled or salted			
Cod Whole	830	1,945	5,152
Cod - Fillets	23.358	7,240	21,038
Haddock - Whole	175	-	35,970
Haddock - Fillets	33,653	49.004	
Finnan Haddie	25,863	43,202	49,968
Halibut	(x)	-	(x)
Salmon	500,882	35,217	119,086
Sea Herring	13,426	9,005	15,095
Smelts	2.05		(x)
Mackerel	1-0	24	(x)
White Fish		and	
Pickerel		-	
Tulibees	PR:	-	
Trout	-	-	-
Lake Herring and Bluefins	1.45		
Other	11,525	4,510	16,390
Total Stocks Reported		150,123	
Total Stocks Estimated		18,460#	
GRAND TOTAL	609,587	168,583	262,699

L.

(x) Included in "Other". # Estimated totals are not represented in the individual items.



-18-

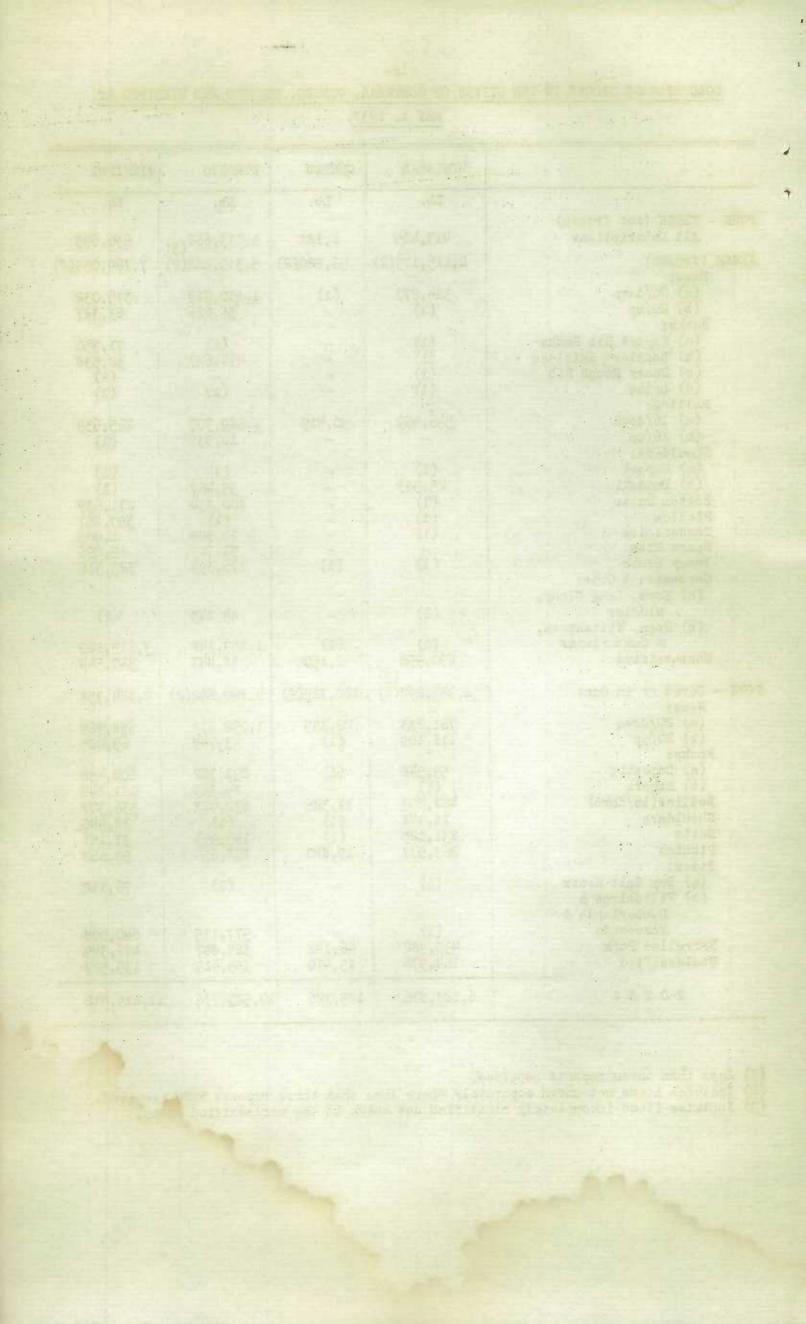
COLD STORAGE STOCKS IN THE CITIES OF MONTREAL, QUEBEC, TORONTO AND WINNIPEG AT

		MAY	1,	1937.
--	--	-----	----	-------

PORK - FRESH (not frozen) All Descriptions FRESH (frozen) Hams: (a) 20/down (b) 20/up Backs: (a) Export Rib Backs (b) Boneless Skinless (c) Heavy Rough Rib (d) Loins Bellies: (a) 16/down (b) 16/up Shoulders: (a) Export (b) Domestic Boston Butts Picnics Tenderloins Spare Ribs Fancy Meats Carcasses & Cuts: (a) Sows, Long Clear, Middles (b) Hogs, Wiltshires, & Cumberlands Unclassified	MONTREAL Lb. 413,405 2,815,179(2) 324,877 (1) (1) (1) (1) (1) 546,469 (1) 25,993 (1) (1) (1) (1) (1) (1) (1) (1)	QUEBEC Lb. 8,181 56,220(2) (1) - - - 30,419 - -	TORONTO Lb. 1,013,662(3) 5,319,182(2) 1,110,919 36,226 (1) 274,627 (1) 1,629,307 10,935 (1) 39,467 100,334 (1) 10,908	WINNIPEG Lb. 630.695 7,764,0590 ,375.032 23,327 71,950 32,538 (1) (1) 765.639 (1) (1) 211.639 359.857
All Descriptions PRESH (frozen) Hams: (a) 20/up Backs: (a) Export Rib Backs (b) Boneless Skinless (c) Heavy Rough Rib (d) Loins Bellies: (a) 16/down (b) 16/up Shoulders: (a) Export (b) Domestic Boston Butts Picnics Tenderloins Spare Ribs Fancy Meats Carcasses & Cuts: (a) Sows, Long Clear, Middles (b) Hogs, Wiltshires, & Cumberlands Unclassified PORK - Cured or in Cure Hams;	413,405 2,815,179(2) 324,877 (1) (1) (1) (1) (1) 546,469 	8,181 56,220(2) (1) - - -	$1,013,662_{(3)}$ $5,319,182(2)$ $1,110,919_{36,226}$ (1) $274,627_{(1)}$ $1,629,307_{10,935}$ (1) $39,467_{100,334}$ (1)	630,695 7,764,0590 ,375,032 23,327 71,950 32,538 (1) (1) (1) 765,639 (1) (1) (1) (1) 211,639
All Descriptions PRESH (frozen) Hams: (a) 20/up Backs: (a) Export Rib Backs (b) Boneless Skinless (c) Heavy Rough Rib (d) Loins Bellies: (a) 16/down (b) 16/up Shoulders: (a) Export (b) Domestic Boston Butts Picnics Tenderloins Spare Ribs Fancy Meats Carcasses & Cuts: (a) Sows, Long Clear, Middles (b) Hogs, Wiltshires, & Cumberlands Unclassified PORK - Cured or in Cure Hams;	2,815,179(2) 324,877 (1) (1) (1) (1) (1) 546,469 - (1) 25,993 (1) (1) (1) (1) -	56,220(2) (1) - - -	5,319,182(2) 1,110,919 36,226 (1) 274,627 (1) 1,629,307 10,935 (1) 39,467 100.334 (1)	7,764,0590 ,375,032 23,327 71,950 32,538 (1) (1) 765,639 (1) (1) (1) (1) 211,639
PRESH (frozen) Hams: (a) 20/down (b) 20/up Backs: (a) Export Rib Backs (b) Boneless Skinless (c) Heavy Rough Rib (d) Loins Bellies: (a) 16/down (b) 16/up Shoulders: (a) Export (b) Domestic Boston Butts Picnics Tenderloins Spare Ribs Fancy Meats Carcasses & Cuts: (a) Sows, Long Clear, Middles (b) Hogs, Wiltshires, & Cumberlands Unclassified	2,815,179(2) 324,877 (1) (1) (1) (1) (1) 546,469 - (1) 25,993 (1) (1) (1) (1) -	56,220(2) (1) - - -	5,319,182(2) 1,110,919 36,226 (1) 274,627 (1) 1,629,307 10,935 (1) 39,467 100.334 (1)	7,764,0590 ,375,032 23,327 71,950 32,538 (1) (1) 765,639 (1) (1) (1) (1) 211,639
Hans: (a) 20/down (b) 20/up Backs: (a) Export Rib Backs (b) Boneless Skinless (c) Heavy Rough Rib (d) Loins Bellies: (a) 16/down (b) 16/up Shoulders: (a) Export (b) Domestic Boston Butts Picnics Tenderloins Spare Ribs Fancy Meats Carcasses & Cuts: (a) Sows, Long Clear, Middles (b) Hogs, Wiltshires, & Cumberlands Unclassified PORK - Cured or in Cure Hams;	324,877 (1) (1) (1) (1) (1) (1) 25,993 (1) (1) (1) (1)	(1) - - - -	5,319,182(2) 1,110,919 36,226 (1) 274,627 (1) 1,629,307 10,935 (1) 39,467 100.334 (1)	7,764,0590 ,375,032 23,327 71,950 32,538 (1) (1) 765,639 (1) (1) (1) (1) 211,639
Hans: (a) 20/down (b) 20/up Backs: (a) Export Rib Backs (b) Boneless Skinless (c) Heavy Rough Rib (d) Loins Bellies: (a) 16/down (b) 16/up Shoulders: (a) Export (b) Domestic Boston Butts Picnics Tenderloins Spare Ribs Fancy Meats Carcasses & Cuts: (a) Sows, Long Clear, Middles (b) Hogs, Wiltshires, & Cumberlands Unclassified PORK - Cured or in Cure Hams;	324,877 (1) (1) (1) (1) (1) (1) 25,993 (1) (1) (1) (1)	(1) - - - -	1,110,919 36,226 (1) 274,627 (1) 1,629,307 10,935 (1) 39,467 100.334 (1)	,375,032 23,327 71,950 <b>32,53</b> 8 (1) (1) 765,639 (1) (1) (1) (1) 211,639
<pre>(b) 20/up Backs: (a) Export Rib Backs (b) Boneless Skinless (c) Heavy Rough Rib (d) Loins Bellies: (a) 16/up Shoulders: (a) Export (b) Domestic Boston Butts Picnics Tenderloins Spare Ribs Fancy Meats Carcasses &amp; Cuts: (a) Sows, Long Clear, Middles (b) Hogs, Wiltshires, &amp; Cumberlands Unclassified PORK - Cured or in Cure Hams;</pre>	(1) (1) (1) (1) (1) 546,469 - (1) 25,993 (1) (1) (1) (1)		36,226 (1) 274,627 (1) 1,629,307 10,935 (1) 39,467 100,334 (1)	23,327 71,950 32,538 (1) (1) 765,639 (1) (1) (1) (1) 211,639
Backs: (a) Export Rib Backs (b) Boneless Skinless (c) Heavy Rough Rib (d) Loins Bellies: (a) 16/down (b) 16/up Shoulders: (a) Export (b) Domestic Boston Butts Picnics Tenderloins Spare Ribs Fancy Meats Carcasses & Cuts: (a) Sows, Long Clear, Middles (b) Hogs, Wiltshires, & Cumberlands Unclassified PORK - Cured or in Cure Hams;	(1) (1) (1) 546,469 - (1) 25,993 (1) (1) (1) (1)		(1) $274,627$ $(1)$ $1,629,307$ $10,935$ $(1)$ $39,467$ $100.334$ $(1)$	71,950 $32,538$ (1) (1) $765.639$ (1) (1) (1) (1) $211.639$
<ul> <li>(a) Export Rib Backs</li> <li>(b) Boneless Skinless</li> <li>(c) Heavy Rough Rib</li> <li>(d) Loins</li> <li>Bellies: <ul> <li>(a) 16/down</li> <li>(b) 16/up</li> </ul> </li> <li>Shoulders: <ul> <li>(a) Export</li> <li>(b) Domestic</li> <li>Boston Butts</li> <li>Picnics</li> <li>Tenderloins</li> <li>Spare Ribs</li> <li>Fancy Meats</li> <li>Carcasses &amp; Cuts:</li> <li>(a) Sows, Long Clear, Middles</li> <li>(b) Hogs, Wiltshires, &amp; Cumberlands</li> <li>Unclassified</li> </ul> </li> <li>ORK - Cured or in Cure Hams;</li> </ul>	(1) (1) (1) 546,469 - (1) 25,993 (1) (1) (1) (1)		274,627 (1) 1,629,307 10,935 (1) 39,467 100.334 (1)	32,538 (1) (1) 765,639 (1) (1) (1) (1) 211,639
<pre>(b) Boneless Skinless (c) Heavy Rough Rib (d) Loins Bellies: (a) 16/down (b) 16/up Shoulders: (a) Export (b) Domestic Boston Butts Picnics Tenderloins Spare Ribs Fancy Meats Carcasses &amp; Cuts: (a) Sows, Long Clear, Middles (b) Hogs, Wiltshires, &amp; Cumberlands Unclassified</pre>	(1) (1) (1) 546,469 - (1) 25,993 (1) (1) (1) (1)	30,419	274,627 (1) 1,629,307 10,935 (1) 39,467 100.334 (1)	32,538 (1) (1) 765,639 (1) (1) (1) (1) 211,639
<pre>(c) Heavy Rough Rib   (d) Loins   Bellies:     (a) 16/down     (b) 16/up   Shoulders:     (a) Export     (b) Domestic   Boston Butts   Picnics   Tenderloins   Spare Ribs   Fancy Meats   Carcasses &amp; Cuts:     (a) Sows, Long Clear,     Middles     (b) Hogs, Wiltshires,         &amp; Cumberlands   Unclassified ORK - Cured or in Cure   Hams; </pre>	(1) (1) 546,469 - (1) 25,993 (1) (1) (1) (1)	30,419	(1) 1,629,307 10,935 (1) 39,467 100.334 (1)	(1) (1) 765,639 (1) (1) (1) (1) 211,639
<pre>(d) Loins Bellies:     (a) 16/down     (b) 16/up Shoulders:     (a) Export     (b) Domestic Boston Butts Picnics Tenderloins Spare Ribs Fancy Meats Carcasses &amp; Cuts:     (a) Sows, Long Clear,     Middles     (b) Hogs, Wiltshires,     &amp; Cumberlands Unclassified ORK - Cured or in Cure Hams;</pre>	546,469 (1) 25,993 (1) (1) (1) (1)	- 30,419	(1) 1,629,307 10,935 (1) 39,467 100.334 (1)	(1) 765,639 (1) (1) (1) (1) 211,639
Bellies: (a) 16/down (b) 16/up Shoulders: (a) Export (b) Domestic Boston Butts Picnics Tenderloins Spare Ribs Fancy Meats Carcasses & Cuts: (a) Sows, Long Clear, Middles (b) Hogs, Wiltshires, & Cumberlands Unclassified PORK - Cured or in Cure Hams;	546,469 (1) 25,993 (1) (1) (1) (1)	30,419	1,629,307 10,935 (1) 39,467 100,334 (1)	(1) (1) (1) 211,639
<pre>(b) 16/up Shoulders: (a) Export (b) Domestic Boston Butts Picnics Tenderloins Spare Ribs Fancy Meats Carcasses &amp; Cuts: (a) Sows, Long Clear, Middles (b) Hogs, Wiltshires, &amp; Cumberlands Unclassified ORK - Cured or in Cure Hams;</pre>	(1) 25,993 (1) (1) (1) (1)	30,419	10,935 (1) 39,467 100,334 (1)	(1) (1) (1) 211,639
Shoulders: (a) Export (b) Domestic Boston Butts Picnics Tenderloins Spare Ribs Fancy Meats Carcasses & Cuts: (a) Sows, Long Clear, Middles (b) Hogs, Wiltshires, & Cumberlands Unclassified PORK - Cured or in Cure Hams;	25,993 (1) (1) (1)		(1) 39,467 100,334 (1)	(1) (1) 211,639
<ul> <li>(a) Export</li> <li>(b) Domestic</li> <li>Boston Butts</li> <li>Picnics</li> <li>Tenderloins</li> <li>Spare Ribs</li> <li>Fancy Meats</li> <li>Carcasses &amp; Cuts:</li> <li>(a) Sows, Long Clear, Middles</li> <li>(b) Hogs, Wiltshires, &amp; Cumberlands</li> <li>Unclassified</li> </ul>	25,993 (1) (1) (1)		39,467 100.334 (1)	(1) 211,639
<pre>(b) Domestic Boston Butts Picnics Tenderloins Spare Ribs Fancy Meats Carcasses &amp; Cuts: (a) Sows, Long Clear, Middles (b) Hogs, Wiltshires, &amp; Cumberlands Unclassified</pre>	25,993 (1) (1) (1)	-	39,467 100.334 (1)	(1) 211,639
Boston Butts Picnics Tenderloins Spare Ribs Fancy Meats Carcasses & Cuts: (a) Sows, Long Clear, Middles (b) Hogs, Wiltshires, & Cumberlands Unclassified PORK - Cured or in Cure Hams;	(1) (1) (1)	1 1 1	100.334 (1)	211,639
Picnics Tenderloins Spare Ribs Fancy Meats Carcasses & Cuts: (a) Sows, Long Clear, Middles (b) Hogs, Wiltshires, & Cumberlands Unclassified	(1) (1)		(1)	
Tenderloins Spare Ribs Fancy Meats Carcasses & Cuts: (a) Sows, Long Clear, Middles (b) Hogs, Wiltshires, & Cumberlands Unclassified		-		
Spare Ribs Fancy Meats Carcasses & Cuts: (a) Sows, Long Clear, Middles (b) Hogs, Wiltshires, & Cumberlands Unclassified ORK - Cured or in Cure Hams;				1,405
Fancy Meats Carcasses & Cuts: (a) Sows, Long Clear, Middles (b) Hogs, Wiltshires, & Cumberlands Unclassified ORK - Cured or in Cure Hams;	(1)		51,709	19,296
Carcasses & Cuts: (a) Sows, Long Clear, Middles (b) Hogs, Wiltshires, & Cumberlands Unclassified ORK - Cured or in Cure Hams;		(1)	176.393	323,316
Middles (b) Hogs, Wiltshires, & Cumberlands Unclassified PORK - Cured or in Cure Hams;				
<pre>(b) Hogs, Wiltshires, &amp; Cumberlands Unclassified ORK - Cured or in Cure Hams;</pre>				1
& Cumberlands Unclassified ORK - Cured or in Cure Hams;	(1)	-	44,143	(1)
Unclassified ORK - Cured or in Cure Hams;	1.1	( ) )	a lice alig	
ORK - Cured or in Cure Hams;	(1)	(1)	1,459,148	3,115,889
Hams;	690,956	2,150	68,443	340, 344
Hams;	2,955,292(2)	120,725(2)	4,190,892(2)	2,824,758
		10,10,10	1,1,0,0,0,0,0	-,02.,150
(a) 20/down	761,833	26.389	1,058,171	658,969
(b) 20/up	118,109	26,389	43,745	69,025
Backs:				
(a) Domestic	59,548	(1)	291,722	100,458
(b) Export	(1)		84,323	181,248
Bellies(16/down)	487,208	11,326	632,923	336,307
Shoulders	11,141	(1) (1)		18,946
Butts Picnics	231,125 263,977	19,840	145,954	37,161 98,668
Sides:	20/07/1	19,040	202,007	30:000
(a) Dry Salt Meats	(1)	-	(1)	76,112
(b) Wiltshires &			/	101-1-
Cumberlands &				
Fore-ends	(1)	-	977,115	640,008
Barrelled Pork	430,982	46,148	325,887	472,349
Unclassified	164,976	15,410	355,419	135,507
TOTAL			10,523,736	11,219,512

6

Less than three reports received.
 Includes items not shown separately where less than three reports were received.
 Includes items incompletely classified not shown in the unclassified group.



MAY 1, 1937, (Cont'd.

	MONTREAL	QUEBEC	TORONTO	WINNIPEG	
	Lb.	Lb.	Lb.	Lb.	
LARD - Pure and prime steam	171,031	53,667	443,451	370,953	
BEEF - Fresh (frozen) Fresh (not frozen) Cured In process of cure	972,978 1,328,938 ( 110,710	86,137 71,912 -	1,277,023 2,206,765 (1) (1)	1,822,738 779,960 ( 16,793	
TOTAL	2,412,626	158,049	3,483,788	2,619,491	
VEAL - Fresh, (frozen Fresh, (not frozen)	564,058 147,919	<b>30,099</b> 13,475	247,169 123,893	256,965 130,255	
TOTAL	711,977	43,574	371,062	387,220	
MUTTON & LAMB - Frozen Not frozen	643,348 26,814	{	1,071,682 132,108	358,789 17,620	
TOTAL	670,162	93,747	1,203,790	376,409	
POULTRY - Broilers Chickens Fowl Ducks Geese Turkeys Unclassified	14,761 475,289 266,180 39,598 7,850 830,672 12,962	(x) 32,415 1,430 (x) (x) 31,812 4,055	11,771 690,894 175,979 17,042 15,578 459,508 144,769	27,120 650,760 726,231 13,344 51,651 146,134 13,548	
TOTAL	1,647,312	69,712	1,515,541	1,628,788	

(1) Less than three reports received.

Alter and a second

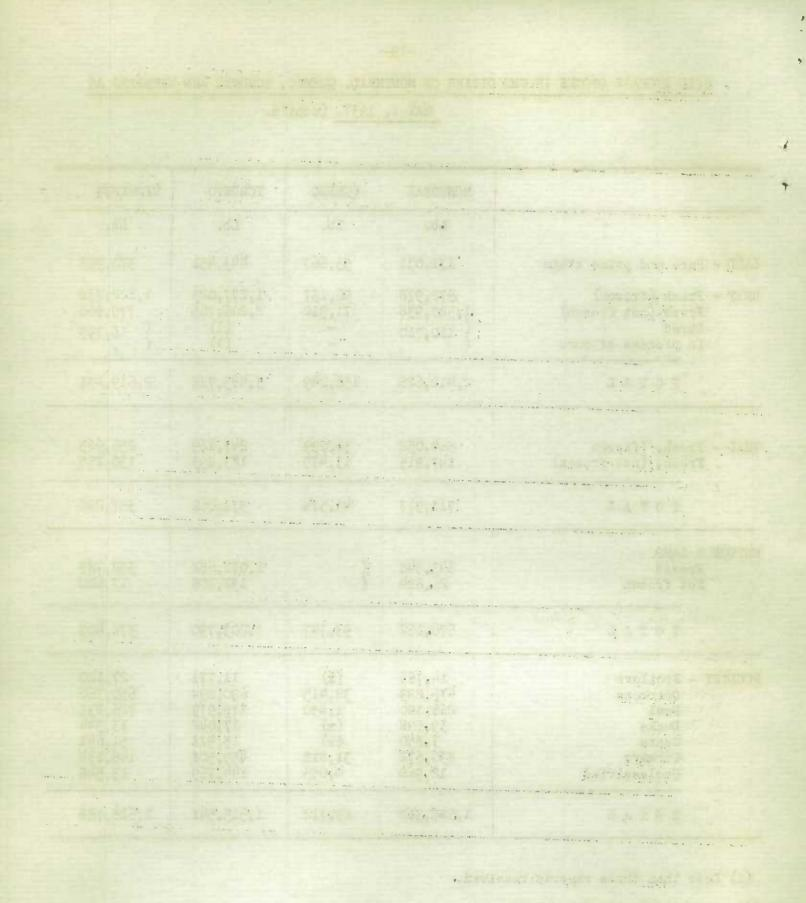
(x) Included in "Unclassified".

.

\*

2

T



- Horniele an Inchesting I

COLD ST	TORAGE	STOCKS	IN THE	CITIES	OF	MONTREAL,	QUEBEC,	TORONTO	AND	WINNIPEG
---------	--------	--------	--------	--------	----	-----------	---------	---------	-----	----------

AT MAY 1, 1937. (Con.)

	MONTREAL	QUEBEC	TORONTO	WINNIPEG	
	Lb.	Lb.	Lb.	Lb.	
SH - Fresh and frozen					
Cod - Whole	4,045	(x)	(16,731	3,055	
Cod - Fillets	18,283	(x)	(	5,619	
Haddock - Whole	\$ 8,140	(x)	8,130	8,897	
Haddock - Fillets	1		(	(	
Helibut	46,136	9,459	154,062	42,852	
Salmon	12,755	(x)	119,203	27,477	
Sea Herring	8,843	(x)	32,080	1,602	
Smelts	2,561	37,445	6,338	(x)	
Mackerel White Pick	12,260	(x)	476	492	
White Fish Pickerel	34,234 9,428	(x)	80,269	97,338	
Tulibees		(x)	15,586	321,508	
Trout	(x) (x)	2,916	106,052	451,369 (x)	
Lake Herring and Bluefins		2,910	17,601	651	
Other	269,918	131,221	16,754	3,941,187	
			10,171	5,511,101	
TOTAL	426,603	181,041	629,687	4,902,047	
FISH - Smoked, dried, pickled	d or salted				
Cod - Whole	18,854	(x)	142,498	(x) (x)	
	8,046	(x)	( "	(x)	
Cod - Fillets				6	
Haddock - Whole	-	-	-	081 54	
Haddock - Whole Haddock - Fillets	4,560	-	6,127	43.180	
Haddock - Whole Haddock - Fillets Finnan Haddie	4,560 23,078	- (x)	6,127 15,599	43,180	
Haddock - Whole Haddock - Fillets Finnan Haddie Halibut	23,078	-	15,599	3,899	
Haddock - Whole Haddock - Fillets Finnan Haddie Halibut Salmon	23,078	(x)	15,599 (x)	3,899 (x)	
Haddock - Whole Haddock - Fillets Finnan Haddie Halibut Salmon Sea Herring	23,078	-	15,599	3,899 (x) 10,505	
Haddock - Whole Haddock - Fillets Finnan Haddie Halibut Salmon Sea Herring Smelts	23,078 1,512 173,881	(x) (x)	15,599 (x) 198,511	3,899 (x) 10,505	
Haddock - Whole Haddock - Fillets Finnan Haddie Halibut Salmon See Herring Smelts Mackerel	23,078	(x)	15,599 (x)	3,899 (x)	
Haddock - Whole Haddock - Fillets Finnan Haddie Halibut Salmon Sea Herring Smelts Mackerel White Fish	23,078 1,512 173,881	(x) (x)	15,599 (x) 198,511	3,899 (x) 10,505	
Haddock - Whole Haddock - Fillets Finnan Haddie Halibut Salmon Sea Herring Smelts Mackerel White Fish Pickerel	23,078 1,512 173,881	(x) (x)	15,599 (x) 198,511	3,899 (x) 10,505 (x) (x)	
Haddock - Whole Haddock - Fillets Finnan Haddie Halibut Salmon Sea Herring Smelts Mackerel White Fish Pickerel Tulibees	23,078 1,512 173,881 (x)	(x) (x)	15,599 (x) 198,511	3,899 (x) 10,505	
Haddock - Whole Haddock - Fillets Finnan Haddie Halibut Salmon Sea Herring Smelts Mackerel White Fish Pickerel Tulibees Trout	23,078 1,512 173,881	(x) (x)	15,599 (x) 198,511 (x) -	3,899 (x) 10,505 (x) (x)	
Haddock - Whole Haddock - Fillets Finnan Haddie Halibut Salmon Sea Herring Smelts Mackerel White Fish Pickerel Tulibees	23,078 1,512 173,881 (x)	(x) (x)	15,599 (x) 198,511	3,899 (x) 10,505 (x) (x)	

(x) Included in "Other".

.

-20-

