

CANADA

DEPARTMENT OF TRADE AND COMMERCE

AGRICULTURAL BRANCH

Vol. 20

No. 6

COLD STORAGE HOLDINGS

of

MEAT AND FISH

in


CANADA

JUNE 1, 1937

Published by Authority of the Hon. W.D. Euler, M.P., Minister of Trade and Commerce.

OTTAWA

1937



DEPARTMENT OF TRADE AND COMMERCE DOMINION BUREAU OF STATISTICS - CANADA AGRICULTURAL BRANCH

(Issued June 10, 1937 at 4 o'clock p.m.)

Dominion Statistician:

R. H. Coats, LL.D., F.R.S.C., F.S.S. (Hon.)

Chief, Agricultural Statistics:

T. W. Grindley, Ph.D.

COLD STORAGE HOLDINGS OF MEAT AND FISH, JUNE 1, 1937.

The report issued to-day covers stocks of meat, poultry and fish products in Canada by provinces and by principal cities at June 1, 1937 with comparative holdings at the first of the previous month and at the first of the same month of the previous year.

Pork stocks reported at June 1, 1937 amounted to 51,265,381 pounds, of which 27,955,377 pounds were fresh frozen, 3,736,495 pounds fresh not frozen and 19,573,509 pounds cured or in cure. The total pork holdings including an estimate of 33,845 pounds to cover firms that failed to report, amounted to 51,299,226 pounds. These stocks represent an increase of approximately 13.3 million pounds or 34.9 per cent more than those reported at June 1 of the previous year, and a decrease of approximately 6.6 million pounds or 11.4 per cent as compared with the stocks shown at the first of the previous month.

Pure lard reported in storage at June 1, 1937 amounted to 2,606,120 pounds. Adding the estimated stocks of 6,955 pounds for firms that failed to report, a grand total of 2,613,075 pounds is shown, which is approximately 1.1 million pounds or 30.9 per cent less than was reported at June 1, 1936 and approximately 340 thousand pounds or 11.5 per cent less than was shown at the first of the previous month.

Total beef stocks as reported, amounted to 11,473,425 pounds, 5,695,779 pounds being frosh frozen, 5,438,079 pounds being frosh not frozen, 161,477 pounds cured beef and 178,090 pounds in process of cure. Including an estimate of 42,147 pounds, a grand total of 11,515,572 pounds is shown at June 1, 1937, a decrease of approximately 2.3 million pounds from the stocks reported at the first of the same month of 1936 and a decrease of 2.5 million pounds or 17.8 per cent less than those shown at May 1, 1937.

Holdings of veal were reported at 2,647,891 pounds, 1,821,423 pounds being fresh frozen and 826,468 pounds being fresh not frozen. The grand total including estimated stocks of 2,248 pounds amounted to 2,650,139 pounds, an increase of approximately 90 thousand pounds or 3.5 per cent compared with the quantity reported at June 1, 1936 and approximately 540 thousand pounds or 25.9 per cent more than was reported at the first of the previous month.

The reported holdings of mutton and lamb amounted to 1,895,800 pounds, 1,757,847 pounds of which were fresh frozen and 137,953 fresh not frozen. The grand total including estimated stocks of 5,033 pounds amounted to 1,900,833 pounds, an increase of approximately 1.1 million pounds or 149.7 per cent over the stocks reported at the same date of the previous year and a decrease of approximately 1.3 million pounds or 41.5 per cent less than the stocks reported at the first of May, 1937.

Poultry stocks as reported amounted to 6,859,618 pounds. After adding 10,404 pounds estimated for firms failing to report, there is a grand total of 6,870,022 pounds, representing an increase of approximately 1.4 million or 26.5 per cent over the quantity reported at the same date last year and a decrease of 1.3 million pounds or 15.7 per cent less than the figures for the previous month.

Fresh frozen fish reported at June 1, 1937 amounted to 14,049,230 pounds, added to which is an estimate of 165,706 pounds, making a grand total of 14,214,936 pounds. Compared with the stocks reported at June 1 of the previous year it shows an increase of approximately 3.2 million pounds or 29 per cent, and compared with the total at the first of the previous month, an increase of about 700 thousand pounds or 4.9 per cent.

Stocks of smoked, dried, pickled and salted fish reported at Juno 1, 1937 amounted to 4,389,877 pounds, which combined with an estimate of 9,165 pounds makes a grand total of 4,399,042 pounds. When comparisons are made with stocks reported at June 1, 1936, these figures represent a decrease of about 360 thousand pounds or 7.5 per cent and compared with the total reported at May 1, 1937, an increase of approximately 260 thousand pounds or 6.2 per cent.

Fish frozen during the month of May, 1937 amounted to 2,621,116 pounds, representing a decrease of approximately 112 thousand pounds or 4.1 per cent as compared with the quantity frozen during the month of May, 1936 and an increase of approximately 450 thousand pounds or 20.6 per cent in comparison with the quantities frozen during the month of April, 1937.

Out of a total of 195 firms 10 failed to send in their returns in time for the figures to be included in this statement.

There is a second of the secon The property of the property o


COLD STORAGE STOCKS IN CANADA AT JUNE 1, 1937

	June 1. 1937			June 1, 1937
	Lb.			Lb.
PORK - FRESH (Not frozen)	7 476 1.00	FRESH (frozen)		
All Descriptions	3,736,495		s & Cuts:	
	0= 0== ===/=		s, Long Clear,	565 505
FRESH (frozen)	27,955,377(3		ddles	565,825
Hams: (a) 20/down	1,002,050		s, Wiltshires,	C 115m 11mm
(b) 20/up	4,021,959	Unclassi	Cumberlands	6,468,471
Backs:	239,426	Unclassi.	lied	1,908,154
(a) Export Rib Backs	401,467	PORK - Cared or	r in Cura	19,573,509(
(b) Boneless Skinless	1,623,353	Hams:	1 11 0000	19,515,509(
(c) Heavy Rough Rib	225,941	(a) 20	12000	6 176 779
(d) Loins	55,301	(1) 20		6,136,372
Bellies:	99,901	Backs:	1 00	(ככבי בככ
(a) 16/down	6,561,039	(a) Do	mestic	712,025
(b) 16/up	128,570	(b) Ex		568, 11:2
Shoulders	20,010		(16/down)	2,927,990
(a) Export	32,291	Shoulde		178,936
(b) Domestic	327,616	Butts		768,561
Boston Butts	1,006,252	Pachics		1,395,914
Picnics	1,121,438	Sidea:		-1000104
Tenderloins	111,774	(a) Dr	y Salt Meats	288,895
Spare Ribs	174,803		ltshires &	1
Fancy Meats	1,287,766		umberlands &	
Owing to a change in the c	classification		ore-ends	3,393,001
of pork products comparative	figures are	Barrell		1,665,297
not available.		Unclass	ified	970,825
		June 1, 1936	June 1, 1937	May 1, 1937
PORK - Fresh, not frozen		3,287,827	3,736,495	4,712,977
Fresh, frozen		16.874.093	27,955,377	32,487,529
Cured or in Cure		17,860.779	19,573,509	20,717,063
Total Stocks Rep	orted		51,265,381	
Total Stocks Est			33,8145# 51,299,226	
GRAND TOTAL		38,022,699	51,299,226	57,917,569
LARD - Pure and prime steam	04403		2 606 100	
Total Stocks Rep			2,606,120 6,955#	
GRAND TOTAL	ZHOU OU	3,780,186	2,613,075	2,954,256
BEEF - Fresh, frozen		7,876,577	5,695.779	7,546,926
Fresh, not frozen		4,883,335	5,438,079	
Cured		716.326	5,438,079 161,477	5,989,584
In process of cure		380,61+3	178,090	126,395
Total Stocks Rep	orted		11,473,425	
Total Stocks Es			42.147#	
GRAND TOTAL		13,856,986	11,515,572	14,013,339
VEAL - Fresh, frozen		1,827,176	1,821,423	1,473,077
Fresh, not frozen		732,814	826,468	632,369
Total Stocks Rep			2,647,891	
Total Stocks Est	Imated	2,559,990	2,248#	2,105,446
MUTTON AND LAMB - Frozen		648,701.	1,757,847	3,017,671
Not frozen		112,605	137,953	234, 485
Total Stocks Rey	ported	110,000	1,895,800	-) 4, 40')
Total Stocks Est			5,033#	
GRAND TOTAL		761 306	1,900,833	3,252,156
POULTRY - Broilers		98,819	139,623	123,917
Chickens		2,515,214	1,801,082	2,503,077
Fowl		282,642	1,537,767	1,834,848
Ducks		85.859	108,659	109,474
Geese		1113, 162	100,074	94,669
Turkeys		2,232,843	2,952,404	3,238,722
Unclassified Total Stocks Rep	nomt od	98,346	220,009	242,712
WOTE STAGED KO	Jorred		6,859,618	
			[] LU HLLDE	
Total Stocks Es GRAND TOTAL		5,431,885	10,404#	8,147,419

COLD STORAGE STOCKS IN CANADA AT JUNE 1, 1937. - (Con.)

	June 1, 1936	June 1, 1937	May 1, 1937
	LE.	Lb.	Lb.
ISH - Fresh and Frozen			
	1100 000	707 007	779 066
Cod - Whole	482,811	393.083	378,066
Cod - Fillets	443,394	1,686,873	1,673,151
Haddock - Whole	182.934	49,024	40,006
Haddock - Fillets	521,318	1,034,855	567,596
Halibut	2,258,478	2,527,509	1,799,540
Salmon	1,909,459	436,188	615,792
Sea Herring	1.764,044	1,749,709	1,686,819
Smelts	44,702	67,093	93,951
Mackerel	364, 478	205,515	22,559
White Fish	2144,395	565,030	668,170
	179.363	240,762	464,366
Pickerel	1(7:00)		
Tulibees	363,447	415,793	627,610
Trout	12,428	113,725	121,404
Lake Herring and Bluefins	93,421	8,304	58,569
Other	2,144,596	4,555.767	4,727,593
Total Stocks Reported		14,049,230	
Total Stocks Estimated		165.706#	
GRAND TOTAL	11,019,271	14,214,936"	13,545,192
TSU - Smaked dried misked or selted			
ISH - Smoked, dried, pickled or salted	076	James of property	
Cod - Whole	936,353	408,538	213,408
Cod - Fillets	1,016,251.	1,141,817	1,016,251
Haddock - Whole	38,285	45.466	34,415
Haddock - Fillets	171,159	161,043	168,951
Finnan Haddie	455,777	598,173	627,589
Halibut	(x)	11,239	(x)
Salmon	525,328	13,742	41,861
Sea Harring	572,218	659,358	672,256
Smelts	(x)	(x)	(x)
Mackerel	1,995	835	44,660
White Fish	10000	-	
Pickerel			(x)
	3,914	1,235	1 7110
Tulibees	2,714		1,342
Trout	7	(x)	(x)
Lake Herring and Bluefins	(x)	(X)	7,905
Other	1,036,349	1,348,431	1,313,555
Total Stocks Reported		4,389,877	
Total Stocks Estimated		9,165#	
GRAND TOTAL	4,757,627	4,399,042	4,142,19
ISH - Frozen during previous month			
Cod - Whole	84,711	52,721	17,076
Cod - Fillets	339,983	412,634	822,718
Haddock - Whole			1000, 110
	114,867	2,680	361;745
Haddock - Fillets	437,882	79,282	
Finnan Haddie	121,830	120,025	197,384
Halibut	838,261	1,071,916	548,381
Salmon	190,236	119,171	1,571
Sea Herring	264,659	236,935	5,705
Smelts	Cont	(x)	-
Mackerel	117,426	214,497	-
White Fish	119	(x)	(x)
Pickerel	10,735	92,992	59.087
Tulibees		(x)	1000
Trout	502	255	(-)
Lake Herring and Bluefins	502 (x)	499	(x)
	212 575	219 009	(x)
Other	212,575	218,008	160,554

⁽x) Included in "Other".
Estimated totals are not represented in the individual items.



(MARITIME PROVINCES)

COLD STORAGE STOCKS IN THE MARITIME PROVINCES AT JUNE 1, 1937.

		June 1, 1937			June 1, 1937
		Lb.			Lb.
PORK	- FRESH (Not frozen)	(2 220	FRESH (froze		
	All Descriptions	61,110		cres & Cuts:	
FRESH	(frozen)	1,210,2502)	(a)	Sows, Long Clear,	(1)
	Hams:	1,-10,-)4.0/	(b) E	Logs, Wiltshires,	(-/
	(a) 20/down	364,451		& Cumberlands	94,724
	(b) 20/up	(1)	Unclas	ssified	51,243
	Backs: (a) Export Rib Backs	(1)	FORK - Cured	or in Guve	632,201(2
	(b) Boneless Skinless	(1)	Hams:		
	(c) Heavy Rough Rib	e		20/down	211,108
	(d) Loins	(1)		20/up	7,544
	Bellies: (a) 16/down	280,738	Backs	Domestic	5,932
	(b) 16/up	200:100		Export	7,37
	Shoulders:			es (16/down)	101,910
	(a) Export	(1)	Shoul		6,745
	(b) Domestic	41,196	Butts		14,431
	Boston Butts Picnics	57,207 (1)	Picni Sides		36,199
	Tenderloins	(1)	1 1	Dry Salt Meats	(1)
	Spare Ribs	(1)	1	Wiltshires &	\ -/
	Fancy Meats	(1)		Cumberlands &	
	ing to a change in the cl			Fore-ends	(1)
-	<mark>rk pro</mark> ducts comparative f vailable.	igures are		lled Pork	188,137 35,616
10000	voi indic.		0110.1.0	SSITTEU	77,010
			June 1, 1936	June 1, 1937	May 1, 1937
			Lb.	Lb.	Lb.
PORK	- Fresh, not frozen		80,128	61,110	167,435
	Fresh, frozen		617,052	1,210,250	1,061,595
	Cured or in Cure		593:521	632,201	625,471
	TOTAL		1,290,701	1,903,561	1,854,501
LARD ·	- Pure and prime steam		111,610	131,400	132,438
BIGIERY	- Fresh, frozen		171,041	376,989	334,618
	Fresh, not frozen		90,913	98,760	136,647
	Cured		(19,132	6,658	(17,124
	In process of cure		(-),-)-	(6,600	(1),10
	TOTAL		281,086	482,407	488,389
ÆAL .	- Fresh, frozen		136,323	74,896	64,411
	Fresh, not frozen		1,226	3,728	6,312
	TOTAL		137,549	78,624	70,723
(UTTO	N AND LAMB - Frozen Not frozen		106,920	1	398,407
	Moc Trosett		70)		446
	TOTAL		107.403	221.194	398,407

⁽¹⁾ Less than three reports received.
(2) Includes items not shown separately where less than three reports were received.
(3) Includes items incompletely classified not shown in the unclassified group.

(MARITIME PROVINCES)

COLD STORAGE STOCKS IN THE MARITIME PROVINCES AT JUNE 1, 1937. - (Con.) With comparative holdings at June 1, 1936 and May 1, 1937.

	June 1, 1936	June 1, 1937	May 1, 1937
	Lb.	Lb.	Lb.
OULTRY - Broilers	(x)	(x)	435
Chickens	94,136	49,248	
Fow 1	13,751	9,508	58,391
Ducks	888	3,355	3,384
Geese	6,744	5,656	5,696
Turkeys	35,314	58,326	68,451
Unclassified	30,041	29,064	26,786
TOTAL	180,874	155,157	172,333
ISH - Fresh and frozen			
Cod - Whole	(394.383	18,970	20,622
Cod - Fillets	()74:00)	1,602,408	1,570,225
Haddock - Whole	115,015	23,940	23,789
Haddock - Fillets	505,722	994,182	537,255
Halibut	56,700	87,942	29,678
Salmon	9,602	29,622	7,685
Sea Herring	594,655	427,839	279,387
Smelts	(x)	(x)	25,498
Mackerel	352,298	192,540	3,968
White Fish	(x)	(x)	(x)
Pickerel	(x)	(x)	(x)
Tulibees	1.0	, ~	_
Trout	(x)	(x)	(x)
Lake Herring and Bluefins	001: 300	1170 -270	-
Other	284,190	418,770	277,202
Total Stocks Reported		3,796,213	
Total Stocks Estimate	730 565	36,514	
Grand Total ISH - Smoked, dried, pickled or salte	2,312,565	3,832,727	2,775,309
	_		
Cod - Whole Cod - Fillets	864,108	1,435,050	179,978
	917,111		899:359
Haddock - Whole Haddock - Fillets	(x)	(-)	(%)
Finnan Haddie		(x) 472,740	ligh Con
Halibut	316,375	4/2,/40	481,657
Salmon			(x) (x)
Sea Herring	125,960	222 257	227 117
Smelts	1-7,300	222,253	223,147
Mackerel	(x)		(x)
White Fish	-		(X)
Pickerel	-		
Tulibees	_		
Trout			
Lake Herring and Bluefins	-		
Other	912,110	1,168,961	1,175,792

⁽x) Included in "Unclassified" or "Other".

CONTRACTOR OF THE PARTY OF THE

Explored adjustment of the second		
	Harris 1	
	7775	
	RI .	
	101.004 ·	
	The state of the s	
	627.07	
5 doll = 100 feet		
		THI 129
The second second		
	1	
		EFE, CEP, C

(QUEBEC)

COLD STORAGE STOCKS IN THE PROVINCE OF QUEBEC AT JUNE 1, 1937. With comparative holdings at June 1, 1936 and May 1, 1937.

	June 1.			June 1, 1937
	Lb.			Lb.
PORK - FRESH (Not frozen)		FRESH (froze	n) - Con.	
All Descriptions	408,366		ses & Cuts:	
AII bescriptions	(3)		ows, Long Clear,	
RESH (frozen)	2,509,190(2)	(0)	Middles	(1)
Hams:	2,505,150(2,	(P) H	ogs, Wiltshires	(2)
(a) 20/down	365,031		& Cumberlands	584,168
(b) 20/up	8.768	Unclas		562,359
Backs:	0:100	0340 2685	21.4.2.3.00	70-1777
(a) Export Rib Backs	34,361	FORK - Cared	or in Cura	4,511,718(3)
(b) Boneless Skinless	58,015	Hams:	01 12 00.0	,,,,,,,,,,,,,,,,,,,,,,,,,,,,,,,,,,,,,,,
(c) Heavy Rough Rib	(1)		20/down	1,041,302
(d) Loins	(1) (1)		20/up	171,758
Bellies:	(1)	Backs	· de	111,100
(a) 16/down	365.810		Tomestic	84,981
	24, 146		Export	179,867
(b) 16/up	CT; 140		es (16/down)	746,708
Shoulders:	(1)	Shoul		18,480
(a) Export				
(b) Domestic	73,981	Butts		212,928
Boston Butts	80,419	Pioni		540,404
Picnics	113,466	Sides		03 766
Tenderloins	(1)		Dry Salt Meats	21,768
Spare Ribs	(1)	(6)	Wiltshires &	
Fancy Meats	155,954		Cumberlands &	a-c
Owing to a change in the	classification		Fore-ends	507,876
of pork products comparative	ligures are		lled Pork	696,217
not available.		Incla	ssified	255,811
		June 1.	June 1,	May 1,
		1936	1937	1937
		Lb.	Lb.	Lb.
PORK - Fresh, not frozen		258,678	408,366	642,499
Fresh, frozen		1,239,647	2,509,190	3,662,181
Cured or in Cure		2,956,526	4,511,718	3,836,404
TOTAL		4,464,851	7,1429,274	8,141,084
			and the second section of the second section of the second	
LARD - Pure and prime steam		204, 536	183,776	300,000
BEEF - Fresh, frozen		1,479,199	1,183,365	1,202,553
Fresh, not frozen		\$16,708	1,392,689	1,504,800
Cured		248,699	1	(114,944
In process of cure		39,606	85,214	114,944
		A STATE OF THE STA		
TO F & L		2,584,212	2,661,268	2,822,297
TEAL - Fresh, frozen		1,086,580	966,305	627,661
Fresh, not frozen		142,074	200,235	180,392
TOTAL		1,228,654	1,166,540	808,053
		The same of the sa		
AUTTON AND LAMB - Frozen		244,008	582,726	844,513
		27,256	10,393	29,748
Not frozen		F 1 1 5 30	10,000	-7,1.0


Less than three reports received.
 Includes items not whown separately where less than three reports were received.
 Includes items incompletely classified not shown in the unclassified group.

-7-(QUEBEC)

COLD STORAGE STOCKS IN THE PROVINCE OF QUEBEC AT JUNE 1, 1937. - (Con.)

	June 1, 1936	June 1, 1937	May 1. 1937
	Lb.	Lb.	Lb.
POULTHY - Broilers	35,7143	19,300	21,562
Chickens	504,465	465,425	513,572
Fewl	45,792	262,027	270,771
Ducks	53,073	46,421	10,128
. Geese	38,521	14,159	7.979
furkeys	618,429	808,981	864,894
Unclassified	9,986	6,780	14,108
TOTAL	1,304,009	1,623,093	1,733,014
FISH - Fresh and Frozen			
Cod - Whole	20,765	15,905	8,161
Cod - Fillets	7,040	45,270	51,858
Haddock - Whole	58,401	15,206	8,312
Haddock - Fillets	2,995	16,277	5,355
Halibut	55,069	61,001	53,317
Salmon	111 508	28,452	34,600
Sea Herring	17,785	48,483	49:049
Smelts	31,281	38,786	40,211
Mackerel	5,507	8,294	13,337
White Fish	2,783	40,156	34,234
Pickerel	36,338	3,42].	9,538
Tulibees	15,896	24,958	(x)
Trout	270	5,096	4,365
Lake Herring and Bluefins	(x)	-	
Other	406,542	313,150	319,158
TOTAL	749,985	664,455	636,795
FISH - Smoked, dried, pickled or salted			
Cod - Whole	61,345	19,174	21,924
Cod - Fillets	11,469	20,434	15,526
Haddock - Whole	18,790	3,210	, m
Haddock - Fillets			4,740
Finnan Haddie	12,311	27,022	24,008
Halibut		(x)	-
Salmon	6,259	2,896	3,612
Sea Herring	260,876	162,269	185,578
Smelts	1.00	1 -	-
Mackerel	(x)	(x)	(x)
White Fish	000	-	-
Pickerel			
Tulibees	\$ =0.	6/	
Trout	ф чайл	(x)	(x)
Lake Herring and Bluefins Other	21,240	97,078	86,840
TOTAL	392,290	332,083	342,228

⁽x) Included in "Other".



(ONTARIO)

COLD STORAGE STOCKS IN THE PROVINCE OF ONTARIO AT JUNE 1, 1937.

	June 1, 1937			June 1, 1937
	Lb.			Lb.
PORK - FRESH (Not frozen)		FRESH (frozen)	- Con.	
All Descriptions	1,422,246	Carcasses		
	(3)	4 4	, Long Clear,	
FRESH (frozen)	7,838,162 (2)	l l	liddles	31,465
Hams:			, Wiltshires,	
(a) 20/down	1,433,835	To the state of th	umberlands	1,728,207
(b) 20/up	44,066	Unclassif	ied	433,284
Backs:	97,834	monte duna i	1- 0	6,036,619
(a) Export Rib Backs (b) Boneless Skinless	429,445	PORK - Cured or Hams:	in cure	0,000,019
(c) Heavy Rough Rib	13,593	(a) 20/	down	1,640,545
(d) Loins	(1)	(b) 20/		72,491
Bellies:	(-/	Backs:	4	, , , , ,
(a) 16/down	2,382,300	(a) Dom	estic	291,134
(b) 16/up	42,446	(b) Exp		107,558
Shoulders:		Bellies	(16/down)	1,026,043
(a) Export	(1)	Shoulder		29,565
(b) Domestic	39,916	Butts		209,196
Boston Butts	321,316	Picnics		390,028
Picnics	139,506	Sides:		mm 0.00
Tenderloins	39,650		Salt Meats	77,296
Spare Ribs	52,993		tshires &	
Fancy Meats	356,631		umberlands &	1,334,940
Owing to a change in the c			ore-ends	434,014
of pork products comparative not available.	ligures are	Barrelle Unclassi		423,809
MUU AVALLANTO,				
	Yes I Have see	June 1,	June 1,	May 1,
		1936	1937 Lb.	1937
PORK - Fresh not frozen		Lb.	1.17	
FUND - FLASH HOT ILOZON				Lb.
Trech fragen		1,316,896	1,422,246	1,938.064
Fresh, frozen		1,316,896	1,422,246 7,838,162	1,938,064 8,859,962
Cured or in Cure	eported	1,316,896	1,422,246 7,838,162 6,036,619	1,938,064 8,859,962
Cured or in Cure Total Stocks F		1,316,896	1,422,246 7,838,162 6,036,619 15,297,027	1,938,064 8,859,962
Cured or in Cure		1,316,896	1,422,246 7,838,162 6,036,619 15,297,027 29,861 #	1,938,064 8,859,962 7,384,084
Cured or in Cure Total Stocks F Total Stocks E Grand Total		1,316,896 4,428,810 6,428,113	1,422,246 7,838,162 6,036,619 15,297,027	1,938,064 8,859,962 7,384,084
Cured or in Cure Total Stocks F Total Stocks F Grand Total LARD - Pure and prime steam	stimated	1,316,896 4,428,810 6,428,113	1,422,246 7,838,162 6,036,619 15,297,027 29,861 # 15,326,888	1,938,064 8,859,962 7,384,084
Cured or in Cure Total Stocks F Total Stocks E Grand Total LARD - Pure and prime steam Total Stocks F	stimated eported	1,316,896 4,428,810 6,428,113	1,422,246 7,838,162 6,036,619 15,297,027 29,861 # 15,326,888	1,938,064 8,859,962 7,384,084
Cured or in Cure Total Stocks F Total Stocks E Grand Total LARD - Pure and prime steam Total Stocks E Total Stocks E	stimated eported	1,316,896 4,428,810 6,428,113	1,422,246 7,838,162 6,036,619 15,297,027 29,861 # 15,326,888 575,775 3,352 #	1,938,064 8,859,962 7,384,084
Cured or in Cure Total Stocks F Total Stocks E Grand Total LARD - Pure and prime steam Total Stocks E Total Stocks E GRAND TOTAL	stimated eported	1,316,896 4,428,810 6,428,113 12,173,819	1,422,246 7,838,162 6,036,619 15,297,027 29,861 # 15,326,888 575,775 3,352 # 579,127	1,938,064 8,859,962 7,384,084 18,182,110
Cured or in Cure Total Stocks F Total Stocks F Grand Total LARD - Pure and prime steam Total Stocks F Total Stocks F GRAND TOTAL BEEF - Fresh, frozen	stimated eported	1,316,896 4,428,810 6,428,113 12,173,819 1,112,620 1,673,269	1,422,246 7,838,162 6,036,619 15,297,027 29,861 # 15,326,888 575,775 3,352 # 579,127 1,381,108	1,938,064 8,859,962 7,384,084 18,182,110 822,914 1,839,035
Cured or in Cure Total Stocks F Total Stocks E Grand Total LARD - Pure and prime steam Total Stocks E Total Stocks E GRAND TOTAL BEEF - Fresh, frozen Fresh, not frozen	stimated eported	1,316,896 4,428,810 6,428,113 12,173,819 1,112,620 1,673,269 2,249,971	1,422,246 7,838,162 6,036,619 15,297,027 29,861 # 15,326,888 575,775 3,352 # 579,127 1,381,108 2,314,876	1,938,064 8,859,962 7,384,084 18,182,110 822,914 1,839,035 2,719,767
Cured or in Cure Total Stocks F Total Stocks F Grand Total LARD - Pure and prime steam Total Stocks F Total Stocks F GRAND TOTAL BEEF - Fresh, frozen	stimated eported	1,316,896 4,428,810 6,428,113 12,173,819 1,112,620 1,673,269 2,249,971 185,161	1,422,246 7,838,162 6,036,619 15,297,027 29,861 # 15,326,888 575,775 3,352 # 579,127 1,381,108 2,314,876 54,564	1,938,064 8,859,962 7,384,084 18,182,110 822,914 1,839,035 2,719,767 201,661
Cured or in Cure Total Stocks F Total Stocks E Grand Total LARD - Pure and prime steam Total Stocks E Total Stocks E GRAND TOTAL BEEF - Fresh, frozen Fresh, not frozen Cured	stimated eported stimated	1,316,896 4,428,810 6,428,113 12,173,819 1,112,620 1,673,269 2,249,971	1,422,246 7,838,162 6,036,619 15,297,027 29,861 # 15,326,888 575,775 3,352 # 579,127 1,381,108 2,314,876	1,938,064 8,859,962 7,384,084 18,182,110 822,914 1,839,035 2,719,767 201,661
Cured or in Cure Total Stocks F Total Stocks E Grand Total LARD - Pure and prime steam Total Stocks E GRAND TOTAL BEEF - Fresh, frozen Fresh, not frozen Cured In process of cure	eported eported eported	1,316,896 4,428,810 6,428,113 12,173,819 1,112,620 1,673,269 2,249,971 185,161	1,422,246 7,838,162 6,036,619 15,297,027 29,861 # 15,326,888 575,775 3,352 # 579,127 1,381,108 2,314,876 54,564 147,913	1,938,064 8,859,962 7,384,084 18,182,110 822,914 1,839,035 2,719,767 201,661
Cured or in Cure Total Stocks F Total Stocks F Grand Total LARD - Pure and prime steam Total Stocks F Total Stocks F GRAND TOTAL BEEF - Fresh, frozen Fresh, not frozen Cured In process of cure Total Stocks F	eported eported eported	1,316,896 4,428,810 6,428,113 12,173,819 1,112,620 1,673,269 2,249,971 185,161	1,422,246 7,838,162 6,036,619 15,297,027 29,861 # 15,326,888 575,775 3,352 # 579,127 1,381,108 2,314,876 54,564 147,913 3,898,461	1,938.064
Cured or in Cure Total Stocks F Total Stocks E Grand Total LARD - Pure and prime steam Total Stocks E GRAND TOTAL BEEF - Fresh, frozen Fresh, not frozen Cured In process of cure Total Stocks E GRAND TOTAL	eported eported eported	1,316,896 4,428,810 6,428,113 12,173,819 1,112,620 1,673,269 2,249,971 185,161 317,684	1,422,246 7,838,162 6,036,619 15,297,027 29,861 # 15,326,888 575,775 3,352 # 579,127 1,381,108 2,314,876 54,564 147,913 3,898,461 18,864 # 3,917,325	1,938,064 8,859,962 7,384,084 18,182,110 822,914 1,839,035 2,719,767 201,661 103,919
Cured or in Cure Total Stocks F Total Stocks E Grand Total LARD - Pure and prime steam Total Stocks E GRAND TOTAL BEEF - Fresh, frozen Fresh, not frozen Cured In process of cure Total Stocks E GRAND TOTAL	eported eported eported	1,316,896 4,428,810 6,428,113 12,173,819 1,112,620 1,673,269 2,249,971 185,161 317,684 4,426,085 238,059	1,422,246 7,838,162 6,036,619 15,297,027 29,861 # 15,326,888 575,775 3,352 # 579,127 1,381,108 2,314,876 54,564 147,913 3,898,461 18,864 # 3,917,325 445,616	1,938,064 8,859,962 7,384,084 18,182,110 822,914 1,839,035 2,719,767 201,661 103,919 4,864,382 322,563
Cured or in Cure Total Stocks F Total Stocks E Grand Total LARD - Pure and prime steam Total Stocks E GRAND TOTAL BEEF - Fresh, frozen Fresh, not frozen Cured In process of cure Total Stocks E GRAND TOTAL VEAL - Fresh, frozen	eported eported eported estimated	1,316,896 4,428,810 6,428,113 12,173,819 1,112,620 1,673,269 2,249,971 185,161 317,684	1,422,246 7,838,162 6,036,619 15,297,027 29,861 # 15,326,888 575,775 3,352 # 579,127 1,381,108 2,314,876 54,564 147,913 3,898,461 18,864 # 3,917,325	1,938,064 8,859,962 7,384,084 18,182,110 822,914 1,839,035 2,719,767 201,661 103,919 4,864,382 322,563
Cured or in Cure Total Stocks F Total Stocks E Grand Total LARD - Pure and prime steam Total Stocks E GRAND TOTAL BEEF - Fresh, frozen Fresh, not frozen Cured In process of cure Total Stocks E GRAND TOTAL VEAL - Fresh, frozen Fresh, not frozen Total Stocks E GRAND TOTAL	eported eported stimated eported eported eported	1,316,896 4,428,810 6,428,113 12,173,819 1,112,620 1,673,269 2,249,971 185,161 317,684 4,426,085 238,059	1,422,246 7,838,162 6,036,619 15,297,027 29,861 # 15,326,888 575,775 3,352 # 579,127 1,381,108 2,314,876 54,564 147,913 3,898,461 18,864 # 3,917,325 445,616 207,031	1,938,064 8,859,962 7,384,084 18,182,110 822,914 1,839,035 2,719,767 201,661 103,919 4,864,382 322,563
Cured or in Cure Total Stocks F Total Stocks E Grand Total LARD - Pure and prime steam Total Stocks E GRAND TOTAL BEEF - Fresh, frozen Fresh, not frozen Cured In process of cure Total Stocks E GRAND TOTAL VEAL - Fresh, frozen Total Stocks E GRAND TOTAL VEAL - Fresh, frozen Total Stocks E GRAND TOTAL	eported eported stimated eported eported eported	1,316,896 4,428,810 6,428,113 12,173,819 1,112,620 1,673,269 2,249,971 185,161 317,684 4,426,085 238,059	1,422,246 7,838,162 6,036,619 15,297,027 29,861 # 15,326,888 575,775 3,352 # 579,127 1,381,108 2,314,876 54,564 147,913 3,898,461 18,864 # 3,917,325 445,616 207,031 652,647	1,938,064 8,859,962 7,384,084 18,182,110 822,914 1,839,035 2,719,767 201,661 103,919 4,864,382 322,563 188,033
Cured or in Cure Total Stocks F Total Stocks F Grand Total LARD - Pure and rime steam Total Stocks F Total Stocks F GRAND TOTAL BREEF - Fresh, frozen Fresh, not frozen Cured In process of cure Total Stocks F Total Stocks F GRAND TOTAL VEAL - Fresh, frozen Fresh, not frozen Total Stocks F GRAND TOTAL VEAL - Fresh, frozen Total Stocks F Total Stocks F Total Stocks F Total Stocks F	eported eported stimated eported stimated	1,316,896 4,428,810 6,428,113 12,173,819 1,112,620 1,673,269 2,249,971 185,161 317,684 4,428,085 238,059 254,051	1,422,246 7,838,162 6,036,619 15,297,027 29,861 # 15,326,888 575,775 3,352 # 579,127 1,381,108 2,314,876 54,564 147,913 3,898,461 18,864 # 3,917,325 445,616 207,031 652,647 2,248 # 654,895	1,938,064 8,859,962 7,384,084 18,182,110 822,914 1,839,035 2,719,767 201,661 103,919 4,864,382 322,563 188,033
Cured or in Cure Total Stocks F Total Stocks F Grand Total LARD - Pure and prime steam Total Stocks F Total Stocks F GRAND TOTAL BEEF - Fresh, frozen Fresh, not frozen Cured In process of cure Total Stocks F GRAND TOTAL VEAL - Fresh, frozen Fresh, not frozen Total Stocks F GRAND TOTAL VEAL - Fresh, frozen Fresh, not frozen Total Stocks F GRAND TOTAL MUTTON AND LAMB - Frozen	eported eported stimated eported stimated	1,316,896 4,428,810 6,428,113 12,173,819 1,112,620 1,673,269 2,249,971 185,161 317,684 4,426,085 238,059 254,051 492,110 111,411	1,422,246 7,838,162 6,036,619 15,297,027 29,861 # 15,326,888 575,775 3,352 # 579,127 1,381,108 2,314,876 54,564 147,913 3,898,461 18,864 # 3,917,325 445,616 207,031 652,647 5,248 # 654,895 613,278	1,938,064 8,859,962 7,384,084 18,182,110 822,914 1,839,035 2,719,767 201,661 103,919 4,864,382 322,563 188,033
Cured or in Cure Total Stocks F Total Stocks F Grand Total LARD - Pure and rime steam Total Stocks F Total Stocks F GRAND TOTAL BREEF - Fresh, frozen Fresh, not frozen Cured In process of cure Total Stocks F Total Stocks F GRAND TOTAL VEAL - Fresh, frozen Fresh, not frozen Total Stocks F GRAND TOTAL VEAL - Fresh, frozen Total Stocks F Total Stocks F Total Stocks F Total Stocks F	eported eported stimated eported stimated	1,316,896 4,428,810 6,428,113 12,173,819 1,112,620 1,673,269 2,249,971 185,161 317,684 4,428,085 238,059 254,051	1,422,246 7,838,162 6,036,619 15,297,027 29,861 # 15,326,888 575,775 3,352 # 579,127 1,381,108 2,314,876 54,564 147,913 3,898,461 18,864 # 3,917,325 445,616 207,031 652,647 2,248 # 654,895	1,938,064 8,859,962 7,384,084 18,182,110 822,914 1,839,035 2,719,767 201,661 103,919 4,864,382 322,563 188,033
Cured or in Cure Total Stocks F Total Stocks F Grand Total LARD - Pure and prime steam Total Stocks F Total Stocks F GRAND TOTAL BEEF - Fresh, frozen Fresh, not frozen Cured In process of cure Total Stocks F Total Stocks F GRAND TOTAL VEAL - Fresh, frozen Fresh, not frozen Total Stocks F GRAND TOTAL MUTTON AND LAMB - Frozen Not frozen	eported eported stimated eported stimated	1,316,896 4,428,810 6,428,113 12,173,819 1,112,620 1,673,269 2,249,971 185,161 317,684 4,426,085 238,059 254,051 492,110 111,411 30,192	1,422,246 7,838,162 6,036,619 15,297,027 29,861 # 15,326,888 575,775 3,352 # 579,127 1,381,108 2,314,876 54,564 147,913 3,898,461 18,864 # 3,917,325 445,616 207,031 652,647 2,248 # 654,895 613,278 70,297	1,938,064 8,859,962 7,384,084 18,182,110 822,914 1,839,035 2,719,767 201,661 103,919 4,864,382 322,563 188,033 510,596 1,131,360 141,362

[#] Estimated Totals are not represented in the individual items.
(1) Less than three reports received.

⁽²⁾ Includes items not shown separately where less than three reports were received; also incompletely classified items not shown in the unclassified group.

aber se and the same of th The first of the second of the 303 (SEF. 2) The Barrier of the State of the P. L. Cal

(ONTARIO)

COLD STORAGE STOCKS IN THE PROVINCE OF ONTARIO AT JUNE 1, 1937. - (Con.)

	June 1, 1936	June 1, 1937	May 1, 1937
	Lb.	Lb.	Lb.
POULTRY - Broilers Chickens Fowl Ducks Geese Turkeys Unclassified	31,431 1,097,735 109,419 12,220 17,014 415,002 22,533	43,941 591,264 206,158 18,048 21,977 540,989 148,855	15,695 972,258 227,771 19,447 20,110 588,423 162,332
Total Stocks Reported Total Stocks Estimated GRAND TOTAL	1,705,354	1,571,232 8,687 # 1,579,919	2,006,036
FISH - Fresh and frozen			
Cod - Whole Cod - Fillets Haddock - Whole Haddock - Fillets Halibut Salmon Sea Herring Smelts Mackerel White Fish Pickerel Tulibees Trout Lake Herring and Bluefins Other	1,537 20,282 6,852 6,530 135,149 124,117 34,618 13,806 4,546 16,439 78,806 168,746 1,928 82,086 202,999	575 27,609 5,636 9,404 183,227 94,801 127,580 9,948 1,279 82,169 189,860 226,050 79,916 6,743 260,386	(37,347 5,178 10,822 161,407 134,181 38,380 9,953 1,626 110,131 97,366 126,230 88,715 53,118 57,348
Cod - Whole Cod - Fillets Haddock - Whole Haddock - Fillets Finnan Haddie Halibut Salmon Sea Herring Smelts Mackerel White Fish Pickerel Tulibees Trout Lake Herring and Bluefins Other	2,555 48,137 7,230 18,644 - 102,085 (x) (x) (x) - (x) 71,282	2,330 41,560 17,532 32,529 (x) 219,257 (x) (x)	2,673 48,975 (22,000 17,614 (x) 214,821 (x) 7,905 54,401
TOTAL	249,933	364,699	368,389

⁽x) Included in "Other".

[#] Estimated totals are not represented in the individual items.

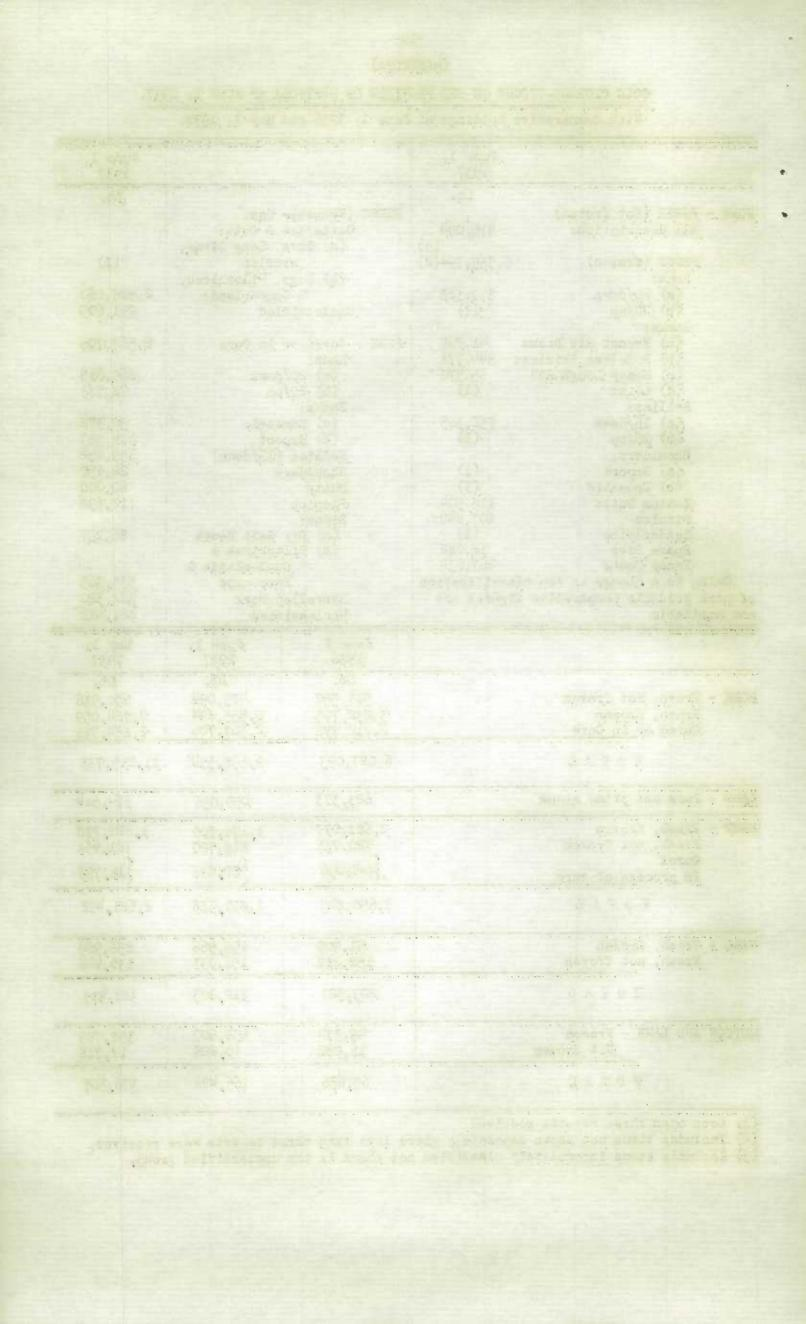
nd in		
141,488 141,488 141,488 141,488		
		The state of the s
		ALEST STORY
		Serber vo delphronic Delphronic - delphronic - delphronic Delphronic Delphronic - d
		Septem to highly a highly probable a refle
		Seefer as Leideric Dates (Seefer 200)
	107,000 L	
		Seefer as Leideric Dates (Seefer 200)
	107,000 L	
	107 (Cal.) 000 (Cal.) 000 (Cal.) 000 (Cal.)	
	107 (Cal.) 000 (Cal.) 000 (Cal.) 000 (Cal.)	
	AND THE PARTY OF T	
	AND THE PARTY OF T	
	AND THE PARTY OF T	
	AND THE PARTY OF T	
	AND THE PARTY OF T	
	AND THE PARTY OF T	
	AND THE PARTY OF T	
	AND THE PARTY OF T	
	AND THE PARTY OF T	

(MANITOBA)

COLD STORAGE STOCKS IN THE PROVINCE OF MANITOBA AT JUNE 1, 1937.

FRESH (Frozen) - Con. Carcasses & Cuts: (a) Sows, Long Clear, Middles (b) Hogs, Wiltshires, & Cumberlands Unclassified PORK - Cured or in Cure Hams: (a) 20/down (b) 20/up Backs: (a) Domestic (b) Export Bellies (16/down) Shoulders Butts Picnics Sides: (a) Dry Salt Meats (b) Wiltshires & Cumberlands &	(1) 2,828,060 261,605 2,567,706 665,615 78,773 50,372 114,593 359,152 28,150 60,200 117,598 86,157
Carcasses & Cuts: (a) Sows, Long Clear, Middles (b) Hogs, Wiltshires, & Cumberlands Unclassified PORK - Cured or in Cure Hams: (a) 20/down (b) 20/up Backs: (a) Domestic (b) Export Bellies (16/down) Shoulders Butts Picnics Sides: (a) Dry Salt Meats (b) Wiltshires & Cumberlands &	2,828,060 261,605 2,567,706 665,615 78,773 50,372 114,593 359,152 28,150 60,200 117,598
(a) Sows, Long Clear, Middles (b) Hogs, Wiltshires, & Cumberlands Unclassified PORK - Cured or in Cure Hams: (a) 20/down (b) 20/up Backs: (a) Domestic (b) Export Bellies (16/down) Shoulders Butts Picnics Sides: (a) Dry Salt Meats (b) Wiltshires & Cumberlands &	2,828,060 261,605 2,567,706 665,615 78,773 50,372 114,593 359,152 28,150 60,200 117,598
Middles (b) Hogs, Wiltshires, & Cumberlands Unclassified PORK - Cured or in Cure Hams: (a) 20/down (b) 20/up Backs: (a) Domestic (b) Export Bellies (16/down) Shoulders Butts Picnics Sides: (a) Dry Salt Meats (b) Wiltshires & Cumberlands &	2,828,060 261,605 2,567,706 665,615 78,773 50,372 114,593 359,152 28,150 60,200 117,598
(b) Hogs, Wiltshires, & Cumberlands Unclassified PORK - Cured or in Cure Hams: (a) 20/down (b) 20/up Backs: (a) Domestic (b) Export Bellies (16/down) Shoulders Butts Picnics Sides: (a) Dry Salt Meats (b) Wiltshires & Cumberlands &	2,828,060 261,605 2,567,706 665,615 78,773 50,372 114,593 359,152 28,150 60,200 117,598
& Cumberlands Unclassified PORK - Cured or in Cure Hams: (a) 20/down (b) 20/up Backs: (a) Domestic (b) Export Bellies (16/down) Shoulders Butts Picnics Sides: (a) Dry Salt Meats (b) Wiltshires & Cumberlands &	261,605 2,567,706 665,615 78,773 50,372 114,593 359,152 28,150 60,200 117,598
Unclassified PORK - Cured or in Cure Hams: (a) 20/down (b) 20/up Backs: (a) Domestic (b) Export Bellies (16/down) Shoulders Butts Picnics Sides: (a) Dry Salt Meats (b) Wiltshires & Cumberlands &	261,605 2,567,706 665,615 78,773 50,372 114,593 359,152 28,150 60,200 117,598
PORK - Cured or in Cure Hams: (a) 20/down (b) 20/up Backs: (a) Domestic (b) Export Bellies (16/down) Shoulders Butts Picnics Sides: (a) Dry Salt Meats (b) Wiltshires & Cumberlands &	2,567,706 665,615 78,773 50,372 114,593 359,152 28,150 60,200 117,598
Hams: (a) 20/down (b) 20/up Backs: (a) Domestic (b) Export Bellies (16/down) Shoulders Butts Picnics Sides: (a) Dry Salt Meats (b) Wiltshires & Cumberlands &	665,615 78,773 50,372 114,593 359,152 28,150 60,200 117,598
Hams: (a) 20/down (b) 20/up Backs: (a) Domestic (b) Export Bellies (16/down) Shoulders Butts Picnics Sides: (a) Dry Salt Meats (b) Wiltshires & Cumberlands &	665,615 78,773 50,372 114,593 359,152 28,150 60,200 117,598
(a) 20/down (b) 20/up Backs: (a) Domestic (b) Export Bellies (16/down) Shoulders Butts Picnics Sides: (a) Dry Salt Meats (b) Wiltshires & Cumberlands &	78,773 50,372 114,593 359,152 28,150 60,200 117,598
(b) 20/up Backs: (a) Domestic (b) Export Bellies (16/down) Shoulders Butts Picnics Sides: (a) Dry Salt Meats (b) Wiltshires & Cumberlands &	78,773 50,372 114,593 359,152 28,150 60,200 117,598
Backs: (a) Domestic (b) Export Bellies (16/down) Shoulders Butts Picnics Sides: (a) Dry Salt Meats (b) Wiltshires & Cumberlands &	50,372 114,593 359,152 28,150 60,200 117,598
(a) Domestic (b) Export Bellies (16/down) Shoulders Butts Picnics Sides: (a) Dry Salt Meats (b) Wiltshires & Cumberlands &	114,593 359,152 28,150 60,200 117,598
(b) Export Bellies (16/down) Shoulders Butts Picnics Sides: (a) Dry Salt Meats (b) Wiltshires & Cumberlands &	114,593 359,152 28,150 60,200 117,598
(b) Export Bellies (16/down) Shoulders Butts Picnics Sides: (a) Dry Salt Meats (b) Wiltshires & Cumberlands &	359,152 28,150 60,200 117,598
Bellies (16/down) Shoulders Butts Picnics Sides: (a) Dry Salt Meats (b) Wiltshires & Cumberlands &	359,152 28,150 60,200 117,598
Shoulders Butts Picnics Sides: (a) Dry Salt Meats (b) Wiltshires & Cumberlands &	28,150 60,200 117,598
Butts Picnics Sides: (a) Dry Salt Meats (b) Wiltshires & Cumberlands &	60,200
Picnics Sides: (a) Dry Salt Meats (b) Wiltshires & Cumberlands &	117,598
Sides: (a) Dry Salt Meats (b) Wiltshires & Cumberlands &	
(a) Dry Salt Meats (b) Wiltshires & Cumberlands &	86 167
(b) Wiltshires & Cumberlands &	00.17
Cumberlands &	1
·	
Fore-ends	533,365
Barrelled Pork	322,320
Unclassified	151,411
June 1, June 1,	May 1,
1936 1937	1937
Lb. Lb.	Lb.
	630,916
	7.764,059
2 212 776 2 567, 706	2,824,758
2,212,10	2,024, /30
6,027,093 9,598,594	11,219,733
623,373 450,096	374,514
2,681,077 1,171,700	1,822,738
	781.951
	1
249,056 20;898	16;793
3 650 glis 1 gll 71g	2,621,492
7,0,0,04) 1,011,318	2,021,492
51,309 155,966	256,965
152,212 156,037	130,446
203,521 312,003	387,411
722,000	201,411
49.374 154,600	358,789
16,282 10,828	17,718
65 656 165 1120	376,507
	1b.

Less than three reports received.
 Includes items not shown separately where less than three reports were received.
 Includes items incompletely classified not shown in the unclassified group.



(MANITOBA)

COLD STORAGE STOCKS IN THE PROVINCE OF MANITOBA AT JUNE 1, 1937. (Con.) With comparative holdings at June 1, 1936 and May 1, 1937.

	June 1, 1936	June 1, 1937	May 1, 1937
	Lb.	Lb.	Lb.
POULTRY - Broilers	9,216	26,409	27,120
Chickens	501,991	504,497	650,760
Fowl	22,950	652,100	745,568
Ducks	1,920	12,678	13,344
Geese	1,580	50,500	51,651
Turkeys	517,035	1,072,518	1,146,171
Unclassified	3,273	12,891	13,548
0110 1000111100	7,-17	12,001	-5,5.0
TOTAL	1,057,965	2,331,593	2,648,162
FISH - Fresh and frozen			
Cod - Whole	6,970	3,850	3,055
Cod - Fillets	21.816	10,249	5,619
Haddock - Whole	1 777	(x)	8,897
Haddock - Fillets	1,773	(x)	
Halibut	37,191	49,865	42,852
Salmon	18,122	26,929	27,477
Sea Herring	10,682	1,823	1,602
Smelts	5,254	5,485	(x)
Mackerel	1475	337	492
White Fish	28,084	50,047	97,338
Pickerel	40,788	13,512	321,508
Tulibees	151,475	130,207	451,369
	(x)		(x)
Trout		(x)	
Lake Herring and Bluefins	6,281	(x)	651
Other	1,115,787	3,426,933	3,941,187
TOTAL	1,444,698	3,719,237	4,902,047
FISH - Smoked, dried, pickled or salted			
Cod - Whole	(15,344	(x)	(x)
Cod - Fillets	(2),)44	(x)	(x)
Haddock - Whole	(======================================		1
Haddock - Fillets	(58,780	44,880	43,180
Finnan Haddie	11,189	8,879	3,899
Hali but	144		7,-77
Salmon	(x)	(x)	(x)
Sea Herring	(x)	9,991	10,505
Smelts	100	7177	(x)
Mackerel	0.44	(x)	(x)
White Fish	-	-	(2)
Pickerel			
	(x)	(x)	(x)
Tulibees	(1)	(x)	(x)
Trout		040	- Charles
Lake Herring and Bluefins	117 (70	00,000	70 36-
Other	43,639	28,920	30,167
TOTAL	128,952	92,670	87,751
IUIAH	10,776	1 90,00	0(,()

⁽x) Included in "Other".

the programme description delivers on the resulting of the pro-

COLD STORAGE STOCKS IN THE PROVINCE OF SASKATCHEVAN AT JUNE 1, 1937.

	June 1, 1937			June 1, 1937
	Lb.			Lb.
PORK - FRESH (not frozen)		FRESH (frozen) -		
All descriptions	236,708	Carcasses	& Cuts:	
	(2)	1	, Long Clear,	
FRESH (frozen)	3,428,363 (3)	Midd		223,739
Hams:	500 050		, Wiltshires,	
(a) 20/down	576,750		mberlands	392,937
(b) 20/up	39,251	Unclassif	led	110,724
Backs:	100 000			3 377 700
(a) Export Rib Backs	139,330	PORK - Cured or	in Cure	1,137,380
(b) Boneless Skinless	184,025	Hams:	12	E40 007
(c) Heavy Rough Rib	18,978	(a) 20,		543,621
(d) Loins	9,345	(b) 20,	up	85,975
Bellies:	7 005 100	Backs:		16,952
(a) 16/down	1,087,122	(a) Dor		
(b) 16/up	32,697	(b) Exp		22,427
Shoulders:	(1)	Shoulder	(16/down)	4,350
(a) Export	20,926	Butts	LB	22,690
(b) Domestic	107,039	Picnics		38,542
Boston Butts	245,128	Sides:		00,045
Picnics Tenderloins	8,124		y Salt Meats	39,916
Spare Ribs	26,704		ltshires &	00,010
Fancy Meats	189,682		umberlands &	
Owing to a change in the				254,026
		Barrelled Pork		1 604 160
			ore-ends	
of pork products comparative not available.			ed Pork	12,465
of pork products comparative		Barrelle	ed Pork	12,465 16,825
of pork products comparative		June 1, 1936	ed Pork	12,465
of pork products comparative		Barrelle Unclassi June 1,	od Pork	12,465 16,825 May 1,
of pork products comparative		June 1, 1936 Lb. 220,812	June 1, 1937 Lb. 236,708	12,465 16,825 May 1, 1937 Lb.
of pork products comparative not available.		June 1, 1936 Lb. 220,812 2,362,444	June 1, 1937 Lb. 236,708 3,428,363	12,465 16,825 May 1, 1937 Lb. 328,387 3,375,168
of pork products comparative not available. PORK - Fresh, not frozen		June 1, 1936 Lb. 220,812	June 1, 1937 Lb. 236,708	12,465 16,825 May 1, 1937 Lb. 328,387 3,375,168
of pork products comparative not available. PORK - Fresh, not frozen Fresh, frozen Cured or in Cure		Barrelle Unclass June 1, 1936 Lb. 220,812 2,362,444 1,298,823	June 1, 1937 Lb. 236,708 3,428,363 1,137,380	12,465 16,825 May 1, 1937 Lb. 328,387 3,375,168 1,374,849
of pork products comparative not available. PORK - Fresh, not frozen Fresh, frozen		Barrelle Unclassi June 1, 1936 Lb. 220,812 2,362,444 1,298,823	June 1, 1937 Lb. 236,708 3,428,363 1,137,380 4,802,451	12,465 16,825 May 1, 1937 Lb. 328,387 3,375,168 1,374,849
of pork products comparative not available. PORK - Fresh, not frozen Fresh, frozen Cured or in Cure		Barrelle Unclass June 1, 1936 Lb. 220,812 2,362,444 1,298,823	June 1, 1937 Lb. 236,708 3,428,363 1,137,380	12,465 16,825 May 1, 1937 Lb. 328,387 3,375,168 1,374,849
pork products comparative not available. PORK - Fresh, not frozen Fresh, frozen Cured or in Cure TOTAL LARD - Pure and prime steam		Barrelle Unclassi June 1, 1936 Lb. 220,812 2,362,444 1,298,823	June 1, 1937 Lb. 236,708 3,428,363 1,137,380 4,802,451	12,465 16,825 May 1, 1937 Lb. 328,387 3,375,168 1,374,840 5,078,404
pork products comparative not available. PORK - Fresh, not frozen Fresh, frozen Cured or in Cure TOTAL LARD - Pure and prime steam HEEF - Fresh, frozen		Barrelle Unclassi June 1, 1936 Lb. 220,812 2,362,444 1,298,823 3,882,079 599,104	June 1, 1937 Lb. 236,708 3,428,363 1,137,380 4,802,451 418,552	12,465 16,825 May 1, 1937 Lb. 328,387 3,375,168 1,374,849 5,078,404 492,089
pork products comparative not available. PORK - Fresh, not frozen Fresh, frozen Cured or in Cure TOTAL LARD - Pure and prime steam		Barrelle Unclassi June 1, 1936 Lb. 220,812 2,362,444 1,298,823 3,882,079 599,104	June 1, 1937 Lb. 236,708 3,428,363 1,137,380 4,802,451 418,552	12,465 16,825 May 1, 1937 Lb. 328,387 3,375,168 1,374,849 5,078,404 492,089
pork products comparative not available. PORK - Fresh, not frozen Fresh, frozen Cured or in Cure TOTAL LARD - Pure and prime steam BEEF - Fresh, frozen Fresh, not frozen		Barrelle Unclassi June 1, 1936 Lb. 220,812 2,362,444 1,298,823 3,882,079 599,104	June 1, 1937 Lb. 236,708 3,428,363 1,137,380 4,802,451 418,552 507,083 303,174	12,465 16,825 May 1, 1937 Lb. 328,387 3,375,168 1,374,849 5,078,404 492,089
pork products comparative not available. PORK - Fresh, not frozen Fresh, frozen Cured or in Cure TOTAL LARD - Pure and prime steam HEEF - Fresh, frozen Fresh, not frozen Cured		Barrelle Unclassi June 1, 1936 Lb. 220,812 2,362,444 1,298,823 3,882,079 599,104 447,056 200,827	June 1, 1937 Lb. 236,708 3,428,363 1,137,380 4,802,451 418,552 507,083 303,174 5,467	12,465 16,825 May 1, 1937 Lb. 328,387 3,375,168 1,374,849 5,078,404 492,089 700,213 220,213 (1)
of pork products comparative not available. PORK - Fresh, not frozen Fresh, frozen Cured or in Cure TOTAL LARD - Pure and prime steam HEEF - Fresh, frozen Fresh, not frozen Cured In process of cure TOTAL		Barrelle Unclassi June 1, 1936 Lb. 220,812 2,362,444 1,298,823 3,882,079 599,104 447,056 200,827 (1)	June 1, 1937 Lb. 236,708 3,428,363 1,137,380 4,802,451 418,552 507,083 303,174 5,467	12,465 16,825 May 1, 1937 Lb. 328,387 3,375,168 1,374,849 5,078,404 492,089 700,213 220,213 (1) 920,426
of pork products comparative not available. PORK - Fresh, not frozen Fresh, frozen Cured or in Cure TOTAL LARD - Pure and prime steam HEEF - Fresh, frozen Fresh, not frozen Cured In process of cure TOTAL VEAL - Fresh, frozen		Barrelle Unclassi June 1, 1936 Lb. 220,812 2,362,444 1,298,823 3,882,079 599,104 447,056 200,827 (1) 647,883	June 1, 1937 Lb. 236,708 3,428,363 1,137,380 4,802,451 418,552 507,083 303,174 5,467	12,465 16,825 May 1, 1937 Lb. 328,387 3,375,168 1,374,849 5,078,404 492,089 700,213 220,213 (1) 920,426
pork products comparative not available. PORK - Fresh, not frozen Fresh, frozen Cured or in Cure TOTAL LARD - Pure and prime steam HEEF - Fresh, frozen Fresh, not frozen Cured In process of cure		Barrelle Unclassi June 1, 1936 Lb. 220,812 2,362,444 1,298,823 3,882,079 599,104 447,056 200,827 (1)	June 1, 1937 Lb. 236,708 3,428,363 1,137,380 4,802,451 418,552 507,083 303,174 5,467	12,465 16,825 May 1, 1937 Lb. 328,387 3,375,168 1,374,849 5,078,404 492,089 700,213 220,213 (1) 920,426
of pork products comparative not available. PORK - Fresh, not frozen Fresh, frozen Cured or in Cure TOTAL LARD - Pure and prime steam HEEF - Fresh, frozen Fresh, not frozen Cured In process of cure TOTAL VEAL - Fresh, frozen		Barrelle Unclassi June 1, 1936 Lb. 220,812 2,362,444 1,298,823 3,882,079 599,104 447,056 200,827 (1) 647,883	June 1, 1937 Lb. 236,708 3,428,363 1,137,380 4,802,451 418,552 507,083 303,174 5,467	12,465 16,825 May 1, 1937 Lb. 328,387 3,375,168 1,374,849 5,078,404 492,089 700,213 220,213 (1) 920,426 64,448 48,598
of pork products comparative not available. PORK - Fresh, not frozen Fresh, frozen Cured or in Cure TOTAL LARD - Pure and prime steam HEEF - Fresh, frozen Fresh, not frozen Cured In process of cure TOTAL VEAL - Fresh, frozen Fresh, not frozen TOTAL		Barrelle Unclassi June 1, 1936 Lb. 220,812 2,362,444 1,298,823 3,882,079 599,104 447,056 200,827 (1) 647,883 8,104 47,551	June 1, 1937 Lb. 236,708 3,428,363 1,137,380 4,802,451 418,552 507,083 303,174 5,467	12,465 16,825 May 1, 1937 Lb. 328,387 3,375,168 1,374,849 5,078,404 492,089
PORK - Fresh, not frozen Fresh, frozen Cured or in Cure TOTAL LARD - Pure and prime steam HEEF - Fresh, frozen Cured In process of cure TOTAL VEAL - Fresh, frozen Fresh, not frozen Fresh, not frozen	figures are	Barrelle Unclassi June 1, 1936 Lb. 220,812 2,362,444 1,298,823 3,882,079 599,104 447,056 200,827 (1) 647,883 8,104 47,551	June 1, 1937 Lb. 236,708 3,428,363 1,137,380 4,802,451 418,552 507,083 303,174 5,467 815,724 61,645 66,647	12,465 16,825 May 1, 1937 Lb. 328,387 3,375,168 1,374,849 5,078,404 492,089 700,213 220,213 (1) 920,426 64,448 48,598

Less than three reports received.
 Includes items not shown separately where less than three reports were received.
 Includes items incompletely classified not shown in the unclassified group.

THE TENED PRODUCT OF THE PROPERTY OF THE PROPE ******** a serio di viccionio THE LET THE PROPERTY OF PARTY

The state of the s

COLD STORAGE STOCKS IN THE PROVINCE OF SASKATCHEWAN AT JUNE 1, 1937 (Con.)

	June 1, 1936	June 1, 1937	May 1, 1937
	Lb.	Lb.	Lb.
POULTRY - Broilers	(x)	(30)	(757
Chickens	94,438	(x)	6,753
Fowl		55,313	75,168
Ducks	22,528	237,044	306,908
Geese	974	647	1,256
Turkeys	89,949	3,331 93,526	3,766
Unclassified	30,430	20,836	129,732 22,110
TOTAL	242,519	410,697	545,693
FISH - Fresh and frozen			
Cod - Whole	(1-16-	11,147	10,517
Cod - Fillets	13,463	1,112	2,948
Haddock - Whole	((2,299
Haddock - Fillets	5,211	(2,439	4,425
Halibut	75,419	84,462	89,583
Salmon	32,550	20,996	23,568
Sea Herring	J-1330		-5,500
Smelts	(x)	(x)	(x)
Mackerel	(x)	(x)	(x)
White Fish	136,305	210,108	235,987
Pickerel	21,936	31,166	32,656
Tulibees	29,330	32,818	34,113
Trout	(x)	24,062	24,288
Lake Herring and Bluefins	(x)	(x)	(x)
Other	33.850	74,543	85,163
TOTAL	348,064	492,853	545,547
FISH - Smoked, dried, pickled or salted			
Cod - Whole	1	650	,
Cod - Fillets	1,970	1,275	6,489
Haddock - Whole	1	1	
Haddock - Fillets	71,356	37,902	24,657
Finnan Haddie	27,275	14,644	
Halibut	-1,-19	14,044	28,110
Salmon		(x)	-
Sea Herring	(x)	7,566	9,448
Smelts	(1)	(x)	9,448
Mackerel	(x)	(A)	
White Fish	(x)		
Pickerel			-
Tulibees	(x)	(x)	(-)
Trout	(1)	(A)	(x)
Lake Herring and Bluefins			000
Other	18,234	7,868	4,012
V 4440 A	10,2,4	,,000	4,012
	National Control		
TOTAL	118,835	69,905	72,716

⁽x) Included in "Unclassified" or "Other".

DANGE OF THE PARTY.

CALIBRATE DE ME		
		The second second
		Andrea and a first to the party of the party
	PERMI	
		Last spile and

(ALBERTA)

COLD STORAGE STOCKS IN THE PROVINCE OF ALBERTA AT JUNE 1, 1937. With comparative holdings at June 1, 1936 and May 1, 1937.

	June 1, 1937			June 1, 1937
	Lb.			Lb.
PORK - FRESH (Not frozen)		FRESH (frozen)) - Con.	
All Descriptions	995,060		es & Cuts:	
	(3)	(a) Sov	vs, Long Clear.	
FRESH (frozen)	5,752,360(2)		Middles	(1)
Hams:		(b) Hos	gs, Wiltshires,	
(a) 20/down	757,367		Cumberlands	807,198
(b) 20/up	131,454	Unclassi		442,083
Backs:				
(a) Export Rib Backs	67,347	PORK - Cured o	or in Cure	3,776,503(2
(b) Boneless Skinless	520,714	Hams:		
(c) Heavy Rough Rib	72,620)/down	1,563,802
(d) Loins	22,625	(p) 50)/up	123,392
Bellies:		Backs:		
(a) 16/down	1,463,564	(a) Do	omestic	103,212
(b) 16/up	(1)	(b) E		143,697
Shoulders:		Bellies	s (16/down)	435,195
(a) Export	10,032	Shoulde	ers	86,130
(b) Domestic	143,227	Butts		209,677
Boston Butts	293,839	Picnics	3	241,604
Pionics	494,076	Sides:		
Tenderloins	56,595	, ,	y Salt Meats	56,140
Spare Ribs	56,143		ltshires &	
Fancy Meats	287,302		humberlands &	
Owing to a change in the			Fore-ends	738,537
of pork products comparative			led Pork	(1)
not available.		Unclassified		
101 0101 1001		Unclass	sified	63.997
		Unclase	sified	63,997
		June 1,	June 1,	May 1,
		June 1, 1936	June 1, 1937	
		June 1, 1936 Lb.	June 1, 1937 Lb.	May 1, 1937 Lb.
PORK - Fresh, not frozen		June 1, 1936 Lb. 679,928	June 1, 1937 Lb. 995,060	May 1, 1937 Lb. 897,212
PORK - Fresh, not frozen Fresh, frozen		June 1, 1936 Lb. 679,928 4,551,782	June 1, 1937 Lb. 995,060	May 1, 1937 Lb. 897,212 7,029,421
PORK - Fresh, not frozen		June 1, 1936 Lb. 679,928	June 1, 1937 Lb.	May 1, 1937 Lb. 897,212
PORK - Fresh, not frozen Fresh, frozen Cured or in Cure		June 1, 1936 Lb. 679,928 4,551,782 3,442,146	June 1, 1937 Lb. 995,060 5,752,360 3,776,503	May 1, 1937 Lb. 897,212 7,029,421 3,741,245
PORK - Fresh, not frozen Fresh, frozen		June 1, 1936 Lb. 679,928 4,551,782	June 1, 1937 Lb. 995,060	May 1, 1937 Lb. 897,212 7,029,421
PORK - Fresh, not frozen Fresh, frozen Cured or in Cure TOTAL		June 1, 1936 Lb. 679,928 4,551,782 3,442,146 8,673,856	June 1, 1937 Lb. 995,060 5,752,360 3,776,503	May 1, 1937 Lb. 897,212 7,029,421 3,741,245
PORK - Fresh, not frozen Fresh, frozen Cured or in Cure		June 1, 1936 Lb. 679,928 4,551,782 3,442,146	June 1, 1937 Lb. 995,060 5,752,360 3,776,503	May 1, 1937 Lb. 897,212 7,029,421 3,741,245
PORK - Fresh, not frozen Fresh, frozen Cured or in Cure TOTAL LARD - Pure and prime steam		June 1, 1936 Lb. 679,928 4,551,782 3,442,146 8,673,856	June 1, 1937 Lb. 995,060 5,752,360 3,776,503 10,523,923	May 1, 1937 Lb. 897,212 7,029,421 3.741,245 11,667,878
PORK - Fresh, not frozen Fresh, frozen Cured or in Cure TOTAL LARD - Pure and prime steam BEEF - Fresh, frozen		June 1, 1936 Lb. 679,928 4,551,782 3,442,146 8,673,856 736,604	June 1, 1937 Lb. 995,060 5,752,360 3,776,503 10,523,923	May 1, 1937 Lb. 897,212 7,029,421 3,741,245 11,667,878
PORK - Fresh, not frozen Fresh, frozen Cured or in Cure TOTAL LARD - Pure and prime steam		June 1, 1936 Lb. 679,928 4,551,782 3,442,146 8,673,856 736,604 949,250 469,867	June 1, 1937 Lb. 995,060 5,752,360 3,776,503 10,523,923	May 1, 1937 Lb. 897,212 7,029,421 3,741,245 11,667,878
PORK - Fresh, not frozen Fresh, frozen Cured or in Cure TOTAL LARD - Pure and prime steam BEEF - Fresh, frozen Fresh, not frozen		June 1, 1936 Lb. 679,928 4,551,782 3,442,146 8,673,856 736,604	June 1, 1937 Lb. 995,060 5,752,360 3,776,503 10,523,923	May 1, 1937 Lb. 897,212 7,029,421 3,741,245 11,667,878
PORK - Fresh, not frozen Fresh, frozen Cured or in Cure TOTAL LARD - Pure and prime steam BEEF - Fresh, frozen Fresh, not frozen Cured		June 1, 1936 Lb. 679,928 4,551,782 3,442,146 8,673,856 736,604 949,250 469,867	June 1, 1937 Lb. 995,060 5,752,360 3,776,503 10,523,923 619,486	May 1, 1937 Lb. 897,212 7,029,421 3,741,245 11,667,878 617,433 829,584 333,305
PORK - Fresh, not frozen Fresh, frozen Cured or in Cure TOTAL LARD - Pure and prime steam BEEF - Fresh, frozen Fresh, not frozen Cured In process of cure TOTAL		June 1, 1936 Lb. 679,928 4,551,782 3,442,146 8,673,856 736,604 949,250 469,867 (25,900	June 1, 1937 Lb. 995,060 5,752,360 3,776,503 10,523,923 619,486 550,406 451,964 (1)	May 1, 1937 Lb. 897,212 7,029,421 3,741,245 11,667,878 617,433 829,584 333,305 (1) 1,162,889
PORK - Fresh, not frozen Fresh, frozen Cured or in Cure TOTAL LARD - Pure and prime steam BEEF - Fresh, frozen Fresh, not frozen Cured In process of cure TOTAL		June 1, 1936 Lb. 679,928 4,551,782 3,442,146 8,673,856 736,604 949,250 469,867 (25,900 1,445,017	June 1, 1937 Lb. 995,060 5,752,360 3,776,503 10,523,923 619,486 550,406 451,964 (1) 1,002,370	May 1, 1937 Lb. 897,212 7,029,421 3,741,245 11,667,878 617,433 829,584 333,305 (1) 1,162,889
PORK - Fresh, not frozen Fresh, frozen Cured or in Cure TOTAL LARD - Pure and prime steam BEEF - Fresh, frozen Fresh, not frozen Cured In process of cure TOTAL		June 1, 1936 Lb. 679,928 4,551,782 3,442,146 8,673,856 736,604 949,250 469,867 (25,900	June 1, 1937 Lb. 995,060 5,752,360 3,776,503 10,523,923 619,486 550,406 451,964 (1)	May 1, 1937 Lb. 897,212 7,029,421 3,741,245 11,667,878 617,433 829,584 333,305 (1) 1,162,889
PORK - Fresh, not frozen Fresh, frozen Cured or in Cure TOTAL LARD - Pure and prime steam BEEF - Fresh, frozen Fresh, not frozen Cured In process of cure TOTAL		June 1, 1936 Lb. 679,928 4,551,782 3,442,146 8,673,856 736,604 949,250 469,867 (25,900 1,445,017	June 1, 1937 Lb. 995,060 5,752,360 3,776,503 10,523,923 619,486 550,406 451,964 (1) 1,002,370	May 1, 1937 Lb. 897,212 7,029,421 3,741,245 11,667,878 617,433 829,584 333,305 (1) 1,162,889
PORK - Fresh, not frozen Fresh, frozen Cured or in Cure TOTAL LARD - Pure and prime steam BEEF - Fresh, frozen Fresh, not frozen Cured In process of cure TOTAL VEAL - Fresh, frozen Fresh, not frozen Fresh, not frozen		June 1, 1936 Lb. 679,928 4,551,782 3,442,146 8,673,856 736,604 949,250 469,867 (25,900 1,445,017 298,515 116,649 415,164	June 1, 1937 Lb. 995,060 5,752,360 3,776,503 10,523,923 619,486 550,406 451,964 (1) 1,002,370 102,981 164,382 267,363	May 1, 1937 Lb. 897,212 7,029,421 3,741,245 11,667,878 617,433 829,584 333,305 (1) 1,162,889 128,555 58,677 187,232
PORK - Fresh, not frozen Fresh, frozen Cured or in Cure TOTAL LARD - Pure and prime steam BEEF - Fresh, frozen Fresh, not frozen Cured In process of cure TOTAL VIAL - Fresh, frozen Fresh, not frozen TOTAL		June 1, 1936 Lb. 679,928 4,551,782 3,442,146 8,673,856 736,604 949,250 469,867 (25,900 1,445,017 298,515 116,649 415,164	June 1, 1937 Lb. 995,060 5,752,360 3,776,503 10,523,923 619,486 550,406 451,964 (1) 1,002,370 102,981 164,382 267,363	May 1, 1937 Lb. 897,212 7,029,421 3,741,245 11,667,878 617,433 829,584 333,305 (1) 1,162,889 128,555 58,677 187,232
PORK - Fresh, not frozen Fresh, frozen Cured or in Cure TOTAL LARD - Pure and prime steam BEEF - Fresh, frozen Fresh, not frozen Cured In process of cure TOTAL VEAL - Fresh, frozen Fresh, not frozen TOTAL		June 1, 1936 Lb. 679,928 4,551,782 3,442,146 8,673,856 736,604 949,250 469,867 (25,900 1,445,017 298,515 116,649 415,164	June 1, 1937 Lb. 995,060 5,752,360 3,776,503 10,523,923 619,486 550,406 451,964 (1) 1,002,370 102,981 164,382 267,363	May 1, 1937 Lb. 897,212 7,029,421 3,741,245 11,667,878 617,433 829,584 333,305 (1) 1,162,889 128,555 58,677 187,232

⁽¹⁾ Less than three reports received.

⁽²⁾ Includes items not shown separately where less than three reports were received.
(3) Includes items incompletely classified not shown in the unclassified group.

EVIT OUT THE RESERVE enflance niversité (m) descritées HER TO SHOW SHOW IN THE RESERVE OF THE STREET A series of the ATT THE 100 A STATE OF THE STATE OF THE STATE OF towns Report 143 / --

(ALBERTA)

COLD STORAGE STOCKS IN THE PROVINCE OF ALBERTA AT JUNE 1, 1937. - (Con.)
With Comparative holdings at June 1, 1936 and May 1, 1937.

	June 1, 1936	June 1, 1937	May 1, 1937
	.Lb.,	Lb.	Lb.
POULTRY - Broilers	0.752	17 005	17 700
Chickens	9,752 139,102	13,995 68,741	17,192
Fowl	41,680	154,145	144,230
Ducks	3,122		250,753
Geese	19,188	7:555	1,943
Turkeys	151,691	1,276	2,755
Unclassified	545	126,419 3,380	153,568
ULU ZUBBILI SUK	779	3:380	2,092
TOTAL	365,080	375,511	572,533
FISH - Fresh and frozen			
Cod - Whole	(13 005	\$17,265	15,733
Cod - Fillets	11,905	(-1,5-0)	5,704
Haddock - Whole	(x)	-	-
Haddock - Fillets	(x)	2,719	(x)
Halibut	45,896	58,747	52,788
Salmon	34,906	56,645	41,976
Sea Herring	1,537	6,184	790
Smelts	(x)	(x)	(x)
Mackerel	(\(\)	(x)	(x)
White Fish	54,888	179,010	186,609
Pickerel	(%)	2,095	2,590
Tulibees	And .	(x)	(x)
Trout	1,463	(x)	
Lake Herring and Bluefins	(x)	-	(x)
Other	12,433	12,870	19,728
TOTAL	161,028	335,535	725 010
	101,020	720,755	325,918
'ISH - Smoked, dried, pickled or salted			
Cod - Whole	(0 250	1,094	3,121
Cod - Fillets	8,259	8,198	17,334
Haddock - Whole	10.580	80,245	1
Haddock - Fillets	38,215		55,275
Finnan Haddie	23,730	16,440	26,509
Halibut	(x)	-	(x)
Salmon	(x)	(x)	(x)
Sea Herring	19,516	22,005	17.292
Smelts	-	-	-
Mackerel	(x)	-	-
White Fish	-	-	(x)
Pickerel	_	pea	
Tulibees	(x)	(x)	820
Trout	640		1
Lake Herring and Bluefins	(x)	-	-
Other	7,122	4,039	11,342
T 0 T 1 T	207 100		
TOTAL	107,422	132,021	131,693

⁽x) Included in "Other".

1 5 0

(BRITISH COLUMBIA)

COLD STORAGE STOCKS IN THE PROVINCE OF BRITISH COLUMBIA AT JUNE 1, 1937.

	June 1, 1937			June 1, 1937
	Lb.		reserved a contra	Lb.
PORK - FRESH (Not frozen)		FRESH (frozen)	- Con.	
All Descriptions	137,911	4 4	s & Cuts:	
	((- 05-/0)	(a) Sow	s, Long Clear,	/=>
FRESH (Frozen)	661,258(2)	(h) 110 a	Middles	(1)
Hams: (a) 20/down	165,202		s, Wiltshires, Cumberlands	33,177
(b) 20/up	105,202	Unclassi		46,856
Backs:		0110201012		.0,-50
(a) Export Rib Backs		PORK - Cured o	r in Cure	911,382(2
(b) Boneless Skinless	(1)	Hams:		
(c) Heavy Rough Rib	(1)	(a) 20		470,379
(d) Loins	(1)	(р) 50	/up	-
Bellies:	249,140	Backs:	mestic	159,442
(a) 16/down (b) 16/up	(1)	(b) Ex		109,442
Shoulders:	(1)		(16/down)	179,391
(a) Export	-	Shoulde		5,516
(b) Domestic	-2,417	Butts		39,439
Boston Butts	(1)	Picnics		25,539
Picnics	(1)	Sides:		
Tenderloins	4,386		y Salt Meats	6,918
Spare Ribs	25,620		ltshires &	1
Fancy Meats	19,881		umberlands &	1-1
Owing to a change in the c			ore-ends	(1)
of pork products comparative	ilgures are	Barrelle Unclassi		
not available.				23,356
		June 1,	June 1,	May 1,
		1936	1937	1937
			46.6	
		Lb.	Lb.	Lb.
PORK - Fresh, not frozen		139,833	137,911	108,464
Fresh, frozen		139,833	137,911 661,258	108,464 735,143
		139,833	137,911	108,464
Fresh, frozen Cured or in Cure Total Stocks Repor		139,833	137,911 661,258 911,382 1,710,551	108,464 735,143
Fresh, frozen Cured or in Cure Total Stocks Repor Total Stocks Estim		139,833 441,593 928,874	137,911 661,258 911,382 1,710,551 3,984#	108,464 735,143 930,252
Fresh, frozen Cured or in Cure Total Stocks Repor		139,833	137,911 661,258 911,382 1,710,551	108,464 735,143
Fresh, frozen Cured or in Cure Total Stocks Repor Total Stocks Estim GRAND TOTAL LARD - Pure and prime steam	ated	139,833 441,593 928,874	137,911 661,258 911,382 1,710,551 3,984# 1,714,535	108,464 735,143 930,252
Fresh, frozen Cured or in Cure Total Stocks Repor Total Stocks Estim GRAND TOTAL LARD - Pure and prime steam Total Stocks Report	ated ed	139,833 441,593 928,874	137,911 661,258 911,382 1,710,551 3,984# 1,714,535	108,464 735,143 930,252
Fresh, frozen Cured or in Cure Total Stocks Repor Total Stocks Estim GRAND TOTAL LARD - Pure and prime steam Total Stocks Report Total Stocks Estima	ated ed	139,833 441,593 928,874 1,510,300	137,911 661,258 911,382 1,710,551 3,984# 1,714,535 227,035 3,603#	108,464 735,143 930,252
Fresh, frozen Cured or in Cure Total Stocks Repor Total Stocks Estim GRAND TOTAL LARD - Pure and prime steam Total Stocks Report Total Stocks Estima GRAND TOTAL	ated ed	139,833 441,593 928,874 1,510,300	137,911 661,258 911,382 1,710,551 3,984# 1,714,535 227,035 3,603# 230,638	108,464 735,143 930,252 1,773,859
Fresh, frozen Cured or in Cure Total Stocks Report Total Stocks Estime GRAND TOTAL LARD - Pure and prime steam Total Stocks Report Total Stocks Estime GRAND TOTAL BEEF - Fresh, frozen	ated ed	139,833 441,593 928,874 1,510,300 392,639 475,785	137,911 661,258 911,382 1,710,551 3,984# 1,714,535 227,035 3,603# 230,638 525,128	108,464 735,143 930,252 1,773,859 214,868 818,185
Fresh, frozen Cured or in Cure Total Stocks Repor Total Stocks Estim GRAND TOTAL LARD - Pure and prime steam Total Stocks Report Total Stocks Estima GRAND TOTAL BEEF - Fresh, frozen Fresh, not frozen	ated ed	139,833 441,593 928,874 1,510,300	137,911 661,258 911,382 1,710,551 3,984# 1,714,535 227,035 3,603# 230,638 525,128 257,896	108,464 735,143 930,252 1,773,859 214,868 818,185 292,891
Fresh, frozen Cured or in Cure Total Stocks Report Total Stocks Estime GRAND TOTAL LARD - Pure and prime steam Total Stocks Report Total Stocks Estime GRAND TOTAL BEEF - Fresh, frozen Fresh, not frozen Cured	ated ed	139,833 441,593 928,874 1,510,300 392,639 475,785	137,911 661,258 911,382 1,710,551 3,984# 1,714,535 227,035 3,603# 230,638 525,128 257,896 (1)	108,464 735,143 930,252 1,773,859 214,868 818,185 292,891 (1)
Fresh, frozen Cured or in Cure Total Stocks Repor Total Stocks Estim GRAND TOTAL LARD - Pure and prime steam Total Stocks Report Total Stocks Estima GRAND TOTAL BEEF - Fresh, frozen Fresh, not frozen Cured In process of cure	ed ted	139,833 441,593 928,874 1,510,300 392,639 475,785 334,337	137,911 661,258 911,382 1,710,551 3,984# 1,714,535 227,035 3,603# 230,638 525,128 257,896 (1) (1)	108,464 735,143 930,252 1,773,859 214,868 818,185 292,891
Fresh, frozen Cured or in Cure Total Stocks Report Total Stocks Estime GRAND TOTAL LARD - Pure and prime steam Total Stocks Report Total Stocks Estime GRAND TOTAL BEEF - Fresh, frozen Fresh, not frozen Cured In process of cure Total Stocks Report	ed ted	139,833 441,593 928,874 1,510,300 392,639 475,785 334,337	137,911 661,258 911,382 1,710,551 3,984# 1,714,535 227,035 3,603# 230,638 525,128 257,896 (1) (1)	108,464 735,143 930,252 1,773,859 214,868 818,185 292,891 (1)
Fresh, frozen Cured or in Cure Total Stocks Report Total Stocks Estime GRAND TOTAL LARD - Pure and prime steam Total Stocks Report Total Stocks Estime GRAND TOTAL BEEF - Fresh, frozen Fresh, not frozen Cured In process of cure Total Stocks Report Total Stocks Report Total Stocks Estime	ed ted	139,833 441,593 928,874 1,510,300 392,639 475,785 334,337 (9,936	137,911 661,258 911,382 1,710,551 3,984# 1,714,535 227,035 3,603# 230,638 525,128 257,896 (1) (1) (1) 783,024 23,283#	108,464 735,143 930,252 1,773,859 214,868 818,185 292,891 (1) (1)
Fresh, frozen Cured or in Cure Total Stocks Report Total Stocks Estim GRAND TOTAL LARD - Pure and prime steam Total Stocks Report Total Stocks Estima GRAND TOTAL BEEF - Fresh, frozen Fresh, not frozen Cured In process of cure Total Stocks Report Total Stocks Report Total Stocks Report Total Stocks Report Total Stocks Estima GRAND TOTAL	ed ted	139,833 441,593 928,874 1,510,300 392,639 475,785 334,337 (9,936	137,911 661,258 911,382 1,710,551 3,984# 1,714,535 227,035 3,603# 230,638 525,128 257,896 (1) (1) 783,024 23,283# 806,307	108,464 735,143 930,252 1,773,859 214,868 818,185 292,891 (1) (1)
Fresh, frozen Cured or in Cure Total Stocks Report Total Stocks Estime GRAND TOTAL LARD - Pure and prime steam Total Stocks Report Total Stocks Estime GRAND TOTAL BEEF - Fresh, frozen Fresh, not frozen Cured In process of cure Total Stocks Report Total Stocks Festime GRAND TOTAL VEAL - Fresh, frozen	ed ted	139,833 441,593 928,874 1,510,300 392,639 475,785 334,337 (9,936 820,058 8,286	137,911 661,258 911,382 1,710,551 3,984# 1,714,535 227,035 3,603# 230,638 525,128 257,896 (1) (1) (1) 783,024 23,283# 806,307 14,014	108,464 735,143 930,252 1,773,859 214,868 818,185 292,891 (1) (1)
Fresh, frozen Cured or in Cure Total Stocks Report Total Stocks Estim GRAND TOTAL LARD - Pure and prime steam Total Stocks Report Total Stocks Estima GRAND TOTAL BEEF - Fresh, frozen Fresh, not frozen Cured In process of cure Total Stocks Report Total Stocks Report Total Stocks Report Total Stocks Estima GRAND TOTAL	ed ted	139,833 441,593 928,874 1,510,300 392,639 475,785 334,337 (9,936	137,911 661,258 911,382 1,710,551 3,984# 1,714,535 227,035 3,603# 230,638 525,128 257,896 (1) (1) 783,024 23,283# 806,307	108,464 735,143 930,252 1,773,859 214,868 818,185 292,891 (1) (1)
Fresh, frozen Cured or in Cure Total Stocks Report Total Stocks Estime GRAND TOTAL LARD - Pure and prime steam Total Stocks Report Total Stocks Estime GRAND TOTAL BEEF - Fresh, frozen Fresh, not frozen Cured In process of cure Total Stocks Report Total Stocks Festime GRAND TOTAL VEAL - Fresh, frozen	ed ted	139,833 441,593 928,874 1,510,300 392,639 475,785 334,337 (9,936 820,058 8,286	137,911 661,258 911,382 1,710,551 3,984# 1,714,535 227,035 3,603# 230,638 525,128 257,896 (1) (1) (1) 783,024 23,283# 806,307 14,014	108,464 735,143 930,252 1,773,859 214,868 818,185 292,891 (1) (1)
Fresh, frozen Cured or in Cure Total Stocks Report Total Stocks Estim GRAND TOTAL LARD - Pure and prime steam Total Stocks Report Total Stocks Estima GRAND TOTAL BEEF - Fresh, frozen Fresh, not frozen Cured In process of cure Total Stocks Report Total Stocks Report Total Stocks Report Total Stocks Report Total Stocks Festima GRAND TOTAL VEAL - Fresh, frozen Fresh, not frozen	ed ted	139,833 441,593 928,874 1,510,300 392,639 475,785 334,337 (9,936 820,058 8,286 19,051	137,911 661,258 911,382 1,710,551 3,984# 1,714,535 227,035 3,603# 230,638 525,128 257,896 (1) (1) (1) 783,024 23,283# 806,307 14,014 28,408	108,464 735,143 930,252 1,773,859 214,868 818,185 292,891 (1) (1) 1,111,076 8,474 19,911 28,385
Fresh, frozen Cured or in Cure Total Stocks Report Total Stocks Estim GRAND TOTAL LARD - Pure and prime steam Total Stocks Report Total Stocks Estima GRAND TOTAL BEEF - Fresh, frozen Fresh, not frozen Cured In process of cure Total Stocks Report Total Stocks Report Total Stocks Report Total Stocks Testima GRAND TOTAL VEAL - Fresh, frozen Fresh, not frozen TOTAL	ed ted	139,833 441,593 928,874 1,510,300 392,639 475,785 334,337 (9,936 820,058 8,286 19,051 27,337	137,911 661,258 911,382 1,710,551 3,984# 1,714,535 227,035 3,603# 230,638 525,128 257,896 (1) (1) (1) 783,024 23,283# 806,307 14,014 28,408 42,422	108,464 735,143 930,252 1,773,859 214,868 818,185 292,891 (1) (1) 1,111,076 8,474 19,911
Fresh, frozen Cured or in Cure Total Stocks Report Total Stocks Estim GRAND TOTAL LARD - Pure and prime steam Total Stocks Report Total Stocks Estima GRAND TOTAL BEEF - Fresh, frozen Fresh, not frozen Cured In process of cure Total Stocks Report Total Stocks Report Total Stocks Report Total Stocks Estima GRAND TOTAL VEAL - Fresh, frozen Fresh, not frozen TOTAL MUTTON AND LAMB - Frozen Not frozen	ed ted	139,833 441,593 928,874 1,510,300 392,639 475,785 334,337 (9,936 820,058 8,286 19,051 27,337 103,754	137,911 661,258 911,382 1,710,551 3,984# 1,714,535 227,035 3,603# 230,638 525,128 257,896 (1) (1) (1) 783,024 23,283# 806,307 14,014 28,408 42,422 91,079 26,546	108,464 735,143 930,252 1,773,859 214,868 818,185 292,891 (1) (1) (1) 1,111,076 8,474 19,911 28,385 130,991
Fresh, frozen Cured or in Cure Total Stocks Report Total Stocks Estim GRAND TOTAL LARD - Pure and prime steam Total Stocks Report Total Stocks Estima GRAND TOTAL BEEF - Fresh, frozen Fresh, not frozen Cured In process of cure Total Stocks Report Total Stocks Report Total Stocks Report Total Stocks Estima GRAND TOTAL VEAL - Fresh, frozen Fresh, not frozen TOTAL MUTTON AND LAMB - Frozen	ed ted ed ted	139,833 441,593 928,874 1,510,300 392,639 475,785 334,337 (9,936 820,058 8,286 19,051 27,337 103,754	137,911 661,258 911,382 1,710,551 3,984# 1,714,535 227,035 3,603# 230,638 525,128 257,896 (1) (1) (1) 783,024 23,283# 806,307 14,014 28,408 42,422 91,079	108,464 735,143 930,252 1,773,859 214,868 818,185 292,891 (1) (1) (1) 1,111,076 8,474 19,911 28,385 130,991

⁽¹⁾ Less than three reports received.

⁽²⁾ Includes items not shown separately where less than three reports were received.
Estimated totals are not included in the individual items.


Berlind.

(BRITISH COLUMBIA)

COLD STORAGE STOCKS IN THE PROVINCE OF BRITISH COLUMBIA AT JUNE 1, 1937 (Con.) With comparative holdings at June 1, 1936 and May 1, 1937.

	June 1, 1936	June 1, 1937	May 1, 1937
	Lb.	Lb.	Lb.
POULTRY - Broilers Chickens Fowl Ducks Geese Turkeys Unclassified	10,006 83,347 28,522 13,662 30,915 405,423 4,209	32,270 66,594 16,785 19,955 3,175 251,645 1,911	35,160 88,698 23,887 29,972 2,712 287,483 1,736
Total Stocks Reported Total Stocks Estimated GRAND TOTAL	576,084	392,335 1,717# 394,052	469,648
FISH - Fresh and frozen	1		
Cod - Whole Cod - Fillets Haddock - Whole Haddock - Fillets Halibut	1,865,054	325,596	319,128
Salmon Sea Herring Emelts Mackerel White Fish Pickerel	1,578,654 1,104,767 (x)	178,743 1,137,800 (x) (x) (x)	346,305 1,317,611 11,654 (x) (x)
Tulibees Trout Lake Herring and Bluefins Other	(x) 127,971	(x) 91,350	(x) 68,161
Total Stocks Reported Total Stocks Estimated GRAND TOTAL	5,104,490	3,735,754 129,192# 3,864,946	3,427,774
FISH - Smoked, dried, pickled or salted			
Cod - Whole Cod - Fillets Haddock - Whole	725 21,579	(13,531	3,120 19,585
Haddock - Fillets Finnan Haddie Halibut	14,278 46,253 (x)	22,720	50,139 45,792
Salmon Sea Herring	518,602 14,556	8,468	35,672 11,465
Smelts Mackerel White Fish	G Fa.	-	(x)
Pickerel Tulibees Trout	### ### ### ### ### ### ### ### ### ##	-	-
Lake Herring and Bluefins Other	28,538	12,840	13,710
Total Stocks Reported Total Stocks Estimated		99,495 9,165//	
GRAND TOTAL	624,531	108,660	179,483

⁽x) Included in "Other".
Estimated totals are not represented in the individual items.



-18-

COLD STORAGE STOCKS IN THE CITIES OF MONTREAL, QUEBEC, TORONTO AND WINNIPEG AT JUNE 1: 1937.

	MONTREAL	QUEBEC	TORONTO	WINNIPEG
	Lb.	Lb.	Lb.	Lb.
PORK - FRESH (Not frozen) All Descriptions	284,990	15,813	799,607	474,267
FRESH (frozen) Hams:	1,855,442(2)	57,266(2)	4,825,280(2)	6,555,794(2)
(a) 20/down (b) 20/up Backs:	283,6 3 7	(1)	938,387 15,464	359,323
(a) Export Rib Backs (b) Boneless Skinless (c) Heavy Rough Rib (d) Loins	(1) 49,440 (1) (1)	17-E	(1) 169,532 (1)	41,765 344,771 65,570 (1)
Bellies: (a) 16/down (b) 16/up	(1)	26,493	1,552,974	732,365
Shoulders: (a) Export (b) Domestic Boston Butts Picnics Tenderloins Spare Ribs Fancy Meats	11,747 (1) 92,262 (1) - (1)	(1)	(1) 36,582 85,146 (1) 8,854 50,427 212,536	(1) (1) 118,504 107,440 (1) 12,082 267,634
(a) Sows, Long Clear, Middles (b) Hogs, Wiltshires,	(1)	evel	28,965	(1)
& Cumberlands Unclassified	(1) 503, 127	(1) 2,697	1,342,321 54,886	2,828,060 261,605
PORK - Cured or in Cure Hams:	3,645,062(2)	137,353(2)	3,332,892(2)	2,567,621
(a) 20/down (b) 20/up Backs:	868,745 137,003	14,298 1,131	951,965 3 3 ,955	665,615 78,773
(a) Domestic (b) Export Bellies (16/down) Shoulders Butts Picnics	77,082 (1) 650,739 (1) 164,268 467,839	(1) 8,722 (1) 2,173 19,749	214,659 28,266 696,980 (1) 92,310 269,937	50,372 114,593 359,152 28,150 60,200 117,598
Sides: (a) Dry Salt Meats (b) Wiltshires &	(1)		(1)	86,072
Cumberlands & Fore-ends Barrelled Pork Unclassified	(1) 550,830 212,101	63,095 11,844	339,708 354,160 326,759	533,365 322,320 151,411
TOTAL	5,785,494	210,432	8,957,779	9,597,682

Less than three reports received.
 Includes items not shown separately where less than three reports were received.
 Includes items incompletely classified not shown in the unclassified group.

			AVAINABLE S
means nothing			
Place Total Total			
			AND STATE
		Teas	
		ort ut	
		319,018	
		E SYSTEM R	136,19275

A property of the state of the

COLD STORAGE STOCKS IN THE CITIES OF MONTREAL, QUEBEC, TORONTO AND MINNIPEG AT JUNE 1, 1937. (Cont.)

		And the second section is the second section of the second section in the second section is the second section in the second section in the second section is the second section in the second section in the second section is the second section in the second section in the second section is the second section in the second section in the second section is the second section in the second section in the second section is the second section in the second section in the second section is the second section in the second section in the second section is the second section in the second section in the second section is the second section in the second section in the second section is the second section in the second section in the second section is the second section in the second section in the second section is the second section in the second section in the second section is the second section in the second section in the second section is the second section in the second section in the second section is the second section in the second section in the second section is the second section in the second section in the second section is the second section in the second section in the second section is section in the second section in the section is section in the section in the section is section in the section in the section in the section is section in the section in the section is section in the section in the section is section in the section in the section in the section is section in the section in the section is section in the section in the section in the section is section in the section in the section is section in the section in the section is section in the section in the section in the section is section in the section in the section is section in the section in the section in the section is section in the section in the section in the section is section in the section in the section in the section is section in the section in the section in the section is section in the section in the section in the sect		
	MONTREAL	QUEBEC	TORONTO	WINNIPEG
	Lb.	Lb.	Lb.	Lb.
LARD - Pure and prime steam	100,361	55,230	300,205	446,700
BEEF - Fresh (frozen) Fresh (not frozen) Cured In process of cure	973,997 1,189,076 (79,897	88,008 90,910 (1)	977,483 1,822,039 (1) (1)	1,171,700 615,531 (20,898
TOTAL	2,242,970	178,918	2,799,522	1,808,129
VEAL - Fresh, (frozen) Fresh, (not frozen)	865,188 182,813	57,102 6,759	339,351 143,556	155,966 155,551
TOTAL	1,048,001	63,861	482,907	311,517
MUTTON & LAMB - Frozen Not frozen	4 37,993 8,898	(573,234 57,015	154,600 10,797
TOTAL	446,891	70,273	630,249	165,397
POULTRY - Broilers Chickens Fowl Ducks Geese Turkeys Unclassified	15,548 442,608 260,188 46,053 14,159 778,523 6,384	983 16,896 1,739 (x) 28,519 704	32,692 392,200 156,950 15,933 15,969 423,561 118,149	26,409 504,348 633,967 12,678 50,500 1,072,457 12,891
TOTAL	1,563,463	48,841	1,155,454	2,313,250

⁽¹⁾ Less than three reports received.

⁽x) Included in "Unclassified".

HERN T BOND INTER

COLD STORAGE STOCKS IN THE CITIES OF MONTREAL, QUEBEC, TORONTO AND WINNIPEG AT JUNE 1,

1937. (Cont'd.)

	MONTREAL	QUEBEC	TORONTO	WINNIPEC
	Lb.	Lb.	Lb.	Lb.
H - Fresh and frozen				
Cod - Whole	13,806	(x)	(.	3,850
Cod - Fillets	13,290	(x)	15,099	10,249
Haddock - Whole	9,845	(x)	866	(x)
Haddock - Fillets	16,142	_	469	(x)
Halibut	49,437	8,867	176,417	49,865
Selmon	10,704	17,148	85,010	26,929
Sea Herring	8,201	(x)	127,430	1,823
Smelts	1,901	(x)	6,468	5,485
Mackerel	7,455	(x)	(x)	337
White Fish	40,156		68,985	50,047
Pickerel	3,421	-	15,106	13,512
Tulibees	24,958		205,672	130,207
Trout	(x)	2,875	48,736	(x)
Lake Herring and Bluefins		-	3,618	(x)
Other	263,140	145,120	98,468	3,426,933
TOTAL	462,456	174,010	856,344	3,719,23
SH - Smoked, dried, pickled or	salted			
SH - Smoked, dried, pickled or Cod - Whole	salted	(, 0.75	70 070	(x)
		(7,015	(37,733	(x) (x)
Cod - Whole Cod - Fillets Haddock - Whole	17,939	(7,015 (x)	_	(x)
Cod - Whole Cod - Fillets Haddock - Whole Haddock - Fillets	17,939 14,049 (2,235	1	(x)	(x) (44,880
Cod - Whole Cod - Fillets Haddock - Whole Haddock - Fillets Finnan Haddie	17,939 14,049 (2,235 27,022	1	_	
Cod - Whole Cod - Fillets Haddock - Whole Haddock - Fillets Finnan Haddie Halibut	17,939 14,049 (2,235 27,022 (x)	(x)	(x) 20,099	(x) (44,880 8,879
Cod - Whole Cod - Fillets Haddock - Whole Haddock - Fillets Finnan Haddie Halibut Salmon	17,939 14,049 (2,235 27,022 (x) (x)	(x)	(x) 20,099 - (x)	(x) (44,880 8,879 (x)
Cod - Whole Cod - Fillets Haddock - Whole Haddock - Fillets Finnan Haddie Halibut Salmon Sea Herring	17,939 14,049 (2,235 27,022 (x)	(x)	(x) 20,099	(x) (44,880 8,879
Cod - Whole Cod - Fillets Haddock - Whole Haddock - Fillets Finnan Haddie Halibut Salmon Sea Herring Smelts	17,939 14,049 (2,235 27,022 (x) (x) 147,789	(x) (x) (x)	(x) 20,099 (x) 205,748	(x) (44,880 8,879 (x) 9,991
Cod - Whole Cod - Fillets Haddock - Whole Haddock - Fillets Finnan Haddie Halibut Salmon Sea Herring Smelts Mackerel	17,939 14,049 (2,235 27,022 (x) (x)	(x)	(x) 20,099 - (x)	(x) (44,880 8,879 (x)
Cod - Whole Cod - Fillets Haddock - Whole Haddock - Fillets Finnan Haddie Halibut Salmon Sea Herring Smelts Mackerel White Fish	17,939 14,049 (2,235 27,022 (x) (x) 147,789	(x) (x) (x)	(x) 20,099 (x) 205,748	(x) (44,880 8,879 (x) 9,991
Cod - Whole Cod - Fillets Haddock - Whole Haddock - Fillets Finnan Haddie Halibut Salmon Sea Herring Smelts Mackerel White Fish Pickerel	17,939 14,049 (2,235 27,022 (x) (x) 147,789	(x) (x) (x)	(x) 20,099 (x) 205,748	(x) (44,880 8,879 (x) 9,991 (x)
Cod - Whole Cod - Fillets Haddock - Whole Haddock - Fillets Finnan Haddie Halibut Salmon Sea Herring Smelts Mackerel White Fish Pickerel Tulibees	17,939 14,049 (2,235 27,022 (x) (x) 147,789	(x) (x) (x)	(x) 20,099 (x) 205,748	(x) (44,880 8,879 (x) 9,991
Cod - Whole Cod - Fillets Haddock - Whole Haddock - Fillets Finnan Haddie Halibut Salmon Sea Herring Smelts Mackerel White Fish Pickerel Tulibees Trout	17,939 14,049 (2,235 27,022 (x) (x) 147,789	(x) (x) (x)	(x) 20,099 (x) 205,748 (x)	(x) (44,880 8,879 (x) 9,991 (x)
Cod - Whole Cod - Fillets Haddock - Whole Haddock - Fillets Finnan Haddie Halibut Salmon Sea Herring Smelts Mackerel White Fish Pickerel Tulibees Trout Lake Herring and Bluefins	17,939 14,049 (2,235 27,022 (x) (x) 147,789 - (x)	(x) (x) (x) (x)	(x) 20,099 (x) 205,748 (x)	(x) (44,880 8,879 (x) 9,991 (x) - (x) - (x)
Cod - Whole Cod - Fillets Haddock - Whole Haddock - Fillets Finnan Haddie Halibut Salmon Sea Herring Smelts Mackerel White Fish Pickerel Tulibees Trout	17,939 14,049 (2,235 27,022 (x) (x) 147,789	(x) (x) (x)	(x) 20,099 (x) 205,748 (x)	(x) (44,880 8,879 (x) 9,991 (x)

⁽x) Included in "Other".

