

#### CANADA

### DEPARTMENT OF TRADE AND COMMERCE

DOMINION BUREAU OF STATISTICS

AGRICULTURAL BRANCH

Vol. 22

No. 3

# COLD STORAGE HOLDINGS

of

MEAT AND LARD

in

CANADA


MARCH 1, 1939

Published by Authority of the HON. W.D. EULER. M.P., Minister of Trade and Commerce.

OTTAWA

1939

Price \$1 a year



# DEPARTMENT OF TRADE AND COMMERCE DOMINION BUREAU OF STATISTICS - CANADA AGRICULTURAL BRANCH

(Issued March 10, 1939 at 4 p. m.)

Dominion Statistician: In Charge, Cold Storage Statistics: R. H. Coats, LL.D., F.R.S.C.

J. K. Finlayson, B.S.A.

#### COLD STORAGE HOLDINGS OF MEAT AND LARD, MARCH 1, 1939.

Storage stocks of all meat on March 1, 1939 were 52,474,419 lb.

There was a large decrease as compared with the stocks reported on the same day last year when there were 66,426,684 lb, and a small decrease as compared with the stocks at the first of last month when there were 55,764,162 lb.

PORK

Pork holdings at March 1, 1939 are shown as 31,280,617 lb. This total is divided into three classes, as follows:

Fresh 4,191,948 lb.; Frozen 12,092,359 lb., and Cured and In Cure 14,996,310 lb.

In comparison with the stocks at the first of the previous month, there is an increase of 7.7 per cent being a net "Into-Storage" movement of 2.2 million lb. Last year there was a similar movement of 508 thousand lb.

LARD

Firms reporting lard gave figures totalling 2,039,145 lb. A net "Out-of-Storage" movement of 58 thousand lb., during February is noted while last year there was a similar movement of 398 thousand lb.

BEER

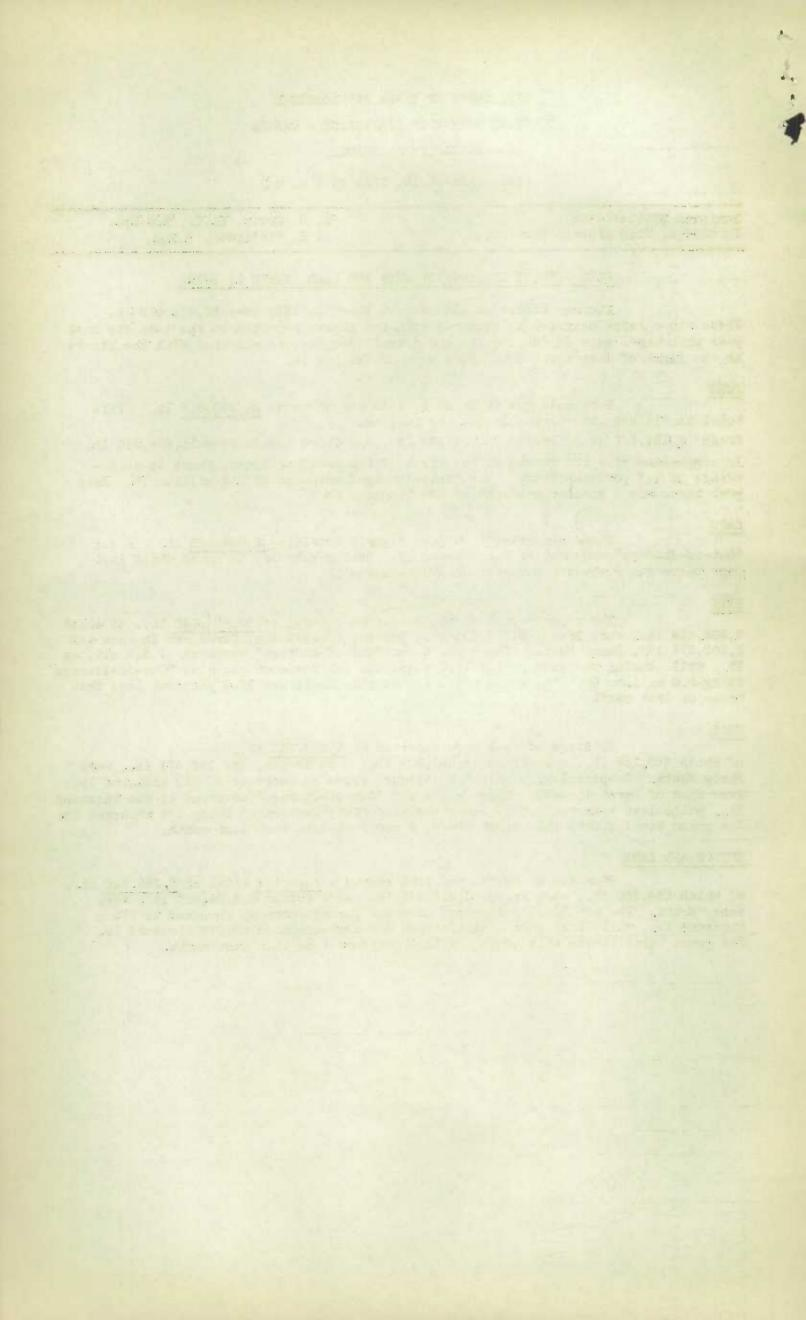
The reports of beef stocks record a total of 15,724,340 lb., of which 6,363,858 lb., were Fresh; 6,787,335 lb., Frozen; 370,172 lb., Cured and In Cure and 2,202,975 lb., Fancy Meats. There was a net "Out-of-Storage" movement of 3.6 million lb., while during the same period last year, the net movement was also "Out-of-Storage" being 5.3 million lb. The grand total stocks this month are 18.5 per cent less than those of last month.

VEAL

Holdings of veal were reported at 2,100,037 lb., of which 665,755 lb., were Fresh, 1,287,909 lb., were Frozen, and 146,373 lb., were Fancy Meats. Comparatively, this total figure shows an increase of 600 thousand lb., over that of March 1, 1938. There was a net "Out-of-Storage" movement of 984 thousand lb., while last year the net movement was also "Out-of-Storage" being 779 thousand lb. The grand total stocks this month are 31.9 per cent less than last month.

#### MUTTON AND LAMB

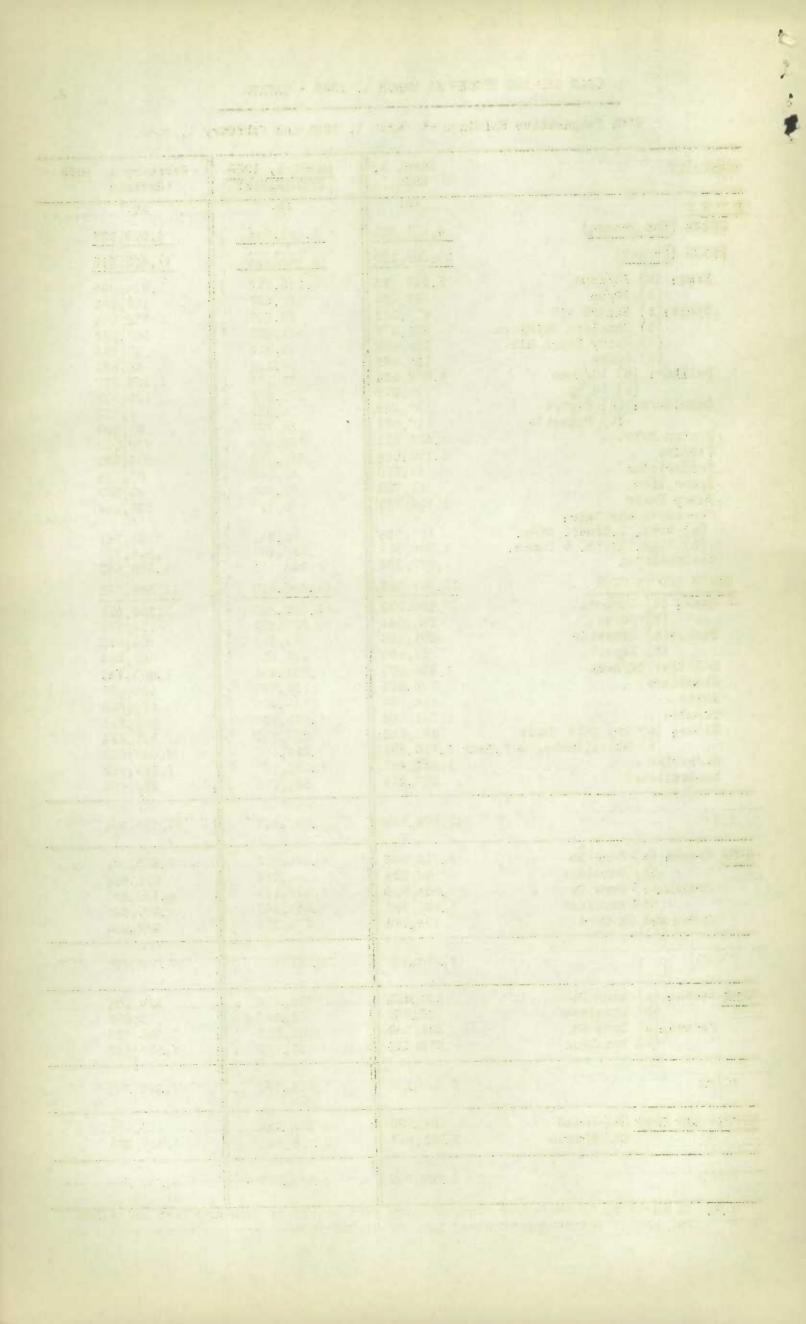
Storages of mutton and lamb showed a reported total of 3,369,425 lb., of which 264,356 lb., were Fresh; 3,018,441 lb., were Frozen and 86,628 lb., were Fancy Meats. The net "Cut-of-Storage" movement during February amounted to 974 thousand lb., while last year a similar net movement amounted to 979 thousand lb. The grand total stocks this month are 22.4 per cent less than last month.



With Comparative Holdings at March 1, 1938 and February 1, 1939.

COMMODITY	March 1,	MARCH 1, 1939 PRELIMINARY	February 1, 1939 Revised
D O D V	lb.	Ib.	16.
PORK FRESH (Not Frozen)	4,221,581	4 303 040	4 000 227
		4,191,948	4,099,227
FRESH (Frozen)	20,586,120	12,092,359	11,402,845
Hams: (a) 20/down	3,548,926	2,245,973	1,904,005
(b) 20/up	268,428	177,532	169,172
Backs:(a) Export Rib (b) Boneless Skinless	513,938 801,577	726,697	778,574
(c) Heavy Rough Rib	159,498	641,652 40,915	567,033 48,738
(d) Loins	120,863	57,199	64,930
Bellies: (a) 16/down	4,082,984	2,662,125	2,263,273
(b) 16/up	128,977	135,879	153,675
Shoulders: (a) Export (b) Domestic	193,848 146,071	16,885	7,253
Boston Butts	1,485,511	135,174 693,868	81,899 679,000
Picnics	1,120,084	637,018	522,591
Tenderloins	72,795	89,048	86,104
Spare Ribs	141,722	38,447	84,099
Fancy Meats	1,214,772	488,097	539,148
Carcasses and Cuts: (a) Sows, L.Clear. Mids.	193,024	105,241	122,361
(b) Hogs, Wilts. & Cumbs.	4,520,339	1,856,487	2,104,357
Unclassified	1,872,763	1,344,122	1,226,633
CURED AND IN CURE	16,695.188	14,996,310	13,548,292
Hams: (a) 20/down	4,155,939	3,515,551	3,308,511
(b) 20/up	280,561	202,129	153,711
Backs:(a) Domestic	601,568	637,411	704,990
(b) Export	710,480	597,518	545,385
Bellies: 16/down Shoulders	2,423,535	2,693,831 122,707	2,499,341
Butts	814,734	729,370	138,277 525,886
Picnics	1,344,653	1,079,786	863,718
Sides: (a) Dry Salt Meats	261,942	310,780	351,813
(b) Wilts.Cumbs. & F. End		3,257,100	2,667,093
Barrelled Unclassified	1,592,457 567,324	1,320,481	1,251,163
ONGIASSII 16d	307,024	529,646	538,404
TOTAL	41,502,889	31,280,617	29,050,364
REED Break (a) Break	6 054 045	6 221 972	7 607 603
BEEF Fresh: (a) Bone in (b) Boneless	6,054,847	6,221,832 142,026	7,607,681 191,856
Frozen: (a) Bone in	7,032,729	2,949,173	4,480,409
(b) Boneless	3,648,852	3,838,162	4,409,060
Cured and In Cure	434,905	370,172	399,914
TOTAL	17,270,931	13,521,365	17,088,920
VEAL Fresh: (a) Bone in	532,061	653,418	589,906
(b) Boneless	28,817	12,337	9,692
Frozen: (a) Bone in	391,783	601,020	1,302,538
(b) Boneless	366,331	686,889	1,037,158
TOTAL	1,318,992	1,953,664	2,939,294
MUTTON AND LAMB (a) Fresh	408,056	264,356	417,477.
(b) Frozen	3,321,857	3,018,441	3,837,803
TOTAL .	3,729,913	3,282,797	4,255,280
N.B. In addition to the above f	igures there	were stocks of Impo	rted Pork of 35,000


N.B. In addition to the above figures there were stocks of Imported Pork of 35,000 lb. and of Imported Mutton and Lamb of 51,000 lb.



With Comparative Holdings at March 1, 1938 and February 1, 1939.

COMMODITY	March 1, 1938	MARCH 1, 1939 PRELIMINARY	February 1, 1939 Revised
PORK	lb.	lb.	lb.
FRESH (Not Frozen)	188,827	186,249	127,329
FRESH (Frozen)	514,914	447,869	489,365
Hams: (a) 20/down	176,014	192,716	225,669
(b) 20/up  Backs:(a) Export Rib	15,613 (x)	(x)	(x) (x)
(b) Boneless Skinless	(x)	(x) (x)	(x)
(c) Heavy Rough Rib			-
(d) Loins	23, 177	3,249	(x)
Bellies: (a) 16/down	85,114	98,117	88,749
(b) 16/up	-	-	-
Shoulders: (a) Export (b) Domestic	9,346	0 006	(x) 14,867
Boston Butts	82,392	8,806 44,781	49,412
Picnics	49,406	4,765	(x)
Tenderloins	2,721	-	(x)
Spare Ribs	-		-
Fancy Meats	38,192	19,454	19,475
Carcasses and Cuts:			
(a) Sows, L.Clear.Mids.	5,745	(x)	(x)
(b) Hogs, Wilts. & Cumbs.	5,810	10,743	9,593
Unclassified	10,095	28,674	29,198
CURED AND IN CURE	643,199	511,977	446,243
Hams: (a) 20/down	233,788	149,879	116,682
(b) 20/up	(x)	(x)	_
Backs: (a) Domestic	6,089	5,932	8,412
(b) Export	(x)	-	(x)
Bellies: 16/down	96,244	108,651	87,266
Shoulders	15,370	10,567	11,814
Butts Picnics	16,592	21,270	20,334
Sides: (a) Dry Salt Meats	(x)	19,428 (x)	(x)
(b) Wilts. Cumbs. & F. Ends	39,814	18,113	(x)
Barrelled	147,930	159,456	156,110
Unclassified	53,442	16,202	17,392
TOTAL	1,346,940	1,146,095	1,062,937
BEEF Fresh: (a) Bone in	207,712	167,249	185,314
(b) Boneless	10,699	6,188	6,053
Frozen: (a) Bone in	80,993	94,946	112,758
(b) Boneless	25,562	33,646	54,405
Cured and In Cure	25,838	16,084	24,865
TOTAL	559,804	318,113	383,395
VEAL Fresh: (a) Bone in	9,296	6,145	7,134
(b) Boneless	158	110	75
Frozen: (a) Bone in	1,555	14,319	22,748
(b) Boneless	26,994	107,992	134,449
TOTAL	38,003	128,566	164,406
MUTTON AND LAMB (a) Fresh (b) Frozen	185,839 215,471	2,522 480,209	3,136 644,185
	401,310	482,731	647,321
TOTAL	101,010	102,101	047,021

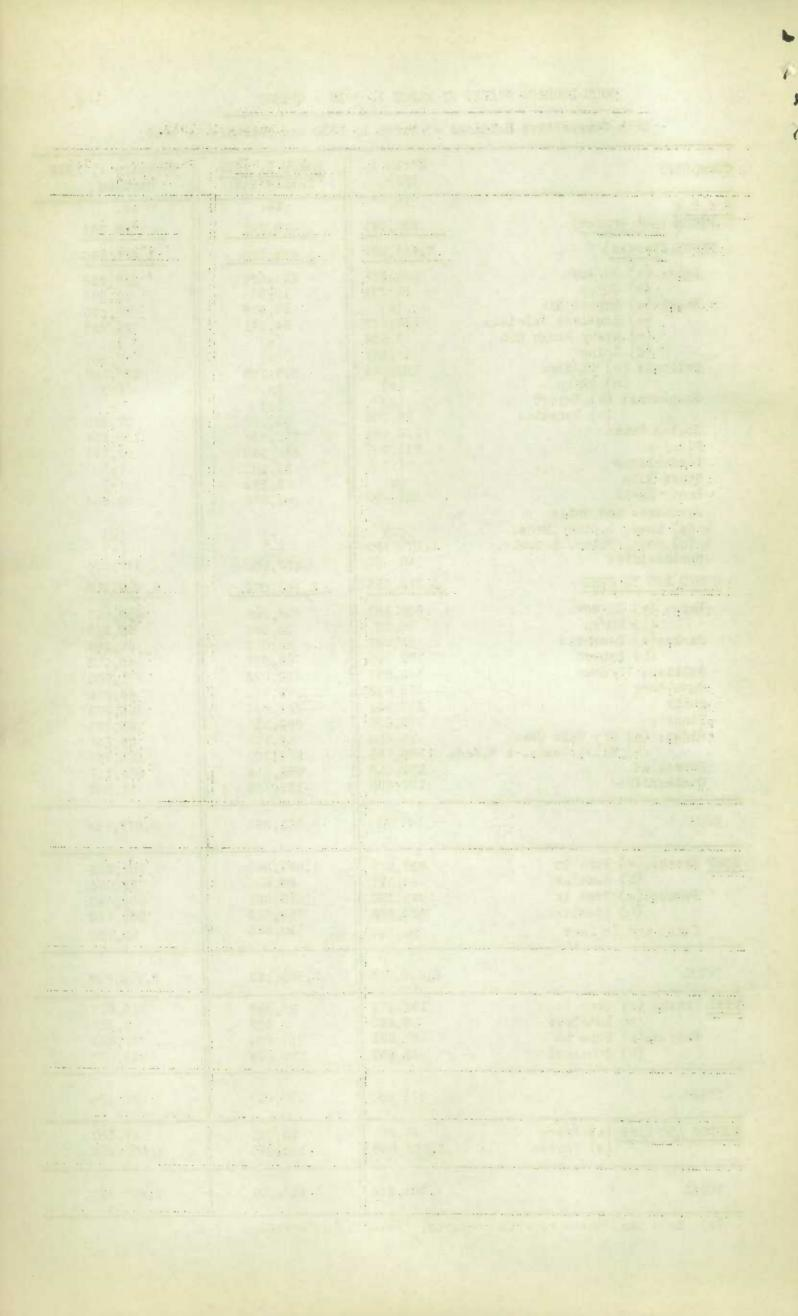
<sup>(</sup>x) Less than three reports received, included in Total.



With Comparative Holdings at March 1, 1938 and February 1, 1939.


COMMODITY	March 1, 1938	MARCH 1, 1939 PRELIMINARY	February 1, 1939 Revised
PORK	1ъ.	lb.	1b.
FRESH (Not Frozen)	500,241	702,341	755,104
FRESH (Frozen)	3,744,957	1,695,970	1,425,266
Hams: (a) 20/down	654,492	264,586	213,558
(b) 20/up	59,281	10,651	17,208
Backs: (a) Export Rib	(x)	38,475	80,183
(b) Boneless Skinless (c) Heavy Rough Rib	39,277	54,141	24,757
(d) Loins	8,644	(x) (x)	(x) 3,502
Bellies: (a) 16/down	510,123	369,255	287,867
(b) 16/up	(x)	(x)	(x)
Shoulders: (a) Export	(x)	(x)	-
(b) Domestic	26,168	63,027	27,466
Boston Butts Picnics	156,441	112,761	135,827 92,272
Tenderloins	(x)	220,339	(x)
Spare Ribs	(x)	3,569	(x)
Fancy Meats	164,959	41,272	23,303
Carcasses and Cuts:			
(a) Sows, L.Clear.Mids.	(x)	(x)	(x)
(b) Hogs, Wilts. & Cumbs.	1,175,445	(x)	(x)
Unclassified	586,952	427,900	447,203
CURED AND IN CURE	3,316,618	3,147,074	2,497,419
Hams: (a) 20/down	866,153	606,926	438,846
(b) 20/up	76,351	50,867	63,530
Backs:(a) Domestic	61,927	54,094	68,288
(b) Export	197,249	86,677	145,003
Bellies: 16/down Shoulders	356,046	430,073	371,900 43,216
Butts	287,941	22, <b>7</b> 79 257,447	165,578
Picnics	393,630	593,917	436,770
Sides: (a) Dry Salt Meats	15,456	46,275	29,348
(b) Wilts. Cumbs. & F. Ends		206,180	113,767
Barrelled	570,418	668,443	590,112
Unclassified	137,390	123,396	31,061
TOTAL	7,561,816	5,545,385	4,677,789
EEEF Fresh: (a) Bone in	937,679	1,096,892	1,398,974
(b) Boneless	24,191	89,604	11,014
Frozen: (a) Bone in	965,166	612,031	904,440
(b) Boneless	428,284	751,243 110,385	982,440
Cured and In Cure	94,305	110,000	99,760
TOTAL	2,449,625	2,660,155	3,396,628
YEAL Fresh: (a) Bone in	132,466	87,867	116,677
(b) Boneless	15,450	3,402	1,317
Frozen:(a) Bone in (b) Boneless	121,831	277,294 120,674	737,338
(n) polietess	41,000	120,014	550,000
TOTAL	311,603	489,237	1,080,334
MUTTON AND LAMB (a) Fresh	40,299	18,041	37,430
(b) Frozen	1,167,545	1,140,653	1,400,523
TOTAL	1,207,844	1,158,694	1,437,953

<sup>(</sup>x) Less than three reports received, included in Total.



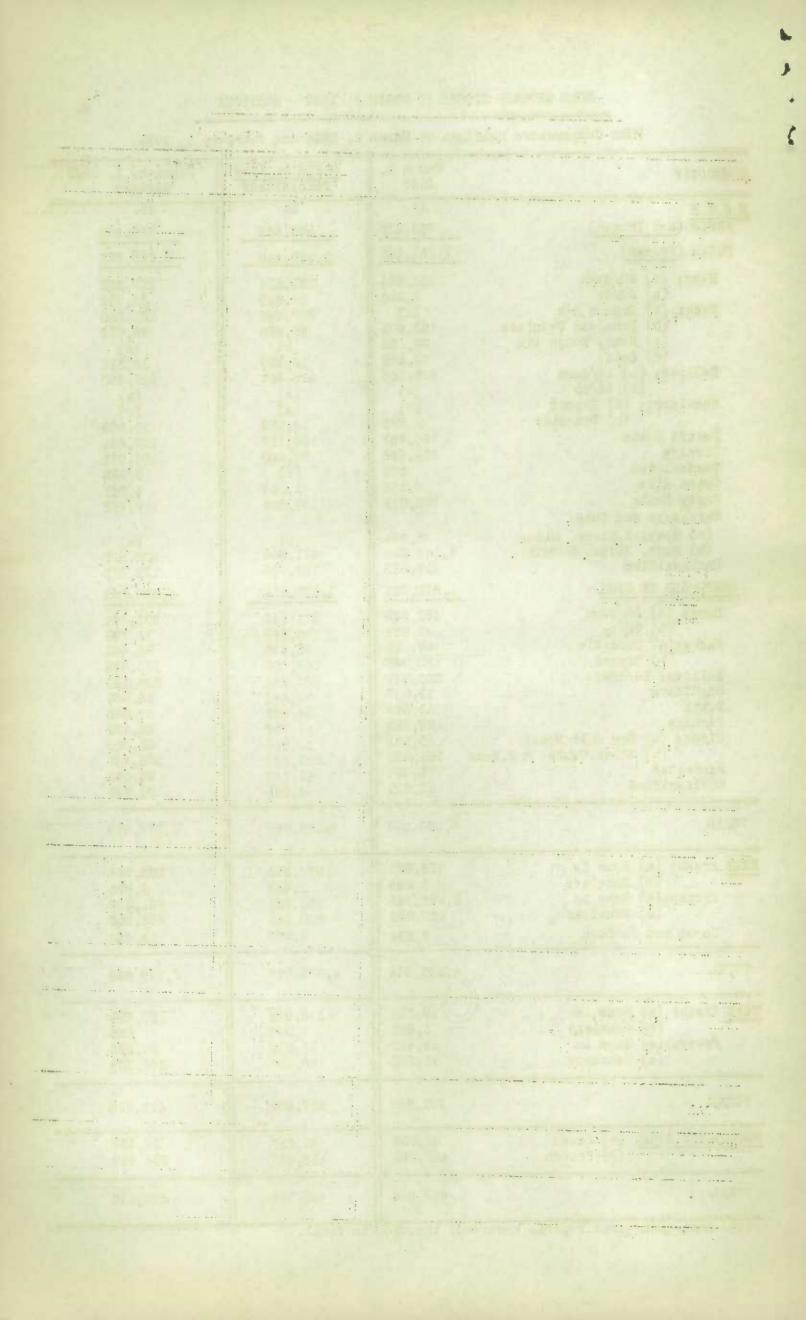
With Comparative Holdings at March 1, 1938 and February 1, 1939.

DOMMODITY   March 1, 1938   Pebruary 1, 1939   Pe						
FRESH (Prozen)	COMMODITY	March 1,	MARCH 1, 1939 PRELIMINARY	February 1, 1939 Revised		
FRESH (Frozen)	PORK	lò.	lb.	lb.		
Hams: (a) 20/down		1,669,011	1,786,354	1,499,962		
Hams: (a) 20/down	FRESH (Frozen)	6,787.912	2,985,097	2.686.701		
Backs; (a) Export Rib   252, 735   12,055   9,514			distance with the state of the distance of the state of t			
(b) Boneloss Skinless (c) Heavy Rough Rib (25,438 d) (d) Loins 598 (d) Loins 598 (e) 1,000 8ellies: (a) 16/dwm 1,383,982 671,530 688,163 (b) 16/dw 85,203 86,404 77,775 8645 (b) L6/dw 85,203 86,404 77,775 8645 777,	(b) 20/up	103,655	56,812	26,156		
(c) Heavy Rough Rib (d) Loins 598						
Bellies: (a) 16/down			390,322	-		
(a) Lexport 78,645 (b) Domestic 46,319 3,120 3,175  Boston Butts 573,007 215,888 177,147 Picnics 312,774 103,755 71,695 Tenderloins 14,500 31,686 46,020 Spare Ribs 36,309 9,000 17,495 Fancy Meats 292,088 118,716 108,193 Carcasses and Cuts: (a) Sows, L.Clear, Mids. 62,941 46,615 19,799 162,578 Unclassified 536,023 323,319 276,241  CURED AND IN CURE 6,885,005 5,707,413 5,032,170  Hams: (a) 20/down 1,211,440 1,271,304 1,216,369 (b) 20/up 96,913 70,445 30,370 Backs: (a) Domestic 313,588 282,683 315,063 (b) Export 167,716 183,152 131,661 Bellies: 16/down 992,971 1,083,522 942,849 Shoulders 81,281 57,133 25,271 Butts 277,381 246,667 161,665 103,984 127,346 (b) Witts.Cumbs. & F.Ends J.803,624 1,521,985 1,145,503 Earrelled 214,334 191,509 281,982  TOTAL 14,841,928 10,478,864 9,218,833  DEEF Fresh: (a) Bone in 984,122 353,791 1,414,992 261,982  TOTAL 5,287,211 4,786,861 6,196,484  VEAL Presh: (a) Bone in 64,247 56,988 158,198 262,693 158,193 (b) Boneless 9,813 5,968 5,517 (c) Boneless 9			1,000	NA-		
Shoulders: (a) Export (b) Domestic (c) Domestic (d) 3.9 (a) 3.120 (b) Tricks (d) 177,147 (b) Export (d) 177,145 (d) 177,146 (d) 177,147 (d)						
(b) Domestic   46,319   3,120   15,755   17,147   19inios   573,007   15,888   177,147   103,735   17,1695   17,167   103,735   17,1695   17,1695   103,735   17,1695   103,735   17,1695   103,735   17,1695   103,735   17,1695   103,735   17,1695   103,735   17,1695   103,735   17,1695   103,735   116,716   108,193   108,19			a de la companya de l	-		
Pionics	(b) Domestic	46,31.9				
Tenderloins 14,500 31,686 46,020 Spare Ribs 38,309 9,000 17,485 Pancy Meats 292,088 118,716 108,193 Carcasses and Cuts: (a) Sows, L.Clear. Mids. 82,941 46,615 19,789 (b) Hogs, Wilts. & Cumbs. 1,171,395 91,790 162,578 Unclassified 536,023 323,319 276,241 CURED AND IN CURE 6,385,005 5,707,413 5,032,170 Hams: (a) 20/down 1,211,440 1,271,304 1,216,369 (b) 20/up 96,913 70,445 30,370 Backs: (a) Domestic 313,588 282,653 315,063 (b) Export 167,716 185,132 131,651 Bellies: 16/down 992,971 1,083,522 942,849 Shoulders 81,261 57,148 25,271 Butts 277,381 246,667 161,665 Picnics 336,604 283,246 243,911 Sides: (a) Dry Salt Meats 96,886 (b) Wilts, Cumbs. & F.Ends 1,803,624 1,521,985 1,143,603 Prozented Total 48,41,928 10,478,664 9,218,833 BEEF Fresh: (a) Bone in 3,007,992 2,848,567 3,561,531 (b) Boneless 41,485 38,450 163,603 Frozen: (a) Bone in 984,122 353,791 810,675 (b) Boneless 964,273 1,320,447 1,414,992 244,783 Cured and In Cure 289,389 225,596 245,763     TOTAL 5,287,211 4,786,851 6,196,484    VEAL Fresh: (a) Bone in 158,894 162,063 131,679 (b) Boneless 9,813 5,566 5,917 184,992 245,783     TOTAL 421,439 383,148 508,397     MUTTON AND LAMB (a) Fresh 105,620 104,046 135,888     MUTTON AND LAMB (a) Fresh 1,773,781 727,078 925,393						
Spare Ribs						
Carcasses and Cuts: (a) Sows, L.Clear, Mids. (b) Hogs, Wilts. & Cumbs, 1,171,305 Unclassified 536,023 323,319 276,241  CURED AND IN CURE 6,385,005 5,707,413 5,032,170  Hams: (a) 20/down 1,211,440 1,271,304 1,216,369 (b) 20/up 96,913 70,445 30,370  Backs:(a) Domestic 313,588 282,653 315,063 (b) Export 167,716 183,132 131,651 Bellies: 16/down 992,971 1,083,522 942,849 Shoulders 81,261 57,143 25,271 Butts 277,381 245,667 161,665 Picnics 336,604 283,246 243,911 Sides: (a) Dry Salt Meats 96,856 103,984 127,346 (b) Witts.Cumbs. & F.Ends 1,803,624 1,521,995 1,143,503 Barrelled 214,334 191,509 281,962  TOTAL 14,841,928 10,478,864 9,218,833  BEEF Fresh: (a) Bone in 3,007,992 2,848,567 3,561,531 (b) Boneless 964,273 225,596 245,783  TOTAL 5,287,211 4,786,851 6,196,484  VEAL Fresh: (a) Bone in 158,894 162,063 131,679 (b) Boneless 9,813 5,915 5,916 5,917 Frozen: (a) Bone in 64,247 56,998 88,693 158,129  TOTAL 421,439 363,148 508,397  MUTTON AND LAME (a) Fresh 105,620 104,046 135,888 727,078 925,393		38,309		17,485		
(a) Sows, L.clear, Mids.		292,088	118,716	108,193		
(b) Hogs, Wilts. & Cumbs. 1,171,385		82,941	46.615	19.789		
CURED AND IN CURE  (a) 20/down (b) 20/up (c) 20/up (c) 96,913 (d) 20/up (d) 96,913 (d) 20/up (e) 96,913 (e) 20/up (e) 96,913 (f) 70,445 (f) 30,370 (f) 8acks:(a) Domestic (g) 313,588 (g) Bryort (g) 167,716 (g) 183,152 (g) 131,651 (g) 183,152 (g) 131,651 (g) 183,152 (g) 131,651 (g) 183,152 (g) 131,651 (g) 183,152 (g) 183,152 (g) 183,652 (g) 1942,849 (g) 1942,849 (g) 1942,849 (g) 1942,849 (g) 1942,849 (g) 1942,849 (g) 1942,845 (g) 19		1,171,385				
Hams: (a) 20/down	Unclassified	536,023	323,319	276,241		
(b) 20/up 96,913 Backs:(a) Domestic 313,588 (b) Export 167,716 Bellies: 16/down 992,971 Shoulders 81,261 String 15/down 992,971 Butts 277,381 Sides: (a) Dry Salt Meats 96,856 Picnics 36,604 Sides: (a) Dry Salt Meats 96,856 (b) Wilts.Cumbs. & F.Ends 1,803,624 Berrelled 792,317 Unclassified 214,334  BEEF Fresh: (a) Bone in 984,122 (b) Boneless 41,485 Frozen: (a) Bone in 984,122 Cured and In Cure 289,339  TOTAL 5,287,211  VEAL Fresh: (a) Bone in 158,894 (b) Boneless 9,813 Frozen: (a) Bone in 64,247 Frozen		6,385,005				
Backs:(a) Domestic (b) Export 167,716 183,132 131,651 184,132 142,849 184,849						
(b) Export 167,716 Bellies: 16/down 992,971 Shoulders 81,261 Shoulders 82,77,381 Pichics 277,381 Pichics 336,604 Sides: (a) Dry Salt Meats 96,856 (b) Wilts.Cumbs. & F.Ends 1,803,624 Earrelled 792,317 Unclassified 214,334  EEEF Fresh: (a) Bone in 3,007,992 (b) Boneless 41,485 Frozen: (a) Bone in 984,122 Cured and In Cure 289,339  TOTAL 5,287,211  VEAL Fresh: (a) Bone in 158,894 (b) Boneless 9,813 Frozen: (a) Bone in 64,247 (b) Boneless 9,813 (b) Boneless 9,813 Frozen: (a) Bone in 64,247 (b) Boneless 9,813 Frozen: (a) Bone in 64,247 (b) Boneless 9,813 Frozen: (a) Bone in 64,247 (b) Boneless 9,813 (b) Boneless 9,813 Frozen: (a) Bone in 64,247 (b) Boneless 9,813 (b) Boneless 188,485 (c) Boneless 9,813 (d) Boneless 9,813 (e) Boneless 9,813 (f) Boneless 9,813 (h)						
Bellies: 16/down 992,971 1,083,522 942,849 Shoulders 81,261 57,143 25,271 Butts 277,381 245,667 161,665 Picnics 336,604 283,246 243,911 Sides: (a) Dry Salt Meats 96,865 (b) Wilts.Cumbs. & F.Ends 1,803,624 1,521,985 1,143,503 412,210 Unclassified 214,334 191,509 281,962 100,478,864 9,218,833 100,478,864 100,478,864 9,218,833 100,478,864 100,478,864 9,218,833 100,478,864 10						
Butts			1,083,522	942,849		
Picnics       336,604       283,246       243,911         Sides: (a) Dry Salt Meats       96,856       103,984       127,346         (b) Wilts.Cumbs. & F.Ends 1,803,624       1,521,985       1,143,503         Barrelled       792,317       412,823       412,210         Unclassified       214,334       191,509       281,962     TOTAL  14,841,928  10,478,864  9,218,833  BEEF Fresh: (a) Bone in						
Sides: (a) Dry Salt Meats						
### Barrelled Unclassified ### 214,334 ## 12,823 ## 12,210 281,962 ### 214,334 ## 191,509 ## 281,962 ### 214,334 ## 191,509 ## 281,962 ### 214,334 ## 191,509 ## 281,962 ### 218,833 ### 218,333 ### 2	Sides: (a) Dry Salt Meats	96,856				
Unclassified         214,334         191,509         281,962           TOTAL         14,841,928         10,478,864         9,218,833           BEEF Fresh: (a) Bone in (b) Boneless (b) Boneless (c) Bone						
TOTAL 14,841,928 10,478,864 9,218,833  BEEF Fresh: (a) Bone in 3,007,992 2,848,567 3,561,531 163,603 Frozen: (a) Bone in 984,122 353,791 810,575 (b) Boneless 964,273 1,320,447 1,414,992 Cured and In Cure 289,339 225,596 245,783  TOTAL 5,287,211 4,786,851 6,196,484  VEAL Fresh: (a) Bone in 158,894 162,063 131,679 (b) Boneless 9,813 5,958 5,817 Frozen: (a) Bone in 64,247 56,998 88,693 (b) Boneless 188,485 158,129 282,198  TOTAL 421,439 383,148 508,387  MUTTON AND LAMB (a) Fresh 105,620 104,046 135,888 925,393						
BEEF       Fresh: (a) Bone in (b) Boneless       3,007,992 41,485 38,450       2,848,567 38,450       3,561,531 163,603         Frozen: (a) Bone in 984,122 (b) Boneless 964,273 1,320,447 1,414,992 225,596       2,353,791 225,596       1,414,992 245,763         Cured and In Cure 289,339 225,596 245,763       225,596 245,763         TOTAL 5,287,211 4,786,851 6,196,484       6,196,484         VEAL Fresh: (a) Bone in (b) Boneless 9,813 5,958 5,817 56,998 88,693 (b) Boneless 188,485 158,129 282,198       5,817 56,998 88,693 282,198         TOTAL 421,439 383,148 508,337       508,337         MUTTON AND LAMB (a) Fresh (b) Frozen 1,173,781 727,078 925,393       104,046 135,888 925,393						
(b) Boneless 41,485 38,450 163,603 Frozen: (a) Bone in 984,122 (b) Boneless 964,273 1,320,447 1,414,992 245,783  TOTAL 5,287,211 4,786,851 6,196,484  VEAL Fresh: (a) Bone in 158,894 5,958 5,817 (b) Boneless 9,813 5,958 5,817 Frozen: (a) Bone in 64,247 56,998 88,693 (b) Boneless 188,485 158,129 282,198  TOTAL 421,439 383,148 508,387	TOTAL	14,841,928	10,478,864	9,218,833		
(b) Boneless 41,485 38,450 163,603 Frozen: (a) Bone in 984,122 (b) Boneless 964,273 1,320,447 1,414,992 245,783  TOTAL 5,287,211 4,786,851 6,196,484  VEAL Fresh: (a) Bone in 158,894 5,958 5,817 (b) Boneless 9,813 5,958 5,817 Frozen: (a) Bone in 64,247 56,998 88,693 (b) Boneless 188,485 158,129 282,198  TOTAL 421,439 383,148 508,387	BEEF Fresh: (a) Bone in	3,007,992	2,848,567	3,561,531		
(b) Boneless       964,273       1,320,447       1,414,992         Cured and In Cure       289,339       225,596       245,783         TOTAL       5,287,211       4,786,851       6,196,484         VEAL Fresh: (a) Bone in (b) Boneless (a) Boneless (b) Boneless (b) Boneless (b) Boneless (c) Bonele	(b) Boneless	41,485	38,450	163,603		
Cured and In Cure       289,339       225,596       245,783         TOTAL       5,287,211       4,786,851       6,196,484         VEAL Fresh: (a) Bone in (b) Boneless (b) Boneless (b) Boneless (b) Boneless (b) Boneless (c) Boneless						
VEAL Fresh: (a) Bone in (b) Boneless (c) Boneless (c						
(b) Boneless 9,813 5,958 5,817 Frozen: (a) Bone in 64,247 56,998 88,693 (b) Boneless 188,485 158,129 282,198  TOTAL 421,439 383,148 508,337  MUTTON AND LAMB (a) Fresh 105,620 104,046 135,888 925,393	TOTAL	5,287,211	4,786,851	6,196,484		
(b) Boneless 9,813 5,958 5,817 Frozen: (a) Bone in 64,247 56,998 88,693 (b) Boneless 188,485 158,129 282,198  TOTAL 421,439 383,148 508,387  MUTTON AND LAMB (a) Fresh 105,620 104,046 135,888 925,393			162,063			
(b) Boneless 188,485 158,129 282,198  TOTAL 421,439 383,148 508,387  MUTTON AND LAMB (a) Fresh 105,620 104,046 135,888 925,393			5,958			
TOTAL 421,439 383,148 508,387  MUTTON AND LAMB (a) Fresh 105,620 104,046 135,888 925,393 925,393						
(b) Frozen 1,173,781 727,078 925,393	TOTAL		A PROPERTY OF THE PARTY OF THE			
(b) Frozen 1,173,781 727,078 925,393	MUTTON AND LAMB (a) Fresh	105,620	104,046	135.888		
TOTAL 1,279,401 831,124 1,061,281						
	TOTAL	1,279,401	831,124	1,061,281		



With Comparative Holdings at March 1, 1938 and February 1, 1939.

COMMODITY	March 1, 1938	MARCH 1, 1939 PRELIMINARY	February 1, 1939 Revised
PORK	lb.	lb.	lb.
FRESH (Not Frozen)	738,316	508,549	562,832
FRESH (Frozen)	2,731,195	1,989.326	2,155,624
Hams: (a) 20/down	165,564	235,414	227,353
(b) 20/up	5,250	19,425	33,812
Backs: (a) Export Rib	(x)	227,466	291,540
(b) Boneless Skinless	133,801	60,520	65,730
(c) Heavy Rough Rib	22, 532	(x)	(x)
(d) Loins	13,999	12,139	18,312
Bellies: (a) 16/down	339,503	415,457	327,480
(b) 16/up	(x)	(x)	(x)
Shoulders: (a) Export (b) Domestic	(x) 9,593	(x) 8,859	(x) 10,960
Boston Butts	196,467	136,112	117,654
Picnics	219,633	67,650	101,911
Tenderloins	874	(x)	9,985
Spare Ribs	6,146	1,043	4,061
Fancy Meats	198,811	101,644	116,762
Carcasses and Cuts:			- THEN PHILE
(a) Sows, L.Clear. Mids.	33,864	(x)	(x) ·
(b) Hogs, Wilts. & Cumbs.	1,142,090	471,349	606,886
Unclassified	215,623	199,332	176,848
CURED AND IN CURE	1,613,911	1,670,214	1,556,363
Hams: (a) 20/down	486,835	371,213	396,454
(b) 20/up	25,908	35,265	12,776
Backs:(a) Domestic	58,196	36,439	65,434
(b) Export	123,966	162,000	125,832
Bellies: 16/down	308,337	301,484	336,199
Shoulders	19,003	12,444	18,968
Butts Picnics	46,598	34, 383	36,685 58,430
Sides: (a) Dry Salt Meats	45,131	67,707 50,516	61,070
(b) Wilts. Cumbs. & F. Ends		513,127	335,730
Barrelled	71,054	41,228	34,046
Unclassified	43,610	44,408	74,739
TOTAL	5,083,422	4,168,089	4,274,819
BEEF Fresh: (a) Bone in	715,625	833,815	808,764
(b) Boneless	3,256	2,422	2,873
Frozen: (a) Bone in	2,483,743	552,801	921,295
(b) Boneless	922,988	660,312	853,158
Cured and In Cure	9,934	4,565	13,748
TOTAL	4,135,546	2,053,915	2,599,838
VEAL Fresh: (a) Bone in	89,368	174,925	120,754
(b) Boneless	1,685	1,078	928
Frozen: (a) Bone in	28,472	23,012	38,596
(b) Boneless	72,320	188,391	267,308
TOTAL	191,845	387,406	427,586
MUTTON AND LAMB (a) Fresh	22,602	32,287	34,467
(b) Frozen	433,953	413,048	535,649
	4.7.0		
TOTAL	456,555	445,335	570,116
(x) Less than three reports receiv	ed, include	d in Total.	




1

With Comparative Holdings at March 1, 1938 and February 1, 1939.

COMMODITY	March 1, 1938	MARCH 1, 1939 PRELIMINARY	February 1, 1939 Revised
PORK	lb.	lb.	lb.
FRESH (Not Frozen)	161,599	228,678	203,836
FRESH (Frozen)	1,393,839	1.398.043	1,353,803
Hams: (a) 20/down	148,145	131,340	99,667
(b) 20/up	54,170	33,726	51,894
Backs:(a) Export Rib	(x)	114,318	87,991
(b) Boneless Skinless (c) Heavy Rough Rib	45,087 (x)	48,450	54,550 (x)
(d) Loins	9,855	(x) (x)	(x)
Bellies: (a) 16/down	337,632	273,392	201,272
(b) 16/up	19,460	17,333	29,844
Shoulders: (a) Export (b) Domestic	(x) (x)	(x)	4,033 (x)
Boston Butts	71,990	(x) 54,160	68,508
Picnics	68,093	32,905	60,804
Tenderloins	8,997	7,770	7,887
Spare Ribs Fancy Meats	4,280	4,396	19,228 61,788
Carcasses and Cuts:	170,200	43,793	01,700
(a) Sows, L.Clear. Mids.	14,432	(x)	24,003
(b) Hogs, Wilts. & Cumbs.	(x)	440,749	442,383
Unclassified	128,931	131,870	99,546
CURED AND IN CURE	839,333	634,648	610,350
Hams: (a) 20/down	172,151	161,235	175,096
(b) 20/up	19,782	10,588	12,710
Backs:(a) Domestic	24,671	16,286	15,468
(b) Export	21,500	35,991	8,278
Bellies: 16/down Shoulders	76,464 6,023	83,301 558	82,327 718
Butts	17,140	14,825	8,705
Picnics	108,425	8,577	7,876
Sides: (a) Dry Salt Meats	37,019	29,697	25,588
(b) Wilts. Cumbs. & F. Ends	338,372	250,681	233,799
Barrelled Unclassified	3,146	7,561 15,348	24,858 14,927
	2,394,771	2,261,369	2,167,989
TOTAL	2,094,111	2,201,309	2,107,303
EEF Fresh: (a) Bone in	204,570	225,642	286,319
(b) Boneless	12,983	1,385	1,624
Frozen: (a) Bone in (b) Boneless	518,640 566,682	247,383 259,595	474,678 297,821
Cured and In Cure	2,247	1,245	836
TOTAL	1,305,122	735,250	1,061,278
EAL Fresh: (a) Bone in	21,854	39,824	70,590
(b) Boneless	206	-	321
Frozen: (a) Bone in	48,366	27,361	84,231
(b) Boneless	17,667	38,587	41,815
TOTAL	88,093	105,772	196,957
UTTON AND LAMB (a) Fresh	5,403	11,786	9,175
(b) Frozen	96,153	67,235	117,424
TOTAL	101,556	79,021	126,599


<sup>(</sup>x) Less than three reports received, included in Total.



With Comparative Holdings at March 1, 1938 and February 1, 1939.

with Comparative holdings at march 1, 1958 and February 1, 1959.				
COMMODITY	March 1, 1938	MARCH 1, 1939 PRELIMINARY	February 1, 1939 Revised	
PORK	1b.	lb.	lb.	
FRESH (Not Frozen)	754,392	562,402	644,989	
FRESH (Frozen)	4,804,764	3,035,014	2,870,161	
Hams: (a) 20/down	683,955	318,700	285,978	
(b) 20/up Backs:(a) Export Rib	28,932	50,733	31,134	
(b) Boneless Skinless	184,059 208,341	313,063 58,437	278,401 57,072	
(c) Heavy Rough Rib	65,947	(x)	3,969	
(d) Loins	57,192	26,643	29,763	
Bellies: (a) 16/down	1,270,635	706,246	561,279	
(b) 16/up	7,995	10,317	(x)	
Shoulders (a) Export	1,535	(x)	(x)	
(b) Domestic Boston Butts	36,029 390,222	5,864	(x) 97,688	
Picnics	242,748	105,255 192,553	182,871	
Tenderloins	40,140	26,350	18,785	
Spare Ribs	80,310	13,171	39,955	
Fancy Meats	329,157	154,887	199,785	
Carcasses and Cuts:				
(a) Sows, L.Clear. Mids.	28,143	(x)	30,827	
(b) Hogs, Wilts. & Cumbs.	809,186	838,038	875,650	
Unclassified	340,038	192,521	169,979	
CURED AND IN CURE	3,269,249	2,502,350	2,631,048	
Hams: (a) 20/down	949,879	652,190	690,464	
(b) 20/up	58,698	33,137	33,655	
Backs:(a) Domestic	56,864	117,274	111,576	
(b) Export Bellies: 16/down	192,819 409,323	129,718	127,154 450,331	
Shoulders	59,027	436,895 7,483	26,042	
Butts	114,003	95,798	70,687	
Picnics	312,747	71,909	66,186	
Sides: (a) Dry Salt Meats	61,783	67,724	94,579	
(b) Wilts. Cumbs. &F. Ends	957,922	746,140	840,000	
Barrelled	5,576	28,580	29,535	
Unclassified	90,608	115,502	90,839	
TOTAL	8,828,405	6,099,766	6,146,198	
BEEF Fresh: (a) Bone in	509,463	562,362	555,710	
(b) Boneless	524	1,908	2,036	
Frozen: (a) Bone in	685,914	156,854	262,673	
(b) Boneless	420,998	425,629	412,745	
Cured and In Cure	4,948	3,490	5,514	
TOTAL	1,621,847	1,150,243	1,238,678	
VEAL Fresh: (a) Bone in	78,130	139,152	96,204	
(b) Boneless Frozen:(a) Bone in	50,140	1,578 80,020	1,160 158,362	
(b) Boneless	15,434	72,170	84,319	
(0) 20101000	203201	The same of the sa	02,020	
TOTAL	144,294	292,920	340,045	
MUTTON AND LAMB (a) Fresh	20,652	29,479	29,442	
(b) Frozen	114,175	49,842	56,365	
TOTAL	134,827	79,321	85,807	
(-) Inc. then three moneyte receive	Lobulari b	Today of the Control		


<sup>(</sup>x) Less than three reports received included in Total.



With Comparative Holdings at March 1, 1938 and February 1, 1939.

	The second secon	The second secon	
COMMODITY	March 1, 1938	MARCH 1, 1939 PRELIMINARY	February 1, 1939 Revised
PORK	lb.	1b.	lb.
FRESH (Not Frozen)	209,195	217,375	305,175
FRESH (Frozen)	608,539	541,040	421,925
	The state of the s		The state of the s
Hams: (a) 20/down (b) 20/up	281,954 (x)	275,186	182,085
Backs: (a) Export Rib	(X)		(x)
(b) Boneless Skinless	22,141	24,150	23,621
(c) Heavy Rough Rib	(x)	(x)	(x)
(d) Loins	1,895	2,690	3,371
Bellies: (a) 16/down	155, 795	128,128	100,463
(b) 16/up	-	(x)	(x)
Shoulders: (a) Export	(-)	F 470	0 170
(b) Domestic Boston Butts	(x) (x)	5,472 24,911	2,132 (x)
Picnics		(x)	(x)
Tenderloins	5,043	3,125	2,393
Spare Ribs	9,179	7,268	3,270
Fancy Meat's	13,297	8,331	9,842
Carcasses and Cuts:			
(a) Sows, L.Clear. Mids.	(x)	(x)	8,267
(b) Hogs, Wilts & Cumbs.	(x)	3,052	2,197
Unclassifie	55,101	40,506	27,618
CURED AND IN CURE	627,873	822,634	774,699
Hams: (a) 2C/down	235.693	302,804	274,600
(b) 20/up	(%)	200	. 670
Backs:(a) Domestic	80,233	124,733	120,749
(b) Export	(x)	-	**
Bellies: 16/down	184,150	249,905	228,469
Shoulders	15,807	11,733	12,248
Butts	55,079	59,980	62,232
Pionics	29,180	35,002	30,110
Sides: (a) Dry Salt Meats (b) Wilts.Cumbs.& F. Ends	5,114 (x)	11,732	13,591
Barrelled .	(x)	874 2,390	4,292
Unclassified	13,300	23,281	27,484
	manuscraphicis (Chibis) in Bellevin som agend to deliver		
COTAL	1,445,607	1,581,049	1,501,799
EEF Fresh: (a) Bone in	471,806	487,305	811,069
(b) Boneless	6,460	2,069	4,653
Frozen: (a) Bone in	1,314,151	931,367	993,990
(b) Boneless	320,065 8,294	387,290 8,807	393,499
Cured and In Cure	0,634	0,007	9,408
COTAL	2,120,776	1,816,838	2,212,619
EAL Fresh: (a) Bone in	42, 053	43,442	46,868
(b) Boneless	915	211	74
Frozen:(a) Bone in	77,172	122,016	172,570
(b) Boneless	3,575	946	2,067
OTAL	123,715	166,615	221,579
UTTON AND LAMP (a) Fresh	27,641	66,195	167,939
(b) Frozen	120,779	140,376	158,264
TOTAL	148,420	206,571	326,203

<sup>(</sup>x) Less than three reports received, included in Total.




# LARD and FANCY MEATS

# STORAGE STOCKS AT MARCH 1, 1939

With Comparative Holdings at March 1, 1938 and February 1, 1939.

LARD	March 1,	MARCH 1, 1939	February 1, 1939
	1938	PRELIMINARY	Revised
	lb.	1b.	lb.
ANADA	2,066,935	2,039,145	2,096,735
Maritimes	33,957	76,119	65,165
Quebec	206,879	209,347	248,145
Ontario	838,484	812,824	783,449
Manitoba	191,034	177,352	223,180
Saskatchewan	221,932	136,786	184,572
llberta	440,546	403,428	341,739
British Columbia	133,573	223,289	250,485
	FANCY ME	ATS	
	Fresh and Fro	ozen	
BEEF			
CANADA	2,282,282	2,202,975	2,197,234
Maritimes	74,165	69,989	94,270
Quebec	496,288	531,378	538,268
Ontario	792,762	755,556	705,813
Manitoba	544,381	325,156	282,814
Saskatchewan	93,883	227,422	238,737
Alberta	204,045	223,758	258,967
British Columbia	76,758	69,716	78,365
VEAL			
CANADA	207,515	146,373	145,033
Maritimes	15,991	14,746	18,203
Quebec	78,933	49,002	64,983
Ontario	45,915	26,124	25,366
Manitoba	11,650	16,140	11,687
Saskatchewan	23,749	7,439	8,411
Alberta	15,535	22,571	5,032
British Columbia	15,742	10,351	11,351
MUTTON AND LAMB			
CANADA	114,162	86,628	88,037
Monitimos	7,024	9.000	10,081
Maritimes Quebec	38,613	0,880	31,979
quebec Ontario	61,722	25,200	11,945
Manitoba	12,763	13,748 22,556	24,043
Saskat chewan	16,004	10,918	7,004
Alberta	8,446	4,303	1,979
British Columbia	14,590	1,023	1,006
No man of a martin way	23,300	2,000	-,-



# AT MARCH 1, 1939.

MEAT

				The second secon
	MONTREAL	TORONTO	WINNIPEG	VANCOUVER*
	lb.	lb. PORK	lb.	lb.
Fresh Frozen Cured and in Cure	597,020 1,338,945 2,426,147	667,081 964,424 2,757,966	507,219 1,988,396 1,667,887	209,876 539,411 786,710
TOTAL	4,362,112	4,389,471	4,163,502	1,535,997
		LARD		
LARD	141,969	812,824	170,532	186,748
		BEEF		
Fresh Frozen Cured and in Cure	1,021,537 1,128,166 107,745	2,371,139 1,082,120 186,445	829,519 1,213,113 4,565	432,151 1,315,721 8,262
TOTAL	2,257,448	3,639,704	2,047,197	1,756,134
		VFA1		
Fresh Frozen	81,229 337,206	111,775 162,084	175,771 211,403	34,798 122,690
TOTAL	418,435	273,859	387,174	157,488
	MULTON AND LAMB			
Fresh Frozen	16,713 1,023,129	86,507 681,409	32,287 412,760	58,757 128,156
TOTAL	1,039,842	767,916	445,047	186,913

<sup>\*</sup> Including New Westminster,



....