

CANADA

DEPARTMENT OF TRADE AND COMMERCE

DOMINION BUREAU OF STATISTICS

AGRICULTURAL BRANCH

Vol. 22

No. 5

COLD STORAGE HOLDINGS

of

MEAT AND LARD

in

CANADA


MAY 1, 1939

Published by Authority of the HON. W.D. EULER. M.P., Minister of Trade and Commerce.

OTTAWA

1939

Price \$1 a year



DEPARTMENT OF TRADE AND COMMERCE DOMINTON BUREAU OF STATISTICS - CANADA AGRICULTURAL BRANCH

(Issued May 10, 1939 at 4 p.m. E.D.T.)

Pominion Statistician: In Charge, Cold Storage Statistics: R. H. Coats, LL.D., F.R.S.C.

J. K. Pinlayson, B.S.A.

COLD STORAGE HOLDINGS OF MEAT AND LARD, MAY 1, 1939

ALL MEAT.

Storage stocks of all meats on May 1, 1939 were 53,158,995 lb. There was a large decrease as compared with the stocks reported on the same day last year when there were 63,623,178 lb., and a small decrease as compared with the stocks at the first of last month when there were 53,373,780 lb.

PORK.

Pork holdings at May 1, 1939 are shown as 36,013,313 lb. This total is divided into three classes as follows: Fresh 4,345,778 lb.; Frozen 15,984,675 lb. and Cured and In Cure 15,682,860 lb. Adding to the total an estimate of 260,000 lb. for firms failing to report on time there is a Grand Total of 36,273,313 lb. In comparison with the stocks reported at the first of the previous month there is an increase of 5.1 per cent being a net "Into-Storage" movement of 1.8 million lb. Last year there was a similar movement of 2,4 million lb.

LARD.

Firms reporting lard gave figures totalling 3,096,421 lb. Combining this figure with an estimate of 51,000 lb. for firms failing to report, a Grand Total of 3,147,421 lb. is shown. A net "Into-Storage" movement of 536 thousand lb. during April is noted while last year there was a similar movement of 547 thousand lb.

BEEF.


The reports of beef stocks record a total of 12,719,557 lb. of which 5,106,779 lb. were Fresh; 4,690,783 lb. were Frezen; 425,507 lb. Cured and In Cure and 2,496,488 lb. Fancy Meats. An estimate for firms failing to report brings the Grand Total to 12,754,557 lb. There was a net "Out-of-Storage" movement of 1.6 million lb. while during the same period last year the net movement was also "Out-of-Storage" being 2.0 million lb. The Grand Total stocks this month are 11.2 per cent less than last month.

VEAL.

Holdings of veal were reported at 2,517,769 lb. of which 1,147,614 lb. were Fresh; 1,165,851 lb. were Frezen and 204,304 lb. were Fancy Meats. With an estimate of 4,000 lb. for firms failing to report on time the Grand Total is 2,521,769 lb. Comparatively, this total figure shows an increase of 352 thousand lb. over that of May 1, 1938. There was a net "Into-Storage" movement of 779 thousand lb. while last year there was a similar movement of 939 thousand lb. The Grand Total Stocks this month are 44.7 per cent greater than last month.

MUTTON AND LAMB.

Storage of mutton and lamb showed a reported total of 1,908,356 lb. of which 162,098 lb. were Fresh; 1,675,836 lb. were Frezen and 70,422 lb. were Fancy Meats. Combining the reported total with an estimate of 4,000 lb. for firms failing to report on time there is a Grand Total of 1,912,356 lb. The net "Out-of-Storage" movement during April amounted to 828 thousand lb. while last year a similar movement amounted to 1.1 million lb. The Grand Total Stocks this month are 30.2 per cent less than last month.



COMMODITY	May 1,	MAY 1, 1939	April 1, 1939
COMMODITI	1938 lb.	PRELIMINARY	Revised
PORK	10.	1b.	lb.
FRESH (Not Frozen)	4,317,660	4,345,778	4,510,680
FRESH (Frozen)	23,217,295	15,984,675	13,442,209
Hams: (a) 20/down (b) 20/up	3,962,219 266,967	2,852,592 477,103	2,418,180
Backs:(a) Export Rib	957,026	1,114,683	152,441 851,763
(b) Boneless Skinless	901,088	887,335	627,264
(c) Heavy Rough Rib (d) Loins	107,165	100,910	57,422
Bellies: (a) 16/down	5,369,529	17,223	58,159 3,256,624
(b) 16/up	150,201	262,541	180,933
Shoulders: (a) Export (b) Domestic	283,483	32,762	40,242
Boston Butts	1,583,170	94,710 724,900	74,922 678,065
Picnics	757,313	647,054	611,967
Tenderloins Spare Ribs	70,958	65,951	63,071
Fancy Meats	1,009,098	74,884	37,817 621,257
Carcasses and Cuts:		711,180	32,507
(a) Sows, L. Clear. Mids. (b) Hogs, Wilts. & Cumbs.	255,233	95,520	97,417
Unclassified	5,217,266 2,017,184	2,235,294 1,859,266	2,000,357
CURED AND IN CURE	16,822,867	15,682,860	16,567,183
Hams: (a) 20/down	4,179,636		3,919,476
(b) 20/up	396,312	3,658,314 341,309	352,668
Backs:(a) Domestic	625,724	729,092	682,132
(b) Export Bellies: 16/down	514,331	444,556	530,077 2,746,832
Shoulders	234,043	2,598,652 157,535	190,106
Butts. Picnics	785,816	762,098	877,681
Sides: (a) Dry Salt Meats	1,117,960	892,027	1,563,178 317,463
(b) Wilts. Cumbs. & F. Ends	3,623,138	498,067 3,469,059	3,440,921
Barrelled Unclassified	1,492,067	1,353,349	1,427,260
	837,779		519,389
Total Stocks Reported Total Stocks Estimated		36,013,313	
GRAND TOTAL	44,357,822	36,273,313	34,520,072
BEEF Fresh: (a) Bone in	5,791,361	4,874,523	6,195,023
(b) Boneless Frozen:(a) Bone in	240,867	232,256	129,584
(b) Boneless	4,067,440 2,192,235	2,152,748 2,538,035	2,573,713 2,839,400
Cured and In Cure	535,689	425,507	376,931
Total Stocks Reported		10,223,069	
Total Stocks Estimated GRAND TOTAL	12,827,592	35,000	19 114 663
VEAL Fresh: (a) Bone in	898,189	10,258,069	12,114,651
(b) Boneless	85,958	1,119,318 28,296	806,835 17,958
Frozen: (a) Bone in	702,010	612,684	327,382
(b) Boneless	220,385	553,167	441,415
Total Stocks Reported Total Stocks Estimated		2,313,465 4,000	
GRAND TOTAL	1,906,542	2,317,465	1,593,590
MUTTON AND LAMB (a) Fresh	132,233	162,098	254,252
(b) Frozen	1,498,985	1,675,836	2,407,919
Total Stocks Reported Total Stocks Estimated		1,837,934	
GRAND TOTAL	1,631,218	4,000 1,841,934	2,662,171
IMPORTED STOCKS (not included Pork	In above)	May 1	April 1
Mutton and Lamb	LEW BIR	48,000 386,000	170,000 297,000
	4		

CALL SALES CONTRACTOR SALES CONTRACTOR OF THE PARTY OF TH

COMMODITY	May 1,	MAY 1, 1939 PRELIMINARY	April 1, 1939 Revised
PORK	lb.	ib.	lb.
FRESH (Not Frozen)	120,018	159,111	203,167
FRESH (Frozen)	757,787	797,190	750,456
Hams: (a) 20/down	248,850	341,199	268,682
(b) 20/up	20,867	(x)	3,873
Backs: (a) Export Rib	12,809	(x)	(x)
(b) Boneless Skinless	31,461	(x)	(x)
(c) Heavy Rough Rib	_	_	-
(d) Loins	9,550	(x)	1,869
Bellies: (a) 16/down (b) 16/up	157,999	228,250	184,125
Shoulders: (a) Export	12,466	(x)	(x)
(b) Domestic	9,520	(x)	4,080
Boston Butts	95,314	75,088	70,029
Picnics	70,926	14,143	7,685
Tenderloins	8,093	(x)	(x)
Spare Ribs	01 455	-	-
Fancy Meats Carcasses and Cuts:	21,473	20,105	(x)
(a) Sows, L. Clear. Mids.	1,590	(x)	(x)
(b) Hogs, Wilts. & Cumbs.	4,800	(x)	75,447
Unclassified	52,069	47,149	43,962
CURED AND IN CURE	475,129	510,817	621,063
Hams: (a) 20/down	203,333	The state of the s	146,688
(b) 20/up	8,412	106,796	1,122
Backs:(a) Domestic	12, 631	14,550	7,584
(b) Export	9,368	(x)	(x)
Bellies: 16/down	101,915	72,236	109,102
Shoulders	18,233	13,986	19,015
Butts	14,332	29,805	19,828
Picnics	37,702	33,273	43,879
Sides: (a) Dry Salt Meats (b) Wilts.Cumbs.& F.Ends	2,117 47,887	(x)	(x)
Barrelled	214,858	(x)	(x) 153,46 5
Unclassified	102,341	141,727 25,064	21,730
		A Marie Communication of the second communication of the s	
TOTAL	1,650,934	1,467,118	1,574,686
BEEF Fresh: (a) Bone in	228,341	104,047	124,484
(b) Boneless	5,528	2,352	752
Frozen: (a) Bone in	31,937	73,285	84,600
(b) Boneless Cured and In Cure	6,655 15,539	32,251 16,191	30,133 7,100
oured and in oure	10,000	10,101	1,3100
TOTAL	288,000	228,126	247,069
VEAL Fresh: (a) Bone in	8,085	5,905	3,926
(b) Boneless	2,846	232	160
Frozen: (a) Bone in	10,096	37,416	12,823
(b) Boneless	2,616	40,472	75,767
TOTAL	23,643	84,025	92,676
MUTTON AND LAMB (a) Fresh	2,695	1.270	2,638
(b) Frozen	118,813	233,106	394,636
TOTAL	121,508	234,376	397,274


⁽x) Less than three reports received, included in Total.

ACTUALLY - COST OF THE SECOND TANKS, SAN and the live

With Comparative Holdings at May 1, 1938 and April 1, 1939.


COMMODITY	May 1, 1938	MAY 1, 1939 PRELIMINARY	April 1, 1939 Revised
PORK	lb.	lb.	lb.
FRESH (Not Frozen)	573,379	704,140	768,466
FRESH (Frozen)	3,177,958	1,925,730	1,790,863
Hams: (a) 20/down			Marie a de la company de la co
(b) 20/up	530,502	112,536 (x)	167,106 (x)
Backs:(a) Export Rib	13, 353	235,142	90,119
(b) Boneless Skinless	92,216	90,250	79,288
(c) Heavy Rough Rib	14,978	(x)	(x)
(d) Loins Bellies: (a) 16/down	5,352 446,362	(x)	12,699
(b) 16/up	8,752	506,998 (x)	470,996 36,929
Shoulders: (a) Export	42,661	(A)	-
(b) Domestic	14,580	26,741	27,136
Boston Butts	127,905	34,195	22,051
Picnics	49,756	110,096	166,219
Tenderloins Spare Ribs	130	640	740 (x)
Fancy Meats	126,092	(x)	70,239
Carcasses and Cuts:		75,039	, , , , ,
(a) Sows, L. Clear. Mids.	1,721	(x)	(x)
(b) Hogs, Wilts. & Cumbs.	1,056,411	(35.)	(x)
Unclassified	586,833	501,551	496,645
CURED AND IN CURE	2,853,660	3,033,599	3,933,195
Hams: (a) 20/down	610,635	592,122	748,014
(b) 20/up	164,235	104,608	143,865
Backs:(a) Domestic	59,062	46,078	88,761
(b) Export Bellies: 16/down	67,242 370,123	106,048	106,934
Shoulders	10,472	422,070 52,561	391,481 60,529
Butts	234,687	189,724	338,966
Picnics	317,179	386,233	942,889
Sides: (a) Dry Salt Meats	12,843	14,599	43,436
(b) Wilts. Cumbs. & F. Barrelled		275,947	244,869
Unclassified	637,006 115,951	660,802 : 182,807 :	686,270 137,131
TOTAL	6,604,997	5,663,469	6,492,524
EEF Fresh: (a) Bone in	942,498	1,098,576	3 003 435
(b) Boneless	44,17?	49,174	1,091,435
Frozen: (a) Bone in	648,541	474,173	467,136
(b) Boneless	389,414	421,956	582,836
Cured and In Cure	147,386	102,350	96,462
TOTAL	2,172,016	2,146,229	2,286,883
CAL Fresh: (a) Bone in	278,592	282,646	101,586
(b) Boneless	7,388	2,521	7,324
Frozen:(a) Bone in (b) Boneless	566,652 78,830	368,149	142,374
(3) polisies?	70,000	144,544	69,188
TOTAL	931,462	797,860	410,472
TTTON AND LAMB (a) Fresh	10,551	19,136	23,773
(b) Frozen	542,447	614,319	912,367
TOTAL	552,998	633,455	936,140

⁽x) Less than three reports received, included in Total.



With Comparative Holdings at May 1, 1938 and April 1, 1939.


COMMODITY	May 1 1938	MAY 1, 1939 PRELIMINARY	April 1, 1939 Revised
PORK	lb.	7.0.	15.
FRESH (Not Frozen)	2,001,739	2,058,835	2,106,766
FRESH (Frozen)	7,962,525	5,558,321	3,694,275
Hams: (a) 20/d own	1,618,715	1,285,143	956,048
(b) 20/up	90,046	269,438	30,959
Backs: (a) Export Rib	389,027	203,944	126,919
(b) Boneless Skinless (c) Heavy Rough Rib	370,087 44,760	494,239	358,710
(d) Loins	260	2,406	2,000
Bellies: (a) 16/down	1,697,177	1,217,231	905,810
(b) 16/up	99,795	160,139	78,981
Shoulders: (a) Export (b) Domestic	176,622 34,179	24,111	844
Boston Butts	508,604	1,259	844 229,418
Picnics	205,412	282,064 144,351	100,292
Tenderloins	7,295	8,149	19,939
Spare Ribs	22,501	5,533	6,103
Fancy Meats Carcasses and Cuts:	373,959	185,276	164,415
(a) Sows, L. Clear. Mids.	194,207	35,358	53,254
(b) Hogs, Wilts. & Cumbs.	1,486,418	563,957	191,983
Unclassified	643,468	674,723	468,510
CURED AND IN CURE	7,481,602	6,201,663	6,333,472
Hams: (a) 20/down	1,451,605	1,202,563	1,386,035
(b) 20/up	87,631	124,911	42, 055
Backs:(a) Domestic	326,432	334,252	306,044
(b) Export Bellies: 16/down	143,231	114,098	165,538
Shoulders	59,488	942,095 27,002	1,171,461 50,455
Butts	269,414	249,241	282,726
Picnics	451,668	260,710	373,480
Sides: (a) Dry Salt Meats	124,731	232,313	118,055
(b) Wilts. Cumbs & F. End Barrelled	526,180	1,802,347	1,713,028 490,805
Unclassified	472,374	434,856 407,2 7 5	233,790
Total Stocks Reported		13,818,819	TOTAL DE LANGE PO STATISTICA DANA TRA COMMISSION DE LA CO
Total Stocks Estimated		260,000	
GRAND TOTAL	17,445,866	14,078,819	12,134,513
BEEF: Fresh: (a) Bone in	2,510,053	1,739,957	3,145,128
(b) Boneless	144,855	129,245	51,578
Frozen: (a) Bone in	867,259	226,942	506,865
(b) Boneless Cured and In cure	799,484 314,368	902,648	958,404
	014,000	265,766	232,355
Total Stocks Reported		3,264,558	
Total Stocks Estimated	1 636 021	35,000	/ 904 770
GRAND TOTAL VEAL Fresh: (a) Bone in	4,636,021 243,897	3,299,558	249,467
(b) Boneless	73,112	21,361	6,222
Frozen: (a) Bone in	41,527	27,151	18,738
(b) Boneless	68,944	168,412	115,492
Total Stocks Reported		608,085	
Total Stocks Estimated		4,000	
GRAND TOTAL	427.480	612,085	389,919
MUTTON AND LAMB (a) Fresh	54,849	65,699	129,191
(b) Frozen	595,987	547,472	654,031
Total Stocks Reported		613,171	
Total Stocks Estimated	650 070	4,000	707 000
GRAND TOTAL	650,836	617,171	783,222



With Comparative Holdings at May 1, 1938 and April 1, 1939.

COMMODITY	May 1, 1938	MAY 1, 1939 PRELIMINARY	April 1, 1939 Revised
PORK	lb.	lb.	lb.
FRESH (Not Frozen)	628,238	331,875	50%,743
FRESH (Frozen)	3,361,828		
· · · · · · · · · · · · · · · · · · ·		1,901,308	1,746,493
Hams: (a) 20/down (b) 20/up	202,382	246,518 52,124	162,193 22,013
Backs:(a) Export Rib	164,446	230,403	204,047
(b) Boneless Skinless	94,319	86,388	57,176
(c) Heavy Rough Rib	8,810	(x)	(x)
(d) Loins Bellies: (a) 16/down	2,212	(x)	(x)
(b) 16/up	6,643	547,525	445,631
Shoulders: (a) Export	721	(x) (x)	(x)
(b) Domestic	23,681	(x)	5,693
Boston Butts	261,025	130,120	163,358
Picnics	141,131	48,428	(x)
Tenderloins Spare Ribs	1,535 3,688	(x)	1,525
Fancy Meats	138,164	(x)	78,330
Carcasses and Cuts:		116,212	
(a) Sows, L. Clear. Mids.	29,298	(x)	(x)
(b) Hogs, Wilts. & Cumbs.	1,316,400	(x)	365,374
Unclassified	275,808	175,146	196,819
CURED AND IN CURE	1,424,542	1,614,290	1,539,274
Hams: (a) 20/down	482,971	352,779	368,172
(b) 20/up	49,897	52,565	37,715
Backs:(a) Domestic	51,201	79,516	79,437
(b) Export Bellies: 16/down	100,557 253,647	88,855 294,981	91,737 312,991
Shoulders	17,776	18,553	27,809
Butts	44,457	47,231	49,024
Picnics	75,999	57,428	77,399
Sides: (a) Dry Salt Meats	93,912	136,969	36,198
(b) Wilts. Cumbs. & F. Barrelled	77,360	355,462	371,757 57,419
Unclassified	72,783	84,642 45,309	29,616
TOTAL	5,414,608	3,847,473	3,789,510
BEEF Fresh: (a) Bone in	659,705	732,184	727,965
(b) Boneless	7,053	14,017	14,340
Frozen: (a) Bone in	934,413	296,477	356,175
(b) Boneless	253,499	430,709	460,272
Cured and In Cure	40,705	27,485	23,838
TOTAL	1,895,375	1,500,872	1,582,590
VEAL Fresh: (a) Bone in	164,979	210,857	173,528
(b) Boneless	1,810	1,580	2,153
Frozen: (a) Bone in (b) Boneless	9,605	12,261	16,526
(b) Dometess	37,585	142,920	99,280
TOTAL	213,979	367,618	291,487
NUTTON AND LAMB (a) Fresh	10,384	11,722	23,379
(b) Frozen	140,668	173,544	276,479
TOTAL	151,052	185,266	299,858

⁽x) Less than three reports received, included in Total.



COLD STORAGE STOCKS AT MAY 1, 1939 - SASKATCHEWAN

COMMODITY	May 1,	MAY 1, 1939 PRELIMINARY	April 1, 1939 Revised
PORK	lb.	1b.	lb.
FRESH (Not Frozen)	149,950	206,388	181,305
FRESH (Frozen)	1,699,538	1,330,656	1,405,705
,	255,840		153,545
Hams: (a) 20/down (b) 20/up	46,473	84,511 56,441	20,059
Backs:(a) Export Rib	53,293	107,128	99,421
(b) Boneless Skinless	58,170	39,065	31,100
(c) Heavy Rough Rib	11,355	(x)	(x)
(d) Loins	796	(x)	(x)
Bellies: (a) 16/down (b) 16/up	427,978	205,889	265,084 50,409
Shoulders: (a) Export	3,614	39,346	9,696
(b) Domestic	15,341	4,303	(x)
Boston Butts	104,950	(x) 63,778	39,160
Picnics	33,811	49,517	35,122
Tenderloins	11,194	12,609	14,291
Spare Ribs	34,470	9,248	6,933
Fancy Meats	114,907	65,443	74,550
Carcasses and Cuts:	17 610	/	(x)
(a) Sows, L. Clear. Mids. (b) Hogs, Wilts. & Cumbs.	13,610	(x) 417,439	457,372
Unclassified	110,832	163,306	133,482
CURED AND IN CURE	737,357		598,761
Hams: (a) 20/down	169,866	665,877	153,645
(b) 20/up	35,547	156,689 33,812	11,481
Backs: (a) Domestic	25,712	16,048	20,968
(b) Export	27,990	6,036	22,245
Bellies: 16/down	87,036	172,837	81,940
Shoulders	6,446	1,487	647
Butts	10,073	12,227	18,322
Picnics	53,437	17,117	12,553
Sides: (a) Dry Salt Meats (b) Wilts. Cumbs.& F.Ends	42,650	33,792	25,952 220,564
Barrelled	400	188,674 10,599	14, 166
Unclassified	20,638	16,559	16,278
	2,586,845	2,202,921	2,185,771
BEEF Fresh: (a) Bone in	246,384	191,339	177,883
(b) Boneless	34,736	13,061	6,388
Frozen: (a) Bone in	126,416	165,942	191,865
(b) Boneless	248,323	176,189	188,757
Cured and In Cure	4,064	2,649	2,133
TOTAL	659,923	549,180	567,026
EAL Fresh: (a) Bone in	36,235	63,635	53,569
(b) Boneless	15 070	35	600
Frozen:(a) Bone in (b) Boneless	15,639	83,383 14,828	17,245 15,945
(b) Boneless	10,320	14,020	10,340
TOTAL	67,802	161,881	87,359
NUTTON AND LAMB (a) Fresh	7,124	3,131	3,139
(b) Frozen	5,562	11,411	29,230
TOTAL	12,686	14,542	32,369

⁽x) Less than three reports received, included in Total.

to the second se 15.

With Comparative Holdings at May 1, 1938 and April 1, 1939.

COMMODITY	May 1, 1938	MAY 1, 1939 PRELIMINARY	April 1, 1939 Revised
PORK	lb.	lb.	lb.
FRESH (Not Frozen)	701,428	755,368	593,347
FRESH (Frozen)	5,774,155	3,685,030	3,437,719
Hams: (a) 20/down	920,480	429,223	423,906
(b) 20/up	40,678	79,109	40,437
Backs: (a) Export Rib	324,098	323,565	310,662
(b) Boneless Skinless	241,812	95,905	48,938
(c) Heavy Rough Rib	26,275	(x)	10,806
(d) Loins	598	3,467	36,910
Bellies: (a) 16/down (b) 16/up	1,778,709	842,461	841,899
Shoulders: (a) Export	9,485	18,195	13,099 (x)
(b) Domestic	18,837	(x)	31,063
Boston Butts	463,991	36,742 87,871	137,519
Picnics	237,707	266,978	261,407
Tenderloins	39,390	33,782	19,838
Spare Ribs	96,874	40,224	17,781
Fancy Meats	227,488	235,843	193,988
Carcasses and Cuts:			
(a) Sow s, L. Clear. Mids.	5,603	12,357	(x)
(b) Hogs, Wilts. & Cumbs.	971,649	876,056	809,453
Unclassified	323,082	242,842	227,994
CURED AND IN CURE	2,716,309	2,804,818	2,632,384
Hams: (a) 20/down	922,609	830,455	744,881
(b) 20/up	49,847	24,416	116,091
Backs: (a) Domestic	62,867	128,906	57,945
(b) Export	165,943	123,117	131,017
Bellies: 16/down	401,942	444,650	426,037
Shoulders	108,734	30,678	7,606
Butts	121,903	156,928	110,402
Picnics	120,062	98,637	72,827
Sides: (a) Dry Salt Meats (b) Wilts. Cumbs.& F.Ends	107,321	80,578	83,377
Barrelled	31,640	781,006	806,948 12,215
Unclassified	36,523	19,020 86,427	63,038
TOTAL	9,191,892	7,245,216	6,663,450
BEEF Fresh: (a) Bone in	585,632	481,655	442,058
(b) Boneless	2,527	23,146	2,270
Frozen: (a) Bone in	278,167	122,102	101,748
(b) Boneless	264,122	232,404	262,483
Cured and In Cure	7,594	2,930	5,610
TOTAL	1,138,042	862,237	814,169
VEAL Fresh: (a) Bone in	79,932	89,261	77,766
(b) Boneless	-	600	1,033
Frozen: (a) Bone in	11,814	16,466	31,086
(b) Boneless	16,173	41,961	65,484
TOTAL	107,919	148,288	175,369
MUTTON AND LAMB (a) Fresh	16,068	21,581	19,334
(b) Frozen	38,401	22,652	26,747
TOTAL	54,469	44,233	46,081


⁽x) Less than three reports received, included in Total.

(c 10 900 4 with the self lat shelf and shelf lates. The second secon

With Comparative Holdings at May 1, 1938 and April 1, 1939.

OMMODITY	May 1, 1938	MAY 1, 1939 PRELIMINARY	April 1, 1939 Revised
ORK	1b.	1b.	1b.
FRESH (Not Frozen)	142,908	130,061	153,886
	483,504		
FRESH (Frozen)		786,440	616,698
Hams: (a) 20/down	185,450	353,462	286,700
(b) 20/up	37	(x)	(x)
Backs: (a) Export Rib	27.007	- P774	(-)
(b) Boneless Skinless	13,023	64,334	(x)
(c) Heavy Rough Rib (d) Loins	987 53 6	(x)	2,629
Bellies: (a) 16/down	178,326	1,719 182,413	145,079
(b) 16/up	587	(x)	(x)
Shoulders: (a) Export		(^/	(x)
(b) Domestic	1,523	10,351	5,337
Boston Butts	21,381	51,784	16,530
Picnics	18,570	(x)	(x)
Tenderloins	3,321	2,482	2,719
Spare Ribs	14,842	13,662	3,570
Fancy Meats	7,015	12,242	10,335
Carcasses and Cuts:		20,000	
(a) Sows, L. Clear. Mids.	9,204	15,454	(x)
(b) Hogs, Wilts. & Cumbs.	3,628	(x)	5,180
Unclassified	25,094	54,549	46,896
CURED AND IN CURE	836,268	851,796	909,034
The state of the s			
Hams: (a) 20/down	338,617	336,910	372,041
(b) 20/up	743	(x)	(x)
Backs:(a) Domestic	87,819	109,742	121,393
(b) Export	034 873	505 505	-
Bellies: 16/down	214,331	249,783	253,820
Shoulders Butts	12,914	13,268	24,045
Picnics	90,950	76,942	58,413
Sides: (a) Dry Salt Meats	6,747	38,629	40,151 7,737
(b) Wilts. Cumbs.& F.Ends	442	8,217 (x)	(x)
Barrelled	4,623	(x)	12,920
Unclassified	17,169	15,361	17,806
TOTAL	1,462,680	1,768,297	1,679,618
EF Fresh: (a) Bone in	618,746	526,765	486,070
(b) Boneless	1,991	1,261	5,242
Frozen:(a) Bone in	1,180,707	793,827	865,324
(b) Boneless	230,738	341,878	356,515
Cured and In Cure	6,033	8,136	9,433
TOTAL	2,038,215	1,671,867	1,722,584
AL Fresh: (a) Bone in	86,469	75,853	56,993
(b) Boneless	802	1,967	466
Frozen:(a) Bone in	46,677	67,858	88,590
(b) Boneless	309	30	259
TOTAL	134,257	145,708	146,308
TTON AND LAMB (a) Fresh	30,562	39,559	52,798
(b) Frozen	57,107	73,332	114,429
TOTAL	87,669	112,891	167,227

⁽x) Less than three reports received, included in Total.

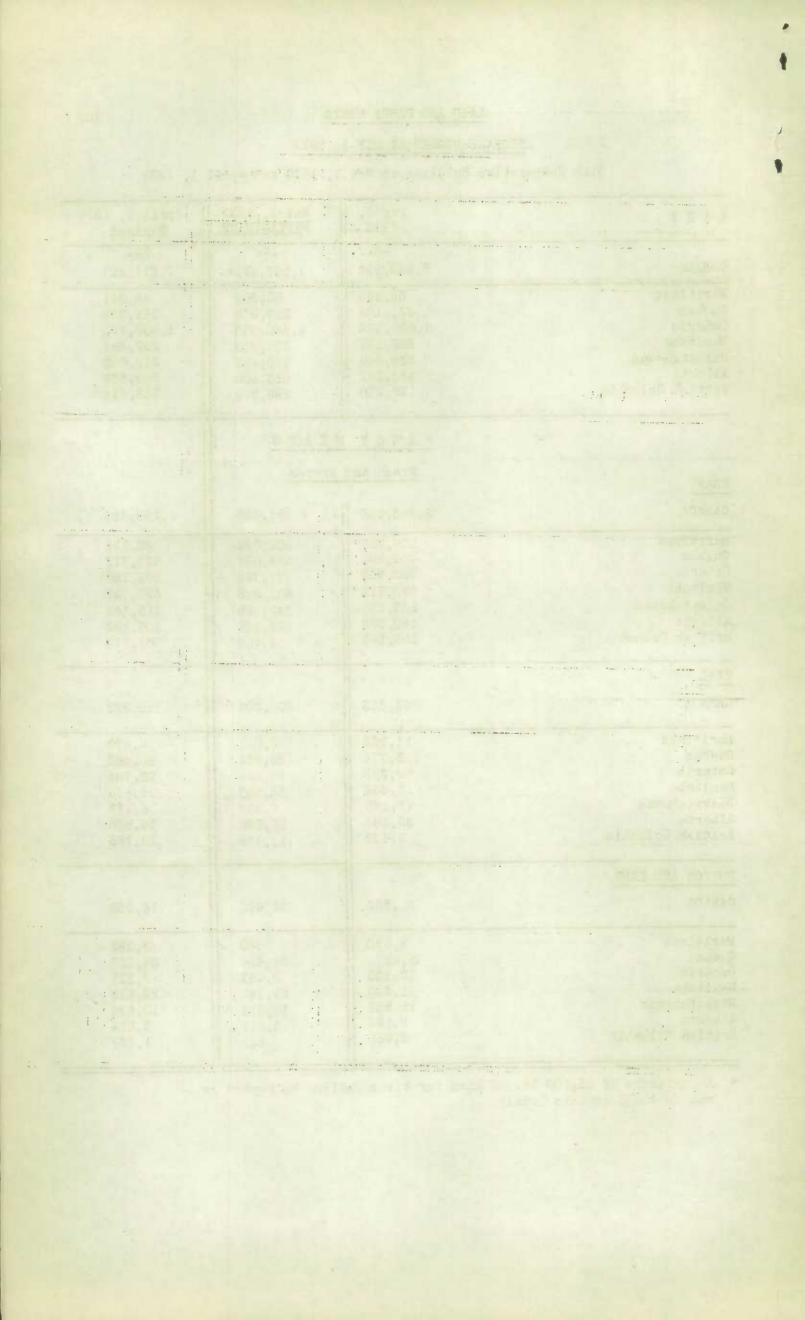


LARD AND FANCY MEATS

STORAGE STOCKS AT MAY 1, 1939

LARD	May 1,	MAY 1, 1939 PRELIMINARY	April 1, 1939 Revised
	1b.	16.	lb.
CANADA	3,449,994	3,096,421*	2,611,269
Maritimes	55,683	60,356	85,041
Quebec	334,169	260,878	261,732
Ontario	1,419,178	1,340,003	1,002,893
Manitoba	323,157	328,913	232,597
Saskatchewan	238,249	166,442	212,056
Alberta	883,342	653,500	558,536
British Columbia	196,216	286,329	258,414
	FANCY	MEATS	
	Fresh and	Frozen	
BEET			3
CANADA	2,555,055	2,496,488	2,255,986
Maritimes	109,717	102,098	65,794
Quebec	464,191	594,097	517,772
ntario	920,780	777,791	802,169
Manitoha	573,715	401,946	392,747
Saskatchewan	203,293	345,595	210,188
Alberta	180,196	222,179	205,562
British Columbia	103,163	52,782	61,754
VEAL			
CANADA	263,365	204,304	149,252
Varitimes	11,935	3,081	8,479
Quebec	103,774	83,954	60,463
ntario	59,225	46,449	22,768
Anitoba	32,666	33,540	23,648
askatchewan	11,159	6,837	8,173
lberta	36,143	18,968	14,936
ritish Columbia	8,463	11,475	10,785
OUTTON AND LAMB			
ANADA	81,584	70,422	78,058
faritimes	2,030	680	8,382
uebec	26,217	24,444	24,187
ntario	12,123	9,481	7,321
anitoha	11,420	21,165	22,519
askatchewan	19,655	10,861	10,696
lberta	6,174	3,245	3,214
ritish Columbia	3,965	546	1,739

^{*} An estimate of 51,000 lb. of Lard for firms failing to report is not included in this Total.



COLD STORAGE STOCKS IN THE CITIES OF MONTREAL, TORONTO, WINNIFEG AND VANCOUVER AT MAY 1, 1939.

MEAT

	MONTREAL	TORONTO	WINNIPEG	VANCOUVER*
	lb.	lb.	lb.	lb.
		PORK		
Fresh	545,014	832,655	331,315	123,274
Frozen Cured and In Cure	1,460,748 2,385,912	1,826,276 2,731,852	1,901,288	782,742 820,233
TOTAL	4,391,674	5,390,783	3,845,080	1,726,249
		LARD		
LARD	158,845	400,775	326,281	243,759
		BEEF		
Fresh	954,798	1,295,022	744,044	489,456
Frozen Cured and In Cure	749,681	650,781 224,481	727,186 27,485	1,133,765 7,659
TOTAL	1,804,379	2,170,284	1,498,715	1,630,880
		VEAL		
Fresh	228,894	299,567	212,382	74,463
Frozen	395,301	151,593	155,181	67,668
TOTAL	624,195	451,160	367,563	142,131
		MUTTON AND LAMB		
Fresh Frozen	18,155 564,7 3 8	54,330 525,019	11,722 173,544	33,563 68,897
TOTAL	582,893	579,349	185,266	102,460

Including New Westminster.

