39-013



CANADA

DEPARTMENT OF TRADE AND COMMERCE

DOMINION BUREAU OF STATISTICS

AGRICULTURAL BRANCH

Vol. 22

No. 9

COLD STORAGE HOLDINGS

of

MEAT AND LARD

in

CANADA

SEPTEMBER 1, 1939

Published by Authority of the HON. W.D. EULER, M.P., Minister of Trade and Commerce.

OTTAWA

+ + +

1939

Price \$1 a year

PIN CL IIA

VENERAL

DEPARTMENT OF TRADE AND COMMERCE DOMINION BUREAU OF STATISTICS - CANADA AGRICULTURAL BRANCH

(Issued September 11, 1939 at 4.p.m. E.D.T.)

Dominion Statistician: In Charge, Cold Storage Statistics: R. H. Coats, LL.D., F.R.S.C.

J. K. Finlayson, B.S.A.

COLD STORAGE HOLDINGS OF MEAT AND LARD, SEPTEMBER 1, 1939

ALL MEAT. Storage stocks of all meat on September 1, 1939 were 42,582,668 lb.

In comparison with the stocks reported at the first of September 1938, there was an increase of 7.5 million lb. while with the first of last month there was a decrease of 12.6 per cent.

PORK. Pork holdings of all varieties amounted to 25,713,044 lb. This total is divided into three classifications as follows:

Fresh. 3,520,474 lb.; Frozen 6,378,770 lb. and Cured and In Cure 15,813,800 lb.

Combining the reported total with an estimate of 206,000 lb. for firms failing to report on time, a Grand Total of 25,919,044 lb. is shown. In comparison with the previous month's stocks, a decrease of 15.4 per cent is noted, representing a net "Out-of-Storage" movement of 4.7 million lb. Last year there was a similar movement of 7.4 million lb.

LARD. The reported holdings of lard amounted to 2,554,997 lb. An estimate of 87,000 lb. for firms failing to report on time brought the Grand Total to 2,641,997 lb. A net "Out-of-Storage" movement of 1.4 million lb. during August is noted, while last year there was a similar movement of 472 thousand lb.

Storage holdings of beef were reported as 11,929,873 lb. of which 6,375,295 lb. were Fresh; 2,782,463 lb. were Frozen; 693,473 lb. were Cured and In Cure and 2,078,642 lb. were Fancy Meats. Combining the reported figure with an estimate of 81,000 lb. for late firms, a Grand Total of 12,010,873 lb. is shown. There was a net "Out-of-Storage" movement of 1.1 million lb. during August while for the same period a year ago, there was a similar movement of 688 thousand lb. The Grand Total stocks this month are 8.3 per cent less than last month.

VEAL.

Veal storage showed reports of 4,019,913 lb. of which 770,116 lb. were Fresh; 2,935,533 lb. were Frozen and 314,264 lb. were Fancy Meats.

On the addition of an estimate of 28,000 lb. for firms failing to report on time, there is a Grand Total of 4,047,913 lb. During August there was a net "Out-of-Storage" movement of 46 thousand lb. while last year there was a net "Into-Storage" movement of 216 thousand lb. The Grand Total stocks this month are 1.1 per cent less than last month.

MUTTON AND LAMB. Storage of mutton and lamb showed a reported total of 919,838 lb. of which 399,633 lb. were Fresh; 423,852 lb. were Frozen and 96,353 lb. were Fancy Meats. An estimate of 21,000 lb. for late firms brought the Grand Total to 940,838 lb. The net "Into-Storage" movement during August amounted to 43 thousand lb. while last year a similar movement amounted to eight thousand lb. The Grand Total stocks this month are 4.7 per cent greater than last month.

37 P 37

With Comparative Holdings at September 1, 1938 and August 1, 1939.

COMMODITY	September 1,	SEPTEMBER 1, 1939	August 1,1939
COMMODITI	1938	PRELIM INARY	Revised
PORK	lb.	lb.	lb,
FRESH (Not Frozen)	2,787,686	3,520,474	3,843,014
FRESH (Frozen)	4.624.156	6.378,770	9,800 465
Hams: (a) 20/down	315,800	388,320	747,525
(b) 20/up	143,867	267,858	315,630
Backs:(a) Export Rib (b) Boneless Skinless	28,491 290,844	98,619 404,128	402,416 770,346
(c) Heavy Rough Rib	138,089	138,288	170,409
(d) Loins	13,321	34,510	26,534
Bellies: (a) 16/down	1,754,631	1,428,598	2,387,966
(b) 16/up Shoulders: (a) Export	107,235	492,527	602,945
(b) Domestic	41,401	51,142	72,161
Boston Butts	197,750	299,023	396,171
Picnics	198,672	260,489	324,448
Tenderloins Spare Ribs	75,926 1 159,235	64,850 258,168	55,736 256,711
Fancy Meats	392,099	380,917	490,835
Carcasses and Cuts:			
(a) Sows, L.Clear. Mids.	55,774	476,428	540,442
(b) Hogs, Wilts. & Cumbs.	128,496	98,041	663,557
Unclassified	580,693	1,231,875	1,565,103
CURED AND IN CURE	12,197,449	15,813,800	16,978,829
Hams: (a) 20/down	2,456,177	3,052,395	3,785,910
(b) 20/up	351,096	665,223	604,610
Backs:(a) Domestic (b) Export	582,355 387,784	678,153 428,383	791,974 651,143
Bellies: 16/down	2,599,450	3,146,071	3,150,642
Shoulders	132,777	264,702	243,214
Butts	585,032	793,109	965, 157
Picnics Sides: (a) Dry Salt Meats	678,554 370,159	944,197 503,156	1,217,254
(b) Wilts.Cumbs.& F.E		3,248,674	2,736,380
Barrelled	1,136,257	1,530,482	1,646,850
Unclassified	467,817	559,255	752,386
Stocks Reported		25,713,044	
Stocks Estimated TOTAL	19,609,291	206,000 25,919,044	30,622,308
BEEF Fresh: (a) Bone in (b) Boneless	5,993,286 128,352	6,204,026 171,269	6,704,763 248,709
Frozen: (a) Bone in	2,016,259	1,688,684	1,795,590
(b) Boneless	860,655	1,093,779	1,353,471
Cured and In Cure	332,862	693,473	659,370
Stooks Reported		9,851,231	
Stocks Estimated TOTAL	9,331,414	81,000 9,932,231	10,761,903
		751,035	the second secon
VEAL Fresh: (a) Bone in (b) Boneless	836,277 43,955	19,081	785, 827 42, 787
Frozen:(a) Bone in	1,668,366	1,627,087	1,598,898
(b) Boneless	888,055	1,308,446	1,338,654
Stocks Reported		3,705,649	
Stocks Estimated	2 . 2 2 2 2 2	28,000	7 700 300
TOTAL	3,436,653	3,733,649	3,766,166
MUTTON AND LAMB (a) Fresh	345,863	399,633	392,659
(b) Frozen	309,777	423,852	417,719
Stocks Reported		823,485	
Stocks Estimated	CEE CAO	21,000 844.485	210 270
Imported Stocks (not included in	655,640 above) Por		810,378 and Lamb
September 1, 1939	420,0		000
August 1, 1939	988,0		000

A THE LAND DE STREET, SECURITION OF THE PARTY OF THE PART can be a considered as the second manipal drooks are is a so filler or a fire Talana di Japana di The second distribution of the second Paper and the second se

With Comparative Holdings at September 1, 1938 and August 1, 1939.

COMMODITY	September 1,	SEPTEMBER 1, 1939 PRELIMINARY	August 1, 1939 Revised	
PORK	16.	16,	1b.	
FRESH (Not Frozen)	98,574			
		124,639	121,299	
FRESH (Frozen)	253,883	318,496	403,391	
Hams: (a) 20/down	120,964	66,437	142,228	
(b) 20/up	6,197	(x)	(x)	
Backs:(a) Export Rib	19,672	(x)	-	
(b) Boneless Skinless	26,660	(x)	(x)	
(c) Heavy Rough Rib	-		-	
(d) Loins	1,156	3,271	(x)	
Bellies: (a) 16/down	18,625	(x)	(x)	
(b) 16/up	-	(x)	(x)	
Shoulders: (a) Export	-	-		
(b) Domestic	2,607	(x)	-	
Boston Butts	2,462	20,194	(x)	
Picnics	12,582	(x)	(x)	
Tenderloins	6,620		(x)	
Spare Ribs	-	(x)	(^/	
Fancy Meats	15,740	()	6,239	
Carcasses and Cuts:	10,110	(x)	0,203	
	1 070		10.000	
(a) Sows, L.Clear. Mids.	1,230	4,367	10,533	
(b) Hogs, Wilts. & Cumbs.	3,020	9,570	13,570	
Unclassified	16,348	49,321	48,544	
CURED AND IN CURE	409,485	461,308	500,124	
Hams: (a) 20/down	107,098	111,595	105,108	
(b) 20/up	17,240	3,735	4,982	
Backs:(a) Domestic	9,433	4,842	7,449	
(b) Export	8,462	4,046	1,443	
	- 11	105.050	300 713	
Bellies: 16/down	66,222	125,858	109,311	
Shoulders	5,737	6,695	6,662	
Butts	33,376	26,141	25,434	
Picnics	18,142	28,093	28,789	
Sides: (a) Dry Salt Meats	1,462	(x)	(x)	
(b) Wilts.Cumbs.& F. Ends		(x)	(x)	
Barrelled	87,088	136,034	199,367	
Unclassifi ed	24,415	15,676	10,661	
TOTAL	761,942	904,443	1,024,814	
BEEF Fresh: (a) Bone in	110 164	200 603	247 400	
(b) Boneless	118,164 6,340	120,581	241,409 4,927	
		7,421	1	
Frozen: (a) Bone in	34,635	51,251	43,698	
(b) Boneless	24,086	23,454	34,084	
Cured and In Cure	10,313	12,071	12,632	
Total Stocks Reported		214,778		
Total Stocks Estimated		14,000		
GRAND TOTAL	193,538	228,778	336,750	

VEAL Fresh: (a) Bone in	23,334	22,873	11,689	
(b) Boneless	37	1,460	900	
Frozen: (a) Bone in	10,935	29,557	70,830	
(b) Boneless	42,137	18,052	11,580	
Total Stocks Reported		71,942		
Total Stocks Estimated		20,000		
GRAND TOTAL	76,443	91,942	94,999	
MUTTON AND LAMB (a) Fresh	4,583	9,476	5,677	
(b) Frozen	15,317	10,865	32,412	
Total Stocks Reported		20,341		
Total Stocks Estimated		17,000		
GRAND TOTAL	19,900	37,341	38,089	
	,	01,022	00,000	

⁽x) Less than three reports received, included in Total.


Control of the contro Sec. F 1. 2 1 4 4 3 m 6 65 4 20 10

The second of the second secon

With Comparative Holdings at September 1, 1938 and August 1, 1939.


COMMODITY	September 1,	SEPTEMBER 1, 1939 PRELIMINARY	August 1,1939 Revised
PORK	lb.	lb.	lb,
FRESH (Not Frozen)	580,056	801,870	704,461
FRESH (Frozen)	367,402	724,125	858,565
Hams: (a) 20/down	22,161	21,793	23,466
(b) 20/up	1,357	(x)	(x)
Backs: (a) Export Rib	440	(x)	(x)
(b) Boneless Skinless	31,835	19,093	53,950
(c) Heavy Rough Rib (d) Loins	4,951	(x) (x)	(x) (x)
Bellies: (a) 16/down	14,909	59,310	84,702
(b) 16/up	27,665	(x)	(x)
Shoulders: (a) Export		(x)	
(b) Domestic	2,010	(x)	(x)
Boston Butts	12,237	4,733	4,977
Picnics	18,473	(x)	53,665
Tenderloins	3,604	4,115 4,381	7,164
Spare Ribs Fancy Meats	700 40,260	93,289	9,916 77,755
Carcasses and Cuts:	40,200	00,000	11,100
(a) Sows, L.Clear. Mids.	5,646	(x)	32,459
(b) Hogs, Wilts. & Cumbs.	43,829	772	79,265
Unclassified	137,325	410,865	335,766
CURED AND IN CURE	2,430,599	3,764,691	3,700,664
Hams: (a) 20/down	469,558	593,697	691,482
(b) 20/up	67,865	212,555	102,691
Hacks:(a) Domestic	77,560 82,299	60,417	61,957 119,927
(b) Export Fellies: 16/down	326,959	132,922 506,149	410,985
Shoulders	9,344	7,875	22,975
Butts	119,017	252,636	263,913
Picnics	195,750	357,908	455,017
Sides: (a) Dry Salt Meats	10,756	32,794	21,283
(b) Wilts.Cumbs.& F.Ends	343,997	588,228	520,438
Barrelled Unclassified	612,096	877,631 141,879	846,940 183,056
	110,000		100,000
Total Stocks Reported Total Stocks Estimated		5,290,686	
GRAND TOTAL	3,378,057	55,000 5,345,686	5.263.690
BEEF Fresh: (a) Bone in	1,020,585	1,167,686	1,223,253
(b) Boneless	25,778	92,164	79,308
Frozen:(a) Bone in	358,096	547,155	565,520
(b) Boneless	216,073	188,213	210,297
Cured and In Cure	93,555	203,043	180,010
TOTAL	1,714,087	2,198,261	2,258,388
VEAL Fresh: (a) Bone in	110,629	161,999	170,949
(b) Boneless	3,843	6,123	5,209
Prozen:(a) Bone in	1,347,710	1,337,050	1,295,181 648.203
(b) Boneless	485,712	619,409	040.200
TOTAL	1,947,894	2,124,581	2,119,542
MUTTON AND LAMB (a) Fresh	66,540	60,208	55, 324
(b) Frozen	96,341	176,069	157,693
TOTAL	162,881	236,277	213,217

⁽x) Less than three reports received, included in Total



With Comparative Holdings at September 1, 1938 and August 1, 1939.

With Comparative Holdings	at September 1	1, 1938 and August 1,	1939.
COMMODITY	September 1, 1938	SEPTEMBER 1, 1939 PRELIMINARY	August 1, 1939 Revised
PORK	lb.	lb.	lb.
FRESH (Not Frozen)	1,323,366	1,527,459	1,952,003
FRESH (Frozen)	1,175,166		3,347,600
Hams: (a) 20/down	56,997	1,826,982 72,496	178,547
(b) 20/up	12,022	75,755	100,470
Backs:(a) Export Rib	1,120	4,200	106,265
(b) Boneless Skinless	83,317	153,149	340,766
(c) Heavy Rough Rib	-	1,263	20,779
(d) Loins	709	428	2,263
Bellies: (a) 15/down (b) 16/up	513,520 20,141	592,911	922,733
Shoulders: (a) Export	20,141	168,360 2,513	275,851 8,635
(b) Domestic	1,090	1,104	9,767
Boston Butts	56,350	97,481	180,744
Picnics	26,208	22,817	87,306
Tenderloins	26,308	26,724	20,804
Spare Ribs	45,498	84,616	57,755
Fancy Meats	180,538	89,305	152,302
Carcasses and Cuts:	10 100	110 400	124 205
(a) Sows, L.Clear. Mids. (b) Hogs, Wilts. & Cumbs.	12,198	118,482	134,375 205,132
Unclassified	137,439	6,834 308,544	543,106
CURED AND IN CURE	4,935,257	5,626,325	6,616,446
Hams: (a) 20/down (b) 20/up	904,098 39,183	1,207,691	1,444,657
(b) 20/up Backs:(a) Domestic	218,136	107,407 296,985	321,224
(b) Export	94,250	130,184	247,327
Bellies: 16/down	1,105,888	1,125,103	1,263,906
Shoul ders	22,926	86,964	32,664
Butts	195,513	205,623	358,497
Picnics	243,374	261,038	403,706
Sides: (a) Dry Salt Meats	145,178	222,549	190,547
(b) Wilts.Cumbs.& F.Ends Barrelled	1,384,416	1,379,126 346,936	1,372,164 452,856
Unclassified	227,856	256,719	402,996
Stocks Reported		8,980,766	
Stocks Estimated		151,000	1
TOTAL	7,433,789	9,131,766	11,916,049
BEEF Fresh: (a) Bone in	2,497,888	2,858,120	3,017,962
(b) Boneless	82,924	53,138	135,816
Frozen:(a) Bone in	183,167	130,644	222,516
(b) Boneless	234,505	211,096	411,794
Cured and In Cure	165,105	417,755	394,515
Stocks Reported		3,670,753	
Stocks Estimated		67,000	
TOTAL	3,163,589	3,737,753	4,182,603
VEAL Fresh: (a) Bone in	178,278	168,706	182,539
(b) Boneless	36,314	9,033	31,480
Frozen: (a) Bone in	166,463	90,147	108,842
(b) Boneless	190,180	416,119	400,637
Stocks Reported		684,005	
Stocks Estimated	FF2 025	8,000	507 400
TOTAL	571,235	692,005	723,498
MUTTON AND LAMB (a) Fresh	88,378	174,631	142,516
(b) Frozen	62,794	62,344	104,596
Stocks Reported		236,975	
Stocks Estimated	3.53 3.50	4,000	
TOTAL	151,172	240,975	247,112



With Comparative Holdings at September 1, 1938 and August 1, 1939.

COMMODITY	September 1, 1938	SEPTEMBER 1, 1939 PRELIMINARY	August 1, 1939 Revised
PORK	lb.	1b.	lb.
FRESH (Not Frozen)	156,759	276,745	394,635
FRESH (Frozen)	671,221	1,259,002	1,644,322
Hams: (a) 20/down	27,144	(x)	(x)
(b) 20/up	51,409	99,050	95,879
Backs:(a) Export Rib (b) Boneless Skinless	1,614 50,400	51,183	91,904 96,642
(c) Heavy Rough Rib	4,726	(x)	21,323
(d) Loins	2,070	(x)	(x)
Bellies: (a) 16/down	234,127	182,498	311,026
(b) 16/up Shoulders: (a) Export	29,655	212,309	142,466
(b) Domestic	5,506	(x)	(x)
Boston Butts	32,783	91,599	94,182
Pionics	20,605	22,211	(x)
Tenderloins	6,989	335	2,745
Spare Ribs Fancy Meats	32,890	5,700	31,003 63,475
Carcasses and Cute:	51,172	68,907	00,210
(a) Sows, L.Clear, Mids.	1,474	249,673	264,920
(b) Hogs, Wilts. & Cumbs.	10,721	(x)	(x)
Unclassified	107,936	147,824	196,975
CURED AND IN CURE	1,205,842	1,677,026	1,897,235
Hams: (a) 20/down	218,959	268,798	392,698
(b) 20/up	68,341	84,062	152,806
Backs:(a) Domestic	49,754	79,943	73,795
(b) Export Bellies: 16/down	74,287 291,542	66,661 441,628	129,562 447,940
Shoul ders	13,385	67,535	70,591
Butts	44,767	46,583	59,560
Pionics	44,173	82,025	120,409
Sides: (a) Dry Salt Meats	132,827	136,803	139,429
(b) Wilts.Cumbs.& F. Ends Barrelled	161,143	252,997 116,763	198,064
Unclassified	48,548	33,228	9,178
TOTAL	2,033,822	3,212,773	3,936,192
BEEF Fresh: (a) Bone in	1,068,902	885,780	755,413
(b) Boneless Frozen:(a) Bone in	1,971 205,946	9,111 202,927	14,966 178,356
(b) Boneless	151,244	224,003	178,481
Cured and In Cure	24,018	37,005	50,036
TOTAL	1,452,081	1,358,826	1,177,252
VEAL Fresh: (a) Bone in	286,167	189,999	210,122
(b) Boneless	1,792	920	3,791
Frozen:(a) Bone in (b) Boneless	25,480	16,396	9,133
(p) poneress	155,882	239,178	244,664
TOTAL	469,321	446,493	467,710
MUTTON AND LAMB (a) Fresh	91,593	70,002	94,148
(b) Frozen	62,053	66,144	59,715
TOTAL	153,646	136,146	153,863


⁽x) Less than three reports received, included in Total.

12.25(0.0) * ... a man a contract of a contract of the contract

With Comparative Holdings at September 1, 1938 and August 1, 1939.


COMMODITY	September 1, 1938	SEPTEMBER 1, 1939 PRELIMINARY	August 1, 1939 Revised	
PORK	lb.	lb.	lb.	
FRESH (Not Frozen)	63,081	80,544	166,717	
FRESH (Frozen)	621,915	597,012	992,014	
Hams: (a) 20/down	40,237	31,733	47,043	
(b) 20/up	44,923	26,962	28,502	
Backs:(a) Export Rib	3,577	5,043	15,115	
(b) Boneless Skinless	51,861	73,176	92,566	
(c) Heavy Rough Rib	96,532	(x)	(x)	
(d) Loins Bellies: (a) 16/down	500 190,499	(x) 67,765	658	
(b) 16/up	18,180	64,991	85,829	
Shoulders: (a) Export	449	1,906	(x)	
(b) Domestic	9,546	6,045	5,070	
Boston Butts	27,767	27,447	50,082	
Picni cs	25,756	23,625	26,099	
Tenderloins	4,485	5,763	5,978	
Spare Ribs Fancy Meats	10,245 28,546	32,825 28,646	34,540 32,972	
Carcasses and Cuts:	20,040	20,010	05,015	
(a) Sows, L.Clear. Mids.	526	(x)	39,353	
(b) Hogs, Wilts. & Cumbs.	19,523	(x)	136,151	
Unclassified	48,763	82,822	124,250	
CURED AND IN CURE	449,586	587,570	571,552	
Hams: (a) 20/down	91,205	73,375	93,576	
(b) 20/up	50,398	85,628	114,377	
Backs: (a) Domestic	29,727	45,054	24,626	
(b) Export	9,542	4,217	(x)	
Bellies: 16/down	94,207	165,500	118,942	
Shoulders Butts	11,807	12,326	4,670	
Picnics	17,683	25,062 35,520	21,282	
Sides: (a) Dry Salt Meats	25,811	36,817	20,645	
(b) Wilts. Cumbs.& F. Ends	91,060	68,337	(x)	
Barrelled	551	22,670	15,896	
Unclassified	12,492	13,064	13,248	
TOTAL	1,134,582	1,265,126	1,730,283	
BEEF Fresh: (a) Bone in	248,314	198,185	250,033	
(b) Boneless	2,528	4,287	10,349	
Frozen:(a) Bone in	120,135	43,570	52,226	
(b) Boneless Cured and In Cure	111,418 9,489	91,391	137,937	
Cured and in our	3, 203	3,389	4,322	
TOTAL	491,884	340,822	454,867	
VEAL Fresh: (a) Bone in	41,291	33,771	39,428	
(b) Boneless	150	250	382	
Frozen: (a) Bone in	32,358	65,842	49,082	
(b) Boneless	6,291	9,908	25,656	
TOTAL	80,090	109,771	114,548	
MUTTON AND LAMB (a) Fresh	12,694	6,937	9,912	
(b) Frozen	6,902	21,680	2,172	
TOTAL	19,596	28,617	12,084	

(x) Less than three reports received, included in Total.




With Comparative Holdings at September 1, 1938 and August 1, 1939.

COMMODITY	September 1, 1938	SEPTEMBER 1, 1939 PRELIMINARY	August 1, 1939 Revised
PORK	lb.	lb.	lb.
FRESH (Not Frozen)	432,157	580,447	409,514
FRESH (Frozen)	1,333,212	1,503,158	2,163,574
Hams: (a) 20/down	15,192	47,163	159,179
(b) 20/up	25,084	52,938	71,070
Backs:(a) Export Rib	2,068	83,306	151,209
(b) Boneless Skinless	35,317	62,734	89,934
(c) Heavy Rough Rib	36,831	69,423	65,941
(d) Loins	593	15,363	5,120
Bellies: (a) 16/down	723,693	388,491	668,637
(b) 16/up	8,929	21,865	73,242
Shoulders: (a) Export	1,383	-	1,422
(b) Domestic	20,463	30,344	46,758
Boston Butts	64,863	57,569	19,411
Picnics Tenderloins	73,216	148,580	118,974
Spare Ribs	59,652	126,461	114,234
Fancy Meats	72,243	87,771	150,290
Carcasses and Cuts:	12,270	01,111	100,200
(a) Sows, L.Clear, Mids.	2,129	21,458	41,543
(b) Hogs, Wilts. & Cumbs.	46,917	59,850	86,599
Unclassified	125,424	207,756	287,681
CURED AND IN CURE	2,131,319	3,011,249	2,905,870
Hams: (a) 20/down	493,758	566,803	796,532
(b) 20/up	104,412	170,716	101,803
Backs:(a) Domestic	112,245	116,582	233,789
(b) Export	118,944	94,399	148,836
Bellies: 16/down	502,561	597,760	557,558
Shoul ders	55,480	45,428	72,121
Butts	115,556	172,953	156,843
Picnics	105,480	121,276	110,648
Sides: (a) Dry Salt Meats	41,460	61,280	48,173
(b) Wilts. Cumbs. & F. Ends	438,291	959,549	548,646
Barrelled	19,091	29,184	27,200
Unclassified	24,041	75,319	103,721
TOTAL	3,896,688	5,094,854	5,478,958
BEEF Fresh: (a) Bone in	514,573	533,085	513,082
(b) Boneless	2,935	3,574	581
Frozen: (a) Bone in	166,743	166,243	145,035
(b) Boneless	113,735	97,351	99,516
Cured and In Cure	13,697	9,321	7,125
TOTAL	811,683	809,574	765,339
VEAL Fresh: (a) Bone in	103,816	120,683	102,914
(b) Boneless	387	622	592
Frozen:(a) Bone in (b) Boneless	34,209 4,906	21,340 3,496	29,597 4,502
TCTAL	142,818	146,141	137,605
ISTRUCTURE (-) Pro-1	73 050	60,000	12 116
MUTTON AND LAMB (a) Fresh (b) Frozen	31,030 25,042	27,003 51,139	43,145 22,100
TOTAL	56,072	78,142	65,245



With Comparative Holdings at September 1, 1938 and August 1, 1939.

COMMODITY	September 1,	SEPTEMBER 1, 1939 PRELIMINARY	August 1, 1939 Revised
PORK	lb.	lb.	lb.
FRESH (Not Frozen)	133,693	128,770	94,385
FRESH (Frozen)	201,357		390,999
Hams: (a) 20/down	33,105	149,995	136,207
(b) 20/up	2,875	29,500	-
Backs:(a) Export Rib	-		_
(b) Boneless Skinless	11,454	33,292	81,575
(c) Heavy Rough Rib	7 740	(x)	(x)
(d) Loins Bellies: (a) 16/down	3,342 59,258	2,708	2,321 68,142
(b) 16/up	2,665	(x) (x)	(x)
Shoulders: (a) Export	-	-	(x)
(b) Domestic	179	(x)	1,013
Boston Butts	1,288	-	(x)
Picnics	21,832	1,696	14,836
Tenderloins Spare Ribs	8,705 10,250	256	1,206 9,263
Fancy Meats	3,600	4,185 6,988	7,802
Carcasses and Cuts:		0,000	
(a) Sows, L.Clear. Mids.	32,571	(x)	17,259
(b) Hogs, Wilts. & Cumbs.	2,775	6,286	(x)
Unclassified	7,458	24,743	28,781
CURED AND IN CURE	635,361	685,631	786,938
Hams: (a) 20/down	171,501	230,436	261,857
(b) 20/up	3,657	(x)	(x)
Backs:(a) Domestic (b) Export	85,500	74,330	69,134
Bellies: 16/down	212,071	184,073	242,000
Shoulders	14,098	37,879	33,531
Butts	61,700	64,111	79,628
Picnics	53,952	58,337	54,724
Sides: (a) Dry Salt Meats	12,665	10,339	12,871
(b) Wilts.Cumbs.& F.Ends Barrelled	274 4,876	(x)	(x) (x)
Unclassified	15,067	(x) 23,370	29,526
TOTAL	970,411	964,396	1,272,322
BEEF Fresh: (a) Bone in	524,860	440,589	703,611
(b) Boneless	5,876	1,574	2,762
Frozen:(a) Bone in (b) Boneless	947,537	546,894	588,239
Cured and In Cure	9,594 16,685	258,271 10,889	281,362 10,730
TOTAL	1,504,552	1,258,217	1,586,704
VEAL Fresh: (a) Bone in	93,262	53,004	68,186
(b) Boneless	1,432	673	433
Frozen:(a) Bone in	51,211	66,755	36,233
(b) Boneless	2,947	2,284	3,412
TOTAL	148,852	122,716	108,264
MUTTON AND LAMB (a) Fresh	51,045	51,376	41,737
(b) Frozen	41,328	35,611	39,031
TOTAL	92,373	86,987	80,768




LARD AND FANCY MEATS

STORAGE STOCKS AT SEPTEMBER 1, 1939

With Comparative Holdings at September 1, 1938 and August 1, 1939.

LARD	September 1,	SEPTEMBER 1,1939	August 1, 1939
	1938	PRELIMINARY	Revised
	lb.	1b.	lb.
CANADA	3,098,296	2,554,997*	4,076,307
Maritimes	70,537	54,198	65,624
Quebec	173,817	167,896	268,397
Ontario	1,493,421	866,301	1,708,331
Manitoba	573,434	301,885	
Saskatchewan		-	438,172
	229,730	223,664	242,799
Alberta	447,164	726,601	1,047,113
British Columbia	110,193	214,452	305,871
	FANCY MEAT	S	
	Fresh and Frozen		
BEEF			
CANADA	1,530,607	2,078,642	2,332,204
Maritimes	65,672	63,021	85,863
Quebec	277,075	- 1	656,994
Ontario	367,933	567,942	774,032
Manitoba	573,268	756,535	
Saskatchewan		316,346	326,345
Alberta	113,040	161,833	271,319
	88,029	160,514	172,254
British Columbia	45,590	52,451	45,397
VEAL			
CANADA	354,059	214 964	327,251
VAINDA	002,000	314,264	021,201
Maritimes	8,560	8,014	7,698
Quebec	147,393	108,267	113,252
ntario	64,073	80,980	74,176
fanit oba	54,435	48,835	58,885
Sa skat chewan	16,471	20,545	22,065
llberta	50,048	37,740	40,469
British Columbia	13,079	9,883	10,706
MUTTON AND LAMB		The contract of the contract o	
CANADA	134,302	96,353	87,951
Maritimes	3,751	1,129	982
Quebec	33,631	31,299	19,379
ontario	34,868	23,115	1.7,926
Manitoba	33,218	20,388	29,324
Saskatchewan	14,982	10,641	9,163
Alberta	9,162	6,157	8,545
	0,202	0,201	0,50
British Columbia	4,690	3,624	2,632

^{*} An estimate of 87,000 lb. of Lard for firms failing to report is not included in this Total.



COLD STORAGE STOCKS IN THE CITIES OF MONTREAL, TORONTO, WINNIPEG AND VANCOUVER

AT SEPTEMBER 1, 1939

MEAT

	MONTREAL	TORONTO	WINNIPEG	VANCOUVER*	
	lb.	1b.	lb.	1b,	
		PORK			
Fresh	700,469	421,078	276,745	124,227	
Frozen	638,541	743,571	1,259,002	147,610	
Cured and In Cure	3,112,569	2,445,844	1,676,046	644,358	
TOTAL	4,451,579	3,610,493	3,211,793	916,195	
		LARD		RE-21 144-6	
LARD	118,367	199,946	298,288	185,121	
		BEEF			
Fresh	1,118,845	2,389,937	894,891	396,916	
Frozen	666,051	247,449	426,866	797,465	
Cured and In Cure	200,143	379,588	37,005	10,575	
TOTAL	1,985,039	3,016,974	1,358,762	1,204,956	
		VEAL	TP STATE STATE		
Fresh	156,337	138,291	190,859	49,856	
Frozen	1,423,999	399,597	255,574	65,125	
TOTAL	1,580,336	537,888	446,433	114,981	
		MUTTON AND LAMB			
Fresh	51,058	174,631	70,002	46,527	
Frozen	171,081	62,344	66,144	30,531	
TOTAL	222,139	236,975	136,146	77,058	

^{*} Including New Westminster.

STATISTICS CANADA LIBRARY BIBLIOTHEQUE STATISTICUS CANADA 1010667557