32 012

CANADA

DEPARTMENT OF TRADE AND COMMERCE

DOMINION BUREAU OF STATISTICS

AGRICULTURAL BRANCH

Vol. 23

No. 8

COLD STORAGE HOLDINGS

of

MEAT AND LARD

in

CANADA

AUGUST 1, 1940




Published by Authority of the Hon. James A. MacKinnon, M.P.,

Minister of Trade and Commerce.

OTTAWA

1940

Price \$1 a year



DEPARTMENT OF TRADE AND COMMERCE DOMINION BUREAU OF STATISTICS AGRICULTURAL BRANCH

(Issued August 10, 1940 at 12 noon E.D.T.)

Dominion Statistician: In Charge, Cold Storage Statistics: R.H. Coats, LL.D., F.R.S.C. J.K. Finlayson, B.S.A.

COLD STORAGE HOLDINGS OF MEAT AND LARD, August 1, 1940

ALL MEAT.

Storage stocks of all Canadian meat as reported on August 1, 1940

were 72,410,650 lb. In addition there were 205,000 lb. estimated

for firms failing to report on time, making a total of 72,615,650 lb. This total shows
an increase of 23.9 million lb. as compared with the total on hand a year ago. During

July, 1940 there was a net "Out of Storage" movement of 13.5 million lb.

In addition to the above, 1,598,604 lb. Imported meat were reported in Storage, making a Grand Total of all meat, Canadian and imported of 74,214,254 lb.

PORK.

Holdings of Canadian pork as reported amounted to 53,535,666 lb.

This total is divided into three classifications as follows: Fresh 4,775,889 lb., Frozen 25,767,009 lb., and Cured and In Cure 22,992,768 lb. An estimate of 120,000 lb. for firms failing to report on time brought the Grand Total to 53,655,666 lb.

In comparison with the stocks reported on July 1, 1940, a decrease was noted representing a net "Out of Storage" movement of 12.1 million lb. Last year there was a similar movement of 2.0 million lb.

In addition to the Canadian pork there were holdings of 1,458,963 lb. Imported pork reported.

LARD. The reported holdings of lard amounted to 4,538,775 lb. During July there was an apparent net "Out of Storage" movement of 147 thousand lb. while last year there was an "Into Storage" movement of 184 thousand lb.

Storage holdings of Canadian beef were reported as 13,909,183 lb.

of which 6,290,789 lb. were Fresh; 5,591,268 lb. were Frozen,

595,449 lb. were Cured and In Cure, and 1,431,679 lb. were Fancy Meats. An estimate of

05,000 lb. for firms failing to report on time brought the Grand Total to 13,994,183 lb.

There was a net "Out of Storage" movement of 1.7 million lb. during July 1940 while for
the same period a year ago there was an "Into Storage" movement of 201 thousand lb. The

Total stocks this month are 10.7 per cent. less than last month.


VEAL.

Veal storage showed reports totalling 4,265,889 lb. of which 912,941 lb. were Fresh: 3,010,645 lb. were Frezen: and 334,303 lb. were Fancy Meats. An apparent net "Into Storage" movement of 317 thousand lb. for the month was noted while last year for the same period there was an "Into Storage" movement of 75 thousand lb. The Total stocks this month are 8.0 per cent. more than last month.

MUTTON AND LAMB. Storage of Canadian mutton and lamb showed a reported total of 904,913 lb. of which 381,694 lb. were Fresh: 418,634 lb. were Frozen and 104,585 lb. were Fancy Meats. A net "Out of Storage" movement during July 1940 amounted to 166 thousand lb. while last year a similar movement amounted to 9,000 lb. The Total stocks this month are 15,5 per cent. less than last month.


In addition there were 139,641 lb. Imported mutton and lamb

reported.



With Comparative Holdings for last year and last month.

COMMODITY	August 1,	August 1, 1940 PRELIMINARY	July 1, 1940 Revised
	lb.	lb.	lb.
PORK (Not France)	3,843,014	4,775,009	4,079,320
FRESH (Not Frozen) FRESH (Frozen)	9,794,465	25,767,009	39,110,792
Hams: (a) 20/down	747,525	2,672,629	4,037,297
(b) 20/yp	315,630	683,735	664,829
Backs: (a) Export Rib	402,416	290,179	425,778
(b) Boneless Skinless	770,346	1,440,882	1,525,116
(c) Heavy Rough Rib	170,409	351,020	284,438
(d) Loins	26,534	70,508	27,773
Bellies: (a) 16/down	2,387,966	1,858,830	2,562,038
(b) 16/up	602,945	409,582	535,410
Shoulders: (a) Export	11,530	364,625	950,935
(b) Domestic	72,161	38,748	176,363
Boston Butts	396,171	491,296	999,254 344,170
Picnics Tenderloins	324,448 55,736	185,315	26,174
Spare Ribs	256,711	42,031	324,732
Fancy Meats	490,835	1,481,705	1,845,172
Carcasses and Cuts:	200,000	191019100	2,000,210
(a) Sows, L. Clear. Mids.	540,442	1,131,306	1,608,900
(b) Hogs, Wilts. & Cumbs.	663,557	11,105,244	19,362,495
Unclassified	1,559,103	2,745,256	3,409,918
CURED AND IN CURE	16,978,829	22,992,768	22,549,640
Hams: (a) 20/down	3,785,910	4,332,008	4,743,510
(b) 20/up	604,610	390,784	294,339
Backs: (a) Domestic	791,974	771,288	682,045
(b) Export	651,143	696,755	590,650
Bellies: 16/down	3,150,642	3,032,239	2,930,873
Shoulders	243,214	211,818	211,483
Butts	965,157	928,774	716,325
Picnics	1,217,254	944,889	922,667
Sides: (a) Dry Salt Meats (b) Wilts. Cumbs. & F. Ends	433,309 2,736,380	391,335	690,773
Barrelled	1,646,850	8,442,576	7,678,777
Unclassified	752,386	1,933,218	1,144,986
Reported		53,535,666	
Estimated		120,000	
Total	30,616,308	53,655,666	65,739,752
BEEF Fresh. (a) Bone in (b) Boneless	6,704,763 248,709	6,059,168	5,526,719
Frozen (a) Bone in	1,801,590	3,067,528	4,178,129
(b) Boneless	1,353,471	2,523,740	3,315,927
Cured and In Cure	659,370	595,449	789,982
Reported		12,477,506	
Estimated		85,000	
Total	10.767,903	12,562,506	14,005,052
VEAL Fresh (a) Bone in	785,827	875,215	1,050,595
(b) Boneless	42,787	37,726	32,782
Frozen: (a) Bone in	1,598,898	1,394,848	1,175,503
(b) Boneless	1,338,654	1,623,793	1,413,665
Total	3,766,166	3,931,586	3,672,545
MUTTON AND LAMB (a) Fresh	392,659	381,694	262,447
(b) Frozen	417,719	418,634	720,878
Total	810,378	800,328	933,325



COLD STORAGE STOCKS AT AUGUST 1,1940


With Revised Holdings for last month and Comparative Totals for last year.

COMMODITY	August 1, 1939	August 1, 1940 PRELIMINARY	July 1, 1940 Revised
	lb.	lb.	lb.
PORK			2 045 055
FRESH (Frozen)		790,612	1,647,975
Hams: (a) 20/down		117,390	384,243
(b) 20/up Backs: (a) Export Rib			17,886
(b) Boneless Skinless		30,348	29,831
(c) Heavy Rough Rib		49,876	9,040
(d) Loins		(x)	6,360
Bellies: (a) 16/down	NOT	431,682	771,193
(b) 16/up		(201,002	90,853
Shoulders: (a) Export		lpus .	19
(b) Demostic		-	4,077
Boston Butts		49,655	114,220
Picnics		75,053	155,726
Tenderloins		~	
Spare Ribs		27,957	28,848
Fancy Meats		-	de
Carcasses and Cuts:			
(a) Sows. L.Clear. Mids. (b) Hogs. Wilts. & Cumbs.		(x)	6,996
Unclassified		3,608	28,702
CURED AND IN CURE	AVAILABLE	668,351	951,370
Control and application for the superior in the superior of th	AVAILAVA		STATE OF THE PERSON NAMED IN COLUMN NAMED IN C
Hams: (a) 20/down		39,022	69,801
(b) 20/up Backs: (a) Domestic		14 070	22,457
backs: (a) Femoles 10		14,078	4,200
Bellies: 16/down		199,166	377,5578
Shoulders		-	**
Butts		62,145	13,795
Picnics		41,657	50,146
Sides: (a) Dry Salt Meats			- And
(b) Wilts. Cumbs. & F. Ends		Po	LM9-1
Barrelled		296,175	401,752
Unclassified		16,108	11,641
TOTAL	1,009,105	1,458,963	2,599,345
BEEF	111,426	(1)	113,594
MUTTON AND LAMB	95,694	139,641	186,676

N.B. The above Imported Stocks are additional/the stocks of Canadian meat shown on page 2.

⁽x) Insufficient reports received, but included in Totals.


⁽¹⁾ Insufficient reports received,



With Comparative Holdings for last year and last month.

COMMODITY	August 1, 1939	August 1, 1940 PRELIMINARY	July 1, 194 Revised
PORK	lb.	lb.	lb.
The second section of the second seco	121,299	70,697	89,250
FRESH (Not Frozen)	403,391		1,544,684
FRESH (Frozen)		1,089,075	as made of collection of the collection of the
Hams: (a) 20/dovm	142,228	197,328	268,524
(b) 20/up	12,046	32,798	34,209
Backs (a) Export Rib	-		
(h) honoloss Skinless	14,913	(99,071	(113,419
(c) Heavy Rough Rib	600		
(d) Loins	2,338	5,581	7,40
Bellies: (a) 16/down	115,286	(159,073	(05
(b) 16/up	3,695	109,010	192,87
Shoulders: (a) Export	wn		44.
(b) Domestic	au	5000	7 67
Boston Butts		(x)	3,574
	28,450	46,599	118,570
Picnics	40	(x)	(x)
Tenderloins	5,509	9,064	(x)
Spare Ribs	80	, m	73
Fancy Meats	6,239	(x)	75,98
Caroasses and Cuts:	Mary Company	(25)	
(a) Sows, L. Clear. Mids.	10,533		(
(b) Hogs, Wilts. & Cumbs.	13,570	330,148	579,34
			350 55
Unclassified	48,544	209,413	150,77
CURED AND IN CURE	500,124	722,811	734,45
Hams: (a) 20/down	105,108	E - Citizan angulari, prof. assemblish multi-modellity specificancy, procedured, procedured, procedured and pro	95,27
(b) 20/up	4,982	92,461	
		2,418	3,56
Backs: (a) Domestic	7,449	6,359	7,50
(b) Export	ers .	-	
Bellies:16/down	109,311	155,048	118,420
Shoulders	6,662	7,677	6,69
Butts	25,434	30,220	19,57
Picnics	28,789	14,742	18,19
Sides: (a) Dry Salt Meats	361	()	1
(b) Wilts. Cumbs & F. Ends	2,000	127,478	72,54
Barrelled	199,367	198,166	169,13
Unclassified	10,661	88 ₅ 242	203,54
Total	1,024,814	1,882,583	2,348,397
EFF Fresh: (a) Bone in	241,409	707 000	117 00
(b) Boneless	4,927	171,600	117,00
		5,132	6,57
Frozen: (a) Bone in	43,698	266,341	330,840
(b) Boneless	34,084	98,049	154,725
Cured and In Cure	12,632	21,394	13,100
Total	336,750	562,516	622,255
CAL Fresh: (a) Bone in	11,689		25,978
(b) Boneless	900	23,985	40,310
Frozen: (a) B ne in	70,830		00.034
	-	37,456	29,21
(b) B neless	11,580	39,427	28,71
Total	94,999	91,868	83,91
TTON AND LAMB (a) Fresh	5,677	3,334	3,41:1
(b) Frozen	32,412	125,898	132,125
Total	38,089	129,232	135,590


⁽x) Insufficient reports received, included in "unclassified",



With Comparative Holdings for last year and last month.


COMMODITY	August 1. 1939	August 1, 1940 PRELIMINARY	July 1, 1940 Revised
Section (Nation) (Nat	lb.	lb.	lb.
PORK FRESH (Not Frozen)	704,461	917,031	727,696
FRESH (Frozen	858,565	2,045,748	3,683,231
Hams: (a) 20/down	23,466	219,644	309,113
(b) 20/up	7,663	11	45,110
Backs: (a) Export Rib	37,923	18,666	10,110
(b) Boneless Skinless	53,950	110 770	
(c) Heavy Rough Rib	11,575	(114,338	130,951
(d) Loins	13,223	6,962	
Bellies: (a) 16/down	84,702		
(b) 16/up	20,826	37,397	771,937
	20 3 02 0		
Shoulders: (a) Export	4 970	21,327	200,661
(b) Domestic	4,270		
Boston Butts	4,977	(x)	47,020
Picnics	53,665	(x)	51,801
Tenderloins	7,164	1,578	(x)
Spare Ribs	9,916	7,645	3,298
Fancy Meats	77,755	176,645	148,553
Carcasses and Cuts:			
(a) Sows, L, Clear, Mids	32,459	1 053 370	116,456
(b) Hogs. Wilts. & Cumbs.	79,265	(1,053,370	2,095,513
Unclassified	335,766	388,176	362,818
CURED AND IN CURE	3,700,664	4,339,829	4,626,460
Hams: (a) 20/down	691,482	778,464	939,657
(b) 20/up	102,691	45,844	52,353
Backs: (a) Domestic	61,957	71,721	68,410
(b) Export	119,927	167,230	188,942
Bellies: 16/down	410,985	467,644	444,094
Shoulders	₩2,975	8,326	16,536
Butts	263,913	233,812	144,020
Picnics	455,017	336,190	334,793
Sides: (a) Dry Salt Meats	21,283	23,195	23,906
(b) Wilts, Cumbs, & F, Ends	520,438	1,232,577	1,219,844
Barrelled	846,940	807,381	941,528
Unclassified	183,056	167,445	252,377
Reported	redimension (new talks) talks of the surprise,	7,302,608	
Estimated		120,000	
Total	5,263,690	7,422,608	9,037,387
BEEF Fresh: (a) Bone in	1,223,253	024,040	1,086,384
(b) Boneless	79,308	64,960	20,839
Frozen: (a) Bone in	565,520	526,570	397,561
(b) Boneless	210,297	337,193	669,921
Cured and In Cure	180,010	123,155	185,849
Total	2,258,388	2,025,918	2,360,554
	mako-dinaujo selendi, littiko otopod rožinokit papajo ji volumajo estinadikalipo d		
VEAL Fresh: (a) Bone in	1.70,949	184,702	220,606
(b) Boneless	5,209	12,689	5,478
Frozen: (a) Bone in	1,295,181	1,081,126	909,205
(b) Bone less	648,203	820,605	679,891
Total	2,119,542	2,099,122	1,815,180
MUTTON AND LAMB (a) Fresh	55,524	64,753	41,516
(b) Frozen	157,693	129,417	319,575
Total	213,217	194,170	361,091

⁽x) Insufficient reports received, included in "unclassified".




With Comparative Holdings for last your and last month.

COMMODITY	August 1, 1939	August 1, 1940 PRELIMINARY	July 1, 1940 Rovisod
PORK	lb.	lb.	lb.
FRESH (Not Frozen)	1,952,003	2,273,760	1,726,813
FRESH (Frozen)	3,341,600	7,320,230	11,007,789
Hams: (a) 20/down	178,547	718,810	1,110,375
(b) 20/up		1)	
	100,470	108,329	199,254
Backs: (a) Export Rib	106,265		35,937
(b) Bonoless Skinless	340,766	(475,162	381,368
(c) Heavy Rough Rib	20,779		23,981
(d) Loins	2,263	51,407	(20,501
Bollios: (a) 16/down	922,733	769,372	884,100
(b) 16/up	275,851	230,504	265,954
Shoulders: (a) Export	8,635	30,954	151,451
(b) Domestic	9,767	5,522	52,223
Boston Butts	180,744	155,335	264,399
Picnics		37,758	
	87,306	11	46,817
Tonderloins	20,804	13,691	6,243
Spare Ribs	57,755	40,338	80,419
Fancy Meats	152,302	396,933	478,453
Carcasses and Cuts:			
(a) Sows, L. Clear. Mids.	134,375	495,970	487,668
(b) Hogs. Wilts. & Cumbs.	205,132	3,161,472	5,448,719
Unclassified	537,106	11	1,090,428
CURED AND IN CURE		620,623	
	6,616,446	8,932,418	8,348,233
Hams: (a) 20/down	1,444,657	1,618,217	1,679,866
(b) 20/up	125,902	95,060	90,213
Backs: (a) Domestic	321,224	330,405	321,794
(b) Export	247,327	254,332	174,856
Bellies: 16/down	1,263,906	1,282,831	1,129,994
Shoulders			
	32,664	47,274	53,564
Butts	358,497	310,765	251,054
Pionios	403,706	279,871	205,601
Sides: (a) Dry Salt Meats	190,547	156,340	415,962
(b) Wilts. Cumbs. & F Ends	1,372,164	3,541,372	3,035,309
Barrelled	452,856	735,947	686,135
Unclassified	402,996	230,004	303,885
Total	11,910,049	18,526,408	21,082,835
EEF Fresh: (a) Bone in	3,017,962	2,621,449	2,500,007
(b) Boneless	135,816	132,539	84,984
Frozen: (a) Bone in	228,516	266,340	312,400
(b) Boneless	411,794	726,269	1,028,125
Cured and In Cure	394,515	397,601	543,364
	031,010		20000
Roported		4,144,198	
Estimated		70,000	
Total	4,188,603	4,214,198	4,463,880
EAL Fresh: (a) Bone in	182,539	191,006	249,878
(b) Boneless	31,480	5,895	9,091
Frozen: (a) Bone in	108,842	78,176	55,644
(b) Boneless	400,637	373,834	378,000
Total	723,498	648,911	, 692,613
UTTON AND LAMB (a) Fresh	142,516	131,645	60,288
(b) Frozen	104,596	53,274	134,756
Total	247,112	184,919	195,044




COMMODITY	August 1, 1939	August 1, 1940 PRELIMINARY	July 1, 194 Revised
PORK	lb.	lb.	lb.
FRESH (Not Frozen)	394,635	414,200	458,170
FRESH (Frozen)	1,644,322	5,805,340	9,218,596
Hams: (a) 20/down	60,855	530,272	1,078,898
(b) 20/up	95,879	287,277	187,371
Backs: (a) Export Rib	91,904	28,598	90,929
(b) Boneless Skinless	96,642	297,034	356,286
(c) Hoavy Rough Rib	21,323	71,522	23,831
(d) Loins	611	3,771	3,281
Bellies: (a) 16/down	311,026	438,990	514,428
(b) 16/up	142,466	55,464	169,362
Shoulders: (a) Export	-	204,335	486,763
(b) Domextic	5,283	(201,000	(100,100
Boston Butts	94,182	96,825	161,752
Picnics	23,528	50,902	92,661
Tenderloins	2,745	8,228	3,653
Spare Ribs	31,003	94,728	65,606
Fancy Meats	63,475	185,170	278,459
Carcasses and Cuts:			
(a) Sows, L. Clear. Mids.	264,920	(2 740 643	4,872,576
(b) Hogs.Wilts. & Cumbs.	141,505	2,740,543	(4,012,010
Unclassified	196,975	711,681	832,740
CURED AND IN CURE	1,897,235	3,511,584	3,237,104
Hams: (a) 20/down	392,698		660,205
(b) 20/up	152, 806	666,639	71,235
Backs: (a) Domestic	73,795	130,603	70,814
(b) Export	129,562	147,408	119,679
Bellies: 16/down	447,940	124,703	471,778
Shoulders	70,591	420,640	
Butts	59,560	46,222	28,892
Picnics	120,409	80,261	72,317
Sides: (a) Dry Salt Meats	139,429	100,964	1
(b) Wilts. Cumbs. & F. Ends	198,064	145,170	173,609
Barrelled	103,203	1,337,638 161,074	1,147,629
Unclassified	9,178	150,262	160,915
A107100712 Tod	3,170	130,202	100,310
Total	3,936,192	9,731,124	12,913,870
BEEF Fresh: (a) Bone in	755,413	1,077,660	646,107
(b) Boneless	14,966	6,006	71,767
Frozen: (a) Bone in	178,356	471,155	1,366,600
(b) Bonoless	178,481	437,847	575,229
Cured and In Cure	50,036	32,111	32,349
Total	1,177,252	2,024,779	2,692,052
VEAL FRESH: (a) Bone in	210,122	247,448	200,623
(b) Boneless	3,791	14,697	10,582
Frozen: (a) Bone in	9,133	10,969	10,551
(b) Boneless	244,664	344,824	290,054
Total	467,710	617,938	511,810
MUTTON AND LAMB (a) Fresh	94,148	127,338	74,188
(b) Frozen	59,715	45,108	67,046
Total	153,863	172,446	141,234



COMMODITY	August 1, 1939	August 1, 1940 PRELIMINARY	July 1, 1940 Revised
PORK	lb.	1b.	lb.
FRESH (Not Frozen)	166,717	159,369	245,973
FRESH (Frozen)	992,014	2,761,006	3,480,032
Hams: (a) 20/down	47,043	344,194	407,411
(b) 20/up			
	28,502	133,853	124,610
Backs: (a) Export Rib	15,115	(770 300	67,451
(b) Boneless Skinless	92,566	(336,188	
(c) Heavy Rough Rib	49,233		(302,031
(d) Loins	658	835	
Bellies: (a) 16/down	217,440	227,840	307,392
(b) 16/up	85,829	67,447	49,358
Shoulders: (a) Export	1,133	29,239	18,285
(b) Domestic	5,070		(10,200
Boston Butts	50,082	62,590	137,117
Picnics	26,099	42,049	41,013
Tenderloins	5,978	2,728	3,914
Spare Ribs	34,540	84,715	63,990
Fancy Meats	32,972	189,182	244,483
Carcasses and Cuts:			
(a) Sows, L. Clear. Mids.	39,353	52,129	43,976
(b) Hogs, Wilts. & Cumbs.	136,151	889,233	1,365,086
Unclassified	•		
	124,250	298,784	303,915
CURED AND IN CURE	571,552	776,063	817,330
Hams: (a) 20/down	93,576	179,281	129,643
(b) 20/up	114,377	34,836	7,843
Backs: (a) Domestic	24,626	25,114	21,516
(b) Export	5,491	37,043	32,842
Bellies: 16/down	118,942	100,258	107,662
Shoulders	4,670	7,988	2,334
Butts	21,282		
	_	16,554	17,927
Picnics Call III	43,961	45,813	40,428
Sides: (a) Dry Salt Meats	20,645	23,961	23,932
(b) Wilts. Cumbs. & F. Ends	94,838	268,848	394,124
Barrelled	15,896	18,536	15,672
Unclassified	13,248	17,831	23,407
Total	1,730,283	3,696,438	4,543,335
BEEF Fresh: (a) Bone in	250,033	187,663	
(b) Boneless	10,349	(x)	245,034
Frozen: (a) Bone in		497,967	E00 000
	52,226		560,926
(b) Boneless	137,937	226,922	200,943
Cured and In Cure	4,322	(x)	(1)
Total	454,867	924,360	1,006,903
TEAL Fresh: (a) Bone in	39,428	(10.001	65,108
(b) Boneless	382	49,004	(00,100
Frozen: (a) B ne in	49,082	33,288	21,557
(b) B neless	25,656	25,731	19,702
Total	114,548	108,023	106,367
MUTTON AND LAMB (a) Fresh	9,912	9,480	9,386
(b) Frozen	2,172	568	743
Total	12,084	10,048	10,129


⁽x) Ensufficient reports received, included in total.(1) Insufficient reports received, not included in total.



With Comparative Holdings for last year and last month.


COMMODITY	August 1, 1939	August 1, 1940 PRELIMINARY	July 1, 1940 Revised
PORK	lb.	lb.	lb.
FRESH (Not Frozen)	409,514	781,936	665,130
FRESH (Frozen)	2,163,574	6,347,948	9,863,128
Hams: (a) 20/down	159,179	608,768	836,769
(b) 20/up	71,070	102,752	73,093
Backs: (a) Export Rib	151,209	178,337	178,215
(b) Boneless Skinless	89,934	346,009	422,258
	65,941	(x)	
(c) Heavy Rough Rib (d) Loins	5,120	(x)	102,598
Bollies: (a) 16/down	668,637		446,666
	_	235,149	
(b) 16/up	73,242	30,617	28,574
Shoulders: (a) Export	1,422	120,133	187,104
(b) Domestic	46,758	5,464	19,585
Boston Butts	19,411	72,781	242,072
Picnics	118,974	34,808	63,975
Tenderloins	12,330	(x)	1,116
Spare Ribs	114,234	55,562	87,200
Fancy Meats	150,290	493,770	606,964
Carcasses and Cuts:			
(a) Sows, L. Clear. Mids.	41,543	176,119	375,557
(b) Hogs. Wilts. & Cumbs.	86,599	3,314,140	5,560,394
Unclassified	287,681	462,991	629,998
CURED AND IN CURE	2,905,870		
Hams: (a) 20/down		4,017,442	4,109,615
	796,532	726,669	961,780
(b) 20/up	101,803	82,003	68,936
Backs: (a) Domestic	233,789	122,076	126,428
(b) Export	148,836	113,447	74,331
Bellies: 16/down	557,558	423,113	496,428
Shoulders	72,121	86,953	73,264
Butts	156,843	171,690	123,070
Picnics	110,648	112,150	133,098
Sides: (a) Dry Salt Meats	48,173	37,125	45,189
(b) Wilts. Cumbs. & F. Ends	548,646	1,935,096	1,808,921
Barrelled	27,200		(198,170
Unclassified	103,721	207,120	(190,170
Total	5,478,958	11,147,326	14,637,873
BEEF Fresh: (a) Bone in	513,082	547,044	393,056
(b) Boneless	581	(x)	(x)
Frozen: (a) Bone in	145,035	202,607	261,504
(b) Boneless	99,516	427,576	473,989
Cured and In Cure	7,125	(x)	(x)
	. 9 230	(%)	
Total	765,339	1,186,391	1,135,849
VEAL Fresh: (a) Bone in	102,914	130,276	168,675
(b) Boneless	592	2,586	7,321
Frozen: (a) Bone in	29,597	78,106	. (700
(b) Boneless	4,502	(10,100	66,360
Total	137,605	210,968	242,356
MUTTON AND LAMB (a) Fresh	43,145	19,849	24,202
(b) Frozen	22,100	13,349	13,694
Total	65,245	33,198	37,896

⁽x) Insufficient reports received, included in total.




with comparative i	HOIGHIES TOT TASE S	year and last month.	9.
COMMODITY	August 1, 1939	August 1, 1940 PRELIMINARY	July 1, 1940 Revised
PORK	lb.	lb.	lb.
FRESH (Not Frozen)	94,385	158,896	166,282
FRESH (Frozen)	390,999	397,662	313,332
Hams: (a) 20/down	136,207		27,389
(b) 20/up	-	53,673	(21,305
Backs: (a) Export Rib	-	-	ma
(b) Boneless Skinless	81,575		(
(c) Heavy Rough Rib	1,558	(30,621	(22,174
(d) Loins	2,321		(
Bellies: (a) 16/down	68,142	16,559	66,799
(b) 16/up	1,036		
Shoulders: (a) Export	340	•••	-
(b) Domestic	1,013	(x)	(x)
Boston Butts	18,325	42,767	28,318
Picnics	14,836	16,742	4,233
Tenderloins	1,206	(x)	5,188
Spare Ribs	9,263	70,880	24,219
Fancy Meats	7,802	14,797	12,277
Carcasses and Cuts:			,
(a) Sows, L. Clear. Mids.	17,259	23,426	26,105
(b) Hogs, Wilts, & Cumbs.	1,335		
Unclassified	28,781	128,197	96,630
CURED AND IN CURE	786,938	692,621	696,441
Hams: (a) 20/down	261,857		
(b) 20/up	2,049	270,297	277,276
Backs: (a) Domestic	69,134	68,205	65,580
(b) Export	-	_	-
Bellies: 16/down	242,000	182,705	162,497
Shoulders	33,531	7,378	30,201
Butts	79,628	85,472	88,366
Picnics	54,724	55,159	37,935
Sides: (a) Dry Salt Meats	12,871	5,161	(8,576
(b) Wilts. Cumbs. & F. Ends	230	(5,101	(
Barrelled	1,388	1,690	(26,010
Unclassified	29,526	16,554	(20,010
Total	1,272,322	1,249,179	1,176,055
BEEF Fresh: (a) Bone in	703,611	529,712	541,251
(b) Boneless	2,762	9,265	2,221
Frozen: (a) Bone in	588,289	836,548	948,298
(b) Boneless	281,362	219,884	212,995
Cured and In Cure	10,730	13,935	10,732
Total	1,586,704	1,609,344	1,715,497
VEAL Fresh: (a) Bone in	68,186	50,653	120,037
(b) Boneless	433	-	
Frozen: (a) Bone in	36,233	100,207	100,270
(b) loneless	3,412	3,896	(100,210
Total	108,264	154,756	220,307
MUTTON AND LAMB (a) Fresh	41,737	25,295	49,396
(b) Frozen	39,031	51,020	52,939
Total	80,768	76,315	102,335

⁽x) Insufficient reports received, included in "unclassified".



LARD AND FANCY MEATS STORAGE STOCKS AT AUGUST 1, 1940

LARD	August 1 1939	August 1, 1940 PRELIMINARY	July 1, 1940 Rovised
	1b.	lb.	lb.
CANADA	4,076,307	4,538,775	4,685,680
Maritimes	65,624	122,657	115,082
Quobec	268,397	437,234	320,131
Ontario	1,708,331	1,512,683	1,466,126
Manitoba	438,172	1,083,220	1,070,340
Saskatchewan	242,799	348,547	319,471
Alberta	1,047,113	647,102	1,126,709
British Columbia	305,871	387,332	267,821
	FANCY ME	A T S	
	Fresh and Fro	zen	
BEEF		1	
CANADA	2,332,204	1,431,677	1,665,105
Maritimes	85,863	83,500	66,643
Quebec	656,994	216,750	397,007
Ontario	774,032	379,849	446,024
Manitoba	326,345	307,282	361,373
Saskatchewan	271,319	200,808	133,431
Alberta	172,254	180,536	189,675
British Columbia	45,397	62,952	70,952
VEAL			
CANADA	327,251	334,303	276,414
Maritimes	7,698	14,192	5,720
Quebec	113,252	141,393	119,613
Ontario	74,176	43,132	51,854
Manitoba	58,885	65,003	42,006
Saskatchewan	22,065	14,452	8,853
Alberta	40,469	46,081	41,234
British Columbia	10,706	10,050	7,134
MUTTON AND LAMB			
CANADA	87,951	104,585	88,053
Maritimes	982	2,951	868
Quebec	19,379	44,591	47,139
Ontario	17,926	9,267	12,383
Manitoba	29,324	28,687	16,371
Saskatchewan	9,163	10,481	5,109
Alberta	8,545	6,100	4,384
British Columbia	2,632	2,508	1,799



AUGUST 1, 1940

11.

MEAT

	MONTREAL	TORONTO	WINNIPEG	VANCOUVER
	lb.	lb.	lb.	lb.
ORK				
Fresh	709,860	991,929	414,200	153,338
Frozen	1,661,353	4,476,493	5,805,314	394,303
Cured and In Cure	3,512,534	3,989,434	3,510,432	657,433
TOTAL	5,033,747	9,457,856	9,729,996	1,205,124
ARD	321,867	521,304	1,081,776	345,296
SEF				
Fresh	843,894	2,074,354	1,083,186	490,958
Frozen	679,070	765,560	909,002	1,055,602
Cured and In Cure	119,755	346,066	32,111	13,935
TOTAL	1,642,719	3,186,480	2,024,299	1,560,495
EAL				
Fresh	170,784	120,767	262,145	42,650
Frozen	1,394,059	340,908	355,793	104,029
TOTAL	1,564,843	461,675	617,933	146,679
UTTON AND LAMB				
Fresh	58,009	109,159	127,338	22,927
Frozen	117,037	48,771	45,108	50,753
TOTAL	175,046	157,930	172,446	73,680

^{*}Including New Westminster.

STATISTICS CANADA LIBRARY
HISTORICA STATISTIQUE CANADA
1010667579

*** ***

SIDE AS PERSON

Taller La

A CONTRACTOR OF THE CONTRACTOR

S-AR - S-A

.

43416