32-012

Cr

AUNADA CANADA

007 11 18M

C A N A D A DEPARTMENT OF TRADE AND COMMERCE DOMINION BUREAU OF STATISTICS AGRICULTURAL BRANCH

Vol. 24

No. 10

# COLD STORAGE HOLDINGS

of

## MEAT AND LARD

in

CANADA

OCTOBER 1, 1941

Published by Authority of the Hon. James A. MacKinnon, M.P., Minister of Trade and Commerce.

+ + +

OTTAWA 1941

Price \$1 a year

1811 1.1 T30

SADADA BARDANAA SADADA ERMADA ALL LY 1981 USADANY BARLADTHÉOUE

#### DEPARTMENT OF TRADE AND COMMERCE DOMINION BUREAU OF STATISTICS AGRICULTURAL BRANCH (Issued Oct. 10, 1941 at 4 p.m. E.D.T.)

Dominion Statistician:	R.H. Coats, LL.D., F.R.S.C.
Chief, Agricultural Branch:	C.F. Wilson, Ph.D.
In Charge, Cold Storage Statistics:	J.K. Finlayson, B.S.A.

#### COLD STORAGE HOLDINGS OF MEAT AND LARD, OCT. 1, 1941

#### ALL MEAT

The Grand Total stocks of all Canadian and Imported meat were

### 65,840,206 lb.

The reported stocks of Canadian meat amounted to <u>61.488.304</u> lb. With an addition of 3,627,000 lb. of estimates for firms failing to report on time, there was a total of 65,115,304 lb. There was an increase of 7.2 million lb. over the total Canadian meat stocks of a year ago, while during September 1941 there was a net "Into-Storage" movement of 6.8 million lb.

#### PORK

The reported holdings of Canadian pork were <u>35,952,208</u> lb. consisting of Fresh 5,263,269 lb; Frozen 8,594,789 lb; and Cured 22,094,150 lb. There was also an estimate of 2,157,000 lb. for late firms, which brought the <u>Grand Total</u> of Canadian pork to 38,109,203 lb. There was an apparent net "Into-Storage" movement of 1.1 million lb. as compared with an "Out-of-Storage" movement of 138 thousand lb. last year.

There were additional reported holdings of Imported Pork amounting

#### to 560,313 lb.

#### LARD

The reported holdings amounted to 2,700,526 lb. Including an estimate of 189,000 lb. for firms failing to report on time, the Grand Total amounted to 2,889,526 lb. which were 609,690 lb. greater than last year. The apparent net "Outof-Storage" movement was 1.1 million lb. Last year there was a similar movement of 1.7 million lb.

#### BEEF

The stocks of Canadian beef were reported as 17,419,915 lb. These consisted of 8,171,505 lb. Fresh; 6,912,378 lb. Frozen; 309,820 lb. Cured; and 2,026,212 lb. Fancy Meats. With an estimate of 1,226,000 lb. for firms failing to report on time, there was a Grand Total of 18,645,915 lb. These stocks are 24 per cent. greater than last month and show an apparent net "Into-Storage" movement of 3.7 million lb. compared with a similar movement of 1.3 million lb. a year ago. The holdings this year are 4.6 million lb. more than last year.

In addition to the Canadian Stocks there were reports of Imported Beef totalling 82,939 lb.

VEAL


These stocks totalled 5,860,563 lb. as reported, being Fresh 1,261,226 lb.; Frozen 4,184,058 lb.; and Fancy Meats 415,279 lb. Adding an estimate of 112,000 lb. for late firms, the Grand Total amounted to 5,972,563 lb. They are 18 per cent. greater than those of last month, there having been an apparent net "Into-Storage" movement of 912,000 lb. during September 1941, while last year there was a similar movement of 437,000 lb.

#### MUTTON AND LAMB

The holdings of Canadian mutton and lamb as reported totalled 2,255,618 lb. consisting of Fresh 466,068 lb; Frozen 1,630,705 lb; and Fancy Meats 158,845 lb. The Grand Total was 2,387,618 lb. when 132,000 lb. were added as an estimate for firms failing to report on time.

The apparent not increase during September was 1.2 million 1b. as compared with a net storage increase of 377,000 1b. during September 1940.

There were reported stocks in addition of Imported mutton and lamb amounting to 81,650 lb.



## COLD STORAGE STOCKS AT OCTOBER 1, 1941 - CANADA

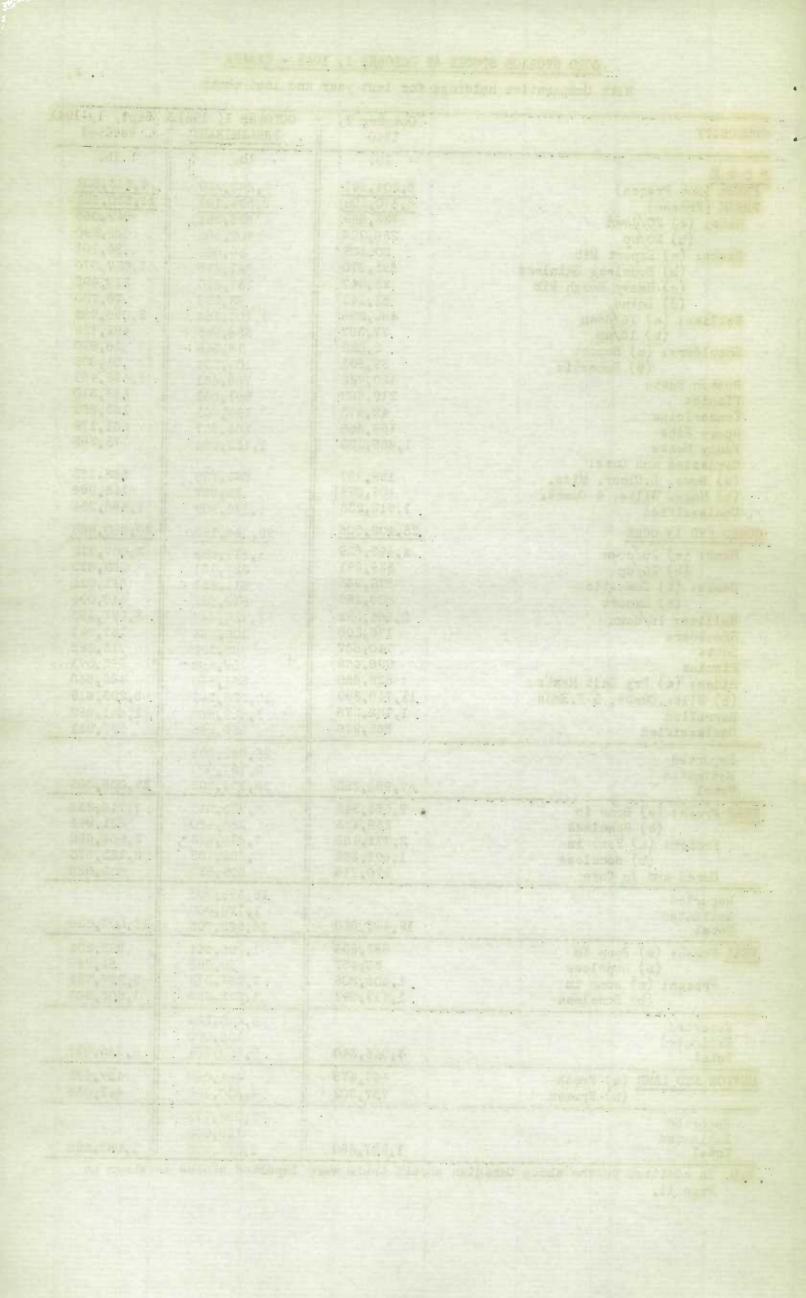
## With Comparative Holdings for last year and last month

.

.....

COMMODITY	October 1, 1940	OCTOBER 1, 1941 PRELIMINARY	Sept. 1, 194 Revised
ORK	1b.	16.	1b.
FRESH (Not Frozen)	6,204,541	5,263,269	4,513,502
FRESH (Frozen)	6,370,205	8,594,789	11,530,625
Hams: (a) 20/down	722,869	624,951	949,068
(b) 20/up	256,726	702,880	832,290
Backs: (a) Export Rib	20,403	39,023	34,101
(b) Boneless Skinless	693,870	661,478	1,027,070
(c) Heavy Rough Rib	23,547	237,320	318,492
(d) Loins	51,242	83,298	70,730
Bellies: (a) 16/down	482,298	1,202,154	2,096,983
(b) 16/up	77,397	336,745	491,122
Shoulders: (a) Export	2,023	18,345	16,670
(b) Domestic	32,591	104,506	81,805
Boston Butts	120,922	786,461	1,438,469
Picnics	219,860	291,842	559,310
Tenderloins	42,473	114,441	162,650
Spare Ribs	159,355	204,657	261,179
Fancy Meats	1,455,305	1,123,294	773,283
Carcasses and Cuts:	2,200,000	1,100,001	
(a) Sows, L.Clear. Mids.	189,997	661,788	585,163
(b) Hogs. Wilts. & Cumbs.	107,094		143,986
Unclassified	1,712,233	25,697	
		1,375,909	1,688,254
CURED AND IN CURE	25,409,506	22,094,150	20,960,968
Hams: (a) 20/down	4,492,829	3,111,883	3,007,715
(b) 20/up	329,291		569,879
Backs: (a) Domestio	875,965	327,171	611,014
(b) Export	808,169	611,651	
Bellies: 16/down	2,664,392	519,656	449,094
Shoulders	176,208	2,737,447	3,277,193
Butts	740,867	108,663	137,941
Pionics	996,469	783,192	713,582
Sides: (a) Dry Salt Meats	528,665	759,554	965,371
(b) Wilts. Cumbs. & F.Ends	11,748,399	531,580	489,640
Barrelled	1,182,276	10,326,241	8,299,619
Unclassified	865,976	1,421,867	1,641,889
010 12 3511 190	000,010	855,245	798,031
Reported		35,952,208	
Estimated		2,157,000	
Total	37,984,252	38,109,208	37,005,095
BEEF Fresh: (a) Bone in	7,563,342	7,938,045	7,746,236
(b) Boneless	236,423	233,460	231,944
Frozen: (a) Bone in	2,771,469	3,819,673	2,504,688
(b) Boneless	1,601,868	3,092,705	2,122,575
Cured and In Cure	270,718	309,820	402,086
			100,000
Reported		15,393,703	
Estimated		1,176,000	
Total	12,443,820	16,569,703	13,007,529
TEAL Fresh: (a) Bone in	882,656	1,205,444	893,204
(b) Boneless	36,487	55,782	61,949
Frozen: (a) Bone in	1,408,805	2,261,372	2,237,721
(b) Boneless	1,717,392	1,922,686	1,502,963
Reported		5,445,284	
Estimated		105,000	
Total	4,045,340	5,550,284	4,695,837
AUTTON AND LAMB (a) Fresh	469,478	466,068	447,492
(b) Frozen	787,902	1,630,705	642,036
(D) LIOZEH	101,306	1,000,100	026,030
Reported		2,096,773	
Estimated		129,000	
1901 Marood	1,257,380	2,225,773	

N.B. In addition to the above Canadian stocks there were Imported stocks as shown on Page 11.



## COLD STORAGE STOCKS AT OCTOBER 1, 1941 - MARITIMES

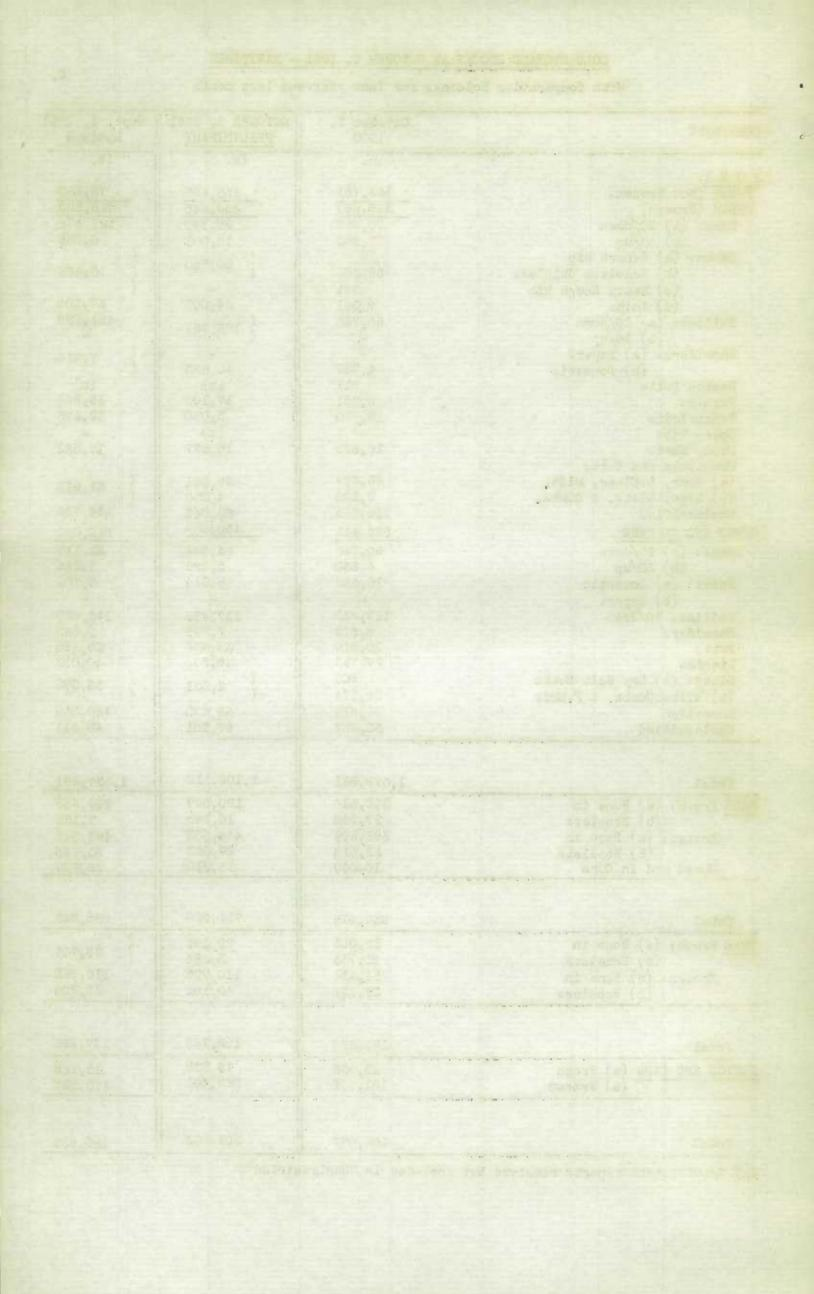
### With Comparative Holdings for last year and last month

.

3

		Sept. 1, 1941 Revised	
1b.	lb.	lb.	
	1 50 000	00.100	
		76,130	
		725,320	
	11	125,876	
	15,021	16,855	
	20,760	1 77 465	
-		( 13,465	
		77 004	
-	1	37,284	
55,785	188,781	251,438	
		1	
1 790	10 633	7,928	
-	11	(x)	
		35,886	
10,920		32,475	
25 875		17,532	
610,015	10,077	11,002	
25 200	05 000	1	
-	11	51,876	
		174 705	
		134,705	
537,442	450,559	523,041	
90,745	94,524	82,117	
4,530	5,096	1,265	
		7,701	
	-		
137.839	139.435	144,629	
		5,333	
	•	26,130	
-	//	20,012	
		11	
	( 2,001	36,892	
	68,875	130,349	
52,857	67,151	68,613	
and the second s		1,324,491	
		293,365	
		2,155	
		493,542	
		80,768	
16,040	18,510	28,193	
830.876	751,528	898,023	
		1	
		38,704	
-			
-		110,725	
21,136	40,152	28,206	
103.356	183,723	177,635	
production (in the standard state and state in the state of the state			
-		15,128	
181,042	280,461	140,527	
	$     \begin{array}{r}         & 143,751 \\         & 398,689 \\         & 70,658 \\         & 17,623 \\         & 52,982 \\         & 361 \\         & 7,041 \\         & 55,785 \\         & 55,785 \\         & 4,789 \\         & 811 \\         & 3,251 \\         & 10,920 \\         & 25,675 \\         & 25,299 \\         & 9,209 \\         & 114,285 \\         & 537,442 \\         & 90,745 \\         & 4,530 \\         & 19,462 \\         & 137,839 \\         & 8,672 \\         & 10,910 \\         & 27,733 \\         & 805 \\         & 98,274 \\         & 85,615 \\     \end{array} $	$\begin{array}{c c c c c c c c c c c c c c c c c c c $	

(x) Insufficient reports received but included in "Unclassified".



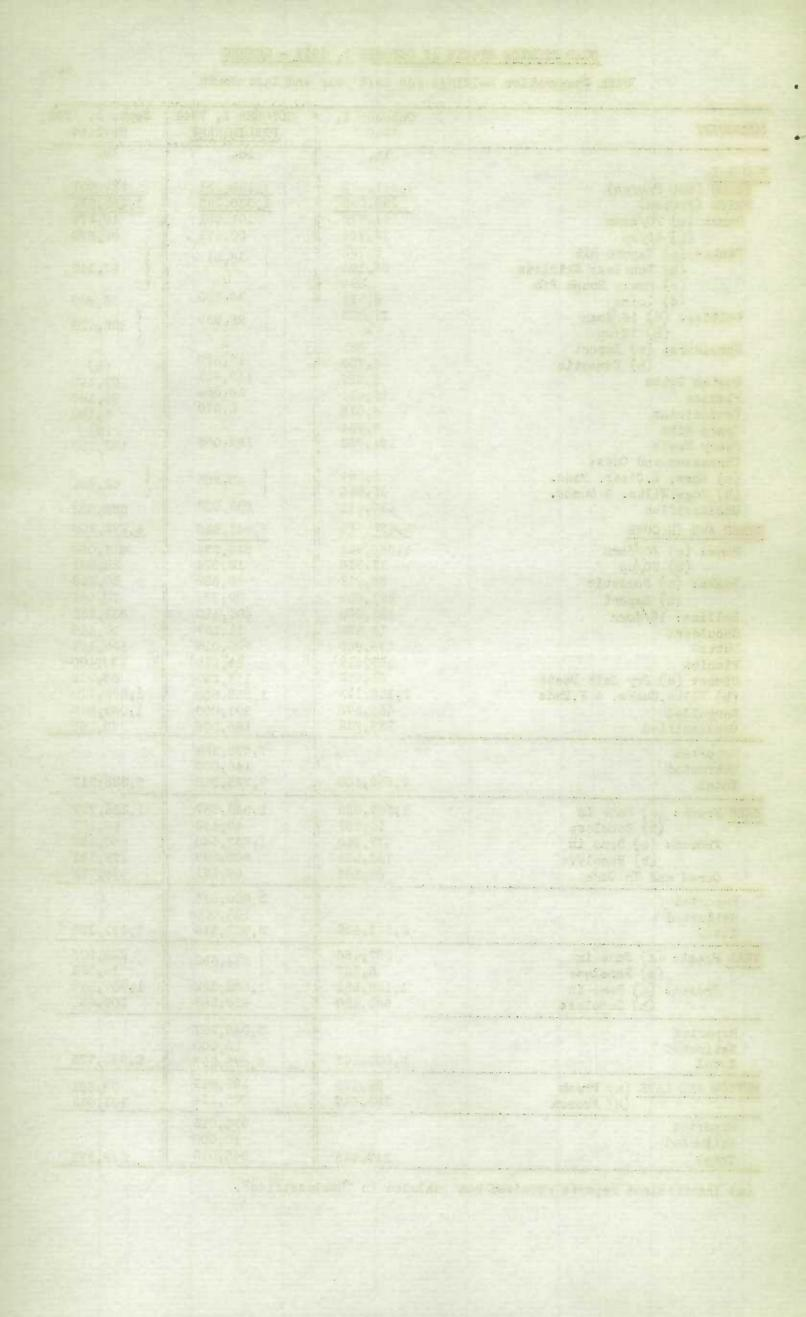
## COLD STORAGE STOCKS AT OCTOBER 1, 1941 - QUEBEC

## With Comparative Holdings for last year and last month

.

OMMODITY	October 1, 1940	OCTOBER 1, 1941 PRELIMINARY	Sept. 1, 19 Revised
	41	lb.	lb.
ORK	lb.	10.	LD.
FRESH (Not Frozen)	1,241,426	1,198,131	822,837
FRESH (Frozen)	999,558	1,335,262	1,233,574
Hams: (a) 20/down	44,779	101,951	46,276
(b) 20/up	27,764	50,271	65,570
Backs: (a) Export Rib	8,792	1	(
(b) Boneless Skinless	86,101	36,615	67,142
(c) Heavy Rough Rib	294	-	UI UI JIIU
(d) Loins	6,514	34,585	18,640
Bellies: (a) 16/down	71,020	1	1
(b) 16/up		99,939	2 122,429
Shoulders: (a) Export	825	-	
(b) Domestic	4,759	17,370	(x)
Boston Butts	6,887	139,911	1
	15,434	69,684	102,142
Picnics	3,018	8,575	95,186
Tenderloins Sname Bibs	6,434		5,150
Spare Ribs	184,966	194,056	(x)
Fancy Meats	101,500	101,000	132,553
Carcasses and Cuts:	5,554	1	1
(a) Sows, L. Clear. Mids.		45,253	42,604
(b) Hogs.Wilts. & Cumbs.	45,946	677 059	
Unclassified	480,471	537,052	535,882
URED AND IN CURE	5,427,424	5,041,935	4,272,306
Hams: (a) 20/down	1,066,541	713,774	615,086
(b) 20/up	27,316	16,974	25,991
	66, 912	38,652	30,248
Backs: (a) Domestic	291,653		
(b) Export	-	89,373	70,554
Bellies: 16/down	423,990	401,110	631,252
Shoulders	14,554	11,167	12,418
Butts	273,959	309,016	198,171
Pionios	383,614	264,518	228,490
Sides: (a) Dry Salt Meats	63,612	111,235	68,916
(b) Wilts.Cumbs. & F.Ends	2,126,173	1,969,558	1,272,770
Barrelled	455,378	991,050	1,039,845
Unclassified	233,722	125,508	78,365
Reported		7,575,328	and strate in the
Estimated		148,000	
Total	7,668,408	7,723,328	6,328,517
EEF Fresh: (a) Bone in	1,367,889	1,543,939	1,236,799
(b) Boneless	44,861	48,449	56,255
Frozen: (a) Bone in	677,349	1,233,648	560,186
(b) Boneless	182,025	905,289	479,151
Cured and In Cure	69,305	69,191	78,772
Reported		3,800,516	
Estimated		103,000	
Total	2,341,429	3,903,516	2,411,163
		1	
EAL Fresh: (a) Bone in	227,466	334,692	226,825
(b) Boneless	5,767	1 000 000	19,321
Frozen: (a) Bone in	1,149,552	1,882,322	1,907,948
(b) Boneless	620,458	832,283	809,681
Reported		3,049,297	
Estimated		23,000	
Total	2,003,243	3,072,297	2,963,775
MUTTON AND LAMB (a) Fresh	93,776	129,819	98,361
(b) Frozen	253,647	805,194	181,012
		935,013	101,010
Reported		10,000	1
Estimated	247 492	945,013	200 000
Total	347,423	510,010	1 279,373

(x) Insufficient reports received but included in "Unclassified".




### COLD STORAGE STOCKS AT OCTOBER 1, 1941 - ONTARIO

With Comparative Holdings for last year and last month

6

COMMOD TTY	Octobor 1, 1940	OCTOBER 1, 1941 PRELIMINARY	Sopt. 1, 194 Rovised
	Ib.		lb.
PORK			
FRESH (Not Frozen)	2,700,584	1,802,700	1,878,884
FRESH (Frozen)	1,611,081	1,497,934	1,992,655
Hams: (a) 20/down	109,021	79,458	122,215
(b) 20/up	6,711	79,645	28,572
Backs: (a) Export Rib	2,484		(
(b) Boneless Skinless	279,059	250,797	( 278,633
(c) Heavy Rough Rib	7,457	(,	(
(d) Loins	33,069	4,592	(x)
Bellios: (a) 16/down	220,548	259,673	485,130
(b) 16/up	60,210	(, 0.10	40,203
Shoulders: (a) Export	-	1.00	-
(b) Domestic	4,064	4,695	10,072
Boston Butts	27,844	173,645	278,724
Pionics	35,572	37,351	160,805
Tenderloins	12,735	29,942	30,046
Sparo Ribs	57,641	76,350	38,514
Fancy Meats	394,391	264,584	214,899
Carcasses and Cuts:			
(a) Sows, L. Clear. Mids.	17,815	43,039	60,410
(b) Hogs. Wilts. & Cumbs.	15,352	11,425	11,944
Unclassified	327,108	182,738	232,488
CURED AND IN CURE	9,327,117	7,482,927	7,478,8Å3
Hems: (a) 20/down	1,605,690	1,085,045	1,182,231
		70,504	60,328
(b) 20/up	65,248 319,250	264,843	231,238
Backs: (a) Domestic	-	155,818	146,727
(b) Export Bellies: 16/down	285,449	971,168	1,023,154
Shoulders	1,010,094	17,346	10,929
Butts	30,264	230,518	230,600
Picnios	181,515	217,716	280,985
	275,901	1.85,360	103,252
Sides: (a) Dry Salt Meats (b) Wilts, Cumbs. & F.Ends	201,357	3,640,300	3,527,765
Barrelled	4,619,784 461,203	264,824	337,332
Unclassified	271,362	379,485	338,294
and the second	511,005	a server of the first of the server of the s	
Reported		10,783,561	
Estimated		294,000	
Total	13,638,782	11,077,561	11,344,380
BEEF Fresh: (a) Bone in	3,291,961	3,351,612	3,344,415
(b) Boneless	139,733	160,469	156,159
Frozen: (a) Bone in	316,319	1,055,425	433,024
(b) Boneless	586,515	1,382,683	940,637
Cured and In Cure	120, 387	187,454	260,849
Reported		6,137,643	
Estimated		178,000	
Total	4,455,415	6,315,643	5,135,084
IOUAL	TJIUUJIIU		0,100,000
VEAL Fresh: (a) Bone in	228,519	275,984	245,692
(o) Boneless	10,039	31,111	37,478
Frozen: (a) Bone in	33,785	60,736	38,616
(b) Boneless	674,055	594,776	408,698
Reported		962,607	
Estimated	010 200	12,000	880 101
Total	946,398	974,607	730,484
MUTTON AND LAMB (a) Fresh	166,712	169,389	158,148
(b) Frozen	131,545	221,300	89,145
And the second sec	1040010		00 1 2 2 0
Roported		390,689	
Estimated		14,000	
Total	298,257	404,683	247,293

(x) Insufficient reports received but included in "Unclassified".




### COLD STORAGE STOCKS AT OCTOBER 1, 1941 - MANITOBA

### With Comparative Holdings for last year and last month

.

COMMODITY	October 1,	OCTOBER 1, 1941	Sept. 1, 1941 Revised
	1940 Lb.	PRELIMINARY	lb.
PORK	and a	10,	10.
FRESH (Not Frozen)	815,996	859,456	591,420
FRESH (Frozen)	1,111,534	1,497,521	2,068,678
Hams: (a) 20/down (b) 20/up	75,671 83,230	, 305,270	16,322 292,578
Backs: (a) Export Rib		-	
(b) Boneless Skinless	160,045	142,262	255,571
(c) Heavy Rough Rib	1,687	14,449	38,044
(d) Loins Bellies: (a) 16/down	2,207 34,448	118,038	259,392
(b) 16/up	4,078	142,891	288,465
Shoulders: (a) Export	99	-	-
(b) Domestic	7,525	(x)	(x)
Boston Butts Picnics	23.849 43,378	125,377 56,685	253,000 56,625
Tenderloins	2,190	2,355	6,012
Spare Ribs	34,101	10,446	20,666
Fancy Meats	263,058	180,360	171,947
Carcasses and Cuts: (a) Sows, L.Clear, Mids.	39,692		1
(b) Hogs. Wilts. & Cumbs.	10,498	246,954	157,912
Unclassified	327,877	152,434	252,144
CURED AND IN CURE	3,445,263	2,579,903	2,456,840
Hamw: (a) 20/down	614,768	354,205	252,692
(b) 20/up	123, 359	102,376	214,777
Backs: (a) Domestic	259,671	87,283	95,164
(b) Export Bellies: 16/down	95,610	125,898	81,387
Shoulders	380,409 14,661	453,317 10,506	560,812 35,436
Butts	55,993	20,587	31,459
Picnios	83,115	52,562	112,068
Sides: (a) Dry Salt Meats	159,411	146,068 1,093,059	182,489
(b) Wiltz. Cumbs, & F. Ends Barrelled	1,412,627 151,709	36,431	719,333 68,522
Unclassified	88,430	97,511	102,701
Reported	and the second	4,936,880	
Estimated		45,000	
Total	5,372,793	4,981,880	5,116,938
BEEF Fresh: (a) Bone in	1,017,911	1,261,948	1,210,090
(b) Boneless	14,492	9,667	9,225
Frozen: (a) Bone in (b) Boneless	250,676 207,879	668,614 308,922	225,605
Cured and In Cure	47,775	14,304	207,025 22,292
Reported	and the second sec	2,263,455	
nopor sou		80,000	
Total	1,538,753	2,343,455	1,674,237
VEAL Fresh: (a) Bone in	171,524	252,847	237,673
(b) Boneless	5,089	5,912	3,030
Frozen: (a) Bone in	12,477	77,673	102,938
(b) Boneless	336,126	327,465	222,220
Reported		663,897	
Total	525,216	15,000 678,897	565,861
	and the second	Contraction of the second s	
MUTTON AND LAMB (a) Fresh (b) Frozen	118,268 133,803	71,187 138,334	68,505 60,120
	and a standard and a subscription of the standard stand		
Total	252,071	209,521	128,625
/ >			

(x) Insufficient reports received but included in "Unclassified".




## COLD STORAGE STOCKS AT OCTOBER 1, 1941 - SASKATCHEWAN

With Comparative Holdings for last year and last month

	October 1,	OCTOBER 1, 1941	Sept. 1, 1941
COMMODITY	1940	PRELIMINARY	Revised
	lb.	1b.	lb.
PORK			
FRESH (Not Frozen)	338,905	383,057	269,968
FRESH (Frozen)	617,154	2,201,516	2,678,221
Hams: (a) 20/down (b) 20/up	73,871 89,801	178,278 224,541	348,323
Backs: (a) Export Rib	4,493	1 1	316,647
(b) Boneless Skinless	46,124	185,179	279,969
(c) Heavy Rough Rib	12,569	86,579	90,043
(d) Loins	617	4,231	421
Bellies: (a) 16/down	48,551	322,166	370,209
(b) 16/up	611	134,393	132,322
Shoulders: (a) Export	1,198	53,463	51,011
(b) Domestic	549		
Boston Butts Picnics	24,096 21,365	242,276	311,280
Tenderloins	5,735	85,407 22,739	109,509
Spare Ribs	10,982	40,173	29,594
Fancy Meats	65,844	162,718	58,931 91,503
Carcasses and Cuts:			51,000
(a) Sows, L.Clear. Mids.	78,012	( 287,790	1 ( 282 000
(b) Hogs. Wilts. & Cumbs.	2,238	1 ( 201, 190	232,086
Unclassified	130,498	171,583	256,267
CURED AND IN CURE	967,899	1,666,539	1,194,318
Hams: (a) 20/down	88,788	277,235	154,780
(b) 20/up	32,570	51,742	159,159
Backs: (a) Domestic	33,910	22,050	27,061
(b) Export	27,820	36,134	23,251
Bellies: 16/down	135,446	125,859	131,098
Shoulders	10,880	5,027	9,026
Butts	19,687	13,369	14,955
Picnics	19,417	34,721	46,494
Sides: (a) Dry Salt Meats	42,593	23,627	98,791
(b) Wilts. Cumbs. & F.Ends	496,935	911,732	403,797
Barrelled Unclassified	10,768 49,085	24,340 140,703	26,463
	10,000	110,100	99,443
			10-22-51-5
Total	1,923,958	4,251,112	4,142,507
BEEF Fresh: (a) Bone in	213,748	388,216	314,080
(b) Boneless	4,037		1
Frozen: (a) Bone in	408,461	78,779	53,51
(b) Boneless Cured and In Cure	144,758	70,049	91,777 (1)
	5,891	(1)	(1)
Reported		537,044	
Estimated Total	776,895	15,000	459,369
		552,044	1 100,000
VEAL Fresh: (a) Bone in	78,122 138	76,737	44,112
(b) Boneless		70 007	
Frozen: (a) Bone in (b) Boneless	29,615 17,929	38,983 7,105	36,393
(0) DOUGTESS	711202	1,100	
Total	125,804	122,825	80,505
MUTTON AND LAMB (a) Fresh	12,458	12,309	14,274
(b) Frozen	16,312	44,716	20,432
Total	28,770	57,025	34,706
		11	


(1) Insufficient reports received not included in Total.



With Comparative Holdings for last year and last month

8

COMMODITY	October 1, 1940	OCTOBER 1, 1941 PRELIMINARY	Sept. 1, 194: Rovised
	16.	lb.	15,
PORK	200	10.	TD°
FRESH (Not Frozon)	792,370	715,282	746,040
FRESH (Frozen	1,259,284	1,232,612	2,251,439
Hams: (a) 20/down (b) 20/up	287,243	115,826	241,385
Backs: (a) Export Rib	31,537 4,634	59,557	112,008
(b) Boneless Skinless	61,812	( 198,617	2 135,477
(c) Heavy Rough Rib	-	( 100,011	182,287
(d) Loins	970	(	6,259
Bollios: (a) 16/down	13,874	145,651	495,628
(b) 16/up	12,323	41,284	(
Shoulders: (a) Export	-	31,557	6,460
(b) Domestic Boston Butts	1,929		
Picnics	<b>19,766</b> 58,435	46,006	367,050
Tenderloins	2,319	18,050 23,362	48,966 41,785
Spare Ribs	20,501	30,989	88,186
Fancy Meats	495,308	294,008	122,626
Carcasses and Cuts:			
(a) Sows, L.Clear. Mids.	13,989	22,375	68,043
(b) Hogs. Wilts. & Cumbs.	19,950		85,400
Unclassified	214,694	204,730	249,279
CURED AND IN CURE	5,028,183	1 2,258,365	4,197,059
Hams: (a) 20/down	814,291	430,700	497,403
(b) 20/up	75,568	80,423	108,173
Backs: (a) Domestio	125,909	119,019	131,503
(b) Export	107,637	112,433	127,093
Bellies: 16/down	367,529	494,965	538,079
Shoulders	76,280	53,109	43,688
Butts	137,424	78,422	94,679
Picnics Sides: (a) Dry Salt Meats	106,535	59,182	165,794
(b) Wilts. Cumbs. & F.Ends	55,661 2,994,511	54,797 2,710,975	28,407 2,340,062
Barrellod	14,060	30,777	32,458
Unclassified	152,778	38,041	89,720
Reported		6,210.137	
Estimated		1,980,000	
Total	7,079,837	7,460,137	7,194,538
BEEF Fresh: (a) Bone in	517,989	638,573	622,538
(b) Boneless	2,552	2 274	4,272
Frozen: (a) Bone in	146,404	87,435	156,323
(b) Boneless	209,058	174,001	194,130
Cured and In Cure	1,945	10,491	860
Reported		912,774	
Estimated		200,000	
Total	877,948	1,112,774	978,123
VEAL Fresh: (a) Bone in	113,366	1 1 200 000	(
(b) Boneless	2,721	192,759	62,066
Frozon: (a) Bone in	43,568	22,389	4,025
(b) Boneless	21,459	1 ( 20,007	6,878
Reported		215,148	
mak 3		30,000	
Total	181,114	245,148	72,969
MUTTON AND LAMB (a) Fresh	22,368	30,637	33,863
(b) Frozen	23,965	73,474	23,697
Reported		1.04.111	
Estimated		15,000	
Total	46,333	119,111	57,560




## COLD STORAGE STOCKS AT OCTOBER 1, 1941 - BRITISH COLUMBIA

With Comparative Holdings for last year and last month

.

COMMODITY	October 1, 1940	OCTOBER 1, 1941 PRELIMINARY	Sept. 1, 1941 Revised
	lb.	lb.	lb.
PORK			
FRESH (Not Frozen	171,509	146,035	128,223
FRESH (Frozen) Hams: (a) 20/down	372,905	339,599	580,738
(b) 20/up	60	38,874	48,131
Backs: (a) Export Rib	-	ens	
(b) Boneless Skinless	7,747	18,026	40,597
(c) Heavy Rough Rib (d) Loins	1,179 824	(x)	5,511
Bellics: (a) 16/down	38,072	86,083	( 142,889
(b) 16/up	175	-	( 110,000
Shoulders: (a) Export (b) Domestic	8,976	(x)	10,997
Boston Butts	19,669	10,108	
Pienies	42,425	(x)	53,022 52,333
Tenderloins	5,556	24,438	17,588
Sparo Ribs	29,696	46,676	52,307
Fancy Meats Carcasses and Cuts:	26,063	10,891	22,223
(a) Sows, L.Clear. Mids.	9,636		11
(b) Hogs. Wilts. & Cumbs.	3,901	(x)	18,874
Unclassified	117,300	104,503	116,266
CURED AND IN CURE	676,178	609,444	844,763
Hams: (a) 20/down	212,006	156,456	223,406
(b) 20/up	200		186
Backs: (a) Domestic	50,851	71,790	88,181
(b) Export Bellies: 16/down	209,085	151,593	248,169
Shoulders	20,897	4,209	21,111
Butts	61,379	98,844	117,582
Picnics	95,154	105,357	111,528
Sides: (a) Dry Salt Meats (b) Wilts.Cumbs. & F.Ends	5,226	8,779	6,785
Barrelled	3,543	5,570	6,920
Unclassified	17,742	6,846	20,895
Reported		1,095,078	
Estimated	1 000 500	420,000	
Total	1,220,592	1,515,078	1,553,724
BEEF Fresh: (a) Bone in	811,530	564,121	726,718
(b) Boneless Frozen: (a) Bone in	3,038	1,465 251,189	2,109
(b) Boneless	579,966 219,115	163,898	582,496 129,087
Cured and In Cure	8,875	6,700	5,873
Reported		987,373	
Estimated		600,000	
Total	1,622,524	1,587,373	1,446,283
VEAL Fresh: (a) Bone in	48,596	58,409	( 10.050
(b) Boneless	P0		40,252
Frozen: (a) Bone in (b) Boneless	85,384 26,229	76,092	64,356
Reported Estimated		247,787 25,000	
Total	160,209	272,787	104 000
			104_608
MUTTON AND LAMB (a) Fresh (b) Frozen	32,861 47,588	36,195 52,226	59,213
Reported	,	98,421	127,103
Estimated		90,000	
Total	80,449	188,421	186,316

(x) Insufficient reports received but included in "Unclassified".



### LARD AND FANCY MEATS


### STORAGE STOCKS AT OCTOBER 1, 1941

With Comparative Holdings for last year and last month

----

LARD	October 1, 1940	OCTOBER 1, 1941 PRELIMINARY	Sept. 1, 1941 Revised
	lb,	1b.	lb.
CANADA	2,279,836	2,889,526*	4,025,260
Maritimes	51,364	73,586	49,672
Quebec	221,520	709,781	486,974
Ontario	867,255	642,103	692,236
Manitoba	338,202	442,159	1,124,239
Saskatchewan	95,691	168,416	361,857
Alberta British Columbia	363,431 342,373	542,642 121,839	883,983 426,299
	FANCY MEATS		
BEEF	Fresh and Frozen		
CANADA	1,555,105	2,076,212*	1,975,674
Maritimes	86,117	167,717	114,097
Quebec	304,189	424,172	463,886
Ontario	408,941	699,836	713,593
Manitoba	361,993	337,129	360,910
Saskatchewan	106,477	189,441	127,172
Alberta	202,942	157,973	142,642
British Columbia	84,446	49,944	53,374
VEAL			
CANADA	371,965	422,279*	364,398
Maritimes	20,657	39,791	32,199
Quebec	176,004	153,604	142,738
Ontario	64,607	76,434	66,678
Manitoba	63,161	104,351	87,294
Saskatchewan	9,992	14,346	14,069
Alberta	26,685	18,371 8,382	9,027 12,393
British Columbia	10,859	0,000	12,000
MUTTON AND LAMB			
CANADA	176,700	161,845*	99,117
Maritimes	2,050	11,170	6,524
Quebec	38,225	51,726	35,608
Ontario	65,354	27,988	16,226
Manitoba	43,420	47,709	28,946
Saskatchewan	14,189	6,449	4,795
Alberta Britich Columbia	9,159	9,962	3,288 3,730
British Columbia	4,303	3,841	0,100

\* Including estimates for lard 189,000 lb. and Fancy Meats, Beef 50,000 lb.; Veal 7,000 lb.; and Mutton and Lamb 3,000 lb. for firms failing to report on time. These estimates are not included in the provincial figures.



COLD STORAGE STOCKS REPORTED IN THE CITIES OF MONTREAL, TORONTO, WINNIPEG AND VANCOUVER\*

11.

	OCTO	BER 1, 1941			
MEAT					
	MONTREAL	TORONTO	WINNIPEG	VANCOUVER*	
PORK					
Fresh	841,515	677,671	858,542	141,607	
Frozen	1,252,085	884,279	1,497,521	331,850	
Cured and in Cure	4,025,603	3,604,114	2,577,877	575,657	
TOTAL	6,119,203	5,166,064	4,933,940	1,049,114	
ARD	427,124	283,861	438,408	95,350	
BEEF					
Fresh	1,342,736	2,788,496	1,269,841	510,910	
Frozen	2,169,278	2,790,257	1,314,359	460,101	
Cured and In Cure	60,891	138,665	14,304	6,700	
TOTAL	3,572,905	5,717,418	2,598,504	977,711	
TEAL					
Fresh	291,924	250,267	258,498	43,316	
Frozen	2,119,570	657,238	509,330	196,404	
TOTAL	2,411,494	907,505	767,828	239,720	
IUTTON AND LAMB					
Fresh	107,320	137,956	71,116	28,633	
Frozen	806,346	232,477	186,043	64,813	
TOTAL	913,666	370,433	257,159	93,446	

\* Including New Westminster.

----

IMPORTED STOCKS OF MEAT IN CANADA

	PORK			BEEF	MUTTON
	Frozen	Cured	Total		& LAMB
	lb.	lb.	lb.	lb.	lb.
Oct. 1, 1941 (preliminary)	264,113	296,200	560,313	82,939	81,650
Oct. 1, 1940	447,606	701,644	1,149,250	83,237	90,713
Sept. 1, 1941 (revised)	156,984	362,377	519,361	44,725	105,925

N.B. These imported stocks are in addition to stocks shown on page 2.

