39-019		
	STATISTICS STATISTIQUE CANADA CANADA	DEC 1 1 1941
	A 8 9 17 1987	
	BIBLIOTHEOUE	
	CANADA	
	DEPARTMENT OF TRADE AN	D COMMERCE
	DOMINION BUREAU OF ST	TATISTICS
	AGRICULTURAL BRA	NCH

Vol. 24

No. 12

# COLD STORAGE HOLDINGS

of

# MEAT AND LARD

in

# CANADA

# **DECEMBER 1, 1941**


Published by Authority of the Hon. James A. MacKinnon, M.P., Minister of Trade and Commerce.

OTTAWA

+ + +

1941

Price \$1 a year



### DEPARTMENT OF TRADE AND COMMERCE DOMINION BUREAU OF STATISTICS AGRICULTURAL BRANCH

(Issued Dec. 10, 1941 at 4 p.m. E.D.T.)

Dominion Statistician:	R.H.	Coats, LL.D., F.R.S.C.
Chief, Agricultural Branch:	C.F.	Wilson, Ph.D.
In Charge, Cold Storage Statistics:	J.K.	Finlayson, B.S.A.

### COLD STORAGE HOLDINGS OF MEAT AND LARD, DEC. 1, 1941

#### ALL MEAT

The Grand Total stocks of all Canadian and Imported meat were 111,451,820 1b. as compared with 87,545,445 lb. at the same date last year.

The reported stocks of Canadian meat amounted to 92,011,478 lb. With an addition of 18,247,000 lb. of estimates for firms failing to report on time, there was a total of 110,358,478 lb. There was an increase of 23.8 million lb. over the total Canadian meat stocks of a year ago, while during November 1941 there was a net "Into-Storage" movement of 18.5 million lb.

#### PORK

The reported holdings of Canadian pork were 50,360,820 lb. consisting of Fresh 5,230,031 lb; Frozen 18,941,359 lb; and Cured 26,189,430 lb. There was also an estimate of 9,198,000 lb. for late firms, which brought the <u>GrandTotal</u> of Canadian pork to 59,658,820 lb. There was an apparent net "Into-Storage" movement of 8.3 million lb. as compared with a similar movement of 10.7 million lb. last year.

There were additional reported holdings of Imported Pork amounting to

### 371,566 lb.

#### LARD

The reported holdings amounted to 4,736,129 lb. Including an estimate of 847,000 lb. for firms failing to report on time, the Grand Total amounted to 5,583,129 lb. which were 2.6 million lb. greater than last year. The apparent net "Into-Storage" movement was 2.2 million lb. Last year there was a similar movement of 706,000 lb.

#### BEEF

The stocks of Canadian beef were reported as 28,544,936 lb. These consisted of 8,110,148 lb. Fresh; 17,086,415 lb. Frozen; 1,028,020 lb. Cured; and 2,320,353 lb. Fancy Meats. With an estimate of 7,018,000 lb. for firms failing to report on time, there was a <u>Grand Total</u> of 35,562,936 lb. These stocks are 31.6 per cent greater than last month and show an apparent net "Into-Storage" movement of 8,5 million lb. compared with a similar movement of 5.9 million lb. a year ago. The holdings this year are 13.4 million lb. greater than last year.

In addition to the Canadian stocks there were reported holdings of Imported Beef totalling 275,761 lb.

#### VEAL

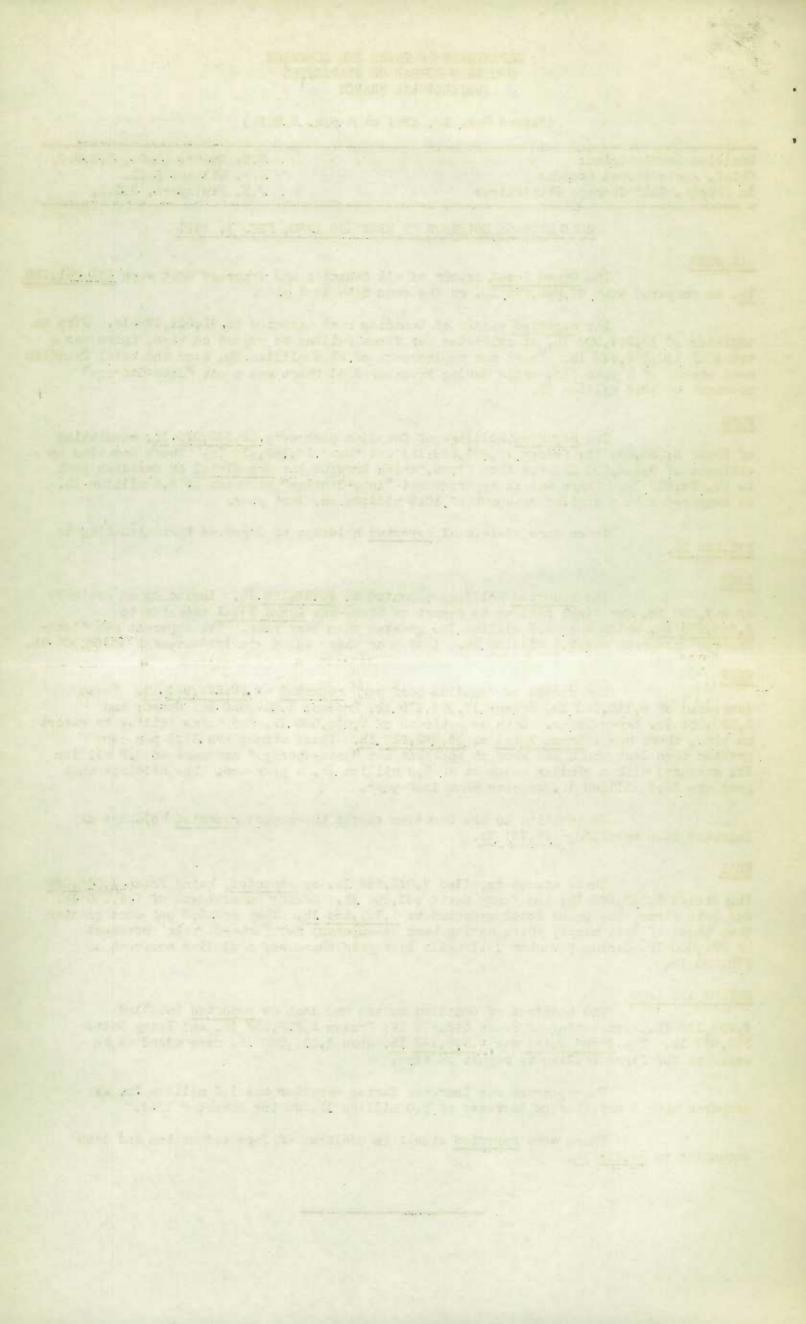
These stocks totalled 7,073,554 lb. as reported, being Fresh 1,036,084 lb.; Frozen 5,543,666 lb; and Fancy Meats 493,804 lb. Adding an estimate of 714,000 lb. for late firms, the Grand Total amounted to 7,787,554 lb. They are 5.3 per cent greater than those of last month, there having been an apparent net "Into-Storage" movement of 394,000 lb. during November 1941 while last year there was a similar movement of 298,000 lb.

#### MUTTON AND LAMB

The holdings of Canadian mutton and lamb as reported totalled 6,032,168 lb., consisting of Fresh 449,678 lb; Frozen 5,329,553 lb. and Fancy Meats 252,937 lb. The Grand Total was 7,349,168 lb. when 1,317,000 lb, were added as an estimate for firms failing to report on time.

The apparent net increase during November was 1.3 million 1b. as compared with a net storage increase of 2.0 million 1b. during November 1940.

There were reported stocks in addition of Imported mutton and lamb amounting to 94,449 lb.



# COLD STORAGE STOCKS AT DECEMBER 1, 1941 - CANADA


# With Comparative Holdings for last year and last month

.

٠

COMMODITY	December 1,	DEC. 1, 1941	Nov. 1, 1941
	1940	PRELIMINARY	Revised
	16,	16.	16.
PORK FRESH (Not Frozen)	7 107 700	5 270 071	8,335,988
FRESH (Frozen)	7,103,309	5,230,031 18,941,359	10,317,473
Hams: (a) 20/down	1,326,335	805,671	593,669
(b) 20/up	153,199	765,959	814,752
Backs: (a) Export Rib	302,640	49,929	51,965
(b) Boneless Skinless	558,642	581,777	546,004
(c) Heavy Rough Rib	45,652	176,921	160,047
(d) Loins	64,668	85,899	139,542
Bellies: (a) 16/down	815,116	1,093,577	972,522
(b) 16/up	10,531	366,905 30,512	334,076 26,261
Shoulders: (a) Export (b) Domestic	148,905 79,080	168,732	72,525
Boston Butts	532,153	680,174	739,895
Picnics	494,909	371,304	351,297
Tenderloins	168,695	319,602	236,081
Spare Ribs	108,432	179,873	182,599
Fancy Meats	2,408,815	2,696,455	1,748,888
Carcasses and Cuts:			
(a) Sows, L.Clear. Mids.	303,056	1,044,515	950,560
(b) Hogs. Wilts. & Cumbs.	5,227,246	7,517,387	665,569
Unclassified	2,061,957	2,006,167	1,731,221
CURED AND IN CURE	31,210 355	26,189,430	32,723,765
Hams: (a) 20/down	4,870,536	3,406,617	4,506,164
(b) 20/up	236,613	226,905	325,010
Backs: (a) Domestic	703 , 763	492,609	663,894
(b) Export	1,099,229	814,018	985,863
Bellies: 16/down	3,167,731	2,459,379	3,060,394
Shoulders Butts	388,637 892,952	126,409	142,024
Picnics	1,088,596	631,957	748,025 835,766
Sides: (a) Dry Salt Meats	334,637	601,321 421,035	601,868
(b) Wilts, Cumbs. & F.Ends	16,331,692	14,667,713	18,347,768
Barrelled	1,248,478	1,405,253	1,263,005
Unclassified	847,491	936,214	1,243,984
Reported		50,360,820	
Estimated		9,198,000	
Total	53,123,695	59,558,820	51,377,226
BEEF Fresh: (a) Bone in	8,290,785	7,719,807	9,561,991
(b) Boneless	199,995	390,341	329,471
Frozen: (a) Bone in	7,238,133	11,208,870	9,983,660
(b) Bonaless	4,201,384	5,877,545	4,165,906
Cured and In Cure	231,910	1,028,020	499,530
Reported		26,224,583	
Estimated Total	20 102 207	6,582,000	24 540 550
	20,162,207	32,806,583	24,540,558
VEAL Fresh: (a) Bone in	779,254	981,340	1,252,733
(b) Boneless Frozen: (a) Bone in	50,059	54,744	109,229
(b) Boneless	1,917,196	3,124,744	3,148,196 2,412,557
		2,418,922	
Reported		6,579,750	
Estimated Total	4,911,174	667,000	6,922,715
		7,246,750	
MUTTON AND LAMB (a) Fresh (b) Frozen	480,883 5,139,302	449,678	691,034
	0,103,006	5,329,553	5,087;931
Reported Estimated		5,779,231	
Total	5,620,185	1,287,000 7,066,231	5,778,965
20041	0,020,100	1,000,201	0,110,900

N.B. In addition to the above Canadian stocks there were Imported stocks as shown on Page 11.



With Comparative Holdings for last year and last month

.

æ

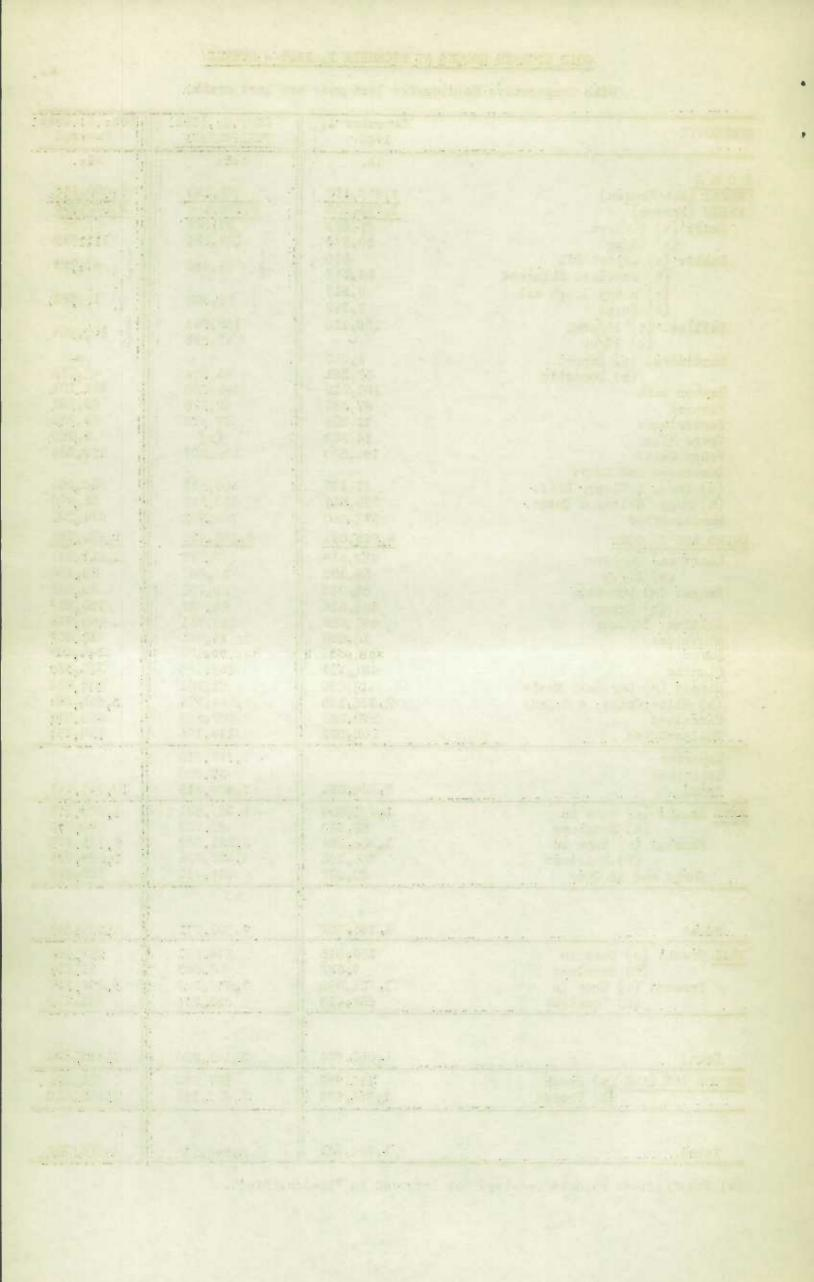
COMMODITY	December 1, 1940	DEC. 1, 1941 PRELIMINARY	Nov. 1, 1941 Revised
	1b.	1b.	1b.
PORK			
FRESH (Not Frozen)	162,373	1 109,467	204,752
FRESH (Frozen)	826,278	444,964	513,252
Hams: (a) 20/down	212,012	92,843	46,121
(b) 20/up	14,507	25,397	14,442
Backs: (a) Export Rib	27,146	8,897	14,662
(b) Boneless Skinless	35,898	( 0,001	(
(c) Heavy Rough Rib	-	-	-
(d) Loins	34,658	44,805	94,676
Bellies: (a) 16/down	107,822	114,340	100,537
(b) 16/up	-	-	-
Shoulders: (a) Export	-	-	9,302
(b) Domestic	19,425	13,358	11 ( 0,000
Boston Butts	46,151	(x)	(x)
Picnics	34,665	18,313	8,782
Tenderloins	9,800	(x)	5,368
Spare Ribs	-	(x)	-
Fancy Meats	40,268	24,027	21,460
Carcasses and Cuts:			
(a) Sows, L.Clear, Mids.	31,086	1	35,143
(b) Hogs. Wilts. & Cumbs.	117,452	44,140	48,862
Unclassified	95,388	58,844	113,897
		11	
CURED AND IN CURE	833,938	459,647	516,949
Hams: (a) 20/down	102,606	1 ( 02 070	1 ( 110 100
(b) 20/up	5,541	81,230	( 116,106
Backs: (a) Domestic	5,929	1 ( 07 074	( 7 701
(b) Export	-	27,914	7,381
Bellies: 16/down	132,427	120,133	150,008
Shoulders	14,463	7,996	7,745
Butts	23,181	22,838	20,156
Picnics	33,659	16,794	20,437
Sides: (a) Dry Salt Meats	1,760	1 1	1,533
(b) Wilts.Cumbs. & F.Ends	372,575	120,513	53,046
Barrelled	85,643	57,545	67,964
Unclassified	56,154	14,684	72,573
Reported		1,014,078	
Estimated		240,000	
Total	1,822,589	1,254,078	1,234,953
BEEF Fresh: (a) Bone in	246,051	122,589	201,076
(b) Boneless	5,244	2,657	9,908
Frozen: (a) Bone in	566,998	574,327	1,060,370
(b) Boneless	257,897	298,781	62,822
Cured and In Cure	5,380	23,454	39,411
Reported		1,021,808	
Estimated		460,000	
Total	1,081,570	1,481,808	1,373,587
VEAL Fresh: (a) Bone in	10,584	25,445	30,650
(b) Bone less	5,123	9,580	1,816
Frozen: (a) Bone in	52,846	116,824	104,255
(b) Boneless	117,932		58,810
Reported		151,849	
Estimated		42,000	
Total	186,485	193,849	195,531
MUTTON AND LAMB (a) Fresh	3,166	3,637	12,295
(b) Frozen	868,021	711,195	634,057
			11
Reported		714,832	
Reported Estimated .		714,832 215,000	

(x) Insufficient reports received but included in "Unclassified".

. the second s ...... 10 1 10 100 100 100 0 1 1 10 10 100 0 1 10 • 25 a 111 and and the same second and a surre Appendia and A Contraction of the second and the party -72. • B., 3 . ... 1 - . \* and and . . . and in 1 . T . . . 1.7 • . . . . e - 1 C BROADT . . . -----• 3. 16: 11. <u>ti</u> ----• • • -A. 1. 9 4 ÷ 1.11 1 i .1 . -----. e 741 ۹. -9 11 . + ..... , A. 1ª į. 6 

FORK FRESH (Not Frozen) FRESH (Frozen) Hams: (a) 20/down (b) 20/up Backs: (a) Export Rib (b) Boneless Skinless (c) Heavy Rough Rib (d) Loins Bellies: (a) 16/down (b) 16/up Shoulders: (a) Export (b) Domestic Boston Butts Picnics Tenderloins	1b. 1,336,130 1,743,900 85,623 30,970 548 54,247 9,547 7,149 168,138 1,020 30,351 102,535	$     1b.     872,280          \overline{2,774,885}     91,606     192,354     (     94,285     (     22,893     135,741     47,693     84,854     $	lb. <u>1,400,116</u> <u>2,032,974</u> <u>99,511</u> 111,639 { 41,799 { 15,661 { 102,604
FRESH (Not Frozen) FRESH (Frozen) Hams: (a) 20/down (b) 20/up Backs: (a) Export Rib (b) Boneless Skinless (c) Heavy Rough Rib (d) Loins Bellies: (a) 16/down (b) 16/up Shoulders: (a) Export (b) Domestic Boston Butts Picnics Tenderloins	1,743,900 85,623 30,970 548 54,247 9,547 7,149 168,138 1,020 30,351 102,535	$     \begin{array}{r}       \frac{2,774,885}{91,606} \\       192,354 \\       \left( 94,285 \\       \left( 22,893 \\       135,741 \\       47,693 \\       -       \end{array} \right) $	$ \begin{array}{c}     \hline         2,032,974 \\                                    $
FRESH (Frozen) Hams: (a) 20/down (b) 20/up Backs: (a) Export Rib (b) Boneless Skinless (c) Heavy Rough Rib (d) Loins Bellies: (a) 16/down (b) 16/up Shoulders: (a) Export (b) Domestic Boston Butts Picnics Tenderloins	1,743,900 85,623 30,970 548 54,247 9,547 7,149 168,138 1,020 30,351 102,535	$     \begin{array}{r}       \frac{2,774,885}{91,606} \\       192,354 \\       \left( 94,285 \\       \left( 22,893 \\       135,741 \\       47,693 \\       -       \end{array} \right) $	$ \begin{array}{c}     \hline         2,032,974 \\         99511 \\         111,639 \\         41,799 \\         (15,661 \\         (         15,661 \\         (         )         (         )         $
Hams: (a) 20/down (b) 20/up Backs: (a) Export Rib (b) Boneless Skinless (c) Heavy Rough Rib (d) Loins Bellies: (a) 16/down (b) 16/up Shoulders: (a) Export (b) Domestic Boston Butts Picnics Tenderloins	85,623 30,970 548 54,247 9,547 7,149 168,138 1,020 30,351 102,535	91,606 192,354 (94,285 (22,893 135,741 47,693	111,639       41,799       15,661
<ul> <li>(b) 20/up</li> <li>Backs: (a) Export Rib <ul> <li>(b) Boneless Skinless</li> <li>(c) Heavy Rough Rib</li> <li>(d) Loins</li> </ul> </li> <li>Bellies: (a) 16/down <ul> <li>(b) 16/up</li> </ul> </li> <li>Shoulders: (a) Export <ul> <li>(b) Domestic</li> </ul> </li> <li>Boston Butts <ul> <li>Picnics</li> <li>Tenderloins</li> </ul> </li> </ul>	30,970 548 54,247 9,547 7,149 168,138 - 1,020 30,351 102,535	192,354 (94,285 (22,893) 135,741 47,693	{ 41,799 { 15,661
Backs: (a) Export Rib (b) Boneless Skinless (c) Heavy Rough Rib (d) Loins Bellies: (a) 16/down (b) 16/up Shoulders: (a) Export (b) Domestic Boston Butts Picnics Tenderloins	548 54,247 9,547 7,149 168,138 - 1,020 30,351 102,535	(94,285 (22,893 135,741 47,693	{ 41,799 { 15,661
<pre>(b) Boneless Skinless (c) Heavy Rough Rib (d) Loins Bellies: (a) 16/down (b) 16/up Shoulders: (a) Export (b) Domestic Boston Butts Picnics Tenderloins</pre>	9,547 7,149 168,138 1,020 30,351 102,535	<pre>{ 22,893     135,741     47,693     -</pre>	( 15,661
<pre>(c) Heavy Rough Rib (d) Loins Bellies: (a) 16/down (b) 16/up Shoulders: (a) Export (b) Domestic Boston Butts Picnics Tenderloins</pre>	7,149 168,138 1,020 30,351 102,535	135,741 47,693	1
<pre>(d) Loins Bellies: (a) 16/down     (b) 16/up Shoulders: (a) Export     (b) Domestic Boston Butts Picnics Tenderloins</pre>	168,138 - 1,020 30,351 102,535	135,741 47,693	1
<ul> <li>(b) 16/up</li> <li>Shoulders: (a) Export</li> <li>(b) Domestic</li> <li>Boston Butts</li> <li>Picnics</li> <li>Tenderloins</li> </ul>	1,020 30,351 102,535	47,693	( 102,604
Shoulders: (a) Export (b) Domestic Boston Butts Picnics Tenderloins	30,351 102,535	84 . 854	-
(b) Domestic Boston Butts Picnics Tenderloins	102,535	84.854	
Picnics Tenderloins	-	01,001	49,274
Tenderloins		142,666	143,101
	37,481	62,990	60,462
	12,028	17,675	22,955
Spare Ribs	14,323	(x)	2,950
Fancy Meats	199,860	299,807	368,824
Carcasses and Cuts:	77 307	700 077	250 105
(a) Sows, L.Clear. Mids.	13,123	300,617	256,185 83,476
(b) Hogs, Wilts. & Cumbs.	199,517 777,440	520,743 760,961	685,203
Unclassified			
CURED AND IN CURE	5,526,034	4,122,654	7,510,353
Hams: (a) 20/down	917,819	753,797	1,447,211
(b) 20/up	55,103	27,367	29,468
Backs: (a) Domestic	53,027	55,432	94,862
(b) Export	228,516	63,887	150,226
Bellies: 16/down	453,528	426,731	480,662
Shoulders Butts	13,589 215,688	11,882 229,129	249,009
Picnics	420,711	186,120	312,323
Sides: (a) Dry Salt Meats	9,085	61,701	107,228
(b) Wilts. Cumbs. & F.Ends	2,376,160	1,424,924	3,646,629
Barrelled	579,969	762,489	830,911
Unclassified	202,839	119,195	150,151
Reported		7,769,819	
Estimated		37,000	
Total	8,606,064	7,806,819	10,943,443
BEEF Fresh: (a) Bone in	1,471,300	1,861,631	1,806,873
(b) Boneless	63,613	60,720	76,073
Frozen: (a) Bone in	1,825,229	3,221,066	2,145,498
(b) Boneless	755,263	1,823,524	1,369,873
Cured and In Cure	60,097	834,430	110,330
Total	4,175,502	7,801,371	5,508,647
VEAL Fresh: (a) Bone in	159,845	274,281	246,485
(b) Boneless	7,375	8,033	21,297
Frozen: (a) Bone in	1,228,988	1,968,300	1,975,797
(b) Boneless	656,416	851,366	844,118
Total	2,052,624	3,101,980	3,087,697
MUTTON AND LAMB (a) Fresh	110,982	107,960	125,694
(b) Frozen	1,643,529	2,438,142	1,881,020
Tatal	1,754,511	2 546 100	2,006,714
Total	T) LOT (	2,546,102	N,000,111

(x) Insufficient reports received but included in "Unclassified".



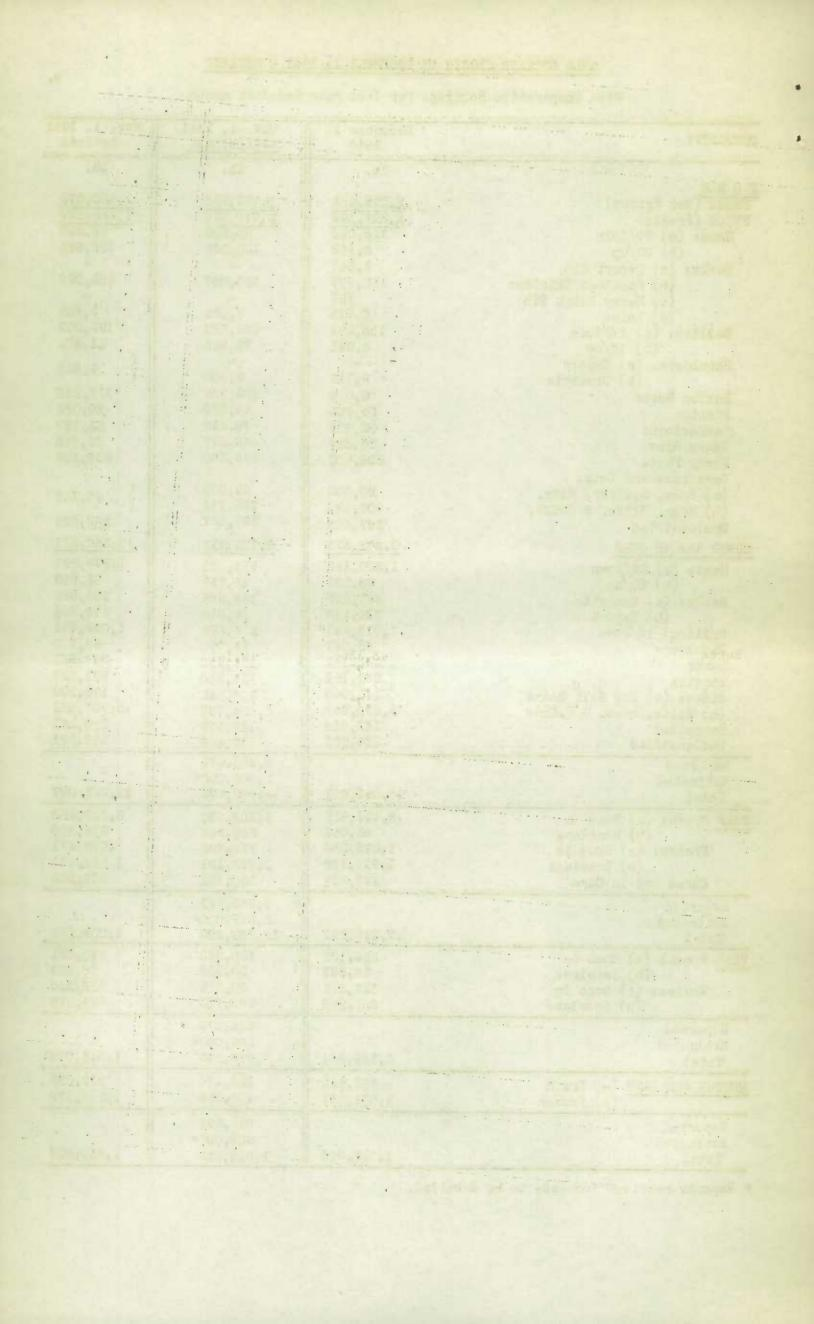
# COLD STORAGE STOCKS AT DECEMBER 1, 1941 - ONTARIO

With Comparative Holdings for last year and last month

.

COMMODITY	December 1, 1940	DEC. 1, 1941 PRELIMINARY	Nov. 1, 1941 Revised
	lb.	16.	1b.
PORK			
FRESH (Not Frozen)	2,095,486	1,331,935	2,500,073
FRESH (Frozen)	2,297,148	2,418,826	1,655,697
Hams: (a) 20/down	195,062	92,878	66,906
(b) 20/up	3,162	128,074	133,655
Backs: (a) Export Rib	1,541	-	100 050
(b) Boneless Skinless	122,607	117,067	162,056
(c) Heavy Rough Rib (d) Loins	757 6,795	5,455	4,832
Bellies: (a) 16/dowh	118,291	152,160	193,507
(b) 16/up	4,041	75,746	31,804
Shoulders: (a) Export			11 (
(b) Domestic	9,764	2,900	4,843
Boston Butts	75,034	103,935	117,518
Picnics	38,604	44,239	70,036
Tenderloins	52,517	76,256	53,187
Spare Ribs	21,837	66,219	72,678
Fancy Meats	528,502	336,286	429,109
Carcasses and Cuts:	020,002	000,000	100,100
(a) Sows, L.Clear. Mids.	23,360	56,070	(
(b) Hogs. Wilts. & Cumbs.	807,929	765,714	46,767
Unclassified	287,345	395,827	268,799
			11
CURED AND IN CURE	9,665,373	5,103,713	10,366,277
Hams: (a) 20/down	1,520,143	733,081	1,376,397
(b) 20/up	46,252	48,319	63,649
Backs: (a) Domestic	342,585	144,565	268,084
(b) Export	214,410	99,610	316,981
Bellies: 16/down	1,016,491	573,355	1,002,771
Shoulders	85,584	22,674	69,770
Butts	326,931	144,796	254,801
Picnics	269,151	138,260	231,322
Sides: (a) Dry Salt Meats	142,940	108,442	148,509
(b) Wilts.Cumbs. & F.Ends	4,999,947	2,654,789	5,907,531
Barrelled	466,618	116,378	280,261
Unclassified	234,321	319,444	446,201
Reported		8,854,474	
Estimated		5,808,000*	
Total	14,058,007	14,662,474	14,522,047
BEEF Fresh: (a) Bone in	3,822,832	2,207,730	3,909,468
(b) Boneless	83,042	299,254	218,386
Frozen: (a) Bone in	1,278,254	377,695	2,070,471
(b) Boneless	1,924,188	1,667,191	1,524,431
Cured and In Cure	137,897	130,423	286,935
Reported		4,682,293	
Estimated		5,587,000*	
Total	7,246,213	10,269,293	8,009,691
VEAL Fresh: (a) Bone in	254,184	130,922	310,731
(b) Boneless	26,661	30,793	78,859
Frozen: (a) Bone in	123,571	60,775	319,110
(b) Boneless	951,968	592,783	834,378
Reported		815,273	
Estimated		564,000*	
Total	1,356,384	1,379,273	1,543,078
	212,528	133,470	267,019
MUTTON AND LAMB (a) Fresh		488,824	
(b) Frozen	1,531,431	400,064	1,263,678
Reported		622,294	
Estimated		926,000*	
Total	1,743,959	1,548,294	1,530,697

\* Reports received too late to be detailed.



.

3

	lb.	1b.	lb.
PORK			1 045 105
FRESH (Not Frozen)	1,247,972	1,312,332	$\frac{1,245,187}{2,253,938}$
FRESH (Frozen) Hams: (a) 20/down	4,588,643 360,158	<u>6,965,048</u> <u>115,433</u>	31,791
(b) 20/up	39,289	279,408	269,319
Backs: (a) Export Rib	72,131		-
(b) Boneless Skinless	159,679	157,439	160,468
(c) Heavy Rough Rib	680	1 (	49,538
(d) Loins	10,155	61,015	
Bellies: (a) 16/down	105,947	170,668	114,688
(b) 16/up	1,158	154,023	130,709
Shoulders: (a) Export	111,519	7 570	(x)
(b) Domestic	10,429 153,575	7,579 181,449	154,404
Boston Butts Picnics	65,311	102,958	97,873
Tenderloins	27,028	65,259	27,022
Spare Ribs	15,633	18,968	22,358
Fancy Meats	598,947	785,868	317,046
Carcasses and Cuts:			
(a) Sows, L.Clear. Mids.	158,619	432,750	374,744
(b) Hogs. Wilts. & Cumbs.	2,311,619	4,256,730	315,224
Unclassified	386,766	175,501	188,754
CURED AND IN CURE	5,138,486	6,238,747	5,246,791
Hams: (a) 20/down	736,260	707,364	642,208
(b) 20/up	62,364	86,517	120,745
Backs: (a) Domestic	114,638	78,129	101,903
(b) Export	310,936	329,686	282,235
Bellies: 16/down	586,298	449,462	529,760
Shoulders	19,903 43,335	11,698 18,161	12,199 24,982
Butts Picnics	122,784	92,928	60,560
Sides: (a) Dry Salt Meats	122,339	153,686	223,130
(b) Wilts. Cumbs. & F.Ends	2,796,714	3,763,428	2,918,268
Barrelled	57,957	385,174	37,885
Unclassified	164,958	162,514	292,916
Total	10,975,101	14,516,127	8,745,916
BEEF Fresh: (a) Bone in	1,061,135	1,381,367	1,594,955
(b) Boneless	16,358	8,168	10,448
Frozen: (a) Bone in	1,435,110	4,490,594	2,894,767
(b) Boneless	667,767	1,130,240	657,500
Cured and In Cure	10,588	15,579	31,937
Total	3,190,958	7,025,948	5,189,607
VEAL Fresh: (a) Bone in	124,374	248,697	327,038
(b) Bone less	597	1,590	4,047
Frozen: (a) Bone in	75,784	490,185	292,560
(b) Boneless	285,438	650,268	485,178
Total	486,193	1,390,740	1,108,823
MUTTON AND LAMB (a) Fresh	32,411	89,045	103,102
(b) Frozen	806,643	1,143,179	822,464
Total	839,054	1,232,224	925,566
		1 230003002	
		55	

(x) Insufficient reports received but included in "Unclassified".

1

and the second second

n

t.

	· · · ·	anna an tala wa mari i a pi i thombandan in siya i i A tala i	terrer of an and the second
and a contact of a second second second	and the second of the second sec	1. The second second second property second property and a second sec	effective at a to a second at a second se
		•	
· · ··· ···		a construction and a second	
1		and a second and a special special second special spec	
	1	· · · · · · · · · · · · · · · · · · ·	
	100.10.01	1	The second second second second second
		A A A A A A A A A A A A A A A A A A A	
	-		
	A Read		
	12 3.6. 6-		
		5	
		1	
· * ·	ie en e	in the second second	
			and the second se
	4 * 4	e and the second second second	
: 		1	
	3		and the second
	1		
40.00		I I I I I I I I I I I I I I I I I I I	
	· · · · · · · · · · · · · · · · · · ·		
		ine ine	

## COLD STORAGE STOCKS AT DECEMBER 1, 1941 - SASKATCHEWAN


# With Comparative Holdings for last year and last month

.

3

COMMODITY	December 1, 1940	DEC. 1, 1941 PRELIMINARY	Nov. 1, 19 Revised
	lb.	1 16.	16.
ORK	54 <b>2</b> 0.04	507.054	
FRESH (Not Frozen) FRESH (Frozen)	547,284 1,537,003	597,954	560,322
Hams: (a) 20/down	1,537,003	2,738,724 202,033	171,628
(b) 20/up	49,415	65,356	112,457
Backs: (a) Export Rib	55,389	. (	23,572
(b) Boneloss Skinless	62,866	1 ( 100 005	106,709
(c) Heavy Rough Rib	34,668	190,605	(
(d) Loins	3,938	. (	( 5,835
Bellies: (a) 16/down	121,148	164,528	215,309
(b) 16/up	2,061	75,031	130,19
Shoulders: (a) Export	36,366	82,171	24,040
(b) Domestic	1,847		
Boston Butts	80,039	115,292	218,12
Picnics Tenderloins	69,718	51,226	26,16
Spare Ribs	15,809 17,127	46,619 33,143	35,62
Fancy Meats	248,794	450,911	34,41
Carcasses and Cuts:	NEO' IOT	100,011	110,010
(a) Sows, L.Clear. Mids.	49,661	(	165,17
(b) Hogs. Wilts. & Cumbs.	402,522	1,028,248	135,88
Unclassified	123,273	233,561	161,40
URED AND IN CURE	2,235,917	3,345,514	2,189,679
Hams: (a) 20/down			
(b) 20/up	243,460	199,529	139,32
Backs: (a) Domestic	24,835	13,147	43,220
(b) Export	20,357 81,813	115,018	24,14
Bellies: 16/down	133,032	164,504	59,41
Shoulders	5,035	10,677	6,149
Butts	28,458	15,935	9,81
Pienies	14,992	12,664	16,442
Sides: (a) Dry Salt Meats	19,720	33,441	26,993
(b) Wilts. Cumbs. & F. Ends	1,579,431	2,569,201	1,587,773
Barrelled	34,541	(x)	2,36
Unclassified	50,243	211,398	167,383
Total	4,320,204	6,682,192	4,492,095
SEF Fresh: (a) Bone in	247,183	442,941	400,193
(b) Boneless	1,599		2,828
Frozen: (a) Bone in	552,610	515,327	403,885
(b) Boneless Cured and In Cure	221,904	205,167	116,980
Cureu and in cure	1,747	(1)	2,78
Total	1,025,043	1,163,435	926,674
EAL Fresh: (a) Bone in	56,176	86,095	(
(b) Boneless	196	-	94,586
Frozen: (a) Bone in	244,798	122,724	93,550
(b) Boneless	15,678	11,191	19,140
Total	316,848	220,010	207,276
TTON AND LAMB (a) Fresh	8,991	20,666	72,695
(b) Frozen	107,981	155,417	70,015
Total	116,972	176,083	142,710

(1) " " not " " "Total".



# COLD STOPAGE STOCKS AT DECEMBER 1, 1942 - ALBERTA

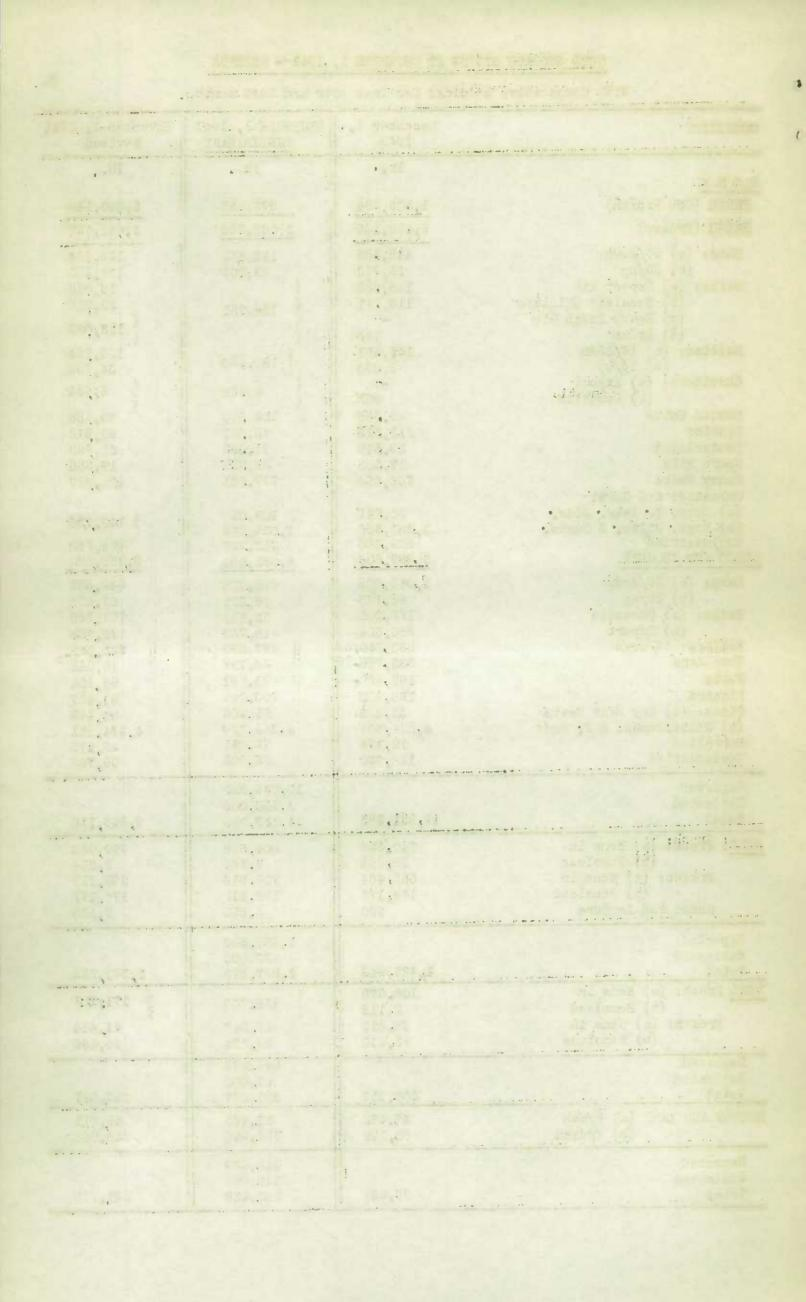
With Comparative Holdings for last year and last month.

.

2

COMMODITY	December 1, 1940	DECEMBER 1, 1941 PRELIMINARY	November 1, 194 Revised
DODK	lb.	16.	lb.
PORK FRESH (Not Frozen)	1,503,394	872,553	2,240,119
	Provide the Provid		
FRESH (Frozen)	3,418,185	3,082,286	1,651,727
Hams: (a) 20/down	196,385	142,334	129,626
(b) 20/up Backs: (a) Export Rib	15,796 145,885	69,203	173,180 15,068
(b) Boneless Skinless	116,261	184,951	59,516
(c) Heavy Rough Rib	-	( 101,001	128,099
(d) Loins Bellies: (a) 16/down	725 145,491		125,165
(b) 16/up	3,096	198,480	34,956
Shoulders: (a) Export	-	4,416	6,634
(b) Domestic Boston Butts	460	102,670	70,466
Picnics	42,935 215,312	75,453	68,812
Tenderloins	39,548	71,442	53,998
Spare Ribs	17,005	35,021	19,356
Fancy Meats	766,864	777,661	420,727
Carcasses and Cuts:	01 041	105 000	1
(a) Sows, L.Clear. Mids. (b) Hogs. Wilts. & Cumbs.	21,241 1,381,866	105,020	140;736
Unclassified	309,315	282,727	205,388
CURED AND IN CURE	6,999,804	6,082,084	6,056,270
Hams: (a) 20/down	1,043,808	675,775	549,535
(b) 20/up	42,178	48,522	62,471
Backs: (a) Domestio	122,205	93,413	101,388
(b) Export	263,554	248,759	175,723
Bellies: 16/down	586,350	427,513	525,399
Shoulders Butts	235,785 168,460	46,798 71,591	15,045
Picnics	156,502	100,147	85,104 81,407
Sides: (a) Dry Salt Meats	32,229	51,906	89,443
(b) Wilts.Cumbs. & F. Ends	4,206,605	4,144,726	4,234,521
Barrelled Unclassified	19,178 122,950	79,031 93,903	40 <b>,472</b> 95 <b>,</b> 762
	160,000		55,702
Reported Estimated		10,036,923 3,100,000	
Total	11,921,383	13,136,923	9,948,116
EEF: Fresh: (a) Bone in (b).Boneless	710,366 25,294	804,578 7,784	790,036 7,524
Frozen: (a) Bone in	552,464	708,816	398,287
(b) Boneless	139,175	272,812	176,177
Cured and In Cure	650	3,550	9,558
Reported		1,797,540	
Estimated		430,000	
Total	1,427,949	2,227,540	1,381,582
EAL Fresh: (a) Bone in (b) Boneless	106,078	135,906	171;722
Frozen: (a) Bone in	2,116 69,313	87,247	61,444
(b) Boneless	23,210	21,124	24,455
Reported		244,277	
Estimated		57,000	
Total	200,717	301,277	257,621
NUTTON AND LAMB (a) Fresh	37,462	21,463	45,711
(b) Frozen	60,199	124,976	246,062
Reported		146,439	
Estimated		140,000	
Total	97,661	286,439	291,773

8.



## COLD STORAGE STOCKS AT DECEMBER 1, 1941 - BRITISH COLUMBIA

With Comparative Holdings for last year and last month


.

3

COMMODITY	December 1, 1940	DEC. 1, 1941 PRELIMINARY	Nov. 1, 194 Revised
	16.	1 lb.	16.
ORK FRESH (Not Frozen)	210 670	122 510	185,419
FRESH (Frozen)	<u>210,670</u> <u>398,874</u>	<u>133,510</u> 516,626	467,791
Hams: (a) 20/down	114,733	010,020	401,191
(b) 20/up	60	74,711	58,816
Backs: (a) Export Rib			
(b) Boneless Skinless	7,084	6,055	14,119
(c) Heavy Rough Rib	1,001	-	-
(d) Loins	1,248	1,059	948
Bellies: (a) 16/down	48,279	11 (	127,125
(b) 16/up	175	172,072	-
Shoulders: (a) Export	-		-
(b) Domestic	6,804	3,966	1,132
Boston Butts	31,884	(x)	19,562
Picnics	33,818	16,125	19,170
Tenderloins	11,965	39,214	37,928
Spare Ribs	22,507	23,817	30,842
Fancy Meats	25,580	21,895	16,149
Carcasses and Cuts:		1	1
(a) Sows, L.Clear. Mids.	5,966	(	11 (
(b) Hogs. Wilts, & Cumbs.	6,341	18,962	13,940
Unclassified	82,430	138,750	128,060
URED AND IN CURE	810,803	837,071	837,446
Hams: (a) 20/down	306,440	257,965	( 010 000
(b) 20/up	340	909	240,829
Backs: (a) Domestic	45,022	50,214	67,420
(b) Export Bellies: 16/down	259,605	297,681	265,136
Shoulders	14,278	14,684	19,449
Butts	86,899	129,507	104,160
Picnics	70,797	54,408	113,275
		11 (	11
Sides: (a) Dry Salt Meats	6,564 260	11,991	5,032
(b) Wilts.Cumbs. & F.Ends Barrelled	4,572	4,076	3,145
Unclassified	16,026	15,636	19,000
Reported		1,487,207	1
Estimated		13,000	
Total	1,420,347	1,500,207	1,490,656
EEF Fresh: (a) Bone in	731,918	900,026	859,392
(b) Boneless	4,845	10,703	4,307
Frozen: (a) Bone in	1,027,468	1,321,045	1,010,382
(b) Boneless	235,190	479,830	258,117
Cured and In Cure	15,551		18,572
	10,001	17,694	10,016
Reported		2,729,298	
Estimated		105,000	
Total	2,014,972	2,834,298	2,150,770
EAL Fresh: (a) Bone in	68,013	82,620	72,420
(b) Boneless	7,991	2,122	2,311
Frozen: (a) Bone in	121,896	335,990	301,480
(b) Boneless	114,023	234,889	146,478
	111,000	601,003	110,110
Reported		655,621	
Estimated		4,000	
Total	311,923	659,621	522,689
ITTON AND LAMP (a) Frach			
AUTTON AND LAMB (a) Fresh	75,343	73,437	64,518
(b) Frozen	121,498	267,820	170,635
Reported		341,257	
Estimated		6,000	
Total	196,841	347,257	235,153

(x) Insufficient reports received but included in "Unclassified".

9.



### LARD AND FANCY MEATS

### STORAGE STOCKS AT DECEMBER 1, 1941

## With Comparative Holdings for last year and last month

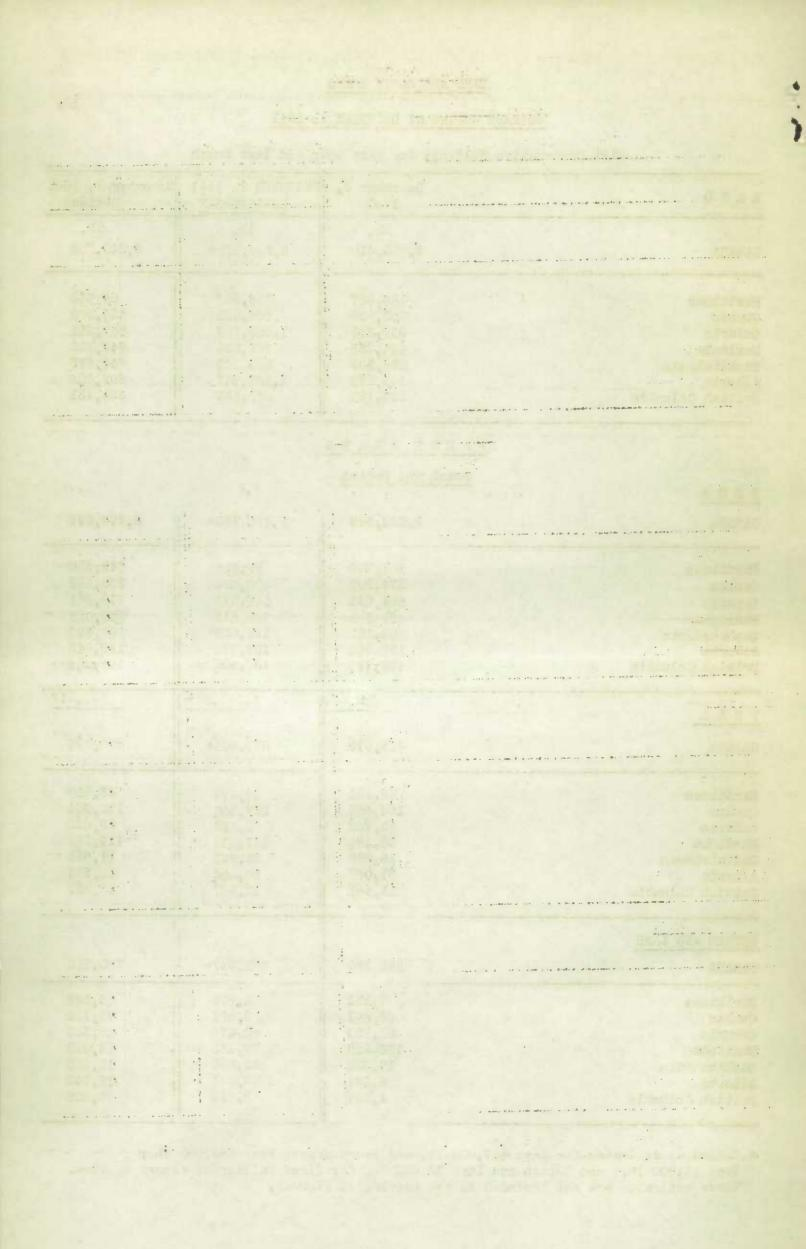
LARD	December 1,	DECEMBER 1, 1941	November 1, 1941
	1940	PRELIMINARY	Revised
CANADA	lb.	lb.	lb.
	2,993,310	5,583,129*	3,349,708
Maritimes	128,967	168,966	68,643
Quebec	302,435	666,931	627,460
Ontario	959,387	1,209,889	857,981
Manitoba	456,735	762,234	643,322
Saskatchewan	223,303	290,861	209,385
Alberta	699,272	1,401,917	692,486
British Columbia	223,181	235,331	250,431

FANCY MEATS

BEEF	Resh and Frozen		
CANADA	2,022,569	2,756,353*	2,479,097
Maritimes	107,773	83,956	145,310
Quebec	374,927	500,834	398,858
Ortario Manitoba	604,599 459,304	446,912 769,511	778,681 639,052
Saskatchewan	159,121	184,523	221,296
Alberta	176,866	198,015	186,618
British Columbia	139,979	136,602	109,282
VEAL			
CANADA	413,519	540,804*	470,395
Maritimes	35,191	38,479	43,610
Quebec	159,652	227,103	182,954
Ontario	95,746	50,235	89,602
Manitoba Saskatchewan	64,185 16,202	131,612	<b>114,</b> 170 11,335
Alberta	31,082	20,453	15,387
British Columbia	11,461	12,982	13,337
MUTTON AND LAMB			
CANADA	261,124	282,937*	230,325
Maritimes	7,222	13,872	15,542
Quebec	65,653	88,822	75,129
Ontario Manitoba	53,230 106,268	40,476 77,433	48,322 58,895
Saskatohewan	17,387	13,988	11,563
Alberta	6,527	8,571	15,046
British Columbia	4,837	9,775	5,828

\* Including estimates for Lard 847,000 lb. and Fancy Meats, Beef 436,000 lb.; Veal 47,000 lb.; and Mutton and Lamb 30,000 lb. for firms failing to report on time. These estimates are not included in the provincial figures.

10.



COLD STORAGE STOCKS REPORTED IN THE CITIES OF MONTREAL, TORONTO, WINNIPEG AND VANCOUVER\*

3	3	
1	4	

	DECEM	BER 1, 1941				
MEAT						
	MONTREAL	TORONTO	WINNIPEG	VANCOUVER		
PORK						
Fresh	585,270	218,293	1,276,117	127,536		
Frozen	2,368,994	872,302	6,953,417	505,779		
Cured and in Cure	3,003,664	1,370,661	6,218,113	792,494		
TOTAL	5,957,928	2,461,256	14,447,647	1,425,809		
LARD	383,406	365,860	725,386	173,298		
BEEF						
Fresh	1,660,362	1,842,676	1,370,290	841,41		
Frozen	4,746,729	1,812,209	6,349,520	1,929,55		
Cured and in Cure	833,380	78,132	14,579	17,694		
TOTAL	7,240,471	3,733,017	7,734,389	2;788,656		
VEAL						
Fresh	222,688	114,371	246,812	78,22;		
Frozen	2,445,530	619,424	1,256,379	581,21		
TOTAL	2,668,218	733,795	1,503,191	659,43		
MUTTON AND LAMB						
Fresh	93,148	108,857	88,035	65,48		
Frozen	2,159,963	448,848	1,415,737	274,41		
TOTAL	2,253,111	557,705	1,503,772	339,90		

\*Including New Westminster.

.

F

IMPORTED STOCKS OF MEAT IN CANADA

	PORK		BEEF	MUTTON	
	Frozen 1b.	Cured 1b.	Total lb.	16.	& LAMB lb.
Dec. 1, 1941 (preliminary)	41,099	330,467	371,566	275,761	94,449
Dec, 1, 1940	252,843	693,588	946,431	59,497	25,044
Nov. 1, 1941 (revised)	49,601	422,783	472,384	192,053	98,106

N.B. These imported stocks are in addition to stocks shown on page 2,

Q 2

