17

STATISTICS STATISTIQUE CANADA CANADA

A 9 17 1097

CANADA

BIBLIOTHÈQUE

DEPARTMENT OF TRADE AND COMMERCE

DOMINION BUREAU OF STATISTICS

AGRICULTURAL BRANCH

Vol. 25

No. 3

COLD STORAGE HOLDINGS

of

MEAT AND LARD

in

CANADA


MARCH 1, 1942

Published by Authority of the Hon. James A. MacKinnon, M.P., Minister of Trade and Commerce.

OTTAWA

1942

Price \$1 a year



DEPARTMENT OF TRADE AND COMMERCE DOMINION BUREAU OF STATISTICS AGRICULTURAL BRANCH

(Issued March 10, 1942 at 4 p.m. E.D.T.)

Acting Dominion Statistician: Chiof, Agricultural Branch: In Charge, Cold Storage Statistics: S.A. Cudmore, M.A. (Oxon), F.S.S., F.R.S.C. C.F. Wilson, Ph.D. J.K. Finlayson, B.S.A.

COLD STORAGE HOLDINGS OF MEAT AND LARD, MARCH 1, 1942

Held by Packers, Abattoirs, Wholesale Butchers and Cold Storage Warehouses

ALL MEAT

The Grand Total stocks of all Canadian and Imported meat were 108,823,254 lb. as compared with 99,679,124 lb. at the same date last year.

The reported stocks of Canadian meat amounted to 99,607,003 lb. With an addition of 8,277,000 lb. of estimates for firms failing to report on time, there was a total of 107,884,003 lb. There was an increase of 8.5 million lb. over the total Canadian meat stocks of a year ago, while during February 1942 there was a net "Out-of-Storage" movement of 13.2 million 1b.

PORK

The reported holdings of Canadian pork were 67,008,820 lb. consisting of Fresh 5,293,279 lb; Frozen 39,834,587 lb; and Cured 21,880,954 lb. There was also an estimate of 4,835,000 lb. for late firms, which brought the Grand Total of Canadian pork to 71,843,820 lb. There was an apparent net "Out-of-Storage" movement of 3.8 million lb. as compared with an opposite movement of 6.2 million lb. last year.

There were, in addition, reported holdings of Imported Pork amounting to 227,860 lb.

LARD

The reported holdings amounted to 6,751,011 lb. Including an estimate of 705,000 lb. for firms failing to report on time, the Grand Total amounted to 7,456,011 lb. which were 35,000 lb. greater than last year. The apparent net "Into-Storage" movement was 652,000 lb. Last year there was a similar movement of 1.9 million lb.

BEEF

The stocks of Canadian beef were reported as 24,253,071 lb. These consisted of 6,416,734 lb. Fresh; 14,829,834 lb. Frozen; 767,310 lb. Cured and 2,239,193 lb. Fancy Meats. With an estimate of 2,785,000 lb. for firms failing to report on time there was a Grand Total of 27,038,071 lb. These stocks are 19.9 per cent less than last month and show an apparent net "Out-of-Storage" movement of 6.7 million lb. compared with a similar movement of 2.5 million lb. a year ago. The holdings this year are 9.3 million lb. greater than last year.

In addition to the Canadian stocks there were reported holdings of Imported Beef totalling 269,033 lb.

VEAL

These stocks totalled 2,756,767 lb. as reported, being Fresh 484,346 lb. Frozen 1,961,652 lb; and Fancy Meats 310,769 lb. Adding an estimate of 357,000 lb. for late firms, the Grand Total amounted to 3,113,767 lb. They are 34.5 per cent less than those of last month, there having been an apparent net "Out-of-Storage" movement of 1.6 million lb. during February 1942 while last year there was a similar movement of 1.1 million 1b. There were reported stocks in addition of Imported Veal amounting to 119,285 1b.

MUTTON AND LAMB

The holdings of Canadian mutton and lamb as reported totalled ,588,345 lb. consisting of Fresh 229,783 lb; Frozen 5,189,192 lb. and Fancy Meats 169,370 1b. The Grand Total was 5,888,345 lb. when 300,000 lb. were added as an estimate for firms failing to report on time.

The apparent net decrease during February was 1.1 million 1b. as compared with the decrease of 1.2 million 1b. during February 1941.

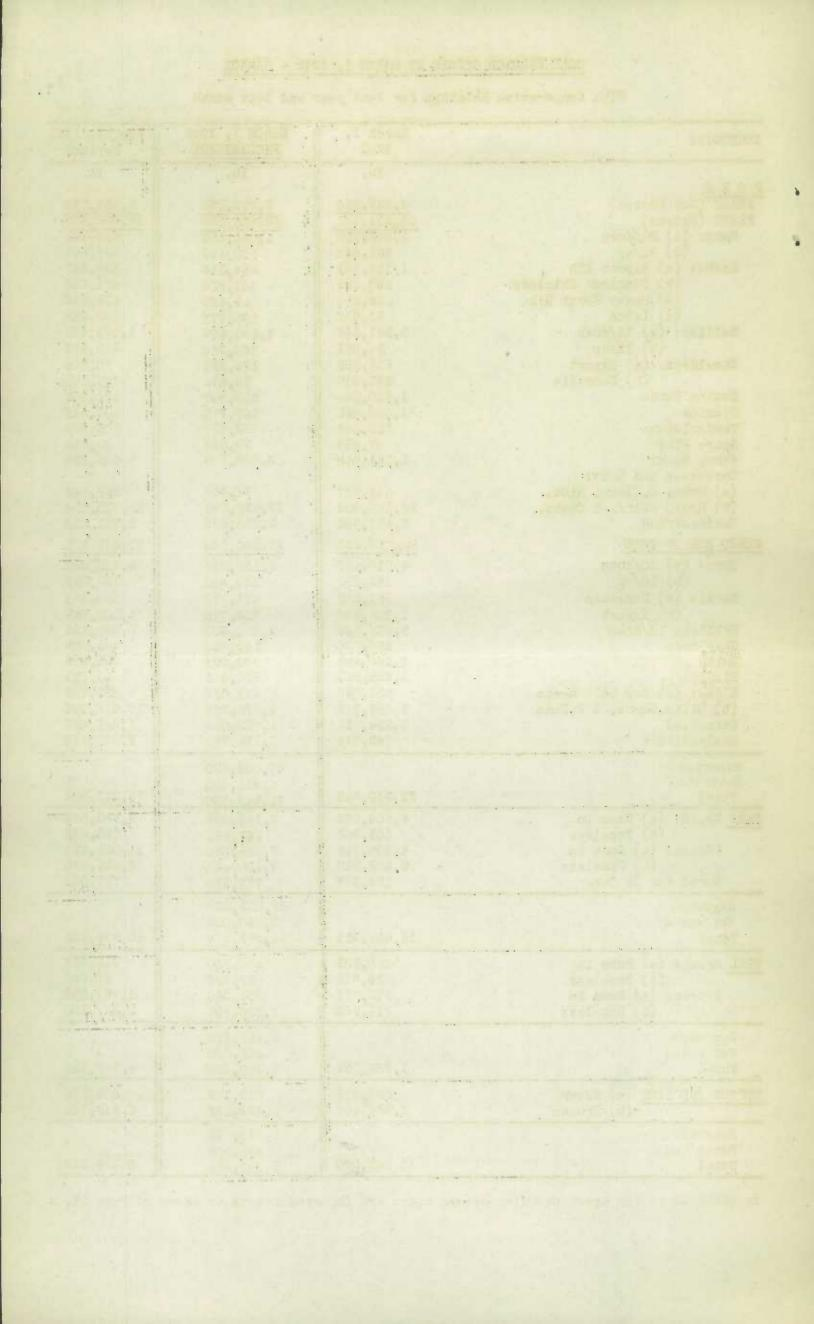
There were reported stocks in addition of Imported mutton and lamb amounting to 323,073 lb.

AND DESCRIPTION OF THE PARTY OF

With Comparative Holdings for last year and last month

COMMODITY	March 1,	MARCH 1, 1942	Feb. 1, 1942
OCHHOD III	1941	PRELIMINARY	Revised
D O D V	lb.	lb.	1b.
PORK FRESH (Not Frozen)	6,239,936	5 227 270	6 333 975
FRESH (Frozen)	45,331,482	5,293,279 39,834,587	6,333,275
Hams: (a) 20/down	4,683,757	1,026,114	836,722
(b) 20/up	135,598	560,477	876,591
Backs: (a) Export Rib	1,159,681	456,112	126,547
(b) Boneless Skinless	688,184	363,520	426,663
(c) Heavy Rough Rib	16,296	49,458	138,512
(d) Loins	53,686	100,777	109,212
Bellies: (a) 16/down	3,351,549	1,499,374	1,475,181
(b) 16/up	34,861	366,718	468,595
Shoulders: (a) Export	515,593	178,931	70,506
(b) Domestic	162,816	58,572	107,484
Boston Butts	1,510,264	500,893	562,603
Picnics	1,056,635	345,762	309,526
Tenderloins Spare Ribs	120,061	98,977	205,858
Fancy Meats	87,238	70,087	89,292
Carcasses and Cuts:	2,163,615	3,626,789	5,474,338
(a) Sows, L. Clear. Mids.	514,777	728,259	853,763
(b) Hogs. Wilts. & Cumbs.	26,184,909	27,420,082	22,763,174
Unclassified	2,891,962	2,383,685	2,731,018
CURED AND IN CURE	24,739,231		
		21,880,954	31,642,770
Hams: (a) 20/down	4,630,456	3,157,959	3,733,687
(b) 20/up	163,693	230,616	197,047
Backs: (a) Domestic	651,252	471,977	550,331
(b) Export	1,144,986	709,715	1,109,947
Bellies: 16/down Shoulders	3,417,220	2,824,997	2,935,854 341,659
Butts	1,160,903	248,955 660,297	732,875
Picnics	1,655,651	826,863	721,431
Sides: (a) Dry Salt Meats	351,725	541,037	632,654
(b) Wilts. Cumbs. & F. Ends	9,297,573	9,372,757	17,746,193
Barrelled	1,334,422	1,662,027	1,645,646
Unclassified	762,614	1,173,754	1,295,446
Reported		67,008,820	
Estimated		4,835,000	
Total	76,310,649	71.843.820	75,601,630
BEEF Fresh: (a) Bone in	6,508,565	6,135,599	9,755,046
(b) Boneless	151,963	281,135	593,612
Frozen: (a) Bone in	4,606,745	7,429,356	11,047,720
(b) Boneless	3,689,910	7,400,478	8,844,630
Cured and In Cure	496,768	767,310	737,095
Reported		22,013,878	
Estimated		2,640,000	
Total	15,453,951	24,653,878	30,978,103
VEAL Fresh: (a) Bone in	456,391	454,750	715,972
(b) Boneless	18,812	29,596	34,705
Frozen: (a) Bone in	372,371	831,046	1,757,337
(b) Boneless	811,583	1,130,606	1,837,180
	322,000		
Reported		2,445,998	
Estimated	1 650 157	345,000	1 315 304
Total	1,659,157	2,790,998	4,345,194
MUITON AND LAMB (a) Fresh	297,612	229,783	503,759
(b) Frozen	2,964,458	5,189,192	6,314,760
Reported		5,418,975	
Estimated		293,000	
Total	3,262,070	200,000	6,818,519

In addition to the above Canadian stocks there are Imported stocks as shown on Page 11.



With Comparative Holdings for last year and last month

COMMOD ITY	March 1, 1941	MARCH 1, 1942 PRELIMINARY	Feb. 1, 19 Revised
	lb.	lb.	lb.
ORK	200 200	22.212	00.05
FRESH (Not Frozen)	186,126	86,049	96,928
FRESH (Frozen)	955,812	343,027	475,418
Hams: (a) 20/down (b) 20/up	226,580	70,476	100,968
Backs: (a) Export Rib	5,707		1
(b) Boneless Skinless	6,760	14 202	(16,368
(c) Heavy Rough Rib	0,100	(14,202	10,000
(d) Loins	29,162	39,159	28,814
Bellies: (a) 16/down	113,288	(15 (
(b) 16/up	421	113,150	139,798
Shoulders: (a) Export	1,009	(4,292
(b) Domestic	14,013	4,579	1) (1,232
Boston Butts	59,551	14,688	(x)
Picnics	61,674	(x)	4,426
Tenderloins	15,352	(x)	2,053
Spare Ribs	1,000	-	-
Fancy Meats	77,012	13,494	66,435
Carcasses and Cuts:			
(a) Sows, L. Clear, Mids.	26,020	56,741	53,227
(b) Hogs. Wilts. & Cumbs.	115,280		4,771
Unclassified	100,302	16,538	54,266
CURED AND IN CURE	722,064	938,889	449,820
Hams: (a) 20/down	145,836		99,220
(b) 20/up	270	163,086	3,804
Backs: (a) Domestic	17,516	(05.050	9,766
(b) Export	2,576	65,656	-
Bellies: 16/down	181,705	148,909	124,993
Shoulders	15,400	8,464	6,800
Butts	38,118	21,252	14,552
Picnics	42,475	12,903	10,955
Sides: (a) Dry Salt Meats	1,269	358 037	21,395
(b) Wilts, Cumbs. & F. Ends	5,234	358,037	1
Barrelled Unclassified	198,070	79,301	107,458
	10,000	81,281	00,01
Reported		1,367,965	1
Estimated	- 601 000	55,000	1
Total	1,864,002	1,422,965	1,022,166
BEEF Fresh: (a) Bone in	296,309	150,080	203,43
(b) Boneless	7,960	1,921	9,62
Frozen: (a) Bone in	630,679	727,454	746,94
(b) Boneless	386,115	281,498	357,61
Cured and In Cure	15,065	19,157	23,52
Reported		1,180,110	
Estimated		76,000	
Total	1,336,128	1,256,110	1,341,15
VEAL Fresh: (a) Bone in	6,687	4,655	4,56
(b) Boneless	4,260	1,892	2,40
Frozen: (a) Bone in	33,656		57,96
(b) Boneless	34,242	115,130	53,44
Reported		121,677	
Estimated		11,000	
Total	78,845	132,677	118,38
MUTTON AND LAMB (a) Fresh	1,648	4,843	4,04
(b) Frozen	389,484	958,283	914,57
Reported		963,126	
Estimated		62,000	
Total	391,132	1,025,126	918,61

⁽x) Insufficient reports received byt included in "Unclassified".


With Comparative Holdings for last year and last month

COMMODITY			
	March 1,	MARCH 1, 1942	Feb. 1, 1942
	1941	PRELIMINARY	Revised
	lb.	lb.	1b.
PORK	0.50		
FRESH (Not Frozen)	978,616	712,289	894,409
FRESH (Frozen)	5,088,530	3,488,475	3,569,871
Hams: (a) 20/down	1,280,029	149,067	171,173
(b) 20/up	50,212	127,907	108,092
Backs: (a) Export Rib	60,869	-	59,918
(b) Boneless Skinless	80,571	52,793	, 00,020
(c) Heavy Rough Rib	294	36,959	85,214
(d) Loins	10,167	!	
Bellies: (a) 16/down	559,191	180,239	230,562
(b) 16/up	2,388	46,549	57,633
Shoulders: (a) Export	27,791	70 500	(-)
(b) Domestic	67,126	32,589	(x)
Bostoh Butts	219,721	97,658	76,014
Picnics	85,780	92,218	(x)
Tenderloins	609	1,950	16,726
Spare Ribs	5,401	3,985	(x)
Fancy Meats	227,119	314,284	405,963
Carcasses and Cuts:	73 004	774 703	700 015
(a) Sows, L. Clear. Mids.	31,804	334,391	366,947
(b) Hogs. Wilts. & Cumbs. Unclassified	1,744,859	1,550,938	1,344,229
	634,599	466,948	647,400
CURED AND IN CURE	4,937,077	4,240,791	3,935,913
Hams: (a) 20/down	842,607	664,482	712,476
(b) 20/up	52,065	53,422	33,108
Backs: (a) Domestic	76,129	53,426	39,680
(b) Export	182,630	90,656	49,717
Bellies: 16/down	453,176	418,334	388,800
Shoulders	32,965	41,342	58,695
Butts	503,638	304,316	298,896
Picnics	971,010	278,996	302,223
Sides: (a) Dry Salt Meats	24,699	155,772	139,529
(b) Wilts. Cumbs. & F. Ends	991,120	880,312	896,686
Barrelled	682,102	982,002	908,911
Unclassified	124,936	317,731	107,192
Reported		8,441,555	
Estimated		15,000	
Total	11,004,223	8,456,555	8,400,193
REEF Fresh: (a) Bone in	1,065,812	975,671	2,177,156
(b) Boneless	49,253	25,342	67,964
Frozen: (a) Bone in	1,085,083	1,658,259	2,033,867
(b) Boneless	871,341	1,974,038	2,157,617
Cured and In Cure	97,879	228,906	193,680
Reported		4,862,216	
Estimated		29,000	
Total	3,169,368	4,851,216	6,630,284
VEAL Fresh: (a) Bone in	72,339	101,936	164,330
(b) Boneless	1,458	4,561	9,572
Frozen: (a) Bone in	210,373	343,868	875,487
(b) Foneless	198,428	69,623	291,694
	130,420		231,034
Reported		519,988	
		23,000	
Estimated	482,598	542,988	1,341,083
Estimated Total		11	1
Total	41.515	1! 24.526	179.039
	41,515 1,034,585	24,526 2,062,328	179,039
Total MUTTON AND LAMB (a) Fresh	41,515 1,034,585	24,526 2,062,328	179,039 2,408,962
Total MUTTON AND LAMB (a) Fresh			
Total MUTTON AND LAMB (a) Fresh			11

⁽x) Insufficient reports received but included in "Unclassified".

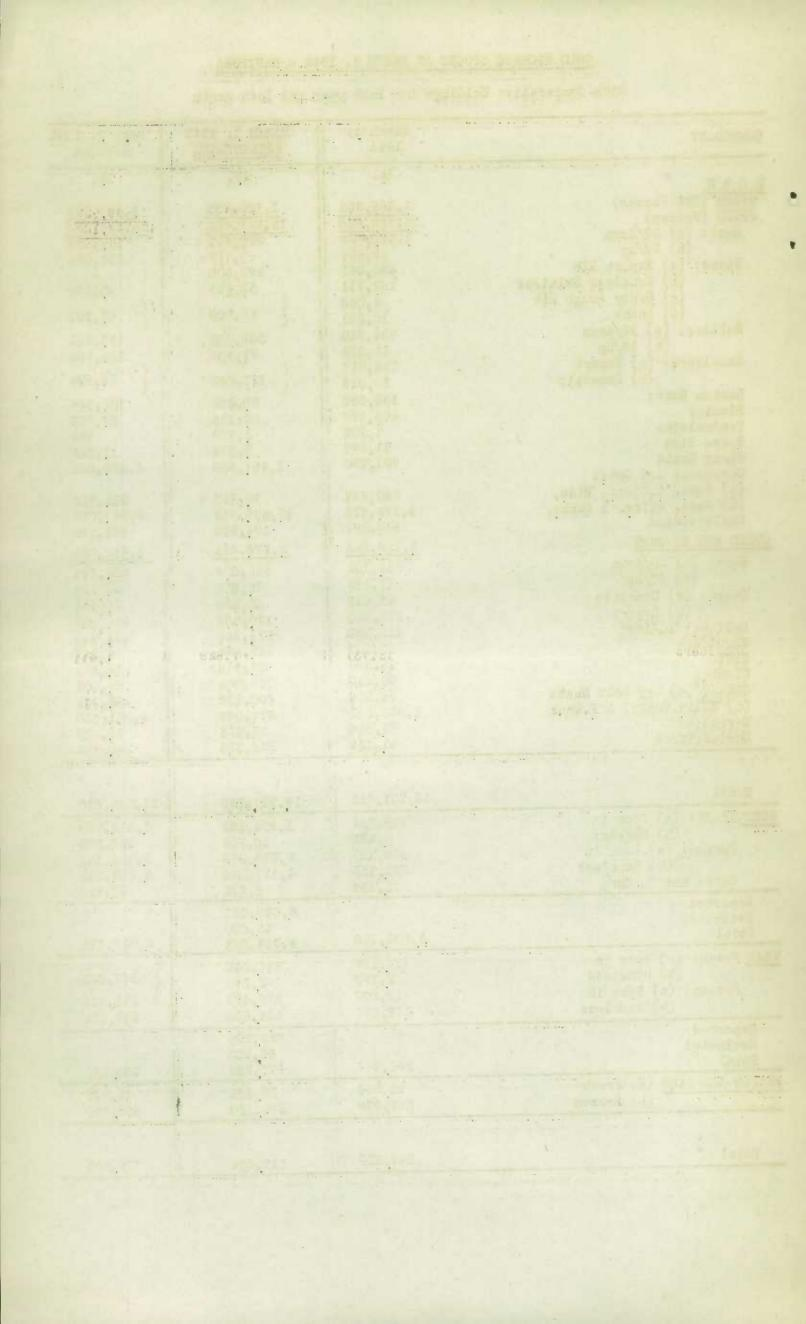
With Comparative Holdings for last year and last month

COMMODITY	March 1, 1941	MARCH 1, 1942 PRELIMINARY	Feb. 1, 19 Revised
	1b.	lb.	lb.
ORK			0 003 000
FRESH (Not Frozen)	2,321,975	2,107,286	2,201,326
FRESH (Frozen)	6,840,118	8,638,921	7,819,814
Hams: (a) 20/down	696,973	231,237	128,685
(b) 20/up Backs: (a) Export Rib	18,618 27,107	221,729	277,627
(b) Boneless Skinless	265,701	67,552	181,485
(c) Heavy Rough Rib	1,218	163,385	101,400
(d) Loins	1,668	6,576	9,452
Bellies: (a) 16/down	537,428	294,561	260,237
(b) 16/up	9,403	111,509	126,604
Shoulders: (a) Export	31,696	(11 (
(b) Domestic	23,981	18,600	26,015
Boston Butts	480,163	142,565	162,294
Pienies	188,332	49,790	63,015
Tenderloins	21,383	42,705	76,880
Spare Ribs	11,583	27,313	19,926
Fancy Meats	372,525	349,390	759,431
Carcasses and Cuts:			
(a) Sows, L. Clear. Mids.	60,897	142,329	102,941
(b) Hogs, Wilts, & Cumbs.	3,493,380	6,123,996	5,024,306
Unclassified	598,062	645,684	567,361
URED AND IN CURE	9,495,041	7,314,829	8,507,109
Hams: (a) 20/down	1,685,141	1,215,753	1,144,927
(b) 20/up	32,093	51,951	55,086
Backs: (a) Domestic	294,191	238,581	252,506
(b) Export	289,019	193,738	250,120
Bellies: 16/down	1,244,881	1,016,272	988,396
Shoulders	49,887	11,057	11,643
Butts	349,590	202,997	215,481
Picnics	407,115	334,599	243,565
Sides: (a) Dry Salt Meats	134,753	108,590	227,085
(b) Wilts, Cumbs, & F. Ends	4,296,750	3,209,961	4,303,536
Barrelled	375,107	361,780	390,684
Unclassified	336,514	369,550	424,080
Reported		18,061,036	
Estimated		415,000	
Total	18,657,134	18,476,036	18,528,249
EEF Fresh: (a) Bone in	2,899,982	2,779,133	3,946,013
(b) Boneless	83,595	236,767	360,398
Frozen: (a) Bono in	930,330	1,508,800	2,590,329
(b) Boneless	1,650,470	2,974,446	3,461,016
Cured and In Cure	330,764	500,481	460,549
Reported		7,999,627	1
Estimated		270,000	
Total	5,895,141	8,269,627	10,818,308
EAL Fresh; (a) Bone in	148,042	122,256	188,107
(b) Boneless	9,485	20,297	18,910
Frozen: (a) Bone in	32,066	63,402	118,536
(b) Bone less	296,658	488,352	704,867
	200,000		102,000
Reported		694,307	
Estimated Total	486,251	32,000 726,307	1,030,420
TUTTON AND LAWB (a) Fresh	115,872	116,829	159,894
(b) Frozen	970,506	1,401,757	1,732,497
Tetal	1,086,378	1,518,586	1,892,391
10041	1,000,010	1,010,000	1,092,091



With Comparative Holdings for last year and last month

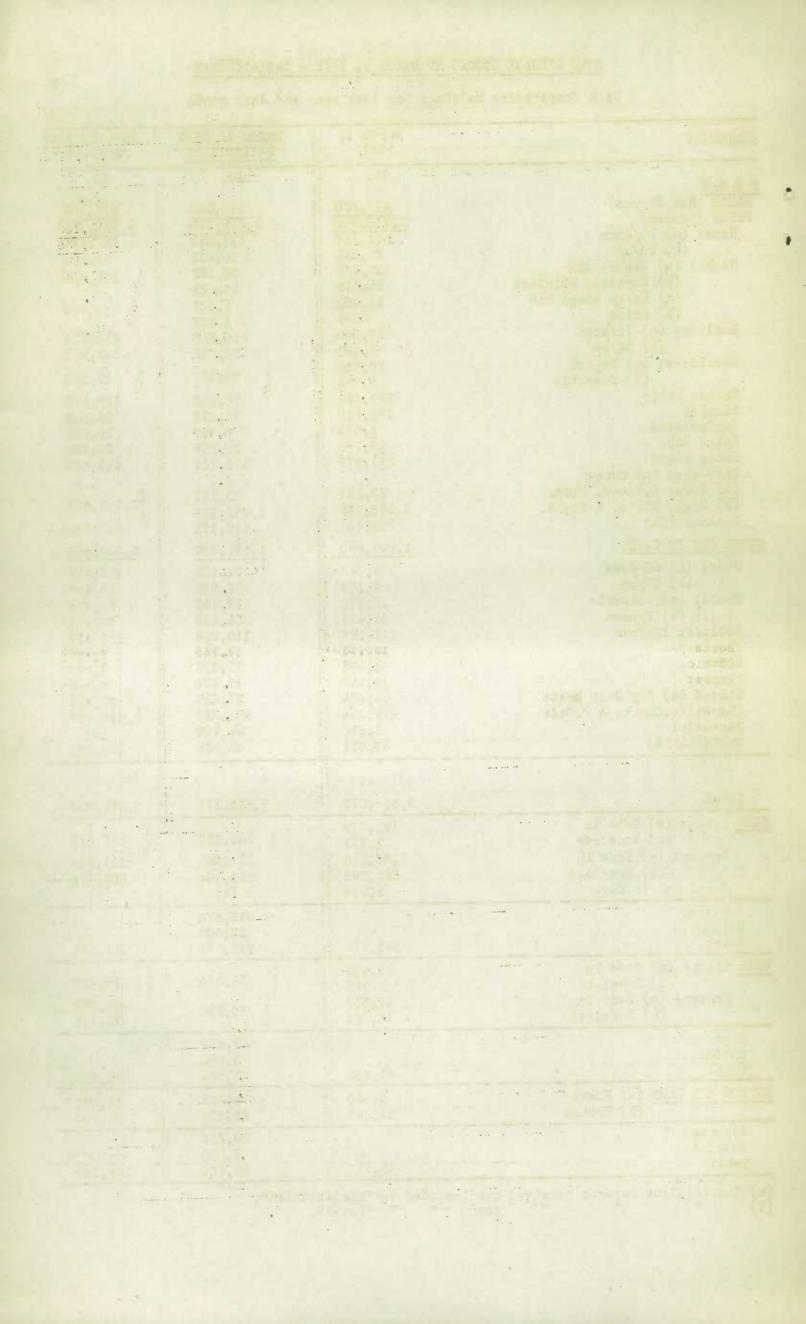
COMMODITY	March 1, 1941	MARCH 1, 1942 PRELIMINARY	Feb. 1, 194 Revised
	lb.	lb.	lb.
PORK FRESH (Not Frozen)	1,195,303	1,102,735	1,388,927
FRESH (Frozen)	14,755,648	15,847,822	13,216,160
Hams: (a) 20/down	1,186,620	290,921	117,659
(b) 20/up	18,494	87,757	214,039
Backs: (a) Export Rib	480,091	299,000	-
(b) Boneless Skinless	167,711	36,821	65,469
(c) Heavy Rough Rib	2,046	45,960	42,280
(d) Loins	10,261		
Bellies: (a) 16/down	984,938	308,062	199,421
(b) 16/up Shoulders: (a) Export	14,588	71,900	134,504
(b) Domestic	10,018	121,282	24,094
Boston Butts	198,558	96,289	103,956
Picnics	405,886	59,195	58,775
Tenderloins	1,702	2,779	894
Spare Ribs	11,477	5,974	11,345
Fancy Meats	701,980	1,451,839	1,550,642
Carcasses and Cuts:			
(a) Sows, L.Clear. Mids.	280,487	79,143	212,593
(b) Hogs. Wilts. & Cumbs.	9,373,612	12,496,632	9,947,030
Unclassified	610,262	394,268	533,459
CURED AND IN CURE	2,756,662	2,776,641	6,610,523
Hams: (a) 20/down	534,103	455,052	855,194
(b) 20/up	17,173	25,878	40,438
Backs: (a) Domestic	53,912	55,580	72,081
(b) Export	233,950	170,581	438,093
Bellies: 16/down	512,088	521,846	481,940
Shoulders	20,507	12,094	16,967
Butts	19,584	23,316	19,502
Picnics	85,210	102,086	59,483
Sides: (a) Dry Salt Meats	96,559	200,118	168,451
(b) Wilts. Cumbs. & F. Ends Barrelled	1,054,592 67,846	914,083 59,621	4,061,039 98,418
Unclassified	61,138	236,386	298,917
	6 b		9 9 9 1 1 1 1 1 1 1 1 1 1 1 1 1 1 1 1 1
Total	18,707,613	19,727,198	21,215,610
BEEF Fresh: (a) Bone in	759,047	1,204,185	1,418,799
(b) Bone less	5,492	10,703	148,575
Frozen: (a) Bone in (b) Boneless	449,187 252,153	2,351,919	3,155,151
Cured and In Cure	35,859	1,127,044 5,812	26,830
	00,000		20,000
Reported	1994	4,699,663	
Estimated Total	1,501,738	45,000	6,047,173
		4,744,663	0,047,170
EAL Fresh: (a) Bone in	126,167	146,040	166,942
(b) Boneless	2,196	2,379	11
Frozen: (a) Bone in	10,209	172,471	251,916
(b) Boneless	156,394	414,404	567,412
Reported		735,294	
Estimated	004 000	35,000	
Total	294,966	770,294	986,270
MUTTON AND LAMB (a) Fresh	23,551	28,464	32,781
(b) Frozen	343,978	589,140	686,740
Total	367,529	617,604	719,521



With Comparative Holdings for last year and last month

COMMODITY	March 1, 1941	MARCH 1, 1942 PRELIMINARY	Feb. 1, 19
	lb.	16.	lb.
ORK			100 100
FRESH (Not Frozen)	417,320	518,400	595,132
FRESH (Frozen)	5,710,015	4,215,370	3,927,935
Hams: (a) 20/down	341,956	117,211	157,424
(b) 20/up	25,232	20,471	31,608
Backs: (a) Export Rib	209,270	76,192	1 128,827
(b) Boneless Skinless	85,713	56,404	1 120,021
(c) Heavy Rough Rib	11,480	1,457	1 '(
(d) Loins	415		13,797
Bellies: (a) 16/down	459,210	1,917	216,414
		248,080	
(b) 16/up	5,440	78,030	112,823
Shoulders: (a) Export	79,914	58,127	49,178
(b) Domestic	3,885		
Boston Butts	229,904	76,630	! 117,483
Picnics	124,210	33,419	56,586
Tenderloins	5,078	6,160	28,281
Spare Ribs	19,765	20,657	26,765
Fancy Meats	211,979	372,725	449,665
	211,010	016,160	440,000
Carcosses and Cuts:			1
(a) Sows, L. Clear. Mids.	28,381	65,721	2,182,904
(b) Hogs. Wilts. & Cumbs.	3,586,742	2,662,998	
Unclassified	281,441	319,171	356,180
IDED AND IN CUDE	1 220 600 1	1 170 600	3,709,842
URED AND IN CURE	1,220,690	1,179,609	0,100,042
Hams: (a) 20/down	294,846	82,695	133,313
(b) 20/up	2,583	10,983	19,105
Backs: (a) Domestic	19,876	17,493	20,624
(b) Export	81,339	14,418	76,891
	11	110,057	
Bellies: 16/down	112,357		120,514
Shoulders	13,731	7,828	1,911
Butts	11,071	12,438	9,283
Picnics	19,757	17,438	6,682
Sides: (a) Dry Salt Meats	44,605	36,617	37,658
(b) Wilts. Cumbs. & F. Ends	579,994	801,857	2,999,072
Barrelled	3,510	24,250	(x)
Unclassified	37,021	43,535	284,789
Total	7,348,025	5,913,379	8,232,909
EEF Fresh: (a) Bone in	195,375	(. (
(b) Boneless	1,771	245,231	336,619
Frozen: (a) Bone in	188,118	214,023	389,996
(b) Boneless	167,398		12
		233,124	254,778
Cured and In Cure	1,058	(1)	(1)
Reported		692,378	
Estimated		20,000	
Total	553,720	712,378	981,393
		120,010	. /
EAL Fresh: (a) Bone in	19,415	11,314	1 30,916
(b) Boneless	325	(11,014	(30,310
Frozen: (a) Bone in	18,319	(50 970	81,729
(b) Boneless	13,604	56,330	13,173
			Al .
Reported		67,644	
Estimated		4,000	i:
Total	51,663	71,644	125,818
	i+		
JITON AND LAMB (a) Fresh	5,120	6,332	12,085
(b) Frozen	23,597	82,832	92,280
Reported		89,164	1
Estimated	- Color	_	
LIST TOTAL STATE OF THE STATE O	A i	6,000	
Total	28,717	95,164	104,365

⁽x) Insufficient reports received but included in "Unclassified".
(1) " " not " "Total".



With Comparative Holdings for last year and last month

COMMODITY	March 1, 1941	MARCH 1, 1942 PRELIMINARY	Feb. 1, 19 Revised
	lb.	lb.	lb.
ORK	1 1		1
FRESH (Not Frozen)	878,121	719,120	1,029,739
FRESH (Frozen)	11,191,093	7,058,712	8,126,076
Hams: (a) 20/down	627,035	173,828	100,950
(b) 20/up	17,275	95,652	230,313
Backs: (a) Export Rib	279,663	(x)	(x)
(b) Boneless Skinless	64,107	52,854	49,21
(c) Heavy Rough Rib	1,258	((x)
(d) Loins	569	9,182	7,27
Bellies: (a) 16/down	538,661	280,793	11 (
(b) 16/up	2,621	43,477	286,38
Shoulders: (a) Export	78,266		11
(b) Domestic	27,954	1,689	41,00
Boston Butts	270,514	71,730	70,56
Picnics	190,539	105,804	112,97
Tenderloins	38,810	23,977	50,494
Spare Ribs	14,048	8,355	25,824
Fancy Meats	509,154	1,112,378	2,225,44
Carcasses and Cuts:	• • • • • • • • • • • • • • • • • • •		
(a) Sows, L. Clear. Mids.	85,950	(1 670 944	(x)
(b) Hogs. Wilts. & Cumbs.	7,867,733	4,630,944	4,328,656
Unclassified	576,936	448,049	596,970
CURED AND IN CURE	4,764,733		7,699,48
		5,137,066	
Hams: (a) 20/down	821,752	494,005	581,84
(b) 20/up	59,398	84,482	45,300
Backs: (a) Domestic	114,621	91,569	117,80
(b) Export	355,472	176,344	295,120
Bellies: 16/down	614,441	475,201	521,180
Shoulders	12,130	163,559	230,612
Butts	159,859	58,765	85,623
Picnics	92,625	75,897	67,449
Sides: (a) Dry Salt Meats	42,405		50,19
(b) Wilts. Cumbs. & F. Ends	2,369,658	31,815	5,465,816
		3,210,360	
Barrelled	7,342	154,658	130,67
Unclassified	115,030	120,411	107,84
Reported		12,914,898	
Estimated		3,600,000	1 7
Total	16,833,947	16,514,898	16,855,292
TERR Reserve			000 071
BEEF Fresh: (a) Bone in	545,149	552,336	826,87
(b) Boneless	3,002	2,514	3,60
Frozen: (a) Bone in	355,629	415,743	661,86
(b) Boneless	139,437	412,116	676,804
Cured and In Cure	2,164	(1)	5,098
Parantad		1 200 700	
Reported		1,382,709	
Estimated	1 045 201	500,000	2 174 246
Total	1,045,381	1,882,709	2,174,24
TEAL Fresh: (a) Bone in	61,380	((
(b) Boneless	568	57,403	74,17
Frozen: (a) Bone in	29,440	20 612	94,332
(b) Boneless		20,612	. 1
(0) Doneless	23,871	21,482	26,45
Reported		99,497	
Estimated	1:	50,000	1
Total	115,259	149,497	1 194,964
	-20,000		202,000
MUTTON AND LAMB (a) Fresh	47,254	24,606	36,692
(b) Frozen	52,524	62,034	202,734
			,
Reported		86,640	
Estimated		85,000	
Total	99,778	171,640	239,426

⁽x) Insufficient reports received but included in "Unclassified".
(1) " " Total".

With Comparative Holdings for last year and last month.

OMMODITY	March 1, 1941	MARCH 1, 1942 PRELIMINARY	Feb. 1, 19 Revised
	lb.	1b.	16.
O R K			
FRESH (Not Frozen)	262,475	47,400	126,818
FRESH (Frozen)	790,266	242,260	490,311
Hams: (a) 20/down	324,564	335	74,775
(b) 20/up	60	((12,770
Backs: (a) Export Rib	-		-
(b) Boneless Skinless	17,621	(x)	969
(c) Heavy Rough Rib	-	-	-
(d) Loins	1,444	(x)	(x)
Bellies: (a) 16/down	158,833	89,742	179,39
(b) 16/up	- 1		
Shoulders: (a) Export	25.070	(-)	
(b) Domestic	15,839	(x)	2,44
Boston Butts	51,853	1,333	11,88
Picnics	214	21 254	13,38
Tenderloins	37,127	21,254	30,53
Spare Ribs	23,964	3,803	4,87
Fancy Meats	63,846	12,679	16,75
Carcasses and Cuts:	2 070	()	1
(a) Sows, L.Clear. Mids.	1,238	(x)	17,07
(b) Hogs. Wilts. & Cumbs.	3,303	113 114	
Unclassified	90,360	113,114	138,21
URED AND IN CURE	842,964	293,129	730,08
Hams: (a) 20/down	306,171	((
(b) 20/up	111	86,786	206,91
Backs: (a) Domestic	75,007	13,650	37,873
(b) Export	-	20,000	-
Bellies: 16/down	298,572	134,378	310,02
Shoulders	24,116	4,611	15,03
Butts	79,043	37,213	89,53
Picnics	37,459	4,944	31,07
Sides: (a) Dry Salt Meats	7,435	6,272	8,38
(b) Wilts, Cumbs. & F. Ends	225		
Barrelled	445	(x)	9,02
Unclassified	14,380	5,275	22,22
Reported		582,789	
Estimated		750,000	
Total	1,895,705	1,332,789	1,347,21
EEF Fresh: (a) Bone in	746,891	231,398	848,04
	890		
(b) Boneless	967,719	1,453 553,158	1,54
Frozen: (a) Bone in (b) Boneless	222,996		638,97
Cured and In Cure	13,979	398,212	25,80
	10,313	(1)	25,00
Reported		1,184,221	1
Estimated		1,700,000	1
Total	1,952,475	2,884,221	2,983,94
EAL Fresh: (a) Bone in	22,361	()) 612	89,86
(b) Boneless	520	11,613	88
Frozen: (a) Bone in	38,308	(105 070	277,36
(b) Boneless	88,386	195,978	180,13
Reported		207,591	
Estimated		190,000	
Total	149,575	397,591	548,25
UTTON AND LAMB (a) Fresh	62,652	24,183	79,22
(b) Frozen	149,784	32,818	276,97
Reported		57 001	
Reported Estimated		57,001 140,000	

⁽x) Insufficient reports received but included in "Unclassified".
(1) " " not " "Total".

THE THOSE WHENCH IN THE REAL PROPERTY OF THE PARTY OF THE . 1

LARD AND FANCY MEATS

STORAGE STOCKS AT MARCH 1, 1942

With Comparative Holdings for last year and last month

LARD	March 1, 1941	MARCH 1, 1942 PRELIMINARY	Feb. 1, 194 Revised
	lb.	lb.	lb.
CANADA	7,421,137	7,456,011*	6,804,068
Maritimes	248,764	170,314	189,502
Quebec	692,386	583,072	616,606
Ontario	2,058,588	1,263,656	1,547,296
Manitoba	2,062,774	1,974,586	1,597,844
Saskatchewan	661,985	753,409	626,189
Alberta British Columbia	1,384,182 312,458	1,866,557	1,942,527 284,104
	FANCY MEATS	1	
	Fresh and Frozen		
BEEF			
CANADA	2,287,515	2,384,193*	2,795,788
Maritimes	141,354	130,801	198,153
Quebec	445,796	510,389	533,415
Ontario	920,109	777,981	810,569
Manitoba	335,066	479,100	662,897
Saskatchewan	125,718	123,498	167,108
Alberta British Columbia	195,728	195,131 22,293	288,996 134,650
British Columbia	123,744	22,230	104,000
VEAL			
CANADA	208,966	322,769*	411,915
Maritimes	29,225	34,462	33,433
Quebec	84,183	114,138	163,155
Ontario	36,949	102,058	48,666
Manitoba	15,717	34,107	117,138
Saskatchewan	8,255	6,651	15,440
Alberta	29,831	9,332	13,863
British Columbia	4,808	10,021	20,220
MUTTON AND LAMB			
CANADA	158,356	176,370*	218,052
Maritimes	21,456	6,808	9,768
Quebec	45,094	62,847	75,430
Ontario	49,223	47,169	38,347
Manitoba	23,714	31,847	55,230
Saskatchewan	8,779	13,066	17,783
Alberta	4,787	6,003	10,341
British Columbia	5,303	1,630	11,153

^{*} Including estimates for Lard 705,000 lb. and Fancy Meats, Beef 145,000 lb; Veal 12,000 lb; and Mutton and Lamb 7,000 lb. for firms failing to report on time. These estimates are not included in the provincial figures.

13 4 14 # 0 mm m 1.... J. ... - v was, , , , ,

MARCH 1, 1942

MEAT

	MONTREAL	TORONTO	WINNIPEG	VANCOUVER
PORK				
Fresh	478,544	674,247	1,069,076	44,973
Frozen	3,118,477	4,772,645	15,824,094	239,836
Cured and In Cure	3,290,880	3,312,753	2,760,785	276,198
TOTAL	6,887,901	8,759,645	19,653,955	561,007
LARD	259,880	327,937	1,958,741	99,768
BEEF				
Fresh	857,385	2,157,229	1,196,283	213,616
Frozen	3,649,533	4,344,454	3,926,806	973,290
Cured and In Cure	218,726	454,818	5,412	6,600
TOTAL	4,725,644	6,956,501	5,128,501	1,193,506
VEAL				
Fresh	93,127	93,285	144,851	8,443
Frozen	431,988	555,102	616,773	205,588
TOTAL	525,115	648,387	761,624	214,031
MUTTON AND LAMB				Ţ
Fresh	23,270	101,965	28,359	21,664
Frozen	1,885,092	1,358,423	620,672	34,448
TOTAL	1,908,362	1,460,388	649,031	56,112
*Including New Westminster.				
IMPORTED	STOCKS OF	MEAT	IN CANADA	
	P O R K Frozen Cured lb. lb.	Total	BEEF VEAL	MUTTON & LAMB
Mar. 1, 1942 (preliminary)	40,679 187,181	227,860	269,033 119,285	323,073
Mar. 1, 1941	12,940 224,556	237,496	56,099 -	44,865

N.B. These imported stocks are in addition to stocks shown on page 2.

Feb. 1, 1942 (revised) 63,208 221,630 284,838 398,006 110,034 272,432

