32 012

CANADA

DEPARTMENT OF TRADE AND COMMERCE

DOMINION BUREAU OF STATISTICS

AGRICULTURAL BRANCH

Vol. 25

No. 4

COLD STORAGE HOLDINGS

of

MEAT AND LARD

in

CANADA


APRIL 1, 1942

Published by Authority of the Hon. James A. MacKinnon, M.P.,
Minister of Trade and Commerce.

OTTAWA

1942

Price \$1 a year



DEPARTMENT OF TRADE AND COMMERCE DOMINION BUREAU OF STATISTICS AGRICULTURAL BRANCH

(Issued April 10, 1942 at 4 p.m. E.D.T.)

Acting Dominion Statistician: Chief, Agricultural Branch: In Charge, Cold Storage Statistics: S.A. Cudmore, M.A., (Oxon), F.S.S., F.R.S.C. C.F. Wilson, Ph.D. J.K. Finlayson, B.S.A,

COLD STORAGE HOLDINGS OF MEAT AND LARD, APRIL 1, 1942

Held by Packers, Abattoirs, Wholesale Butchers and Cold Storage Warehouses

ALL MEAT

The Grand Total stocks of all Canadian and Imported meat were 103,523,239 lb. while last year at the same date they amounted to 98,150,178 lb.

The Canadian meat stocks totalled 103,071,131 lb. Of this total there were 97,477,831 lb. of reported stocks and 5,593,300 lb. of estimates for late firms. The Canadian meat stocks show an excess of 5.5 million lb. over those of a year ago. During March 1942 there was a net decrease of 4,8 million lb.

PORK

The Total reported stocks of Canadian pork were 70,297,623 lb. being 5,679,192 lb. Fresh; 35,171,333 lb. Frozen; and 29,447,098 lb. Cured. With an addition of 3,320,000 lb, as an estimate for late firms the Grand Total was brought to 73,617,623 lb. which was an increase of 1.8 million lb. over last month, Last year there was a similar movement of 577 000 %b.

There were also holdings of Imported Pork amounting to 192,564 lb.

LARD

The quantity reported was 8,280,550 lb. The Grand Total amounted to 8,929,550 lb, when 649,000 lb, were added as an estimate for firms failing to report on time. These stocks were 1.4 million lb. greater than last year. The Storage movements for last year and this show net increases of 80,000 lb. for March 1941 and 1.4 million lb. for March 1942.

BEEF

The reported holdings of Canadian beef were 20,193,525 lb. being classified as follows: 5,505,702 lb. Fresh; 11,815,223 lb. Frozen; 836,037 lb. Cured and 2,036,563 lb. Fancy Meats, Including an estimate of 1,541,000 lb. the Grand Total was 21,734,525 lb. These stocks are 5.2 million lb. greater than last year. Compared with last month they are 19.6 per cent less. The net "Out-of-Storage" movement was 5.3 million 1b. while last year's figures showed a similar movement of 1.2 million 1b.

The reported stocks of Imported Beef totalled 108,241 lb.

VEAL


The Total holdings of Canadian veal amounted to 2,777,314 1b., including an estimate of 208,300 lb. for late firms. The reported holdings were 2,569,014 lb being Fresh 1,047,503 lb; Frozen 1,294,119 lb; and Fancy Meats 227,392 lb. These stocks are 306,000 lb, or 9,9 per cent less than last month. In March 1941 the net "Out-of-Storage" was 90,000 lb,

In addition there were 83,602 lb. of Imported Veal as reported.

MUTTON AND LAMB

The reported holdings of Canadian mutton and lamb were 4,417,669 lb., consisting of Fresh 245,299 lb; Frezen 461,518 lb; and Fancy Meats 110,852 lb. With an addition of 524,000 lb. for the estimate the Total was 4.941,669 lb., which was a decrease of 967.000 lb. from last month. Last year there was an "Cut-of-Storage" movement of 792,000 lb,

There were reported stocks in addition of Imported Mutton and Lamb amounting to 67,701 lb.



With Comparative Holdings for last year and last month

COMMODITY	April 1, 1941	APRIL 1, 1942 PRELIMINARY	March 1, 1942 Revised
	lb.	lb.	1b.
PORK			
FRESH (Not Frozen)	6,635,304	5,679,192	5,723,575
FRESH (Frozen)	41,522,241	35,171,333	43,105,208
Hams: (a) 20/down	5,151,030	1,156,871	1,130,985
(b) 20/up	161,626	399,060	567,441
Backs: (a) Export Rib	1,183,520	369,123	462,890
(b) Boneless Skinless	756,712	351,436	370,913
(c) Heavy Rough Rib	43,463	28,204	49,796
(d) Loins	24,043	50,469	103,273
Bellies: (a) 16/down	4,434,689	2,118,376	1,598,687
(b) 16/up	54,825	398,460	390,306
Shoulders: (a) Export	332,064	179,456	180,231
(b) Domestic	73,769	61,239	61,571
Boston Butts	1,831,625	590,143	568,391
Picnics	1,041,370	259,549	372,491
Tenderloins	117,378	76,671	115,969
Spare Ribs	65,260	89,859	75,090
Fancy Meats	2,307,528	4,016,901	4,103,910
Carcasses and Cuts:			
(a) Sows, L. Clear. Mids.	364,585	549,479	738,508
(b) Hogs. Wilts. & Cumbs.	20,817,656	22,095,433	29,696,763
Unclassified	2,761,098	2,380,604	2,517,993
CURED AND IN CURE	i		
CORED AND IN CORE	28,530,080	29,447,098	23,020,662
Hams: (a) 20/down	5,491,297	3,081,897	3,339,671
(b) 20/up	198,150	227,355	234,722
Backs: (a) Domestic	753,269	455,280	516,152
(b) Export	1,100,740	870,859	726,359
Bellies: 16/down	3,505,040	2,807,048	3,066,842
Shoulders	237,240	208,959	261,927
Butts	1,553,137	656,062	701,673
Picnics	2,525,021	694,311	858,610
Sides: (a) Dry Salt Meats	410,047	507,370	553,489
(b) Wilts. Cumbs. & F. Ends	10,538,901	16,771,523	9,810,949
Barrelled	1,351,885	1,807,151	1,678,355
Unclassified	865,353	1,359,283	1,271,913
Danastad		70,297,623	
Reported Estimated			
	76 697 625	3,320,000	77 940 445
Total	76,687,625	73,617,623	71,849,445
BEEF Fresh: (a) Bone in	6,848,675	5,409,198	7,304,288
(b) Boneless	127,498	96,504	294,163
Frozen: (a) Bone in	3,485,640	5,696,413	8,370,129
(b) Boneless	3,353,837	6,118,810	7,872,994
Cured and In Cure	525,243	836,037	807,214
Demontos		30 350 000	
Reported		18,156,962	
Estimated	34 740 807	1,541,000	24 649 700
Total	14,340,893	19,697,962	24,648,788
VEAL Fresh: (a) Bone in	835,608	1,010,261	530,914
(b) Boneless	45,379	37,242	31,426
Frozen: (a) Bone in	236,559	504,973	1,015,996
(b) Boneless	461,477	789,146	1,181,578
Reported			
Estimated		2,341,622	
	3 570 007	208,300	2 750 034
Total	1,579,023	2,549,922	2,759,914
MUTTON AND LAMB (a) Fresh	276,686	245,299	291,296
(b) Frozen	2,253,381	4,061,518	5,436,839
	3,500,001		7,200,000
Reported		4,306,817	
Estimated		524,000	
Total	2,530,067	4,830,817	5,728,135

N.B. In addition to the above Canadian Stocks there were Imported stocks as shown on Page 11.

the state of the s The control of the co Mind the St. Mar. 1995 Annual AV AND LES CHIMES TO Authorized Services

With Comparative Holdings for last year and last month

COMMODITY	April 1, 1941	APRIL 1, 1942 PRELIMINARY	March 1, 194 Revised
	lb.	lb.	16.
PORK	177 707	160 054	88,724
FRESH (Not Frozen)	173,327	169,954	
FRESH (Frozen)	1,083,459	504,922	362,734
Hams: (a) 20/down	301,246	144,933	65,781
(b) 20/up	3,318	8,740	7,998
Backs: (a) Export Rib	177,659	7,251	14 202
(b) Boneless Skinless	5,981		(14,202
(c) Heavy Rough Rib	11,100	43.704	40 803
(d) Loins	9,207	41,394	40,891
Bellies: (a) 16/down	178,461	166,166	116,335
(b) 16/up	4,863		4,667
Shoulders: (a) Export	7 00 5	()	1,212
(b) Domestic	7,825	(x)	
Boston Butts	78,653	(x)	20,388
Picnies	57,345	(x)	(x)
Tenderloins	13,257	(x)	(x)
Spare Ribs	70.000	()	77 404
Fancy Meats	39,672	(x)	13,494
Carcasses and Cuts:	20.000		60 603
(a) Sows, L. Clear. Mids.	13,360	47,273	52,581
(b) Hogs. Wilts. & Cumbs.	132,612		6,344
Unclassified	48,900	89,165	18,841
CURED AND IN CURE	767,486	398,020	958,345
Hams: (a) 20/down	162,864	(
(b) 20/up	3,043	84,700	165,667
		3,903	(
Backs: (a) Domestic	11,873	0,300	65,756
(b) Export	107 262	104,462	153,409
Bellies: 16/down	197,262	5,603	10,964
Shoulders	11,506	26,887	
Butts	38,324		21,252
Picnics	86,001	19,884	13,153
Sides: (a) Dry Salt Meats	7,765	2,924	358,237
(b) Wilts. Cumbs. & F. Ends	836		00 000
Barrelled	190,509	96,041	88,626
Unclassified	57,503	53,616	81,281
Reported		1,072,896	
Estimated		90,000	
Total	2,024,272	1,162,896	1,409,803
BEEF Fresh: (a) Bone in	214,985	111,440	195,798
(b) Boneless	4,693	1,258	4,275
Frozen: (a) Bone in	643,966	369,078	740,424
(b) Boneless	385,578	131,908	282,998
Cured and In Cure	19,431	47,592	32,857
		003 000	
Reported		661,276	
Estimated	3 900 057	300,000	7 256 752
Total	1,268,653	961,276	1,256,352
VEAL Fresh: (a) Bone in	13,392	(5,897
(b) Boneless	370	1,831	1,892
Frozen: (a) Bone in	41,552	(== ===	81,496
(b) Boneless	18,791	38,383	39,616
		40,214	
Reported			
Estimated	74 305	50,000	128,901
Total	74,105	90,214	
MUTTON AND LAMB (a) Fresh	1,307	2,773	5,074
(b) Frozen	334,450	590,667	1,019,625
Reported		593,440	
Estimated		80,000	

⁽x) Insufficient reports received but included in "Unclassified".


THE COURSE WITH STATE OF THE ST entra de la grada STEERS. 0-12 marin & second retreet or the . ; . . 11.00 t mantenant t mantenant 199 1.824, 1 1.824, 1 1000000 an introduction 11, 1 The second Page 1 TOO! The same Barrie . - manual measure 1 3 22 4 The state of the s (. 1. in the state of 7. . 4 1. 2 . 3. 9:1 ni de la Street has sind " at least and supplied an exercise and market type to

The second secon

With Comparative Holdings for last year and last month

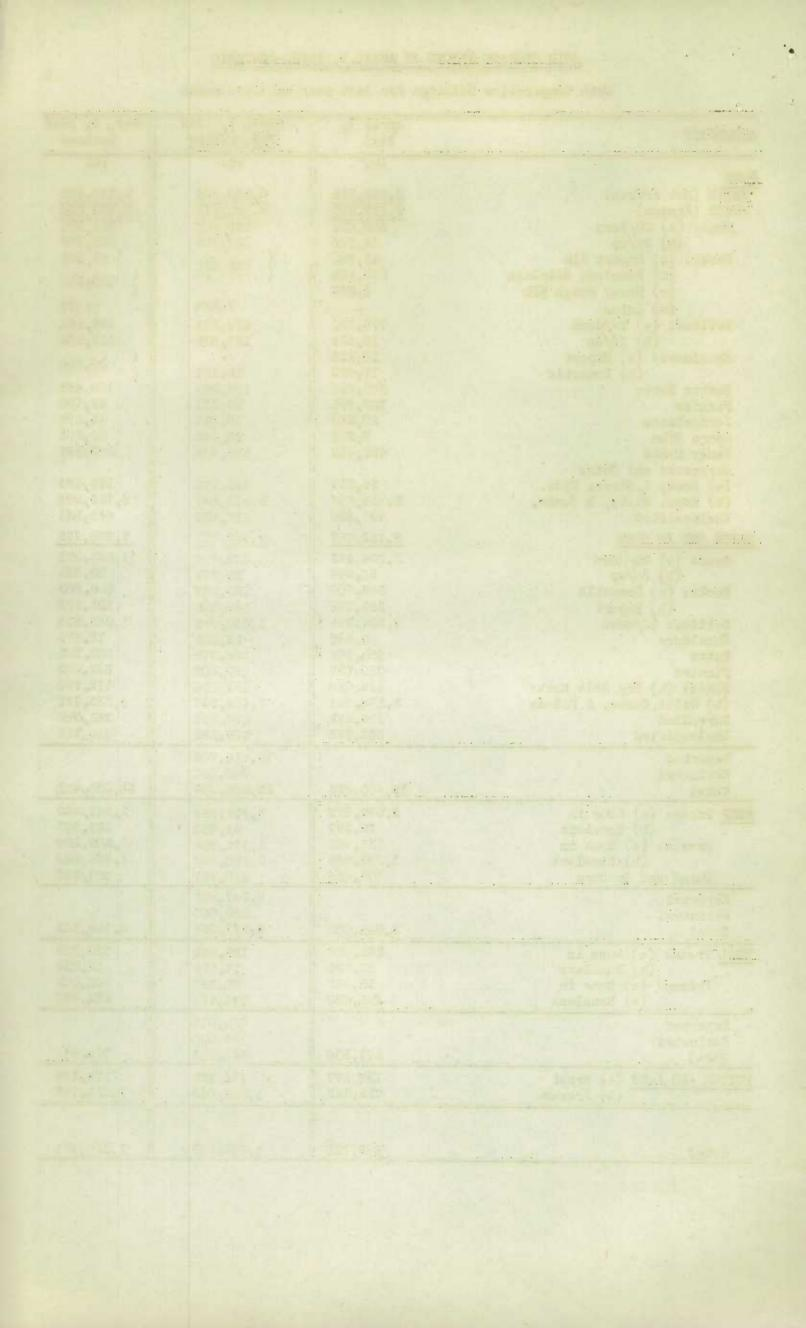
COMMODITY	April 1, 1941	APRIL 1, 1942 PRELIMINARY	Mar. 1, 1942 Revised	
	lb.	1b.	J.b.	
PORK Frozen)	1,170,902	933,169	714,589	
FRESH (Frozen)	5,026,744	3,012,351	3,488,475	
Hams: (a) 20/down	824,903	145,400	149,067	
(b) 20 up	48,741	52,244	127,907	
Backs: (a) Export Rib	40,736	re .	-	
(b) Boneless Skinless	123,325	15,906	52,793	
(c) Heavy Rough Rib	3,530	23,633	36,959	
(d) Loins	5,710		1	
Bellies: (a) 16/down (b) 16/up	702,923	177,586 84,066	180,239	
Shoulders: (a) Export	10,492			
(b) Domestic	27,533	27,441	32,589	
Boston Butts	212,016	41,280	97,658	
Picnics	543,357	(x)	92,218	
Tenderioins	90	16,800	1,950	
Spare Ribs	3,576	(x)	3,985	
Fancy Meats	310,403	346,006	314,284	
Carcasses and Cuts:	88 050	000 503	774 703	
(a) Sows, L. Clear, Mids,	33,070	202,501	334,391	
(b) Hogs, Wilts, & Cumbs, Unclassified	1,507,793 621,243	1,385,398 494,090	466,948	
			4,247,083	
CURED AND IN CURE	5,788,078	4,960,302	Section 5 to response relative regions in visibles	
Hams: (a) 20/down	1,218,071	788,109	664,482	
(b) 20/up	70,188	42,254	53,422 53,426	
Backs: (a) Domestic	95,182 98,304	78,141	90,656	
(b) Export Bellies: 16/down	452,660	103,259 437,027	418,334	
Shoulders	58,664	17,137	41,342	
Butts	710,952	172,777	304,316	
Picnics	1,208,562	230,117	278,996	
Sides: (a) Dry Salt Meats	42,155	164,988	156,272	
(b) Wilts, Cumbs, & F. Ends	1,042,487	1,592,884	880,312	
Barrelled	650,165	1,100,110	982,002	
Unclassified	140,588	233,499	323,523	
Reported		8,905,822		
Estimated	33 005 704	220,000	8,450,147	
Total	11,985,724	9,125,822		
BEEF Fresh: (a) Bone in	1,209,333	888,402	991,661	
(b) Boneless	33,044	25,283	25,342	
Frozen: (a) Bone in	717,047	726,002	1,658,259	
(b) Boneless	652,130 90,929	1,586,665 262,355	1,974,038	
Cured and In Cure	30,323	Street, and the second state of the street, and the street, an	220,300	
Reported		3,488,707		
Estimated	2,702,483	570,000	4,878,206	
Total	2,102,±03	4,058,707	4,010,200	
VEAL Fresh: (a) Bone in	270,567	509,742	102,894	
(b) Boneless	18,726	15,879	4,561	
Frozen: (a) Bone in	117,417	86,688	343,868	
(b) Boneless	95,213	136,249	69,623	
Reported		748,558		
Estimated	E03 00.8	109,000	F30 040	
Total	501,923	857,558	520,946	
MUTTON AND LAMB (a) Fresh	33,477	19,527	26,774	
(b) Frozen	826,672	1,339,422	2,062,328	
Reported		1,358,949		
Estimated		380,000		
Total	860,149	1,738,949	2,089,102	

⁽x) Insufficient reports received but included in "Unclassified".



With Comparative Holdings for last year and last month

COMMODITY	April 1, 1941	APRIL 1, 1942 PRELIMINARY	Mar. 1, 1942 Revised
	lb.	1b.	lb.
PORK FRESH (Not Frozen)	2,629,852	2,058,609	2,166,265
FRESH (Frozen)	6,317,920	8,181,473	8,669,408
Hams: (a) 20/down	650,031	279,869	231,337
(b) 20/up	23,768	207,792	221,729
Backs: (a) Export Rib	42,360	1	67,552
(b) Boneless Skinless	262,428	213,619	
(c) Heavy Rough Rib	1,218	as as	163,385
(d) Loins	-	2,388	6,576
Bellies: (a) 16/down	776,131	479,317	294,561
(b) 16/up	10,424	131,815	111,509
Shoulders: (a) Export	16,323	-	18,600
(b) Domestic	17,639	15,131	
Boston Butts	566,821	199,957	150,485
Pionics	109,695	62,221	49,790
Tenderloins	20,287	28,657	44,495
Spare Ribs	9,921	16,555	29,263
Fancy Meats	422,439	387,899	367,297
Carcasses and Cuts: (a) Sows, L. Clear. Mids.	36,919	111 012	142,899
(b) Hogs. Wilts. & Cumbs.	2,754,296	111,912	6,123,996
Unclassified	597,220	5,413,681 630,660	645,934
CURED AND IN CURE	9,456,057	9,406,627	7,599,779
	2,096,422	Commission of the Commission o	1,255,679
Hams: (a) 20/down (b) 20/up	56,444	1,018,7°1 85,303	53,314
Backs: (a) Domestic	346,900	193,967	249,603
(b) Export	289,175	169,195	193,738
Bellies: 16/down	1,204,685	1,000,228	1,060,598
Shoulders	60,885	29,103	12,573
Butts	451,185	256,975	207,395
Picnics	750,937	280,804	342,323
Sides: (a) Dry Salt Meats	148,036	122,136	112,798
(b) Wilts. Cumbs. & F. Ends	3,278,664	5,424,047	3,333,122
Barrelled	389,472	356,906	361,780
Unclassified	383,252	469,252	416,856
Reported		19,646,709	
Estimated	30 407 000	860,000	30 475 450
Total	18,403,829	20,506,709	18,435,452
BEEF Fresh: (a) Bone in	3,099,898	1,821,988	2,961,409
(b) Boneless	70,399	51,610	245,977
Frozen: (a) Bone in	737,664	1,372,854	1,509,890
(b) Boneless Cured and In Cure	1,764,585	2,520,696 480,757	507,381
	010,400		007,001
Reported		6,247,905	
Estimated	0.040.000	230,000	0 300 307
Total	6,048,002	6,477,905	8,199,103
VEAL Fresh: (a) Bone in	245,006	168,240	137,366
(b) Boneless	17,790	17,529	22,027
Frozen: (a) Bone in	13,027	66,787	63,402
(b) Boneless	195,483	275,457	489,821
Reported		528,013	
Estimated		20,000	
Total	471,306	548,013	712,616
MUTTON AND LAMB (a) Fresh	137,579	118,323	124,164
(b) Frozen	722,142	1,324,040	1,401,757
Total	859,721	1,442,363	1,525,921
10041	000,751	2,122,000	-,0-0,0-2



With Comparative Holdings for last year and last month

COMMODITY	April 1,	APRIL 1, 1942	Mar. 1, 1942	
O MINIOD II I	1941	PRELIMINARY	Revised	
PORK	1b.	lb.	1b.	
FRESH (Not Frozen)	1,172,775	1,094,801	1,102,735	
FRESH (Frozen)	13,381,195	12,054,964	15,850,246	
Hams: (a) 20/down	2,093,183	368,614	290,921	
(b) 20/up	35,474	46,108	87,757	
Backs: (a) Export Rib (b) Boneless Skinless	493,503	243,662	299,000	
(c) Heavy Rough Rib	2,503	32,596	11 (
(d) Loins	4,888	4,752	45,960	
Bellies: (a) 16/down	1,306,654	439,866	308,062	
(b) 16/up Shoulders: (a) Export	21,016	81,799	71,900	
(b) Dome stic	182,396	138,526	121,282	
Boston Butts	260,145	74,343	96,289	
Picnics	147,436	15,704	59,195	
Tenderloins	4,335	1,060	2,779	
Spare Ribs	6,852	3,263	5,974	
Fancy Meats Carcasses and Cuts:	540,191	1,500,061	1,451,839	
(a) Sows, L. Clear. Mids.	191,050	96,723	81,567	
(b) Hogs. Wilts. & Cumbs.	7,333,438	8,504,891	12,496,632	
Unclassified	618,680	502,996	394,268	
CURED AND IN CURE	3,903,099	5,400,370	2,776,641	
Hams: (a) 20/down	572,142	411,717	455,052	
(b) 20/up	42,451	24,938	25,878	
Backs: (a) Domestic	58,576	47,389	55,580	
(b) Export Bellies: 16/down	481,658 515,971	208,921 394,426	170,581 521,846	
Shoulders	20,906	10,478	12,094	
Butts	42,113	23,037	23,316	
Picnics	204,400	64,210	102,086	
Sides: (a) Dry Salt Meats (b) Wilts. Cumbs. & F. Ends	109,454	163,114	200,118	
Barrelled	92,611	3,652,840 92,812	59,621	
Unclassified	61,385	306,488	236,386	
Total	18,457,069	18,550,135	19,729,622	
BEEF Fresh: (a) Bone in	825,220	1,045,599	1,252,935	
(b) Boneless	7,360	9,069	10,703	
Frozen: (a) Bone in (b) Boneless	260,677	1,585,501	2,351,919	
Cured and In Cure	22,182	733,002 7,410	5,812	
		,,120		
Total	1,333,657	3,380,581	4,748,413	
VEAL Fresh: (a) Bone in	167,815	95,847	175,740	
(b) Boneless	1,523	1,343	2,379	
Frozen: (a) Bone in	12,601	146,947	172,471	
(b) Boneless	60,797	211,624	414,404	
(b) Boneless	60,797			
(b) Boneless Total	242,736	455,761	764,994	
(b) Boneless	60,797			
Total MUTTON AND LAMB (a) Fresh	242,736	455,761 20,674	764,994 28,509	

. 000, 100pg stort, the parties of the ing. 4 -. in s . . 9 3 5 july 1 1000

With Comparative Holdings for last year and last month

COMMODITY	April 1, 1941	APRIL 1, 1942 PRELIMINARY	Mar. 1, 194	
PORK	lb.	lb.	lb.	
FRESH (Not Frozen)	354,512	250,765	507 707	
FRESH (Frozen)	4,561,345	2,194,078	523,197	
Hams: (a) 20/down	329,067		117,211	
(b) 20/up	17,285	48,718	20,471	
Backs: (a) Export Rib	171,877	(76,192	
(b) Boneless Skinless	88,647	(117,362	56,404	
(c) Heavy Rough Rib	24,784		1,457	
(d) Loins	970	1,054	1,917	
Bellies: (a) 16/down	601,241	(248,080	
(b) 16/up	7,079	127,102	78,030	
Shoulders: (a) Export	49,151	10 707	58,127	
(b) Domestic	7,461	48,363	(50,121	
Boston Butte	286,221	47,779	76,630	
Picnics	54,677	(x)	33,419	
Tenderloins	9,697	800	6,160	
Spare Ribs	10,248	14,285	20,657	
Fancy Meats	258,035	330,209	373,175	
Carcasses and Cuts:				
(a) Sows, L. Clear. Mids.	21,878	7 714 073	65,721	
(b) Hogs. Wilts. & Cumbs.	2,296,347	(1,314,073	2,662,998	
Unclassified	326,680	144,333	319,571	
CURED AND IN CURE	1,426,949	1,128,461	1,186,040	
Hams: (a) 20/down	270,444	(83,483	
(b) 20/up	7,883	40,389	11,044	
Backs: (a) Domestic	20,307	`(18,627	
(b) Export	97,830	47,553	14,418	
Bellies: 16/down	127,294	41,879	112,757	
Shoulders	4,067	3,463	7,828	
Butts	27,955	1,417	12,547	
Picnics	40,044	5,326	18,307	
Sides: (a) Dry Salt Meats	30,875	(903 590	36,662	
(b) Wilts. Cumbs. & F. Ends	740,554	861,529	801,857	
Barrelled	9,812	(x)	24,250	
Unclassified	49,884	126,905	44,260	
Reported		3,573,304		
Estimated Total	6,342,806	2,000,000	5,925,457	
		5,573,304	5,925,451	
BEEF Fresh: (a) Bone in	212,845	196,921	264,041	
(b) Boneless	2,727	6,350		
Frozen: (a) Bone in (b) Boneless	92,886	15,868	214,419	
Cured and In Cure	103,818	90,946	237,695 2,513	
	100		2,010	
Reported		310,885		
Estimated Total	417 067	190,000	770 000	
	413,061	500,885	718,668	
VEAL Fresh: (a) Bone in	34,734	22,433	14,246	
(b) Boneless	184			
Frozen: (a) Bone in	507	10,590	46,470	
(b) Boneless	11,465	(20,000	10,148	
Reported		33,023		
Estimated		10,000		
Total	46,890	43,023	70,864	
MUTTON AND LAMB (a) Fresh	5,314	12,282	7,220	
(b) Frozen	11,140	23,446	88,576	
Reported		35,728		
Estimated		38,000		
Do Tilla ced		001000	1	

⁽x) Insufficient reports received but included in "Unclassified".

.... 4. . 1 AREA SERVICE =,270

With Comparative Holdings for last year and last month

COMMODITY	April 1, 1941	APRIL 1, 1942 PRELIMINARY	Mar. 1, 1942 Revised
	1b.	lb.	16.
PORK	700 070	0.05 8.05	
FRESH (Not Frozen)	780,210	975,395	992,891
FRESH (Frozen)	10,398,157	8,528,501	9,944,583
Hams: (a) 20/down	741,386	133,902	189,810
(b) 20/up	32,921	58,416	95,652
Backs: (a) Export Rib	257,385	07 300	F4 005
(b) Boneless Skinless	104,020	(83,102	(74,625
(c) Heavy Rough Rib	328		0.740
(d) Loins	189	(x)	6,746
Bellies: (a) 16/down	702,814	369,351	291,101
(b) 16/up	3,840	66,623	43,477
Shoulders: (a) Export	73,702	0.040	3 000
(b) Domestic	1,594	8,640	1,689
Boston Butts	332,033	122,999	89,874
Picnics	103,633	136,814	111,613
Tenderloins	49,121	22,241	24,817
Spare Ribs	12,999	31,737	8,705
Fancy Meats	669,137	1,422,098	1,565,101
Carcasses and Cuts:		7	
(a) Sows, L. Clear. Mids.	64,697	5,555,559	(x)
(b) Hogs, Wilts, & Cumbs.	6,789,367		6,852,233
Unclassified	458,991	517,019	589,140
CURED AND IN CURE	6,205,334	7,489,506	5,603,059
Hams: (a) 20/down	817,833		
(b) 20/up		529,861	533,080
	18,059	71,590	84,482
Backs: (a) Domestic	131,855	88,155	100,329
(b) Export	133,773	352,881	192,988
Bellies: 16/down	722,346	564,373	515,236
Shoulders	60,254	124,463	164,389
Butts	155,315	88,923	63,936
Picnics	168,678	75,308	80,271
Sides: (a) Dry Salt Meats	64,994	36,888	36,282
(b) Wilts, Cumbs, & F. Ends	3,774,568	5,251,823	3,525,391
Barrelled	12,598	152,957	155,533
Unclassified	145,061	152,284	151,142
Total	17,383,701	16,993,402	16,540,533
BEEF Fresh: (a) Bone in	698,187	746,602	730,044
(b) Boneless	7,630	885	2,514
Frozen: (a) Bone in	115,697	387,866	508,849
(b) Boneless	88,861	568,092	602,791
Cured and In Cure	3,568	5,076	6,389
Reported		1,708,521	
Estimated		60,000	
Total	913,943	1,768,521	1,850,587
EAL Fresh: (a) Bone in	60,346	(77,113
(b) Boneless	781	185,253	(,,110
Frozen: (a) Bone in	26,901	(67 073	57,050
(b) Boneless	29,318	51,631	21,482
Reported		236,884	
Estimated		5,000	
Total	117,346		155,645
A CONTROL OF THE CONT		241,884	
IUTTON AND LAMB (a) Fresh	19,044	24,999	31,836
(b) Frozen	34,744	85,474	140,060
			t
Total	53,788	110,473	171,896

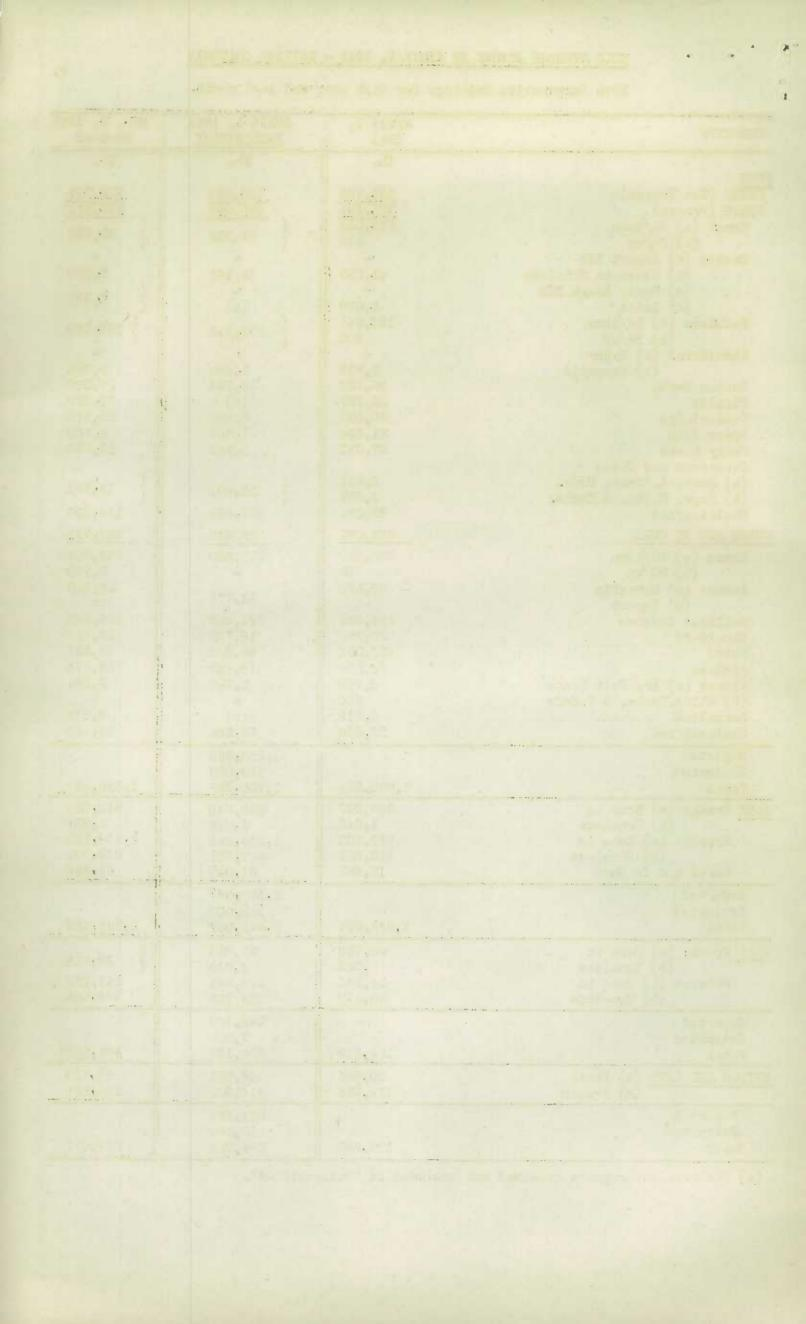
⁽x) Insufficient reports received but included in "Unclassified".

in the second

With Comparative Holdings for last year and last month.

COMMODITY	April 1, 1941	APRIL 1, 1942 PRELIMINARY	Mar. 1, 1942 Revised
	1b,	lb.	lb.
PORK FRESH (Not Frozen)	353,726	196,499	135,174
FRESH (Frozen)	753,421	695,044	573,542
Hams: (a) 20/down	211,214	61,195	92,785
(b) 20/up	119	(01,130	
Backs: (a) Export Rib (b) Boneless Skinless	41,659	12,161	3,510
(c) Heavy Rough Rib	-	-	1,882
(d) Loins	3,079	(x)	(, 1,002
Bellies: (a) 16/down (b) 16/up	166,465	393,145	199,150
Shoulders: (a) Export	-	-	-
(b) Domestic	2,918	1,695	3,636
Boston Butts Picnics	95,736 25,227	73,298 (x)	37,067
Tenderloins	20,591	6,680	35,616
Spare Ribs	21,664	21,004	6,506
Fancy Meats	67,651	4,369	18,720
Carcasses and Cuts: (a) Sows, L. Clear. Mids.	3,611	(
(b) Hogs. Wilts. & Cumbs.	3,803	12,901	14,351
Unclassified	89,384	108,596	139,399
CURED AND IN CURE	983,077	953,812	649,715
Hams: (a) 20/down	353,521	211,680	186,042
(b) 20/up	82	-	2,768
Backs: (a) Domestic	88,576	32,775	36,809
(b) Export Bellies: 16/down	284,822	264,653	284,662
Shoulders	20,958	18,712	12,737
Butts	127,293	86,046	68,911
Picnics Sides: (a) Dry Salt Meats	66,299	18,662 5,720	23,474 9,304
(b) Wilts. Cumbs. & F. Ends	360	0,120	-
Barrelled	6,718	(x)	6,543
Unclassified	27,680	25,564	18,465
Reported		1,555,355	
Estimated Total	2,090,224	150,000 1,705,355	1,358,431
BEEF Fresh: (a) Bone in	588,207	598,246	910,835
(b) Boneless	1,645	2,049	2,917
Frozen: (a) Bone in	917,703	1,239,244	1,386,369
(b) Boneless Cured and In Cure	140,647 12,892	487,501	673,982 23,356
	12,002	32,047	20,000
Reported Estimated		2,359,087	
Total	1,661,094	2,499,087	2,997,459
VEAL Fresh: (a) Bone in	43,748	27,796	(.
(b) Boneless	6,005	1,610	18,225
Frozen: (a) Bone in	24,554	136,061	251,239
(b) Boneless	50,410	133,702	136,484
Reported		299,169	
Estimated Total	124,717	7,000 306,169	405,948
MUTTON AND LAMB (a) Fresh	60,963	46,721	67,719
(b) Frozen	132,836	218,003	135,353
Reported		264,724	
Estimated		10,000	
Total	193,799	274,724	203,072

⁽x) Insufficient reports received but included in "Unclassified".




LARD AND FANCY MEATS

STORAGE STOCKS AT APRIL 1, 1942

With Comparative Holdings for last year and last month

LARD	April 1,	APRIL 1, 1942	Mar. 1, 1942
L A R D	1941	PRELIMINARY	Revi sed
	lb.	lb.	lb.
CANADA			
CANADA	7,500,888	8,929,550*	7,507,108
Monthimag	200 405	300 305	000 005
Maritimes Quebec	266,407	126,125	208,085
Ontario	552,120	830,233	583,072
Manitoba	2,298,993	1,547,155	1,364,667
Saskatchewan	1,828,326 629,492	2,293,299 505,569	1,974,586
Alborta	1,489,584	2,727,097	2,228,689
British Columbia	435,966	251,072	344,134
	FANCY MEATS		
	Fresh and Frozen		
BEEF			
CANADA	2,166,566	2,087,563*	2,417,538
Manakkinan		The section of the se	
Maritimes	110,537	63,912	156,472
Quebec	405,157	458,441	510,389
Ontario Manitoba	971,646	728,355	780,474
Saskatchewan	267,949	388,119	479,100
Alberta	118,791	83,431	126,314
British Columbia	205,931	200,395	239,257
pricish columbia	86,555	113,910	125,532
VEAL			
CANADA	207,923	234,692*	323,506
Maritimes	25,978	20 600	27 175
Quebec	81,376	20,688 94,529	37,135 114,138
Ontario	35,797	73,117	102,058
Manitoba	19,931	14,396	34,107
Saskatchewan	6,579	5,111	6,651
Alberta	33,870	9,618	12,011
British Columbia	4,392	9,933	17,406
10'mm Oly 1377 The			
MUTTON AND LAMB			
CANADA	98,192	126,852*	181,004
Maritimes	15.40		p 100 mm 1 m m mm m m m m m m m m m m m m
Quebec	15,423	4,758	10,496
Ontario	37,131	41,611	62,847
Manitoba	24,288	28,006	47,460
Saskatchewan	7,067	20,558	31,847
Alberta	6,433	3,935	13,756
British Columbia	4,064	8,697	8,485
TO THE TOWN OWN DECK	0,100 !!	3,287	6,113

^{*} Including estimates for Lard 649,000 lb. and Fancy Meats, Beef 51,000 lb; Veal 7,300 lb; and Mutton and Lamb 16,000 lb. for firms failing to report on time. These estimates are not included in the provincial figures.



APRIL 1, 1942

MEAT

	MONTREAL	TORONTO	WINNIPEG	VANCOU VE
PORK				
Fresh	643,086	666,190	1,083,071	186,46
Frozen	2,661,108	4,269,893	12,036,684	692,23
Cured and In Cure	3,711,446	4,130,106	5,381,916	630,96
TOTAL	7,015,640	9,066,189	18,501,671	1,509,660
ARD	532,480	433,509	2,280,357	202,30
EEF				
Fresh	786,836	1,368,429	1,038,798	542,95
Frozen	2,397,828	3,736,576	2,684,961	1,835,61
Cured and In Cure	262,065	438,134	6,885	31,89
TOTAL	3,446,729	5,543,139	3,730,644	2,410,46
EAL				
Fresh	453,252	113,221	95,334	23,919
Frozen	256,284	326,741	371,952	276,38
TOTAL	709,536	439,962	467,286	300,300
UTTON AND LAMB				
Fresh	14,798	95,612	20,283	38,421
Frozen	1,168,868	1,289,780	500,816	216,01
TOTAL	1,183,666	1,385,392	521,099	254,43

^{*}Including New Westminster.

IMPORTED STOCKS OF MEAT IN CANADA

	Frozen 1b.	O R K Cured lb.	Total lb.	BEEF	VEAL	MUTTON & LAMB
April 1, 1942 (preliminar	y) 500	192,064	192,564	108,241	83,602	67,701
April 1, 1941	10,678	153,349	164,027	274	400	375,588
Mar. 1, 1942 (revised)	40,679	187,181	227,860	269,033	119,285	323,073

N.B. These imported stocks are in addition to stocks shown on page 2.



EL TRAL MAN STRIET

4 3.4.

.

. . .

Halle.

.

<u>.</u>