, 32 0120

#### CANADA

# DEPARTMENT OF TRADE AND COMMERCE DOMINION BUREAU OF STATISTICS AGRICULTURAL DIVISION

Vol. 30


No. 2

## **COLD STORAGE HOLDINGS**

of

MEAT AND LARD

FEBRUARY 1, 1947




Published by Authority of the Hon. James A. MacKinnon. M.P.. Minister of Trade and Commerce.

OTTAWA

1947

Price \$1 a year



## DEPARTMENT OF TRADE AND COMMERCE DOMINION BUREAU OF STATISTICS - AGRICULTURAL DIVISION

Issued February 12, 1947 at 3 P.M., E.S.T.

Dominion Statistician:
Director, Agricultural Division:
In Charge, Cold Storage Statistics:

Herbert Marshall J. B. Rutherford R. P. Lafleur

COLD STORAGE HOLDINGS OF MEAT AND LARD FEBRUARY 1, 1947

Held by Packers, Abattoirs, Wholesale Butchers and Cold Storage Warehouses

The Canadian meat stocks totalled 73,985,812 lb. Of this total there were 69,265,812 lb. of reported stocks and 4,720,000 lb. of estimates for late firms. Last year the total was 77,469,671 lb. and last month 79,647,865 lb. The Canadian meat stocks showed an "Out-of-Storage". movement of 5.7 million lb. A year ago there was a similar movement of 9.6 million lb.

The total reported stocks of Canadian pork were 40,687,251 lb.
being 3,903,601 lb. Fresh, 22,898,893 lb. Frozen and
13,884,757 lb. Cured. With an addition of 2,445,000 lb. as an estimate for firms
whose schedules were received late or not at all, the Grand Total was brought to
43,132,251 lb. which was an increase of 4.5 million lb. over last month. Last year
there was a similar movement of 4.2 million lb.

BEEF

The reported holdings of Canadian beef were 21,402,976 lb.

being classified as follows: 6,467,296 lb. Fresh, 11,417,575

lb. Frozen, 1,153,175 lb. Cured and 2,364,930 lb. Fancy Meats. Including an estimate of 1,715,000 lb., the Grand Total was 23,117,976 lb. These stocks were 8.0 million lb. less than last year. The "Out-of-Storage" movement was 7.4 million lb. Last year's figures showed a similar movement of 10 million lb.

VEAL

The total holdings, including an estimate of 140,000 lb.,
were 2,143,395 lb., being Fresh 251,049 lb., Frozen 1,494,920
lb., and Fancy Meats 257,426 lb. These stocks were 1.3 million lb. less than last
month and 1.2 million lb. less than last year's holdings.

MUTTON AND LAMB

The total holdings, including an estimate of 420,000 lb., were 5,592,190 lb., consisting of Fresh 236,321 lb., Frozen 4,766,338 lb. and Fancy Meats 169,531 lb. These figures show a decrease of 1.5 million lb. from last month. Last year there was a similar movement of 2.0 million lb.

Stocks on February 1, were 1,511,416 lb., which was a decrease of 43 thousand lb. from last month and an increase of 232 thousand lb. over last year.

LARD
The total stocks were 1,372,146 lb. These stocks were
83 thousand lb. less than last month and 446 thousand lb.
more than last year.

# COLD STORAGE STOCKS AT FEBRUARY 1, 1947-CANADA With Comparative Holdings for last year and last month

COMMODITY	February 1, 1946	FEB. 1, 1947 PRELIMINARY	Jan. 1, 1947 Revised
D O D V	lb.	lb.	lb.
PORK	3,808,579	3,903,601	3,555,316
FRESH (Not Frozen)			
FRESH (Frozen)	18,244,520	22,898,893	21,072,203
Hams: (a) 20/down	3,174,416	3,077,606	2,689,733
(b) 20/up	287,976	276,741	296,596
Backs: (a) Export Rib	188,124	901	96,304
(b) Boneless Skinless	575,193	1,474,727	1,030,959
(c) Heavy Rough Rib	32,926	6,572	118,095
(d) Loins	138,289	166,357	166,951
Bellies: (a) 16/down	1,791,428	2,432,521	2,059,526
(b) 16/up	56,384	150,490	83,632
Shoulders: (a) Export	118,954	2,383	16,403
(b) Domestic	380,925	188,151	158,534
Boston Butts	997,592	1,200,934	1,036,049
Picnics-	1,134,929	1,290,051	975,513
Tenderloins	59,814	39,365	46,955
Spare Ribs	59,348	71,169	105,242
	1,471,171	1,297,552	993,385
Fancy Meats	丁 9 エ 1 丁 9 工 1 工	1,000,000	222,300
Carcasses and Cuts:	000 020	101 001	1 001 700
(a) Sows, L.Clear. Mids.	286,737	101,821	1,061,789
(b) Hogs. Wilts. & Cumbs.	4,652,011	8,409,613	7,655,724
Unclassified	2,838,303	2,711,939	2,480,813
CURED AND IN CURE	15,175,780	13,884,757	13,972,933
Hams: (a) 20/down	2,618,827	2,397,595	2,020,696
(b) 20/up	405,940	305,818	465,382
Backs: (a) Domestic	495,542	674,866	657,378
(b) Export	484,403	215,258	234,338
Bellies: 16/dowh	2,170,796	1,984,907	1,898,824
Shoulders	75,669	65,245	77,480
Butts	610,491	659,931	645,484
Picnics	561,586	529,938	545,336
Sides: (a) Dry Salt Meats	274,549	114,926	339,544
(b) Wilts. Cumbs. & F.Ends.	5,774,630	5,000,676	4,997,760
Barrelled	723,603	823,893	841,108
Unclassified	979.744	1,111,704	1.249.603
	313,134	40,687,251	1,040,000
Reported Estimated		2,445,000	
	77 999 970		70 600 459
Total	37,228,879	43,132,251	38,600,452
BEEF Fresh: (a) Bone in	7,390,135	5,778,582	5,033,973
(b) Boneless	683,823	688,714	605,242
Frozen: (a) Bone in	7,416,538	5,143,647	11,145,098
(b) Boneless	11,553,398	6,273,928	9,510,570
Cured and In Cure	729,267	1,153,175	1,212,333
Fancy Meats	3,387,738	2,364,930	4,255,658
Reported		21,402,976	
Estimated		1,715,000	
Total	31,160,899	23.117.976	30,550,541
VEAL Fresh: (a) Bone in	294,371	225,545	383,731
(b) Boneless	19,049	25,504	51,886
Frozen: (a) Bone in	1,773,374	1,011,423	2,055,628
(b) Boneless	1,159,016	483,497	794,230
	93,661	257,426	141.187
Fancy Meats	29,00 T		T.+T • TO !
Reported		2,003,395	
Estimated	m mm0 4==	140,000	# 400 000
Total	3,339,471	2,143,395	3,426,662
MUTTON AND LAMB (a) Fresh	302,411	236,321	273,067
(b) Frozen	5,315,802	4,766,338	6,581,872
Fancy Meats	122,209	169,531	215,271
Reported		5,172,190	
Estimated		420,000	

### COLD STORAGE STOCKS AT FEBRUARY 1, 1947-MARITIMES

With Comparative Holdings for last year and last month

OMMODITY	February 1, 1946	FEB. 1, 1947 PRELIMINARY	Jan. 1, 19 Revised
	lb.	lb.	1b.
ORK	70 707	26 106	A77 07A
FRESH (Not Frozen)	39.707	26,186	47,834
FRESH (Frozen)	234,919	116,570	202,850
Hams: (a) 20/down	48,169	12,813	14,042
(b) 20/up	4,990		( 14,046
Backs: (a) Export Rib	4,639	(x)	-
(b) Boneless Skinless		-	-
(c) Heavy Rough Rib		70.003	-
(d) Loins	34,919	12,991	21,570
Bellies: (a) 16/down	28,901	9,853	17 070
(b) 16/up		-	13,079
Shoulders: (a) Export	_	-	
(b) Domestic	4,928	(x)	7,007
Boston Butts	12,507	-	(x)
Picnics	13,544	_	(x)
	10,011		
Tenderloins	073		(x)
Spare Ribs	971	10.000	(x)
Fancy Meats	19,339	18,098	34,116
Carcasses and Cuts:			
(a) Sows, L.Clear. Mids.	5,461	-	20,173
(b) Hogs. Wilts. & Cumbs.	2,612	(x)	13,427
Unclassified	53,939	62,815	79,436
CURED AND IN CURE	275,297	201,073	235,977
Hams: (a) 20/down	51,225	(	66,463
		43,397	
(b) 20/up	7,998	190	17,270
Backs: (a) Domestic	3,280	-	1,070
(b) Export	- -		-
Bellies: 16/down	52,399	34,520	46,196
Shoulders	-	1,697	3,472
Butts	2,012	(x)	12,633
Picnics	2,783	6,653	6,385
Sides: (a) Dry Salt Meats	2,373	-	_
(b) Wilts. Cumbs. & F. Ends.	1,263	(x)	(x)
Barrelled	61,752	10,200	2,460
Unclassified	90,212	104,416	80.028
	00,812	343,829	00,020
Reported		120,000	
Estimated			
Total	549,923	463,829	486,661
EEF Fresh: (a) Bone in	153,627	( 00 005	126,960
(b) Boneless	107,929	86,625	25,376
Frozen: (a) Bone in	285,008	140,826	523,173
(b) Boneless	278,706	133,520	184,999
· ·		69,733	38,271
Cured and In Cure	7,828	71,129	
Fancy Meats	121,759		104.342
Reported		501,833	
Estimated		75,000	
Total	954,857	576,833	1,003,121
EAL Fresh: (a) Bone in	6,465	962	110 171
(b) Boneless	1,441	(	119,131
Frozen: (a) Bone in	207,550	68,047	(
(b) Boneless	50,724	( 00,047	63,148
Fancy Meats	3,507	(1)	2,770
Tany modus	V, -01		
Total	269,687	69,009	185,049
UTTON AND LAMB (a) Fresh	5,334	(	9,842
		463,159	
(b) Frozen	656,821		1,042,124
Fancy Meats	19,628	9,836	17,654
Reported		472,995	
Estimated		90,000	
Total	681,783	562,995	1.069.620

<sup>(1)</sup> Insufficient reports received not included in "Total".

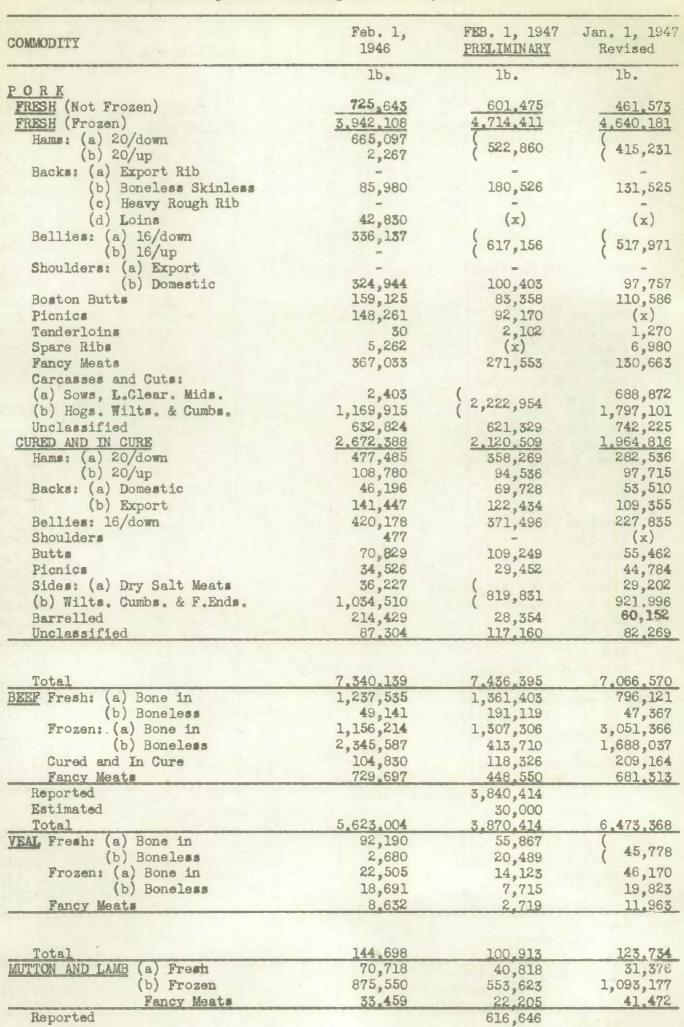
# COLD STORAGE STOCKS AT FEBRUARY 1, 1947-QUEBEC With Comparative Holdings for last year and last month

COMMODITY	Feb. 1, 1946	FEB. 1, 1947 PRELIMINARY	Jan. 1, 1947 Revised
	lb.	lb.	lb.
PORK			
FRESH (Not Frozen)	674,436	718,732	442,430
FRESH (Frozen)	1,950,408	3,201,260	3,446,875
Hams: (a) 20/down	180,441	578,331	572,062
(b) 20/up	107,651		67,888
Backs: (a) Export Rib	D 000	0	_
(b) Boneless Skinless	22,808	154,842	223,648
(c) Heavy Rough Rib	32,159		
(d) Loins	2,611	47,200	79,202
Bellies: (a) 16/down	94,541	433,984	427,261
(b) 16/up	30,752		
Shoulders: (a) Export	36 , 333	E 073	(x)
(b) Domestic Boston Butts	112,100	5,871 214,478	242,269
Picnics	110,418	244,980	259,118
Tenderloins	320	1,187	3,054
Spare Ribs	4,934	30,477	60,157
Fancy Meats	86,799	28,633	72,066
Carcasses and Cuts:	9.00		, , ,
(a) Sows, L.Clear. Mids.	13,099	( 775 007	(
(b) Hogs. Wilts. & Cumbs.	244,918	715,903	634,561
Unclassified	870,524	745,374	805,589
CURED AND IN CURE	2.069,973	2,360,600	2,534,761
Hams: (a) 20/down	501,164	477,637	393,052
(b) 20/up	95,394	88,707	132,690
Backs: (a) Domestic	32,913	92,122	65,295
(b) Export	24,244		
Bellies: 16/down	270,633	334,493	309,228
Shoulders	9,820	35,829	46,523
Butts	189,383	115,852	151,042
Picnics	160,251	133,635	118,365 209,284
Sides: (a) Dry Salt Meats	173,437	19,218	384,365
(b) Wilts. Cumbs. & F.Ends. Barrelled	301,417 194,490	379,294	336,789
Unclassified	116.827	349,547 334,266	388.128
Reported	14000	6,280,592	
Estimated		360,000	
Total	4,694,817	6,640,592	6.424.066
BEEF Fresh: (a) Bone in	1,132,685	1,135,510	1,104,807
(b) Boneless	46,535	71,040	85,738
Frosen: (a) Bone in	1,770,170	640,043	1,951,630
(b) Boneless	3,660,791	1,985,040	2,677,838
Cured and In Cure	334,337	569,952	617,807
Fancy Meats	809,588	642,209	643.617
Reported		5,043,794	
Estimated		370,000	E 003 ARE
Total	7,754,106	5,413,794	7.081.437
VEAL Fresh: (a) Bone in	64,951	103,538	98,317 871
(b) Boneless	4,084		
Frozen: (a) Bone in	823,835 613,257	639,877	1,297,681
(b) Boneless	43,386	56,451	87,864
Fancy Meats	40,000	00, 101	011003
Total	1,549,513	1,014,502	1,910,774
MUTTON AND LAMB (a) Fresh	36,159	33,154	59,438
(b) Frozen	2,448,945	2,154,159	2,694,993
Fancy Meats	21,406	64,497	78,637
Reported		2,251,810	
Estimated		50,000	
Total	2,506,510	2,301,810	2,833,068
(x) Insufficient reports receive	red but included	in "Unclassified".	

## COLD STORAGE STOCKS AT FEBRUARY 1, 1947-ONTARIO With Comparative Holdings for last year and last month

COMMODITY	Feb. 1,	FEB. 1, 1947	Jan. 1, 1947
	1946	PRELIMINARY	Revised
PORK	lb.	lb.	lb.
FRESH (Not Frozen)	1.286.485	1,465,673	1,298,661
FRESH (Frozen)	3,735,799	5,445,569	4,812,306
Hams: (a) 20/down	757,076	809,433	728,882
(b) 20/up	22,439	73,027	76,737
Backs: (a) Export Rib	48,809		33,690
(b) Boneless Skinless		353,845	276,331
(c) Heavy Rough Rib	767		
(d) Loins	49,583	54,461	10,501
Bellies: (a) 16/down	552,148	(	1
(b) 16/up	11,916	517,157	453,600
Shoulders: (a) Export	17,054	(	(
(b) Domestic	4,132	60,453	48,133
Boston Butts	227,233	175,809	154,682
Picnics Picnics	257,601	190,917	59,006
Tenderloins	14,110	7,494	7,584
Spare Ribs	32,796	13,226	7,130
Fancy Meats	163,257	236,295	214,287
Carcasses and Cuts:		,	
(a) Sows, L.Clear. Mids.	250,396	11,022	(
(b) Hogs. Wilts. & Cumbs.	600,566	2,329,215	2,225,759
Unclassified	471,259	613,215	515,984
CURED AND IN CURE	4,559,633	4,813,336	4,788,924
Hams: (a) 20/down	760,053	863,591	632,047
(b) 20/up	43,245	56,673	120,077
Backs: (a) Domestic	189,535	270,562	296,671
(b) Export	128,952	19,974	35,194
Bellies: 16/down	725,843	733,932	720,301
Shoulders	25,121	(x)	6,319
Butts	150,424	197,117	223,749
Picnics	154,650	187,266	229,908
Sides: (a) Dry Salt Meats	40,396	55,557	67,670
(b) Wilts. Cumbs. & F. Ends.	1,761,929	1,658,868	1,589,265
Barrelled	137,136	322,215	303,506
Unclassified	442,349	447,581	564,217
Reported		11,724,578	
Estimated		600,000	
Total	9,581,917	12,324,578	10,899,891
BEEF Fresh: (a) Bone in	1,838,582	1,283,317	947,633
(b) Boneless	303,281	198,853	108,253
Frozen: (a) Bone in	1,720,105	367,124	766,453
(b) Boneless	2,343,178	2,466,153	2,697,549
Cured and In Cure	241,190	360,984	314,173
Fancy Meats	637,482	325,901	376,305
Reported		5,002,332	
Estimated		230,000	
Total	7,083,818	5,232,332	5,210,366
VEAL Fresh: (a) Bone in	58,822	30,997	76,449
(b) Boneless	9,629	4,199	5,016
Frozen: (a) Bone in	178,025	46,463	66,376
(b) Boneless	272,553	151,673	250,268
Fancy Meats	9.394	187,808	14,152
Reported		421,140	
Estimated		80,000	
Total	528,423	501,140	412,261
MUTTON AND LAMB (a) Fresh	77,385	87,568	44,656
(b) Frozen	904,510	1,029,428	1,172,998
Fancy Meats	16,630	49,267	46,339
		1,166,263	
Reported		1,100,000	
Reported Estimated		80,000	

<sup>(</sup>x) Insufficient reports received but included in "Unclassified".



Total 979.727 666.646
(x) Insufficient reports received but included in "Unclassified".

50,000

1.166.025

Estimated



# COLD STORAGE STOCKS AT FEB. 1. 1947-SASKATCHEVAN With Comparative Holdings for last year and last month

COMMODITY	February 1, 1946	FEB. 1, 1947 PRELIMINARY	Jan. 1, 194 Revised	
	lb.	lb.	lb.	
ORK	01# 00#	#0F 130	200 501	
FRESH (Not Frozen)	213,283	365,172	186,58	
FRESH (Frozen)	2,144,600	2,073,455	1,953,87	
Hams: (a) 20/down	309,073	201,997	251,42	
(b) 20/up	73,960	91,601	84,03	
Backs: (a) Export Rib	4,025	000 03#	00	
(b) Boneless Skinless	139,604	266,913	164,84	
(c) Heavy Rough Rib	©		(x)	
(d) Loins	1,542	3 7 4 9 7 0	(x)	
Bellies: (a) 16/down	195,588	134,270	158,94	
(b) 16/up	13,690	110,778	36,81	
Shoulders: (a) Export	1,410	<b>©</b>	(x)	
(b) Domestic	4,002		<b>6</b>	
Boston Butts	148,245	185,209	155,65	
Picnics	176,665	148,193	178,76	
Tenderloins	16,433	19,258	10,54	
Spare Ribs	11,483	(x)	4,80	
Fancy Meats	247,404	253,359	177,09	
Carcasses and Cuts:				
(a) Sows, L.Clear. Mids.	4,178	( 540 044	( 500 47	
(b) Hogs. Wilts. & Cumbs.	474,973	6 549,844	568,43	
Unclassified	322,325	112,033	162,52	
CURED AND IN CURE	1.516.043	968,960	1,094,00	
Hams: (a) 20/down	97,904	102,676	129,15	
(b) 20/up	38,768	5,887	8,66	
Backs: (a) Domestic	34,873	(	(	
(b) Export	28,458	42,416	48,09	
Bellies 16/down	121,012	69,988	104,32	
Shoulders	389	(x)	(x)	
Butts	37,093	37,159	39,11	
Picnics	37,368	19,459	18,81	
Sides: (a) Dry Salt Meats	7,732	4,016	( 10,01	
(b) Wilts. Cumbs. & F. Ends.	1,056,818	655,016	700,74	
Barrelled	9,170	(x)	(x)	
Unclassified	46,458	32,343	45,08	
	70 a 700	3,407,587	40,00	
Reported		480,000		
Estimated Total	3,873,926	3,887,587	2 221 10	
BEEF Fresh: (a) Bone in	465,360	3,001,001	3,234,46	
		440,102	430,21	
(b) Boneless	2,883		4,23	
Frozen: (a) Bone in	258,895	269,848	546,43	
(b) Boneless	943,940	342,353	1,036,41	
Cured and In Cure	450	000 4#0		
Fancy Meats	396,663	298,432	547,25	
Reported		1,350,735		
Estimated		480,000		
Total	2,068,191	1,830,735	2,564,55	
EAL Fresh: (a) Bone in	9,022	8,518	4 00	
(b) Boneless	547		4,86	
Frozen: (a) Bone in	21,298	7 075	( 47 05	
(b) Boneless	62,568	1,875	43,25	
Fancy Meats	7,386	3,180	8,37	
Total	100,821	13,573	56,50	
UTTON AND LAMB (a) Fresh	28,136	12,425	13,45	
(b) Frozen	109,027	131,108	154,76	
Fancy Meats	9,576	8,334	11,46	
Reported		151,867		
Estimated		60,000		
	146,739	00,000		

# COLD STORAGE STOCKS AT FEBRUARY 1, 1947-ALBERTA With Comparative Holdings for last year and last month

	Feb. 1,	FEB. 1, 1947	Jan. 1, 1947
COMMODITY	1946	PRELIMINARY	Revised
			11
	1b.	1b.	lb.
PORK	000 454	C10 000	000 580
FRESH (Not Frozen)	692,474	510.686	899,518
FRESH (Frozen)	6,040,611	7.172,005	5,884,113
Hams: (a) 20/down	1,197,883	994,854	719,977
(b) 20/up	76,669	39,376	45,390
Backs: (a) Export Rib	130,651	-	( 252 200
(b) Boneless Skinless	72,144	( 533 004	357,302
(c) Heavy Rough Rib	80	511,004	THE PARTY
(d) Loins	4,360	(x)	(x)
Bellies: (a) 16/down	570,253		(
(b) 16/up	26	753,531	535,489
Shoulders: (a) Export	100,490		,
(b) Domestic	4,465	(x)	(x)
		535,403	362,408
Boston Butts	337,544		
Picnics	428,440	605,359	416,465
Tenderloins	18,834	9,065	10,566
Spare Ribs	3,282	19,874	24,035
Fancy Meats	539,117	480,948	351,021
Carcasses and Cuts:			
(a) Sows, L.Clear. Mids.	11,200	2 650 740	
(b) Hogs. Wilts. & Cumbs.	2,144,255	2,659,749	2,729,336
Unclassified	400,998	562,842	332,124
CURED AND IN CURE	3,418,111	2.844.675	2.614.745
Hams: (a) 20/down	477,249	376,423	282,321
(b) 20/up	108,729	52,468	85,602
Backs: (a) Domestic	104,132	(	115,670
(b) Export	161,302	192,521	68,813
Bellies: 16/down	413,978	299,019	297,707
Shoulders	39,807	(x)	(x)
Butts	96,792	118,752	71,946
Picnics	116,392	95,422	57,102
	-	(	
Sides: (a) Dry Salt Meats	5,206	1,498,658	13,218
(b) Wilts. Cumbs. & F. Ends.	1,618,693		1,383,012
Barrelled	106,626	(x)	126,331
Unclassified	169,205	211,412	113,023
Reported		10,527,366	
Estimated		650,000	0 400 450
Total	10,151,196	11,177,366	9,398,376
BEEF Fresh: (a) Bone in	1,521,050	787,201	970,268
(b) Boneless	81,031	212,672	251,005
Frozen: (a) Bone in	1,475,338	1,535,237	2,895,378
(b) Boneless	1,592,661	424,008	609,787
Cured and In Cure	18,397	7,239	8,038
Fancy Meats	488,170	469,903	563,392
Reported		3,436,260	
Estimated		230,000	
Total	5,176,647	3,666,260	5,297,868
VEAL Fresh: (a) Bone in	35,724	23,371	
(b) Boneless	168	70,012	23,858
Frozen: (a) Bone in	55,469	(	
(b) Boneless	-	50,708	152,246
Fancy Meats	10,876 17,750	4,581	9,899
rancy meats	11,100	7,001	3,033
Total	119,987	78,660	186,003
MUTTON AND LAMB (a) Fresh	55,625	34,164	96,329
(b) Frozen	134,964	254,235	222,082
Fancy Meats	13.326	9,129	14,488
Reported		297,528	
Estimated	000 000	70,000	640 -00
Total	203,915	367,528	332,899

<sup>(</sup>x) Insufficient reports received but included in "Unclassified".

# COLD STORAGE STOCKS AT FEBRUARY 1, 1947-BRITISH COLUMBIA With Comparative Holdings for last year & last month

COMMODITY	Feb. 1, 1946	FEB. 1, 1947 PRELIMINARY	Jan. 1, 194 Revised
	lb.	1b.	1b.
PORK	170 551	915 677	210 715
FRESH (Not Frozen)	176,551	215,677	218,715
FRESH (Frozen)	196,075 16,677	175,623	132,007
Hams: (a) 20/down (b) 20/up	10,671	30,055	10,664
Backs: (a) Export Rib			
(b) Boneless Skinless		(x)	(x)
(c) Heavy Rough Rib	0.00	-	-
(d) Loins	2,444	(x)	(x)
Bellies: (a) 16/down	13,860	(x)	_
(b) 16/up	-		-
Shoulders: (a) Export		CELED & X	_
(b) Domestic	2,121	6,846	11,407
Boston Butts	838	(x)	_
Picnics	-	(x)	-
Tenderloins	10,087	(x)	893
Spare Ribs	620	(x)	1,868
Fancy Meats	48,222	8,666	14,142
Carcasses and Cuts:			
(a) Sows, L.Clear. Mids.	•	um	( 70 050
(b) Hogs, Wilts. & Cumbs.	14,772	17,790	39,850
Unclassified	86,434	112,266	53,188
CURED AND IN CURE	664.335	575,604	739,706
Hams: (a) 20/down	253,747	181,033	235,12
(b) 20/up	3,026	2,116	3,362
Backs: (a) Domestic	84,613	80,177	98,040
(b) Export	cm	•	-
Bellies: 16/down	166,753	141,459	193,236
Shoulders	55	•	(x)
Butts	63,958	73,226	91,533
Picnics	55,616	58,051	69,97
Sides: (a) Dry Salt Meats	9,178	( 18,428	20 07
(b) Wilts. Cumbs. & F. Ends.	-		28,033
Barrelled	-	(x)	(x)
Unclassified	27,389	21,114	20,400
Reported		966,904	
Estimated	3 050 001	235,000	2 000 400
Total	1,036,961	1,201,904	1,090,428
BEEF Fresh: (a) Bone in	1,041,296	695,745	657,970
(b) Boneless	93,023	3,709	83,260
Frozen: (a) Bone in	750,808	883,263	1,410,66
(b) Boneless	388,535	509,144	615,944
Cured and In Cure	22,235	26,941	24,880
Fancy Meats	204,379	108,806	127,10
Reported		2,227,608	
Estimated	2 500 276		2 010 02/
Total	2,500,276	2,527,608	2,919,820
VEAL Fresh: (a) Bone in (b) Boneless	27,197 500	3,108	61,330
		970 757	
Frozen: (a) Bone in	464,692	238,353	432,80
(b) Boneless	130,347	61,450 1,698	52,04' 6,16
Fancy Meats	0,000	304,609	0,10
Reported Estimated		60,000	
Total	626 . 342	364,609	552,338
MUTTON AND LAMB (a) Fresh	29,054	28,006	17,97
(b) Frozen	185,985	180,812	201,73
(b) Frozen Fancy Meats	8,184	6,263	5,220
Reported	0.10.4	215,081	0,66
Estimated		20,000	
Total	223,223	235,081	224,929
(x) Insufficient reports received			

# LARD, EDIBLE TALLOW AND CITIES', MEAT LARD-STORAGE STOCKS AT FEBRUARY 1/47

With Comparative Holdings for last year & last month

	Feb. 1, 1946	FEB. 1, 1947 PRELIMINARY	Jan. 1, 1947 Revised
	lb.	lb.	1b.
CANADA	925,706	1,372,146 /	1,454,512
Maritimes	8,942	5,716	12,445
Quebec	75,260	91,607	97,647
Ontario	298,358	678,134	627,056
Manitoba	187,141	136,047	153,235
Saskatchewan	119,067	105,954	126,923
Alberta	171,239	190,315	312,511
British Columbia	65,699	114,373	124,695

#### EDIBLE TALLOW STORAGE STOCKS AT FEB. 1, 1947

	Feb. 1, 1946	FEB. 1, 1947 PRELIMINARY	Jan. 1, 1947 Revised	
	lb.	· lb.	lb.	
CANADA	1,279,563	1,511,416 +++	1,553,953	
Maritimes	3,372	170	559	
Quebec	213,735	265,245	408,827	
Ontario	399,279	235,391	235,647	
Manitoba	97,982	160,349	73,346	
Saskatchewan	167,210	251,578	113,383	
Alberta	277,542	441,108	597,105	
British Columbia	120,443	67,575	125,086	

MEAT - COLD STORAGE STOCKS REPORTED IN THE CITIES OF MONTREAL, TORONTO, WINNIPEG AND VANCOUVER" - FEBRUARY 1, 1947 ##


	Montreal	Toronto	Winnipeg	Vancouver
	lb.	lb.	lb.	lb.
PORK				
Fresh	609,581	618,610	521,031	215,677
Frozen	2,617,534	4,121,455	4,612,852	175,473
Cured and In Cure	1,774,958	2,238,918	2,079,818	568,905
TOTAL	5,002,073	6,978,983	7,213,701	960,055
LARD	57,581	436,551	129,604	104,987
BEEF				
Fresh	1,148,091	934,827	1,514,581	685,162
Frozen	2,763,991	1,837,459	2,139,239	1,499,019
Cured and In Cure	564,718	314,490	118,326	26,941
TOTAL	4,476,800	3,086,776	3,772,146	2,211,122
VEAL				
Fresh	102,472	19,668	75,485	3,049
rozen	656,369	265,335	24,132	301.473
TOTAL	758,841	285,003	99,617	304,522
MUTTON AND LAMB				
Fresh	29,734	75,176	38,494	27,855
Frozen	1,880,358	784,453	571,452	181.495
TOTAL	1.910.092	859,629	609.946	209.350

Including New Westminster.

Including an estimate of 50,000 lb.

These figures do not include estimates for firms who did not report on time.

Including an estimate of 90,000 lb.



STATISTICS CANADA LIBRARY
BIBLIOTHÈQUE STATISTIQUE CANADA
1010667736