PROPERTY OF THE LIBRARY C. I

CANADA

DEPARTMENT OF TRADE AND COMMERCE DOMINION BUREAU OF STATISTICS

AGRICULTURAL BRANCH

Vol. 10

No. 1

CANADIAN SUGAR STATISTICS


for the four weeks period ended

JANUARY 25, 1930

Published by Authority of the Hon. James Malcolm. M.P.. Minister of Trade and Corporaerce

OTTAWA

1930



Department of Trade and Commerce Dominion Bureau of Statistics Agricultural Branch Ottawa

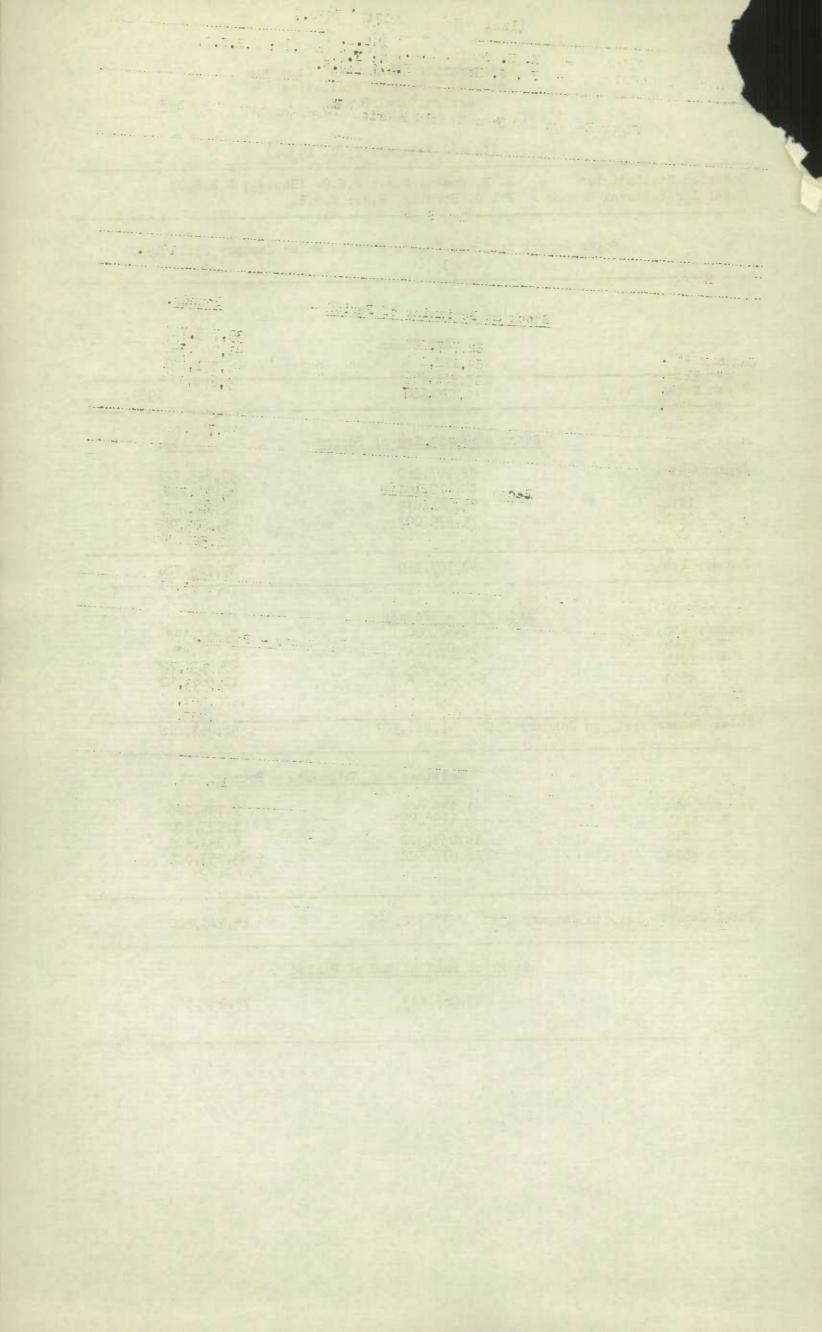
(Issued February 17th. 1930.)

Dominion Statistician -	R.	H.	Coats, B.A	.; F.S.S.	(Hon.);	F.R.S.C.
Chief Agricultural Branch -	F.	. J.	Horning,	B.A.; F.S.	S.	


Sugar Report for Four Week's Period Ended January 25th, 1930

Raw Sugar


" 11th. 84,112,161 41,920,346 " 18th. 85,381,079 46,271,231 " 25th. 79,879,097 69,632,384 January 1st 82,707,260 39,785,728	Week Ended	1930	1929.
# 11th, 84,112,161 41,920,346 # 18th. 85,381,079 46,271,231 # 25th. 79,879,097 69,632,384 January 1st 82,707,260 39,785,728 January 4th 3,360,000 3,933,338 # 11th 5,603,361 6,344,485 # 18th 8,552,320 29,603,953 # 25th 24,367,228 11,581,242 Fotal January 1st, to January 25th, 41,882,909 51,463,018 January 4th 1,955,099 1,798,720 # 11th 4,334,443 1,993,600 # 18th 14,054,302 6,242,800 # 25th 16,978,522 5,253,080 Fotal January 1st, to January 25th 37,322,366 15,288,200 Stock on Hand at End of Period		Stock at Beginning of Period -	Pounds.
## 25th. 79,879,097 69,632,384 January 1st 82,707,260 39,785,728 January 4th 5,603,361 6,344,485 ## 18th 8,552,320 29,603,953 ## 25th 24,367,228 11,581,242 Fotal January 1st, to January 25th, 41,882,909 51,463,018 Meltings and Shipments - Pounds. January 4th 1,955,099 1,798,720 ## 11th 4,334,443 1,993,600 ## 18th 14,054,302 6,242,800 ## 25th 16,978,522 5,253,080 Fotal January 1st, to January 25th 37,322,366 15,288,200		84,112,161	41,920,346
January 4th 3,360,000 3,933,338 11th 5,603,361 6,344,485 18th 8,552,320 29,603,953 25th 24,367,228 11,581,242 Fotal January 1st, to January 25th, 41,882,909 51,463,018 Meltings and Shipments - Pounds. Meltings and Shipments - Pounds. January 4th 1,955,099 1,798,720 11th 4,334,443 1,993,600 1 18th 14,054,302 6,242,800 1 25th 16,978,522 5,253,080 Fotal January 1st, to January 25th 37,322,366 15,288,200			46,271,231 69,632,384
January 4th 3,360,000 3,933,338 5,603,361 8,552,320 29,603,953 24,367,228 January 1st, to January 25th, 41,882,909 51,463,018 Meltings and Shipments - Pounds. Meltings and Shipments - Pounds. January 4th 1,955,099 1,798,720 1,993,600 1,15th 14,054,302 1,6,242,800 16,978,522 Fotal January 1st, to January 25th 37,322,366 15,288,200 Stock on Hand at End of Period	January 1st	82,707,260	39,785,728
# 18th			
# 18th	January 4th		3,933,338
# 25th 24,367,228 11,581,242 Fotal January 1st, to January 25th, 41,882,909 51,463,018 Meltings and Shipments - Pounds. January 4th			6,344,485
Meltings and Shipments - Pounds. January 4th 1,955,099 1,798,720 1,334,443 1,4054,302 1,25th 1,25th 1,25th 1,378,522 1,378,522 1,378,522 1,388,200 Stock on Hand at End of Period		8,552,320	29,603,953
January 4th 1,955,099 1,798,720 1,993,600	Total January 1st, to		
" 11th 4,334,443 1,993,600 " 18th 14,054,302 6,242,800 " 25th 16,978,522 5,253,080 Total January 1st, to January 25th 37,322,366 15,288,200 Stock on Hand at End of Period	F		
" 18th 14,054,302 6,242,800 5,253,080 " 25th 16,978,522 5,253,080	9	1,300,039	
# 25th 16,978,522 5,253,080 Total January 1st, to January 25th 37,322,366 15,288,200 Stock on Hand at End of Period		14.054.302	
Stock on Hand at End of Period	70 0-5		
	Total January 1st, to	January 25th 37,322,366	15,288,200
87,267.803 75.960.546		Stock on Hand at End of Period	
		87,267.803	75.960.546



Week Ended	1930	1929
	Stock at Beginning of teriod	Pounds:
January 4th	131,883,217	102,862,903
January 11th	128,155,468	98,262,625
18th	121,729,448	89,665,246
" 25th	119,710,254	84,985,367
January 1st	131,883,217	102,862,903
	Manufactured - Granulated	Pounds.
January 4th	1,560,673	2,333,292
" 11th	3,946,748	2,525,936
" 18th	8,585,803	5,737,872
" 25th	13,139,871	4,824,137
Total January 1st	to 25th 27,233,095	15,421,237
	Manufactured - Yellow & I	
January 4th	289,982	787,
" llth	868,735	263,486
" 18th	1,299,852	655,46 8 616,901
" 25th	1,547,242	210,901
Total January 1st	to 25th 4,005,811	2, 324, 556
	Total Manufactured - Pour	nds
January 4th	1,850,655	3,120,993
" 11th	4,815,483	2,789,422
7 18th	9,885,655	6,394,340
" 25th	14,687,113	5,441,038
Total January 1st	to 25th 31,238,906	17,745,793
	Total Domestic Shipments -	- Pounds
January 4th	5,353,296	7,467,026
" 11th	11,006,041	10,837,835
# 18th	11,593,361	10,683,670
" 25th	11,735,271	11,890,183
	39,687,969	40,878,714



eek ended	1930	1929
	Total Export Shipments	- Pounds
muary 4th	225,108	254,245
" 11th .	235,462	548,966
" 18th	311,488	390,549
" 25th	579,204	490,603
tal January 1st to 25th	1,351,262	1,684,363
	Shipments - Granulated .	- Pounds
anuary 4th	4,928,005	6,871,781
" 11th	9,735,933	10,240,082
" 18th	10,637,489	9,929,581
" 25th	10,957,239	10,918,696
otal January 1st to 25th	36,258,666	37,960,140
	Shipments - Yellow & Bro	own - Pounds
anuary 4th	650, 399	849,490
" llth	1,505,570	1,146,719
" 18th	1,267,360	1,144,638
" 25th	1,357,236	1,462,090
otal January 1st to 25th	4,780,565	4,602,937
	Total Shipments - Pound	
anuary 4th	5,578,404	7,721,271
" 11th	11,241,503	11,386,801
18 th	11,904,849	11,074,219
# 25th	12, 314, 475	12,380,786
,		1)11
otal January 1st to 25th	41,039,231	42,563,077
	Stock on Hand at End	of Pariod - Pounds
	122,082,892	78,045,619



EXPORTS OF CANADIA N REFINED SUGAR.

Countries of IDstination of Canadian Refined Sugar exported during January, 1930.

Compiled by External Trade Branch.

Countries of Destination	January, 1930		
	Q uantity Lbs.	Value \$	
To United States British Guiana British Honduras British West Indies	100,000 137,100 85,000	5,272 5,470 4,328	
Barbados Jamaica Trinidad Other British West Indies Bennuda	51,600 151,400 52,100 240,900 21,900	1,527 6,599 1,586 11,261 679	
Newfoundland St. Pierre & Miquelon Virgin Islands	772,000 4,000 40,000	40,704 242 1,102	
Total January, 1930 Total January, 1929	1,656,000 1,656,700	78,770 79,116	

Import figures not yet received.

STATISTICS CANADA LIBRARY
E BLIOTHÉQUE STATISTIQUE CANADA

1010682549

THE RESERVE OF THE PROPERTY OF

Andre Silist Andre

200,001 200,001 200,001 200,001 200,001

S. T. Lawrence