32 013

CANADA

0.1

No. 12

DEPARTMENT OF TRADE AND COMMERCE

DOMINION BUREAU OF STATISTICS

AGRICULTURAL BRANCH

Vol. 10

CANADIAN SUGAR STATISTICS

for the four weeks period ended


NOVEMBER 29, 1930

Published by Authority of the Hon. H. H. Stevens, M.P., Minister of Trade and Commerce

OTTAWA

. . .

1930



DEPARTMENT OF TRADE AND COMMERCE DOMINION BUREA U OF STATISTICS A GRICULTURAL BRANCH. OTTAWA. (Issued December 26th, 1930)


Dominion Statistician:

.

Dominion Statistician: Chief Agricultural Branch: R. H. Coats, B. A.;F.S.S. (Hon); F.R.S.C. T. W. Grindley, Ph. D.

Sugar Report for Four Week's Period Ended November 29th. 1930.


RAW SUGAR			
Week ended	1930	1929	
Stock on Hand at Beg	ginning of Period - Pour	nds	
November 8th. 15th. 22nd. 29th.	60,779,081 59,383,437 76.997.884 99,314.823 82,707,260	46,602,852 78,511,471 70,740,539 79,388,164 39,785,728	
January 1st. 82,707,260 39,785,728 Receipts - Pounds			
November 8th. " 15th. " 22nd. " 29th.	19,814,523 31,949,799 41,208,332 22,368,118	53,294,209 9,739,426 21,874,096 14,772,813	
Total Four Week's Period January 1st. to November 29th.	115,340,772 858,195,338	99,680,544 891,084,772	
Melt:	Meltings and Shipments - Pounds.		
November 8th. " 15th. " 22nd. " 29th.	21,210,167 14,335,35 2 18,891,393 17,176,013	21,385,590 17,510,358 13,226,471 14,708,008	
Total Four Week's Period January 1st. to November 29th.	71,612,925 836,395,670	66,830,427 851,417,531	
Stock on Hand at End of Period - Pounds.			
	104,506,928	79,452,969	



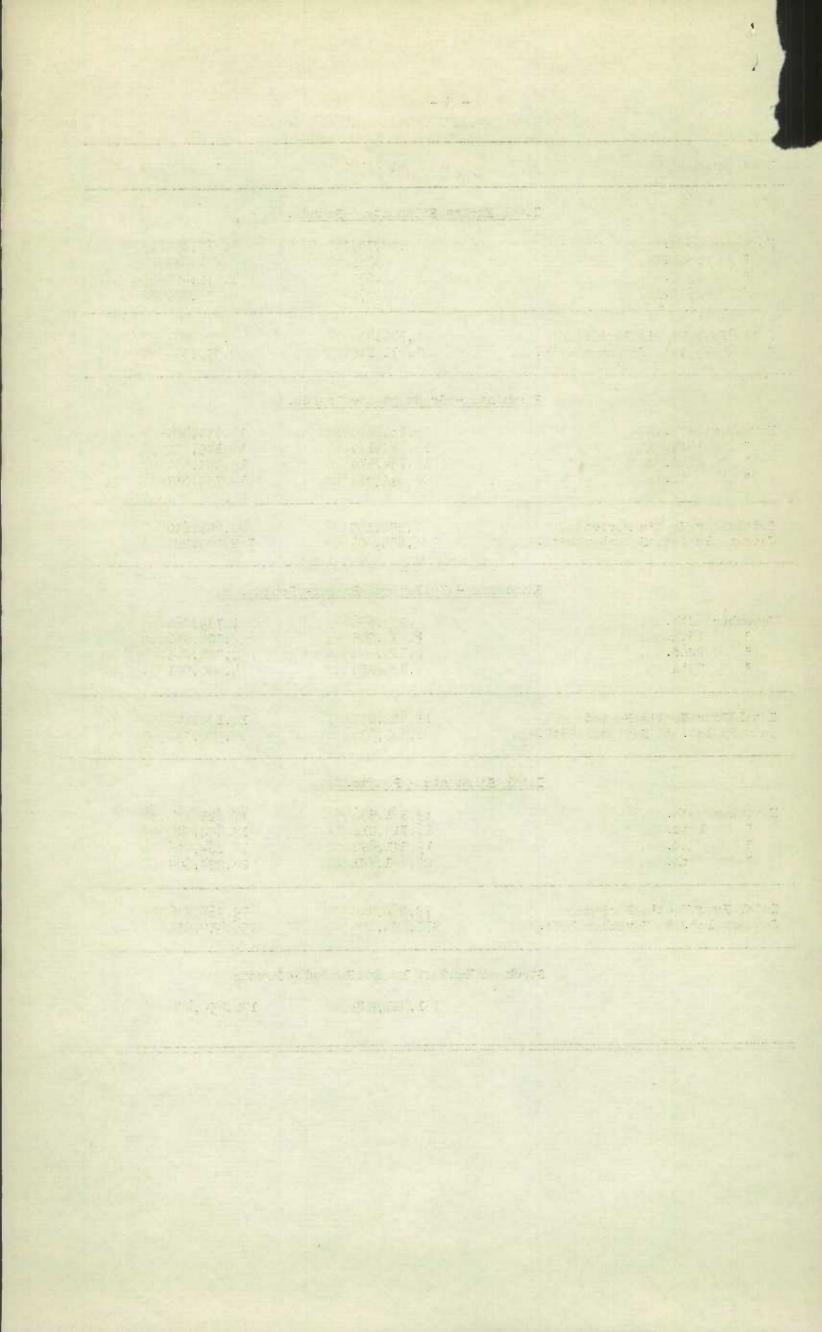
- 2 - REFINED SUGAR			
(Cane and Beet)			
Week: ended	1930	1929	
Stock on Hand at :	Beginning of Period - 1	Pounds.	
November 8th.	102,122,063	101,330,165	
" 15th. " 22nd.	113,386,014 118,275,971	114,960,785 123,213,841	
" 29th.	125,630,460	129,672,592	
January 1st.	131,883,217	102,862,903	
Manufacture	d - Granulated - Pound	<u>8.</u>	
November Sth.	27,915,786	30,079,444	
" 15th. " 22nd.	19,31 8,213 2 3, 490,155	25,029,952 21,210,732	
" 29th.	26,568,968	22,649,237	
Total Four Week's Period	97,293,122	98,969,365	
January 1st. to November 29th.	785,811,446	796,441,442	
Manufactured - Yellow and Brown - Pounds.			
November 8th.	2,709,716	2,174,460	
" 15th. " 22nd.	2,286,955 3,408,016	1,875,652 3,112,425	
" 29th.	2,860,442	2,562,179	
Total Four Week's Period	11,265,129	9,724,716	
January 1st. to November 29th.	91,006,626	87.770,668	
Total Manu	factured - Pounds.		
November 8th.	30,625,502	32,253,904	
" 15th. " 22nd.	21,605,168 26,898,171	26,905,604 24,323,157	
" 29th.	26,898,171 29,429,410	25,211,416	
Total Four Week's Period	108,558,251	108,694,081	
January 1st. to November 29th.	876,818,072	884,212,110	
Total Domestic Shipments - Pounds.			
November Sth.	15,744,847	16,858,059	
" 15th.	16,391,950	17,767,633	
" 22nd. " 29th.	18,629,732	16,283,001 23,247,576	
	<u>23,352,389</u> 77,118,918		
Total Four Week's Period January 1st. to November 29th.	853,912,175	74,156,269 826,084,259	
ACTUCET A TRACT OF THRACT PARTY		020,007,233	

+

.



eek ended	1930	1929
Total E	xport Shipments - Pound	<u>S•</u>
ovember 3th.	616,709	1,765,225
" 15th.	323,261	884,915
" 22nd.	913,950	1,531,405
" 29th.	289,492	977,032
otal Four Week's Period	2,143,412	5,208,577
anuary 1st. to November 29th.	23,371,125	30,331,354
Shipmen	ts - Granulated - Pound	<u>s</u> .
ovember Sth.	16,261,910	16,833,424
" 15th.	14,417,166	16,145,692
" 22nd. " 29th	16,754,374	15,543,557 19,734,017
" 29th.	20,216,743	19, (34,017
otal Four Week's Period	67,650,193	68,256,690
anuary 1st. to November 29th.	785,635,904	768,049,223
Shipmen	ts - Yellow and Brown -	Pounds.
ovember 3th.	3,099,646	1,789,860
" 15th.	2,293,045	2,506,356
" 22nd. " 29th	2,739,308 3,425,138	2,320,849 4,490,591
·· 29 Lal	·····	4,490,991
otal Four Week's Period	11,612,137	11,108,156
anuary 1st. to November 29th.	91,647,396	88,366,390
Total S	hipments - Pounds.	
ovember 8th.	19,361,556	18,623,284
" 15th.	16,715,211	18,652,548
" 22nd. " 29th	19,543,682	17,864,1406
" 29th.	23,641,881	214,224,608
otal Four Week's Period	79,262,330	79,364,846
anuary 1st. to November 29th.	877,283,300	856,415,613
Staals a	n Hand at End of Period	Dounda



ILPONTS OF RAW AND REFINED SUGAR, NOVELBER, 1930. (Compiled by External Trade Branch)

- 4 -

RAW SUGAR

Countries Whence Imported	Quantity Lb.	Value \$
British Guiana British South Africa British West Indies	20,515,900 10,665,600	436,517 231,654
Barbados	173,500	3,73
Jamaica	4,015,600	82,308
Trinidad	4,987,600	115,037
Other British W est Indies	163,000	7,651
Cuba	5,141,500	60,298
Fiji	9,595,500	311,549
San Domingo	7,088,000	68,477
Total November, 1930	62,352,200	1,313,225
Total November, 1929	82,027,200	2,076,669
Eleven Months ended November, 1930	769,699,400	18,288,820
Eleven Months ended November, 1929	792,253,100	20,038,404


REFINED SUGAR

United Kingdom	100	6
United States	163,000	5,288
Belgium	44,100	1,434
Czechoslovakia	100,000	2,500
Cuba	1,100,100	21,549
Netherlands	50,000	3,077
Total November, 1930	1,457,300	34,854
Total November, 1929	3,150,700	100,177
Eleven Months ended November, 1930	50,219,600	1,383,541
Eleven Months ended November, 1929	39,077,400	1,180,385

Sugar above No. 16 D.S. in colour when imported or purchased in bond in Canada by a recognizes Sugar Refiner for refining purposes only.

British East Africa

14,255,900 331,582



EXPORTS OF CANADIAN REFINED SUGAR

and the last of the second		
Countries of Destination	November, 1930.	
	Quantity Lb.	Value \$
British Guiana	2,100	112
British Honduras	185,900	8,524
British West Indies		
Barbados	200	13
Jamai ca	109,700	5,288
Trinidad	3,600	220
Other Br. West Indies	144,800	7,138
Newfoundland	1,438,100	72,008
St. Pierre & Miquelon	37,200	1,920
Total November, 1930 Total November, 1929 Eleven Months Ended November, 1930 Eleven Months Ended November, 1929	1,921,600 4,447,300 19,958,500 25,646,900	95,223 232,698 931,736 1,265,729

Countries of Destination of Canadian Refined Sugar exported during November; 1930: (Compiled by External Trade Branch)

.

