#### CANADA

# DOMINION BUREAU OF STATISTICS AGRICULTURAL BRANCH

Vol. 10

No. 13

#### CANADIAN SUGAR STATISTICS

for the four weeks period ended

DECEMBER 31, 1930

Published by Authority of the Hon. H. H. Stevens, M.P., Minister of Trade and Commerce

OTTAWA

+++

1931

### DEPARTMENT OF TRADE AND COMMERCE DOMINION DUREAU OF STATISTICS AGRICULTURAL BRANCH. OTTAWA.


(Issued January 26th, 1930)

Dominion Statistician: Chief, Agricultural Branch: R. H. Coats, B.A.; F.S.S. (Hon.); F.R.S.C. T. W. Grindley, Ph. D.

#### Sugar Report for Period Ended December 31st. 1930.


#### RAW SUGAR

| Stock on Hand at Begin                 | ning of Period - Pounds                                 |  |
|--|---|--|
| December 6th.  1 13th. 1 20th. 1 31st. | 104,506,928<br>109,599,306<br>99,707,634<br>101,865,552 | 79,452,969<br>84,197,153<br>77,382,506<br>83,008,386           |
| fanuary 1st.                           | 82,707,260  | 39,785,728   |
| Rec                                    | eipts - Pounds  |  |
| December 6th.  1 13th. 1 20th. 1 31st. | 23,312,870<br>4,685,474<br>9,359,966<br>12,444,449      | 21,224,297<br>6,607,954<br>18,392,233<br>9,354,523             |
| Total for Period                       | 49,802,759  | 55,579,007   |
| January 1st to December 31st.          | 907,998,097   | 946,663,779  |
| Meltings an                            | d Shipments - Pounds                                    |  |
| December 6th. " 13th. " 20th. " 31st.  | 18,220,492<br>14,577,146<br>7,202,048<br>6,040,630      | 16,\\80,113<br>13,\422,601<br>12,766, <b>3</b> 53<br>9,655,649 |
| Total for Period                       | 46,040,316  | 52,324,716   |
| Vanuary 1st. to December 31st.         | 882,435,986   | 903,742,247  |



## REFINED SUGAR (Cane and Beet)


| Week ended                            | 1930  | 1929   |
|---------------------------------------|---|--|
| Stock on Hand at                      | Beginning of Period - Pou                           | nds.   |
| December 6th.  13th. 20th.            | 131,417,989<br>138,711,848<br>x 135,875,123         | 130,659,400<br>134,239,723<br>136,425,355            |
| " 31st.                               | 116,080,401   | 136,015,555  |
| January 1st.                          | 131,883,217   | 102,862,903  |
| Manufactured                          | - Granulated - Pounds.                              |  |
| December 6th.  13th. 20th. 131st.     | 19,109,127<br>12,833,142<br>18,822,802<br>7,109,638 | 14,989,649<br>12,837,606<br>12,007,534<br>8,920,157  |
| Total for Period                      | 57,87 <sup>)</sup> +,709                            | 48,754,946   |
| January 1st. to December 31st.        | 843,686,155   | 845,196,388  |
| Manufactured - Y                      | ellow and Brown - Pounds.                           |  |
| December 6th. " 13th. " 20th. " 31st. | 2,922,239<br>2,854,666<br>2,392,275<br>1,033,248    | 2,885,007<br>2,381,666<br>1,097,938<br>1,061,834     |
| Total for Period                      | 9,202,428   | 7,426,445  |
| January 1st. to December 31st.        | 100,209,054   | 95,197,113   |
| Total Man                             | ufactured - Pounds.                                 |  |
| December 6th.  13th. 20th. 131st.     | 22,031,366<br>15,687,808<br>21,215,077<br>8,142,886 | 17,874,656<br>15,219,272<br>13,105,472<br>9,981,991  |
| Total for Period                      | 67,077,137  | 56,183,391   |
| January 1st. to December 31st.        | 943,895,209   | 940,393,501  |
| Total Domes                           | tic Shipments - Pounds.                             |  |
| December 6th. " 13th. " 20th. " 31st. | 14,514,636<br>9,784,457<br>13,927,578<br>14,585,203 | 13,565,111<br>12,807,621<br>12,710,594<br>13,706,430 |
| Potal for Period                      | 52,811,874  | 52,789,756   |
| January 1st. to December 31st.        | 906,724,049   | 878,874,015  |



the same grown applies on your after the contract of the same

| Week Ended                     | 1930                    | 1929                     |
|--------------------------------|-------------------------|--------------------------|
| Total Expor                    | t Shipments - Pounds.   |                          |
| December 6th.                  | 222,871                 | 729,222                  |
| 13th.                          | 362,866                 | 226,019                  |
| " 20th.                        | 249,571                 | 804,678                  |
| " 31st.                        | 210,745                 | 407,899                  |
| Total for Period               | 1,046,053               | 2,167,818                |
| January 1st. to December 31st. | 24,417,178              | 32,499,172               |
| Shipm                          | ents - Granulated - Pou | nds.                     |
| December 6th.                  | 13,030,744              | 12,820,214               |
| " 13th.                        | 8,259,323               | 10,917,604               |
| 11 20th.                       | 12,478,985              | 11,880,117               |
| " 31st.                        | 12,595,257              | 12,185,967               |
| Total for Period               | 46,364,309              | 47,803,902               |
| January 1st. to December 31st. | 832,000,213             | 815,853,125              |
| Shipments - Ye                 | llow and Brown - Pounds | •                        |
| December 6th.                  | 1,706,763               | 1,474,119                |
| " 13th.                        | 1,888,000               | 2,116,036                |
| " 20th.                        | 1,698,164               | 1,635,155                |
| " 31st.                        | 2,200,691               | 1,928,362                |
| Total for Period               | 7,493,618               | 7,153,672                |
| January 1st. to December 31st. | 99,141,014              | 95,520,062               |
| Total S.                       | hipments - Pounds       |                          |
| December 6th.                  | 14,737,507              | 14,294,333               |
| " 13th.                        | 10,147,323              | 13,033,640               |
| " 20th.                        | 14,177,149              | 13,515,272<br>14,114,329 |
| " 31st.                        | 14,795,948              | 14,114,329               |
| Potal for Period               | 53,857,927              | 54,957,574               |
| January 1st. to December 31st. | 931,141,227             | 911,373,187              |
| Stock on Hand a                | t End of Period - Pound | S.                       |
|                                |                         |                          |


x One company sent in revised report for week ended December 20th, which showed a difference in amount on hand at beginning of week of 8,377,210 lbs.



## IMPORTS OF RAW AND REFINED SUGAR, DECEMBER, 1930. (Compiled by External Trade Branch)

#### RAW SUGAR

| Countries Whence Imported  |        | Quantity Lb.   | Value<br>\$  |
|--|--------|--|--|
| Australia<br>British Guiana<br>British South Africa<br>British West Indies                                     |        | 894,700<br>24,989,000<br>3,007,200                       | 49,568<br>500,167<br>64,655                        |
| Jamaica Other British West Indies Tuba Fiji  |        | 375,300<br>704,500<br>1,600,000<br>11,384,000            | 7,213<br>16,038<br>19,200<br>370,334               |
| Total December, 1930 Total December, 1929 Twelve Months ended December, Twelve Months ended December,          |        | 42,954,700<br>45,025,900<br>812,654,100<br>x 837,362,900 | 1,027,175<br>1,180,058<br>19,315,995<br>21,217,788 |
|  | REFINE | D SUGAR  |  |
| Mited Kingdom<br>Inited States<br>Zzechoslovakia<br>Sarbados<br>British Guiana<br>Wetherlands                  |        | 600<br>189,500<br>200,000<br>400<br>49,500<br>50,000     | 35<br>6,943<br>5,000<br>10<br>1,034<br>3,077       |
| Total December, 1930<br>Total December, 1929<br>Twelve Months ended December,<br>Twelve Months ended December, |        | 490,000<br>2,500,000<br>x50,710,900<br>x41,593,500       | 16,099<br>73,314<br>1,399,640<br>1,254,373         |
| Sugar above No. 16 D.S. in col   |        |  | bond in Canada by a                                |
| British East Africa<br>British Guiana  |        | 8,155,400<br>1,116,900                                   | 188,79 <b>8</b><br>21,444                          |
| Total December, 1930 Total December, 1929 Twelve Months ended December, Twelve Months ended December,          |        | 9,272,300<br>509,700<br>82,047,900<br>72,015,000         | 210,242<br>16,776<br>2,237,842<br>1,881,207        |



#### EXPORTS OF CANADIAN REFINED SUGAR.

Countries of Destination of Canadian Refined Sugar exported during December, 1930.

(Compiled by the External Trade Branch)

Countries of Destination

December, 1930.

| I was me as no some moves discharabilitation as to discharability as the discharability as to discharability as the discharability | and was the same of the same o |   |
|---|--|---|
|   | Quantity Lb.   | Value<br>\$                                 |
| United States   | 2,000  | 99  |
| Bermuda   | 3,300  | 179   |
| British Guiana  | 2,400  | 123   |
| British Honduras  | 174,700  | 8,115                                       |
| British West Indies   |  |   |
| Barbados  | 17,300   | 876   |
| Jamaica   | 48,300   | 2,428                                       |
| Trinidad  | 8,100  | 540   |
| Other British West Indies   | 132,500  | 7,083                                       |
| Newfoundland  | 1,382,700  | 69,358                                      |
| St. Pierre & Miquelon   | 85,200   | 4,536                                       |
| Total, December, 1930 Total, December, 1929 Twelve Months ended December, 1930 Twelve Months ended December, 1929   | 1,856,500<br>2,884,100<br>21,815,000<br>28,531,000   | 93,337<br>141,620<br>1,025,073<br>1,407,349 |

STATISTICS CANADA LIBRARY
ENGLIS TATISTIQUE LANADA
1010682560