Medie 2 CHE W 1980 ACCHINENCE OF THE ALL AL STATISTICS

LINE CONTROL SECTIONS

CANADA

DEPARTMENT OF TRADE AND COMMERCE

DOMINION BUREAU OF STATISTICS

AGRICULTURAL BRANCH

Vol. 10

No. 3

CANADIAN SUGAR STATISTICS

for the four weeks period ended


MARCH 22, 1930

Published by Authority of the Hon. James Malcolm, M.P..

Minister of Trade and Commerce

OTTAWA

1930



DEPARTMENT OF TRADE AND COMMERCE DOMINION BUREAU OF STATISTICS AGRICULTURAL BRANCH OTTAWA


(Issued April 5th, 1930)

Dominion Statistician:	R H	Coats, B.A., F.S.S. (Hon.); F.R.S.C.
Dominion bodonsonormi.	770 770	oddob, Ditte, I tolor (mone), I theoret
Chief Agricultural Branch:	T. W.	Grindley, Ph. D.
outer registration of the	2. 1	0.22/020), 2.16

Sugar Report for Four Week's Period Ended March 22nd, 1930.


979	A	787		TT	-	A	10
R	A	AA.	S	11	1.7	12	15
7.	4 6	4 :	6.7	~	1,4	J. As	40

Week ended	1930	1925
Stock at	Beginning of Period - Pounds.	
March 1st	49,980,706	48,187,416
" 8th	67,110,203	48,993,341
" 15th	72,404,017	50,168,108
" 22nd	66,649,654	56,154,107
January 1st	82,707,260	39,785,728
R	eceipts - Pounds	
March 1st	27,115,531	15,478,318
" 8th	15,808,892	16,690,882
" 15th	1,861,800	17,240,165
" 22nd	1,151,836	23,188,084
otal Four Week's Period	45,938,059	72,597,449
anuary 1st to March 22nd	105,266,779	145,900,996
Melti	ngs and Shipments - Pounds.	
farch 1st	9.986.034	14,672,393
" 8th	10,515,078	15,516,115
" 15th	7,616,163	11,254,166
" 22nd	7,492,406	14,789,593
otal Four Week's Period	35,609,681	56,232,267
anuary 1st to March 22nd	127,664,955	121,134,126
Stock on H	and at End of Period - Pounds	
	60,309,084	64,552,598




REFINED SUGAR (Cahe and Beet)

Week ended	1930	• 1929
Stock on	Hand at Beginning of Peri	iod - Pounds.
March 1st	124,230,653	70,066,591
" 8th	119,536,541	70,869,998
" 15th	116,204,637	69,734,182
" 22nd	112,619,182	69,412,648
January 1st	131,883,217	102,862,903
Manu	factured - Granulated - Po	ounds
March 1st	7,603,686	11,539,617
" 8th	9,103,581	10,587,249
" 15th	8,195,636	10,303,230
" 22nd	7,338,254	12,606,854
Total Four Week's Period	32,241,157	45,036,950
January 1st to March 22nd	107,336,685	100,147,550
	actured - Yellow & Brown -	- Pounds
March 1st	1,890,910	2,546,205
" 8th	1,585,771	2,893,770
" 15th	1,887,715	2,289,637
" 22nd	1,046,946	1,694,905
Total Four Week's Period	6,411,342	9,424,517
January 1st to March 22nd	16,954,591	16,522,306
T	otal Manufactured - Pounds	
March 1st	9,494,596	14,085,822
" 8th	10,689,352	13,481,019
" 15th	10,083,351	12,592,867
" 22nd	8,385,200	14,301,759
Total Four Week's Period	38,652,499	54,461,467
January 1st to March 22nd	124,291,276	116,669,856
Total	Domestic Shipments - Poun	ıds
March 1st	13,508,514	13,169,083
" 8th	13,714.530	14,311,446
" 15th	13,320,871	12,577,520
" 22nd	12,584,388	13,139,099
Total Four Week's Period	53,128,303	53,197,148



Week ended	1930	1929
	Total Export Shipments	- Pounds
farch 1st	680,194	113,332
" 8th	306,726	305,389
" 15th	347,935	336,881
" 22nd	248,864	371,718
Total Four Week's Period	1,583,719	1,127,320
January 1st to March 22nd	4,356,860	4,289,520
	Shipments - Granulated -	Pounds
Warch 1st	12,434,654	11,695,773
" 8th		
" 15th	12,450,549	12,812,054
" 22nd	11,894,288	11,223,200
Callu	11,321,387	11,767,928
Total Four Week's Period	48,100,878	47,498,955
January 1st to March 22nd	130,347,245	131,680,890
Sh	ipments - Yellow & Brown	- Pounds
March 1st	1,754,054	1,586,642
" 8th	1,564,707	1,804,781
" 15th	1,774,518	1,691,201
" 22nd	1,511,865	1,742,889
Total Four Week's Period	6,611,144	6,825,513
January 1st to March 22nd	17,656,118	17,648,279
	Total Shipments - P	ounds
March 1st	14,188,708	13,282,415
" 8th	14,021,256	14,616,835
" 15th	13,668,806	12,914,401
" 22nd	12,833,252	13,510,817
Total Four Week's Period	54,712,022	54,324,468
January 1st to March 22nd	148,003,363	149,329,169
	ock on Hand at End of Pe	
	108,171,130	70,203,590
4/4/30-AMF		




IMPORTS OF RAW AND REFINED SUGAR, FEBRUARY, 1930 (Compiled by External Trade Branch)

RAW SUGAR

Countries Whence Import ed	Quantity Lbs.	Value \$
British Guiana Barbados Cuba Fiji Peru San Domingo	7,023,500 5,587,500 650,000 12,981,800 113,000 1,020,500	177,882 151,942 11,375 429,502 1,885 18,586
Total February, 1930 Total February, 1929 Two Months ended February, 1930 Two Months ended February, 1929	27,376,300 48,093,600 69,001,900 66,301,400	791,172 1,362,542 1,900,368 1,895,848
REFINED SUGAR		
Belgium Cuba United States	105,000 4,338,600 125,700	3,492 123,261 5,545
Total February, 1930 Total February, 1929 Two Months ended February, 1930 Two Months ended February, 1929	4,569,300 3,266,900 6,504,500 4,588,100	132,298 109,352 190,876 153,850
Sugar above No. 16 D.S. in colour when imported Canada by a recognized Sugar Refiner for refining		nd in
Australia British East Africa British Guiana	8,881,000 13,147,800 1,900	243,333 431,648 47
Total February, 1930 Total February, 1929 Two Months ended February, 1930 Two Months ended February, 1929	22,030,700 3,996,600 30,499,900 5,555,900	675,028 119,458 939,488 165,900

1/4/30 AMF



EXPORTS OF CANADIAN REFINED SUGAR

Countries of Destination of Canadian Refined Sugar exported during February, 1930.

(Compiled by External Trade Branch)

Countries of Destination		February, 1930		
	Quantity Lbs.	Value		
To United States	-	⊕		
British Guiana	134,600	6,802		
British Honduras	83,300	3,785		
British West Indies				
Barbados	33,800	1,052		
Jamaica	34,200	1,517		
Trinidad	149,700	4,184		
Other British Indies	166,400	7,668		
Bermuda	59,400	1,696		
Newfoundland	719,000	34,808		
French West Indies	600	35		
St. Pierre & Miquelon	45,000	1,450		
Norway	268,800	6,720		
Virgin Islands	40,000	1,073		
Total February, 1930	1,734,800	70,790		
Total February, 1929	1,181,600	59,218		
Two Months ended February, 1930	3,390,800	149,560		
Two Months ended February, 1929	2,838,300	138,334		



.