C A N A D A DEPARTMENT OF TRADE AND COMMERCE DOMINION BUREAU OF STATISTICS

AGRICULTURAL BRANCH

Vol. 10

• 013 • 32 013

CANADIAN SUGAR STATISTICS

for the four weeks period ended

MAY 17, 1930


Published by Authority of the Hon. James Malcolm, M.P., Minister of Trade and Commerce

> •••• OTTAWA 1930

2-1

REAU

No. 5



DEPARTMENT OF TRADE AND COMMERCE DOMINION BUREAU OF STATISTICS AGRICULTURAL BRANCH OTTATA

(Issued May 31, 1930)

Dominion Statistician: R.H. Coats, B.A., F.S.S. (Hon.); F.R.S.C. Chief Agricultural Branch: T.W. Grindley, Ph. D.

Sugar Report for Four Week's Period Ended May 17th, 1930.

Week Ended	1930	1929
Stock on H	Hand at Beginning of Period -	Pounds.
April 26th	58,782,698	73, 530, 076
May 3rd	50,815,419	62,357,246
May 10th	63,506,306	49,735,335
May 17th	70,332,390	66,087,527
January 1st	82,707,260	39,785,728
	Receipts - Pounds	
April 26th	())	()
May 3rd	(29,306,048)	(6,475,127)
May 10th	35,063,215	42, 312, 443
May 17th	70,422,383	59,626,314
Total Four Week's Period	134,791,646	108,413,884
January 1st to May 17th	268,893,212	322, 392, 140
Molting	s and Shipments - Pounds.	
April 26th	8,728,879	14, 311,070
May 3rd	15,853,561	15,958,798
May 10th	28,237,131	25,960,251
May 17th	25,519,163	25,149,104
Fotal Four Week's Period	78,338,734	81,379,223
January 1st to May 17th	236,364,862	261,613,131


115,235,610

100,564,737

30/5/30/FED.

*

1



REFINED SUGAR (Cane and Beet)

Teek e	ended	1930	1929
	Stock on	Hand at Beginning of H	Period - Pounds.
April		84,428,876	
lay		76,164,021	76,264,530 74,802,660
	lOth	68,814,583	74,496,971
	17th	76,142,197	79,007,426
Januar	ry lst	131,883,217	102,862,903
	Manuf	actured - Granulated -	- Pounds
April		7,490,783	12,598,886
	3rd	8,363,369	10,636,964
May		23,783,310	23,194,298
-	17 th	20,772,196	22,523,620
Total	Four Week's Period	60,409,658	68,953,768
Janua	ry 1st to May 17th	196,108,760	223,284,272
	Manuf	actured - Yellow & Bro	nwn - Pounds
April		1,371,538	1,279,689
May		1,349,096	1,214,966
	loth	2,140,030	1,280,239
	17th	2,897,458	2:048,868
MACO J	in form		
Total	Four Week's Period	7,758,122	5,823,762
Janua	ry 1st to May 17th	30,004,159	29,780,898
		Total Manufactured -	Pounds
April	26 th	8,862,321	13,878,575
May	3rd	8,862,321 9, 7 12,465	11,851,930
	lOth	25,923,340	24,474,537
May		23,669,654	24,572,488
Total	Four Week's Period	68,167,780	74,777,530
Janua	ry 1st to May 17th	226,112,919	253,065,170
	To	tal Domestic Shipment	s - Pounds
April	26th .	16,774,807	14,743,634
May	3rd	16,541,536	11,747,952
	lOth	18,122,426	19,390,371
May	17th	16,608,186	20,148,812
Total	Four Week's Period	68,046,955	66,030,769

30/5/30/FED.

.


.

		<i>₹</i> 9
	na presidente de la companya de la companya provincia de companya de companya de companya de companya de compa	
		The second and the second s
the second se	and the second s	
and the second se	The state of the state	
	n manananan ing kanananan kananan ing kananan na kananan na kananan kananan kananan kananan kananan kanana kan	And the second of the second
1 1 1 1 1 1 1 1 1 1 1 1 1 1 1 1 1 1 1		
		A DECEMBER OF A
	en en for her her her her her en	BOLME OF COMPLETE DALL
	n man an a	a fars a second and the destroy of the second of the second second as
	Test	in de Carlos
the second second state of the second s	Annual particular and a set of the second second second second second second	
· demokratika · ·		SAME LOS 7 ONLINES
	A PERSONAL STREET	
	Hardpan de 1 marie antena de Mariero - e anten de reason	
	, 2 d., 1 (
	nt names in containing pay in the metallic model of containing containing containing of the containing of the	
		in the stand
	Alexandra de la companya de la compa	
	Size and	1278). (M
• Providence de la contra de la contra En contra de la contra de l	and a set of an and a set of a	
	and a second	
		1.443 (21)

Week ended	:930	1929
Total	Faport Snipmonts - Pounds	
April 26th May Jrö May 10th May 17th	352,359 520,367 473,500 309,186	596,811 409,667 573,711 955,743
Total Four Week's Period	1,655,222	2,535.932
January 1st to May 17th	8,336,463	8,270,702
Shipm	ents - Granulated - Pounds	Subar Stevens
April 26th May 3rd May 10th May 17th	14,941,780 15,115,862 16,852,831 14,794,281	13,302,197 10,808,977 17,890,186 18,889,481
Total Four Week's Period	61,704,754	60,890,8 ¹ -1
January 1st to May 17th	242,093,577	241, 375, 547
Shipme	ents - Yellow & Brown - Pound	ds
April 26th May 3rd May 10th May 17th	2,185,396 1,946,041 1,742,895 2,123,091	2,038,248 1,348,642 2,073,896 2,215,074
Total Four Week's Period	7,997,423	7,675,860
January 1st to May 17th	33,008,080	32,077,167
To	tal Shipments - Pounds	
April 26th May 3rd May 10th May 17th	17,127,176 17,061,903 18,595,726 16,917,372	15,340,445 12,157,619 19,964,082 21,104,555
Total Four Week's Period	69,702,177	68,566,701.
January 1st to May 17th	275,101,657	273,452,714
Stock on Ha	and at End of Period - Pound	<u>.</u>
	82,894,479	82,475,359

30/5/30/FED.

4



IMPORTS OF RAW AND REFINED SUGAR, APRIL, 1930. (Compiled by the External Trade Branch)

RAW SUGAR


Countries Whence Imported	Quantity Lbs.	Value Ş
British East Africa British Guiana British Vect Indico Barbados Jamaica Trinidad Other Br. West Indics Fiji Peru San Domingo	1,606,700 5,580,100 89,600 5,275,700 672,300 4,482,300 8,592,700 2,240,000 829,000	43,862 142,365 2,018 124,903 15,506 75,44 289,484 35,486 15,101
Total April, 1930 Total April, 1929 Four Months ended April, 1930 Four Months ended April, 1929	29,468,600 50,340,000 133,320,800 185,812,800	744,171 1,293,623 3,605,330 5,062,301
REFINED SUGAR United Kingdom United States Belgtum Cuba Nicaragus	500 360,300 50,000 2,340,000 10,000	40 1.5. 510 1. 574 63, 941 265
Total April, 1930 Total April, 1929 Four Months ended April, 1930 Four Months ended April, 1929	2,760,800 3,999,800 13,535,800 11,134,800	81,160 117,067 397,074 351,241

Sugar above No. 16 D.S. in colour when imported or purchased in bond in Canada by a recognized sugar refiner for refining purposes only.

Eritish Guiana	829,000	19,604
Total April, 1930	829,000	19,604
Total April, 1929	2,800,800	73,014
Four Months ended April, 1	40,080,100	1,191,465
Four Months ended April, 1	17.910,000	511,795

30/5/30/FED.

- 4 -



EXPORTS OF CANADIAN REFINED SUGAR.

Countries of Destination of Canadian Refined Sugar exported during Spril, 1930.

(Compiled by the External Trade E.anch)

Countries of Destination	Apr	April, 1930.	
	Quantity Ld .	Value \$	
Pritish Guiana	23,500	1,253	
British Honduras	76,800	3,851	
British West Indies			
Barbados	45,500	1,854	
Jamaica	52,700	1,954	
Trinidad	96,700	3,454	
Other British West Indies	130,400	6,537	
Bermuda	60,800	1,492	
French West Indies	300	17	
Newfcondland	772,400	30,590	
St. Pierre & Miguelon	151,100	4,109	
Virgin Islands	10,000	243	
Total April, 1930	1,420,200	55,354	
Total April, 1929	970,300	47,612	
Four Months ended April, 1930	6,865,700	294,413	
Four Months ended April, 1929	5,464,500	270,084	

30/5/30/FED.

.

