

#### CANADA

#### DEPARTMENT OF TRADE AND COMMERCE

DOMINION BUREAU OF STATISTICS

AGRICULTURAL BRANCH

Vol. 10

No. 6

## CANADIAN SUGAR STATISTICS

for the four weeks period ended

JUNE 14, 1930

Published by Authority of the Hon. James Malcolm, M.P.,
Minister of Trade and Commerce

OTTAWA

1930

1 U. 1908 10 ACT SHOWN TO SEE THE


## DEPARTMENT OF TRADE AND COMMERCE DOMINION BUREAU OF STATISTICS AGRICULTURAL BRANCH OTTAWA

(Issued July 11, 1930).

Dominion Statistician: R. H. Coats, B.A., F.S.S. (Hon.), F.R.S.C. Chief, Agricultural Branch: T. W. Grindley, Ph.D.

Sugar Report for Your Week's Period Ended June 14th, 1930.


RAW SUGAR		
Week ended	1930	1929
Stock at Beginning of Peri	od - Pounds	
May 24th " 31st June 7th " 14th	115,235,610 101,033,506 101,259,733 93,992,586	100,564,737 92,901,669 93,610,117 106,368,447
January 1st	82,707,260	39,785,728
Receipts - Pounds  May 24th  " 31st  June 7th  " 14th	5,102,165 22,688,279 17,279,980 29,865,101	16,612,094 25,829,241 29,017,954 12,134,233
Total Four Week's Period	74,935,525	83,593,522
January 1st to June 14th	343,828,737	405,985,662
Meltings and Shipments  May 24th  " 31st  June 7th  " 14th	- Pounds 19,304,269 22,462,052 24,547,127 20,930,924	24,275,162 25,120,793 16,259,624 15,483,692
Total Four Week's Period	87,244,372	81,139,271
January 1st to June 14th	323,609,234	342,752,402
Stock on Hand at End of Per	iod - Pounds 102,926,763	103,018,988




## Refined Sugar

## (Cane and Beet)

will the Alphania All to the section to a sound assume adjunctive age on any one can any up age for the con-		, in the section on the case of the color on the case page 100 which will also also was two of 177 till.
Week ended	1930	1929
Stock an H	and at Beginning of Period - Pounds	
May 24th	82,894,479	82,475,359
# 31st	87,494,889	88,622,108
June 7th	89,720,299	96,439,264
" 1400	89,721,221	94,550,355
January 1st	131,883,217	102,862,903
	Manufactured - Granulated	
May 24th	18,886,953	20,128,667
" 31st	20,020,567	23,613,605
June 7th	17,728,753	12,458,709
" 14th	19,737,767	13.947.202
Total Four Week's Period	76,374,040	70,148,183
January 1st to June 14th	272,482,800	293,432,455
	Manufactured - Yellow and Brown	n
May 24th	2,591,302	1,931,716
" 31st	1,982,393	2,774,638
June 7th	2,065,622	2,679,327
" 14th	3,582,011	1,345,784
	)	
Total Four Week's Period	10,221,328	8,731,465
January 1st to June 14th	40,225,487	38,512,363
independent and the second of		
	Total Manufactured - Pounds	
May 24th	21,478,255	22,060,383
" 31st	22,002,960	26,388,243
June 7th	19,794,375	15,138,036
	23,319,778	15,292,986
Total F our Week's Period	86,595,368	78,879,648
January 1st to June 14th	312,708,287	331,944,818
May 24th	Total Domestic Shioments - Pounds	15 556 505
	16,424,223	15,556,505
" 31st	18,929,251	18,144,320
June 7th	19,551,851	16,836,766
All 1 MAX	18, 566, 832	18,943,619
Total Four Week's Period	73,572,157	69,481,210
January 1st to June 14th	340,337,351	334,663,222



Week ended	1930	1929		
	Total Export Shipments - P			
May 24th		and the same of the same		
" 31st	453,622 848,299	357,129 426,767		
June 7th	241,602	190,179		
" 14th	302,785	511,826		
Total Four Week's Period	1,846,308	1,485,901		
January 1st to June 14th	10,182,771	9,756,603		
	Shipments - Granulated - Pounds			
May 24th	15,112,590	14,327,915		
" 31st	18,146,142	16,745,348		
June 7th	18,045,628	15,407,614		
" 14th	17,117,397	17,625,917		
Total Four Week's Period	68,421,757	64, 106, 794		
January 1st to June 14th	310,515,334	305,482,341		
	Shipments - Yellow & Brown	Pounds		
31 01117				
May 24th	1,765,255	1,585,719		
" 31st	1,631,408 1,747,825	1,825,739		
June 7th " 14th	1,852,220	1,619,331		
T-1011	1,002,220	1,027, )20		
Total Four Week's Period	6,996,708	6,860,317		
January 1st to June 14th	40,004,788	38,937,484		
Total Shipments - Pounds				
May 24th	16,877,845	15,913,634		
" 31st	19,777,550	18,571,087		
June 7th	19,793,453	17,026,945		
" 14th	18,969,617	19,455,445		
Total Four Week's Period	75,418,465	70,967,111		
January 1st to June 14th	350,520,122	344,419,825		
Stock on Hand at End of Period - Pounds				
	94,071,382	90,387,896		



# IMPORTS OF RAW AND REFINED SUCAR! MAY, 1930. (Compiled by the External Trade Branch)

### RAW SUGAR


Countries Thence Imported	Quantity Lbs.	Value \$
British East Africa British Guiana British South Africa	15,967,700 23,315,100 15,818,200	439,682 573,866 403,364
British West Indies Barbados Jamaica Trinidad Other British West Indies Fiji Peru San Domingo Venezuela	303,400 10,492,700 6,794,200 14,877,300 8,298,000 1,243,000 542,200 994,500	7,578 248,868 162,636 418,944 270,917 19,517 9,874 13,923
Total May, 1930 Total May, 1929 Five Months ended May, 1930 Five Months ended May, 1929	98,646,300 80,013,900 231,967,100 265,826,700	2,569,169 2,090,585 6,174,499 7,152,886

## REFINED SUGAR

United Kingdom United States Barbados Belgium Cuba Hong Kong San Domingo	800 535,200 500 509,200 1,617,800 800 900	61 25,465 11 15,974 43,980 30 31
Total May, 1930 Total May, 1929 Five Months ended May, 1930 Five Months ended May, 1929	2,665,200 2,567,100 16,201,000 13,701,900	85,552 75,937 482,626 427,178

Sugar above No. 16 D. S. in colour when imported or purchased in bond in Canada by a recognized sugar refiner for refining purposes only.

British East Africa British Guiana	13,526,000	372,897 28,382
Total May, 1930 Total May, 1929 Five Months ended May, 1930 Five Months ended May, 1929	14,701,700 15,042,000 54,781,800 32,952,000	401,279 431,049 1,592,744 942,844



## EXPORES OF CANADIAL REFINED SUGAR

Countries of Destination of Canadian Refined Sugar exported during May, 1930.

(Compiled by the External Trade Branch)

Countries of Destination	May, 1930	
	Quantity Lbs.	Value \$
British Guiana	38,400	1,991
British Honduras	155,100	7,332
British West Indies		
Barbados	6,700	388
Jamaica	105,900	4,588
Trinidad	47,700	2,504
Other British West Indies	136,200	6,230
3ermuda	87,900	2,104
French West Indies	2,300	119
Newfoundland	1,413,100	74,562
St. Pierre and Miquelon	100	6
Total May, 1930	1,994,400	99.824
Total May, 1929	3,023,800	141,861
Five Months ended May, 1930	8,860,100	394,237
Five Months ended May, 1929	8,488,300	411,945



000,500.5

101