32 013

CANADA CANADA PROPERTY OF THE DEPARTMENT OF TRADE AND COMMERCE HRARY. DOMINION BUREAU OF STATISTICS ACRICULTURAL BRANCH

Vol. 11

No. 10

DOMINION BUREAU OF STATISTICS

CANADIAN SUGAR STATISTICS


for the four weeks period ended

OCTOBER 10, 1931

Published by Authority of the Hon. H. H. Stevens, M.P., Minister of Trade and Commerce

> + + + OTTAWA 1931

P-1



DEPARTMENT OF TRADE AND COMMERCE DOMINION BURLAU OF STATISTICS AGRICULTURAL BRANCH OTTAWA

への


(Issued November 7th. 1931)

Dominion Statistician: Chief, Agricultural Branch: R. H. Coats, B.A.; F.S.S. (Hon.); F.R.S.C. T. W. Grindley, Ph.D.


Sugar Report for Four Week's Period Ended October 10th, 1931

RAW SUGAR

Week ended	1931	1930
Stock on Hand	at Beginning of Period	- Pounds
September 19th.	96,149,396	93, 368, 571
September 26th.	103,659,295	81,607,388
October 3rd.	82,220,684	86,795,848
October 10th.	67,093,529	74,409,552
Jenuary 1st.	108,269,371	82,707,260
	Receipts - Pounds	
September 19th.	25,580,422	15,625,872
September 26th.	Prof.	29,859,794
October 3rd.	7,606.973	11,337,086
October 10th.	21,130,925	2,752,275
Total Four Week's Period	54,318,320	59,57 5 ,027
January 1st. to October 10th.	645,207,508	667,073,144
Meltir	ags and Shipments - Pour	nds
September 19th.	18,070,523	27,387,055 24,671,334
September 26th.	21,438,511	
October 3md.	22,734,128	23, 723, 382
October 10th.	21,711,998	23,617,357
Total Four Week's Period	83,955,260	99, 399, 128
January 1st. to October 10th.	686,964,423	696,235,934
Stock on F	land at End of Period -	Pounds
	66, 512, 456	53,544,470




B	EFINED SUGAR (Cane and Heet)	
eek Ended	1.932	1930
Stocks of	n Hand at Beginning of Per	iod - Pounds
September 1971 September 26th October 3rd October 10th	32 , 326, 117 78, 122, 731 74, 551, 364 74, 660, 190	86,136,745 85,897,593 84,593,301 83,563,435
January 1st	136,259,989	131,883,217
Charles and the second second	Marufactured - Grantu	lated - Pounds
September 19th September 26th October 3rd October 10th	16,895,990 17,719,811 22,202,490 29,577,916	24,517,388 19,513,877 19,862,159 22,667,112
Total Four Week's Period	86.396,207	86,560,536
January 1st to October 10th	603, 374, 534	596,561,257
	Manufactured - Yellow	& Brown - Pounds
September 19th September 26th October 3rd October 10th	1,543,229 1,717,971 2,547,794 3,979,767	2,328,111 2,581,002 2,381,338 2,587,667
Total Four Week's Period	9,788,761	9,878,118
January 1st to October 10th	68,934,505	72,010,646
	Total Manufactured	- Pounds
September 19th September 26th October 3rd October 10th	18,439,219 19,437,772 24,750,284 33,557,683	26,845,499 22,094,879 22,243,497 25,254,779
Total Four Week's Period	96,184,968	96,438,654
January 1st to October 10th	674,309,039	668,571,903
Context of Southern States	Total Domestic Ship	ments - Pounds
September 19th September 25th October 3rd October 10th	22,083,054 22,465,012 23,783,834 19,269,313	26,633,602 23,022,719 22,580,143 18,628,271
Total Four Week's Period	57,601,213	90,864,735
January 1st to October 10th	710,730,414	692,407,254



Week Ended	1931	1930
and the second second second		
	Shipments ~ Granulate:	- Pounds
September 19th	20,247,734	24, 412, 201
September 26th	20,424,071	20,991,710
October 3rd	22,186,429	21,185,800
October 10th	17,463,135	17, 322, 286
Total Four Week's Period	80,321,369	83,911,997
January 1st to October 10th	652,005,253	640, 783, 694
	Shipments - Yellow and Bro	om - Pounds
September 19th	-, 394, o21	2,672,450
September 26th	2,585,125	2,407,461
october 3rd	2,455,029	2,087,563
ctober 10th	2,347,545	2,175,023
otal Four Week's Period	9,782,526	9,342,497
anuary 1st to October 10th	70,156,585	70, 350, 521
	Total Shipments -	Pounds
September 19th	22,642,555	27,084,651
September 26th	23,009,199	23, 399, 171
october 3rd	24,641,453	23, 2, 3, 363 19, 497, 309
ctober 10th	19.810,633	19,497,309
ntal Four Week's Period	90,103,895	93, 2 54,494
Sanuary 1st to October 10th	722,161,535	711,134,215
	Stuck on Mand at Fid of Pe	riod - Pounds
	88,407,190	9,320,905
	0.4.016200	7, 1-0, 709

mjo



IMPORTS OF RAW AND REFINED SUGAR, SEPTEMBER, 1931 (Compiled by the External Trade Branch)

RAW SUGAR


Countries Whence Imported	Quantity Lb.	Value \$	
British Guiana British South Africa British West Indies	3,376,000 22,844,100	72,880 473,633	
Barbados	1,060,400	22,660	
Jamaica	4,043,000	86,427	
Trinidad	6,900,909	145,418	
Other British West Indies	6,616,700	139,255	
Cuba	54,600	3,018	
Fiji	16,072,600	310,067	
San Domingo	10,650,600	138,185	
Total September, 1931	71,618,900	1,391,543	
Total September, 1930	103,078,100	2,220,684	
Nine Months Ended September, 1931	611,626,900	13,436,306	
Nine Months Ended September, 1930	639,568,600	15,544,329	
REFINED ST	JGAR		
United States	1,341,600	62,476	
Barbados	1,500	37	
Cuba	1,516,200	30,558	
Czecho-Slovakia	500,000	12,500	
Netherlands	300,000	18,188	
Total September, 1931	3,659,300	123,759	
Total September, 1930	20,035,300	485,706	
Nine Months Ended September, 1931	13,598,600	374,659	
Nine Months Ended September, 1930	47,542,400	1,315,705	

Sugar above No. 16 D.S. in colour when imported or purchased in bond in Canada by a recognized sugar refiner for refining purposes only.

Total September, 1931		100	-
Total September, 1930	-	2,963,200	86,598
Nine Months Ended September	, 1931	53,941,700	1,174,380
Nine Months Ended September		58,417,000	1,692,916

- 4 -

0



EXPORTS OF CANADIAN REFINED SUGAR

Countries of Destination of Canadian Refined Sugar exported during September, 1931 (Compiled by the External Trade Branch)

Countries of Destination	September, 1931		
	<u>Quantity</u> Lo.	<u>Value</u> \$	
British Guiana	13,800	690	
British Honduras	144,200	6,934	
British West Indies			
Barbados	900	52	
Jamaica	3,900	212	
Trinidad	3,800	251	
Other British West Indies	41,800	2,061	
Newfoundlend	1,066,700	52,350	
St. Pierre	20,800	1,073	
Total September, 1931	1,295,900	63,623	
Total September, 1930	1,763,500	89,354	
Nine Months ended September, 1931	9,921,300	483,638	
Nine Months ended September, 1930	16,199,800	744, 364	

