32 013

• • •

C A N A D A DEPARTMENT OF TRADE AND COMMERCE DOMINION BUREAU OF STATISTICS AGRICULTURAL BRANCH

Vol. 11

23

.

No. 11

(-)

CANADIAN SUGAR STATISTICS

for the four weeks period ended


NOVEMBER 7, 1931

Published by Authority of the Hon. H. H. Stevens, M.P., Minister of Trade and Commerce

+ +

+ + + OTTAWA

1931




	- ÓTTAWA	
	sued December 16th, 1931)	
ominion Statistician: hief, Agricultural Branch:	H. H. Coats, B.A., T. W. Grindley, Ph	F. S. S. (Hon.), F. R. S. C. .D.
Sugar Report for Four W	eek's Period Ended Novem	ber 7th, 1931.
	RAW SUGAR	
Week ended	1931	1930
Stock on Hand	lat Beginning of Period .	- Pounds
October 17th	66,512,456	53, 544, 470 46, 749, 656
October 24th	71,427,063 102,104,342	46,749,656 43,176,124
October 31st November 7th	97,997,852	64, 197, 200
January 1st	108,269,371	82,707,260
	Receipts - Pounds	
October 17th	29, 323, 979	5,593,510
October 24th	49,945,055	9,335,960
October 31#t November 7th	16,575,375 14,509,369	39,958,306 20,893,646
Total Four Week's Period	110,353,778	75,781,422
January 1st. to November 7th	755,561,296	742,854,566
Melti	ngs and Shipments - Poun	ds
October 17th	24,409,372	12,388,324
October 24th	19,267,776	12,909,492
October 31st November 7th	20,681,865 21,473,39	18,937,230 24,311,765
November 7th Total Four Week's Period	21,473,939 85,832,952	24,311,765 68,546,811
January 1st to November 7th	772,797,375	764,782,745

\$


Stock on Hand at End of Period - Pounds

91,033,282

60,779,081



	- 2 L	
R	EFINED SUGAR	and the second second
	(Cane and Beet)	Product Provident Strate
Week Ended	1931	1930
Stock on Hand a	t Beginning of Period - P	ounds
October 17th	88,407,190	89, 320, 905
October 24th	100,602,395	85,482,942
October 31st	109,176,846	88,960,730
November 7th	117,752,803	96,024,654
January 1st	136,259,989	131,883,217
Manu	factured - Granulated - F	ounds
October 17th	28,241,046	15,713,017
October 24th	26,375,091	21,444,274
October 31st	26,887,150	25,833,950
November 7th	28,020,003	28,965,826
Iotal Four Week's Period	109,523,290	91,957,067
January 1st to November 7th	714,897,824	688,518,324
Manufa	ctured - Yellow and Brown	- Pounds
October 17th	2,586,279	2,828,381
October 24th	3,173,180	1,348,829
October 31st	2,613,928	1,640,563
November 7th	3,893,867	1,913,078
Total Four Week's Period	12,267,254	7,730,851
January 1st to November 7th	81,201,759	79,741,497
I	otal Manufactured - Pound	18
October 17th	30,827,325	is , 541, 398
October 24th	29,548,271	22,793,103
October 31st	29,501,078	27,474,513
November 7th	31,913,870	30,878,904
Total Four Week's Period	121,790,544	99,687,918
January 1st to November 7th	796,099,583	768,259,821
	1)0,0)),00	
	omestic Shipments - Pound	
	omestic Shipments - Pound 18,127,904	22,049,430
<u>Total D</u> October 17th October 24th	omestic Shipments - Pound 18,127,904 20,422,127	22,049,430 18,624,334
<u>Total D</u> October 17th October 24th October 31st	omestic Shipments - Pound 18,127,904 20,422,127 20,373,754	22,049,430 18,624,334 19,685,067
<u>Total D</u> October 17th October 24th October 31st	omestic Shipments - Pound 18,127,904 20,422,127	22,049,430 18,624,334
<u>Total D</u> October 17th October 24th	omestic Shipments - Pound 18,127,904 20,422,127 20,373,754	22,049,430 18,624,334 19,685,067



Week Ended	1931	1930	
Shipme	ents - Granulated - Poun	ds	
October 17th October 24th October 31st November 7th	16,595,525 18,052,702 18,083,699 16,679,036	20,089,022 16,415,464 18,456,089 22,241,442	
Total Four Week's Period	69,410,962	77,202,017	
January 1st to November 7th	721,416,215	717,985,711	
October 17th October 24th October 31st November 7th	2,036,595 2,921,118 2,841,422 2,595,981	2,290,339 2,899,851 1,954,500 2,540,048	
		1,954,500	
Intal Four Week's Period	10, 395, 116	9,684,738	
January 1st to November 7th	80,551,701	80,035,259	
<u>T</u> .	otal Shipments - Pounds		
October 17th October 24th October 31st November 7th	18,632,120 20,973,820 20,925,121 19,275,017	22,379,361 19,315,315 20,410,589 24,781,490	
Total Four Week's Period	79,806,078	86,886,755	
January 1st to November 7th	801,967,916	798,020,970	

- 3 -

Stock on Hand at End of Period - Pounds

130, 391, 656

102,122,068

1.5

	. ξ i <u>i</u> <u>i</u>	
	inner - dans	
1		State Barbara
	(1S, 1), 1 ⁷⁷	19 19 19 19 19 19 19 19 19 19 19 19 19 1

the e wrong the worlds - and the

	A MARSHARE AND A MARSHARE	
	AND R. S. S. S.	
	me and an and	and some states
	a	

DI 1012 - J. LOMBALL IS ST

1	197. A.I	
	6.08.	
· · · · · · · · · · · · · · · · · · ·	· · · · · · · · · · · · · · · · · · ·	
Battle at billion		
	and the state	
international and the second s		

At any second second


IMPORTS OF RAW AND REFINED SUGAR, OCTOBER, 1931. (Compiled by the External Trade Branch)

RAW SUGAI

Countries Whence Imported	Juantity Lb.	Value \$	
British Guiana British South Africa British West Indies	14,207,700 12,614,900	294,337 268,727	
Barbados	3,970,600	83,195	
Jamaica	4,056,400	79,104	
Trinidad	3,200,500	65,433	
Other British West Indies	4,136,300	86,489	
Fiji	15,233,800	277,151	
San Domingo	12,317,400	155,544	
Total October, 1931	69,737,600	1,309,980	
Total October, 1930	67,778,600	1,431,266	
Ten Months Ended October, 1931	681,304,500	14,746,286	
Ten Months Ended October, 1930	707,347,200	16,975,595	
REFINED	SUGAR		
United Kingdom	45,600	1,904	
Cuba	3,006,100	64,030	
Hong Kong	300	10	
Netherlands	260,100	16,811	
United States	44,400	2,091	
Total October, 1931	3,365,500	84,846	
Total October, 1930	1,322,900	36,150	
Ten Months Ended October, 1931	16,955,100	459,505	
Ten Months Ended October, 1930	48,865,300	1,351,855	

Sugar above No. 16 D.S. in colour when imported or purchased in bond in Canada by a recognized sugar refiner for refining purposes only.

Australi a	16,776,400	339,912	
Fiji	2,657,000	57,533	
Total October, 1931 Total October, 1930 Ten Months Ended October, 1931 Ten Months Ended October, 1930	19,435,400 73,375,100 58,417,000	397,445 1,571,825 1,692,916	



EXPORTS OF CANADIAM REFINED SUGAR

Countries of Destination of Canadian Refined Sugar exported during October, 1931. (Compiled by the External Trade Branch)

Countries of Destination	October, 1931.	
	<u>Quantity</u> Lb.	<u>Yalpæ</u> \$
Bermuda	1,000	50
British Guiana	2,500	131
British Honduras	64,200	3,091
British West Indies		
Barbados	4,400	266
Jamaica	2,200	125
Trinidad	2,900	185
Other British West Indies	42,100	2,051
Japan	300	14
Newfoundland	1,549,500	75,716
St. Pierre	5,500	265
Total October, 1931	1,674,600	81,894
Total October, 1930	1,837,100	92,149
Ten Months Ended October, 1931	11,595,900	565,532
Ten Months Ended October, 1930	18,036,900	836,513

.

