# CANADA DEPARTMENT OF TRADE AND COMMERCE DOMINION BUREAU OF STATISTICS AGRICULTURAL BRANCH

Vol. 11

32 013

No. 13

ANA!

CI


## CANADIAN SUGAR STATISTICS

for the four weeks period ended

DECEMBER 31, 1931

Published by Authority of the Hon. H. H. Stevens, M.P., Minister of Trade and Commerce

+ + +



#### DEPARTMENT OF TRADE AND COMMERCE DOMINION BUREAU OF STATISTICS AGRICULTURAL BRANCH OTTAWA

(Issued January 23rd, 1932)

Dominion Statistician:	R.	H.	Coats, B.A., F.S.S.	(Hon.), F.R.S.C.
Chief, Agricultural Branch:	T.	We	Grindley, Ph. D.	

#### Sugar Report for Four Week': Period Ended December 31st, 1931.

RAW SUGAR

#### Week ended 1930 1931 Stock on Hand at Beginning of Period - Pounds 104,506,928 December 12th 96,785,417 91,842,610 109,599,306 99,707,634 Lecember 19th 83,347,763 102,842,060 December 26th December 31st 101,865,552 January 1st. 108,269:371 82,707,260 Receipts - Pounds 13,494,495 8,249,312 26,752,804 23,312,870 4,685,474 9,359,966 12,444,449 December 12th December 19th December 26th December 31st 2,240,000 Total Four Week's Period 50,736,611 49,802,759 January 1st. to December 31st 897,126,393 907,998,097 Meltings and Shipments - Pounds 18,437,302 December 12th 18,220,492 16,74,159 14,577,146 7,202,048 December 19th December 26th December 31st 6,058,807 6,040,630 Total Four Week's Period 49.098.775 46,040,316 January 1st. to December 31st 906,972,511 882,435,986

2

+ 12

- 3

1.1

----

-

71

127

1

1.55

### Stock on Hand at End of Period - Pounds

98,423,253

108,269,371

7.2

23

1.4

-

53 C

9.2 9.3

٩.

1

.....

- - -

<u>,</u>2

3.00


-11

134.

.....

4.17

10.



जूद	FINED SUGAR	
	(Cane and Beet)	
Week ended	1931	i 9 3 0
Stock on Hand	at Beginning of Period - For	unds
	in life line	
December 12th December 19th	162,469,408	131,417,989
December 19th December 26th	169,551,772 173,979,206	138,711,848 135,875,123
December 31st	176,237,941	116,080,401
January 1st	136,259,989	131,883,217
Manufac	tured - Granulated - Pounds	
December 12th	19,658,781	19,109,127
December 19th	15,722,840	12,833,142
December 26th	10,244,060	18,822,802
December 31st	6,118,760	7,109,638
Total Four Week's Period	51,744,441	57,874,709
January 1st. to December 31st	877,426,901	843,686,155
Manufactured	- Yellow and Brown - Pounds	
December 12th	3,090,010	2,922,239
December 19th	2,402,516	2,854,666
December 26th	2,403,200	2,392,275
December 31st	1,972,600	1,033,248
Total Four Week's Period	9,868,326	9,202,428
January 1st. to December 31st	104,705,438	100,209,054
Tota	al Manufactured - Pounds	
December 12th	22,748,791	22,031,366
December 19th	18,125,356	15,687,808
December 26th	12,647,260	21,215,077
December 31st	8,091,360	8,142,886
Total Four Week's Period	61,612,767	67,077,137
January 1st: to December 31st	982,132,339	943,8951209
Total Do	omestic Shipments - Pounds	
Pecember 12th	15,650,392	14,514,636
December 19th December 26th	13,493,724	9,784,457
December 31st	10,357,170 9,210,711	13,927,578 14,585,203
Total Four Week's Period	48,711,997	
TOTAL HEEV'S LEITOR	-0,111,991	52,811,874

927,953,300

2

1

Ň

31.

- i.

January 1st. to December 31st

39 103 68

906,724,049

2.7

111 - -- ---

- - -33 78 3 -**\$**. 1

10 - 2 -22  $\gamma \in$ 34 -11


1 1.1 4 T 15 Y 22 se 373 11 E (27)

P.C ·浩 · 55 ŋ₫. 57 2000 09 51.0 31 452 83

80 70


71 72

7 70



Week ended	1931	1930
Sł	hipments - Granulated - Pounds	
		13,030,744
December 12th December 19th	13,704,422 11,903, 113	8,259,323
December 26th	9,270,456	12,478,985
December 31st	8,048,935	12,595,257
otal Four Weeks' Period	42,926,926	46,364,309
Sanuary 1st. to December 31st	841,311,779	832,000,213
Chim	ments - Yellow and Brown - Pounds	
		1 706 767
December 12th December 19th	1,962,005 1,794,809	1,706,763 1,888,000
December 19th December 26th	1,118,069	1,698,164
December 31st	1,295,286	2,200,691
otal Four Weeks' Period	6,170,169	7,493,618
January 1st. to December 31st	102,095,469	99,141,014
	Total Shipments - Pounds	
December 12th December 19th	15,666,427 13,697,922	14,737,507 10,147,323
December 26th	10,388,525	14,177,149
ecember 31st	9,344,221	14,795,948
otal Four Weeks' Period	49,097,095	53,857,927
January 1st. to December 31st	943,407,248	931,141,227
Stoc	k on Hand at End of Period - Pounds	
	174,985,080	136,259,989
		the sure shart

4.



### IMPORTS OF RAW AND REFINED SUGAR, DECEMBER, 1931. (Compiled by the External Trade Branch)

Countries Whence Imported	Quantity Lb.	Value \$
Australia	2,500,000	47,020
British Guiana	15,222,900	306,280
British South Africe British West Indies:	9,157,800	194,827
Barbados	1,214,400	23,345
Jamaica	1,877,300	33,426
Other British West Indies	1,548,200	31, 382
Dutch East Indies	2,500	48
Fiji	14,815,000	237,147
Total December, 1931	46,338,100	873,475
Total December, 1930	42,954,700	1,027,175
Twelve Months ended December, 1931	798,359,500	16,953,823
Twelve Months ended December, 1930	812,654,100	19,315,995


# RAW SUGAR

### REFINED SUGAR

Cuba	1,600,000	33,152
Hong Kong	700	15
Norway	700	35
United Kingdom	800	40
United States	54,900	2,533
Total December, 1931	1,657,100	35,775
Total December, 1930	490,000	16,099
Twelve Months ended December, 1931	20,704,900	547,339
Twelve Months ended December, 1930	50,710,900	1,399,640

Sugar above No. 16 D. S. in colour when imported or purchased in bond in Canada by a recognized sugar refiner for refining purposes only.

Total December, 1931	Nil	Nil
Total December, 1930	9,272,300	210,242
Twelve Months ended December, 1931	132,458,800	2,837,397
Twelve Months ended December, 1930	82,047,900	2,237,842



Pares Provincian Mind Provincian Della Provincian (1990) Della Provincian (1990) Della Provincian (1990) 101 - 11 - 1 101 - 11 - 1 101 - 11 - 1

- 5 -

### EXPORTS OF CANADIAN REFINED SUGAR, DECEMPER, 1931 (Compiled by the External Trade Branch)

Countries of Destination	Quantity Lb-	Value \$
Bermuda	3,000	170
British Guiana	2,700	136
British Honduras	206,200	9,866
British West Indies:		
Barbados	300	20
Jamaica	2,000	105
Trinidad	8,800	550
Other British West Indies	59,800	2;920
lewfoundland	800,100	39,451
St. Pierre	11,100	554
Total December, 1931 Total December, 1930	1,09 <sup>4</sup> ,000 1,356,500	53,772 93,337
Twelve Months ended December, 1931 Twelve Months ended December, 1930	14,938,400 21,815,000	728,825 1,025,073

1

23/1/32.EB.

