
#### CANADA

# DEPARTMENT OF TRADE AND COMMERCE

#### DOMINION BUREAU OF STATISTICS

AGRICULTURAL BRANCH



Vol. 11

No. 3

#### CANADIAN SUGAR STATISTICS


for the four weeks period ended

MARCH 28, 1931

Published by Authority of the Hon. H. H. Stevens, M.P., Minister of Trade and Commerce

OTTAWA

1931



# DEPARTMENT OF TRADE AND COMMERCE DOMINION BUREAU OF STATISTICS AGRICULTURAL BRANCH OTTAWA


(Issued April 27, 1931)

Deminion Statistician: R. H. Coats, B.A., F.S.S. (Hon.), F.R.S.C. Chief, Agricultural Branch: T. W. Grindley, Ph.D.

### Sugar Report for Four Week's Period Ended March 28th, 1931.

#### RAT SUGAR


Week ended	1931	1930
Stock at 3	Beginning of Period - Pounds	
March 7th  14th  21st 28th	91,476,016 80,802,420 74,102,902 78,444,924	49,980,706 67,110,203 72,404,017 66,649,654
January 1st.	108,269,371	82,707,260
3	eceipts - Pounds	
March 7th  " 14th  " 21st  " 28th	(14,787,755) 17,198,998 2,288,736	27,115,531 15,808,8 <b>9</b> 2 1,861,800 1,151,836
Total Four Week's Period	34,275,489	45,938,059
Jamuary 1st. to March 28th	87,462,006	105,266,779
Melting	s and Shipments - Pounds	
March 7th " 14th " 21st " 28th	14,108,621 18,052,248 12,856,976 9,478,687	9,986,034 10,515,078 7,616,163 7,492,406
Total Four Week's Period	54,496,532	35,609,681
January 1st. to March 28th	124,476,404	127,664,955
Stock on Ha	nd at End of Period - Pounds	
	71,254,973	60,309,084




## REFINED SUGAR

(Cane and Beet)

Week ended	1 9 3 1	1930
Stock on Hand a	t Beginning of Period - Pounds	
March 7th	98,885,593	124,230,653
" 14th	99, 842, 989	119,536,541
" 21st	102,323,540	116,204,637
28th	102,953,044	112,619,182
January 1st.	136,259,989	131,883,217
Manufactur	red - Granulated - Pounds	
March 7th	11,327,546	7,503,686
n 14th	11,327,546 14,448,847	9,103,581
" 21st	12,421,904	8,195,636
" 28th	9,305,723	7,338,254
Total Four Week's Period	47,504,020	32,241,157
January 1st to March 28th	106,526,907	107,336,685
March 7th  " 14th	2,148,080 2,260.764	1,890,910
	2,148,080 2,260,764 2,660,740 1,014,951	1,890,910 1,585,771 1,887,715 1,046,946
" 14th " 21st	2,260,764 2,660,740	1,585,771 1,887,715
" 14th " 21st " 23th	2,260,764 2,660,740 1,014,951	1,585,771 1,887,715 1,046,946
" 14th " 21st " 23th  Total Four Week's Period  January 1st to March 28th	2,260,764 2,660,740 1,014,951 8,084,535	1,585,771 1,887,715 1,046,946 6,411,342
" 14th " 21st " 23th  Total Four Week's Period  January 1st to March 28th  Total  March 7th	2,260,764 2,660,740 1,014,951 8,084,535 16,653,518  Manufactured - Pounds 13,475,626	1,585,771 1,887,715 1,046,946 6,411,342
" 14th " 21st " 23th  Total Four Week's Period  January 1st to March 28th  Total  March 7th " 14th	2,260,764 2,660,740 1,014,951 8,084,535 16,653,518  Manufactured - Pounds 13,475,626 16,709,611	1,585,771 1,887,715 1,046,946 6,411,342 16,954,591
" 14th " 21st " 23th  Total Four Week's Period  January 1st to March 28th  Total  March 7th " 14th " 21st	2,260,764 2,660,740 1,014,951 8,084,535 16,653,518  Manufactured - Pounds 13,475,626 16,709,611 15,082,644	1,585,771 1,887,715 1,046,946 6,411,342 16,954,591 9,494,596 10,689,352 10,083,351
" 14th " 21st " 23th  Fotal Four Week's Period  January 1st to March 28th  Total  March 7th " 14th	2,260,764 2,660,740 1,014,951 8,084,535 16,653,518  Manufactured - Pounds 13,475,626 16,709,611	1,585,771 1,887,715 1,046,946 6,411,342 16,954,591
" 14th " 21st " 23th  Fotal Four Week's Period  January 1st to March 28th  Total  March 7th " 14th " 21st " 28th  Fotal Four Week's Period	2,260,764 2,660,740 1,014,951 8,084,535 16,653,518  Manufactured - Pounds 13,475,626 16,709,611 15,082,644 10,320,674 55,588,555	1,585,771 1,887,715 1,046,946 6,411,342 16,954,591 9,494,596 10,689,352 10,083,351
" 14th " 21st " 23th  Total Four Week's Period  January 1st to March 28th  Total  March 7th " 14th " 21st " 28th  Total Four Week's Period	2,260,764 2,660,740 1,014,951 8,084,535 16,653,518  Manufactured - Pounds 13,475,626 16,709,611 15,082,644 10,320,674	1,585,771 1,887,715 1,046,946 6,411,342 16,954,591 9,494,596 10,689,352 10,083,351 8,385,200
" 14th " 21st " 23th  Total Four Week's Period  January 1st to March 28th  Total  March 7th " 14th " 21st " 28th  Total Four Week's Period  January 1st to March 28th	2,260,764 2,660,740 1,014,951 8,084,535 16,653,518  Manufactured - Pounds 13,475,626 16,709,611 15,082,644 10,320,674 55,588,555	1,585,771 1,887,715 1,046,946 6,411,342 16,954,591 9,494,596 10,689,352 10,083,351 8,385,200 38,652,499
" 14th " 21st " 23th  Fotal Four Week's Period  January 1st to March 28th  Total  March 7th " 14th " 21st " 28th  Fotal Four Week's Period  January 1st to March 28th  Total Dome	2,260,764 2,660,740 1,014,951 8,084,535 16,653,518  Manufactured - Pounds  13,475,626 16,709,611 15,082,544 10,320,674 55,588,555 123,180,425  estic Shipments - Pounds  12,326,794	1,585,771 1,887,715 1,046,946 6,411,342 16,954,591 9,494,596 10,689,352 10,083,351 8,385,200 38,652,499
" 14th " 21st " 23th  Fotal Four Week's Period  January 1st to March 28th  Total  March 7th " 14th " 21st " 28th  Fotal Four Week's Period  January 1st to March 28th  Total Dome  March 7th " 14th	2,260,764 2,660,740 1,014,951 8,084,535 16,653,518  Manufactured - Pounds  13,475,626 16,709,611 15,082,544 10,320,674 55,588,555 123,180,425  estic Shipments - Pounds  12,326,794 14,043,400	1,585,771 1,887,715 1,046,946 6,411,342 16,954,591 9,494,596 10,689,352 10,083,351 8,385,200 38,652,499 124,291,276
" 14th " 21st " 23th  Fotal Four Week's Period  January 1st to March 28th  Total  March 7th " 14th " 21st " 28th  Fotal Four Week's Period  January 1st to March 28th  Total Dome  March 7th " 14th " 21st	2,260,764 2,660,740 1,014,951 8,084,535 16,653,518  Manufactured - Pounds  13,475,626 16,709,611 15,082,644 10,320,674 55,588,555 123,180,425  estic Shipments - Pounds  12,326,794 14,043,400 14,293,353	1,585,771 1,887,715 1,046,946 6,411,342 16,954,591 9,494,596 10,689,352 10,083,351 8,385,200 38,652,499 124,291,276
" 14th " 21st " 23th  Fotal Four Week's Period  January 1st to March 28th  Total  March 7th " 14th " 21st " 28th  Fotal Four Week's Period  January 1st to March 28th  Total Dome  March 7th " 14th	2,260,764 2,660,740 1,014,951 8,084,535 16,653,518  Manufactured - Pounds  13,475,626 16,709,611 15,082,544 10,320,674 55,588,555 123,180,425  estic Shipments - Pounds  12,326,794 14,043,400	1,585,771 1,887,715 1,046,946 6,411,342 16,954,591 9,494,596 10,689,352 10,083,351 8,385,200 38,652,499 124,291,276
" 14th " 21st " 23th  Fotal Four Week's Period  January 1st to March 28th  Total  March 7th " 14th " 21st " 28th  Fotal Four Week's Period  January 1st to March 28th  Total Dome  March 7th " 14th " 21st	2,260,764 2,660,740 1,014,951 8,084,535 16,653,518  Manufactured - Pounds  13,475,626 16,709,611 15,082,644 10,320,674 55,588,555 123,180,425  estic Shipments - Pounds  12,326,794 14,043,400 14,293,353	1,585,771 1,887,715 1,046,946 6,411,342 16,954,591 9,494,596 10,689,352 10,083,351 8,385,200 38,652,499 124,291,276



1931	1930
- Granulated - Pounds	
11,123,543 12,454,184 12,522,707 15,087,647	12,434,654 12,450,549 11,894,288 11,321,387
51,188,081	48,100,878
144,270,595	130,347,245
Yellow and Brown - Pounds	
1,394,597 1,774,966 1,930,433 2,100,092	1,754,054 1,564,707 1,774,518 1,511,865
7,200,088	6,611,144
19,083,840	17,656,118
Shipments - Pounds	
12,518,140 14,229,150 14,453,140 17,187,739	14,188,708 14,021,256 13,658,806 12,333,252
58,388,169	54,712,022
	7,,,,
	- Granulated - Pounds  11,123,543 12,454,184 12,522,707 15,087,647  51,188,081 144,270,595  Yellow and Brown - Pounds  1,394,597 1,774,966 1,930,433 2,100,092 7,200,088  19,083,840  Shipments - Pounds  12,518,140 14,229,150 14,453,140 17,187,739



### IMPORTS OF RAW AND REFINED SUGAR, MARCH, 1931

(Compiled by the External Trade Branch)

### RAW SUGAR

Countries Whence Imported	Quantity Lb:	Value \$
Australia British Guiana British East Africa British South Africa	3,392,000 15,100,300 1,297,200 5,422,500	187,925 311,061 29,517 115,781
British West Indies Barbados Jamaica Trinidad Other British West Indies Fiji San Domingo	8,262,800 2,181,500 2,992,900 41,400 13,319,000 2,682,200	191,353 42,091 59,630 1,003 434,271 30,576
Total March, 1931 Total March, 1930	54,691,800 34,850,300	1,403,208
Three Months ended March, 1931 Three Months ended March, 1930	121,378,100 103,852,200	3,027,960 2,861,159

#### REFINED SUGAR

United Kingdom United States Cuba Hong Kong	1,700 88,200 40,000 100	110 3,830 1,080 3
Total March, 1931 Total March, 1930	130,000	5,023 125,038
Three Months ended March, 1931 Three Months ended March, 1930	770,300 10,775,000	28,724 315,914

Sugar above No. 16 D. S. in colour when imported or purchased in bond in Canada by a recognized sugar refiner for refining purposes only.

British East Africa British South Africa	7,557,800 1,096,800	175,095 21,497
Total March, 1931	8,654,600	196,592
Total March, 1930	8,751,200	232,373
Three months ended March, 1931	8,704,600	197,712
Three months ended March, 1930	39,251,100	1,171,861

4355 75 746 77 759240 The sale (40) · · · · · . trwiig rittik Iv – A neg ittik Iv – A neg ittek Joseph 11. 17. a gara jemali Tratadi esta or all both 33 (3) 17 1 ; 95v.; ; And the Total and the Tares mentic while Tares, 1931 C. C. 31\_W.\_\_\_

### EXPORTS OF CANADIAN REFINED SUGAR

Countries of Destination of Canadian Reflined Sugar exported during March, 1931.

(Compiled by External Trade Branch)

Countries of Destination	March, 1931	
	Quantity Lb.	Value \$
British Guiana	8,200	412
British Honduras	259,600	12,447
British West Indies		
Barbados	900	58
Jamaica	2,800	145
Trinidad	3,900	270
Other	129,600	6,250
Newfoundland	493,600	23,441
St. Pierre	23,200	1,183
United States	1,500	94
Total March, 1931 Total March, 1930	923,300 2,054,700	44,300 89,499
Three Months ended March, 1931 Three Months ended March, 1930	2,405,900 5,445,500	118,195 239,059

23/4/31.EB.



and the same