



0.1

CANADA

DEPARTMENT OF TRADE AND COMMERCE DOMINION BUREAU OF STATISTICS

AGRICULTURAL BRANCH

Vol. 11

No. 5

CANADIAN SUGAR STATISTICS


for the four weeks period ended

MAY 23, 1931

Published by Authority of the Hon. H. H. Stevens, M.P.,
Minister of Trade and Commerce

OTTAWA

1931



DEPARTMENT OF TRADE AND COMMERCE DOMINION BUREAU OF STATISTICS AGRICULTURAL BRANCH OTTAWA


(Issued June 24th, 1931)

Dominion Statistician: R. H. Coats, B.A.; F.S.S.(Mon.); F.R.S.C. Chief, Agricultural Branch: T. W. Grindley, Ph.D.

Sugar Report for Four Week's Period Ended May 23rd, 1931

RAW SUGAR


Week ended	1931	1930
	Stock on Hand at Beginning of Pe	eriod - Pounds
May 2nd	74,880,604	58,782,698
May 9th	67,251,310	50,815,419
" 16th	59,526,079	63,506,306
" 23rd	76,229,541	70,332,390
January 1st.	108,269,371	82,707,260
	Receipts - Pounds	
May 2nd	10,932,201)
" 9th	13,910,536	29,306,048)
" 16th	37, 329, 304	35,063,215
" 23rd	37,329,304 61,346,345	70,422,383
Total Four Week's Period	123,518,386	134,791,646
January 1st to May 23rd	260,887,800	268,893,212
	Meltings and Shipments - Pour	nds
May 2nd	18,561,495	8,728,879
" 9th	21,635,767	15,853,561
" 16th	20,625,842	28,237,131
" 23rd	20,212,959	25,519,163
Total Four Week's Period	81,036,063	78,338,734
January 1st. to May 23rd	251,794,244	23 6, 364, 862
s	tock on Hand at End of Period - I	Pounds
	117,362,927	115,235,610




REFINED SUGAR

(Cane and Beet)

Week Ended	1931	1930
	Stock on Hand at Beginning of B	Period - Pounds
Hay 2nd	71,353,729	84,428,876
" 9th	68,393,145	76,164,021
" 16th	72,767,879	68,814,583
" 23rd	77,646,261	76,142,197
January 1st	136,259,989	131,883,217
	Manufactured - Granulated -	Pounds
May 2nd	14,564,485	7,490,783
" 9th	17,552,533	8,363,369
" 15th	16,827,565	23,783,310
" 23rd	17,235,307	20,772,196
Total Four Week's Period	66,179,890	60,409,658
January 1st. to May 23rd	209,732,090	196,108,760
	Manufactured - Yellow and Brown	n - Pounds
May 2nd	2,428,106	1,371,538
" 9th	2,660,564	1,349,096
# 16th	2,995,076	2,140,030
" 23rd	2,391,742	2,897,458
Total Four Week's Period	10,475,588	7,758,122
January 1st. to May 23rd	32,459,958	30,004,159
	Total Manufactured - Pound	S
May 2nd	16,992,591	8,862,321
" .9th	20,213,197	9,712,465
" 16th	19,822,641	25,923,340
" 23rd	19,627,049	23,669,654
Total Four Week's Period	76,655,478	68,167,780
January 1st. to May 23rd.	242,192,048	225,112,919
	Total Domestic Shipments -	Pounds
May 2nd.	19,626,187	16,774,807
11 9th	15,487,813	16,541,536
" 16th	14,655,406	18,122,426
" 23rd	17,163,511	16,608,186
Total Four Week's Period	66,932,917	68,046,955
January 1st. to May 23rd.	294,421,850	265,765,194



Shipments - Granulated - Por	unds
17,907,356	14,941,780
	15,115,862
	16,852,831 14,794,281
19, (99,09)	14, (74, 201
60,766,428	61,704,754
265,286,556	242,093,577
Shipments - Yellow and Brown -	- Pounds
2,045,819	2,185,396
1,786,298	1,946,041
1,893,009	1,742,895
1,699,434	2,123,091
7,424,560	7,997,423
33, 347, 262	33,008,080
Total Shipments - Pounds	
19,953,175	17,127,176
15,838,463	17,061,903
14,944,259	18,595,726
17,455,091	16,917,372
68,190,988	69,702,177
298,633,818	275,101,657
Stock on Hand at End of Period	l - Pounds
79,818,219	82,894,479
	14,052,165 13,051,250 15,755,657 60,766,428 265,286,556 Shipments - Yellow and Brown - 2,045,819 1,786,298 1,893,009 1,699,434 7,424,560 33,347,262 Total Shipments - Pounds 19,953,175 15,838,463 14,944,259 17,455,091 68,190,988 298,633,818 Stock on Hand at End of Period



IMPORTS OF RAW AND REFINED SUGAR, MAY, 1931 (Compiled by External Trade Branch)

RAW SUGAR

Countries Whence Imported	Quantity Lb.	Value \$
United Kingdom	1,100	72
Australia	6,020,500	333,563
British Guiana	45,769,100	932,260
British East Africa	5,041,000	114,933
British South Africa	16,940,100	358,589
British West Indies		
Barbados	5,208,400	112,178
Jamaica	22,853,500	491,174
Trinidad	27,417,000	556,143
Other	3,066,900	65,054
Cuba	5,604,000	67,808
Fiji Islands	9,425,000	307,021
Hong Kong	700	18
San Domingo	2,560,000	36,352
Total May, 1931	149,907,300	3,375,165
Total May, 1930	98,646,300	2,569,169
Five Months Ended May, 1931	312, 344, 400	7,377,252
	231,967,100	6,174,499
Five Months ended May, 1930	231,981,100	0,1(+,+))
REFI	INED SUGAR	
	And a planter of the second district of the s	30 030
United States	181,500	10,812
Cuba	140,000	3,008
Czechoslovakia	360,000	9,000
Total May, 1931	681,500	22,820
Total May, 1930	2,665,200	85,552
Five Months ended May, 1931	2,521,500	83,764
Five Months ended May, 1930	16,201,000	482,626
Sugar above No. 16 D.S. in colour wh	nen imported or nurchased in	bond in Canada by a
recognized sugar refiner for refining		
Trinidad	2,239,300	43,890
Total May, 1931	2,239,300	43,890
	14,701,700	401,279
Total May, 1930		576,518
Five Months ended May, 1931 Five Lonths ended May, 1930	25,559,700 54,781,800	1,592,744
rive Lunding ended May. 1770)+. (OI . OU	1 17 17 1 1 1

A DESCRIPTION OF STREET AS A SECOND OF SECOND A . . . e de la companya de l

EXPORTS OF CANADIAN REFINED SUGAR

Countries of Bestination of Canadian Refined Sugar Exported during May, 1931.

(Compiled by the External Trade Branch)

ntries of Destination	May, 1931	
	Quantity	Value
	Lb.	Ş
Bermuda	3,000	171
British Guiana	6,200	301
British Honduras	216,800	10,344
British West Indies		
Barbados	6,500	429
Jamaica	3,100	129
Trinidad	5,600	320
Other Br. West Indies	111,900	4,989
Newfoundland	1,134,300	55,544
St. Pierre	6,900	350
United States	300	17
Total May, 1931	1,494,600	72,594
Total May, 1930	1,994,400	99,824
Five Months ended May, 1931	4,589,500	224,412
Five Months ended May, 1930	8,860,100	394,237

STATISTICS CANADA L ARABY
BOOTH EQUE STATISTICUS CANADA
1010682565

PHE BANG

114

-, -