

CANADA

DEPARTMENT OF TRADE AND COMMERCE

DOMINION BUREAU OF STATISTICS

AGRICULTURAL BRANCH

Vol. 11

No. 6

(-1

CANADIAN SUGAR STATISTICS


for the four weeks period ended

JUNE 20, 1931

Published by Authority of the Hon. H. H. Stevens, M.P., Minister of Trade and Commerce

OTTAWA

1931



DEPARTMENT OF TRADE AND COMMERCE DOMINION BUREAU OF STATISTICS AGRICULTURAL BRANCH OTTAWA

(Issued July 2Dst, 1931)

Dominion Statistician: Chief, Agricultural Branch: R. H. Coats, B.A.; F.S.S.(Hon.); F.R.S.C. T. W. Grindley, Ph.D.

Sugar Report for Four Week's Period Ended June 20th. 1931.

RAW SUGAR


Week ended	1931	1930
Stock	on Hand at Beginning of Per	riod - Pounds
May 30th June 6th	117,362,927	115,235,610
" 13th	115,600,543	101,259,733
1 20th	116, 354, 309	93,992,586
January 1st.	108,269,371	82,707,260
	Receipts - Pounds	
May 30th	13,483,855	5,102,165
June 6th	21,486,667	22,688,279
13th	15,775,592 28,365,479	17,279,980
* 20th	28, 365, 479	29,865,101
Total Four Week's Period	79,111,593	74,935,525
January 1st to June 20th	339,999,393	343,828,737
Melt	ings and Shipments - Pounds	
May 30th	21,061,478	19,304,269
June 6th	15,671,428	22,462,052
13th	15,021,826	24,547,127
" 20th	21,178,449	20,930,924
Total Four Week's Period	72,933,181	87, २५५, ३७२
January 1st to June 20th	324,727,425	323,609,234
Stock on	Hand at End of Period - Po	unds
	123,541,339	102,926,763

(Jage , ses (14, 14, 15) ta. i i dance notation. tas i i dance notation. ANTE DE LA PROPERTIE DE LA PROPERTIE DE LA CONTROL DE LA PROPERTIE DE LA PROPERTIE DE LA PROPERTIE DE LA PROPE 1 ...


REFINED SUGAR

(Cane and Beet)

Week Ended	1931	1930	
Stock on	Hand at Beginning of Period	i - Pounds	
May 30th	79,818,219	82,894,479	
June 6th	79,160,652	87,494,889	
" 13th	80,445,313	89,720,299	
" 20th	76,749,076	89,721,221	
January 1st	136,259,989	131,883,217	
Manuf	actured - Granulated - Pour	nds	
May 30th	17,571,275	18,886,953	
June 6th	15,658,392	20,020,567	
" 13th	13,403,858	17,728,753	
" 20th	16,620,143	19,737,767	
Total Four Week's Period	63,253,668	76,374,040	
January 1st to June 20th	272,985,758	272,482,800	
Manufact	sured - Yellow and Brown - F	Pounds	
May 30th	1,845,270	2,591,302	
June 6th	2,188,208	1,982,393	
" 13th	1,100,641	2,065,622	
" 20th	972,139	3,582,011	
Total Four Week's Period	6,106,258	10,221,328	
January 1st to June 20th	38,566,216	40,225,487	
To	tal Manufactured - Pounds		
May 30th	19,416,545	21,478,255	
June 6th	17,846,600	22,002,960	
13th	14,504,499	19,794,375	
" 20th	17,592,282	23,319,778	
Total Four Week's Period	69,359,926	86,595,368	
January 1st to June 20th	311,551,974	312,708,287	
Total	Domestic Shipments - Pound	ls	
May 30th	19,898,096	16,424,223	
June 6th	16,178,869	18,929,251	
" 13th	17,967,539	19,551,851	
" 20th	16,837,513	18,666,832	
Total Four Week's Period	70,882,017	73,572,157	



June 6th	1,765,255
June 6th # 13th 16,589,393 15,616,069 Fotal Four Week's Period Shipments - Yellow and Brown - Pour May 30th June 6th 13th 20th 13th 20,074,112 16,561,939 18,200,736 17,052,014 Fotal Four Week's Period 71,888,801	18,146,142 18,045,628 17,117,397 68,421,757 310,515,334 ds
June 6th 15,186,984 16,589,393 15,616,069 Total Four Week's Period 65,394,536 January 1st to June 20th 330,681,092 Shipments - Yellow and Brown - Pour May 30th 2,072,022 June 6th 1,374,955 1,611,343 1,435,945 Total Four Week's Period 6,494,265 January 1st to June 20th 39,841,527 Total Shipments - Pounds May 30th 20,074,112 June 6th 16,561,939 1 13th 16,561,939 1 13th 18,200,736 1 7,052,014 Total Four Week's Period 71,888,801	18,146,142 18,045,628 17,117,397 68,421,757 310,515,334 ds
# 13th	18,045,628 17,117,397 68,421,757 310,515,334 ds
# 20th 15,616,069 Total Four Week's Period 65,394,536 January 1st to June 20th 330,681,092 Shipments - Yellow and Brown - Pour May 30th 2,072,022 June 6th 1,374,955 1,611,343 1,435,945 Total Four Week's Period 6,494,265 January 1st to June 20th 39,841,527 Total Shipments - Pounds May 30th 20,074,112 16,561,939 13th 16,561,939 17,052,014 Total Four Week's Period 71,888,801	17,117,397 68,421,757 310,515,334 ds
Total Four Week's Period 65,394,536 January 1st to June 20th 330,681,092 Shipments - Yellow and Brown - Pour May 30th 2,072,022 1,374,955 1,611,343 1,435,945 Total Four Week's Period 6,494,265 January 1st to June 20th 39,841,527 Total Shipments - Pounds May 30th 20,074,112 16,561,939 18,200,736 17,052,014 Total Four Week's Period 71,888,801	68,421,757 310,515,334 ds
January 1st to June 20th Shipments - Yellow and Brown - Pour May 30th June 6th 1,374,955 1,511,343 1,435,945 Total Four Week's Period 6,494,265 January 1st to June 20th Total Shipments - Pounds May 30th 20,074,112 16,561,939 13th 13th 1200,736 17,052,014 Total Four Week's Period 71,888,801	310,515,334 ds 1,765,255
Shipments - Yellow and Brown - Pour May 30th June 6th 1,374,955 1,611,343 1,435,945 Total Four Week's Period 5,494,265 January 1st to June 20th 39,841,527 Total Shipments - Pounds May 30th June 6th 16,561,939 18,200,736 17,052,014 Total Four Week's Period 71,888,801	ds 1,765,255
May 30th June 6th 1,374,955 1,611,343 1,435,945 Total Four Week's Period 6,494,265 January 1st to June 20th 39,841,527 Total Shipments - Pounds May 30th June 6th 16,561,939 18,200,736 17,052,014 Total Four Week's Period 71,888,801	1,765,255
May 30th June 6th 1,374,955 1,611,343 1,435,945 Total Four Week's Period 6,494,265 January 1st to June 20th 39,841,527 Total Shipments - Pounds May 30th June 6th 16,561,939 13th 13th 18,200,736 17,052,014 Total Four Week's Period 71,888,801	1,765,255
June 6th 1,374,955 1,611,343 1,435,945 Total Four Week's Period 5,494,265 January 1st to June 20th 70 tal Shipments — Pounds 20,074,112 16,561,939 18,200,736 17,052,014 Total Four Week's Period 71,888,801	1,765,255
June 6th 1,374,955 1,611,343 1,435,945 Total Four Week's Period 6,494,265 January 1st to June 20th 39,841,527 Total Shipments - Pounds May 30th June 6th 16,561,939 18,200,736 17,052,014 Total Four Week's Period 71,888,801	1 671 1100
" 13th " 20th 1,611,343 1,435,945 Total Four Week's Period 6,494,265 January 1st to June 20th 39,841,527 Total Shipments - Pounds May 30th 20,074,112 16,561,939 18,200,736 17,052,014 Total Four Week's Period 71,888,801	1,631,408
Total Four Week's Period 6,494,265 January 1st to June 20th 39,841,527 Total Shipments - Pounds May 30th 20,074,112 16,561,939 18,200,736 17,052,014 Total Four Week's Period 71,888,801	1,747,825
January 1st to June 20th Total Shipments - Pounds May 30th June 6th 16,561,939 13th 200,736 17,052,014 Total Four Week's Period 71,888,801	1,852,220
Total Shipments - Pounds May 30th June 6th 16,561,939 13th 18,200,736 17,052,014 Total Four Week's Period 71,888,801	6,996,708
May 30th June 6th 16,561,939 13th 20th 17,052,014 Total Four Week's Period 71,888,801	40,004,788
June 6th 16,561,939 1 13th 18,200,736 17,052,014 Total Four Week's Period 71,888,801	
June 6th 16,561,939 1 13th 18,200,736 17,052,014 Total Four Week's Period 71,888,801	
" 13th 18,200,736 17,052,014 Total Four Week's Period 71,888,801	16,877,845
7 20th 17,052,014 Total Four Week's Period 71,888,801	19,777,550
Total Four Week's Period 71,888,801	19,793,453 18,969,617
	10,707,017
January 1st to June 20th 370,522,619	75 117 9 1165
	75,418,465
Stock on Hand at End of Period - Por	350,520,122
poopus on agence as place of forton a tot	350,520,122
77,289,344	350,520,122




IMPORTS OF RAW AND REFINED SUGAR, JUNE, 1931. (Compiled by External Trade Branch)

RAW SUGAR

Same and a Millian as Town and ad	Annual to	W-1
Countries Whence Imported	Quantity Lb.	Value \$
British Guiana	12,294,500	248,418
British West Indies		- 0 0
Barbados	737,500	16,638
Jamaica	13,771,000	295,471
Trinidad	22,747,100	471,547
Other Br. West Indies	5,774,700	123,186
Total June, 1931	55,324,800	1,155,260
Total June, 1930	70.447,600	1,654,994
Six Months Ended June, 1931	x 362,628,200	x 8,417,579
Six Months Ended June, 1930	302,414,700	7,829,493
REF	INED SUGAR	
United Kingdom	200	16
Inited States	164,400	7.249
uba	1,689,700	36,693
zechoslavakia	760,000	19,000
Iong Kong	1,100	. 22
Total June, 1931	2,615,400	62,980
Total June, 1930	3,444,400	107,451
Six Months Ended June, 1931	5,136,900	146.744
Six Months Ended June, 1930	19,645,400	590,077
ngar above No. 16 D.S. in colour when recognized sugar refiner for refining		ond in Canada by
ritish East Africa	941,000	22,987
Total June, 1931	941.000	22,987
Total June, 1930	- 71 6)11 700	- 77): 1170
Six Months Ended June 1931 Six Months Ended June 1930	x 31,541,700 54, 75 1,800	x 714,438 1,592,744
COLA DUGGILLATION DULLISMON ATTENDED ATTENDED	74,181,000	1,770,144

x Revised Figures
In Imports for Month of May figures shown from British East Africa under Raw Sugar should have been placed under Sugar above No. 16 D.S. in colour.



EXPORTS OF CANADIAN REFINED SUGAR.

Countries of Destination of Canadian Refined Sugar exported during June, 1931 (Compiled by the External Trade Branch)

Countries of Destination	June	, 1931
Oominaton of Donaticator	Quantity	Value
	Lb.	\$
Bermuda	1,000	46
British Guiana	9,900	487
British Honduras	104,100	4,650
British West Indies -		
Barbados	900	47
Jamaica	2,000	102
Trinidad	8,700	556
Other Br. West Indies	81,900	3,917
Newfoundland	1,126,300	55,150
St. Pierre	10,300	520
Total June, 1931	1,345,100	65,475
Total June, 1930	2,166,600	98,281
Six Months Ended June, 1931	5,934,600	289,887
Six Months Ended June, 1930	11,026,700	492,518



William Com

308,811,2

T, £1

THE REPORT OF THE PARTY OF THE