# DEPARTMENT OF TRADE AND COMMERCE DOMINION BUREAU OF STATISTICS

AGRICULTURAL BRANCH

Vol. 12

No. 2

C. /

### CANADIAN SUGAR STATISTICS


for the four weeks period ended

FEBRUARY 27, 1932

Published by Authority of the Hon. H. H. Stevens, M.P., Minister of Trade and Commerce

OTTAWA

1932



## DEPARTMENT OF TRADE AND COMMERCE DOMINION BUREAU OF STATISTICS AGRICULTURAL BRANCH OTTAWA

(Issued March 15th, 1932)


Dominion Statistician; Chief, Agricultural Branch;

R. H. Coats, B.A., F.S.S.(Hon.), F.R.S.C. T. W. Grindley, Ph. D.

### SUGAR REPORT FOR FOUR WEEK'S PERIOD ENDED FEBRUARY 27th, 1932.


#### RAW SUGAR

Week ended	1932	1931
Stock on Har	d at Beginning of Period - Po	ounds
February 6th	102,649,978 98,300,449 94,302,159 90,754,740	115,725,909 126,905,425 121,645,519 105,425,246
January 1st.	98,423,253	108,269,371
	Receipts - Pounds	
February 6th 13th 20th	1,568,091)	16,199,556 241,538
" 27th	7,070,561)	2,239,297
Potal Four Week's Period	8,638,652	18,680,391
January 1st. to February 27th.	40,837,891	53,186,517
Mel	tings and Shipments - Pounds	
February 6th 13th 20th 27th	5,021,620 4,894,290 6,919,747 10,618,573	5,020,040 5,501,444 16,220,273 16,188,527
Total Four Week's Period	27,454,330	42,930,284
January 1st. to February 27th.	55,426,844	69,979,872
Stock o	on Hand at End of Period - Pou	inds
	83,834,300	91,476,016



# REFINED SUGAR (Cane and Beet)

Week ended	1.932	1931
Stock on H	and at Beginning of Period	- Pounds
February 6th	155,110,491	111,178,042
" 13th	148,585,873	104,883,263
" 20th	140,034,282	97,697,338
" 27th	132,762,170	98,910,170
January 1st	174,985,080	136,259,989
Manufa	ctured - Granulated - Pound	8
February 6th	4,051,876	5,292,144 4,943,344
" 13th	4,147,177	4,943,344
" 20th " 27th	4,676,184 9,764,657	13,208,328
C   011		
Total Four Week's Period	22,639,894	35, 379, 515
January 1st. to February 27th.	46,851,343	59,022,887
Manufactur	ed - Yellow and Brown - Pou	nds
February 6th	570,091	813,714
" 13th	705,312	568,964
" 20th	917,500	719,700
C   011	847,834	2,926,150
Potal Four Week's Period	3,040,737	5,028,528
January 1st. to February 27th.	6,720,577	8,568,983
Total	i Manufactured - Pounds	
February 6th	4,621,967	6,105,858
1 3th	4,852,489	5,512,308
" 20th	5,593,684	13,928,028
- VII	10,612,491	14,861,849
otal Four Week's Period	25,680.631	40,408,043
fanuary 1st. to February 27th.	53,571,920	67,591,870
Total Don	mestic Shirments - ounds	
February 6th	11,118,285	12,284,704
13th	13,163,855	12,533,353
" 20th " 27th	12,855,586	12,626,413
C   UII	12,083,411	14,716,351
otal Four Week's Period	49,221,137 96,491.246	52,160,821
anuary 1st. to February 27th.	06 1107 2116	103,756,281



Week ended	i 9 3 2	1931
Shipme	ents - Granulated - Po	unds
February 6th	9,588,584 11,827,876 11,357,641 10,917,225	10,996,966 11,023,535 11,177,708 13,017,764
Total Four Week's Period	43,691,326	46,215,976
January 1st. to February 27th.	86.129.856	93,082,514
Shipment	s - Yellow and Brown	- Pounds
February 6th 13th 20th 27th	1,558,001 1,576,204 1,508,155 1,412,991	1,403,671 1,674,698 1,537,488 1,868,662
rotal Four Week's Perio	6,055,351	6,484,519
January 1st. to February 27th.	11,382,699	11,883,752
	otal Shipments - Poun	de
February 6th 1 13th 20th 27th	11,146,585 13,404,080 12,865,796 12,330,216	12,400,637 12,698,233 12,715,196 14,886,426
Total Four Week's Period	49,746,677	52,700,492
January 1st. to February 27th.	97,512,555	104,966,266
Stock di	h Hand at End of Perio	d - Pounds
	131,044,445	98,885,593

Full: 5-5" The French Control of the Control of 1100 des s. Jaton 

#### EXPORTS OF CANADIAN REFINED SUGAR.

Countries of Destination of Canadian Refined Sugar exported during February, 1932.

(Compiled by the External Trade Branch)

Countries of Destination	February, 1932.	
	Quantity Lb.	Value \$
Bermuda	1,300	87
British Guiana	3,100	160
British Honduras	44,300	2,124
British West Indies		
Barbados	2,300	149
Jamaica	5,000	265
Trinidad	4,100	264
Other British West Indies	22,200	1,087
Newfoundland	312,700	15,371
St. Pierre	20,400	1,036
Total February, 1932 Total February, 1931 Two Months ended February, 1932 Two Months ended February, 1931	415,400 529,900 908,900 1,482,600	20.543 26.092 44,985 73.895

Note - Import figures for February not yet received.



#