

## DEPARTMENT OF TRADE AND COMMERCE

DOMINION BUREAU OF STATISTICS

AGRICULTURAL BRANCH

Vol. 12

No. 3

## CANADIAN SUGAR STATISTICS


for the four weeks period ended

MARCH 26, 1932

Published by Authority of the Hon. H. H. Stevens, M.P., Minister of Trade and Commerce

OTTAWA

1932





# DEPARTMENT OF TRADE AND COMMERCE DOMINION BUREAU OF STATISTICS AGRICULTURAL BRANCH OTTAVIA

## (Issued April 7th, 1932)

Dominion Statistician: R. H. Coats, B.A., F.S.S.(Hon.), F.R.S.C. Chief, Agricultural Branch: F. W. Grindley, Ph.D.


# SUGAR REPORT FOR FOUR WEEK'S PERIOD ENDED MARCH 26th, 1952.

#### RAW SUGAR

Week ended	1 9 3 2	1931
Stock on	Hand at Beginning of Per	iod - Pounds
March 5th	83,834,300 75,417,416 62,493,188 63,038,931	91,476,016 80,802,420 74,102,902 78,444,924
January 1st.	98,423,253	108,269,371
	Receipts - Pounds	
March 5th	( (7,428,424) ( (29,351,431)	( (14,787,755) 17,198,998 2,288,736
Total Four Week's Period	36,779,855	34,275,489
January 1st. to March 26th.	77,617,746	87,462,006
Me	eltings and Shipments - Po	unds
March 5th	13,599,711 15,169,825 15,551,688 8,590,820	14,108,621 18,052,248 12,856,976 9,478,687
Total Four Week's Period	52,912,044	54,496,532
January 1st. to March 26th.	108,338,833	124,476,404

67,702,111

71,254,973




REFINE	ED St	JGAR	
(Cane	and	Beet	)

	(Vans and Deed)	The Control of the Co
Week ended	1932	5 9 3 1
	Stock at Beginning of Period -	Pounds
March 5th	1 31,044,445	98,885,593
" 12th	130,201,445	99.342.939
" 19th	128,658,532	102,323,540 102,953,044
" 26th	130,835,055	the state of the s
January 1st.	174,985.080	1.36,259,939
	Manufactured - Granulated - P	ounds
March 5th	11,299.243	11,327,546
" 12th	12,429,960 12,548,434	14,448,847
" 19th " 26th	12,548,434 3,054,439	12,421,90 <sup>1</sup> 9,305,723
Total Four Week's Period	44,332,126	47,504,020
		and the second of an extension of the second
January 1st; to March 26th.	91,183,469	106,526,907
	Manufactured - Yellow and Brown -	Pounds
March 5th	920,399	2,148,080
" 12th	1,986,230	2,260,761
" 19th	3,005,631	2,660,740
" 26th	1,631,900	1,014,951
Total Four Week's Period	7,544,160	8,084,535
January 1st. to March 26th.	14,264,737	16,653,518
	Total Manufactured - Pounds	
March 5th	12,219,642	13,475,626
" 12th	14,416,190	16,709,611.
" 19th	15,554,115	15,082,644
" 26th	9,686,339	10,320,674
Total Four Week's Period	51,876,286	55,588,555
January 1st. to March 26th.	105,448,206	123,180,425
	Total Domestic Shipments - Poun	ds
	-0.0701	12,326,794
March 5th	12,939,754	12,020,10
" 12th	12,939,754 15,857,421	14.043.400
" 12th " 19th	15,857,421 13,267,780	14.043.400
" 12th " 19th " 26th	15,857,421	14,043,400 14,293,353 16,977,362
" 12th " 19th	15,857,421 13,267,780	14.043.400

baine desi West - Miles Trans. Inval (75) - 125 (36) Points almos only lead 1 150 1 1 m 200,000,000 C11,350,000 C11,350,000 , ; ; ; ; .FAR Iceas of . . . I morre.

2 ...

Week ended	1932	1931
	Shipments - Granulated - Por	unds
March 5th	11,508,294 14,242,916 11,728,354 9,656,166	11,123,543 12,454,184 12,522,707 15,087,647
Total Four Week's Period	47,135,730	51,188,081
January 1st. to March 26th.	133,265,587	144,270,595
Shi	pments - Yellow and Brown - P	ounds
March 5th 12th 19th 26th	1,554,348 1,716,187 1,649,238 1,274,942	1,394,597 1,774,966 1,930,433 2,100,092
Total Four Week's Period	6,194,715	7,200,088
January 1st. to March 26th.	17,577,414	19,083,840
	Total Shipments - Pounds	
March 5th	13,062,642 15,959,103 13,377,592 10,931,108	12,518,140 14,229,150 14,453,140 17,187,739
Total Four Week's Period	53, 330, 445	58,388,169
January 1st. to March 26th.	150,843,000	163, 354, 435
St	ocks on Hand at End of Period	- Pounds
	129,590,286	96,085,979



# IMPORTS OF AW AND REFINED SUGAR, FEBRUARY, 1932.

(Compiled by the External Trade Branch)

## RAW SUGAR

Countries Whence Imported	Quantity Lo.	Value \$
Australia	3,613,500	98,055
British Guiana	6,779,200	120,590
British South Africa	1,910,000	35,639
British West Indies		
Barbados	¥3,300	966
Jamaica	145.500	3,163
Fi <b>ji</b>	11,877,300	192,632
Total February, 1932 Total February, 1931 Two Months ended February, 1932 Two Months ended February, 1931	24, 368, 700 43, 569, 500 36, 354, 400 66, 686, 300	451,045 1,081,315 666,073 1,624,752
REFINED	SUGAR	The Marketing the Artifally (Marketing place also former below,
United States	269,300	11.641
Total February, 1932 Total February, 1931 Two Months ended February, 1932 Two Months ended February, 1931	269,300 265,900 370,600 640,300	11,641 12,567 16,744 23,701
Sugar above No. 16 D.S. in colour when imported recognized sugar refiner for refining purposes or	or purchased in bond	in Canada by a
British Africa	4.053,800	91,876
Total February, 1932 Total February, 1931 Two Months ended February, 1932	4,053,800 4,053,800	91,876 91,876

Imports and Export Figures for March not yet received.



427

5.00