Published by Authority of the Hon. R. B. HANSON, K.C., M.P. Minister - Trade and Commerce

DOMINION BUREAU OF STATISTICS AGRICULTURAL BRANCH OTTAWA

(Issued April 4, 1935)

Dominion Statistician: Chief, Agricultural Branch: R. H. Coats, LL.D., F.R.S.C., F.S.S.(Hon.) T. W. Grindley, Ph.D.

Vol. 15. No. 3.

THE BULYE


Sugar Report for the Four Weeks ending March 23, 1935.

73		TIT	m	77	0		30
R	A	- 54	S	U	(T	A	K

	RAW SUGAR	
Week ending	1935	1934
Stoc	k on Hand at Beginning of Period - Pound	da
l'arch 2 " 9 " 16 " 23	141,711,594 140,323,964 137,147,621 148,572,205	103,159,894 104,889,034 100,623,347 98,471,027
January 1	132,212,459	84,382,864
	Receipts - Pounds	
March 2 " 9 " 16 " 23	5,605,066) 29,942,233)	6,734,400 968,469 3,011,056
Total, Four Weeks January 1 to March 23	35,547,299 82,813,553	10,713,925 66,181,778
	Meltings and Shipments - Pounds	
l'arch 2 " 9 " 16 " 23	5,261,176 4,907,863 5,947,416 10,903,975	5,005,260 5,234,156 5,163,376 7,081,217
Total, Four Weeks January 1 to March 23	27,020,430 64,737,549	22,484,009 59,174,832
S	tock on Hand at End of Period - Pounds.	


150,238,463

91,389,810




REFINED SUGAR (Cane and Beet)

Week ending	1935	1934
Stock on	Hand at Beginning of Period	- Pounds
farch 2	129,022,743	161,406,351
" 16	122,732,971	155,212,300
	114,09,045	148,065,702
" 23	107,040,831	141,596,979
anuary 1	173,253,485	214,486,061
Mar	nufactured - Granulated - Po	unds
farch 2	4,335,305	4,376,871
" 16	4,180,508	4,246,689
	4,833,775	4,386,059
" 23	7,744,099	5,397,286
Cotal, Four Weeks	21,093,687	18,406,905
January 1 to March 23	21,093,687 69,270,637	56,221,534
Manuf:	actured - Yellow and Brown -	Pounds
farch 2	868,017	736,974
" 9	638,440	1,000,783
	912,911	507,191
" 23	852,125	70%, 320
Fotal, Four Weeks	3,321,493	2,953,250
January 1 to March 23	10,624,655	7,640,726
	Total Manufactured - Pounds	
farch 2	5,203,322	5,113,845
	4,868,948	5,247,472
" 16	5,746,686	4.893.250
" 23	8,596,224	6,105,588
Fotal, Four Weeks	24,415,180	21,360.155
January 1 to March 23	79,895,292	21,360,155 63,862,260
To	tal Domestic Shipments - Pou	nds
Sarch 2	11,389,691	11,259,136
" 9	13,471,449	12,035,895
" 16	12,702,663	11,263,188
" 23	10,194,011	11,263,188
Total, Four Weeks	47,757,814	46,246,245
TOTAL . TOUT WEEKS	147,044,650	40,240,247



Week ending	1935	19	3 4
St	nipments - Granulated - Pound	<u>ds</u>	
March 2	9,828,887	9,797	.912
" 16	11,642,962	10,728	.605
	10,831,608	9,804	
" 23	8,793,981	10,398	
Total, Four Weeks	41,097,438	40,730	,273
January 1 to March 23	128,574,469	124,436	
Shipm	ments - Yellow and Brown - Po	ounds	
March 2	1,665,007	1,509	.984
	1,870,412	1,665	
" 9	1,963,292	1,557	
" 23	1,537,310	1,455	
Total, Four Weeks	7,036,021	6,187	070
January 1 to March 23	19,314,078	18,063	,710
	Total Shipments - Pounds		
March 0			906
March 2	11,493,894	11,307	
" 16	13,513,374	12,394	073
" 23	12,794,900 10,331,291	11,361	
	109//25/2		,,,,,,,,
Total, Four Weeks January 1 to March 23	48,133,459 147,888,547	46,918 142,500	
Stock	on Hand at End of Period -	Pounds	
	x 105,374,248	135,848	3,261
x Includes sugar purchased or	c added to stock.		
	BY COUNTRIES OF DESTINATION, led by External Trade Branch		
			3075
Countries of Destination		Febru	lary, 1935
		Quantity Lb.	Value
British Guiana		900	43
British Honduras		200	16
British West Indies			
Trinidad		4,500	249
Other British West Indies		55,700	2,391
Newfoundland		155,300	6,831
Total, February 1935		216,600	9,580
Total, February 1934		537,600	25,651
Two Months ending February	1935	437,900	19,440
Two Months ending February		1,172,000	56,026



IMPORTS OF RAW AND REFINED SUGAR, FEBRUARY, 1935. (Compiled by External Trade Branch)

RAW SUGAR.

Countries Whence Imported	February, 1935		
	Quantity Lb.	Value	
Australia British Guiana	1,744,000 8, 39 2,000	26,360 144,811	
British West Indies Jamaica Fiji	72,400 1,038,300	1,315	
Total, February 1935 Total, February 1934 Two Months ending February 1935 Two Months ending February 1934	11,246,700 19,922,700 20,753,700 30,674,500	189,537 352,116 354,650 537,651	
Sugar above No. 16 D.S. in colour when imporecognized sugar refiner for refining purpor		1 Canada by a	
		414 29 216,953	
recognized sugar refiner for refining purpos Australia Other British West Indies	27,300 1,500	414	
recognized sugar refiner for refining purpose Australia Other British West Indies Fiji Total, February 1935 Total, February 1934 Two Months ending February 1935	27,300 1,500 13,033,500 13,062,300 698,300 27,816,300 10,985,000	414 29 216,953 217,396 12,458 445,407	
Total, February 1935 Total, February 1934 Two Months ending February 1934 Two Months ending February 1934	27,300 1,500 13,033,500 13,062,300 698,300 27,816,300 10,985,000	414 29 216,953 217,396 12,458 445,407	

