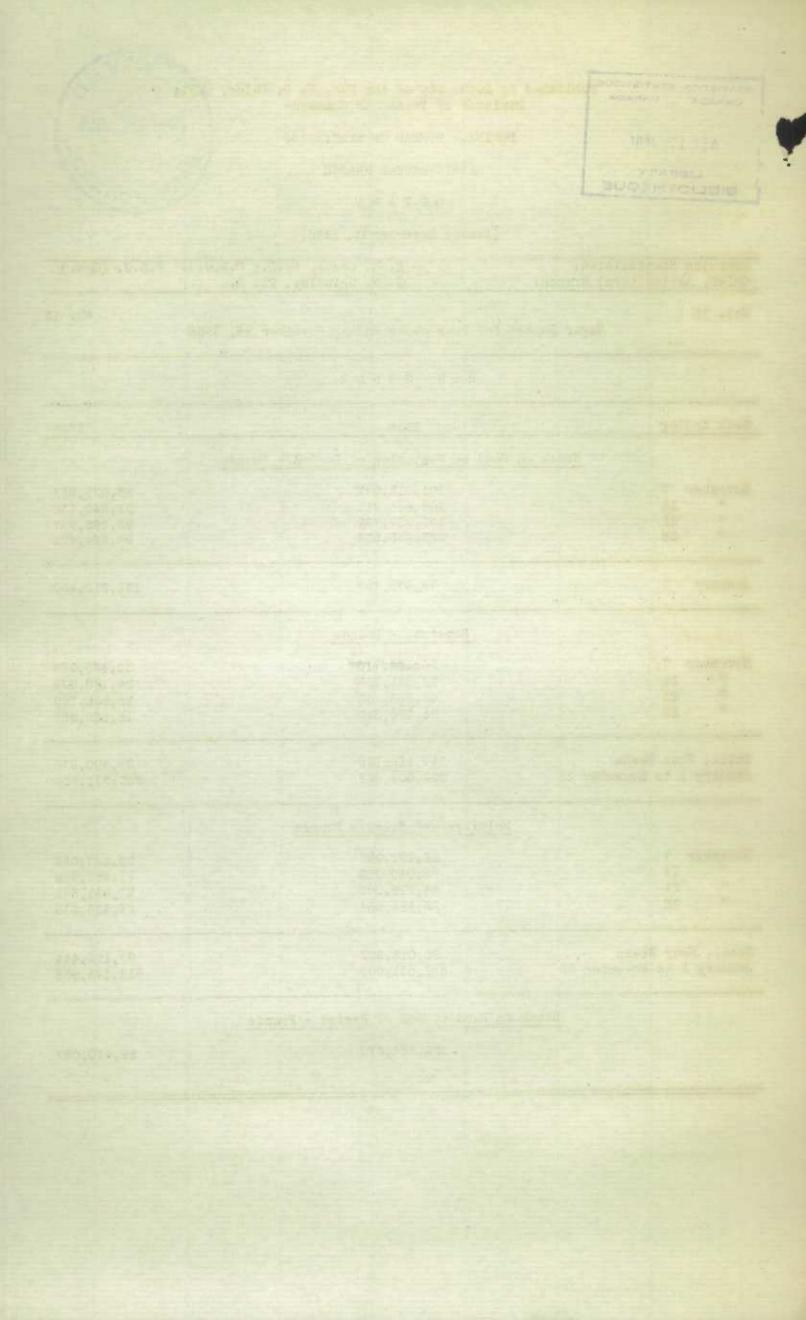
32.013		
32.013 c.2		ELVA
	ed by Authority of the Hon. W. D. Eule	r, M.P., 60
	Minister of Trade and Commerce	DEC 21 1936
A & 2 17 1097	DOMINION BUREAU OF STATISTICS	DEC SI 1930
BIBLIOTHEOUE	AGRICULTURAL BRANCH	The server
BIBLIOTTIC	OTTAWA	C of CA
	(Issued December 19, 1936)	
Dominion Statistician: Chief, Agricultural Branch		R.S.C.; F.S.S. (Hon.)
Vol. 16 Sugar Rej	port for Four weeks Ending November 28	No. 12 1936
	RAW SUGAR	
Week Ending	1936	1935
Stock	on Hand at Beginning of Period - Poun	ds
November 7	101,012,097	85,021,553
" <u>14</u> " 23	102,406,810	91,860,438
" 21 " 28	101,927,792 123,635,524	98,263,997 98,968,424
January 1	79,673,457	132,212,459
	Receipts - Pounds	
November 7	26,566,710	30,475,969
" 14	22,561,235	24,190,928
" 21	46,385,740	28,555,799
" 28	23,654,510	15,268,282
Total, Four Weeks	119,168,195	98,490,978
January 1 to November 28	924,002,922	767,371,554
	Meltings and Sales - Pounds	
November 7	25,171,997	23,637,084
" <u>14</u> " 21	23,040,253	17,787,369
" 21 " 28	24,678,008 25,125,564	27,851,372
20	20,120,004	27,826,619
Total, Four Weeks January 1 to November 28	98,015,822 881,511,909	97,102,444 813,173,926
St	ock on Hand at End of Period - Pounds	
	122,164,470	86,410,087




REFINED SUGAR

... 2 ...

(Cane and Beet)

Week Ending	1936	1935
Stock on H	and at Beginning of Period - Pou	unds
November 7	159,032,029	108,403,328
" 14	177,514,076	120,629,540
" 21	196,188,230	128,468,557
u 28	214,776,021	144,586,254
January 1	189,288,716	173,253,485
Manufa	ctured - Granulated - Pounds	
November 7	36,312,677	31,095,446
November 7 " 14	34,383,072	25,557,42]
" 21	33,524,597	31,911,235
11 28	34,674,572	34,051,975
Total, Four weeks	138,894,918	122,616,075
January 1 to November 28	847,150,036	789,166,492
Manufactu	ared - Yellow and Brown - Pounds	
November 7	4,238,870	4,333,150
" 14	3,785,052	3,278,18
" 21	4,856,779	3,888,93
" 28	5,707,491	3,323,195
Total, Four Weeks	18,588,192	14,823,45
January 1 to November 28	112,777,798	. 102,779,241
	Total manufactured - Pounds	
November 7	40,551,547	35,428,596
" 14	38,168,124	28,835,602
" 21 " 28	38,381,376 40,382,063	35,800,160 37,375,170
	250 400 220	
Total, Four Weeks January 1 to November 28	157,483,110 959,927,834	137,439,534 891,945,739
To	tal Domestic Sales - Pounds	
November 7	21,980,167	22,900,550
" 14	19,445,215	20,696,930
	19,764,719	19,570,69
61		
" 28	21,115,904	24,001,40
64	21,115,904 82,306,005	24,587,45




Week ending 1936	3	1935
Sales - Granuls	ated - Pounds	
November 7 18,194,	650	19,222,62
" 14 16,634,		18,109,55
" 21 16,087,		15,920,77
" 28 16,511,	012	20,163,86
Total, Four Weeks67,427,January 1 to November 28806,349,		73,416,81 804,574,61
dalidary i co novomoci zo		
Sales - Yellow an	d Brown - Pounds	
November 7 3,874,		3,979,75
" 14 2,859,		2,887,03
" 21 3,763,		3,761,69
" 28 4,611,	337	4,575,87
Total, Four Weeks 15,109,		15,204,36
January 1 to November 28 110,869,	636	103,541,50
Total Sales	- Pounds	
November 7 22,069,	500	23,202,38
" 14 19,493,		20,996,58
" 21 1.9,850,		19,682,46
" 28 21,122,	349	24,739,73
Total, Four Weeks82,536,January 1 to November 28917,219,		88,621,17 908,116,12
Stock on Hand at End	of Period - Pounds	
-234 035	735	-157 221 68
x234,035,	735	x157,221,68
		x157,221,68
	S OF DESTINATION, NO	
xIncludes sugar purchased or added to stock. EXPORTS OF REFINED SUGAR BY COUNTRIE	S OF DESTINATION, NO	
xIncludes sugar purchased or added to stock. EXPORTS OF REFINED SUGAR BY COUNTRIE (Compiled by Extern	CS OF DESTINATION, NOV al Trade Branch)	<u>ZEMBER, 1936.</u> November, 1936
xIncludes sugar purchased or added to stock. EXPORTS OF REFINED SUGAR BY COUNTRIE (Compiled by Extern	S OF DESTINATION, NO	7EMBER, 1936.
xIncludes sugar purchased or added to stock. EXPORTS OF REFINED SUGAR BY COUNTRIE (Compiled by Extern Countries	CS OF DESTINATION, NOV al Trade Branch) Quantity Lb.	TEMBER, 1936. November, 1936 Value
xIncludes sugar purchased or added to stock. EXPORTS OF REFINED SUGAR BY COUNTRIE (Compiled by Extern countries ermuda	S OF DESTINATION, NOV al Trade Branch) Quantity Lb. 1,500	TEMBER, 1936. November, 1936 Value \$ 74
xIncludes sugar purchased or added to stock. EXPORTS OF REFINED SUGAR BY COUNTRIE (Compiled by Extern countries ermuda ritish Guiana	S OF DESTINATION, NOV al Trade Branch) Quantity Lb. 1,500 3,800	ZEMBER, 1936. November, 1936 Value \$ 74 154
xIncludes sugar purchased or added to stock. EXPORTS OF REFINED SUGAR BY COUNTRIE (Compiled by Extern Countries countries ermuda ritish Guiana pritish Honduras	S OF DESTINATION, NOV al Trade Branch) Quantity Lb. 1,500	TEMBER, 1936. November, 1936 Value \$ 74
xIncludes sugar purchased or added to stock. EXPORTS OF REFINED SUGAR BY COUNTRIE (Compiled by Extern Countries countries ermuda ritish Guiana pritish Honduras	Quantity Lb. 1,500 1,500 1,500	ZEMBER, 1936. November, 1936 Value * 74 154 76
xIncludes sugar purchased or added to stock. EXPORTS OF REFINED SUGAR BY COUNTRIE (Compiled by Extern countries ermuda ritish Guiana ritish Honduras ritish West Indies	S OF DESTINATION, NOV al Trade Branch) Quantity Lb. 1,500 3,800	ZEMBER, 1936. November, 1936 Value * 74 154 76 81
xIncludes sugar purchased or added to stock. EXPORTS OF REFINED SUGAR BY COUNTRIE (Compiled by Extern countries countries ermuda ritish Guiana ritish Honduras ritish West Indies Barbados Trinidad Other British West Indies	CS OF DESTINATION, NOV al Trade Branch) Quantity Lb. 1,500 3,800 1,500 1,600	ZEMBER, 1936. November, 1936 Value * 74 154 76
xIncludes sugar purchased or added to stock. EXPORTS OF REFINED SUGAR BY COUNTRIE (Compiled by Extern countries countries countries substance ritish Guiana ritish Honduras ritish West Indies Barbados Trinidad Other British West Indies Kewfoundland	CS OF DESTINATION, NOV al Trade Branch) Quantity Lb. 1,500 3,800 1,500 1,600 40,100 18,500 189,200	ZEMBER, 1936. November, 1936 Value \$ 74 154 76 81 1,940
xIncludes sugar purchased or added to stock. EXPORTS OF REFINED SUGAR BY COUNTRIE (Compiled by Extern Countries Countries Fritish Guiana Fritish Honduras Fitish West Indies Barbados Trinidad Other British West Indies Fewfoundland t. Pierre	CS OF DESTINATION, NOV al Trade Branch) Quantity Lb. 1,500 3,800 1,500 1,600 40,100 18,500 189,200 100	ZEMBER, 1936. November, 1936 Value * 74 154 76 81 1,940 732 7,368 5
xIncludes sugar purchased or added to stock. EXPORTS OF REFINED SUGAR BY COUNTRIE (Compiled by Extern Countries Countries Fritish Guiana pritish Honduras pritish Honduras pritish West Indies Barbados Trinidad Other British West Indies Kewfoundland t. Pierre nited States	Continue of the second	ZEMBER, 1936. November, 1936 Value * 74 154 76 81 1,940 732 7,368 5 10
xIncludes sugar purchased or added to stock. EXPORTS OF REFINED SUGAR BY COUNTRIE (Compiled by Extern Countries Countries Countries Permuda Pritish Guiana Pritish Honduras Pritish Honduras Pritish West Indies Barbados Trinidad Other British West Indies Newfoundland M. Pierre Prited States Total, Novembor, 1936	Continuation (2007) Continue (2007) Co	ZEMBER, 1936. November, 1936 Value * 74 154 76 81 1,940 732 7,368 5 10 10,440
xIncludes sugar purchased or added to stock. EXPORTS OF REFINED SUGAR BY COUNTRIE (Compiled by Extern Countries Countries Permuda Pritish Guiana Pritish Honduras Pritish West Indies Barbados Trinidad Other British West Indies Newfoundland St. Pierre United States	Continue of the second	ZEMBER, 1936. November, 1936 Value * 74 154 76 81 1,940 732 7,368 5 10

- 3 -

•

-



IMPORTS OF RAW AND REFINED SUGAR, OCTOBER, 1936 (Compiled by External Trade Branch)

Countries Whence Imported

October, 1936

	Quantity	Value
	Lb.	\$
ustralia	7,966,000	128,841
ritish Guiana	30,013,400	442,257
ritish South Africa	4,935,000	80,006
ritish West Indies		
Barbados	322,900	5,313
Jamaica	20,065,900	318,615
iji	264,000	4,740
eru	184,800	1,600
Matal Ostaban 2076	67 752 000	981,372
Total, October 1936	63,752,000	
Total, October 1935	49,031,200	812,642
Ten Months ending October, 1936 Ten Months ending October, 1935	560,432,100 448,878,200	9,521,200 7,733,133

Sugar above No. 16 D.S. in colour when imported or purchased in bond in Canada by a recognized sugar refiner for refining purposes only.

Tariff No.	0. 135 b.		
Australia	21,414,400	342,098	
British East Africa	18,815,800	347,578	
British South Africa	945,000	15,323	
British Guiana	75,000	1,310	
British West Indies			
Barbados	2,688,000	40,685	
Jamaica	1,808,000	29,719	
Trinidad	1,245,000	20,281	
F1j1	8,269,500	134,695	
Total, October 1936	55,260,700	931,689	
Total, October 1935	39,651,000	679,831	
Ten Months ending October, 1936	286,667,800	4,883,745	
Ten Months ending October, 1935	264,775,400	4,394,187	

REFINED SUGAR -	Tariff No. 134.		
Newfoundland	100	4	
United Kingdom	1,200	58	
United States	750,000	34,869	
Total, October 1936 Total, October 1935 Ten Months ending October, 1936 Ten Months ending October, 1935	751,300 384,400 4,148,400 3,861,100	34,931 18,290 194,722 181,113	

