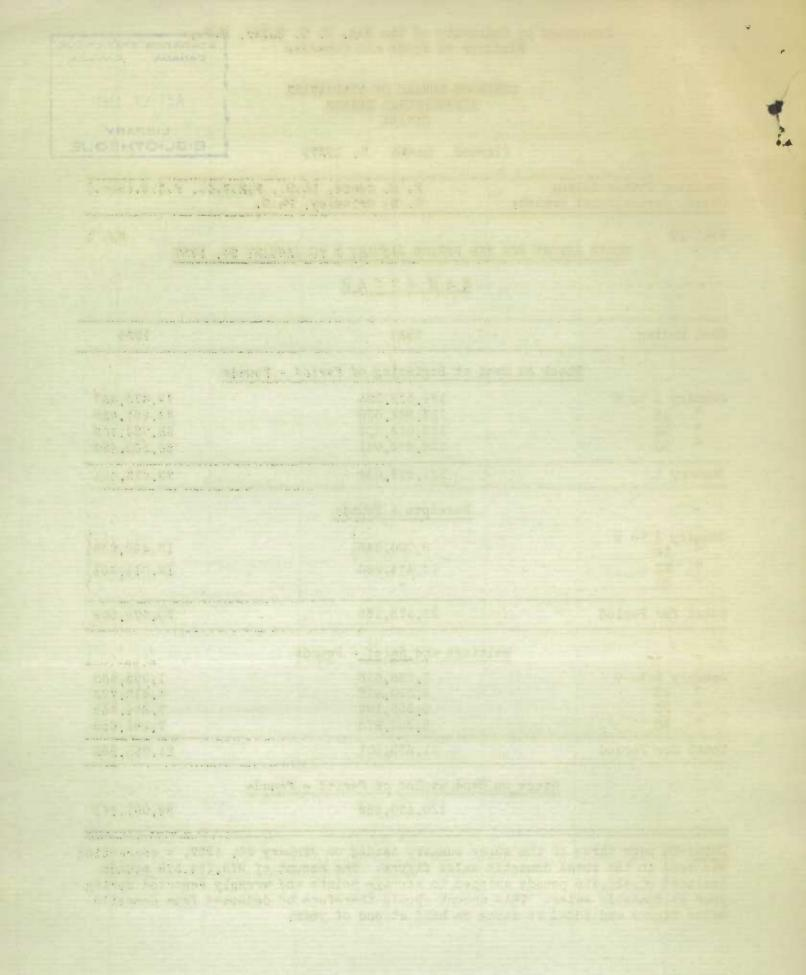
2-013	ed by Authority of the Hon. W. D. Euler Minister of Trade and Commerce	STATISTICS STATISTIC CANADA CANAD
C.D	DOMINION BUREAU OF STATISTICS AGRICULTURAL BRANCH OTTAWA	A:8 17 1987
A. 31	(Issued March 2, 1937)	BIBLIOTHÈQU
Dominion Statistician	R. H. Coats, LL.D., F.	R.S.C., F.S.S.(Hon.)
Chief, Agricultural B		
Vol. 17 SUGAR REP	ORT FOR THE PERIOD JANUARY 2 TO JANUARY	No. 1 (30, 1937
	RAW SUGAR	
Week Ending	1937	1936
Sto	ck on Hand at Beginning of Period - Pou	mds
January 2 to 9	124,679,034	79,673,457
" 16	123,942,636	83,251,639
" 23	123,053,853	85,732,705
" 30	134,872,941	86,550,420
January 1	124,679,034	79,673,457
	Receipts - Pounds	Service States
January 2 to 9	9,000,849)	12,468,236)
10	/	,
" 23 " 30	17,474,286	18,011,353)
Fotal for Period	26,475,135	30,479,589
	Meltings and Sales - Pounds	
January 2 to 9	5,235,618	1,993,280
" 16	5,390,412	4,415,708
" 23	5,655,198	7,364,638
" 30	5,392,273	7,281,659
Total for Period	21,673,501	21,055,285
	Stock on Hand at End of Period - Pounds	Consulation of the
	129,480,668	89,097,761

Note:-On page three of the sugar summary issued on January 26, 1937, a correction was made in the total domestic sales figure. The amount of 978,754,578 pounds included 30,436,725 pounds shipped to storage points and wrongly reported during year as domestic sales. This amount should therefore be deducted from domestic sales figure and added to stock on hand at end of year.




-	2	-	

REFINED SUGAR

(Cane and Beet)

L.A.

Week ending	1937	1936
	Stock on Hand at Beginning of Period - Pounds	
January 2 to 9	x 294,507,247	189,288,716
" 16	280,226,276	187, 370, 781
" 23	263,165,545	182,611,165
" 30	250,235,952	177,764,733
January 1	x 294,507,247	189,288,716
	Manufactured - Granulated - Pounds	
January 2 to 9	4,095,048	4,076,010
" 16	4,584,669	5,274,945
" 23 " 30	4,653,657	5,837,217
" 30	4,361,479	6,221,3
Total for Period	17,694,853	21,409,531
	Manufactured - Yellow and Brown - Pounds	
January 2 to 9	1,030,849	339,138
" 16	1,368,958	709,356
" 23	938, 376	740,058
" 30	919,234	846,591
Total for Period	4,257,417	2,635,143
	Total Manufactured - Pounds	
January 2 to 9	5,125,897	4,415,148
" 16	5,953,627	5,984,301
" 23	5,592,033	6,577,275
и 30	5,280,713	7,067,950
Total for Period	21,952,270	24,044,674
	Total Domestic Sales - Pounds	
January 2 to 9	19,354,868	6,290,440
" 16	22,975,472	10,727,408
" 23	18,509,876	11, 396, 521
" 30	13,144,346	10,144,146
Total for Period	73,984,562	38,558,515



Week ending	1937	1936
	Sales - Granulated - Pounds	
January 2 to 9 " 16 " 23 " 30	16,547,193 20,293,798 16,209,086 11,298,826	5,549,989 9,303,080 9,841,726 8,890,082
Total for Period	64,348,903	33, 584, 877
	Sales - Yellow and Brown - Pounds	
January 2 to 9 " 16 " 23 " 30	2,859,675 2,720,560 2,312,540 1,908,799	783,094 1,440,837 1,582,233 1,283,335
Total for Period	9,801,574	5,089,501
	Total Sales - Pounds	
January 2 to 9 " 16 " 23 " 30	19,406,868 23,014,358 18,521,626 13,207,625	6,333,083 10,743,917 11,423,957 10,173,421
Total for Period	74,150,477	38,674,378

Stock on Hand at End of Period - Pounds

242,309,040

\$ 174,659,262

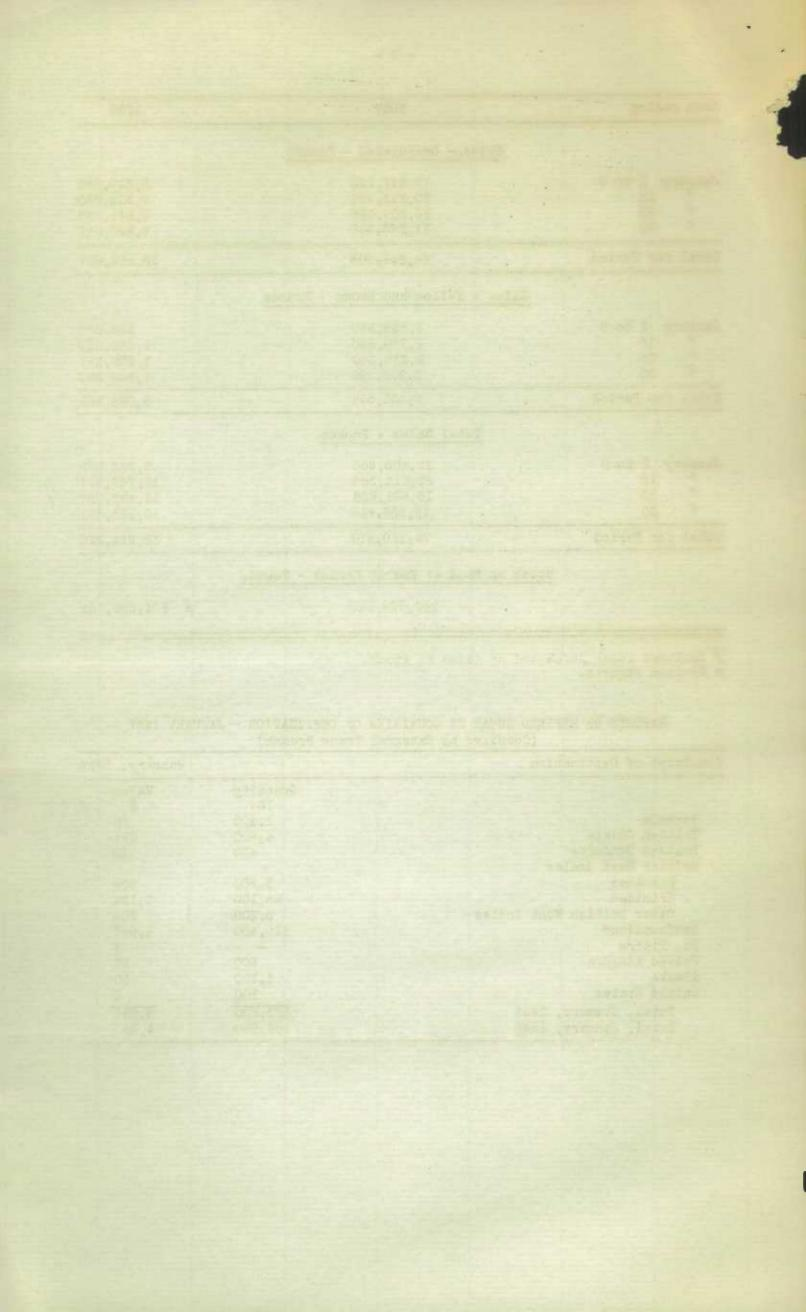
Includes sugar purchased or added to stock. x Revised figures.

-

.

EXPORTS	OF	REFINED	SUGAR	BY	COUNTRIES	OF	DEST INATION	-	JANUARY	1937
		(Co	mpiled	by	External	Tre	de Branch)			

Countries of Destination		January, 1937
	Quantity lb.	Value
Bermuda	1,400	70
British Guiana	4,900	211
British Honduras	400	22
British West Indies		
Barbados	5,500	308
Trinidad	25,100	1,134
Other British West Indies	5,200	203
Newfoundland	119,400	4,593
St. Pierre		3
United Kingdom	500	26
Alaska	1,100	60
United States	100	5
Total, January, 1937	163,600	6,635
Total, January, 1936	106,900	4,860



IMPORTS OF RAW AND REFINED SUGAR, JANUARY, 1937 (Compiled by External Trade Branch)

RAW SUGAR

Countries Whence Imported		January, 1936
	Quantity lb.	Value §
Australia British Guiana British West Indies	1,773,000 13,750,400	28,307 237,086
Barbados Jamaica	33,600 1,012,500	597 18,488
Total, January, 1937 Total, January, 1936	16,569,500 17,711,200	284,478 304,349

Sugar above No. 16 D.S. in colour when imported or purchased in bond in Canada by a recognized sugar refiner for refining purposes only.

Australia British Guiana	320,000 1,080,000	8,760 17,816
Fiji	7,545,000	125,921
Total, January, 1937	8,945,000	152,497
Total, January, 1936	11,051,000	181,689
REI United States	FINED SUGAR 311,500	15,037
Total, January, 1937 Total, January, 1936	311,500 343,200	15,037 14,871

