CANADA

100'6 MARIA 1925

CHEMICA REFERENCE STATES

DOMINION BUREAU OF STATISTICS INTERNAL TRADE BRANCH

Vol. 6

CANADIAN SUGAR STATISTICS


for the four weeks period ended

FEBRUARY 27, 1926

Published by Authority of the Hon. J. A. Robb, M. P., Acting Minister of Trade and Commerce.

OTTAWA


1926



DEPARTMENT OF TRADE AND COMMORCE DOMINION BUREAU OF STATISTICS Internal Trade Branch Ottawa.


(Issued March 16th, 1926)

Sugar Report for Four Week Period Ended February 27th, 1926.					
RAW	SUGAR				
eek Ended .	1926	1925			
Stock	at Beginning of Period	l - Pounde			
ebruary 6th ebruary 13th ebruary 20th ebruary 27th	58,657,032 47,847,764 48,399,477 47,545,276	19,179,249 16,329,636 21,042,091 24,768,978			
Sanuary 1st	46,305,389	29,449,950			
Receipts - Pounds					
February 6th February 13th February 20th February 27th	6,960,657 19,529,520 18,617,653 23,616,527	13,583,610 22,510,428 21,124,420 24,799,705			
Total Four Wask Period	68,724,357	82,018,163			
January 1st to February 27th	126,506,912	118,701,093			
Meltings and Shipments - Pounds					
February 6th February 13th February 20th February 27th	17,769,925 18,977,807 19,471,854 18,658,106	16,433,223 17,797,973 17,397,533 21,829,697			
Total Four Week Period	74,877,692	73,458,426			
anuary 1st to February 27th	120,308,604	120,412,057			
Stock	on Hand at End of Perio	ed - Pounds			
	52,503,697	27,738,986			




REFINED SUGAR

Week Ended	1926	1 9 2 5			
Stock on Hand at Beginning of Period -Pounds					
February 6th February 13th February 20th February 27th	94,751,182 98,915,812 93,258,024 98,268,890	86,913,611 86,516,306 84,970,814 82,116,909			
January 1st	100,928,478	76,982,331			
Manufactured - Granulated - Pounds					
February 6th February 13th February 20th February 27th	17,319,769 14,403,801 16,939,515 15,996,205	13,694,547 15,487,299 14,432,629 16,964,209			
Total Four Week Period	64,659,290	60,578,684			
January 1st to February 27t.	h 117,208,463	108,845,510			
Manufactured - Yellow & Brown - Pounds					
Fabruary 6th February 13th February 20th February 27th	2,217,904 2,487,465 2,503,930 2,135,960	2,202,068 2,541,828 2,008,342 3,020,250			
Total Four Week Period	9,345,259	9,772,488			
January 1st to February 27th	h 14,676,451	17,047,459			
To	Total Manufactured - Pounds				
February 6th February 13th February 20th February 27th	19,537,673 16,891,266 19,443,445 18,132,165	15,896,615 18,029,127 16,440,971 19,984,459			
Total Four Week Period	74,004,549	70,351,172			
January 1st to February 27t	h 131,884,914	125,892,969			
Total Domestic Shipments - Pounds					
February 6th February 13th February 20th February 27th	14,396,994 12,010,322 10,509,576 12,707,879	16,208,545 12,127,405 14,578,905 21,280,022			
Total Four Week Period	49,624,771	64,194,877			
January 1st to February 27t	h 96,778,727	109,305,198			



Week Ended	1926	1 9 2 5			
Tota	al Export Shipments	- Pounds			
February 6th February 13th	976,049 10,538,732	85,375 7,447,214 4,715,971			
February 20th February 27th	3,923,003 6,633,587	4,715,971 7,065,204			
Total Four Week Period	22,071,371	19,313,764			
January 1st to February 27		19,813,960			
Shi	pments - Granulated	- Pounds			
February 6th February 13th February 20th February 27th	13,249,958 20,223,804 12,109,352 17,057,731	14,707,983 17,517,329 16,661,598 25,039,114			
Total Four Week Period	62,640,845	73,926,024			
January 1st to February 27	th 117.593,097	112,886,895			
Shipm	ents - Yellow & Bro	vn - Pounds			
February 6th February 13th February 20th February 27th	2,123,085 2,325,250 2,323,227 2,283,735	1,585,937 2,057,290 2,633,278 3,306,112			
Total Four Week Period	9,055,297	9,582,617			
January lat to February 27	th \$8,160,706	16,232,263			
Total Shipments - Pounds					
February 6th February 13th February 20th February 27th	15,373,043 22,549,054 14,432,579 19,341,466	16,293,920 19,574,619 19,294,876 28,345,226			
Total Four Week Period	71,696,142	83,508,641			
January 1st to February 27	th 135,753,803	129, 119, 158			
Stock	on Hand at End of	Period - Pounds			
	97,059,589	73,756,142			

16-3-26. MS.



EXPORTS OF CANADIAN REFINED SUGAR

Countries of Destination of Canadian Refined Sugar Exported during February, 1926.

(Compiled by External Trade Branch)

Countries of Destination	February, 1926		
	Quantity Lbs.	Value \$	
To United Kingdom	10,158,400	592,918	
United States	-		
British Guiana	58,200	3,429	
British Honduras	141,800	9,373	
Bermuda	27,000	1,618	
British West Indies -			
Barbados	26,000	1,626	
Jamaica	30,500	1,897	
Trinidad and Tobago	76,000	4,616	
Other British Indies	135,300	8,404	
Dutch West Indies	300	20	
Alaska	100	11	
France	5,824,000	348,275	
Newfoundland	388,300	23,576	
Norway	44,320	26,503	
St. Pierre and Miquelon	4,500	288	
Uruguay	2,128,000	125,339	
Total - February, 1926	19,441,600	1,147,893	
Total - February, 1925	8,882,000	607,377	



S4,50 ,07

L. S. S. Lie