CANADA

DEPARTMENT OF TRADE AND COMMERCE DOMINION BUREAU OF STATISTICS INTERNAL TRADE BRANCH

Vol. 6

No. 3

MERTE OF THE LOCA

CANADIAN SUGAR STATISTICS


for the four weeks period ended

MARCH 27, 1926

Published by Authority of the Hon. J. A. Robb, M. P.,
Acting Minister of Trade and Commerce.

OTTAWA

1926



DEPARTMENT OF TRADE AND COMMERCE

DOMINION BUREAU OF STATISTICS - CANADA

INTERNAL TRADE BRANCH

OTTAWA


(Issued April 14th, 1926)

| Dominion Statigtician: | R. | Η. | Coats, B.A., F.S.S.(Hon), F.R.S.C. |
|-------------------------------|----|----|------------------------------------|
| Chief, Internal Trade Branch: | F. | J. | Horning, B.A., F.S.S. |
| | | | |

Sugar Report for Four Week Period Ended March 27th, 1926.

RAW SUGAR


| Week ended | 1 9 2 6 | 1925 |
|---------------------------|--------------------------------|-------------|
| | Stock at Beginning of Period - | Pounds |
| March 6th | 52,503,697 | 27,738,986 |
| March 13th | 52,503,697 49,123,865 | 28,239,881 |
| March 20th | 53,213,225 | 26,401,419 |
| March 27th | 46,215,412 | 29,580,321 |
| January 1st | 46, 305, 389 | 29,449,950 |
| | Receipts - Pounds | |
| March 6th | 15.984,620 | 21,484,152 |
| March 13th | 25, 340, 739 | 23,667.782 |
| March 20th | 12,199,502 | 24,918,808 |
| March 27th | 29,071,374 | 26,126,974 |
| Total Four Week Period | 82,596,235 | 96,197,716 |
| January 1st to March 27th | 209,103,147 | 214,898,809 |
| | Meltings and Shipments | - Pounds |
| March 6th | 19, 364, 452 | 20,987,257 |
| March 13th | 21,251,379 | 25,506,244 |
| March 20th | 19,197,315 | 21,739,906 |
| March 27th | 16,572,093 | 22,973,968 |
| Total Four Week Period | 76,385,239 | 91,203,375 |
| January 1st to March 27th | 196,693,843 | 211,615,432 |
| | Stock on Hand at End of Period | - Pounds |
| | 58,714,693 | 32,733,327 |



REFINED SUGAR

| Week ended | 1926 | 1925 | | |
|---|---|------------------------|--|--|
| | Stock on Hand at Beginn | ing of Period - Pounds | | |
| March 6th | 97,059,589 | 73,756,142 | | |
| March 13th | 102,839,310 | 73,077,091 | | |
| March 20th | 105,044,971 | 70,943,460 | | |
| March 27th | 105,134,298 | 70,860,944 | | |
| January 1st | 100,928,478 | 76,982,331 | | |
| | | | | |
| | Marufactured - Granulated - Founds | | | |
| March 6th | 16.241.094 | 17,799,556 | | |
| March 13th | 16,547,417 | 18,771,332 | | |
| March 20th | 15,847,661 | 18,961,542 | | |
| Merch 27th | 16,989,424 | 18,985,672 | | |
| Total Four Week Feriod | 65,626,496 | 74,518,102 | | |
| January 1st to March 27th | 182,874,059 | 183, 363, 612 | | |
| | Manufactured - Yellow & Br | cown - Founds | | |
| March 6th | 2,415,725 | 3,440,421 | | |
| March 13th | 2,548,940 | 3, 359, 216 | | |
| Merch 20th | 7,429,695 | 3,515,540 | | |
| Warch 27th | 3,833,393 | 3,718,909 | | |
| Total Four Week Feriod | 12,227,753 | 14,034,086 | | |
| January 1st to March 27th | 26,904,204 | 31,081,545 | | |
| | Total Manufactured - | - Pounds | | |
| | deaths estate contains and Alago in this way of 1000, death of compatibility and the designation on 10 a contains a company and | | | |
| March 6th | 18,657,719 | 21,239,977 | | |
| March 13th | 19,096,357 | 22,130,548 | | |
| March 20th March 27th | 19,277,356 20,822,817 | 22,477,082 22,704,581 | | |
| NOTE OF THE PARTY | 20,022,011 | in the g / U = g / C I | | |
| Total Four Week Period | 77.854,249 | 88,552,188 | | |
| January 1st to March 27th | 209,739,163 | 214,445,157 | | |
| | Total Demestic Shirments - Founds | | | |
| March 6th | 11,117,401 | 17,706,542 | | |
| Narch 13th | 11,920,056 | 13,853,204 | | |
| Merch 20th | 12,352,004 | 12,873,957 | | |
| March 27th | 11,591,233 | 12,517,994 | | |
| Potal Four Week Period | 46,980,694 | 56,951,697 | | |
| January 1st to Merch 27th | 143,750,421 | 166,256,895 | | |
| | | | | |

14/4/26. AV.



| Week Ended | 1 9 2 6 | 1925 | | |
|---------------------------|---------------------------------|------------------------|--|--|
| | | | | |
| | Total Export Shipments - Pounds | | | |
| March 6th | 1,760,597 | 4,212,486 | | |
| March 13th | 4,970,640 | 10,410,975 | | |
| March 20th | 6,836,025 | 9,685,641 | | |
| March 27th | 18,433,038 | 9,834,599 | | |
| Total Four Week Period | 32,000,300 | 34,143,701 | | |
| January 1st to March 27th | 70,975,376 | 53,957,661 | | |
| | Shipments - Granulated - Pounds | | | |
| March 6th | 10.430.665 | 18,881,916 | | |
| March 13th | 14,461,806 | 21,804,640 | | |
| March 20th | 16.451,685 | 18,994,048 | | |
| March 27th | 28,457,730 | 19,857,071 | | |
| Total Four Week Period | 69,801,886 | 79,537,675 | | |
| January 1st to March 27th | 187, 394, 983 | 192,424,570 | | |
| | Shipments - Yellow & F | Brown - Pounds | | |
| March 6th | 2,447,333 | 3,037,112 | | |
| March 13th | 2,428,890 | 2,459,539 | | |
| March 20th | 2,736,344 | 3,565,550 2,495,522 | | |
| March 27th | 1,566,541 | 2,495,522 | | |
| Total Four Week Period | 9,179,108 | 11,557,723 | | |
| January 1st to March 27th | 27, 339, 814 | 27.789,986 | | |
| | Total Shipments - | Pounds | | |
| March 6th | 12,877,998 | 21,919,028 | | |
| March 13th | 16,890,696 | 24,264,179 | | |
| March 20th | 19,188,029 | 22,559,598 | | |
| March 27th | 30,024,271 | 22,352,593 | | |
| Total Four Week Period | 78,980,994 | 91,095,398 | | |
| January 1st to March 27th | 214,734,797 | 220,214,556 | | |
| | Stock on Hand at End of F | Period - Pounds | | |
| | 95.932,844 | 71,212,932 | | |
| | 95.932,844 | 71,212,932 | | |

14/4/26.

AV.

entre - ingenit a transcript 1 1 1 1 1 1 1 1 1 11. 19H. . . . -The Town is the The State of the s 3 .-81. Heart 16 ... 4 40 1000 . . Eliphore jaran anderse .-12.72

IMPORTS OF RAW AND ARPINED STOAR, February, 1926.

(Compiled by External Trais Branch)

RAW SUGAR

Countries Whence Imported

| | Quantity Lbs. | Value \$ | |
|--|---|---|--|
| From United States British Guiana British Hondurus | 6,113,978 19,882,390 | 137,707 588,326 | |
| British West Indies - Barbados Jamaica Trinidad Other | 6,720 1,696,617 | 269 49,697 | |
| Cuba San Domingo Fiji Paru | 35,035,858 8,815,185 1,117,749 | 795,0 ² 3 285,253 22,319 | |
| Total Tebruary, 1926 Total ", 1925 | 72,668,497 69,495,258 | 1,878,594 2,224,307 | |
| REFITE | D STGAR | | |
| From United Kingdom United States Belgium Cuba Hong Kong Vicaragua | 69,775 40,000 90,519 70 244,275 | 3,004 1,433 3,467 4 6,337 | |
| Total Fabruary, 1926 Total ", 1925 | 444,639 1,246,463 | 14,245 66,372 | |



to sold personal